

# Discovery of new globular clusters in the Sagittarius dwarf galaxy

D. Minniti, V. Ripepi, J. Fernández-Trincado, J. Alonso-García, L. Smith, P. Lucas, M. Gómez, J. Pullen, E. Garro, F. Vivanco Cádiz, et al.

### ► To cite this version:

D. Minniti, V. Ripepi, J. Fernández-Trincado, J. Alonso-García, L. Smith, et al.. Discovery of new globular clusters in the Sagittarius dwarf galaxy. Astronomy and Astrophysics - A&A, 2021, 647, pp.L4. 10.1051/0004-6361/202140395 . hal-03592307

## HAL Id: hal-03592307 https://hal.science/hal-03592307

Submitted on 1 Mar 2022

**HAL** is a multi-disciplinary open access archive for the deposit and dissemination of scientific research documents, whether they are published or not. The documents may come from teaching and research institutions in France or abroad, or from public or private research centers. L'archive ouverte pluridisciplinaire **HAL**, est destinée au dépôt et à la diffusion de documents scientifiques de niveau recherche, publiés ou non, émanant des établissements d'enseignement et de recherche français ou étrangers, des laboratoires publics ou privés.



Distributed under a Creative Commons Attribution 4.0 International License



LETTER TO THE EDITOR

## Discovery of new globular clusters in the Sagittarius dwarf galaxy

D. Minniti<sup>1,2</sup>, V. Ripepi<sup>3</sup>, J. G. Fernández-Trincado<sup>4,5,6</sup>, J. Alonso-García<sup>7,8</sup>, L. C. Smith<sup>9</sup>, P. W. Lucas<sup>10</sup>,

M. Gómez<sup>1</sup>, J. B. Pullen<sup>1</sup>, E. R. Garro<sup>1</sup>, F. Vivanco Cádiz<sup>1</sup>, M. Hempel<sup>1,11</sup>, M. Rejkuba<sup>12</sup>, R. K. Saito<sup>13</sup>, T. Palma<sup>14</sup>, J. J. Clariá<sup>14</sup>, M. Gregg<sup>15</sup>, and D. Majaess<sup>16,17</sup>

- <sup>1</sup> Departamento de Ciencias Físicas, Facultad de Ciencias Exactas, Universidad Andrés Bello, Fern'indez Concha 700, Las Condes, Santiago, Chile
- e-mail: vvvdante@gmail.com
- <sup>2</sup> Vatican Observatory, Vatican City State 00120, Italy
- <sup>3</sup> INAF-Osservatorio Astronomico di Capodimonte, Salita Moiariello 16, 80131 Naples, Italy
- <sup>4</sup> Instituto de Astronomía y Ciencias Planetarias, Universidad de Atacama, Copayapu 485, Copiapó, Chile
- <sup>5</sup> Institut Utinam, CNRS UMR 6213, Université Bourgogne-Franche-Comté, OSU THETA Franche-Comté, Observatoire de Besançon, BP 1615, 25010 Besançon Cedex, France
- <sup>6</sup> Centro de Investigación en Astronomía, Universidad Bernardo O'Higgins, Avenida Viel 1497, Santiago, Chile
- Centro de Astronomía (CITEVA), Universidad de Antofagasta, Av. Angamos 601, Antofagasta, Chile
- 8 Millennium Institute of Astrophysics, Santiago, Chile
- <sup>9</sup> Institute of Astronomy, University of Cambridge, Madingley Rd, Cambridge CB3 0HA, UK
- <sup>10</sup> Centre for Astrophysics Research, University of Hertfordshire, College Lane, Hatfield AL10 9AB, UK
- <sup>11</sup> Max-Planck for Astronomy, Koenigstuhl 17, 69117 Heidelberg, Germany
- <sup>12</sup> European Southern Observatory, Karl-Schwarszchild-Str. 2, 85748 Garching b. Munich, Germany
- <sup>13</sup> Departamento de Fisica, Universidade Federal de Santa Catarina, Trindade 88040-900, Florianopolis, SC, Brazil
- <sup>14</sup> Observatorio Astronómico Universidad Nacional de Córdoba, Laprida 854, Córdoba 5000, Argentina
- 15 University of California - Davis, Davis, CA, USA
- <sup>16</sup> Department of Chemistry and Physics, Mount Saint Vincent University, Halifax, Nova Scotia B3M 2J6, Canada
- <sup>17</sup> Department of Astronomy and Physics, Saint Mary's University, Halifax, Nova Scotia B3H 3C3, Canada

Received 21 January 2021 / Accepted 21 February 2021

#### ABSTRACT

Context. Globular clusters (GCs) are witnesses of the past accretion events onto the Milky Way. In particular, the GCs of the Sagittarius (Sgr) dwarf galaxy are important probes of an on-going merger.

Aims. Our main goal is to search for new GC members of this dwarf galaxy using the VISTA Variables in the Via Lactea Extended Survey (VVVX) near-infrared database combined with the Gaia Early Data Release 3 (EDR3) optical database.

Methods. We investigated all VVVX-enabled discoveries of GC candidates in a region covering about 180 sq. deg. toward the bulge and the Sgr dwarf galaxy. We used multiband point-spread function photometry to obtain deep color-magnitude diagrams (CMDs) and luminosity functions (LFs) for all GC candidates, complemented by accurate Gaia-EDR3 proper motions (PMs) to select Sgr members and variability information to select RR Lyrae which are potential GC members.

Results. After applying a strict PM cut to discard foreground bulge and disk stars, the CMDs and LFs for some of the GC candidates exhibit well defined red giant branches and red clump giant star peaks. We selected the best Sgr GCs, estimating their distances, reddenings, and associated RR Lyrae.

Conclusions. We discover 12 new Sgr GC members, more than doubling the number of GCs known in this dwarf galaxy. In addition, there are 11 other GC candidates identified that are uncertain, awaiting better data for confirmation.

Key words. galaxies: star clusters: general - stars: variables: RR Lyrae - globular clusters: general - galaxies: dwarf

#### 1. Introduction

Globular clusters (GCs) are important in astrophysics, and one of their latest outstanding applications is that they can be used to characterize possible ancient accretion events that contributed to build the Milky Way (MW) galaxy as we know it. By measuring their orbital and chemical properties, the GCs have been used to identify some of these past mergers, such as the Sagittarius (Sgr) dwarf galaxy, Gaia-Enceladus-Sausage, and Sequoia, to mention a few (e.g., Helmi et al. 2018;

Belokurov et al. 2018; Massari et al. 2019; Myeong et al. 2019; Barba et al. 2019; Vasiliev 2019; Huang & Koposov 2021).

It is very important in this context to have a well characterized sample of the GC systems of local dwarf galaxies that could in principle be used as comparisons. There is, however, evidence that the GC systems of the nearby dwarf galaxies may still be incomplete, as shown by the recent discoveries of faint additional GC members of the Fornax, Eridanus II, and Sextans A dwarf spheroidal galaxies (Crnojevic et al. 2016; Wang et al. 2019; Beasley et al. 2019). It is also possible that a large fraction of Local Group dwarf galaxies may have hosted GCs, now in the form of disrupted remnants (Fernández-Trincado et al. 2020a).

The Sgr dwarf galaxy is special in this respect. Discovered by Ibata et al. (1994), it exhibits extended tidal tails mapped using different tracers (Mateo et al. 1996; Majewski et al. 2003; Newberg et al. 2003; Correnti et al. 2010; Antoja et al. 2020). This merging galaxy contains a few GCs located in its main body, as well as in its extended tails (Majewski et al. 2003; Law & Majewski 2010). The nine GCs known to be Sgr members are: NGC 6715, which is also the nucleus of this galaxy; Arp 2, Ter, and Ter 8, which are located in the main body of this galaxy; as well as Pal 12, Whiting 1, NGC 2419, NGC 4147, and NGC 5634, which are located in the extended tidal streams (Bellazzini et al. 2020).

However, extensive modeling revealed that this is not a minor merger (e.g., Majewski et al. 2004; Belokurov et al. 2006; Newberg et al. 2007; Hasselquist et al. 2017, 2019; Hayes et al. 2020; Ramos et al. 2020; Vasiliev et al. 2021). The Sgr dwarf is a relatively massive progenitor with a halo mass of  $M = 10^{11} M_{\odot}$ (e.g., Laporte et al. 2018; Vasiliev & Belokurov 2020), and it may be surprising that there are so few star clusters associated with this galaxy. However, given the variety of coverage in terms of GC luminosities from the available studies, we would like to warn readers that before comparing them with the GC populations of other dwarf galaxies, the correction for faint undetected GCs in these other galaxies has to be taken into account. Some explanations for a possible GC deficiency may be that: (1) most of the past Sgr GCs were destroyed by dynamical processes (e.g., Fernández-Trincado et al. 2020b), (2) they were simply not formed because this galaxy quickly ran out of gaseous material, or (3) the GC census of this galaxy is incomplete. In particular, GCs are old enough that their orbits are prone to decay onto the central regions of galaxies due to the effect of dynamical friction (e.g., Tremaine & Weinberg 1984; Gnedin & Ostriker 1997; Arca-Sedda & Capuzzo-Dolcetta 2014). Dynamical friction is a drag force proportional in strength to the background stellar density. This force is expected to bring a globular cluster to the center of its parent galaxy after only a few gigayears (e.g., Lotz et al. 2001; Goerdt et al. 2006). Therefore, many surviving GCs may still be hidden in the main body of the Sgr galaxy.

Additional motivation for this work comes from recent theoretical studies of GC populations in galaxies (Kruijssen et al. 2019, 2020; El Badry et al. 2019; Choksi & Gnedin 2019; Hughes et al. 2019) and from the comparison of GC systems in galaxies with different masses. For example, Kruijssen et al. (2020) assigned 8 ± 3 massive GCs (with  $M > 10^5 M_{\odot}$ ) and a total halo mass  $M_{\rm T} = 10^{10.94} \pm 0.10 M_{\odot}$  to the Sgr dwarf galaxy. This agrees well with the expected number of GCs predicted by Burkert & Forbes (2020), who find a tight correlation between the number of GCs and the virial mass of the dark matter halos. Their linear relation of  $\log N_{GC}$  vs  $M_{Vir}$  appears to be valid over a large range of galaxy masses  $(10^{10} < M_{\rm Vir} < 10^{15}) M_{\odot}$  with relatively small scatter (see their Fig. 1). In order to make a more detailed comparison, however, it is useful to have a complete census of the GCs belonging to Sgr. Only in the most nearby galaxies, such as in Sgr, can we study the GC systems down to the faintest luminosities.

The MW GC census is also incomplete in the bulge regions because of large extinction and heavy crowding (Minniti et al. 2017). Following the initial discoveries made a decade ago by the VISTA Variables in the Via Lactea (VVV) survey (Minniti et al. 2011; Moni Bidin et al. 2011; Borissova et al.

m with the GC popction for faint undee taken into account. ency may be that: (1) dynamical processes they were simply not

In addition, we find 11 Sgr objects that are inconclusive and need to be followed up on in order to confirm or discard them as Sgr GCs. In Sect. 2 we discuss the data for the new Sgr GCs, including their color-magnitude diagrams (CMDs) and luminosity functions (LFs). Section 3 presents the RR Lyrae in the GC fields. Section 4 discusses the physical parameters for the confirmed GCs. Finally, Sect. 5 presents the conclusions.

2014), over the past years we carried out a systematic largescale GC search in the inner MW, using the near-IR database

of the VVV survey and its extension VVVX (Minniti et al.

2010; Saito et al. 2012), complemented with near-IR data from

the Two Micron All Sky Survey (2MASS - Skrutskie et al.

2006), optical data from the DECAM Galactic Plane Survey

(DECAPS - Schlafly et al. 2018), Gaia Data Release Two (DR2

- Gaia Collaboration 2018a,b), the mid-IR data from Glimpse

(Benjamin et al. 2003), and the Wide-Field Infrared Survey

Cepheids, red clump (RC) giants, and blue horizontal branch

(BHB) stars, uncovering more than 300 new candidates (e.g.,

Camargo & Minniti 2019; Palma et al. 2019; Montenegro et al.

2019; Barba et al. 2019; Minniti et al. 2020 and references

therein). As the Sgr dwarf galaxy is projected behind the Galac-

tic bulge, it is not surprising to expect that some of these new

candidate GCs may belong to this galaxy. We therefore decided

to search for GCs in the main body of Sgr and started by

exploring the candidate clusters found by the VVV survey and

its extension VVVX. This was difficult because of the pres-

ence of heavy foreground contamination by disk and bulge field

stars along the line of sight. In fact, this would be impos-

sible without the accurate astrometry provided by the Gaia

We used different tracers, such as RR Lyrae, type 2

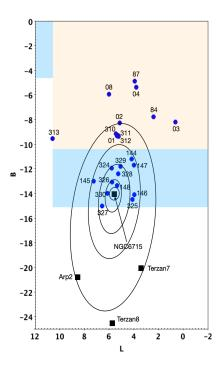
Explorer (WISE - Cutri et al. 2012).

#### 2. Data for the new Sgr GCs

The observational data for the candidate GCs and comparison clusters were obtained with the VISTA InfraRed CAMera (VIR-CAM) at the 4.1 m wide-field Visible and Infrared Survey Telescope for Astronomy (VISTA, see Emerson & Sutherland 2010) at ESO Paranal Observatory, as part of the VVV ESO Public Survey (Minniti et al. 2020; Saito et al. 2012) and its extension VVVX. We have been mapping the Galactic bulge and Southern Galactic Plane since 2010, using the J (1.25  $\mu$ m), H (1.64  $\mu$ m), and  $K_s$  (2.14  $\mu$ m) near-IR passbands. Our data include the main body and northern extension of the Sgr dwarf galaxy (Fig. 1).

The deep near-infrared CMDs and LFs are made from pointspread function (PSF) photometry from preliminary VIRAC2 data (Smith et al., in prep.), an updated version (using a global optimization calibration and secondary distortion correction) of the VVV Infrared Astrometric Catalogue (VIRAC, Smith et al. 2018) for the part mapped by the VVV survey. The part mapped by the VVVX survey uses DoPhot PSF photometry data from Alonso-Garcia et al. (in prep.). We also used the  $K_s$ -band photometry from McDonald et al. (2013, 2014) for only one cluster that is located outside the VVVX area (Minni327). Even though the GC searches were originally carried out using *Gaia*-DR2 data (Gaia Collaboration 2018a,b), we only used the more recent *Gaia* EDR3 photometry and proper motions (PMs) for this work (Gaia Collaboration 2021).

We initially selected all the cluster candidates observed in the main body of Sgr, within a region of  $\sim$ 180 sq. deg. The final



**Fig. 1.** Map showing the location of GCs in Galactocentric coordinates, along with the smoothed density contours from the main body of the Sgr dwarf galaxy (adapted from Bellazzini et al. 2020). Previously known Sgr GCs are shown with black squares and the 23 new GC candidates are shown with blue circles. NGC 6715, the GC nucleus of this galaxy, is marked with the arrow. The areal coverage of the VVV and VVVX near-IR surveys are depicted in light orange and light blue, respectively.

list of 23 candidate clusters studied here is given in Table A.1. Figure 1 shows their location in the sky in Galactic coordinates, along with a few previously known GCs in the region. The areal coverage of the VVV and VVVX near-IR surveys includes the northern half of the main body of Sgr (Fig. 1), thus the southern extent remains unexplored.

Five known Sgr GCs are used for comparison: NGC 6715, Arp 2, Ter 7, and Ter 8, which are located in the main body of this galaxy, as well as Pal 12, which is located farther away within the Sgr stream (Bellazzini et al. 2020). In principle, it is safe to assume that these GCs cover comparable reddening and metallicity ranges as the GCs under study, while being located at the same distance ensures that the photometric quality is also similar. These GCs are useful to compare the main GC features, as their red giant branch (RGB), red giant branch bump (RGBB), RC, and BHB are tightly defined.

We are searching for GCs in the main body of the Sgr dwarf. These clusters would be located at the Sgr distance of D = 26.5 kpc (Monaco et al. 2004; Vasiliev & Belokurov 2020) and share the Sgr kinematics. Along the line of sight to the Sgr dwarf galaxy, there is contamination from the nearby MW disk and from the more distant bulge field stars. Figure 2 shows the observed optical and near-IR CMDs for the 3' fields centered in the GCs Minni330, 326, and 148, along with their respective *Gaia*-EDR3 vector PM diagrams. It is clear that the foreground population largely outnumbers the GC stars.

To reduce the amount of contamination in the CMDs, we first made a cut to discard all stars with parallaxes larger than 0.5 mas, eliminating the nearby disk component. Then, Sgr GC members were selected by including stars within 1.5 mas  $yr^{-1}$  from the mean Sgr PM vector measured by Helmi et al. (2018),

because this value was found adequate for the selection of the *Gaia* EDR3 PM members of the comparison Sgr GCs, as shown in the appendix.

The cleaned optical and near-IR CMDs for the GCs Minni330, 326, and 148 are shown in Fig. 3, along with the mean ridge lines of a metal-poor and a metal-rich Sgr GC for comparison (NGC 6715 and Pal 12, respectively). The cluster sequences are now very well defined in all these CMDs, clearly showing the clusters RGB, RC, and BHB. The corresponding G- and  $K_s$ -band LFs are plotted in Fig. 4, and they exhibit a very prominent RC. The observed RC peaks were used to determine the GC distances, as discussed below in Sect. 4.

After the foreground contamination was culled out, all the candidate cluster CMDs were compared with the CMDs of known Sgr GCs and with nearby background Sgr fields covering similar area. Based on the CMD morphology of these candidate clusters, we have decided that 12 of them are bona fide GCs. These GCs are listed in Table A.1, along with their positions and other physical quantities measured in this work. The candidates that are unconfirmed are labeled as inconclusive, as their CMDs either contain too few stars or they are not very different from the field.

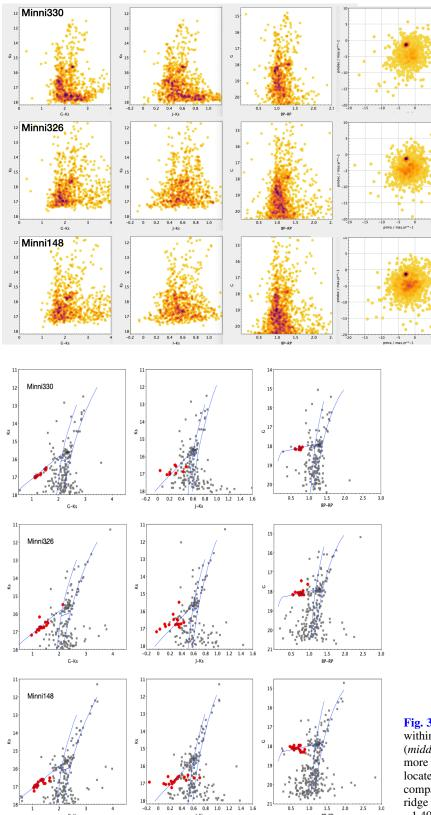
#### 3. RR Lyrae

The Sgr dwarf galaxy is known to contain a rich RR Lyrae population (e.g., Alcock et al. 1997; Newberg et al. 2003; Soszynski et al. 2014; Sesar et al. 2017; Ramos et al. 2020). We have also searched for all RR Lyrae known within 10' fields centered on the target GCs (equivalent to 77 pc at the distance of Sgr), for which *Gaia*-EDR3 data are available. This search includes RR Lyrae from the samples of MACHO (Alcock et al. 1997), Ogle (Soszynski et al. 2014), *Gaia*-DR2 (Clementini et al. 2019), and VVV (Majaess et al. 2018). After discarding bulge RR Lyrae using the *Gaia*-EDR3 vector PM diagrams, the numbers of RR Lyrae were found within 3' and 10' from the GC centers they are listed in Table A.1.

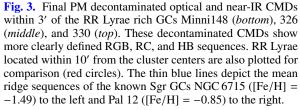
We find that 21 out of 23 GC candidates in Table A.1 contain RR Lyrae within 10' fields, the exceptions being Minni146 and Minni03, which contain no RR Lyrae with the correct PMs and distances in order to belong to the Sgr galaxy. Also, there are ten objects that do not have any Sgr RR Lyrae within 3' (Minni02, 03, 08, 146, 310, 311, 312, 313, 327, and 329). In summary, there are 13 GC candidates with at least one RR Lyrae within 3', with the correct PM and a distance of Sgr.

We measured a mean density of field RR Lyrae belonging to the Sgr dwarf galaxy of 40 RRL/sq. deg. in these fields. This allowed us to predict that there should be about 0.3 RR Lyrae in each field of 3' radius centered on the GCs on average. Therefore, GCs that contain just two or three RR Lyrae within 3' represent a significant overdensity, albeit with small number statistics. Indeed, six clusters from Table A.1 exhibit such an RR Lyrae excess: Minni87, 145, 148, 324, 325, and 326. In addition, Minni328 and 330 have only one RR Lyrae within 3', but many more within 10' (nine and 11 in total, respectively, where only three are expected), indicating an extended excess of RR Lyrae. We note that we only counted objects with PMs and magnitudes consistent with Sgr dwarf membership, excluding the brighter foreground RR Lyrae that belong to the Galactic bulge.

Based on the CMDs and the RR Lyrae, we conclude that these objects are convincing GC members of the Sgr galaxy. We also include among the bona fide GCs, the clusters Minni144, 146, 147, 311, and 329, based on the morphology of their optical and near-IR CMDs, even though they contain fewer RR Lyrae.



**Fig. 2.** Observed CMDs and vector PM diagrams of the 3' fields (equivalent to about 23 pc) centered on three example clusters: Minni148 (*bottom*), 326 (*middle*), and 330 (*top*). Even though the RC is conspicuous in some cases, the GC features appear poorly defined in these CMDs in general because of the overwhelming field contamination.

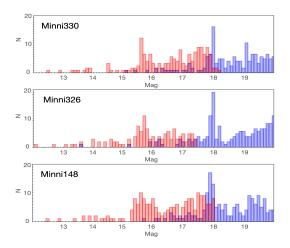


#### 4. Distances and other physical parameters

The most important parameter to measure initially is the distance in order to firmly establish the membership of the new GCs to the Sgr dwarf galaxy. The distances were measured using the magnitude of the RC and the period-luminosity relation for RR

L4, page 4 of 12

Lyrae. We note that the RGBB is prominent in the Sgr dwarf (Monaco et al. 2002), but for the distance measurement we used the RC peak in the LF that is due to the combined contribution of the RGBB and red core-He burning HB stars. Contamination by the RGBB, being fainter than the RC proper, would result in systematically larger distances.



**Fig. 4.** Final PM decontaminated optical and near-IR LFs within 3' of the GCs Minni148 (*bottom*), 326 (*middle*), and 330 (*top*). The  $K_{s}$ - and *G*-band LFs are shown in red and blue, respectively. We note that the RC peak of the GC is clearly seen in these LFs.

In order to apply the appropriate reddening corrections, we used the maps of Schlafly & Finkbeiner (2011), adopting the following relations for the extinctions and reddenings:  $A_{Ks} = 0.11A_V$ ,  $A_{Ks} = 0.72E(J - Ks)$ ,  $A_G = 0.79A_V$ , and  $A_G = 2.0E(BP - RP)$ . The cluster fields exhibit a narrow range of extinctions and reddenings:  $0.04 < A_{Ks} < 0.14$  mag and 0.06 < E(J - Ks) < 0.19 mag. Therefore, in the cases of these Sgr GCs, reddening is fairly uniform and not a problem, contrary to the bulge GCs where the large and variable extinction poses a significant challenge (Minniti et al. 2017).

After accounting for the individual reddenings, the RC distances were computed assuming RC absolute magnitudes of  $M_{Ks} = -1.606 \pm 0.009$  and  $M_G = (0.495 \pm 0.009) + (1.121 \pm 0.128)(G - Ks - 2.1)$  mag from *Gaia* DR2 (Ruiz-Dern et al. 2018). The RC distances  $D_{RC}$  measured for the individual candidate clusters are listed in Table A.1.

We also measured individual distances to the RR Lyrae in the cluster fields, after appropriately correcting for reddening. We used the period-luminosity relation of Muraveva et al. (2015), applied to the fundamental pulsators (RRab) and also to the first-overtone pulsators (RRc), after fundamentalizing them by adding 0.127 to the logarithm of the period. The mean distances measured using all the RRab and RRc within 10' of the clusters that share the Sgr PMs are also listed in Table A.1. In general, the RC distances are  $\sim 2 \text{ kpc}$  larger in the mean than the RR Lyrae distances, an effect that can be due to the contamination to the RC from the RGBB. We find that the majority of the new GCs are located at the distance of the Sgr population by less than 0.3 mag.

The objects listed in Table A.1 are finally classified as bona fide Sgr GCs if they are located at the correct distance and present typical GC CMDs with relatively narrow RGBs. We confirm 12 Sgr GCs, while the remaining 11 objects are classified as inconclusive when their CMDs do not have clearly defined GC sequences, containing few PM-selected stars, and/or they are not sufficiently different from the background.

This new sample of Sgr GCs needs to be followed up on in order to measure their physical parameters (metallicities, luminosities, and other structural and orbital parameters). Even though we did not measure these parameters here because they require a more laborious procedure, which will be presented in a follow-up paper, we can conclude that they are low luminosity GCs, clearly fainter than the known Sgr GCs used for comparison here. We note that the addition of these faint GCs would imply that the Sgr GC system deviates from a universal Gaussian shape GC LF as seen in other galaxies (see Rejkuba 2012). For example, Huxor et al. (2014) have also found an excess of lowluminosity GCs in the M31 GC system. Regarding the metallicities, we can also conclude, based on the comparison of the CMDs with those of known GCs, that they seem to be consistent with Sgr GC metallicities.

Finally, Fig. 1 clearly shows that there is a vast region of the Sgr galaxy that remains unexplored. There were nine GCs previously known in this galaxy, plus 12 new ones confirmed from this work. Assuming symmetry, there could be a similar number of GCs in the southern extension. Hence, using a filling factor of about 40% for the fields not covered by the VVV/VVVX surveys, and without counting 11 unconfirmed candidates, we estimate the total number of Sgr GCs to be at least 30. We note that the vast majority of these new members would also be low luminosity GCs.

#### 5. Conclusions

We have identified 23 candidate GCs that may belong to the Sgr dwarf galaxy from the VVV/VVX surveys searches. We studied the PM selected optical and near-IR CMDs, and also the RR Lyrae in the cluster fields, measuring their distances. Weighting all the evidence, we report the discovery of 12 new low luminosity GCs in the main body of the Sgr dwarf, more than doubling the list of confirmed GC members of this nearby galaxy that is an important on-going merger with the MW. Since our near-IR surveys do not cover the southern extension of the Sgr galaxy, we predict that several more GCs have yet to be found, estimating a total population of at least 30 GCs in this galaxy. The predictions of recent theoretical studies of the GC populations in dwarf galaxies (e.g., Kruijssen et al. 2019, 2020; El Badry et al. 2019; Choksi & Gnedin 2019; Hughes et al. 2019) may be compared with the GCs of Sgr once the metallicities, luminosities, and ages of the newly discovered GCs are properly measured (Garro et al., in prep.).

Acknowledgements. We gratefully acknowledge the use of data from the ESO Public Survey program IDs 179.B-2002 and 198.B-2004 taken with the VISTA telescope and data products from the Cambridge Astronomical Survey Unit. D.M. and M.G. are supported by Fondecyt Regular 1170121 and by the BASAL Center for Astrophysics and Associated Technologies (CATA) through grant AFB 170002. J.A.-G. acknowledges support from Fondecyt Regular 1201490 and from ANID's Millennium Science Initiative ICN12\_009, awarded to the Millennium Institute of Astrophysics (MAS).

#### References

Alcock, C., Allsman, R. A., Alves, D. R., et al. 1997, ApJ, 474, 217 Antoja, T., Ramos, P., Mateu, C., et al. 2020, A&A, 635, L3 Arca-Sedda, M., & Capuzzo-Dolcetta, R. 2014, ApJ, 785, 51 Barba, R., Minniti, D., Geisler, D., et al. 2019, ApJ, 870, L24 Beasley, M. A., Leaman, R., Gallart, C., et al. 2019, MNRAS, 487, 1986

Belazzini, M., Ibata, R., Malhan, K., et al. 2019, MINRAS, 467, 1980

- Benjamin, R. A., Churchwell, E., Babler, B. L., et al. 2003, PASP, 115, 953
- Belokurov, V., Zucker, D. B., Evans, N. W., et al. 2006, ApJ, 642, L137
- Belokurov, V., Erkal, D., Evans, N. W., Koposov, S. E., & Deason, A. J. 2018, MNRAS, 478, 611

Borissova, J., Chené, A.-N., Ram'ırez Alegr'ıa, S., et al. 2014, A&A, 569, A24 Burkert, A., & Forbes, D. 2020, AJ, 159, 56

- Camargo, D., & Minniti, D. 2019, MNRAS, 484, L90
- Choksi, N., & Gnedin, O. Y. 2019, MNRAS, 488, 5409
- Clementini, G., Ripepi, V., Molinaro, R., et al. 2019, A&A, 622, A60

- Correnti, M., Bellazzini, M., Ibata, R. A., Ferraro, F. R., & Varghese, A. 2010, ApJ, 721, 329
- Crnojevic, D., Sand, D. J., Zaritsky, D., et al. 2016, ApJ, 824, L14
- Cutri, R. M., Wright, E. L., Conrow, T., et al. 2012, VizieR On-line Data Catalog: II/311
- El Badry, K., Quataert, E., Weisz, D. R., et al. 2019, MNRAS, 482, 4528
- Emerson, J., & Sutherland, W. 2010, The Messenger, 139, 2
- Fernández-Trincado, J. G., Beers, T. C., Placco, V. M., et al. 2020a, ApJ, 903, L17
- Fernández-Trincado, J. G., Beers, T. C., Minniti, D., et al. 2020b, A&A, 643, L4
- Gaia Collaboration (Brown, A. G. A., et al.) 2018a, A&A, 616, A1
- Gaia Collaboration (Helmi, A., et al.) 2018b, A&A, 616, A12
- Gaia Collaboration (Brown, A. G. A., et al.) 2021, A&A, in press, https:// doi.org/10.1051/0004-6361/202039657
- Gnedin, N. Y., & Ostriker, J. P. 1997, ApJ, 486, 581
- Goerdt, T., Moore, B., Read, J. I., et al. 2006, MNRAS, 368, 1073
- Hasselquist, S., Shetrone, M., Smith, V., et al. 2017, ApJ, 845, 162
- Hasselquist, S., Carlin, J. L., Holtzman, J. A., et al. 2019, ApJ, 872, 58
- Hayes, C. R., Majewski, S. R., Hasselquist, S., et al. 2020, ApJ, 889, 63
- Helmi, A., Babusiaux, C., Koppelman, H. H., et al. 2018, Nature, 563, 85
- Huang, K.-W., & Koposov, S. E. 2021, MNRAS, 500, 986
- Hughes, M. E., Pfeffer, J., Martig, M., et al. 2019, MNRAS, 482, 2795
- Huxor, A. P., Mackey, A. D., Ferguson, A. M. N., et al. 2014, MNRAS, 442, 2165
- Ibata, R. A., Gilmore, G., & Irwin, M. J. 1994, Nature, 370, 194
- Kruijssen, J. M., Pfeffer, J. L., Reina-Campos, M., et al. 2019, MNRAS, 486, 3180
- Kruijssen, J. M., Pfeffer, J. L., Chevance, M., et al. 2020, MNRAS, 498, 2472
- Laporte, C. F., Johnston, K. V., Gomez, F., Garavito-Camargo, N., & Besla, G. 2018, MNRAS, 481, 286
- Law, D., & Majewski, S. 2010, ApJ, 718, 1128
- Lotz, J. M., Telford, R., Ferguson, H. C., et al. 2001, ApJ, 552, 572
- Majaess, D., Dekany, I., Hajdu, G., et al. 2018, Ap&SS, 363, 127
- Majewski, S. R., Skrutskie, M. F., Weinberg, M. D., & Ostheimer, J. C. 2003, ApJ, 599, 1082
- Majewski, S. R., Kunkel, W., Law, D. R., et al. 2004, AJ, 128, 245

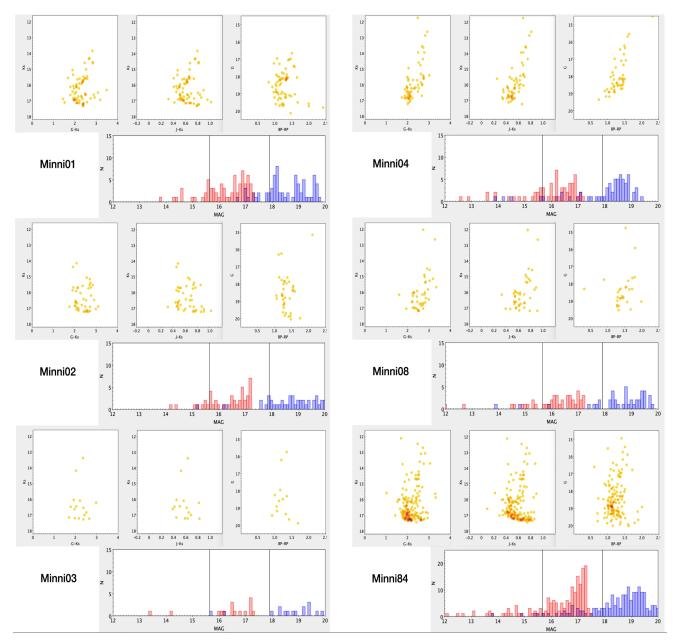
- Massari, D., Koppelman, H. H., & Helmi, A. 2019, A&A, 630, L4
- Mateo, M., Mirabal, N., Udalski, A., et al. 1996, ApJ, 458, L13
- McDonald, I., Zijlstra, A. A., Sloan, G. C., et al. 2013, MNRAS, 436, 413
- McDonald, I., Zijlstra, A. A., Sloan, G. C., et al. 2014, MNRAS, 439, 2618 Minniti, D., Lucas, P. W., Emerson, J. P., et al. 2010, New Astron., 15, 433
- Minniti, D., Hempel, M., Toledo, I., et al. 2011, A&A, 527, A81
- Minniti, D., Geisler, D., Alonso Garcia, J., et al. 2017, ApJ, 849, L24
- Minniti, D., Fern'indez-Trincado, J. G., Ripepi, V., et al. 2018, ApJ, 869, L10
- Minniti, D., Gomez, M., Pullen, J. B., et al. 2020, Res. Notes AAS, 4, 218
- Monaco, L., Bellazzini, M., Ferraro, F. R., & Pancino, E. 2002, ApJ, 578, L47 Monaco, L., Ferraro, F. R., Bellazzini, M., & Pancino, E. 2004, MNRAS, 353, 874
- Moni Bidin, C., Mauro, F., & Geisler, D. 2011, A&A, 535, A33
- Montenegro, K., Minniti, D., Alonso-Garc'ıa, J., et al. 2019, ApJ, 872, 206
- Muraveva, T., Palmer, N., Clementini, G., et al. 2015, MNRAS, 446, 3034
- Myeong, G. C., Vasiliev, E., Lorio, G., et al. 2019, MNRAS, 488, 1235
- Newberg, H. J., Yanny, B., Grebel, E. K., et al. 2003, ApJ, 596, L191
- Newberg, H. J., Yanny, B., Cole, N., et al. 2007, ApJ, 668, 221
- Palma, T., Minniti, D., Alonso-Garcia, J., et al. 2019, MNRAS, 487, 3140
- Ramos, P., Mateu, C., Antoja, T., et al. 2020, A&A, 638, A104
- Rejkuba, M. 2012, ApSS, 341, 195
- Ruiz-Dern, L., Babusiaux, C., Arenou, F., Turon, C., & Lallement, R. 2018, A&A, 609, A116
- Saito, R. K., Hempel, M., Minniti, D., et al. 2012, A&A, 537, A107
- Schlafly, E. F., & Finkbeiner, D. P. 2011, ApJ, 737, 103
- Schlafly, E. F., Green, G. M., Lang, D., et al. 2018, ApJS, 234, 39
- Sesar, B., Hernitschek, N., Dierickx, M. I. P., Fardal, M. A., & Rix, H.-W. 2017, ApJ, 844, L4
- Skrutskie, M. F., Cutri, R. M., Stiening, R., et al. 2006, AJ, 131, 1163
- Smith, L. C., Lucas, P. W., Kurtev, R., et al. 2018, MNRAS, 474, 1826
- Soszynski, I., Udalski, A., Szymanski, M. K., et al. 2014, Acta Astron., 64, 177
- Tremaine, S., & Weinberg, M. D. 1984, MNRAS, 209, 729
- Vasiliev, E. 2019, MNRAS, 484, 2832
- Vasiliev, E., & Belokurov, V. 2020, MNRAS, 497, 4162 Vasiliev, E., Belokurov, V., & Erkal, D. 2021, MNRAS, 501, 2279
- Wang, M. Y., Koposov, S., Drlica-Wagner, A., et al. 2019, ApJ, 875L, 13

#### Appendix A: CMDs, LFs, and finding charts

Table A.1 below lists the data for all the GC candidates analyzed. We give the IDs, positions in equatorial coordinates (J2000), near-IR and optical extinctions  $A_{Ks}$  and  $A_G$ , distance measured using the RC, mean near-IR and optical RC magnitudes ( $Ks_{RC}$  and  $G_{RC}$ ), number of RR Lyrae within 3' and 10' from the cluster centers (N3' and N10'), distance measured using the RR Lyrae, and survey data and our final classification as either a confirmed GC located at the distance of the Sgr dwarf galaxy or an incon-

clusive GC candidate requiring additional data for confirmation or rejection.

The optical and near-IR CMDs and *G*- and *Ks*-band LFs for all these candidates are shown in Figs. A.1–A.4. The *Gaia* EDR3 vector PM diagrams and optical CMDs of the previously known Sgr GCs used for comparison are shown in Fig. A.5. Finally, Fig. A.6 shows the  $3' \times 3'$  finding charts for these targets, which are severely outnumbered by the foreground stars along the line of sight.



**Fig. A.1.** Final PM decontaminated optical and near-IR CMDs within 3' of the GC candidates Minni 01, 02, 03, 04, 08, and 84, along with their *G*- and *Ks*-band LFs (blue and red, respectively). The last panel shows these diagrams for the comparison GC NGC 6715. The vertical black lines in all the LFs indicate the position of the *G*- and *Ks*-band RC peaks for NGC 6715.

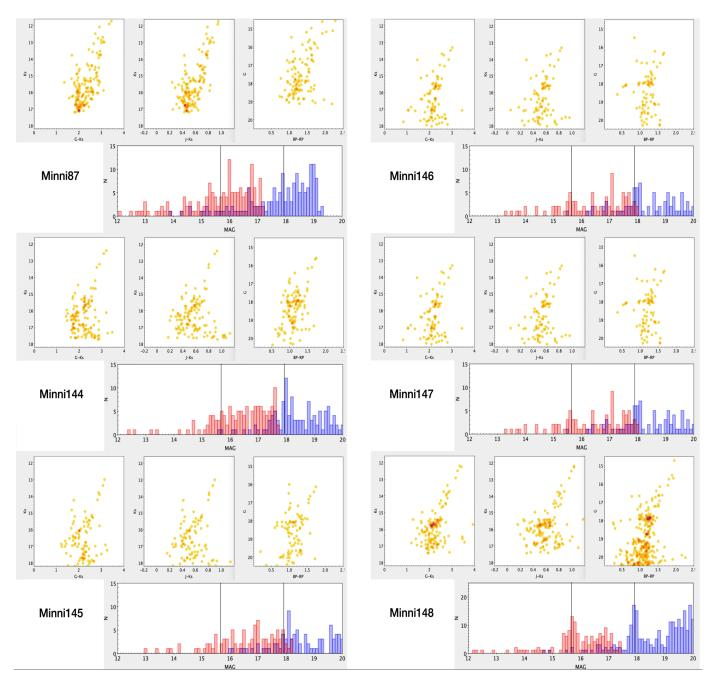


Fig. A.2. Same as the previous figure, but for the GC candidates Minni 87, 144, 145, 146, 147, and 148.

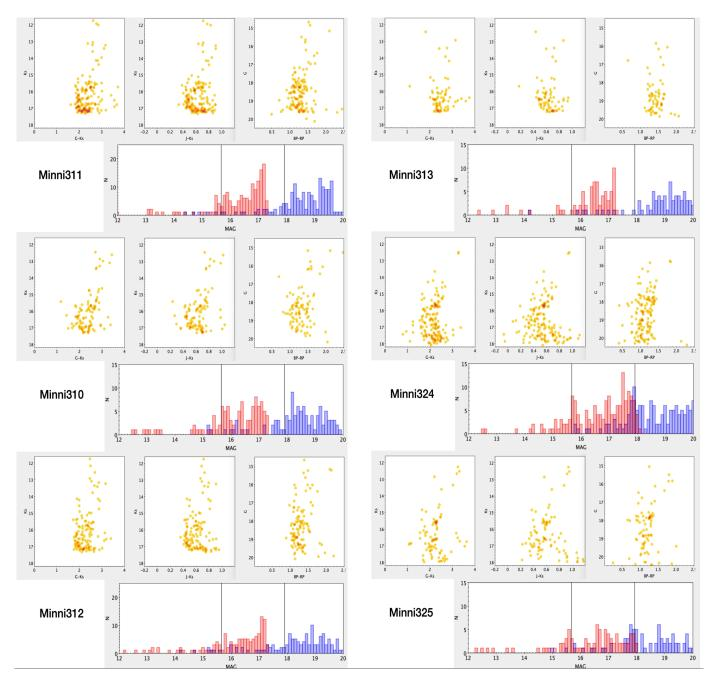


Fig. A.3. Same as the previous figure, but for the GC candidates Minni 310, 311, 312, 313, 324, and 325.

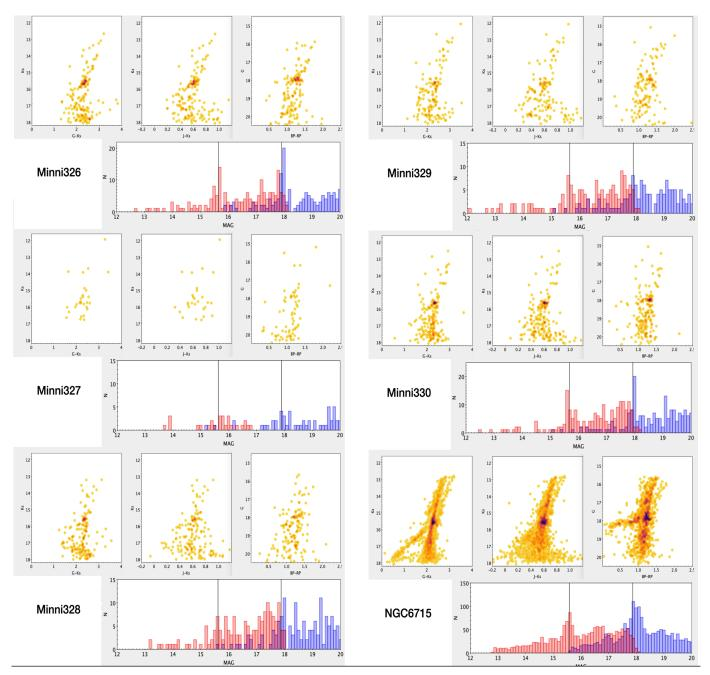


Fig. A.4. Same as the previous figure, but for the GC candidates Minni 326, 327, 328, 329, and 330, and the comparison GC NGC 6715.

D. Minniti et al.: New globular clusters in the Sagittarius dwarf galaxy

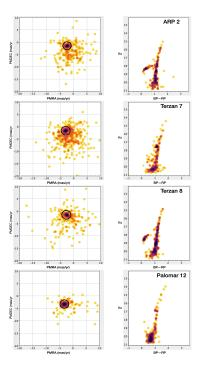


Fig. A.5. Left panels: vector PM diagrams for the known Sgr GCs Arp 2, Ter 7, Ter 8, and Pal 12 used for comparison, with the black circles indicating the selected members. *Right panels*: final PM decontaminated *Gaia* EDR3 CMDs for the comparison clusters.




Fig. A.6. VISTA  $3' \times 3'$  Ks-band images for the candidate GCs listed in Table A.1 (except for Minni 327 which is outside the field of view).

Table A.1. GC candidates in the Sgr galaxy.

ID	RA	Dec	$A_{Ks}$	$A_G$	D <sub>RC</sub>	Ks <sub>RC</sub>	$G_{\rm RC}$	N3′	N10′	D <sub>RRL</sub>	Survey	Classification
	(J2000)	(J2000)	[mag]	[mag]	[kpc]	[mag]	[mag]			[kpc]		
Minni01	18 34 48	-28 42 40	0.08	0.55	$26.7 \pm 0.6$	15.60	18.15	1	3	$26.1 \pm 0.7$	VVV	Inconclusive
Minni02	18 30 02	-28 26 24	0.11	0.83				0	2	$25.6 \pm 0.7$	VVV	Inconclusive
Minni03	18 20 23	-32 24 29	0.06	0.45				0	0		VVV	Inconclusive
Minni04	18 15 35	-28 18 00	0.11	0.79				1	2	$23.0 \pm 2.0$	VVV	Inconclusive
Minni08	18 22 19	-26 37 41	0.14	0.98				0	3	$26.2 \pm 0.6$	VVV	Inconclusive
Minni84	18 22 24	-30 39 09	0.08	0.55				1	5	$25.7 \pm 0.9$	VVV	Inconclusive
Minni87	18 13 48	-27 57 23	0.14	1.01			17.9:	2	3		VVV	Inconclusive
Minni144	18 40 09	-30 34 26	0.05	0.32	$28.3\pm0.6$	15.7:	17.95	1	7	$25.4 \pm 1.0$	VVVX,MD	Sgr GC
Minni145	18 53 28	-28 33 44	0.06	0.40	28.8 :		18.10	5	14	$27.2 \pm 2.8$	VVVX,MD	Sgr GC
Minni146	18 52 12	-31 56 45	0.04	0.28	$27.5\pm0.6$	15.60	18.00	0	0		VVVX,MD	Sgr GC
Minni147	18 41 56	-30 56 07	0.04	0.27	$27.8 \pm 0.6$	15.70	18.05	1	6	$25.9 \pm 0.9$	VVVX,MD	Sgr GC
Minni148	18 51 36	-30 24 58	0.04	0.31	$27.7\pm0.6$	15.65	17.90	3	20	$25.7 \pm 1.4$	VVVX,MD	Sgr GC
Minni310	18 34 15	-28 33 49	0.08	0.57	29.3 :	15.8:	18.2:	0	1		VVV	Inconclusive
Minni311	18 34 30	-28 47 03	0.08	0.58	30.6 :	15.9:	18.3:	0	3	$26.5 \pm 0.2$	VVV	Sgr GC
Minni312	18 34 38	-28 51 37	0.08	0.60	29.1 :	15.8:	18.1:	0	2	$26.1 \pm 0.5$	VVV	Inconclusive
Minni313	18 45 33	$-24\ 09\ 08$	0.11	0.80				0	3		VVV	Inconclusive
Minni324	18 46 19	-29 27 00	0.05	0.38	$28.8\pm0.6$	15.75	17.90	2	9	$25.5 \pm 2.0$	VVVX,MD	Sgr GC
Minni325	18 54 10	-31 58 12	0.04	0.26	$27.8 \pm 0.6$	15.65	17.85	0	3		VVVX,MD	Sgr GC
Minni326	18 51 07	-29 56 24	0.05	0.35	$28.3\pm0.6$	15.70	18.00	3	17	$26.0 \pm 2.0$	VVVX,MD	Sgr GC
Minni327	19 00 43	-29 59 24	0.04	0.32	$27.0\pm0.6$	15.6:	17.9:	0	5	$24.0 \pm 3.9$	MD	Inconclusive
Minni328	18 47 17	-30 06 00	0.05	0.38	$26.9\pm0.6$	15.60	17.95	1	9	$25.1 \pm 1.0$	VVVX,MD	Sgr GC
Minni329	18 44 31	-30 01 12	0.04	0.29	$28.5\pm0.6$	15.70	17.90	0	4	$24.9\pm0.7$	VVVX,MD	Sgr GC
Minni330	18 55 38	-29 59 24	0.04	0.31	$27.7\pm0.6$	15.65	18.00	1	11	$26.7\pm2.0$	VVVX,MD	Sgr GC