

Loïc Crombez, Guilherme D da Fonseca, Yan Gérard

▶ To cite this version:

Loïc Crombez, Guilherme D da Fonseca, Yan Gérard. Efficient Algorithms for Battleship. 10th International Conference on Fun with Algorithms (FUN 2021), Jul 2021, Sicily, Italy. hal-03559058

HAL Id: hal-03559058 https://hal.science/hal-03559058v1

Submitted on 5 Feb 2022

HAL is a multi-disciplinary open access archive for the deposit and dissemination of scientific research documents, whether they are published or not. The documents may come from teaching and research institutions in France or abroad, or from public or private research centers. L'archive ouverte pluridisciplinaire **HAL**, est destinée au dépôt et à la diffusion de documents scientifiques de niveau recherche, publiés ou non, émanant des établissements d'enseignement et de recherche français ou étrangers, des laboratoires publics ou privés.

Loïc Crombez

Université Clermont Auvergne, LIMOS, France https://fc.isima.fr/~lcrombez/loic.crombez@uca.fr

Guilherme D. da Fonseca D

Université Aix Marseille, LIS, France https://pageperso.lis-lab.fr/guilherme.fonseca/guilherme.fonseca@lis-lab.fr

Université Clermont Auvergne, LIMOS, France https://yangerard.wordpress.com/yan.gerard@uca.fr

- Abstract

We consider an algorithmic problem inspired by the Battleship game. In the variant of the problem that we investigate, there is a unique ship of shape $S \subset \mathbb{Z}^2$ which has been translated in the lattice \mathbb{Z}^2 . We assume that a player has already hit the ship with a first shot and the goal is to sink the ship using as few shots as possible, that is, by minimizing the number of missed shots. While the player knows the shape S, which position of S has been hit is not known.

Given a shape S of n lattice points, the minimum number of misses that can be achieved in the worst case by any algorithm is called the Battleship complexity of the shape S and denoted c(S). We prove three bounds on c(S), each considering a different class of shapes. First, we have $c(S) \leq n-1$ for arbitrary shapes and the bound is tight for parallelogram-free shapes. Second, we provide an algorithm that shows that $c(S) = O(\log n)$ if S is an HV-convex polyomino. Third, we provide an algorithm that shows that $c(S) = O(\log \log n)$ if S is a digital convex set. This last result is obtained through a novel discrete version of the Blaschke-Lebesgue inequality relating the area and the width of any convex body.

2012 ACM Subject Classification Theory of computation \rightarrow Computational geometry

Keywords and phrases Polyomino, digital geometry, decision tree, lattice, HV-convexity, convexity


Funding Loüc Crombez: This work has been sponsored by the French government research program "Investissements d'Avenir" through the IDEX-ISITE initiative 16-IDEX-0001 (CAP 20-25). Guilherme D. da Fonseca: This work is supported by the French ANR PRC grant ADDS (ANR-19-CE48-0005) and the Brazilian CAPES-PrInt project number 88881.310248/2018-01. Yan Gerard: This work is supported by the French ANR PRC grant ADDS (ANR-19-CE48-0005).

1 Introduction

We consider a geometric problem inspired by the children's game Battleship. The Wikipedia description of the game is:

Battleship (also Battleships or Sea Battle) is a strategy type guessing game for two players. It is played on ruled grids (paper or board) on which each player's fleet of ships (including battleships) are marked. The locations of the fleets are concealed from the other player. Players alternate turns calling "shots" at the other player's ships, and the objective of the game is to destroy the opposing player's fleet.

After each shot, the player is informed if the shot has been a "hit" or a "miss", but no other information is given. In the original version the shapes of the ships are line segments of






Figure 1 American and Portuguese paper game boards of Battleship.

different lengths. However different countries and commercial brands use a variety of shapes for the ships (see Figure 1).

During the game, the strategy of a player (that we call Alice), is usually decomposed in an alternate sequence of two steps:

- 1. Hit a new ship of the opponent (that we call Bob).
- 2. Sink that ship with a minimal number of misses and go back to the first step.

The first step is a hitting set problem and many interesting variations are possible. In this paper, however, we consider the second step. The goal of the second step is to sink the ship (which has already been hit once) with a minimal number of misses. During a real game, the position of the new ship can be constrained by the positions of the other ships which have been already discovered and the grid boundaries, but we consider a simpler case. The fleet is composed of only one ship placed on an infinite grid using only integer translations. In other words, its shape S is given and can only be translated in the lattice. We know, however the coordinates of one grid cell of the ship.

The second modification to the rules that we make is to forbid rotations. This modification simplifies the problem and since there are at most 4 possible rotations, the original problem can be solved by considering each rotation separately (at the expense of a factor of 4).

As a toy example to motivate the problem, we consider the case in which the shape of the ship is a horizontal line segment of length 4. Alice has already hit Bob's ship, which she knows is a horizontal line segment of length 4. However, Alice is clueless about which square of the ship she has hit. In this case, Alice may progressively shoot to the right of the first hit until she misses a shot. At this point, she knows the precise location of Bob's ship and may finish sinking it without missing any additional shot (if she has not already sunk the ship at the fourth shot). In this case, Alice has a strategy that requires at most 1 missed shot.

We refer to the minimum number of misses that Alice needs to sink a ship of shape $S \subset \mathbb{Z}^2$ as c(S). Notice that Alice knows the shape of S, but not which square she has initially hit. We just showed that $c(S) \leq 1$ if S is a horizontal (or vertical) line segment. But what happens if the shape S of the ship is not a line segment?

The goal of this paper is to provide bounds to c(S) depending on properties of the shape

- S. We prove the following results for a shape S of n points:
- for arbitrary shapes, $c(S) \leq n-1$,
- for parallelogram-free shapes, c(S) = n 1,
- for HV-convex polyominoes, $c(S) = O(\log n)$, and
- for digital convex shapes, $c(S) = O(\log \log n)$.

The remainder of the paper is organized as follows. Section 2 is devoted to formalize our notation and to prove some simple results. In Section 3, we provide an algorithm with $O(\log n)$ misses in the worst case for HV-convex polyominoes. In Section 4, we present an algorithm with $O(\log\log n)$ misses in the worst case for digital convex sets. We conclude the paper with a presentation of several open problems and variations.

2 Preliminaries

In this section, we formalize our notation and prove some simple results. Before going further, let us make the notations precise. The ship's shape is the finite lattice set $S \subset \mathbb{Z}^2$ and its number of points is n. The opponent translated the shape by an unknown vector $-p \in \mathbb{Z}^2$ obtaining a ship S - p. The vector $p \in \mathbb{Z}^2$ is the position of the ship. We say that a shot x is a hit if $x \in S - p$ and a miss otherwise. By assuming (without loss of generality) that the first hit happens at the origin x = (0,0), we know then that the position p of the ship is a point in the shape S (that is, $p \in S$) but we do not know which point. In order to determine the actual value of p, we are allowed to test the membership in S of points of the form p + x and our goal is to determine p using as few failed membership tests (called misses) as possible.

Given a shape S, we can model an algorithm to determine the position p by a binary decision tree T. The children of each node correspond to the possible outcomes of the shot: hit or miss. The leaves of the decision tree represent the nodes in which the position p of the ship has been determined (they are not necessarily obtained after a hit). Since each leaf corresponds to a different position $p \in S$ of the ship, it follows that there are exactly n leaves.

The efficiency of the algorithm depends on the number of misses in the path going from the root to a leaf corresponding to position p. This number of misses for a position p using tree T is denoted $m_T(p)$. We omit the subscript T in $m_T(S)$ when the decision tree T is clear from the context.

The complexity of the algorithm T is the maximum number of misses in a path going from the root to a leaf, that is $\max_{p \in S} m_T(p)$. Note that the complexity is generally not equal to the height of the tree.

Given a shape S, we define the Battleship *complexity* c(S) as the worst-case complexity considering all the decision trees T that determine the position a ship of shape S:

$$c(S) = \min_{T} \max_{p \in S} m_{T}(p).$$

Next, we reuse the simple example of a horizontal line segment of length 4, to illustrate our notation and framework. In this case, the shape S is the set of lattice points

$$S = \{(0,0), (1,0), (2,0), (3,0)\}.$$

An optimal algorithm for this shape has already been presented in the Introduction: after the initial shot at x=(0,0), we shoot at values $x=(1,0),(2,0),\ldots$ until a miss occurs. This algorithm is modeled by the decision tree represented in Figure 2. The number of misses m(x) of this algorithm is equal to 0 if p=(0,0) and 1 otherwise, giving a maximum of 1, which proves $c(S) \leq 1$. It is easy to see that for any shape S with |S| > 1, $c(S) \geq 1$. Hence, the algorithm is optimal.

A decision tree for a more complex shape is presented in Figure 3. At each node of the tree, let P be the corresponding set of possible positions. The set P is represented by gray squares in the figure. The inclusion $p \in S$ is the only information that we have about the

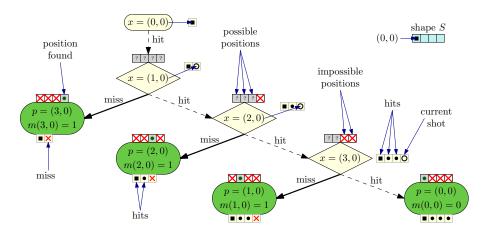


Figure 2 Decision tree modeling an algorithm to sink the ship of horizontal shape $S = \{(0,0),(1,0),(2,0),(3,0)\}$. The nodes correspond to the results of each. At each node, the set P of the possible positions is represented by the gray squares in the small grid. The leaves are the nodes where the ship position has been determined. The worst-case number of misses is 1.

position of the ship when we start the algorithm (at the root of the decision tree). Hence, the set of possible positions at the root is P = S and P gets smaller at each new shot until it is reduced to a singleton at the leaves of the tree. At each new shot, P is reduced in the following way (we use S - x to denote a translation of the set S by vector x):

- If x is a hit, then the set of possible positions for the child becomes $P \leftarrow P \cap (S x)$.
- If x is a miss, then the set of possible positions for the child becomes $P \leftarrow P \setminus (S x)$.

It is easy to see that whatever the set of possible positions P is, there always exists a shot which allows us to split P in two non-empty subsets $P \setminus (S - x)$ and $P \cap (S - x)$. Hence, the number of elements in P strictly decreases as we move from a parent to a child and $m(S) \leq n-1$ for all shapes S.

2.1 Connection with Classification Trees

Classification trees are decision trees involved for instance in data mining for identifying an element p belonging to a discrete set called the *source set* and denoted S [9]. The element p is identified through the outcomes of a sequence of tests, where the choice of the new test depends on the previous outcomes. This dependency is modeled by a tree whose root represents the initial test. More generally, any internal node is associated to a test T while its children correspond to the possible outcomes of T. Given an unknown element p, the algorithm to identify p starts from the root. At each node, it considers the associated test and goes to the children node corresponding to the outcome of the test. The algorithm stops when arriving at a leaf: the leaf provides the identity of the unknown element p.

The number of tests required to identify p is the level of the corresponding leaf. Then the design of decision trees of small height is a well studied problem. This problem is known to be NP-hard in general [7] (for minimizing the expected level of the leaves). The algorithm that chooses the most balanced test at each node provides an $O(\log n)$ -approximation algorithm and the problem admits no polynomial $o(\log(n))$ -approximation algorithms [1].

Decision trees have been used in computational geometry for different purposes, for instance determining geometric models [3] or concept classes [2] in an image or more recently

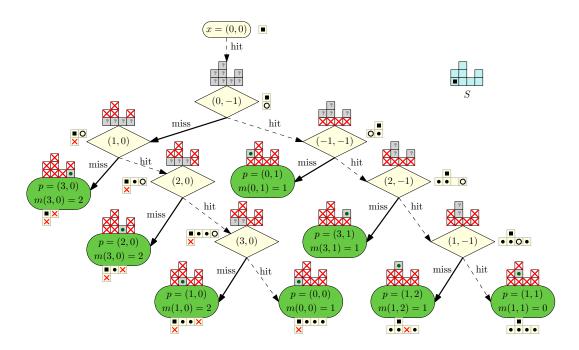


Figure 3 A shape $S \subset \mathbb{Z}^2$ and an algorithm to sink the ship having this shape with at most 2 misses. We follow the same graphic code as in Figure 2. This algorithm T has a worst case complexity m(T) = 2. The worst-case complexity of this shape S is exactly m(S) = 2.

for the k-sum problem [8]. As far as we know, the question of designing efficient strategies for playing Battleship with different types of shapes has not been addressed.

However, our problem possesses a fundamental difference in comparison to the classical use of classification trees: the Battleship problem is not symmetric. The goal in Battleship is to sink the ship with the minimal number of shots, but, since the number of hits to sink a ship is always equal to n, the goal becomes to minimize the number of misses needed to locate the position of the ship.

The simplest heuristic to design classification trees of small height is to choose at each node the most balanced test possible. In our case, that would mean to choose a test such that the number of elements in $P \cap (S-x)$ and $P \setminus (S-x)$ are as similar as possible. As our goal is to minimize the number of misses instead of the height, we believe that a good heuristic strategy is to choose a shot such the number $|P \setminus (S-x)|$ of possible positions in case of a miss is as small as possible. However, we have not been able to prove any good worst-case bounds for this heuristic.

2.2 Parallelogram-Free Shapes

We say that a set S is parallelogram-free if every pair of distinct points define a unique difference vector (see Figure 4 for an example). In other words, S does not contain two distinct pairs of distinct points $s_1 \neq s_2$, $s_3 \neq s_4$ such that $s_2 - s_1 = s_4 - s_3$. In this section, we show that if S is parallelogram-free, then c(S) = n - 1.

▶ **Theorem 1.** If S is a parallelogram-free polyomino of n points, then c(S) = n - 1.

Proof. We have already showed that $c(S) \leq n-1$ for any shape. Next, we show that $c(S) \geq n-1$ for a parallelogram-free shape S. To do this, we show that whenever we obtain

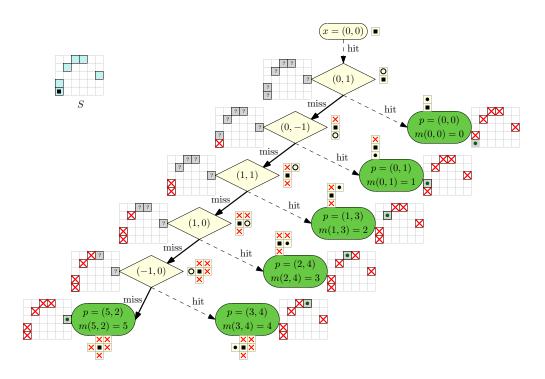


Figure 4 A parallelogram-free shape $S \subset \mathbb{Z}^2$. In this case, all algorithms have isomorphic decision trees.

a hit in the tree, we have successfully determined the position p. Hence, the miss branch of the tree contains all remaining points.

At any node of the tree, the new set of positions after a hit by shooting $x \neq (0,0)$ is defined by $P \leftarrow P \cap (S-x)$. Let us assume to obtain a contradiction that y and y' are distinct points in $S \cap (S-x)$, then y=s-x and y'=s'-x with again s and s' both in S. It follows that x=y-s=y'-s'. As x is not (0,0) and due to the parallelogram-free property, y=y' which contradicts the assumption.

3 HV-Convex Polyominoes

In this Section, we investigate the Battleship complexity for the class of lattice sets of \mathbb{Z}^2 which are 4-connected and HV-convex.

3.1 Definition and Properties

A 4-connected path is a sequence (x_1, \ldots, x_k) of distinct points of \mathbb{Z}^2 such that the Euclidean distance between x_i and x_{i+1} is equal to 1 for $i=1,\ldots,k-1$. A lattice set $S\subset\mathbb{Z}^2$ is 4-connected if for any pair of points $x_1,x_k\in S$, there exists at least one 4-connected path (x_1,\ldots,x_k) in S. The 4-connected finite lattice sets are called polyominoes (Figure 5).

HV-convexity is a notion of directional convexity. A lattice set $S \subset \mathbb{Z}^2$ is horizontally (vertically) convex if the intersection of S with any row (column) is a set of consecutive points. A lattice set which is horizontally and vertically convex is said to be HV-convex (Figure 5).

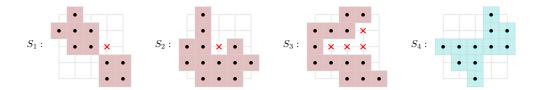


Figure 5 Definition of HV-convex polyominoes. The set S_1 is not 4-connected, hence not a polyomino. The set S_2 a polyomino but not horizontally convex. The set S_3 is a polyomino but not vertically convex. The set S_4 is an HV-convex polyomino since it is 4-connected, horizontally and vertically convex.

We state two properties used in the following for proving the $O(\log n)$ bound on the complexity of HV-convex polyominoes.

▶ **Lemma 2.** Let S be an HV-convex polyomino. If (x,y) and (x',y') are two different points of S with $x \le x'$ and $y \le y'$, then either (x+1,y) or (x,y+1) is in S.

Proof. If x = x' or y = y', the result is a direct consequence of the horizontal vertical convexities. We consider now the case x < x' and y < y'. Let us assume that neither (x+1,y) nor (x,y+1) are in S, to obtain a contradiction. It follows that the vertical ray above (x,y) and the horizontal ray to the right of (x,y) do not contain any point of S. Then there is no 4-connected path to connect (x,y) and (x',y').

After this general lemma about HV-convex polyominoes, let us introduce more specific material for our purpose, where we consider only the rows of fixed length ℓ (Figure 6): given an HV-convex polyomino S and a fixed length $\ell \in \mathbb{Z}^+$, let L be the number of rows of length ℓ . For i from 1 to L, we denote by r_i the right endpoints of the i-th row of length ℓ ordered by g coordinate. It follows that for all i, we have (i) $r_i \in S$, (ii) $r_i - (\ell, 0) \notin S$, (iii) $r_i - (\ell - 1, 0) \in S$, and (iv) $r_i + (1, 0) \notin S$.

▶ Lemma 3. Given an HV-convex polyomino S and a fixed length $\ell \in \mathbb{Z}$. The x-coordinate x_i of the right endpoints r_i of the rows of length ℓ forms a monotonic sequence (either $x_i \leq x_{i+1}$ for all $i \in \{1, \ldots, L-1\}$ or $x_i \geq x_{i+1}$ for all $i \in \{1, \ldots, L-1\}$, as in Figure 6(b)).

Proof. If the sequence of x-coordinates x_i is not monotonic, then there exists a triplet of indices i, i' and i'' with i < i' < i'' leading to a configuration which is neither $x_i \le x_{i'} \le x_{i''}$ nor $x_{i''} \le x_{i'} \le x_i$. There are 4 remaining permutations that cannot happen in an HV-convex polyomino. We show that it is not possible to have $x_{i'} < x_i \le x_{i''}$ (see Figure 6(c)), the other 3 cases being analogous. Suppose it is the case in order to reach a contradiction.

By definition, there is no point in S to the right of $r_{i'}$. Hence every 4-connected path from r_i to $r_{i'}$ intersects the vertical ray going down from $p' = (x_{i'} + 1, 0)$. Let p be a point in this intersection. Similarly, let p'' be a point in the intersection of the path connecting $r_{i''}$ to $r_{i'}$ that is in the ray going up from p'. All p, p', and p'' have the same p coordinate, but $p' \notin S$ while p, p'' are in p', which contradicts vertical convexity.

3.2 Shooting Algorithm with $O(\log n)$ Misses

The previous lemmas allow us to develop an efficient algorithm for shapes that are HV-convex polyominoes.

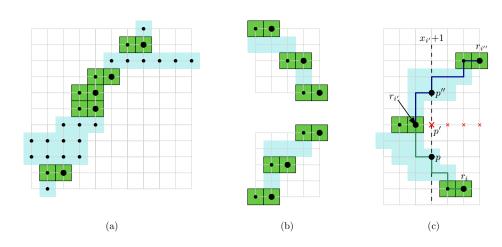


Figure 6 Monotonicity of the right endpoints coordinates for the rows of fixed length ℓ of an HV-convex polyomino (here, $\ell=2$). (a) Lemma 3 states that for any length, the sequence of the x-coordinates of the right endpoints of the rows of a fixed length ℓ is monotonic (either increasing or decreasing). (b) Compatible configurations. (c) Non-monoticity is not compatible with the HV-convexity of a polyomino.

▶ **Theorem 4.** For any HV-convex polyomino S of n points, the Battleship complexity $c(S) = O(\log n)$.

We notice that the result does not hold for either HV-convex lattice sets (HV-convexity alone does not forbid arbitrarily large parallelogram-free lattice sets), or for arbitrary polyominoes (we let the reader construct counter-examples as a tricky exercise).

We prove the $O(\log n)$ bound of Theorem 4 by providing a shooting algorithm with at most $O(\log n)$ misses for locating the position of the ship. We call it the *staircase shooting algorithm*.

The Staircase Shooting Algorithm

The staircase shooting algorithm for HV-convex polyominoes works in two phases. The first phase consists of two sequences of horizontal shots going away from the origin in both horizontal directions. First we shoot at (k,0) with an increasing $k=1,\ldots,k^+$ until we obtain a miss at $k=k^+$. We proceed similarly in the negative direction until we obtain a miss at $k=k^-$. This way, we determine two values $k^-<0$ and $k^+>0$ such that all the shots (k,0) with $k^-< k < k^+$ are hits while $(k^-,0)$ and $(k^+,0)$ are both misses. The difference k^+-k^-+1 provides the length ℓ of the row of S containing the unknown position p. We used 2 misses to obtain the value of ℓ and concluded the first phase.

We now present the decision tree of the remainder of our algorithm. At any node, the set P corresponds to the set of possible positions. The number of rows of length ℓ in S is denoted L. After the first phase, we know that the unknown position p belongs to one of these L rows of length ℓ and we know the horizontal position is the k^- -th point of the row. Hence, at this point, we have |P| = L with at most one position in P for each row. The positions are denoted p_i for $1 \le i \le |P|$, ordered by y-coordinates. It follows from Lemma 3 that the sequence of the x-coordinates of p_i is either increasing or decreasing. We assume without loss of generality that the sequence is increasing, the other case being analogous. The problem is to further reduce the set P of possible positions. At any point, if |P| is at most 2, then we distinguish the 2 possible positions with only 1 additional miss.

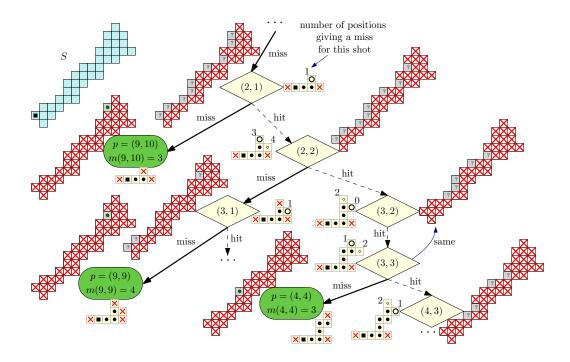


Figure 7 Second phase of the staircase algorithm on an HV-convex polyomino. Only part of the tree is represented.

We now describe the second phase, assuming $|P| \geq 3$. The sequence of hits follows a monotone 4-connected path (s_1, \ldots, s_J) of J points of S with $s_0 = (k^+ - 1, 0)$ and shaped as a staircase going up and to the right, that is either $s_{j+1} = s_j + (1, 0)$ or $s_{j+1} = s_j + (0, 1)$. For each j, we have to choose s_{j+1} among the two possibilities. We proceed as in the heuristic described in Section 2.1, choosing to shoot at the position x that minimizes the number of positions $p_i \in P$ for which we would have a miss and let x' denote the other choice. We now consider the two possible outcomes after shooting at x.

- The child node after a *hit*: At this new node, we have a new set of positions P (which may or may not have been reduced), an unchanged number of misses, and a new node $s_{i+1} = x$ appended to the path.
- The child node after a miss: In this case, the number of misses increased by 1 and we cannot append x to the path, since $x \notin S$. We proceed with another shot at position x' set to the other possibility to build the staircase path. If x' is also a miss, then we determined that the position p is the top-most point of P namely $p = p_{|P|}$ (Claim 5). However, if x' is a hit, then we append $s_{j+1} = x'$ to the staircase path. In this case, we will show that at least 1/3 of possible positions P have been discarded (Claim 6).

Proof of the Claims

We consider the conditions of the algorithm at a current node associated to a monotonous staircase path (s_1, \ldots, s_J) with $s_1 = (k^+ - 1, 0)$ such that all shots s_j for $j = 1, \ldots, J$ provided hits. The set of the possible positions is a set of |P| points $p_1, \ldots, p_{|P|}$ at the k^- -th position in rows of length ℓ . The path s_1, \ldots, s_J being all hits, we know that for any possible position p_i and any shot s_j of the path, the sum $p_i + s_j$ is a point of S. We remind the

reader that the points p_i are ordered by y-coordinates and that we have assumed without loss of generality that their x-coordinates are increasing.

 \triangleright Claim 5. We consider the two new possible shots $s_j + (1,0)$ or $s_j + (0,1)$. For all possible positions p_i with i < |P|, one of the two shots provides a hit. In other words, the unique possible position for which we might obtain two misses is the top-most $p_{|P|}$.

Proof. We have to prove that for any possible position p_i with i < |P|, then either $s_j + (1,0)$ or $s_j + (0,1)$ provides a hit. It means that either $p_i + s_j + (1,0) \in S$ or $p_i + s_j + (0,1) \in S$. This property is a direct consequence of Lemma 2, because $p_i + s_j \in S$, $p_{|P|} + s_j \in S$, and $p_{|P|} + s_j$ is in the northeast quadrant of $p_i + s_j$ (namely the x and y-coordinates of $p_i + s_j$ are respectively lower than the ones of $p_{|P|} + s_j$).

Claim 5 leads to a second claim under the assumption that $|P| \geq 3$.

 \triangleright Claim 6. At each current node with $|P| \ge 3$, by choosing between $s_j + (1,0)$ or $s_j + (0,1)$ the shot for which the number of possible positions $(p_i)_{1 \le i \le I}$ remains the largest, the number of positions providing a miss is at most $\frac{2}{3}|P|$.

Proof. Let $P_{(1,0)}$ be the set of positions p_i such that $p_i + s_J + (1,0) \in S$ and let $P_{(0,1)}$ be the set of of positions p_i such that $p_i + s_J + (0,1) \in S$. Let $n_{(1,0)} = |P_{(1,0)}|$ and $n_{(0,1)} = |P_{(0,1)}|$. According to the claim 5, with the exception of the topmost possible position $p_{|P|}$, all the others give a hit for one of the two possible shots. Hence, we have $n_{(1,0)} + n_{(0,1)} \ge |P| - 1$ and

$$\max(n_{(1,0)},n_{(0,1)}) \geq \frac{|P|-1}{2} \geq \frac{|P|}{3},$$

since $|P| \ge 3$. Then with the shot $s_J + (1,0)$ or $s_J + (0,1)$ corresponding to the maximum of $n_{(1,0)}, n_{(0,1)}$, we have at least 1/3 of the possible positions giving a hit.

Complexity Analysis

We need to count the number of misses that the staircase algorithm takes in the worst case. The first phase of the staircase algorithm uses 2 misses. In the second phase, until the number of possible positions falls under 3, each miss reduces the number of possible positions by a factor of at most 2/3 of the previous value. Since the initial value of |P| is at most n, the number of misses during this phase is at most k where k is the smallest integer verifying $(2/3)^k n \leq 3$. It follows that $k = O(\log n)$. In the last step, we finish the computation with at most 2 more misses.

4 Digital Convex Sets

A shape $S \subset \mathbb{Z}^2$ is digital convex if there exists a convex polygon $K \subset \mathbb{R}^2$ such that $S = K \cap \mathbb{Z}^2$. Digital convexity is a stronger property than HV-convexity, however it does not imply 4-connectivity. We can test if a set $S \subset \mathbb{Z}^2$ is digital convex by verifying if $\operatorname{conv}(S) \cap \mathbb{Z}^2 = S$ (Figure 8), where $\operatorname{conv}(S)$ denotes the continuous convex hull of S. This property is exploited in [6] to test digital convexity in linear time.

In this section, we investigate the Battleship complexity of digital convex sets. We choose this family of lattice sets not only because it is one of the main classes of geometric shapes but also because in a continuous variant of the problem, the Battleship complexity of the convex sets is bounded by a constant. Determining if the same holds for the digital version is an intriguing question. In Section 4.1, we prove a new version of the Blaschke-Lebesgue inequality and in Section 4.2, we present an $O(\log \log n)$ algorithm.

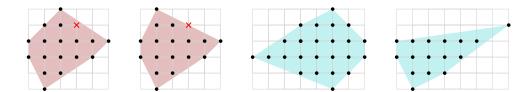


Figure 8 Digital convexity. The two lattice sets on the left are not digital convex while the two on the right are, since there is no other lattice point in their convex hulls.

4.1 Discrete Blaschke-Lebesgue Inequality

Digital convex sets have inequalities relating the lattice diameter and the lattice width. First, we recall their respective definitions. Let S be a digital convex set. Its lattice diameter d(S) is the maximum number of points of S on a line, minus 1 (Figure 9). It follows that the lattice diameter of a single point is 0. A Diophantine line is a line containing at least two lattice points. Two Diophantine lines are consecutive if they are parallel to each other and there is no lattice point between them. The lattice width w(S) of S is the minimum number of consecutive Diophantine lines covering S, minus 1 (Figure 9). The lattice width of a single point is again 0. More formally, the lattice width can be expressed as



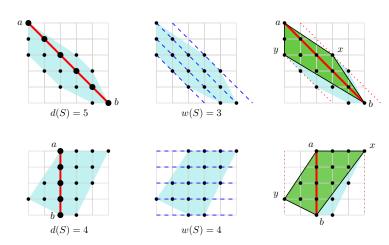


Figure 9 Diameter and lattice width of two lattice sets. On the right, we show the quadrilaterals xayb used in the proof of Lemma 8.

The continuous width of a convex body K is the minimum distance between two parallel lines enclosing K and is denoted by width(K). The Blaschke-Lebesgue theorem states that the area of a convex body $K \subset \mathbb{R}^2$ is at least $\frac{\pi - \sqrt{3}}{2} width(K)^2$. This lower bound is achieved when K is the so called Reuleaux triangle. I. Bárány and Z. Füredi [4] provided the following discrete version of the theorem.

▶ **Lemma 7.** For any digital convex set S, we have $w(S) \leq \lfloor \frac{4}{3}d(S) \rfloor + 1$ and for any fixed diameter, this bound is best possible.

This inequality is not exactly an equivalent of the Blaschke-Lebesgue theorem since a lower bound on the discrete diameter does not directly provide a lower bound on the area. It remains a small gap to fill in order to obtain a more standard equivalent of the Blaschke-Lebesgue theorem for digital convex sets. We provide a new discrete inequality closer to the original Blaschke-Lebesgue theorem where the number of points of the lattice set S plays the role of the area and the lattice width plays the role of the width.

▶ **Lemma 8.** For any digital convex set S of n points, we have $n \ge \frac{3}{8}w(S)^2 - \frac{1}{2}w(S) + 3$.

Proof. Let us denote a and b the pair of extreme points providing the diameter d(S). It follows b-a=d(S)v where v is the vector in the direction b-a with coprime coordinates. Let u be the rotation of v by $\frac{\pi}{2}$. We consider the points x and y of S minimizing and maximizing the dot product with u. By definition of the lattice width, $u \cdot (y-x) \ge w(S)$ (i). The four points x, a, y, and b define the convex quadrilateral xayb (Figure 9). Its area is $A=\frac{1}{2}|\det(y-x,b-a)|=\frac{1}{2}|d(S)u\cdot(x-y)|$. With (i), we obtain $A\ge \frac{1}{2}d(S)w(S)$ (ii).

Pick's theorem allows us to calculate the number of lattice points in the quadrilateral xayb from its area. We recall the formula $A=i+\frac{e}{2}-1$ where i is the number of interior points and e the number of points on the boundary of xayb. By denoting n_{xayb} the number of lattice points in the quadrilateral xayb, we have $n_{xayb}=i+e$. Then Pick's formula provides $n_{xayb}=A+1+\frac{e}{2}$. The number of points on the boundary of the quadrilateral being at least 4, we have $n_{xayb} \geq A+3$. With the bound (ii) on the area A, we obtain $n_{xayb} \geq \frac{1}{2}d(S)w(S)+3$. As the set S is digital convex, it contains all the lattice points in the quadrilateral xayb: $n \geq n_{xayb}$. Then we have $n \geq \frac{1}{2}d(S)w(S)+3$ (iii).

Lemma 7 provides the bound $w(S) \leq \frac{4}{3}d(S)+1$ which can be rewritten $d(S) \geq \frac{3}{4}(w(S)-1)$. With (iii), it gives $n \geq \frac{3}{8}w(S)^2 - \frac{1}{2}w(S) + 3$.

We can write a similar bound which is easier to use as follows.

▶ **Lemma 9.** For any digital convex set S of n points, we have $n \ge \frac{1}{4}w(S)^2$.

Proof. We have $\frac{1}{4}x^2 \leq \frac{3}{8}x^2 - \frac{1}{2}x + 3$ for any real x. Then we can rewrite Lemma 8 with $\frac{1}{4}w(S)^2$ as new lower bound. We could even write $n \geq \frac{1}{4}w(S)^2 + 2$.

Lemma 9 shows that the lattice width is bounded by the square root of the number of points of a digital convex sets. This relation is the key point for proving the complexity of the next algorithm.

4.2 Algorithm with $O(\log \log n)$ Misses

In this section, we prove the following theorem.

▶ **Theorem 10.** For any digital convex set S of n points, the Battleship complexity $c(S) = O(\log \log n)$.

We call this algorithm the *width shooting algorithm* because it is mainly based on shots in the direction given by the lattice width of the set of possible positions. Next, we describe the algorithm.

Consider a node in the tree associated with a set P of possible positions. Initially P = S, but as the algorithm progresses, positions will be removed from P. We compute the lattice width w(P), which is achieved by a vector $v \in \mathbb{Z}^2$ with coprime coordinates. Then, we rotate v by $\frac{\pi}{2}$, obtaining a vector u that is parallel to w(P) + 1 lines covering the set P. Then, we shoot in directions u and -u with shots of the form ku for positive and negative integer k until we obtain misses at points k^+u and k^-u with hits in between. These two misses and the previous hits lead to a new current node with a new set of possible positions that we denote P'.

We repeat this procedure from node to node until we obtain a set of possible positions whose convex hull has fewer than 25 points. When we reach this value, then any shooting algorithm can be used with at most 24 misses. Theorem 10 follows from the claim that this algorithm has $O(\log \log n)$ misses.

Convex Hull of the Possible Positions

The main procedure of the width shooting algorithm uses shots ku with $k \in \mathbb{Z}$ in direction u until finding the two boundary points of the ship in this direction. After this sequence of shots, due to the digital convexity of S, the new set of possible positions P' has the following property.

 \triangleright Claim 11. The convex hull of P' contains at most one point on each Diophantine line parallel to u.

Proof. Let $k^+ \in \mathbb{Z}^+$ and $k^- \in \mathbb{Z}^-$ be the first positive and negative integers for which the shots ku give a miss (starting from k=0). The difference $k^+ - k^- - 1$ is equal to the length ℓ of the intersection of the shape S and the Diophantine line p + ku for $k \in \mathbb{Z}$. After the two misses obtained with the shots k^+u and k^-u , the set P' of the possible positions satisfies (i) $(P' + k^+u) \cap S = \emptyset$ and (ii) $(P' + k^-u) \cap S = \emptyset$.

As the previous shots are hits, we also have $P'+(k^+-1)u\subset S$ and $P'+(k^-+1)u\subset S$. According to the digital convexity of S, it follows from the two last inclusion that the convex hulls of these two sets are still included in S: $\operatorname{conv}(P'+(k^+-1)u)\cap \mathbb{Z}^2\subset S$ and $\operatorname{conv}(P'+(k^-+1)u)\cap \mathbb{Z}^2\subset S$. With (i) and (ii), we obtain $(P'+k^+u)\cap\operatorname{conv}(P'+(k^+-1)u)=\emptyset$ and $(P'+k^-u)\cap\operatorname{conv}(P'+(k^-+1)u)=\emptyset$. With translations, it leads to (iii) $(P'+u)\cap\operatorname{conv}(P')=\emptyset$ and (iv) $(P'-u)\cap\operatorname{conv}(P')=\emptyset$.

To arrive at a contradiction, we assume that there exists a pair of distinct points in the convex hull of P' and on the same Diophantine line parallel to u. In [4, 5], they show that a segment in direction u, included in the convex hull of P' and of maximal length has a vertex of the convex hull $a \in P'$ as an endpoint. Hence, we have that a is a vertex of the convex hull of P' and as the maximal length is at least ||u||, either a + u or a - u is in the convex hull of P'. It contradicts either (iii) or (iv).

Complexity Analysis

We prove Theorem 10 by computing the worst case number of misses of the width shooting algorithm. At the beginning, the set of the possible positions P is initialized as S. Its convex hull contains no more than the n=|S| points of P. After the first step, according to Claim 11, the convex hull of the new set of positions P' has no more than one point per Diophantine line in the chosen direction u. It follows that the number of points of the convex hull of P' is less or equal to the number of Diophantine lines covering P which is w(P)+1 since we choose the direction u providing this value. We use now the bound of Lemma 9: the inequality $n \geq w(S)^2/4$ leads to $w(S)+1 \leq 2\sqrt{n}+1$. For n larger than 25, we have $2\sqrt{n}+1 \leq n^{3/4}$. It means that except if the number of possible positions falls under 25, the convex hull of the new set of possible positions contains fewer than $n^{3/4}$ lattice points.

By iterating k times the procedure (each time uses 2 misses), we have a set of possible positions whose convex hull contains at most $n^{(3/4)^k}$ points. The number of iterations k to get to fewer than 25 points is hence $O(\log \log n)$. Since each iteration has a constant number of misses, the total number of misses is also $O(\log \log n)$.

5 Conclusion and Open Problems

A simplified version of the children's game Battleship leads to numerous nontrivial questions and algorithms that we had a lot of fun to work on. We worked on the digital version of the problem, which is directly connected to the actual game. However, a continuous variation may also raise interesting questions.

Let $S \subset \mathbb{R}^2$ be a convex body. In the continuous version, instead of querying a point, the player can shoot along a ray until finding a miss (ray-shooting queries). The information that the player gets is the position of the boundary point of S on the ray. The problem consists of recovering the unknown position p of S with a small number of shots and it can be solved in the following manner. Let v denote the direction of a diameter of S. We shoot in directions v and -v from the origin and determine with two queries the length of the line segment in direction v that passes through the origin. Since the direction v is a diameter direction, it is not possible to hit two parallel edges in the ray-shooting queries. Hence, there are at most two points that can give the same two results from the ray shooting queries. A third and last query is sufficient to distinguish these two points.

We conclude by listing several questions that remain open.

- 1. Given a finite shape $S \subset \mathbb{Z}^2$, what is the complexity to actually calculate its Battleship complexity c(S)? Is the problem NP-complete as in the case of general minimal decision trees?
- 2. We consider the greedy shooting heuristic choosing at each node the shot providing the minimal number of misses. Does the heuristic provide an $O(\log n)$ approximation to the minimum number of misses? Does there exist better approximation algorithms?
- 3. For the class of polyominoes that are not HV-convex, we can build examples showing that the Battleship complexity is $\Omega(\log n)$. However, there is still a big gap with the upper bound of n-1. Can this gap be reduced?
- 4. For the class of digital convex sets, we provide an algorithm with at most $O(\log \log n)$ misses but in practice, the largest Battleship complexity that we found with the heuristic is only 3 as for continuous shapes. Is it possible that the Battleship complexity of the digital convex sets is also bounded by a constant?
- **5.** Are there some other interesting classes of lattices sets for which efficient shooting algorithms can be found?
- **6.** Lemma 8 states the inequality $n \ge \frac{3}{8}w(S)^2 \frac{1}{2}w(S) + 3$ providing a lower bound on the number of points n of a digital convex set S according to its lattice width w(S). This discrete version of Blaschke-Lebesgue inequality is however not tight. What is the best bound that can be achieved?
- 7. We defined the Battleship complexity in terms of the maximum number of misses. We could define an average version of the complexity, in which the average of m(x) for $x \in S$ is considered instead. What can be said about the average complexity?
- 8. If we count the total number of shots, instead of the number of misses we can adapt the algorithm from Section 4.2 to obtain an algorithm for digital convex shapes that uses $O(\log n)$ shots and that is optimal. What is the complexity of this variation for HV-convex polyominoes?
- **9.** What is the complexity of the continuous version for different classes of shapes if both rotations and translations are allowed? Is it still constant for convex shapes?

References

- 1 Micah Adler and Brent Heeringa. Approximating optimal binary decision trees. In 11th Approximation, Randomization and Combinatorial Optimization, APPROX 2008, pages 1–9, 2008. doi:10.1007/978-3-540-85363-3_1.
- 2 Esther M. Arkin, Michael T. Goodrich, Joseph S. B. Mitchell, David M. Mount, Christine D. Piatko, and Steven Skiena. Point probe decision trees for geometric concept classes. In *Third Workshop on Algorithms and Data Structures, WADS 1993*, pages 95–106, 1993. doi: 10.1007/3-540-57155-8_239.
- 3 Esther M. Arkin, Henk Meijer, Joseph S. B. Mitchell, David Rappaport, and Steven Skiena. Decision trees for geometric models. In *Nineth Annual Symposium on Computational Geometry*, SoCG 1993, pages 369–378, 1993. doi:10.1145/160985.161167.
- 4 Imre Bárány and Zoltan Füredi. On the lattice diameter of a convex polygon. *Discrete Mathematics*, 241(1):41 50, 2001. Selected Papers in honor of Helge Tverberg. doi: 10.1016/S0012-365X(01)00145-5.
- 5 Imre Bárány and Janos Pach. On the number of convex lattice polygons. *Combinatorics*, *Probability and Computing*, 1(4):295–302, 1992. doi:10.1017/S0963548300000341.
- 6 Loïc Crombez, Guilherme D. da Fonseca, and Yan Gérard. Efficient algorithms to test digital convexity. In *International Conference on Discrete Geometry for Computer Imagery, DGCI 2019*, pages 409–419, 2019. doi:10.1007/978-3-030-14085-4_32.
- 7 Laurent Hyafil and Ronald L. Rivest. Constructing optimal binary decision trees is NP-complete. Information Processing Letters, 5(1):15–17, 1976. doi:10.1016/0020-0190(76)90095-8.
- Daniel M. Kane, Shachar Lovett, and Shay Moran. Near-optimal linear decision trees for k-sum and related problems. *Journal of the ACM*, 66(3), 2019. doi:10.1145/3285953.
- 9 Lior Rokach and Oded Maimon. Data Mining With Decision Trees: Theory and Applications. World Scientific Publishing Co., 2nd edition, 2014.