

Catalytic access to anhydrohexitols and their isomerization

Mathieu Sauthier, Isabelle Suisse, Florence Popowycz, Sylvie Moebs-Sanchez, Maïwenn Jacolot

▶ To cite this version:

Mathieu Sauthier, Isabelle Suisse, Florence Popowycz, Sylvie Moebs-Sanchez, Maïwenn Jacolot. Catalytic access to anhydrohexitols and their isomerization. Amélia Pilar Rauter; Thisbe K Lindhorst; Yves Queneau. Carbohydrate Chemistry: Chemical and Biological Approaches, 45, Royal Society of Chemistry, pp.305-335, 2021, Carbohydrate Chemistry, 978-1-83916-390-6. 10.1039/9781839164538-00305. hal-03543793

HAL Id: hal-03543793

https://hal.science/hal-03543793

Submitted on 5 Dec 2023

HAL is a multi-disciplinary open access archive for the deposit and dissemination of scientific research documents, whether they are published or not. The documents may come from teaching and research institutions in France or abroad, or from public or private research centers.

L'archive ouverte pluridisciplinaire **HAL**, est destinée au dépôt et à la diffusion de documents scientifiques de niveau recherche, publiés ou non, émanant des établissements d'enseignement et de recherche français ou étrangers, des laboratoires publics ou privés.

Catalytic access to anhydrohexitols and their isomerization

Mathieu Sauthier,*a Isabelle Suissea and Florence Popowyczb, Sylvie Moebs-Sanchez^b and Maïwenn Jacolot^b

5 DOI: 10.1039/b000000x [DO NOT ALTER/DELETE THIS TEXT]

Anhydrohexitols industrially relevant agro-based Abstract: are and polyhydroxylated derivatives. Isosorbide and sorbitans are obtained from sorbitol and are used for the production of surfactants, plasticizers and solvents. Isomannide and isoidide are stereoisomers of isosorbide with a high industrial potential which 10 is hampered essentially by their poor accessibility. The efficient chemical access to these key molecules is an issue for further industrial developments and this has prompted academics and industrials to search for efficient processes. This chapter gives an overview of the industrial interest of anhydrohexitols and more particularly focuses on their synthesis by catalytic means from biobased molecules. 15 Dehydration and isomerization reactions that involve polyols or biopolymers are presented and discussed from the point of view of selectivity issues.

1 Introduction: The industrial leading Anhydrohexitols

The family of anhydrohexitols is obtained from the intramolecular mono- or didehydration of hexoses. The most largely available hexose is sorbitol, 1 obtained 20 from the hydrogenation of glucose. This large availability is due to the fact that glucose is clearly the most abundant natural molecule available on Earth, widely found in the composition of cellulose, starch and sucrose. Sorbitol dehydration has been, since decades, a major industrial process used for the production of sorbitans and isosorbide (Scheme 1). Sorbitans are mainly composed of mono-25 tetrahydrofuranic compounds typically used for the production of neutral and agrobased surfactants after an esterification step with fatty acids ("Span"). The hydrophilic lipophilic balance can be tuned by varying the substitution degree and length of the aliphatic chains. Ethoxylation of the free hydroxy groups of the sorbitans followed by an esterification step allows an access to a particular class of 30 surfactants called "Tween". Both families of surfactants are generally regarded as safe³ and are commonly used in pharmaceuticals, cosmetics, paints or as emulsifiers in food. Isosorbide is a diol with a fused bis(tetrahydrofuran) moiety. This rigid scaffold is clearly an important characteristic of the molecule in comparison to other industrially available and more flexible aliphatic diols such as ethylene glycol, 35 propylene glycol, propane-1,3-diol or butane-1,4-diol. Isosorbide has found applications as monomer⁴ for the production of polycarbonates and polyesters.^{5,6} Further derivatizations have been used for the production of solvents (dimethyl isosorbide - DMI),7 plasticizers (isosorbide diesters),8 or vasodilatator (mono and dinitrates).9 This feature combined with the use of agro-resources (glucose and 40 sorbitol) for the production of isosorbide are strongly attractive elements for the development of the production of the molecule in the coming years. However, if the hydrolysis and hydrogenation steps for the production of sorbitol 10 have proven a very high efficiency with nearly quantitative yields, the anhydrisation steps that lead to sorbitans and isosorbide from sorbitol are clearly trickier. In particular for the synthesis of isosorbide, the reaction conditions are generally harsh, necessitate acidic conditions and lead to complex mixtures of products. This step is crucial for the whole process as the non-quantitative yields correspond to the production of large amounts of wastes and side products that are only poorly valorised. There is clearly in this field a great need for highly efficient industrial chemical processes for sorbitol anhydrisation. This means improved selectivies toward the targeted anhydrohexitols, soft reactions conditions, short reaction times, low cost starting reagents/catalysts, high reactant concentrations as well as simple purification procedures (catalyst removal/recycling, product purification).

Scheme 1 The industrial uses of sorbitans and isosorbide²⁻⁹

Beyond the transformation of sorbitol into the corresponding sorbitans and isosorbide, other less straightforwardly accessible stereoisomers are also of great significance. In particular, in the family of the dianhydrohexitols, isomannide and isoidide drive a particular interest. In comparison to isosorbide that bears an exo and an endo position, isomannide and isoidide are respectively bis-endo and bis-exo 20 derivatives (Scheme 2). The endo position favours the formation of an intramolecular hydrogen bond that explains its higher acidity in comparison to the hydroxy group on the exo position. The exo position is elsewhere less sterically hindered that the endo position. By choosing appropriate reaction conditions, both positions can be selectively alkylated or esterified. 11 Isomannide and isoidide have 25 different physico-chemical properties and chemical reactivities in comparison to isosorbide and, hence, can be more attractive for targeted applications. As example, polyesters prepared from dianhydrohexitols and aliphatic dicarboxylic acids show different properties. 12 The Mn and Tg of the polyesters are generally higher with isoidide than with isosorbide. For isoidide, the development of a selective and high 30 yield catalytic access is a key to envisage their industrial use.

⁵ Scheme 2 The three isomers of the 1,4:3,6-dianhydrohexitols^{11,12}

2 The synthesis of isosorbide from sorbitol

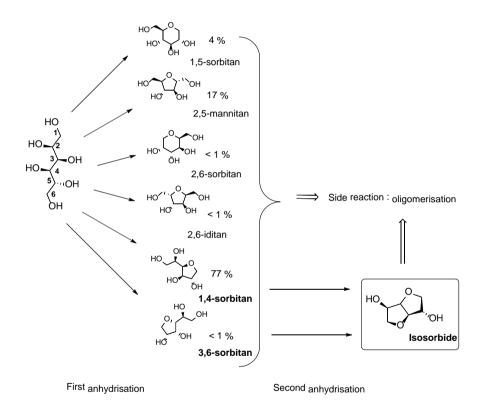
2.1 Selectivity issues in the sorbitol anhydrisation steps

The anhydrisation of sorbitol is an intramolecular reaction that leads to the 10 formation of molecules with one tetrahydrofuranic scaffold (monoanhydrisation / sorbitans) and two tetrahydrofuranic scaffolds (dianhydrisation / isosorbide). Acids are often used as catalysts (vide infra for catalysts used). It is noteworthy that solvent free conditions can be advantageously applied as sorbitol and isosorbide are melted at the reaction temperatures generally used (above 100 °C). By using 15 appropriate reaction conditions, the process can be efficiently limited to the products of monoanhydrisation. Typically, for preferential sorbitans synthesis, the first anhydrisation step promoted by acids such as PTSA or H₂SO₄ is run at 100 °C to 120 °C. 13 Higher temperatures are needed to push the process up to the formation of isosorbide. The more difficult second cyclisation can be attributed to cycle strains, 20 the formation of adducts with sulfuric acid has been also proposed to explain this phenomenon.¹⁴ Sorbitans are indeed obtained as a mixture of isomers. The formation of the different products is due to the existence of several possible cyclisation pathways (Scheme 3). 1,4-p-Sorbitan is commonly obtained as the major product of reaction along with lower amounts of 2,5-mannitan and 1,5-mannitan. Other 25 monoanhydrohexitols are obtained in very low amounts. The reaction mechanism for 1,4-sorbitan formation is clearly a SN₂ type mechanism (attack of the hydroxy group of C4 on C1) as the carbon configurations are retained and a similar mechanism is very likely to explain the formation of all the sorbitan isomers (See Scheme 4 for the example of 1,4-sorbitan). Very low amounts of racemization evidence a negligible 30 contribution of SN₁ mechanism. 14 The formation of 1,2-epoxide as intermediate has also been postulated to account for the formation of 2,5-anhydro-D-mannitol (2,5mannitan in Scheme 3).15

1,4-Sorbitan and 3,6-sorbitan are the two intermediate products issuing from the first dehydration step that will lead to the formation of isosorbide after the second dehydration step (See Scheme 4 for the example of the transformation of 1,4-sorbitan in isosorbide). The formation of other isomers after the first dehydration step is thus not productive for isosorbide synthesis and largely contributes to the loss in isosorbide yield. The polymerisation of monoanhydrohexitols under acidic conditions is also a source of production of waste. Sorbitol and isosorbide are

susceptible to be involved in such processes and drops of yields with long reaction times are commonly observed. The corresponding products often referred as "humins" are waxy and strongly coloured. In comparison to sorbitans and humins, isosorbide is solid at room temperature with a lower boiling point. Isosorbide is thus generally separated from the crude through distillation and can be further purified by crystallisation. Depending on the level of purity, polymer grade (> 99.5 % purity) and technical grade (> 98 % purity) are accessible.

Improved regioselectivities on cyclisation steps (formation of 1,4-sorbitan and 3,6-sorbitan) as well as the limitation of the polymerisation processes are targeted to get high reaction yields in isosorbide. Choice of homogeneous and heterogeneous catalysts and optimization of reaction conditions are keys to address these issues.



15 Scheme 3 First and second sorbitol anhydrisation reactions / selectivity issues 15

20

Scheme 4 Mechanism of the acid catalyzed sorbitol anhydrisation. Example of the main anhydrisation pathway: Sorbitol to 1,4-sorbitan to isosorbide. ¹⁴

5 2.2 Homogeneous catalysts for sorbitol dehydration

The dehydration steps are clearly favoured by strongly acidic catalysts that activate the hydroxy groups through a protonation step. It is thus not surprising that mineral strong acids¹⁶ and in particular sulfuric acid (1 mol %; 135 °C under vacuum; 77 % isolated vield after 20 h)¹⁷ or hydrochloric acid¹⁸ have been early used. Very short reaction times are accessible by using microwave activation and this approach has for example been performed for the synthesis of [U-14C] labelled isosorbide (3 min of reaction under 1300 W for 34 mg of sorbitol with 5 µL of H₂SO₄ and 500 μL of undecane). ¹⁹ Strong organic acids such as sulfonic acids (methanesulfonic acid, trifluoromethanesulfonic acid, p-toluenesulfonic acid) have 15 also shown their efficiency and typically give identical yields (between 65 % and 70 %) to the experiments with sulfuric acid under similar reaction conditions (1 mol % acid, 160 °C, 0.5 h).²⁰ The strength of the acid is a key parameter for the efficient anhydrisation of sorbitol and negative pKa values are needed to access the higher reaction rates. The comparison of the reaction rates obtained with various acids 20 shows that no improvement is obtained by using stronger acids than methanesulfonic acid (pKa = - 1.9).²⁰ Weaker acids have however been used in stoichiometric amounts (chloropyridinium salt, pKa = 5.2)²¹ at 160 °C or catalytic amount of NaHSO₄ (HSO₄ $^{-}$ / SO₄ $^{2-}$, pKa = 1.9) with harsh reaction conditions (MW, 210 $^{\circ}$ C)²² without noteworthy selectivity improvement in comparison to stronger acids. The 25 nature of the used acid has a clear impact on the reaction rate but, surprisingly, doesn't affect the selectivity of the reaction. Whatever the nature of the acid, the isosorbide selectivity remains rather similar with most acids used in catalytic amounts. Cheap and non-volatile inorganic acids such as H₂SO₄ are thus industrially preferred to more costly strong organic acids. The use of a mixture of formic acid or 30 acetic acid with fluorhydric acid is a rare example of dramatical change in selectivity issues.²³ After 20 h of reaction at 20 °C, by using 1 equivalent of formic acid and five parts of HF, isosorbide was obtained with 70 % yield. It is however particularly noteworthy that 3,6-sorbitan was obtained as intermediate product of reaction. The dramatic change of selectivity in the first dehydration step was

explained by the intermediate formation of cyclic acetoxonium (with acetic acid) intermediate that favours the formation of 3,6-sorbitan in respect to other isomers. This can be understood by considering in situ protection/deprotection steps that favour changes in the reaction selectivity. Acetoxonium ions were in that case first 5 formed from sorbitol and one equivalent of carboxylic acid as evidenced by ¹³C NMR analysis. The thus formed intermediate was further involved in an intramolecular anhydrisation step that led to the preferential formation of 3,6sorbitan instead of 1,4-sorbitan. In line with this approach, isosorbide esters have been involved in dehydration reactions.²⁴ Isosorbide esters were thus obtained and 10 free isosorbide could be recovered after ester hydrolysis. The high temperature used for the reaction led to the formation of isosorbide with 80 % of selectivity. The use of dimethyl carbonate as solvent with sorbitol and 5 mol % of DBU yielded isosorbide with an almost quantitative isolated yield after 24 h of reaction (reflux temperature).²⁵ In comparison to acid catalyzed processes, the mechanistic pathway 15 is very different (Scheme 5). Sorbitol is first involved in a trans-carbonatation reaction that leads to the carboxymethylation of the two primary hydroxy groups. The methoxycarbonyl groups then acts as leaving group in intramolecular nucleophilic substitutions leading to the construction of the furanic rings, highlighting the pivotal role of the base in both steps. The use of dimethyl carbonate 20 is particularly attractive for the high selectivity and yield in isosorbide. Example of such high isolated yields in isosorbide are rare. Still, the protocol suffers from the use of dimethylcarbonate as stoichiometric reactant and solvent that needs to be removed from the product.

25 **Scheme 5** Isosorbide synthesis with dimethyl carbonate²⁵

Solvents have been elsewhere used as reaction medium for sorbitol anhydrisation. If solvent-free conditions that avoid tedious recycling steps are generally preferred, other solvents than dimethyl carbonate have however been tested. Water and catalyst ₃₀ free conditions have been applied as under high temperature (higher than 300 °C) the water self-ionization is sufficient to promote the reaction (57 % yield of isosorbide after 2 h of reaction, [sorbitol] = 1 mol.L⁻¹). Addition of CO₂ (300 MPa) further accelerates the reaction rate by acidifying the medium.²⁷ As sorbitol is a very polar starting materials, it is not surprising that ionic liquids have also been 35 evaluated as reaction media. ZnCl₂ molten salts have been used and 85 % of HPLC yield in isosorbide has been obtained after 270 min of reaction at 200 °C (1:12 weight of sorbitol:70% ZnCl₂ in water).²⁸ Hydrophobic organic ionic liquids (Scheme 6) were also used with PTSA as catalyst (5 mol %) and afforded 60 % yield of isosorbide after 10 min under microwave irradiation. The product of reaction was 40 extracted from ionic liquid by using a water/dichloromethane biphasic system and thus allowed the solvent recycling up to five times.²⁹ Brønsted acidic ionic liquids (Scheme 6) have been also used and despite of their recyclability, they don't drastically improve the yields obtained with other catalytic systems (85 % HPLC yield with 0.6 mol % catalyst: R=CH₃, X⁻=CF₃SO₃⁻, 130 °C, 4 h).³⁰

Scheme 6 Ionic liquids used as solvents^{29,30}

Lewis acids are alternative catalysts that can be used to promote anhydrisation reactions. From the use of a metal, one can expect coordination with sorbitol that would contribute to favour different reaction intermediates and thus, reaction selectivities. AlCl₃ and SnCl₄ have been very early used as catalysts. ¹⁶ Metal tosylates M(OTs)_n have shown comparable catalytic activity with sulfuric acid under similar reaction conditions. ³¹ Comparative experiments that imply a broad range of metal tosylates showed that trivalent metals such as Cr(OTs)₃, Fe(OTs)₃ and Bi(OTs)₃ afforded more active catalysts than divalent species. ³² As the best activity compared well with those obtained with sulfuric acid without noticeable selectivity improvement, the use of more costly metal salts doesn't appear as a viable alternative to simple inorganic acids.

2.3 Heterogeneous catalysts for sorbitol dehydration

30

While homogeneous catalysts present the advantages of high specific activities and potential for selectivity tuning *via* ligands variation, heterogeneous catalysts offer the advantages of simple separation and recovery. The possibility to synthesize new catalytic materials with specific active sites on catalysts surface allowed the development of heterogeneous catalysis in fine-chemicals production for which selective reactions are highly required.³³ In that context, isosorbide anhydrisation has been largely studied in heterogeneous conditions in the presence of acidic solids such as resins, zeolites and metallic catalysts. Moreover, these catalysts can advantageously replace concentrated and corrosive acids.

The first heterogeneous catalysis was developed by Goodwin in 1980 by using acidic cation-exchange resin Amberlite IR-120 (Rohm and Haas).³⁴ Sorbitol, when boiling under reflux in 1,4-dioxane and ethyl acetate in the presence of Amberlite IR 120 gave isosorbide together with the unreacted starting material. Isosorbide could be distilled from the mixture in 39% yield. After this pioneering work, continuous endeavours have been devoted in this field with numerous solid acidic catalysts as zeolites, sulfonic acid resins and sulfonic acid-modified mesoporous silicas, sulfonated activated carbon, phosphate or sulfated metal oxides, supported

phosphotungstic acid and many others. Several recent reviews are available on sorbitol dehydration to isosorbide covering this large scope of solid catalysts. ¹ Here, a description of the most employed in literature, namely the zeolites and the sulfonated catalysts, will be reported together with very recently described 5 particularly active catalysts.

Zeolites are microporous aluminosilicates minerals commonly used as commercial adsorbents and catalysts. Their well-defined pore structure and adjustable acidity make them highly active for many reactions. Therefore, sorbitol dehydration has successfully been performed in the presence of H-β zeolites with 10 specific Si/Al ratios.³⁵ A 76 % isosorbide yield was obtained with the high-silica Hβ(75) zeolite (Si/Al ratio equal to 75) after a reaction time of 2 h at 127 °C. The authors proposed that acidic sites on internal surface of HB with hydrophobic natures are active for this reaction. At the same time, similar results have been described by Yokoi using a temperature of 200 °C.36 The influence of reaction 15 parameters such as temperature and the catalyst amounts were investigated leading to a maximal yield of isosorbide of 80 %. The reason for this high catalytic activity is ascribed to hydrophobicity of the catalyst surface. Hydrothermal stability is another critical factor in determining the catalytic performance. The zeolite proved also to be reusable four times without loss of activity after calcination at 550 °C 20 allowing the regeneration of the catalyst which was deactivated by the deposition of carbonaceous matters during the dehydration process. Very recently, continuousflow sorbitol dehydration has been proposed by two groups using mild conditions. First, continuous dehydration of sorbitol was successfully achieved in the presence of H-β (38) zeolite at 200 °C, achieving 82% sorbitol conversion and an average of 25 28% isosorbide yield.³⁷ In the same manner, continuous-flow sorbitol dehydration in liquid water was performed on various β zeolites (Si/Al molar ratio used in the study = 12.5; 75 and 150) with conversions up to 94 % and 83 % isosorbide yield. Direct isosorbide production from aqueous glucose solution via hydrogenation on Ni catalyst supported on nitrogen-doped carbon, followed by dehydration of the formed 30 sorbitol to isosorbide was also successfully performed leading to a promising process for further isosorbide industrial production. 38

A novel strategy has been proposed by Xu to control the etherification site of the polyol by ketalization of the terminal-diol group of sorbitol with ketones: highly selective isosorbide formation from sorbitol has been demonstrated in 93 % yield by using methyl isobutyl ketone over the H-beta(20) zeolite catalyst at 170 °C for 2 hours. ³⁹ Recently, the catalytic performances of sulfonic acid-functionalized materials and aluminum containing zeolites in the dehydration of sorbitol to isosorbide in solventless conditions have been described. ⁴⁰ The authors studied the effects of textural properties of these heterogeneous catalysts on the kinetics and the ⁴⁰ selectivity of the reaction. Reactions are performed at relatively moderate temperature (170 °C) with a sorbitol/catalyst mass ratio equal to 20 (Figure 1).

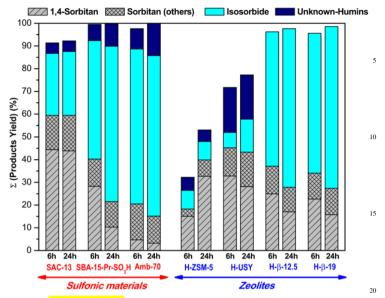


Figure 1 Product yields contained in the dehydration of sorbitol over solid acid catalysts. T = 170 °C, sorbitol/catalyst (wt/wt)= 20/1.40

Sulfonic acid-based catalysts bearing strong Brønsted acid sites (Amberlyst-70, SBA-15-Pr-SO₃H and Nafion SAC-13) provided high activities and production of isosorbide even at moderate temperatures. However, the production of side products as humins was also observed. In the case of zeolites, the authors indicated that the catalytic performance is clearly determined by their framework structures: the β zeolite are the most selective catalyst for the production of isosorbide, though following a slower kinetics than the sulfonic materials. The comparison with an equivalent hierarchical β zeolite (H-β-19) resulted in a slight improvement of the catalytic performance ascribed, according to the authors, to their superior textural properties. Lastly, the use of microporous zeolites with various physical properties presented Table 1 during sorbitol dehydration was recently proposed under high temperature and high pressure. 41

Table 1 Physical properties of the zeolite catalysts and results obtained with these materials during dehydration of sorbitol to isosorbide after 5 h of process at 200 °C in an autoclave. 41

Zeolite	Si/Al	Pore	BET Surface	Micropore	Acidity	Conv.	IS
	Molar ratio	diameter (A°)	area (m²/g)	volume (cm³/g)	Strength (NH ₃ -TPD)	(%)	yield (%)
MWW	13	5.6 x 5.6	420	0.15	++	15.7	11.2
BEA	13	7.6 x 6.4	690	0.19	+	81.1	41.2
		5.5 x 5.5					
FAU	5	7.4 x 7.4	700	0.24	+	53.0	26.1
MOR	10	6.5 x 7.0	410	0.13	+++	n.d.	< 10

		2.6 x 5.7					
MFI	50	5.3 x 5.6	260	0.12	++	39.1	18.5
		5.1 x 5.5					

While the isosorbide (IS) yield doesn't exceed 41.2%, the BEA zeolite proved to be the most interesting catalyst due to its relatively high pores size and its medium acid strength. If the acid strength is too strong as in the case of MFI or MOR, the 5 conversion and yield decreased largely.

Concerning the sulfonic materials, after the initial works of Goodwin³⁴ with Amberlite IR 120, this family of solid acids have been largely used as catalysts in the dehydration reaction of sorbitol. As example, the resin catalyst Amberlyst-15 was evaluated in this process under conventional electric heating or by using 10 microwave irradiation. 42 By using MW heating, the dehydration can be accelerated 20-34 times compared with traditional thermic heating leading to 100 % sorbitol conversion and 60 % isosorbide yield within 2 h (determined by HPLC analyses). There is however little change in the selectivity for isosorbide and sorbitans whatever the heating used. Amberlyst 15 was also used by Lemaire et al. 43 during 15 the preparation of amphiphilic sorbitan monoethers. Thus, sorbitol was heated at 140 °C under 50 bars of hydrogen in the presence of ion-exchange resin such as Amberlyst 15 (0.1 wt%) leading to 83 % conversion of sorbitol. 1,4-Sorbitan and isosorbide were obtained in a ratio of 72:28. Increasing the Amberlyst 15 loading to 10 wt% slightly improved the conversion up to 86 % but isosorbide was then 20 obtained as the major product (81 %). On the same manner, Polaert and coworkers studied the dehydration of sorbitol to isosorbide in the presence of Amberlyst 35 in a solvent-free system and under MW heating. 44 The obtained HPLC yield is up to 70 % and the authors showed that the kinetics of the reaction is only correctly described by a Langmuir-Hinselwood type model, including the adsorption-desorption 25 equilibrium of sorbitol. More recently, other commercial sulfonic acid resins (Purolite and Amberlyst type) have also been evaluated as acid catalysts for the dehydration of sorbitol to isosorbide by the group of Maireless-Tores. 45 These resins differ in their acid properties, as well as in their thermal and mechanical stabilities. Dehydration of sorbitol has been carried out in that case under solvent-free 30 conditions, by melting sorbitol. A maximum yield of 75 % was reached after 12 h at 140 °C under atmospheric pressure by using a 5 wt% of Purolite CT269. A recent study with the ion exchange resin Amberlyst 36 under mild conditions proposed by Chin showed the higher efficiency of that solid catalyst with sorbitol conversion and isosorbide yield >99% after a 4 h reaction at 423 K with catalyst loading of 5 wt%. 46 Numerous other sulfonic acid resins have also been described. 47,48,49,50 As expected, the activities of the catalysts are reliable also to the acidity of the surface. It should be noted the important activity of a superhydrophobic mesoporous

expected, the activities of the catalysts are reliable also to the acidity of the surface. It should be noted the important activity of a superhydrophobic mesoporous polymer-based acid catalyst (P-SO₃H) which was synthesized from solvothermal copolymerization. ⁵¹ This acid solid catalyst is particularly attracting as it promoted significantly the dehydration reaction giving sorbitol conversion higher than 99 % and isosorbide yield at 87.9 % at 140 °C and after 10 h. The unique catalytic properties are reasonably related to the superhydrophobicity and porosity of P-SO₃H. To our knowledge, it is the best result at that moderate temperature with regards to yield.

Active sulfonic catalysts included a sulfonated activated carbon (AC-SO₃H) whose catalytic performance was compared with those of the commercial solid

Amberlyst-36 and sulfated copper oxide.⁵² The best result with 100 % sorbitol conversion and 52 % isosorbide selectivity was obtained over AC-SO₃H at 250 °C. Although AC-SO₃H possessed only 0.5 mmol/g of sulfur content, it showed a similar dehydration activity as Amberlyst-36 (5.4 mmol/g).

Solid sulfonic acids as sulfonic-acid-functionalized micro-bead silica catalysts named SA-SiO₂-X (X = (3-mercaptopropyl)trimethoxysilane = MTPS) has been easily synthesized from micro-bead silica and MTPS and showed excellent catalytic performances. With 60.5 wt.% MPTS loading, 100 % sorbitol conversion and 84 % yield of isosorbide are achieved at 120 °C for 10 h under vacuum. With these conditions, water formed in the reaction is instantly removed from the reactor. The authors attributed this high selectivity to the suitable large pores diameter and high hydrophilicity of the surface which is beneficial to feed (sorbitol) adsorption and product (isosorbide) desorption and inhibits the deposition of coke. Then the catalyst was reused 10 times without noticeable loss of activity and selectivity.

Lastly, there have been a few new interesting mesoporous catalysts described in literature. For example, noticeable active catalysts have been proposed by Dabbawala et al.⁵³ using sulphated titania MST, a solid acid catalyst prepared in one step by organic template free straightforward hydrolysis of titanium oxysulfate and subsequent calcination at different temperatures. The best catalyst of this type MST-20 450, corresponding to a calcination at 450 °C, led to a complete conversion of sorbitol with 70 % isosorbide selectivity in 2 h at 180 °C. The authors attributed the activity to the high specific areas and large pore sizes of the materials. Diffusion of reactants into the pores to the active sites are then facilitated. Mesoporous aluminum-promoted sulfated zirconia was easily prepared and firstly used to 25 catalyzed solvent-free dehydration of sorbitol to isosorbide. 54 These catalysts possessed high surface areas and pores volumes which eliminated the diffusion restriction and abundant acidic sites, especially Brønsted acidic sites. Furthermore, aluminum promoters could contribute to the considerable increase of the strong acidic sites and ratio of Brønsted to Lewis acidic sites. A full sorbitol conversion 30 with 73 % isosorbide selectivity could be achieved under milder conditions (175 °C, 2 h) with this type of materials.

Heterogeneous cyclodehydration of sorbitol to isosorbide under basic conditions was realized for the first time with a novel porous polymer-supported ionic liquid (PVDD = poly(4-vinylbenzyl chloride-divinylbenzene)-DABCO) as catalyst. 55
35 These polymer-supported ILs were synthesized through the suspension polymerization of 4-vinylbenzyl chloride and divinylbenzene, followed by quaternization reaction. These catalysts exhibited excellent catalytic activity in the cyclization of sorbitol with dimethyl carbonate (DMC) to isosorbide leading to a high conversion of sorbitol (99 %) with 83 % yield of isosorbide under optimized conditions (Scheme 7). Importantly, the catalysts could be easily separated by decantation and reused five times without obvious loss of catalytic activity.

Scheme 7 Cyclization of sorbitol with DMC catalyzed by PVDD⁵⁵

Catalytic performances of solid catalysts for the double dehydration of sorbitol could be improved by using catalysts with specificities as:

- high total acidity of the solid catalysts

10

- large surface areas for a better activity
- hydrophilic surfaces displaying stronger affinity for sorbitol compared to isosorbide. The synthesized diol leaves the active site rapidly, avoiding possible undesirable side reactions, which cause large humins production.
- 20 large pore sizes and pore volumes which allowed the better diffusion of the reactants into the pores and facilitated interactions with active sites.

Lastly, the reutilization of the solid catalyst is a key issue in the development of heterogeneous processes. As few catalysts seemed to be effective after several runs, some authors pointed out a decrease of activity of the catalysts which could be due to the formation of organic deposits onto the catalyst surface which hindered access of the reactant molecules to the catalytic acid sites. In that case, regeneration treatment either by washing with various acids (HCl, H₂SO₄) and/or organic solvents or water could be possible. In the case of zeolites, calcination of the materials proved to be a valuable solution.

3 The direct synthesis of isosorbide from cellulose

As cellulose is the most abundant component present in biomass with 35-50 % weight, valorisation of cellulose to produce valuable chemicals is currently the subject of intense research. For In this context, direct transformation of cellulose to isosorbide is very interesting but remains a real challenge due to the three steps (depolymerisation of cellulose to glucose by hydrolysis of glycosidic bonds, hydrogenation of glucose to sorbitol and double dehydration of sorbitol to isosorbide) that should be performed in one-pot. For Selective depolymerisation of cellulose to glucose could be performed either by enzymatic routes to under chemical approaches in the presence of solid or liquid acids as catalysts. Recently, Jérôme et al. has proposed the efficient selective radical depolymerisation of cellulose to glucose induced by high frequency ultrasound. Use of acidic catalysts is particularly attracting in the hydrolysis of cellulose to isosorbide because acids are also needed in the final dehydration step. On the other hand, the transformation of glucose to sorbitol necessitates to use hydrogenation ruthenium or nickel based-catalysts.

The first example of isosorbide production from cellulose was proposed by Makkee who performed this transformation in a ZnCl₂ molten salt hydrate media allowing dissolution of cellulose and chemical conversion to isosorbide. 60 In that case, authors actually reported a three-step process without intermediates separation: 5 cellulose hydrolysis was first realized in the presence of HCl, then hydrogenation of glucose to sorbitol was performed in the presence of ruthenium on activated carbon under 50 bar H₂ at 85 °C and lastly dehydration of sorbitol could be achieved in the same medium. The authors reported that the hydrolysis and hydrogenation steps occurred with complete conversion while the conversion rate for dehydration was 10 higher than 95 %. Consequently 95 % of cellulose could be converted to isosorbide leading to an efficient continuous process.

Apart from this case, conversion of cellulose to isosorbide has been performed by some research groups in aqueous solution using a one or two steps process: Table 2 reports all the catalysts described in literature with their optimal conditions and the 15 isosorbide yield. In most cases, the catalysts could maintain their activity for at least 4 consecutive runs.

Table 2 Catalysts and optimal conditions used for the production of isosorbide (IS) from cellulose.

Entry	Catalyst	T	P(H ₂)	Conv.	IS	Ref.
		(°C)	bar	(%)	yield (%)	
1	Ru/C	160	50	74	5.7	61
	and H ₂ SO ₄					
2	Ru/C	215	60	100	49.5	62
	and HCl					
3	Ru/C	230	60	99.9	28.6	63
	and H ₃ PO ₄					
4	Pt/C and	180	50	n.d.	9.3	64,65
	Amberlyst 70					
5 a	Ru/C and	190	50	n.d.	55.8	42,43
	Amberlyst 70					
6 a	Ru/C and	160	50	98.8	18.7	66
	$H_4[Si(W_3O_{10})_4]$					
7 a	Ru/C and	210	50	n.d.	52.0	67
	$H_4SiW_{12}O_{40}$					
8	5 wt% Ru/C +	220	40	n.d.	51.0	68
	$0.5 \text{ M H}_2\text{SO}_4$					
9^b	1) $RuO_x/C_{10M,3h}$	170	20	n.d.	57.0	47
	2) no catalyst	200	40			
10	Ru/C	230	40	n.d.	19.9	69
	+ NbOPO ₄					
11^{b}	1) Ru/NbOPO4	170	40	n.d.	56.7	48
	2) NbOPO ₄	230	-			
12	Ru@mNbPO	220	60	100	50.0	70
13	Ni/NbOPO ₄	200	30	100	47.0	71
14	Ru ^{2.2} /Fe ₃ O ₄ @void	220	60	95	58.1	72
	@PMO- $SO_3H^{0.43}$					

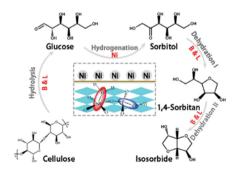
²⁰ a Recycling failed or not described

b two-steps reaction

Among the different catalysts, a combination of homogeneous acids (Entries 1-3) or solid acids (Entries 4-8) together with supported metal catalysts as Ru, Pt or Pd 5 led to a yield in isosorbide up to 55.8 %. Keskiväli *et al.* compared commercial Ru/C catalysts in solution in 0.5 M H₂SO₄ with new Ru catalysts synthesised after oxidative and sulfonation treatments generating strong acid sites on the surface of the catalyst support (Entry 8) with an isolated yield in isosorbide measured at 51 %. Using the optimized reaction conditions (an efficient two-step synthesis setup and 10 the best catalyst RuOx/C_{10M, 3h}), isosorbide was generated in 57 % yield from different cellulosic substrates (Entry 9). Performing the reaction in two steps allowed to use a higher temperature for sorbitans dehydration to isosorbide after simple filtration of the Ru catalyst.

The combination of Ru/C and mesoporous strong acid NbOPO4 catalyst was evaluated in a one-step reaction (Entry 10) generating less than 20 % isosorbide yield. The authors then proposed a two steps reaction: cellulose was firstly hydrolyzed to glucose and then hydrogenated to sorbitol over a bifunctional 5 wt.% Ru/NbOPO4 catalyst under mild conditions. Then the catalyst was filtered off and NbOPO4 catalyst was added to the reaction mixture (mainly including sorbitol and sorbitans) directly for further dehydration to isosorbide (Entry 11).

Ru NPs supported on niobium phosphate proved to be also a good alternative for a one-step reaction without addition of any soluble acids (Entry 12). This bifunctional catalyst possessed strong acidity, good hydrothermal stability and mesoporous character together with appropriate size of the NPS leading to a reusable active catalyst. Very recently, bifunctional supported Ni/NbOPO4 catalysts with both acid sites and hydrogenation sites were synthesized by a simple method and developed for the one-pot conversion of cellulose into isosorbide (Entry 13). A mechanism was further inferred based on the catalyst characterization results (Scheme 8): hydrogenation is performed on the surface of the reduced Ni catalyst while hydrolysis and dehydration originated from the Brønsted acidity of the surface P–OH or Nb–OH groups and the Lewis acidity of the partially hydrolyzed framework Nb species or coordinatively unsaturated Nb(V) sites.



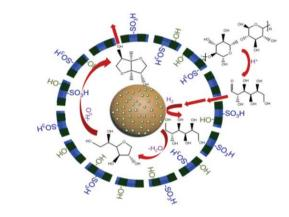
Scheme 8 Proposed reaction mechanism for the one-pot conversion of cellulose to isosorbide in the presence of Ni/NbOPO₄ catalyst. (B=Brønsted and L = Lewis acid sites) (Reproduced from Ref. 71)

35

40

45

A new type of metal-acid nanocatalyst for the efficient one-pot conversion of cellulose to isosorbide has been developed by dispersing Ru NPs on magnetic yolkshell nanoarchitectures comprising a Fe₃O₄ core and an SO₃H-containing periodic 5 mesoporous organosilica (PMO) shell (Table 2, Entry 14). The optimized nanocatalyst could deliver a high yield of isosorbide of 58.1% with almost complete conversion of cellulose. The reaction route used to explain the high efficiency of the Ru-SO₃H nanoreactor is depicted in Scheme 9. Cellulose is hydrolyzed to glucose which diffuses through the porous shell and is converted to sorbitol in the presence 10 of Ru NPs supported on the Fe₃O₄ core. The intermediate sorbitol is finally transformed into isosorbide though the SO₃H moieties on the shell.



Scheme 9 Schematic illustration of the cascade reactions in a Ru-SO₃H nanoreactor (Reproduced from Ref. 72)

The efficient transformation of cellulose to isosorbide remains a synthetic challenge. Therefore, direct transformation of cellulose to isosorbide could be performed in one or two steps using catalysts either with a combination of homogeneous acids or solid acids together with supported metal catalysts or with a bifunctional catalyst with both acid sites and hydrogenation sites.

35 4 The synthesis of isomannide

15

20

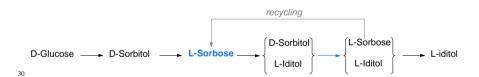
25

Isomannide corresponds to the 1,4:3,6-dianhydrohexitol sugar diol with the two hydroxy groups at the *endo* position. This compound has been widely used in many areas such as building blocks for polymers synthesis and pharmaceutically important compounds. 73 Isomannide results from the double dehydration of naturally occurring 40 D-mannitol. Nevertheless, isomannide is largely less studied because of the lower availability of mannitol. Regarding the synthesis of isomannide through anhydrisation processes, the examples reported in literature are always extensions of isosorbide syntheses. In the case of homogeneous acid catalyzed dehydration, isomannide yield (35 %) from mannitol was found to be lower than isosorbide yield 45 (64 %) in the presence of sulfuric acid at 104 °C for 172 h. 74 Yamaguchi proposed dehydration of mannitol in high temperature (250-300 °C) liquid water without adding any acid catalyst leading to isomannide in only 20 % yield. 75 For heterogeneous catalysts, Hβ zeolites with specific Si/Al ratios proved to be efficient catalysts leading to isomannide in 63 % yield. ⁷⁶ The use of H-beta(20) zeolite at 170 °C in presence of MIBK to control the etherification sites in the polyol allowed the synthesis of isomannide from mannitol with 75.2 % yield. ³⁹ Additional recent studies have been reported in the literature without significant improvement. ⁷⁷ On the other hand, isomannide could also be obtained by isomerization reactions as described in the following section.

5 The synthesis of isoidide

While double dehydration of D-mannitol and D-glucitol have afforded isomannide and isosorbide in a wide range of conditions, isoidide is the sole diastereomer that is not produced on industrial scale because L-iditol is barely present in nature. The limited industrial access to isoidide has narrowed its application mainly to academic projects. Research to get an industrial economically viable process for isoidide has though been being active for 60 years. ⁷⁸

Quantitative access to L-iditol was first investigated and isomerisation of D-mannitol and D-sorbitol in the presence of Ni (at 170 °C under PH2 = 130 bar) led to an equilibrium composed of 50 % sorbitol, 25 % mannitol and only 25 % of iditol. The In 2006, Roquette patented a process based on the reduction of L-sorbose (produced in thousand tons per year) into a mixture of D-sorbitol and L-iditol. A selective bacterial oxidation gave a mixture of L-sorbose and L-iditol, easily separated by cationic exchange chromatography, and the recycling of the enriched fraction in L-sorbose led to an almost quantitative yield in L-iditol but with a difficult and poorly efficient industrial implementation (Scheme 10). The strategy was developed, starting from D-glucose with a combination of hydrogenations and fermentations, judiciously adapted in orderly fashion. The purity of final enriched fraction of L-iditol was assumed to be at least 80%.



Scheme 10 Industrial sequence for the production of L-iditol from D-glucose⁸¹

In the following sub-section are presented the known preparations of isoidide, limited to classical sequences or isomerisation reactions from isosorbide and isomannide. As it appeared to us important to evaluate the state of the art of the global process, a last part independently discuss related studies of potential ketone intermediates involved in the first step of isomerization. Few studies then suggested original applications involving these isohexides ketones through *in situ* or not processes somehow different from the second reductive step.

5.1 Laboratory scale synthesis of isoidide

To our knowledge, two examples of two-step sequences from up to 10 g of s isomannide are classically used in literature.

Van der Eycken reported in 2002 the preparation of isoidide in a two-step procedure in 86 % global yield. A Mitsunobu reaction under classical conditions allowed the access to the diester with complete inversion of configuration in excellent yield (Scheme 11). The final hydrolysis provided the isoidide almost quantitatively.⁸²

Scheme 11 Synthesis of isoidide through Mitsunobu reaction⁸²

In 2010, the group of Gilmer inverted the sequence, proceeding to the inversion of configuration in the second step. In this strategy, isoidide was thus prepared in three steps from isomannide by double tosylation, followed by nucleophilic substitution with sodium acetate (Scheme 12). The release of isoidide was performed by aqueous hydrolysis of the acetates (no detailed experimental part, no yield given). 83

Scheme 12 Synthesis of isoidide through activation/SN₂ reaction⁸³

25 **5.2** Direct isomerization from isosorbide or isomannide

5.2.1 Heterogeneous organometallic catalysis

20

The first isomerization of isohexides under heterogeneous catalysis was observed by Goepp and Fletcher in 1945, when attempting the reduction of isomannide (**IM**) and isosorbide (**IS**). 84 Crystalline isosorbide was treated with Raney nickel at 200 °C, under 250 bar of hydrogen providing an amorphous mixture. After a complete benzoylation and a fractional crystallization, a new dianhydrohexitol dibenzoate was formed. The authors assumed that this new compound was the epimerized 35 dibenzoate isosorbide with the two hydroxy groups in *exo* position (Scheme 13, a). In a control experiment, following the procedure described to convert sorbitol to isosorbide, a sample of L-iditol was dehydrated under acidic conditions to afford the corresponding dianhydrohexitol with the two hydroxy groups in *exo* position (Scheme 13, b). After benzoylation, a comparison of their melting points confirmed

that the two obtained products were the dibenzoate of a single new compound, named isoidide (\mathbf{H}) . 85

Scheme 13 First synthesis of isoidide *via* isosorbide isomerization^{84,85}

Following their study of the isomerization equilibrium between D-glucitol, D-mannitol and L-iditol, ⁸⁶ Wright and Brandner also discussed the isomerization of isosorbide when treated with nickel-kieselguhr under 100 bar of hydrogen. ⁸⁷ The isomers distributions of the crude mixture were determined using gas-liquid chromatography. While no significant influence of the reaction time (1 hour *vs* 2 hours) and catalyst loading (1.0 *vs* 2.0 wt %) was observed, the isosorbide epimerization into isoidide was shown to be strongly dependent on the temperature (200-210 °C *vs* 230 °C) and on the initial pH (8 *vs* 10) of the solution. Equilibrium could be reached after heating isosorbide in aqueous solution (pH 10) at 230 °C under hydrogen pressure (100 bar) using 2.0 wt % of nickel-kieselguhr catalyst for 2 hours. In the optimized conditions, the reaction medium was composed of 39 % isosorbide IS. 56 % isoidide II and 5 % isomannide IM.

The first ruthenium catalyzed isomerization of isosorbide was reported in 1991 by Montassier *et al.* treating **IS** with Ru/SiO₂ solid catalyst under hydrogen pressure. After 5 hours at 220 °C, a mixture of isosorbide **IS**, isoidide **II** and isomannide **IM** was obtained in a ratio Σ **55:40:5**.88 Interestingly, when copper was deposited on the surface of the ruthenium catalyst, no isomerization was observed.

In 2013, van Es *et al.* reported the synthesis of isoidide *via* the epimerization of isosorbide using Ru/C under hydrogen pressure. ⁸⁹ Using Ru/C instead of nickel catalyst, ⁸⁷ they could improve the reaction by using lower catalyst loading (0.04 mol% *vs* 2.0 mol%) and lower hydrogen pressure (40 bar *vs* 100 bar). Also, Ru/C catalyst showed a better recyclability compared to Ni/SiO₂ which is an important point for its commercial viability. Contrary to what had been reported by Wright and Brandner with nickel-kieselguhr catalyst, ⁸⁷ the initial pH has no influence on the product distribution when using Ru/C catalyst (ratio **IS:II:IM** Σ **38:56:6**). However, pH has a significant effect on the mass loss. Indeed, at pH = 7, a mass loss of 25% was observed, which could be the result of the acid-catalyzed hydrodeoxygenation

(HDO) side reactions (Scheme 13, b). As previously reported, 87 an optimum initial pH round 8-10 minimized alkaline degradation and the mass-loss could be reduced to 6 %.

The mechanism was then deeply investigated by Rose *et al.*⁹⁰ While the most 5 discussed mechanism for the isomerization of isohexides proceeded *via* a ketone (or keto-enol) intermediate (Scheme 14, a),⁸⁵ two other plausible mechanisms had also been envisioned: dehydration/re-hydration (Scheme 14, b)⁸⁹ and hydride abstraction (Scheme 14, c).⁸⁵ First, the pathway **b** was dismissed because no HDO side-products had been observed under the optimized conditions. A deuterium labelling allowed to confirm that isomerization could happen *via* a ketone or keto-enol intermediate but at temperature higher than 160 °C, hydride abstraction could also occur. A cooperation of the two mechanisms **a** and **c** was thus proposed.

15 Scheme 14 Possible mechanisms for the solid metal catalyzed isomerization of isohexides^{85,89,90}

5.2.2 Homogeneous organometallic catalysis

Unlike heterogeneous catalysis, when molecular Ru catalyst is used, no hydrogen is required for isohexide isomerization. The reaction thus occurs *via* a hydrogen borrowing process. After a first step of catalytic dehydrogenation, the molecular hydrogen is stored by the catalyst and used for the hydrogenation of the ketone intermediate leading to a mixture of stereoisomers (Scheme 15). In the course of direct amination of isohexides *via* hydrogen borrowing methodology, isomerization has first been observed as a side reaction. Indeed, when reporting the direct amination of isosorbide using ammonia in combination with molecular ruthenium catalyst and a phosphorus ligand, Beller *et al.* highlighted the challenging nature of this reaction due to the unwanted isomerization of isosorbide. Vogt *et al.* then reported the isomerization of isomannide using Ru₃(CO)₁₂ in the presence of an acridine-based diphosphane at 170 °C for 21 h affording a mixture of **IS**, **II** and **IM** in a ratio Σ **44:33:23.** ⁹²

Scheme 15 Isomerization of secondary alcohol *via* borrowing hydrogen process⁹¹

5 Homogeneous ruthenium catalyzed epimerization of isosorbide was very recently further studied in detail by Monflier *et al.* as a possible route towards the industrial production of isoidide. 93 Reaction could either be performed using RuClH(CO)(PPh₃)₃ in the presence of Xantphos in 'amyl alcohol or using RuCl₂(PPh₃)₃ with Xantphos but requiring 20 mol% of an additional base. A thermodynamic equilibrium was reached within 60 min at 170 °C or within 8 hours at 100 °C. The three isomers **IS**, **II** and **IM** were obtained in a ratio Σ **37:57:6**. A catalytic cycle involving the oxidation of isosorbide could be proposed (Scheme 16).

Scheme 16 Mechanism of isosorbide epimerisation under ruthenium catalysis⁹³

To overcome the difficult recyclability of homogeneous catalysts, the reaction could be carried out in a biphasic system (isosorbide/toluene) catalyzed by RuClH(CO)(PPh₃)₃ in the presence of Xantphos, at 110 °C for 8 hours. Despite the efficiency of the catalytic layer up to nine cycles, the purification of isoidide remained still challenging. Indeed, while Monflier obtained isoidide as a mixture of isomers, van Es succeeded in its isolation, after *vacuum* distillation, but leading to a poor yield of only 15%. 89

15

5.2.3 Related intermediates to the oxidation step and further applications

The most presumed mechanism so far involves an oxidation step despite no 5 ketone intermediate was necessarily detected. Nevertheless, a few independent research projects had focused specifically onto this step. For better clarity, the following section reviews them briefly.

5.2.3.1 Specific studies on the first step of oxidation

As suggested in Scheme 15, a possible mechanism could involve in situ oxidation of isosorbide into monoketones A or B (Scheme 17), the reduction of which can afford isomeric isomannide and isoidide. Elements of syntheses of isohexide ketones have been, though hardly disclosed in the literature. Chemical synthesis of 15 monoketone A^{94} had been reported in the 1980s via an anodic oxidation of isosorbide using NaBr in water. It was rather selective as A was favoured over B issued from the oxidation of the hydroxy in exo position. Only traces of diketone were detected. Analytical tools were developed to analyse mixtures and isolate the product from residual isosorbide and salts via electrodialysis then HPLC. ¹³C NMR 20 analysis allowed to unambiguously identify isosorbide, isomannide and the three ketones. Meanwhile, Thiem et al. described aerobic Pt0 catalyzed oxidation of isomannide into B with 70 % yield, under ultrasound activation. The diketone could also be obtained by oxidation of isomannide with pyridinium dichromate with 59 % yield. 95 Eventually, the oxidation of isomannide into the diketone could be obtained 25 without metal catalyst using a combination of TEMPO, Br2, NaNO2 and air as oxidant. 96a The halogenated oxidant could be avoided and optimized reactional conditions were patented by Evonik.96b

30 Scheme 17 Monoketones (A and B) and diketone derived from isosorbide oxidation 94-97

Very few reports have been made about the enzymatic oxidations of isohexides. The oxidation of isosorbide or isomannide into the diketone was achieved using a soluble mediator, TEMPO, together with a laccase/O₂ regeneration system, without selectivity but with a quasi-quantitative conversion at the milligram scale.⁹⁷ Whatever the chemical or enzymatic reaction-type, an *endo*-selectivity was so far observed, probably due to a higher thermodynamic barrier for the oxidation of the *exo* position (8.9 kcal.mol⁻¹ *vs* 6.7 kcal.mol⁻¹).⁹

5.2.3.2 Applications

The following examples aim to unveil the field of possibilities opened by the

elementary processes mentioned above. Multi-step synthesis with classical protection protocols led to protected ketones used as intermediates for the preparation of antiviral agents (compound **B2**)⁹⁸ potential inhibitors of cysteine proteases (compound **A1**)⁹⁹ (Scheme 18). The monoketone **B** was obtained as a by⁵ product during the chromatography of 4-chloro-4-deoxy-α-D-galactose without any other experimental details. ¹⁰⁰ It was self-condensed in an aldolisation reaction, in the presence of triethylamine, in refluxing ethanol with 80 % yield. ¹⁰¹ To our knowledge, it remains the sole example exploiting this reactivity of the oxidized unprotected isohexide skeleton. The resulting dimeric ketone was then condensed with a range of 1,2-aminoalcohols providing the corresponding oxazolidine **B3**. The same ketone could react with *p*-toluidine to afford novel spirotetrahydroquinoline **B4** (Scheme 18).

15 **Scheme 18** Examples of molecules prepared from mono-ketones 98-101

The mono- and diketones could also be used as precursors for the synthesis of aminated isohexides *via* a reductive amination as reported by Thiem *et al.*⁹⁵ To avoid the synthesis of an intermediate ketone, borrowing hydrogen methodology appeared as an interesting tool for the direct amination of isohexides. Beller *et al.* first reported the direct amination of isosorbide with ammonia using RuClH(CO)(PPh₃)₃ in the presence of Xantphos in 'amyl alcohol at 170 °C affording the diamino-isohexide as a mixture of the 3 stereoisomers, in 95.7% GC yield.⁹¹ Similar results were obtained by Vogt *et al.* with isomannide under Ru-catalysis ²⁵ (Scheme 19).⁹²

$$\begin{array}{c} [Ru_3(CO)_{12}]. \ Ligand \\ \hline & & \\ & &$$

Scheme 19 Direct amination of isohexides *via* the borrowing hydrogen strategy 91.92.95.102

Noticeably, switching from ruthenium to iridium complex, an excellent diastereoselectivity was observed. Indeed, Jacolot and Popowycz recently reported the direct amination of isomannide using a cooperative catalysis between an iridium

30

catalyst (chiral or achiral) and a Brønsted acid yielding to chiral diamino-isohexides within excellent diastereoselectivities (Scheme 19). 102

The switch from organometallic catalysis to biocatalysis is an attractive challenge, especially in the pharmaceutical industry, due to very low metal content requirements in the active pharmaceutical ingredient. Monoketone **A** was also involved in the transformation of isosorbide *via* a two biocatalytic reactions sequence, associating an alcohol dehydrogenase (a NAD-dependent enzyme) and a transaminase together with a third enzyme necessary for cofactor recycling: a monoamine could be obtained albeit with a yield of only 7 %. 103 The equilibrium constant measured for the NAD-dependent oxidation of isosorbide was as low as $K_{eq} = 8.6 \ 10^{-7}$. Low yield could also be due to instability of keto intermediates, hypothesis which has never been evaluated. This proof of concept could have been a breakthrough as an alternative to classical techniques in use.

15 6 Conclusion

The synthesis of anhydrohexitols is an intense area of research that has been activated by recent industrial successes. The dehydration of sorbitol for the synthesis of sorbitans is often considered as already well optimized. This is related to the fact that the selectivity between the different possible isomers is not a key issue for the 20 production of surfactants. This is not true if one considers the synthesis of isosorbide. In this case, the selectivity of the first anhydrisation of sorbitol is clearly a key to access high yields in isosorbide as only two sorbitan isomers lead to the title product after the second anhydrisation. Selective catalysts are from this point of view intensively searched. Beyond the selectivity, catalyst recyclability is also an 25 important issue. Heterogeneous catalysts that can be implemented in continuous would clearly be very attractive. However, polyols tend to processes oligomerize/polymerize during the reaction and thus rapidly deactivate the catalytic surface. Catalyst regenerations are possible but need to be frequent and this is a strong limitation to further industrial setup. If improvements have been reached, the 30 development of both highly selective and recyclable catalysts is a big challenge that has, up to now, never been fully addressed and simple inorganic acids tend to remain the used catalysts for isosorbide production. Sorbitol is often used as starting material for the synthesis of isosorbide. However, it is noteworthy that the "one pot" accesses to anhydrohexitols from starch or cellulose would be very attractive. This 35 however necessitates the design of catalysts able to depolymerize the biopolymer, reduce glucose in sorbitol through a hydrogenation reaction and perform the anhydrisation steps. Several progresses have been obtained in this field that faces the need for complementary multi-catalytic system with redox and acidic sites.

The synthesis of isoidide and isomannide is less straightforward than the synthesis of isosorbide as the starting hexols are not as accessible as sorbitol. Their synthesis often requires additional steps that allow the inversion of configuration of the carbons that bear the hydroxy groups. An elegant approach is the catalytic isomerisation of isosorbide into isomannide and/or into isoidide from deshydrogenation/hydrogenation processes. The full conversion of isosorbide into either isomannide or isoidide is however clearly an important issue that still needs to be fully addressed.

References

10

- ¹ a) C. Dussenne, T. Delaunay, V. Wiatz, H. Wyart, I. Suisse and M. Sauthier, *Green Chem.* 2017, **19**, 5332–5344; b) F. Delbecq, M. R. Khodadadi, D. R. Padron, R. Varma and C. Len, *Mol. Catal.* 2020, **482**, 110648.
- ² P. Foley, A. Kermanshahi, E. S. Beach and J. B. Zimmerman, *Chem. Soc. Rev.*, 2012, **41**, 1499–1518.
- ³ M. M. Fiume, W. F. Bergfeld, D. V. Belsito, R. A. Hill, C. D. Klaassen, D. C. Liebler, J. G. Marks Jr., R. C. Shank, T. J. Slaga, P. W. Snyder, L. J. Gill and B. Heldreth, *Int. J. Toxicol.* 2019, **38** (suppl 2), 60S-80S.
- ⁴ a) J. A. Galbis, M. de Gracia García-Martín, M. Violante de Paz and E. Galbis, *Chem. Rev.*, 2016, 116, 3, 1600–1636; b) F. Fenouillot, A. Rousseau, G. Colomines, R. Saint-Loup and J. P. Pascault, *Prog. Polym. Sci.*, 2010, 35, 578–622; c) I. Delidovich, P. J. C. Hausoul, L. Deng, R. Pfützenreuter, M. Rose and R. Palkovits, *Chem. Rev.*, 2016, 116, 1540–99; d) A. M. Nelson and T. E. Long, *Polym. Int.*, 2012, 61, 1485–1491; e) D. J. Saxon, A. M. Luke, H. Sajjad, W. B. Tolman and T. M. Reineke, *Prog. in Polym. Sci.*, 2020, 101, 101196.
- ⁵ a) J. Thiem and H. Luders, *Starch-Stärke*, 1984, **36**, 170–176; b) J. Thiem and H. Lüders, *Makromol. Chem.*, 1986, **187**, 2775–2785; c) R. Storbeck, M. Rehahn and M. Ballauff, *Makromol. Chem.*, 1993, **194**, 53–64; d) R. Storbeck and M. J. Ballauff, *Appl. Polym. Sci.*, 1996, **59**, 1199–1202; e) M. Okada, Y. Okada and K. J. Aoi, *Polym. Sci.*, *Part A: Polym. Chem.*, 1995, **33**, 2813–2820; f) M. Okada, Y. Okada, A. Tao and K. J. Aoi, *Appl. Polym. Sci.*, 1996, **62**, 2257–2265; g) D. J. Adelman, L. F. Charbonneau and S. Ung, Heating mixture of ethylene glycol and isosorbide, terephthalic acid or its alkyl ester under pressure; removal of distillate comprising water or volatile alkanol products; continuing reaction in presence of polycondensation catalyst. 2003, US Patent 6,656,577; h) M. Yokoe, K. Aoi and M. J. Okada, *Polym. Sci.*, *Part A: Polym. Chem.*, 2003, **41**, 2312–2321; i) M. Yokoe, K. Aoi and M. Okada, *J. Polym. Sci.*, *Part A: Polym. Chem.* 2005, **43**, 3909–3919; j) B. A. Noordover, V. G. van Staalduinen, R. Duchateau, C. E. Koning, R. A. van Benthem, M. Mak, A. Heise, A. E. Frissen and J. van Haveren, *Biomacromolecules*, 2006, **7**, 3406–3416; k) Y. Chebbi, N. Kasmi, M. Majdoub, P. Cerruti, G. Scarinzi, M. Malinconico, G. Dal Poggetto, G. Z. Papageorgiou and D. N. Bikiaris, *ACS Sustainable Chem. Eng.*, 2019, **7**, 5501–5514.
- ⁶ M. Rose and R. Palkovits, ChemSusChem, 2012, 5, 167–176.
- ⁷ a) F. Russo, F. Galiano, F. Pedace, F. Arico, A. Figoli, ACS Sustainable Chem. Eng., 2020, 8, 659–668; b) M. Durand, Y. Zhu, V. Molinier, T. Féron and J. M. Aubry, J. Surfact. Deterg., 2009, 12, 371–378; c) L. A. Luzzi and J. K. Ma, Dimethyl isosorbide in liquid formulation of aspirin. 1980; US Patent 4,228, 162; d) R. Lipp, C. Gunther, J. Riedl and U. Tauber, Transdermal therapeutic systems that contain sex steroids and dimethyl isosorbide. 1999; US Patent 5,904,931.
- ⁸ a) C. Cecutti, Z. Mouloungui and A. Gaset, *Bioresour. Technol.*, 1998, 66, 63–67; b) Y. Zhu, M. Durand, V. Molinier and J.-M. Aubry, *Green Chem.*, 2008, 10, 532–540; c) Y. Zhu, V. Molinier, M. Durand, A. Lavergne and J.-M. Aubry, *Langmuir*, 2009, 25, 13419–13425; d) M. Durand, A. Mouret, V. Molinier, T. Féron and J. M. Aubry, *Fuel*, 2010, 89, 2729–2734; e) J. Lai, S. Bigot, M. Sauthier, V. Molinier, I. Suisse, Y. Castanet, J. M. Aubry and A. Mortreux, *ChemSusChem*, 2011, 4, 1104–1111; f) B. Yin and M. Hakkarainen, *J. Appl. Polym. Sci.*, 2011, 119, 2400–2407; g) Y. Yang, J. Huang and R. J. Zhu, *Mater. Des.*, 2017, 126, 29–36.
- ⁹ a) G. K. Jett, S. K. Dengle, M. R. Platt, R. C. Eberhart, J. T. Willerson and J. T. Watson, *Cardiovascular research*, 1978, **12**, 497–506; b) J. N. Cohn, G. Johnson, S. Ziesche, F. Cobb, G. Francis, F. Tristani, R. Smith, W. B. Dunkman, H. Loeb and M. N. Wong, *Engl. J. Med.*, 1991, **325**, 303–310.

^a Univ. Lille, CNRS, Centrale Lille, ENSCL, Univ. Artois, UMR 8181 – UCCS Unité de Catalyse et Chimie du Solide, F-59000 Lille, France. E-mail: mathieu.sauthier@univ-lille.fr

^b Univ Lyon, INSA Lyon, Université Lyon 1, CNRS, CPE Lyon, UMR 5246, ICBMS, 1 rue Victor Grignard, 69621 Villeurbanne Cedex, France. E-mail: Florence.popowycz@insa-lyon.fr

- ¹⁰ J. Zhang, J.-B. Li, S.-B. Wu and Y. Liu, Ind. Eng. Chem. Res., 2013, 52, 11799–11815.
- a) D. Abenhaim, A. Loupy, L. Munnier, R. Tamion, E. Marsais and G. Queguiner, *Carbohydr. Res.*, 1994, 261, 255–266; b) A. Loupy and D. A. Monteux, *Tetrahedron*, 2002, 58, 1541–1549; c)
 R. Tamion, F. Marsais, P. Ribereau, G. Queguiner, D. Abenhaim, A. Loupy and L. Munnier, *Tetrahedron: Asymmetry*, 1993, 4, 1879–1890; d) R. Seemayer, N. Bar and M. P. Schneider, *Tetrahedron: Asymmetry*, 1992, 3, 1123–1126; e) A. Roy and H. Chawla, *Enzyme Microb. Technol.* 2001, 29, 490–493.
- ¹² F. Fenouillot, A. Rousseau, G. Colomines, R. Saint-Loup and J.-P. Pascault, *Progr. Polym. Sci.* 2010, **35**, 578–622.
- ¹³ a) Process for preparing sorbitan esters. 1981; U.S. Pat., 4,297,290; b) C. Gozlan, E. Deruer, M.-C. Duclos, V. Molinier, J.-M. Aubry, A. Redl, N. Duguet and M. Lemaire, *Green Chem.*, 2016, 18, 1994–2004.
- ¹⁴ M. Yabushita, H. Kobayashi, A. Shrotri, K. Hara, S. Ito and A. Fukuoka, *Bull. Chem. Soc. Jpn*, 2015, 88, 996–1002.
- ¹⁵ R. Barker, J. Org. Chem., 1970, 35, 461-464.
- ¹⁶ G. Flèche and M. Huchette, Starch-Stärke, 1986, 38, 26–30.
- ¹⁷ a) A. Fauconnier, *Bull. Soc. Chim. Fr.*, 1884, **41**, 18–20; b) J. Muller and U. Hoffmann, Dehydration product of sorbitol and the process of making it. 1930; US Patent 1,757,468.
- ¹⁸ H. Salzburg, H. Meyborg and H. Ziemann, Process for the preparation of 1,4-3,6-dianhydrohexitols. 1983; US Patent 4,408,061.
- ¹⁹ K. M. Mathew, S. Ravi, D. Padmanabhan, V. K. P. Unny and N. Sivaprasad, *J. Label. Compd Radiopharm.*, **2006**, 49, 333–337.
- ²⁰ A. A. Dabbawala, D. K. Mishra, G. W. Huber and J.-S. Hwang, Appl. Catal. A, 2015, 492, 252–261.
- ²¹ A. Duclos, C. Fayet and J. Gelas, Synthesis, 1994, 1087–1090.
- ²² J. M. Robinson, A. M. Wadle, M. D. Reno, R. Kidd, S. R. Barrett Hinsz and J. Urquieta, *Energy & Fuels*, 2015, 29, 6529–6535.
- ²³ a) J. Defaye, C. Pedersen, Process for preparing anhydrides of hexitols, hexonolactones, hexoses and hexosides. 1989; WO 89/00162 A1; b) J. Defaye, A. Gadelle and C. Pedersen, *Carbohydr. Res.*, 1990, **205**, 191–202.
- ²⁴ M. Hajek, H. Meyborg and H. Salzburg Process for the production of dianhydrohexitol mixtures and liquid mixture of dianhydrohexitols. 1985; US Patent 4,506,086.
- ²⁵ a) F. Aricò, P. Tundo, A. Maranzana and G. Tonachini, *ChemSusChem*, 2012, **5**, 1578–1586; b) F. Aricò, S. Evaristo and P. Tundo, *Green Chem.*, 2015, **17**, 1176–1185; c) F. Aricò and P. Tundo, *Beilstein J. Org. Chem.*, 2016, **12**, 2256–2266.
- ²⁶ a) A. Yamaguchi, N. Hiyoshi, O. Sato and M. Shirai Green Chem. 2011, 13, 873–881; b) A. Yamaguchi, N. Muramatsu, N. Mimura, M. Shirai and O. Sato Phys. Chem. Chem. Phys. 2017, 19, 2714-2722.
- ²⁷ a) M. Shirai, O. Sato, N. Hiyoshi and A. Yamaguchi, J. Chem. Sci. 2014, **126**, 395–401
- ²⁸ a) M. Makkee, J. Moulijn, R. M. De Almeida, P. O'Connor, P. Process for converting polysaccharides in an inorganic molten salt hydrate. 2013; US Patent App. 13/859,792; b) J. Li, A. Spina, J. A. Moulijn and M. Makkee, *Catal. Sci. Technol.*, 2013, 3, 1540–1546; c) J. Li, W. Buijs, R. J. Berger, J. A. Moulijn and M. Makkee, *Catal. Sci. Technol.*, 2014, 4, 152–163.
- ²⁹ A. Kamimura, K. Murata, T. Tanaka, Y. Okagawa, H. Matsumoto, K. Kaiso and M. Yoshimoto, ChemSusChem, 2014, 7, 3257–3259.
- ³⁰ J. Deng, B.-H. Xu, Y. Wang, X.E. Mo, R. Zhang, Y. Li and S.-J. Zhang Catal. Sci. & Technol., 2017, 7, 2065–2073.
- ³¹ a) K. Stensrud, E. Hagberg, S. Howard and E. Rockafellow. 2014; WO 2014/137619 A1; b) C. Dussenne, H. Wyart, V. Wiatz, I. Suisse and M. Sauthier, *Mol. Catal.*, 2019, **463**, 61–66.
- ³² F. Liu, K. De Oliveira Vigier, M. Pera-Titus, Y. Pouilloux, J.-M. Clacens, F. Decampo and F. Jérôme, *Green Chem.*, 2013, **15**, 901–909.
- ³³ R. A. Sheldon and R.S. Downing, *Appl. Catal. A*, 1999, **189**, 163.
- ³⁴ J. C. Goodwin, J. E. Hodge and D. Weisleder, Carbohyd. Res., 1980, 79, 133.
- ³⁵ H. Kobayashi, H. Yokoyama, B. Feng and A. Fukuoka, *Green Chem.*, 2015, 17, 2732.
- ³⁶ R. Otomo, T. Yokoi and T. Tatsumi, *Appl. Catal. A*, 2015, **505**, 28–35.
- ³⁷ M. Caiti, G. Tarantino and C. Hammond, *ChemCatChem* 2020, **12**, 6393–6400.
- ³⁸ F. Brandi, I. Khalil, M. Antonietti and M. Al-Naji, ACS Sustainable Chem. Eng., 2021, 9, 927–935.
- ³⁹ P. Che, F. Lu, X. Si, H. Ma, X. Nie and J. Xu, *Green Chem.*, 2018, **20**, 634–640.

- ⁴⁰ G. Morales, J. Iglesias, J. A. Melero, J. Moreno, R. Sánchez-Vázquez, Á. Peral and A. Cubo, *Top. Catal* 2017, 60, 1027–1039.
- ⁴¹ S. Jeong, K.-J. Jeon, Y.-K. Park, B.-J. Kim, K.-H. Chung and S.-C. Jung, *Catalysts*, 2020, **10**, 148.
- ⁴² N. A. Khan, D. K. Mishra, J.-S. Hwang, Y.-W. Kwak and S. H. Jhung, *Res. Chem. Intermed.*, 2011, 37, 1231–1238.
- ⁴³ C. Gozlan, E. Deruer, M.-C. Duclos, V. Molinier, J.-M. Aubry, A. Redl, N. Dugueta and M. Lemaire, *Green Chem.*, 2016, 18, 1994–2004.
- ⁴⁴ I. Polaert, M. C. Felix, M. Fornasero, S. Marcotte, J.-C. Buvat and L. Estel, *Chem. Eng. J.*, 2013, 222, 228–239.
- ⁴⁵ M. J. Ginés-Molina, R. Moreno-Tost, J. Santamaría-González and P. Maireles-Torres, *Appl. Catal.* A, 2017, 537, 66–73.
- ⁴⁶ M. R. Kamaruzaman, X. X. Jiang, X. D. Hu and S. Y. Chin, *Chem. Eng. J.*, 2020, 388, 124186–124196.
- ⁴⁷ J. M. Fraile and C. J. Saavedra, *ChemistrySelect*, 2017, **2**, 1013–1018.
- ⁴⁸ A. Cubo, J. Iglesias, G. Morales, J. A. Melero, J. Moreno and R. Sánchez-Vázquez, *Appl. Catal.* A, 2017, **531**, 151-160.
- ⁴⁹ A. A. Dabbawala, J. J. Park, A. H. Valekar, D. K. Mishra and J.-S. Hwang, *Catal. Commun*, 2015, 69, 207–211.
- ⁵⁰ J. Shi, Y. Shan, Y. Tian, Y. Wan, Y. Zheng and Y. Feng, *RSC Adv.*, 2016, **6**, 13514–13521.
- ⁵¹ J. Zhang, L. Wang, F. Liu, X. Meng, J. Mao and F.-S. Xiao, *Catal. Today*, 2015, **242**, 249–254.
- ⁵² H. Y. Kang, D. W. Hwang, Y. K. Hwang, J.-S. Hwang and J.-S. Chang, *Korean Chem. Eng. Res.*, 2013, 51, 189-194.
- ⁵³ A. A. Dabbawala, S. M. Alhassanb, D. K. Mishraa, J. Jegala and J.-S. Hwanga, *Mol. Catal.*, 2018, 454, 77–86.
- ⁵⁴ Y. Zhang, T. Chena, G. Zhang, G. Wang and H. Zhang, *Appl. Catal A*, 2018, **562**, 258–266.
- ⁵⁵ Y.-F. Wang, B.-H. Xu, Y.-R. Du and S.-J. Zhang, *Mol. Catal.*, 2018, **457**, 59–66.
- ⁵⁶ S. Dutta and S. Pal, *Biomass Bioenergy*, 2014, **62**, 182-197.
- ⁵⁷ I. Bonnin, R. Mereau, T. Tassaing and K. De Oliveira Vigier, *Beilstein J. Org. Chem.*, 2020, 16, 1713–1721.
- ⁵⁸ N. Yan and S. Ding, *TrendChem*, 2019, **1**, 457–458.
- ⁵⁹ S. Haouache, A. Karam, T. Chave, J. Clarhaut, P. N. Amaniampong, J. M. Garcia Fernandez, K. De Oliveira Vigier, I. Capron and F. Jérôme, *Chem. Sci.*, 2020, 11, 2664–2669.
- ⁶⁰ R. Menegassi de Almeida, J. Li, C. Nederlof, P. O'Connor, M. Makkee and J. A. Moulijn, ChemSusChem, 2010, 3, 325 328.
- 61 R. Palkovits, K. Tajvidi, J. Procelewska, R. Rinaldi and A. Ruppert, *Green Chem.*, 2010, **12**, 972 -978.
- 62 G. Liang, C. Wu, L. He, J. Ming, H. Cheng, L. Zhuoa and F. Zhao, $\it Green\ Chem.,\ 2011,\ 13,\ 839-842.$
- ⁶³ L. Chen, Y. Li, X. Zhang, Y. Liu, Q. Zhang, C. Wang and L. Ma, *Energy Procedia*, 2019, 158, 160 166.
- ⁶⁴ A. Yamaguchi, O. Sato, N. Mimura and M. Shirai, *Catal. Commun.*, 2015, **67**, 59 63.
- 65 A. Yamaguchi, N. Mimura, M. Shirai and O. Sato, J. Jpn Pet. Inst., 2016, **59**, 155 159.
- ⁶⁶ R. Palkovits, K. Tajvidi, A. M. Ruppert and J. Procelewska, Chem. Commun., 2011, 47, 576 578
- ⁶⁷ B. Op de Beeck, J. Geboers, S. Van de Vyver, J. Van Lishout, J. Snelders, W. J. J. Huijgen, C. M. Courtin, P.A. Jacobs and B.F. Sels, *ChemSusChem*, 2013, 6, 199–208.
- ⁶⁸ J. Keskiväli, S. Rautiainen, M Heikkilä, T. T. T. Myllymäki, J.-P. Karjalainen, K. Lagerblom, M. Kemell, M. Vehkamäki, K. Meinander and T. Repo, *Green Chem.*, 2017, **19**, 4563 4570.
- ⁶⁹ J. Xi, Y. Zhang, D. Ding, Q. Xia, J. Wang, X. Liu, G. Lu and Y. Wang, *Appl. Catal. A*, 2014, 469, 108 115.
- ⁷⁰ P. Sun, X. Long, H. He, C. Xia and F. Li, *ChemSusChem*, 2013, **6**, 2190 2197.
- ⁷¹ M. He, J. Guo, X. Wang, Y. Song, S. Liu, H. Wang and C. Li, *New J. Chem.*, 2020, **44**, 10292 10299.
- Y. Yang, W. Zhang, F. Yang, B. Zhou, D. Zeng, N. Zhang, G. Zhao, S. Hao and X. Zhang, *Nanoscale*, 2018, 10, 2199 2206.
- ⁷³ E. M. F. Muria, B. A. Abrahima, T. G. Barrosa,b, J. S. Williamsonc and O. A.C. Antunes, *Mini-Reviews in Organic Chemistry*, 2010, **7**, 75–83.
- ⁷⁴ K. Bock, C. Pedersen and H. Thogersen, *Acta Chem. Scand.*, *Ser. B*, 1981, **35**, 441–449.

- ⁷⁵ a) A. Yamaguchi, O. Sato, N. Mimura and M. Shirai, RSC Adv., 2014, 4, 45575–45578; b) A. Yamaguchi, N. Muramatsu, N. Mimura, M. Shirai and O. Sato, Phys. Chem. Chem. Phys., 2017, 19, 2714–2722.
- ⁷⁶ H. Yokoyama, H. Kobayashi, J.-Y. Hasegawa and A. Fukuoka, *ACS Catal.*, 2017, **7**, 4828–4834.
- ⁷⁷ a) J. Yang, X. Li, Y. Cheng, C. Fan, C. Pan, B. Huang, X. Meng, J. Zhang, A. Zheng, X. Ma, L. Guo, R. Luque, W. Zhang and Y. Sun, *Green Chem.*, 2020, 22, 5333–5344; b) J. Yang, Y. Jia, B. Huang, X. Li, L. Guo, A. Zheng, R. Luque and Y. Sun, *ACS Sustainable Chem. Eng.*, 2020, 8, 6371–6380; c) J. Yang, Y. Jia, B. Huang, X. Li, L. Guo, A. Zheng, R. Luque, and Y. Sun, *Mol. Catal.*, 2020, 487, 110844.
- ⁷⁸ a) Methods of making isoidide, 1962; L. W. Wright and J. D. Brandner, US3023223A; b) E. Hagberg, K. Martin, J. Van Ee, J. Le Nôtre, D. S. Van Es and J. Van Haveren, Methods of making isoidide, 2013,WO2013125950A1; c) T. Delaunay, T. Vanbesien, V. Wiatz, S. Bigot, E. Monflier, S. Tilloy and H. Bricout, Procédé de preparation d'isoidide et/ou d'isomannide à partir d'isosorbide sans solvent, 2019, FR3077820A1.
- ⁷⁹ L. Wright and L. Hartmann, J. Org. Chem. 1961, **26**, 1588–1596.
- ⁸⁰ P. Fuertes, Process for the preparation of high-purity L-iditol. 2006; EP1647540A1.
- 81 C. Ma and B. Smith, Making isoidide. 2017; WO2017044750A1.
- ⁸² G. De Coster, K. Vandyck, E. Van der Eycken, J. Van der Eycken, M. Elseviers and H. Röper, Tetrahedron Asymmetry 2002, 13, 1673–1679.
- ⁸³ G. P. Dillon, J. M. Gaynor, D. Khan, C. G. Carolan, S. A. Ryder, J. F. Marquez, S. Reidy and J. F. Gilmer, *Bioorg. Med. Chem.*, 2010, **18**, 1045–1053.
- 84 H. G. Fletcher, and R. M. Goepp, J. Am. Chem. Soc., 1945, 67, 1042–1043.
- 85 H. G. Fletcher and R. M. Goepp, J. Am. Chem. Soc., 1946, **68**, 939–941.
- ⁸⁶ L. Wright and L. Hartmann, *J. Org. Chem.*, 1961, **26**, 1588–1596.
- ⁸⁷ L. W. Wright and J. D. Brandner, J. Org. Chem., 1964, **29**, 2979–2982.
- ⁸⁸ C. Montassier, J. C. Ménézo, J. Moukolo, J. Naja, L. C. Hoang, J. Barbier and J. P. Boitiaux, J. Mol. Catal., 1991, 70, 65–84.
- ⁸⁹ J. Le Nôtre, J. van Haveren and D. S. van Es, *ChemSusChem*, 2013, **6**, 693–700.
- 90 R. V. Engel, J. Niemeier, A. Fink and M. Rose, Adv. Synth. Catal., 2018, 360, 2358-2363.
- ⁹¹ S. Imm, S. Bähn, L. Neubert, H. Neumann and M. Beller, *Angew. Chem. Int. Ed.*, 2010, **49**, 8126–8129.
- 92 D. Pingen, O. Diebolt and D. Vogt, *ChemCatChem*, 2013, **5**, 2905–2912.
- ⁹³ T. Vanbésien, T. Delaunay, V. Wiatz, S. Bigot, H. Bricout, S. Tilloy and E. Monflier, *Inorg. Chim. Acta*, 2021, 515, 120094.
- ⁹⁴ a) G. Flèche, A. Gaset and F. Jacquet, 1984, EP125986A1; b) F. Jacquet, R. Audinos, M. Delmas and A. Gaset, *Biomass*, 1985, 6, 193-209; c) F. Jacquet, A. Gaset, J. Simonet and Lacoste, *Electrochim. Acta*, 1985, 30, 477-484; d) F. Jacquet, C. Granado, L. Rigal and A. Gaset, *Appl. Catal. A*, 1985, 18, 157-172; e) J. G. Batelaan, A. J. M. Weber and U. E. Wiersum, *J. Chem. Soc., Chem. Commun.*, 1987, 1397-1399; f) F. Jacquet, L. Rigal and A. Gaset, *J. Chem. Technol. Biotechnol.*, 1990, 48, 493-506; g) N. Pebere, F. Dabosi, F. Jacquet and A. Gaset, *J. Appl. Electrochem.*, 1991, 21, 690-696.
- 95 G. Limberg and J. Thiem, Synthesis, 1994, 317-321.
- ⁹⁶ a) R Liu, X Liang, C.Dong and X Hu, J. Am. Chem. Soc., 2004, 126, 4112-4113; b) U. Dingerdissen, J. Pfeffer, T. Tacke, T. Haas, H. Schmidt, M. Volland, M. Rimbach, C. Lettmann, R. Sheldon and M. Janssen, Method for producing 2,6-dioxabicyclo-(3.0)-octane-4,8-dione, 2010, WO2010089223A1.
- ⁹⁷ J. Gross, K. Tauber, M. Fuchs, N. G. Schmidt, A. Rajagopalan, K. Faber, W. M. F. Fabian, J. Pfeffer, T. Haas and W. Kroutil, *Green Chem.*, 2014, 16, 2117-2121.
- ⁹⁸ a) Q. Chao, J. Z. Zhang, L. Pickering, T. S. Jahnke and V. Nair, *Tetrahedron*, 1998, **54**, 3113-3124; b) Z. Tokic-Vujosevic and Z. Cekovic, *Synthesis*, 2001, 2028-2034.
- ⁹⁹ M. Quibell and J. P. Watts, Tetrahydrofuro[3,2-*b*]pyrrol-3-one derivatives as inhibitors of cysteine proteases and their preparation, pharmaceutical compositions and use in the treatment of diseases. 2009; WO2009144450A1.
- H.-M. Liu, F.-W. Liu, D.-P. Zou and G.-F. Dai, *Bioorg. Med. Chem. Lett.*, 2005, **15**, 1821-1824.
 H.-M. Liu, F.-W. Liu, X.-P. Song, J.-Y Zhang and L. Yan, *Tetrahedron Asymmetry*, 2006, **17**,
- 3230-3236.

 102 F. Bahé, L. Grand, E. Cartier, M. Jacolot, S. Moebs-Sanchez, D. Portinha, E. Fleury and F.
- Popowycz, *Eur. J. Org. Chem.*, 2020, **2020**, 599–608.

 ¹⁰³ a) A. Lerchner, S. Achatz, C. Rausch, T. Haas and A. Skerra, *ChemCatChem.*, 2013, **5**, 3374–3383; b) A. Lerchner, A. Jarasch and A. Skerra, *Biotechnol. Appl. Biochem.*, 2015, 1–9; c) V.

Sieber, K. Grammann, B. Ruehmann, T. Haas, J. Pfeffer, K. Doderer, C. Rollmann, A. Skerra, C. Rausch and A. Lerchner, Method for producing multicyclical ring systems carrying amino groups US2012/0041216 A1, US8,841,096.