

# Computing weakly singular and near-singular integrals over curved boundary elements

Hadrien Montanelli, Matthieu Aussal, Houssem Haddar

### ▶ To cite this version:

Hadrien Montanelli, Matthieu Aussal, Houssem Haddar. Computing weakly singular and near-singular integrals over curved boundary elements. SIAM Journal on Scientific Computing, 2022, 44 (6), pp.A3728-A3753. 10.1137/21M1462027. hal-03518653v4

## HAL Id: hal-03518653 https://hal.science/hal-03518653v4

Submitted on 16 Jan 2023

**HAL** is a multi-disciplinary open access archive for the deposit and dissemination of scientific research documents, whether they are published or not. The documents may come from teaching and research institutions in France or abroad, or from public or private research centers.

L'archive ouverte pluridisciplinaire **HAL**, est destinée au dépôt et à la diffusion de documents scientifiques de niveau recherche, publiés ou non, émanant des établissements d'enseignement et de recherche français ou étrangers, des laboratoires publics ou privés.

# COMPUTING WEAKLY SINGULAR AND NEAR-SINGULAR INTEGRALS OVER CURVED BOUNDARY ELEMENTS

HADRIEN MONTANELLI\*, MATTHIEU AUSSAL†, AND HOUSSEM HADDAR‡

**Abstract.** We present algorithms for computing weakly singular and near-singular integrals arising when solving the 3D Helmholtz equation with curved boundary elements. These are based on the computation of the preimage of the singularity in the reference element's space using Newton's method, singularity subtraction, the continuation approach, and transplanted Gauss quadrature. We demonstrate the accuracy of our method for quadratic basis functions and quadratic triangles with several numerical experiments, including the scattering by two half-spheres.

Key words. Helmholtz equation, integral equations, boundary element method, singular integrals, near-singular integrals, Taylor series, homogeneous functions, continuation approach, Gauss quadrature

AMS subject classifications. 35J05, 41A55, 41A58, 45E05, 45E99, 65N38, 65R20, 78M15

1. Introduction. The Helmholtz equation  $\Delta u + k^2 u = 0$  in the presence of an obstacle may be rewritten as an integral equation on the obstacle's boundary via layer potentials [10]. For example, the radiating solution to the Dirichlet problem  $\Delta u + k^2 u = 0$  in  $\mathbb{R}^3 \setminus \overline{\Omega}$  with  $u = u_D$  on  $\Gamma = \partial \Omega$ , for some bounded  $\Omega$  whose complement is connected, can be obtained via the equation [10, Thm. 3.28]

(1.1) 
$$\int_{\Gamma} G(\boldsymbol{x}, \boldsymbol{y}) \varphi(\boldsymbol{y}) d\Gamma(\boldsymbol{y}) = u_D(\boldsymbol{x}), \quad \boldsymbol{x} \in \Gamma,$$

based on the single-layer potential; G is the Green's function of the Helmholtz equation in 3D,

(1.2) 
$$G(\boldsymbol{x}, \boldsymbol{y}) = \frac{1}{4\pi} \frac{e^{ik|\boldsymbol{x} - \boldsymbol{y}|}}{|\boldsymbol{x} - \boldsymbol{y}|}.$$

Once (1.1) is solved for  $\varphi$ , unique if  $k^2$  is not a Dirichlet eigenvalue of  $-\Delta$  in  $\Omega$  [10, Thm. 3.30], the solution u may be represented by the left-hand side of (1.1) for all  $\mathbf{x} \in \mathbb{R}^3 \setminus \Omega$ .

From a numerical point of view, integral equations of the form of (1.1) are particularly challenging for several reasons. First, when  $\boldsymbol{x}$  approaches  $\boldsymbol{y}$ , the integral becomes singular and standard quadrature schemes fail to be accurate—analytic integration or carefully-derived quadrature formulas are, hence, required. Second, the resulting linear systems after discretization are often dense. For large wavenumbers k, only iterative methods can be used to solve them (with the help of specialized techniques to accelerate the matrix-vector products, such as the Fast Multipole Method [16] or hierarchical matrices [19]). In this respect, the use of high-order numerical discretization schemes may be helpful in enlarging the interval of feasible wavenumbers.

Two of the most popular methods for solving such equations are the *Nyström* and *boundary* element methods. Nyström methods, which seek the numerical solution of (1.1) by replacing the integral with an appropriately weighted sum, exhibit high-order convergence but are often limited to smooth and simple geometries [32]. These are particularly efficient when solving the 2D Helmholtz equation with 1D integrals, for which high-order quadrature rules may be derived [2, 24, 28, 30, 31]. For the 3D equation with 2D integrals, there is no simple high-order quadrature rule, which makes it considerably more difficult. There are, nonetheless, some Nyström methods available [6, 7, 8, 38].

<sup>\*</sup>Inria Saclay & École Polytechnique, 91120 Palaiseau, France. This publication was based on work supported by the Direction Générale de l'Armement (grant number AID 2018 60 0074).

<sup>&</sup>lt;sup>†</sup>Inria Saclay & École Polytechnique, 91120 Palaiseau, France. Also supported by grant AID 2018 60 0074.

<sup>&</sup>lt;sup>‡</sup>Inria Saclay & École Polytechnique, 91120 Palaiseau, France.

Table 1: Techniques that have been proposed to deal with the singular and near-singular integrals that arise when using boundary element methods for 3D problems. The method we propose belongs to the bottom-right category and combines the continuation approach with singularity subtraction.

	Singular Integrals	Singular & Near-singular Integrals
	subtraction –	subtraction [26]
Flat Elements	cancellation [13, 40]	cancellation [15, 21, 27, 29, 47]
	imbedding/continuation [41, 51]	imbedding/continuation [33, 42, 45, 52]
	subtraction [1, 17, 18, 23]	${\rm subtraction} \ -$
Curved Elements	cancellation [20]	cancellation $[25, 35, 39, 49]$
	$ \  \     \  $	$imbedding/continuation\ [43]$

Boundary element methods, which are based on variational formulations of the integral (1.1), are much more flexible with respect to geometry but typically achieve low-order convergence [46]. Various techniques have been proposed to deal with the singular and near-singular integrals that arise when using these methods for 3D problems, including singularity subtraction [1, 17, 18, 23, 26], singularity cancellation [13, 15, 20, 21, 25, 27, 29, 35, 39, 40, 47, 49], the invariant imbedding [41, 51], and the continuation approach [33, 42, 43, 45, 52]. We classify these methods in Table 1, depending on their ability to handle flat/curved elements and singular/near-singular integrals—the bottom right category is the most general and challenging one.

In singularity subtraction schemes, which go back to Aliabadi, Hall, and Phemister in 1985 [1], terms having the same asymptotic behavior as the integrand at the singularity are first subtracted, leaving a bounded difference that may be integrated numerically. The singular terms, captured via asymptotic expansions, are then integrated analytically in one [17, 18] or both variables [1, 23, 26].

Singularity cancellation schemes, which can be traced back to Duffy's paper in the 1980s [13], rely on a change of variables such that the Jacobian of the transformation cancels the singularity. The resulting integrand is then analytic in the transformed variables and hence amenable to numerical integration by a Cartesian product of Gauss quadrature rules. Examples of such transformations include a polar coordinate mapping [21], modifying the distance function in the integrand [35, 39], and various nonlinear functions [13, 15, 20, 25, 27, 29, 40, 47, 49].

Both the invariant imbedding method and the continuation approach utilize the homogeneity of the integrand to transform 2D singular integrals on boundary elements to regular 1D integrals along their contours. The imbedding method for singular integrals was first introduced by Vijayakumar and Cormac in 1988 [51], who subsequently proposed the continuation approach as a generalization to near-singular integrals [52]. These techniques were further extended in the 1990s [41, 42, 43]. Note that, in [43], the continuation approach was combined with singularity subtraction for high-order curved elements. Finally, Lenoir and Salles proposed in the 2010s a fully analytic method for computing near-singular integrals borrowing ideas from the continuation approach [33, 45].

We propose in this paper a novel method for computing singular and near-singular integrals that arise when solving (1.1) and evaluating the solution close to  $\Gamma$  with curved triangular elements.

More specifically, we consider weakly singular and near-singular integrals of the form

(1.3) 
$$I(\boldsymbol{x}_0) = \int_{\mathcal{T}} \frac{\varphi(F^{-1}(\boldsymbol{x}))}{|\boldsymbol{x} - \boldsymbol{x}_0|} dS(\boldsymbol{x}),$$

where  $\mathcal{T}$  is a curved triangle defined by a polynomial transformation  $F:\widehat{T}\to\mathcal{T}$  of degree  $q\geq 1$  from some flat reference triangle  $\widehat{T}$ ,  $\boldsymbol{x}_0$  is a point on or close to  $\mathcal{T}$ , and  $\varphi:\widehat{T}\to\mathbb{R}$  is a polynomial function of degree  $p\geq 0$  (not necessarily equal to q). Our method is based on the computation of the preimage of the singularity in the reference element's space using Newton's method, singularity subtraction with high-order Taylor-like asymptotic expansions, the continuation approach, and transplanted Gauss quadrature. Integrals of the form of (1.3) appear when evaluating the solution—we will also look at integrals over two curved triangles, which occur when solving the integral equation.

Combining the continuation approach with singularity subtraction was first proposed in [43]. The originality of our approach is that we first map back to the reference triangle, then perform singularity subtraction, and finally employ the continuation approach. The authors in [43] directly utilized the continuation approach with singularity subtraction via the introduction of local coordinate systems—these systems must be constructed and stored for each element, which is trickier to implement and computationally more expensive. On top of this, their method does not handle the case where the singularity is close to an edge of the element—the hardest case in practice.

We present our method based on first-order Taylor series in section 2, its extension to high-order approximations in section 3, and numerical examples in section 4, including the numerical solution of the scattering by two half-spheres using quadratic basis functions and quadratic triangular elements.

2. Method based on first-order Taylor series. We expose here our method to compute integrals of the form of (1.3) using first-order Taylor expansions. The extension of our algorithms to higher order approximations will be presented in section 3. We proceed in five steps.

Step 1. Mapping back. We map  $\mathcal{T}$  back to the reference element  $\widehat{T}$ ,

(2.1) 
$$I(\boldsymbol{x}_0) = \int_{\widehat{T}} \frac{\psi(\widehat{\boldsymbol{x}})}{|F(\widehat{\boldsymbol{x}}) - \boldsymbol{x}_0|} dS(\widehat{\boldsymbol{x}}),$$

where  $F: \widehat{T} \to \mathcal{T}$ , the transformation of degree q from the 2D flat triangle  $\widehat{T}$  to the 3D curved triangle  $\mathcal{T}$ , has a  $3 \times 2$  Jacobian matrix J with columns  $J_1$  and  $J_2$ , and  $\psi(\hat{x}) = \varphi(\hat{x})|J_1(\hat{x}) \times J_2(\hat{x})|$ . We provide an explicit example of such a mapping F for quadratic triangles (q=2) in subsection 2.1. Step 2. Locating the singularity. We write

(2.2) 
$$x_0 = F(\hat{x}_0) + x_0 - F(\hat{x}_0)$$

for some  $\hat{x}_0 \in \mathbb{R}^2$  such that  $F(\hat{x}_0) \in \mathcal{S}$  is the closest point to  $x_0$  on the surface  $\mathcal{S}$  defined by

(2.3) 
$$S = \left\{ F(\hat{\boldsymbol{x}}), \ \hat{\boldsymbol{x}} \in \mathbb{R}^2 \right\} \supset \mathcal{T} = \left\{ F(\hat{\boldsymbol{x}}), \ \hat{\boldsymbol{x}} \in \widehat{T} \right\}.$$

In other words, we compute the preimage  $\hat{x}_0$  of the singularity or near-singularity; see subsection 2.2. Let  $\rho$  be the diameter of  $\mathcal{T}$ , defined as the largest (Euclidean) distance between two points on  $\mathcal{T}$ , and let us define the parameter  $h \geq 0$  of near-singularity and the unit vector  $e_h$  (for  $h \neq 0$ ) via

(2.4) 
$$h = |F(\hat{x}_0) - x_0|, \quad e_h = \frac{F(\hat{x}_0) - x_0}{h}.$$

The integral (2.1) is singular when h = 0 and  $\hat{x}_0 \in \hat{T}$ , which implies  $x_0 = F(\hat{x}_0) \in \mathcal{T}$ , and near-singular when  $h \ll \rho$  and  $\hat{x}_0$  is close to the reference element. (When  $h \sim \rho$ , the integral is analytic in  $\hat{x}$  and may be computed exponentially accurately with Gauss quadrature on triangles [34].)

Step 3. Taylor expanding/subtracting. We compute the singular or near-singular term in (2.1) using the first-order Taylor series of  $F(\hat{x}) - x_0$  at  $\hat{x}_0$  (see subsection 2.3 for the detailed calculations),

(2.5) 
$$T_{-1}(\hat{\boldsymbol{x}},h) = \frac{\psi(\hat{\boldsymbol{x}}_0)}{\sqrt{|J(\hat{\boldsymbol{x}}_0)(\hat{\boldsymbol{x}} - \hat{\boldsymbol{x}}_0)|^2 + h^2}},$$

and add it to/subtract it from (2.1),

(2.6) 
$$I(\mathbf{x}_0) = \int_{\widehat{T}} T_{-1}(\hat{\mathbf{x}}, h) dS(\hat{\mathbf{x}}) + \int_{\widehat{T}} \left[ \frac{\psi(\hat{\mathbf{x}})}{|F(\hat{\mathbf{x}}) - \mathbf{x}_0|} - T_{-1}(\hat{\mathbf{x}}, h) \right] dS(\hat{\mathbf{x}}).$$

The first integral is singular or near-singular and will be computed in Steps 4–5. The second integral has a bounded integrand—it can be computed with Gauss quadrature on triangles [34]. To render the integrand in the second integral smoother, which would accelerate convergence by quadrature, higher-order Taylor expansions would be needed; this will be discussed in section 3.

Step 4. Continuation approach. Let

(2.7) 
$$I_{-1}(h) = \int_{\widehat{T}} T_{-1}(\hat{x}, h) dS(\hat{x}) = \int_{\widehat{T} - \hat{x}_0} \frac{\psi(\hat{x}_0)}{\sqrt{|J(\hat{x}_0)\hat{x}|^2 + h^2}} dS(\hat{x}).$$

The integrand is homogeneous in both  $\hat{x}$  and h, and using the continuation approach [43], we reduce the 2D integral (2.7) to a sum of three 1D integrals along the edges of the shifted triangle  $\hat{T} - \hat{x}_0$ ,

(2.8) 
$$I_{-1}(h) = \psi(\hat{\boldsymbol{x}}_0) \sum_{j=1}^{3} \hat{s}_j \int_{\partial \widehat{T}_j - \hat{\boldsymbol{x}}_0} \frac{\sqrt{|J(\hat{\boldsymbol{x}}_0)\hat{\boldsymbol{x}}|^2 + h^2} - h}{|J(\hat{\boldsymbol{x}}_0)\hat{\boldsymbol{x}}|^2} ds(\hat{\boldsymbol{x}}),$$

where the  $\hat{s}_j$ 's are the distances from the origin to the edges  $\partial \hat{T}_j - \hat{x}_0$  of  $\hat{T} - \hat{x}_0$  (see subsection 2.4). Step 5. Transplanted Gauss quadrature. On the one hand, when the origin is far from all three edges (e.g., near the center of the triangle), each integrand in (2.8) is analytic—convergence with Gauss quadrature is exponential [50, Thm. 19.3]. On the other, when the origin lies on an edge, the corresponding integrand is singular—however, the distance  $\hat{s}_j$  to that edge equals 0, the product " $\hat{s}_j$  times integral" is also 0, and the integral need not be computed (see subsection 2.5). Issues arise when the origin is close to one of the edges—the integrand is analytic but near-singular, convergence with Gauss quadrature is exponential but slow. We circumvent the near-singularity issue by using transplanted Gauss quadrature [22]. We take advantage of the a priori knowledge of the singularities to utilize transplanted rules with significantly improved convergence rates (Theorem 2.1).

We now expose each step of our method in detail with an emphasis on quadratic triangles.

## **2.1.** Mapping back (Step 1). Let $\widehat{T}$ be the reference triangle,

(2.9) 
$$\widehat{T} = \{ (\hat{x}_1, \hat{x}_2) : 0 \le \hat{x}_1 \le 1, \ 0 \le \hat{x}_2 \le 1 - \hat{x}_1 \} \subset \mathbb{R}^2.$$

A quadratic triangle  $\mathcal{T} \subset \mathbb{R}^3$  is defined by six points  $a_j \in \mathbb{R}^3$  and the map  $F : \widehat{T} \to \mathcal{T}$  given by

(2.10) 
$$F(\hat{\boldsymbol{x}}) = \sum_{j=1}^{6} \varphi_j(\hat{\boldsymbol{x}}) \boldsymbol{a}_j \in \mathbb{R}^3,$$

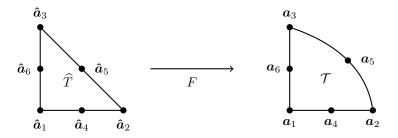


Fig. 1: A quadratic triangle  $\mathcal{T}$  is obtained from the flat reference triangle  $\widehat{T}$  via the map F (2.10). The  $\hat{\mathbf{a}}_j$ 's are given by  $\hat{\mathbf{a}}_1 = (0,0)$ ,  $\hat{\mathbf{a}}_2 = (1,0)$ , and  $\hat{\mathbf{a}}_3 = (0,1)$ , with midpoints  $\hat{\mathbf{a}}_4$ ,  $\hat{\mathbf{a}}_5$ , and  $\hat{\mathbf{a}}_6$ ; these verify  $\varphi_i(\hat{\mathbf{a}}_j) = \delta_{ij}$ . The  $\mathbf{a}_j$ 's on the quadratic triangle verify  $\mathbf{a}_j = F(\hat{\mathbf{a}}_j)$ . We display here a quadratic triangle  $\mathcal{T}$  that is 2D but has a curved edge—quadratic triangles are, in general, 3D.

where the  $\varphi_j$ 's are the real-valued quadratic basis functions defined on  $\widehat{T}$  by

(2.11) 
$$\varphi_{1}(\hat{\boldsymbol{x}}) = \lambda_{1}(\hat{\boldsymbol{x}})(2\lambda_{1}(\hat{\boldsymbol{x}}) - 1), \qquad \varphi_{4}(\hat{\boldsymbol{x}}) = 4\lambda_{1}(\hat{\boldsymbol{x}})\lambda_{2}(\hat{\boldsymbol{x}}),$$
$$\varphi_{2}(\hat{\boldsymbol{x}}) = \lambda_{2}(\hat{\boldsymbol{x}})(2\lambda_{2}(\hat{\boldsymbol{x}}) - 1), \qquad \varphi_{5}(\hat{\boldsymbol{x}}) = 4\lambda_{2}(\hat{\boldsymbol{x}})\lambda_{3}(\hat{\boldsymbol{x}}),$$
$$\varphi_{3}(\hat{\boldsymbol{x}}) = \lambda_{3}(\hat{\boldsymbol{x}})(2\lambda_{3}(\hat{\boldsymbol{x}}) - 1), \qquad \varphi_{6}(\hat{\boldsymbol{x}}) = 4\lambda_{1}(\hat{\boldsymbol{x}})\lambda_{3}(\hat{\boldsymbol{x}}),$$

with  $\lambda_1(\hat{x}) = 1 - \hat{x}_1 - \hat{x}_2$ ,  $\lambda_2(\hat{x}) = \hat{x}_1$ , and  $\lambda_3(\hat{x}) = \hat{x}_2$ ; we show in Figure 1 an example of such a triangle. The  $3 \times 2$  Jacobian matrix J is then defined by

$$(2.12) J(\hat{\boldsymbol{x}}) = \left(J_1(\hat{\boldsymbol{x}}) \middle| J_2(\hat{\boldsymbol{x}})\right) = \left(F_{\hat{x}_1}(\hat{\boldsymbol{x}}) \middle| F_{\hat{x}_2}(\hat{\boldsymbol{x}})\right) \in \mathbb{R}^{3\times 2},$$

with (componentwise) partial derivatives  $F_{\hat{x}_1}(\hat{x}) \in \mathbb{R}^3$  and  $F_{\hat{x}_2}(\hat{x}) \in \mathbb{R}^3$  with respect to  $\hat{x}_1$  and  $\hat{x}_2$ .

**2.2.** Locating the singularity (Step 2). To compute  $\hat{x}_0$ , the preimage of the singularity or near-singularity, we minimize  $E(\hat{x}) = |F(\hat{x}) - x_0|^2$ , which we write as  $E(\hat{x}) = |e(\hat{x})|^2$ ; for example,

(2.13) 
$$e(\hat{\boldsymbol{x}}) = \sum_{j=1}^{6} \varphi_j(\hat{\boldsymbol{x}}) \boldsymbol{a}_j - \boldsymbol{x}_0$$

for quadratic triangles. Our optimization procedure employs the exact  $2 \times 1$  gradient  $\nabla E$ ,

(2.14) 
$$\nabla E(\hat{\boldsymbol{x}}) = 2 \begin{pmatrix} e(\hat{\boldsymbol{x}}) \cdot e_{\hat{x}_1}(\hat{\boldsymbol{x}}) \\ e(\hat{\boldsymbol{x}}) \cdot e_{\hat{x}_2}(\hat{\boldsymbol{x}}) \end{pmatrix}.$$

We also utilize the exact  $2 \times 2$  Hessian matrix H,

$$(2.15) H(\hat{\boldsymbol{x}}) = 2 \begin{pmatrix} e(\hat{\boldsymbol{x}}) \cdot e_{\hat{x}_1 \hat{x}_1}(\hat{\boldsymbol{x}}) + e_{\hat{x}_1}(\hat{\boldsymbol{x}}) \cdot e_{\hat{x}_1}(\hat{\boldsymbol{x}}) & e(\hat{\boldsymbol{x}}) \cdot e_{\hat{x}_1 \hat{x}_2}(\hat{\boldsymbol{x}}) + e_{\hat{x}_1}(\hat{\boldsymbol{x}}) \cdot e_{\hat{x}_2}(\hat{\boldsymbol{x}}) \\ \text{SYMM.} & e(\hat{\boldsymbol{x}}) \cdot e_{\hat{x}_2 \hat{x}_2}(\hat{\boldsymbol{x}}) + e_{\hat{x}_2}(\hat{\boldsymbol{x}}) \cdot e_{\hat{x}_2}(\hat{\boldsymbol{x}}) \end{pmatrix}.$$

Note that the partial derivatives in (2.14) and (2.15) can be easily computed from the basis functions.

We start by initializing  $\hat{x}_0 = (0,0)$ . Our algorithm is then based on Newton's method,

(2.16) 
$$\hat{\boldsymbol{x}}_0^{\text{new}} = \hat{\boldsymbol{x}}_0 + \alpha p(\hat{\boldsymbol{x}}_0), \quad p(\hat{\boldsymbol{x}}_0) = -H(\hat{\boldsymbol{x}}_0)^{-1} \nabla E(\hat{\boldsymbol{x}}_0).$$

When the Hessian  $H(\hat{x}_0)$  is not positive definite, which we can check by evaluating its eigenvalues, we shift it by  $\tau I_{2\times 2}$  with  $\tau = \max(0, \beta - \min(\lambda))$  and  $\beta = 10^{-3}$  [37, Sec. 3.4]. The step length  $\alpha$  is computed with a backtracking line search with parameters  $\rho = 0.5$  and  $c = 10^{-4}$  [37, Sec. 3.1]—starting from  $\alpha = 1$ , it is progressively decreased via  $\alpha := \rho \alpha$  until it satisfies Armijo condition

(2.17) 
$$E(\hat{\boldsymbol{x}}_0^{\text{new}}) \leq E(\hat{\boldsymbol{x}}_0) + c\alpha \nabla E(\hat{\boldsymbol{x}}_0) \cdot p(\hat{\boldsymbol{x}}_0).$$

Let us conclude this section by emphasizing that the output of the algorithm is a point  $\hat{x}_0 \in \mathbb{R}^2$  such that its image  $F(\hat{x}_0)$  is the closest point to  $x_0$  on  $S \supset T$ . In certain cases,  $\hat{x}_0$  will be inside the reference element and hence  $F(\hat{x}_0) \in \mathcal{T}$ , but in others,  $\hat{x}_0$  will be outside and  $F(\hat{x}_0) \in S \setminus \overline{T}$ .

**2.3.** Taylor expanding/subtracting (Step 3). To first-order in  $\delta \hat{x} = |\hat{x} - \hat{x}_0|$ , we have

$$(2.18) F(\hat{\boldsymbol{x}}) - \boldsymbol{x}_0 = J(\hat{\boldsymbol{x}}_0)(\hat{\boldsymbol{x}} - \hat{\boldsymbol{x}}_0) + h\boldsymbol{e}_h + \mathcal{O}(\delta\hat{\boldsymbol{x}}^2),$$

where the term  $\mathcal{O}(\delta \hat{x}^2)$ , which is added componentwise, is bounded by

$$C \max_{i,j \in \{1,2\}} \max_{\hat{\boldsymbol{x}} \in \widehat{S}} \left\{ |F_{\hat{x}_i \hat{x}_j}(\hat{\boldsymbol{x}})| \right\} \delta \hat{x}^2,$$

for some constant C>0 and bounded domain  $\widehat{S}\supset\widehat{T}$  that includes  $\widehat{\boldsymbol{x}}_0$ . This yields

(2.19) 
$$|F(\hat{\mathbf{x}}) - \mathbf{x}_0|^2 = |J(\hat{\mathbf{x}}_0)(\hat{\mathbf{x}} - \hat{\mathbf{x}}_0)|^2 + h^2 + h\mathcal{O}(\delta \hat{x}^2) + \mathcal{O}(\delta \hat{x}^3),$$

since  $F(\hat{x}_0) - x_0$  is orthogonal to the tangent plane to  $\mathcal{T}$  at  $F(\hat{x}_0)$  and  $J(\hat{x}_0)(\hat{x} - \hat{x}_0)$  is in that plane. Since the amplitudes of the derivatives of F are of the order of  $\rho$  (see (2.10)), the coefficients in the term with the Jacobian have size  $\rho^2$  while the coefficient in  $h\mathcal{O}(\delta \hat{x}^2)$  has size  $h\rho$ ; the latter may be be neglected since  $h \ll \rho$ . From the expansion of  $R^2 = |F(\hat{x}) - x_0|^2$ , we retrieve that of  $\psi R^{-1}$ ,

(2.20) 
$$\psi(\hat{x})|F(\hat{x}) - x_0|^{-1} \approx \psi(\hat{x}_0) \left[ |J(\hat{x}_0)(\hat{x} - \hat{x}_0)|^2 + h^2 \right]^{-\frac{1}{2}}.$$

This is how we derived the  $\mathcal{O}(\delta \hat{x}^{-1})$  term  $T_{-1}$  in (2.5). Note that, when h > 0, the above expression is a Taylor series but when h = 0,  $R^{-1}$  is indeed singular and this is merely an asymptotic expansion.

#### 2.4. Continuation approach (Step 4).

Singular case. A function  $f: \widehat{T} \subset \mathbb{R}^2 \to \mathbb{R}$  is said to be positive homogeneous of degree r if there exists an integer r such that  $f(\lambda \hat{x}) = \lambda^r f(\hat{x})$ , for all  $\hat{x} \in \widehat{T}$  and  $\lambda > 0$ . Such functions verify  $\hat{x} \cdot \nabla f(\hat{x}) = rf(\hat{x})$ —Euler's homogeneous function theorem. (To see this, differentiate with respect to  $\lambda$  and evaluate at  $\lambda = 1$ .) Using integration by parts and Euler's theorem, we get

(2.21) 
$$r \int_{\widehat{T}} f(\hat{\boldsymbol{x}}) dS(\hat{\boldsymbol{x}}) = \int_{\partial \widehat{T}} f(\hat{\boldsymbol{x}}) \hat{\boldsymbol{x}} \cdot \hat{\boldsymbol{\nu}}(\hat{\boldsymbol{x}}) ds(\hat{\boldsymbol{x}}) - 2 \int_{\widehat{T}} f(\hat{\boldsymbol{x}}) dS(\hat{\boldsymbol{x}}),$$

with normal vector  $\hat{\boldsymbol{\nu}}(\hat{\boldsymbol{x}})$ . In the following, we will only deal with positive homogeneous functions of degree  $r \geq -1$ . For these functions, we can safely divide by r+2 to reach the following equation,

$$(2.22) \hspace{1cm} I = \int_{\widehat{T}} f(\hat{\boldsymbol{x}}) dS(\hat{\boldsymbol{x}}) = \frac{1}{r+2} \int_{\partial \widehat{T}} f(\hat{\boldsymbol{x}}) \hat{\boldsymbol{x}} \cdot \hat{\boldsymbol{\nu}}(\hat{\boldsymbol{x}}) ds(\hat{\boldsymbol{x}}) \hspace{1cm} (f \text{ homegeneous in } \hat{\boldsymbol{x}}).$$

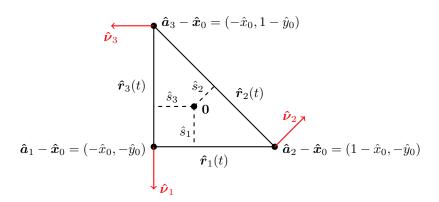


Fig. 2: The triangle  $\widehat{T} - \hat{\boldsymbol{x}}_0$  above is the reference triangle  $\widehat{T}$  of Figure 1 shifted by  $\hat{\boldsymbol{x}}_0 = (\hat{x}_0, \hat{y}_0)$ . The (signed) distances  $\hat{s}_j$  to the edges are given by  $\hat{s}_1 = \hat{y}_0$ ,  $\hat{s}_2 = \sqrt{2}/2(1 - \hat{x}_0 - \hat{y}_0)$ , and  $\hat{s}_3 = \hat{x}_0$ .

Consider, for example, the singular asymptotic term (2.5) for h = 0,

(2.23) 
$$T_{-1}(\hat{x},0) = \frac{\psi(\hat{x}_0)}{|J(\hat{x}_0)(\hat{x} - \hat{x}_0)|}.$$

We translate by  $\hat{x}_0$  to make the integrand homogeneous and apply (2.22) with r = -1,

$$(2.24) \quad I_{-1}(0) = \int_{\widehat{T}} T_{-1}(\hat{\boldsymbol{x}}, 0) dS(\hat{\boldsymbol{x}}) = \int_{\widehat{T} - \hat{\boldsymbol{x}}_0} \frac{\psi(\hat{\boldsymbol{x}}_0)}{|J(\hat{\boldsymbol{x}}_0)\hat{\boldsymbol{x}}|} dS(\hat{\boldsymbol{x}}) = \int_{\partial \widehat{T} - \hat{\boldsymbol{x}}_0} \frac{\psi(\hat{\boldsymbol{x}}_0)}{|J(\hat{\boldsymbol{x}}_0)\hat{\boldsymbol{x}}|} \hat{\boldsymbol{x}} \cdot \hat{\boldsymbol{\nu}}(\hat{\boldsymbol{x}}) ds(\hat{\boldsymbol{x}}).$$

We observe that  $\hat{\boldsymbol{x}} \cdot \hat{\boldsymbol{\nu}}(\hat{\boldsymbol{x}})$  is constant on each edge of  $\widehat{T} - \hat{\boldsymbol{x}}_0$  and is equal to  $\hat{s}_j = (\hat{\boldsymbol{a}}_j - \hat{\boldsymbol{x}}_0) \cdot \hat{\boldsymbol{\nu}}_j$ , the (signed) distance between the origin and the edge with normal  $\hat{\boldsymbol{\nu}}_j$ ; see Figure 2. Hence, we get

(2.25) 
$$I_{-1}(0) = \psi(\hat{x}_0) \sum_{j=1}^{3} \hat{s}_j \int_{\partial \hat{T}_j - \hat{x}_0} \frac{ds(\hat{x})}{|J(\hat{x}_0)\hat{x}|}.$$

We parametrize each edge,

(2.26) 
$$\hat{\mathbf{r}}_{1}(t) = \left(-\hat{x}_{0} + \frac{t+1}{2}, -\hat{y}_{0}\right),$$

$$\hat{\mathbf{r}}_{2}(t) = \left(1 - \hat{x}_{0} - \frac{t+1}{2}, -\hat{y}_{0} + \frac{t+1}{2}\right),$$

$$\hat{\mathbf{r}}_{3}(t) = \left(-\hat{x}_{0}, 1 - \hat{y}_{0} - \frac{t+1}{2}\right),$$

with  $-1 \le t \le 1$ , which leads to

(2.27) 
$$I_{-1}(0) = \psi(\hat{\boldsymbol{x}}_0) \sum_{j=1}^{3} \hat{s}_j \int_{-1}^{1} \frac{|\hat{\boldsymbol{r}}_j'(t)|}{|J(\hat{\boldsymbol{x}}_0)\hat{\boldsymbol{r}}_j(t)|} dt.$$

Near-singular case. There is a generalization of (2.22) and (2.27) for functions  $f(\cdot,h)$  that depend on a parameter  $h \geq 0$ . Here, it is understood that  $f(\cdot,h)$  is near-singular when h > 0 and singular when h = 0. Suppose that f is positive homogeneous in both  $\boldsymbol{x}$  and h, i.e., there exists an integer r such that  $f(\lambda \hat{\boldsymbol{x}}, \lambda h) = \lambda^r f(\hat{\boldsymbol{x}}, h)$ , for all  $\hat{\boldsymbol{x}} \in \widehat{T}$ ,  $h \geq 0$  and  $\lambda > 0$ . Differentiating with respect to  $\lambda$  and taking  $\lambda = 1$  yields

(2.28) 
$$\hat{\boldsymbol{x}} \cdot \nabla_{\hat{\boldsymbol{x}}} f(\hat{\boldsymbol{x}}, h) + h \frac{\partial f}{\partial h}(\hat{\boldsymbol{x}}, h) = r f(\hat{\boldsymbol{x}}, h),$$

which is the analogue of Euler's homogeneous function theorem mentioned before. Let

(2.29) 
$$I(h) = \int_{\widehat{T}} f(\widehat{\boldsymbol{x}}, h) dS(\widehat{\boldsymbol{x}}).$$

Using integration by parts together with (2.28), we can prove that

(2.30) 
$$hI'(h) - (r+2)I(h) = -\int_{\partial \widehat{T}} f(\hat{\boldsymbol{x}}, h)\hat{\boldsymbol{x}} \cdot \hat{\boldsymbol{\nu}}(\hat{\boldsymbol{x}}) ds(\hat{\boldsymbol{x}}).$$

Note that we recover (2.22) for h = 0. For h > 0, using variation of parameters, we get<sup>1</sup>

$$(2.31) I(h) = h^{r+2} \int_{\partial \widehat{T}} \hat{\boldsymbol{x}} \cdot \hat{\boldsymbol{\nu}}(\hat{\boldsymbol{x}}) \int_{h}^{+\infty} \frac{f(\hat{\boldsymbol{x}}, u)}{u^{r+3}} du \, ds(\hat{\boldsymbol{x}}) (f \text{ homegeneous in } \hat{\boldsymbol{x}} \text{ and } h).$$

We observe, again, that (2.31) approaches (2.22) as  $h \to 0$ .

Take, for instance, the near-singular asymptotic term (2.5) for h > 0,

(2.32) 
$$T_{-1}(\hat{\boldsymbol{x}}, h) = \frac{\psi(\hat{\boldsymbol{x}}_0)}{\sqrt{|J(\hat{\boldsymbol{x}}_0)(\hat{\boldsymbol{x}} - \hat{\boldsymbol{x}}_0)|^2 + h^2}}.$$

We translate by  $\hat{x}_0$  and apply (2.31) with r = -1,

$$(2.33) I_{-1}(h) = \int_{\widehat{T}} T_{-1}(\hat{x}, h) dS(\hat{x}) = h\psi(\hat{x}_0) \int_{\partial \widehat{T} - \hat{x}_0} \hat{x} \cdot \hat{\nu}(\hat{x}) \int_h^{+\infty} \frac{du}{u^2 \sqrt{|J(\hat{x}_0)\hat{x}|^2 + u^2}} ds(\hat{x}).$$

Since, for any h > 0 and nonzero vector  $\mathbf{y} \in \mathbb{R}^3$ ,

(2.34) 
$$h \int_{h}^{+\infty} \frac{du}{u^2 \sqrt{|\mathbf{y}|^2 + u^2}} = \frac{\sqrt{|\mathbf{y}|^2 + h^2} - h}{|\mathbf{y}|^2},$$

we arrive at the formula

(2.35) 
$$I_{-1}(h) = \psi(\hat{\boldsymbol{x}}_0) \sum_{j=1}^{3} \hat{s}_j \int_{\partial \widehat{T}_j - \hat{\boldsymbol{x}}_0} \frac{\sqrt{|J(\hat{\boldsymbol{x}}_0)\hat{\boldsymbol{x}}|^2 + h^2} - h}{|J(\hat{\boldsymbol{x}}_0)\hat{\boldsymbol{x}}|^2} ds(\hat{\boldsymbol{x}}),$$

where the  $\hat{s}_{j}$ 's are those defined in Figure 2. Using the parametrizations in (2.26) yields

(2.36) 
$$I_{-1}(h) = \psi(\hat{\boldsymbol{x}}_0) \sum_{j=1}^{3} \hat{s}_j \int_{-1}^{1} \frac{\sqrt{|J(\hat{\boldsymbol{x}}_0)\hat{\boldsymbol{r}}_j(t)|^2 + h^2} - h}{|J(\hat{\boldsymbol{x}}_0)\hat{\boldsymbol{r}}_j(t)|^2} |\hat{\boldsymbol{r}}_j'(t)| dt.$$

Note that the formula (2.36) approaches (2.27) as  $h \to 0$ .

<sup>&</sup>lt;sup>1</sup>We refer to [43] for a careful derivation of these formulas.

**2.5.** Transplanted Gauss quadrature (Step 5). Let us start this subsection by highlighting something crucial about the first integral in (2.36)—similar remarks hold for the other two. As mentioned when introducing Step 5, if the origin is far from  $\hat{r}_1$  ( $\hat{s}_1 \gg 0$  in Figure 2), then the integrand is analytic and n-point Gauss quadrature converges exponentially fast [50, Thm. 19.3]; the quadrature error decreases like  $\mathcal{O}(\rho^{-2n})$ , and  $\hat{s}_1 \gg 0$  yields  $\rho \gg 1$ . However, if the origin is close to  $\hat{r}_1$  ( $\hat{s}_1 \approx 0$ ), the integrand is analytic but nearly singular, convergence is exponential but  $\rho \approx 1$ . To circumvent this issue, we use transplanted quadrature rules obtained from conformal maps [22].

Suppose f is an analytic function in some Bernstein ellipse  $E_{\rho}$  for some  $\rho > 1$ , and that it has complex singularities near [-1, 1]. We seek to calculate

(2.37) 
$$I(f) = \int_{-1}^{1} f(t)dt.$$

In this case, n-point Gauss quadrature,

(2.38) 
$$I(f) \approx I_n(f) = \sum_{k=1}^n w_k f(t_k)$$

with Gauss weights  $\{w_k\}$  and nodes  $\{t_k\}$ , fails to converge rapidly. The idea behind transplanted quadrature goes like this. Let  $\Omega_{\rho}$  be an open set in the complex plane containing [-1,1] inside of which the function f is analytic and let g be an analytic function in  $E_{\rho}$  satisfying

(2.39) 
$$g(E_{\rho}) \subset \Omega_{\rho}, \quad g(-1) = -1, \quad g(1) = 1.$$

By Cauchy's theorem for analytic functions, the integral of f over g([-1,1])—an analytic curve in the complex plane—is the same as the integral of f over [-1,1], thus we have

(2.40) 
$$I(f) = \int_{-1}^{1} g'(t)f(g(t))dt.$$

We can approximate the above integral by the following transplanted Gauss quadrature rule,

(2.41) 
$$I(f) \approx I_n(f) = \sum_{k=1}^n w_k g'(t_k) f(g(t_k)).$$

In the following, we shall consider functions  $f_{\mu,\nu}$  of the form

(2.42) 
$$f_{\mu,\nu}(t) = \frac{1}{\sqrt{(t-\mu)^2 + \nu^2}}, \quad \mu \in \mathbb{R}, \quad \nu > 0, \quad t \in [-1, 1],$$

with complex singularities at  $t = \mu \pm i\nu$  and exact integral  $I(\mu, \nu) = a_{\mu,\nu} + b_{\mu,\nu}$  with

(2.43) 
$$a_{\mu,\nu} = \operatorname{arcsinh}\left(\frac{1-\mu}{\nu}\right), \quad b_{\mu,\nu} = \operatorname{arcsinh}\left(\frac{1+\mu}{\nu}\right).$$

We will utilize the map from [48] defined by

(2.44) 
$$g_{\mu,\nu}(z) = \mu + \nu \sinh \left[ (a_{\mu,\nu} + b_{\mu,\nu}) \frac{z-1}{2} + a_{\mu,\nu} \right].$$

<sup>&</sup>lt;sup>2</sup>The ellipse  $E_{\rho}$  is the set of points (x,y) such that  $x^2/a_{\rho}^2+y^2/b_{\rho}^2=1$  with  $a_{\rho}=1/2(\rho+\rho^{-1})$  and  $b_{\rho}=1/2(\rho-\rho^{-1})$ .

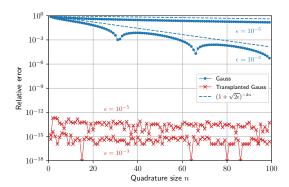


Fig. 3: Gauss quadrature (2.38) converges exponentially for the function  $t \mapsto 1/\sqrt{(t+1)^2+4\epsilon^2}$ , but at a slow rate  $(1+\sqrt{2\epsilon})^{-2n}$ . As  $\epsilon \to 0$ , the error "plateaus" at  $\mathcal{O}(1)$  values. Transplanted Gauss quadrature (2.41) with the map  $g_{-1,2\epsilon}$  defined in (2.44) gives machine precision from n=1.

For this particular real-valued function g, which verifies g([-1,1]) = [-1,1] and g' > 0 on [-1,1], the transplanted integral (2.40) can be retrieved via the substitution u = g(t), and the transplanted formula (2.41) is simply Gauss quadrature applied to this change of variables.

Functions of the form of (2.42) are particularly relevant for us. For example, if h = 0,  $\hat{x}_0 = (0, \epsilon)$  and  $J(\hat{x}_0) = I_{3\times 2}$ , the integral on  $\hat{r}_1$  in (2.36) reads

(2.45) 
$$\int_{-1}^{1} \frac{|\hat{\boldsymbol{r}}_{1}'(t)|}{|\hat{\boldsymbol{r}}_{1}(t)|} dt = \int_{-1}^{1} \frac{dt}{\sqrt{(t+1)^{2} + 4\epsilon^{2}}} = I(-1, 2\epsilon),$$

with complex singularities at  $t=-1\pm 2i\epsilon$ . Since the largest Bernstein ellipse inside which it can be analytically continued has a parameter  $\rho\approx 1+\sqrt{2\epsilon}$ , n-point Gauss quadrature converges exponentially at a slow rate  $(1+\sqrt{2\epsilon})^{-2n}$ —when  $\epsilon$  is small, the error is almost constant. Transplanted Gauss quadrature with  $g_{-1,2\epsilon}$ , on the other hand, is exact; see Figure 3. Note that, for  $\hat{\boldsymbol{x}}_0=(\hat{x}_0,\epsilon)$  instead of  $(0,\epsilon)$ , the integral on  $\hat{\boldsymbol{r}}_1$  has singularities at  $t=-1+2\hat{x}_0\pm 2i\epsilon$  and equals  $I(-1+2\hat{x}_0,2\epsilon)$ .

Let us emphasize that, in general, the integrals in (2.36) will not be as simple as (2.45)—the term under the square root will be a more complicated polynomial in t and  $\epsilon$  because of the Jacobian. We could compute the exact singularities  $\mu \pm i\nu$ , construct the corresponding  $g_{\mu,\nu}$  and would observe full accuracy from n=1 for transplanted Gauss quadrature. However, for simplicity, we use the same transplanted rule with  $\mu=-1+2\hat{x}_0$  and  $\nu=2\epsilon$  for all integrands with  $1/|J(\hat{x}_0)\hat{r}_1(t)|$  near-singularity, independently of the value of  $J(\hat{x}_0)$ . By doing so, we only misplace the singularities by a factor  $\mathcal{O}(\epsilon)$ .<sup>3</sup> (Similarly, on  $\hat{r}_2$  and  $\hat{r}_3$ , we choose  $\mu=-1+2\hat{y}_0$  and  $\nu=2\hat{s}_2$ , and  $\mu=-1+2(1-\hat{y}_0)$  and  $\nu=2\hat{s}_3$  for all integrands.) To illustrate this, we use transplanted Gauss quadrature with  $g_{0,2\epsilon}$  for integrating  $f_{0,5\epsilon}$  in Figure 4—transplanted Gauss quadrature is no longer exact but converges much faster than Gauss quadrature. We prove these observations in the following theorem.

(2.46) 
$$t = -1 + 2\hat{x}_0 + 2\epsilon \frac{ab + cd}{a^2 + c^2} \pm 2i\epsilon \frac{ad - bc}{a^2 + c^2}.$$

<sup>&</sup>lt;sup>3</sup>For example, for a Jacobian J with columns  $J_1=(a,c,0)$  and  $J_2=(b,d,0)$ , the singularity is at

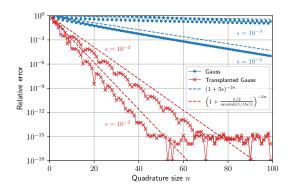


Fig. 4: Gauss quadrature (2.38) converges exponentially for the function  $t \mapsto 1/\sqrt{t^2 + 25\epsilon^2}$ , but at a slow rate  $(1+5\epsilon)^{-2n}$ . Transplanted Gauss quadrature (2.41) with the map  $g_{0,2\epsilon}$  defined in (2.44) is no longer exact but converges exponentially at a faster rate, described in Theorem 2.1.

THEOREM 2.1. Let  $-1 \le \mu \le 1$ ,  $0 < \nu < 1$ ,  $f_{\mu,\nu}$  and  $g_{\mu,\nu}$  as in (2.42)–(2.44), and

$$(2.47) C_{\nu} = \frac{\pi/2}{\operatorname{arcsinh}(2/\nu)}.$$

Let  $\rho_0(x) = x + \sqrt{1 + x^2}$  and  $\rho_1(x) = \rho_0(x) + \sqrt{2x\rho_0(x)}$ . In the following statements, by super-exponential we mean that the n-point quadrature error  $|I(\mu, \nu) - I_n(\mu, \nu)|$  decreases like  $\mathcal{O}(\rho^{-2n})$  for all  $\rho > 1$ , and by exponential we mean  $\mathcal{O}(\rho^{-2n})$  for some  $\rho > 1$ .

(1) Transplanted Gauss quadrature (2.41) with  $g_{\mu,\nu}$  applied to the product  $f_{\mu,\nu}^k \times \psi$  converges exponentially for any entire function  $\psi$  and nonzero integer power k with  $\rho = \rho_0(C_{2\nu})$  if  $\mu = 0$ ,  $\rho = \rho_1(C_{\nu})$  if  $\mu = \pm 1$ , and  $\rho_0(C_{2\nu}) < \rho < \rho_1(C_{\nu})$  if  $-1 < \mu \neq 0 < 1$ . This gives, as  $\nu \to 0$ ,

$$\rho \approx 1 + \frac{\pi/2}{\operatorname{arcsinh}(1/\nu)}, \qquad if \mu = 0,$$

$$\rho \approx 1 + \sqrt{\frac{\pi}{\operatorname{arcsinh}(2/\nu)}}, \qquad if \mu = \pm 1,$$

$$1 + \frac{\pi/2}{\operatorname{arcsinh}(1/\nu)} \lesssim \rho \lesssim 1 + \sqrt{\frac{\pi}{\operatorname{arcsinh}(2/\nu)}}, \qquad if -1 < \mu \neq 0 < 1.$$

When  $k \leq 1$ , the convergence improves to being super-exponential, and when k = 1 and  $\psi$  is a constant, the quadrature is exact with a single quadrature point/weight.

(2) Gauss quadrature (2.38) applied to any of the functions in (1) converges exponentially with  $\rho = \rho_0(\nu)$  if  $\mu = 0$ ,  $\rho = \rho_1(\nu/2)$  if  $\mu = \pm 1$ , and  $\rho_0(\nu) < \rho < \rho_1(\nu/2)$  if  $-1 < \mu \neq 0 < 1$ . This gives the following approximations for  $\rho$  as  $\nu \to 0$ ,

(2.49) 
$$\rho \approx 1 + \nu, \qquad if \mu = 0,$$

$$\rho \approx 1 + \sqrt{\nu}, \qquad if \mu = \pm 1,$$

$$1 + \nu \lesssim \rho \lesssim 1 + \sqrt{\nu}, \qquad if -1 < \mu \neq 0 < 1.$$

(3) Let  $\mu' = \mu + \delta \mu \nu$  and  $\nu' = \delta \nu \nu$  for some  $\delta \mu \in \mathbb{R}$  and  $\delta \nu > 0$ , and let

(2.50) 
$$0 \le I = \frac{\operatorname{Im}\left(\operatorname{arcsinh}\left(\delta\mu + i\delta\nu\right)\right)}{\pi/2} \le 1.$$

Transplanted Gauss quadrature (2.41) with  $g_{\mu,\nu}$  applied to the product  $f_{\mu',\nu'}^k \times \psi$  converges exponentially for any entire function  $\psi$  and nonzero integer power k with  $\rho \geq \rho_0(2IC_{\nu})$  if  $\mu = \pm 1$  and  $\rho \geq \rho_0(IC_{2\nu})$  if  $|\mu| < 1$ . This gives the following approximations for  $\rho$  as  $\nu \to 0$ ,

(2.51) 
$$\rho \gtrsim 1 + \frac{I\pi}{\operatorname{arcsinh}(2/\nu)}, \qquad if \ \mu = \pm 1,$$

$$\rho \gtrsim 1 + \frac{I\pi/2}{\operatorname{arcsinh}(1/\nu)}, \qquad if \ |\mu| < 1.$$

*Proof.* (1) Transplanted quadrature with  $g_{\mu,\nu}$  yields integrands of the form

$$(2.52) \quad g'_{\mu,\nu}(t)f^k_{\mu,\nu}(g_{\mu,\nu}(t))\psi(g_{\mu,\nu}(t)) = \frac{a_{\mu,\nu} + b_{\mu,\nu}}{2}\cosh^{1-k}\left[(a_{\mu,\nu} + b_{\mu,\nu})\frac{t-1}{2} + a_{\mu,\nu}\right]\psi(g_{\mu,\nu}(t)).$$

The closest singularities occur when the input of the hyperbolic cosine equals  $\pm i\pi/2$ , that is,

(2.53) 
$$t = -1 + \frac{2b_{\mu,\nu}}{a_{\mu,\nu} + b_{\mu,\nu}} \pm i \frac{\pi}{a_{\mu,\nu} + b_{\mu,\nu}}.$$

If  $\mu = 0$ , then  $a_{\mu,\nu} = b_{\mu,\nu} = \operatorname{arcsinh}(1/\nu)$  and  $t = \pm iC_{2\nu}$ . In this case, the largest Bernstein ellipse  $E_{\rho}$  verifies  $\rho = \rho_0(C_{2\nu})$ . If  $\mu = -1$ , then  $b_{\mu,\nu} = 0$ ,  $a_{\mu,\nu} = \operatorname{arcsinh}(2/\nu)$  and  $t = -1 \pm 2iC_{\nu}$ . Here, the largest ellipse  $E_{\rho}$  verifies  $\rho = \rho_1(C_{\nu})$ . Similar calculations can be carried out for  $\mu = 1$ . For the other  $\mu$ 's, the singularities lie outside  $E_{\rho_0(C_{2\nu})}$  but inside  $E_{\rho_1(C_{\nu})}$ , and therefore  $\rho_0(C_{2\nu}) < \rho < \rho_1(C_{\nu})$ . (The approximations as  $\nu \to 0$  are straightforward asymptotic expansions.) When  $k \leq 1$ , the function in (2.52) is a product-composition of entire functions—convergence is super-exponential. Finally, when k = 1 and  $\psi$  is a constant, (2.52) is a constant—the quadrature is exact with n = 1.

- (2) The singularities are at  $t = \mu \pm i\nu$ . The formulas can be derived with the same techniques.
- (3) Singularities occur when the denominator of the function  $f_{\mu',\nu'} \circ g_{\mu,\nu}$  vanishes, i.e.,

$$(2.54) (X(t) - \delta\mu)^2 + \delta\nu^2 = 0, X(t) = \sinh\left[(a_{\mu,\nu} + b_{\mu,\nu})\frac{t-1}{2} + a_{\mu,\nu}\right].$$

This leads to  $X(t) = \delta \mu \pm i \delta \nu$  and a couple of candidate pairs for the closest singularities,

$$(2.55) t = -1 + \frac{2b_{\mu,\nu} + \pi R}{a_{\mu,\nu} + b_{\mu,\nu}} \pm i \frac{\pi I}{a_{\mu,\nu} + b_{\mu,\nu}}, \quad t = -1 + \frac{2b_{\mu,\nu} - \pi R}{a_{\mu,\nu} + b_{\mu,\nu}} \pm i \frac{\pi (2 - I)}{a_{\mu,\nu} + b_{\mu,\nu}},$$

with

(2.56) 
$$R = \frac{\operatorname{Re}\left(\operatorname{arcsinh}\left(\delta\mu + i\delta\nu\right)\right)}{\pi/2}, \quad I = \frac{\operatorname{Im}\left(\operatorname{arcsinh}\left(\delta\mu + i\delta\nu\right)\right)}{\pi/2}.$$

If  $\mu = -1$ , either  $t = -1 + 2RC_{\nu} \pm 2iIC_{\nu}$  or  $t = -1 - 2RC_{\nu} \pm 2i(2 - I)C_{\nu}$  may be the closest singularities. These both lie outside the ellipse associated with purely imaginary singularities, for which  $\rho = \rho_0(2IC_{\nu})$ , and, therefore,  $\rho \geq \rho_0(2IC_{\nu})$  (crude estimate). Similar calculations for  $\mu = 1$ . If  $\mu = 0$ , then  $t = RC_{2\nu} \pm iIC_{2\nu}$  are the closest singularities since  $2 - I \geq I$ . These lie outside the ellipse corresponding to purely imaginary singularities, for which  $\rho = \rho_0(IC_{2\nu})$ ; hence, we arrive at  $\rho \geq \rho_0(IC_{2\nu})$ . For the other  $\mu$ 's, the singularities lie outside the ellipse corresponding to  $\mu = 0$ .  $\square$ 

Let us conclude this section by noting that the integral on the edge  $\hat{r}_1$  in (2.36) does not need to be computed when the origin is on  $\hat{r}_1$ , that is, when  $\epsilon = 0$ , since it is multiplied by  $\hat{s}_1 = \epsilon$  and

(2.57) 
$$\epsilon I(-1, 2\epsilon) = \epsilon \operatorname{arcsinh}\left(\frac{1}{\epsilon}\right) = \epsilon \log\left(\frac{2}{\epsilon}\right) + \frac{1}{4}\epsilon^3 + \dots \underset{\epsilon \to 0}{\longrightarrow} 0.$$

The latter observation also shows that the contribution  $\epsilon I(-1, 2\epsilon)$  on  $\hat{r}_1$  becomes negligible with respect to those on  $\hat{r}_2$  and  $\hat{r}_3$  as  $\epsilon \to 0$ . Therefore, if we were to employ Gauss quadrature,  $I(-1, 2\epsilon)$  would be computed with an error  $\mathcal{O}(1)$  but this would only introduce an error  $\mathcal{O}(\epsilon \log(2/\epsilon))$  in (2.36).

3. Extension to higher-order approximations. We present in this section our method based on high-order Taylor series. The first two steps are the same—we go directly to Step 3.

Step 3. Taylor expanding/subtracting. Let  $\delta \hat{\boldsymbol{x}} = \hat{\boldsymbol{x}} - \hat{\boldsymbol{x}}_0 = (\delta \hat{x}_1, \delta \hat{x}_2), J_0 = J(\hat{\boldsymbol{x}}_0),$  and

$$\psi_{0} = \psi(\hat{\boldsymbol{x}}_{0}) = \mathcal{O}(1),$$

$$(3.1) \qquad \psi'_{0}(\delta\hat{\boldsymbol{x}}) = \psi_{\hat{x}_{1}}(\hat{\boldsymbol{x}}_{0})\delta\hat{x}_{1} + \psi_{\hat{x}_{2}}(\hat{\boldsymbol{x}}_{0})\delta\hat{x}_{2} = \mathcal{O}(\delta\hat{x}),$$

$$\psi''_{0}(\delta\hat{\boldsymbol{x}}) = \frac{1}{2}\psi_{\hat{x}_{1}\hat{x}_{1}}(\hat{\boldsymbol{x}}_{0})\delta\hat{x}_{1}^{2} + \frac{1}{2}\psi_{\hat{x}_{2}\hat{x}_{2}}(\hat{\boldsymbol{x}}_{0})\delta\hat{x}_{2}^{2} + \psi_{\hat{x}_{1}\hat{x}_{2}}(\hat{\boldsymbol{x}}_{0})\delta\hat{x}_{1}\delta\hat{x}_{2} = \mathcal{O}(\delta\hat{x}^{2}).$$

Besides the  $\mathcal{O}(\delta \hat{x}^{-1})$  term  $T_{-1}$ , we also compute the  $\mathcal{O}(1)$  and  $\mathcal{O}(\delta \hat{x})$  terms  $T_0$  and  $T_1$ ,

$$T_{0}(\hat{\boldsymbol{x}},h) = \frac{\psi_{0}'(\delta\hat{\boldsymbol{x}})}{[|J_{0}\delta\hat{\boldsymbol{x}}|^{2} + h^{2}]^{\frac{1}{2}}} - \frac{h\psi_{0}}{2} \sum_{i=1}^{3} a_{i} \frac{\delta\hat{x}_{1}^{3-i}\delta\hat{x}_{2}^{i-1}}{[|J_{0}\delta\hat{\boldsymbol{x}}|^{2} + h^{2}]^{\frac{3}{2}}} - \frac{\psi_{0}}{2} \sum_{i=1}^{4} c_{i} \frac{\delta\hat{x}_{1}^{4-i}\delta\hat{x}_{2}^{i-1}}{[|J_{0}\delta\hat{\boldsymbol{x}}|^{2} + h^{2}]^{\frac{3}{2}}},$$

$$(3.2) \qquad T_{1}(\hat{\boldsymbol{x}},h) = \frac{\psi_{0}''(\delta\hat{\boldsymbol{x}})}{[|J_{0}\delta\hat{\boldsymbol{x}}|^{2} + h^{2}]^{\frac{1}{2}}} + h \sum_{i=1}^{4} e_{i} \frac{\delta\hat{x}_{1}^{4-i}\delta\hat{x}_{2}^{i-1}}{[|J_{0}\delta\hat{\boldsymbol{x}}|^{2} + h^{2}]^{\frac{3}{2}}} + h^{2} \sum_{i=1}^{5} f_{i} \frac{\delta\hat{x}_{1}^{5-i}\delta\hat{x}_{2}^{i-1}}{[|J_{0}\delta\hat{\boldsymbol{x}}|^{2} + h^{2}]^{\frac{5}{2}}} + \sum_{i=1}^{5} g_{i} \frac{\delta\hat{x}_{1}^{5-i}\delta\hat{x}_{2}^{i-1}}{[|J_{0}\delta\hat{\boldsymbol{x}}|^{2} + h^{2}]^{\frac{3}{2}}} + \sum_{i=1}^{7} h_{i} \frac{\delta\hat{x}_{1}^{7-i}\delta\hat{x}_{2}^{i-1}}{[|J_{0}\delta\hat{\boldsymbol{x}}|^{2} + h^{2}]^{\frac{5}{2}}},$$

and add them to/subtract them from (2.1) to regularize the 2D integrals,

(3.3) 
$$I(\boldsymbol{x}_{0}) = \int_{\widehat{T}} T_{-1}(\hat{\boldsymbol{x}}, h) dS(\hat{\boldsymbol{x}}) + \int_{\widehat{T}} T_{0}(\hat{\boldsymbol{x}}, h) dS(\hat{\boldsymbol{x}}) + \int_{\widehat{T}} T_{1}(\hat{\boldsymbol{x}}, h) dS(\hat{\boldsymbol{x}}) + \int_{\widehat{T}} \left[ \frac{\psi(\hat{\boldsymbol{x}})}{|F(\hat{\boldsymbol{x}}) - \boldsymbol{x}_{0}|} - T_{-1}(\hat{\boldsymbol{x}}, h) - T_{0}(\hat{\boldsymbol{x}}, h) - T_{1}(\hat{\boldsymbol{x}}, h) \right] dS(\hat{\boldsymbol{x}}).$$

Check out Appendix A and Appendix B for the coefficients in (3.2).

Steps 4-5. Continuation approach and transplanted Gauss quadrature. Let

(3.4) 
$$I_0(h) = \int_{\widehat{T}} T_0(\widehat{\boldsymbol{x}}, h) dS(\widehat{\boldsymbol{x}}), \quad I_1(h) = \int_{\widehat{T}} T_1(\widehat{\boldsymbol{x}}, h) dS(\widehat{\boldsymbol{x}}).$$

Using the continuation approach, we obtain 1D integrals along the boundary  $\partial \widehat{T}$  of  $\widehat{T}$ , which are, again, analytic but nearly singular; see Appendix C. The story is the same—Gauss quadrature will be inefficient, while transplanted Gauss quadrature will perform well, as guaranteed by Theorem 2.1.

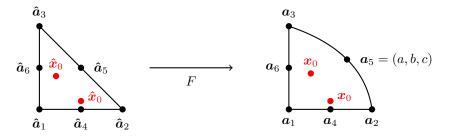


Fig. 5: The quadratic triangle we consider is on the right—we choose c = 0.5 to get a 3D triangle. We take points  $\hat{\boldsymbol{x}}_0 = (0.2, 0.4)$  (near the center) and  $\hat{\boldsymbol{x}}_0 = (0.5, \epsilon)$  for small  $\epsilon$  (near the lower edge).

#### 4. Numerical examples.

Singular/near-singular 2D integrals over a quadratic triangle. Consider the triangle  $\mathcal{T}$  given by

(4.1) 
$$\begin{aligned} \boldsymbol{a}_1 &= \hat{\boldsymbol{a}}_1 = (0,0,0), & \boldsymbol{a}_4 &= \hat{\boldsymbol{a}}_4 = (1/2,0,0), \\ \boldsymbol{a}_2 &= \hat{\boldsymbol{a}}_2 = (1,0,0), & \boldsymbol{a}_5 &= (a,b,c) \neq \hat{\boldsymbol{a}}_5 = (1/2,1/2,0), \\ \boldsymbol{a}_3 &= \hat{\boldsymbol{a}}_3 = (0,1,0), & \boldsymbol{a}_6 &= \hat{\boldsymbol{a}}_6 = (0,1/2,0), \end{aligned}$$

which is displayed in Figure 5. The mapping  $F: \widehat{T} \mapsto \mathcal{T}$  and its Jacobian matrix J are given by

(4.2) 
$$F(\hat{\boldsymbol{x}}) = \begin{pmatrix} \hat{x}_1 + 2(2a-1)\hat{x}_1\hat{x}_2 \\ \hat{x}_2 + 2(2b-1)\hat{x}_1\hat{x}_2 \\ 4c\hat{x}_1\hat{x}_2 \end{pmatrix}, \quad J(\hat{\boldsymbol{x}}) = \begin{pmatrix} 1 + 2(2a-1)\hat{x}_2 & 2(2a-1)\hat{x}_1 \\ 2(2b-1)\hat{x}_2 & 1 + 2(2b-1)\hat{x}_1 \\ 4c\hat{x}_2 & 4c\hat{x}_1 \end{pmatrix}.$$

We take a = 0.6, b = 0.7 and c = 0.5, and compute the following integrals for different values of  $x_0$ ,

(4.3) 
$$I(\boldsymbol{x}_0) = \int_{\mathcal{T}} \frac{dS(\boldsymbol{x})}{|\boldsymbol{x} - \boldsymbol{x}_0|}.$$

We first take points  $\mathbf{x}_0 = F(0.2, 0.4)$  (singular) and  $\mathbf{x}_0 = F(0.2, 0.4) + 10^{-4}\mathbf{z}$  (near-singular). These are points near the center of  $\mathcal{T}$ ; the first one is on  $\mathcal{T}$  and the second one is slightly above it. We compute the integrals (4.3) in Mathematica to 14-digit accuracy and compare them with the values obtained with our method using  $T_{-1}$ ,  $T_0$ , and  $T_1$  regularization. We use  $N = n^2$  quadrature points for the 2D integrals and 10n points for the 1D integrals, with  $2 \le n \le 200$ . The 2D integrals are computed with Gauss quadrature on triangles [34], while the 1D integrals are computed with 1D Gauss quadrature ( $\hat{x}_0$  is far from the edges). We plot the relative errors in Figure 6. The convergence is linear with the number of quadrature points when using the method of section 2, and improves to quadratic when using that of section 3. (Note that the errors come from the 2D integrals—the 1D integrals are analytic so their errors are much smaller in comparison.)

We now look at the case where  $x_0$  is close to an edge by taking  $x_0 = F(0.5, \epsilon)$  for small values of  $\epsilon$ , which corresponds to points near the lower edge. In this case, it is crucial to compute the 1D integrals with the transplanted quadrature of subsection 2.5. We take, again,  $N = n^2$  points for the 2D integrals and 10n in 1D with  $2 \le n \le 200$ , and choose  $\mu = 0$  and  $\nu = 2\epsilon$  for the transplanted quadrature. We show the results in Figure 7 for  $\epsilon = 10^{-4}$  and observe similar convergence curves.

A code to compute these integrals in Python can be found in Appendix D. It uses scipy's BFGS for simplicity. A code for general quadratic triangles is available on the first author's GitHub page.

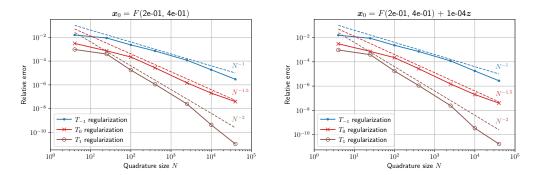


Fig. 6: Results for the singular (left) and near-singular (right) cases are similar. The  $T_{-1}$  regularization, which is the method of section 2, converges linearly with the number of quadrature points. As we subtract more Taylor terms, the 2D integrand becomes smoother and convergence accelerates.

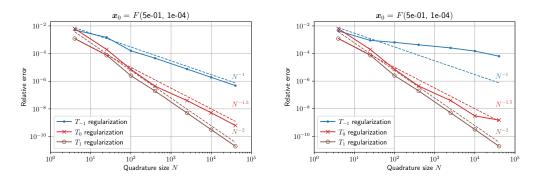


Fig. 7: We recover similar convergence curves when the singularity is near the lower edge (left). For this experiment, it was necessary to compute the 1D near-singular integrals with the transplanted Gauss quadrature of subsection 2.5. If we employ 1D Gauss quadrature (right), the relative errors plateau at  $\mathcal{O}(\epsilon \log(2/\epsilon))$ ,  $\mathcal{O}(\epsilon^2 \log(2/\epsilon))$  and  $\mathcal{O}(\epsilon^3 \log(2/\epsilon))$  for  $T_{-1}$ ,  $T_0$  and  $T_1$  regularization.

Singular 4D integrals over two identical quadratic triangles. We explain now how we can use our method for computing integrals of the form of (1.3) to compute integrals over two curved triangles, which occur when solving (1.1) with boundary elements. Suppose we are interested in computing

$$I = \int_{\mathcal{T}} \int_{\mathcal{T}} \frac{dS(\boldsymbol{y})dS(\boldsymbol{x})}{|\boldsymbol{x} - \boldsymbol{y}|},$$

where  $\mathcal{T}$  is the triangle of Figure 5 with a = b = 0.5 and c = 1. We map the **y**-integral back to  $\widehat{T}$ ,

(4.5) 
$$I = \int_{\mathcal{T}} \int_{\widehat{T}} \frac{\psi(\hat{\boldsymbol{y}})}{|\boldsymbol{x} - F(\hat{\boldsymbol{y}})|} dS(\hat{\boldsymbol{y}}) dS(\boldsymbol{x}),$$

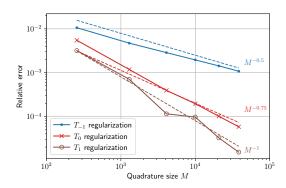


Fig. 8: Combining the method described in this paper with Gauss quadrature on triangles yields a new method for computing 4D singular integrals of the form of (4.4). The method converges linearly with the total 4D number of points M when using the  $T_1$  regularization described in section 3.

with  $\psi(\hat{\mathbf{y}}) = |J_1(\hat{\mathbf{y}}) \times J_2(\hat{\mathbf{y}})|$ . Then, we discretize it with N-point Gauss quadrature on triangles,

(4.6) 
$$I \approx I_N = \sum_{n=1}^N w_n \psi(\hat{\boldsymbol{y}}_n) \int_{\mathcal{T}} \frac{dS(\boldsymbol{x})}{|\boldsymbol{x} - F(\hat{\boldsymbol{y}}_n)|}.$$

There remain N integrals of the form of (1.3), which we compute with the N-point quadrature methods with  $T_{-1}$ ,  $T_0$ , and  $T_1$  regularization that converge at the rates  $\mathcal{O}(N^{-1})$ ,  $\mathcal{O}(N^{-1.5})$ , and  $\mathcal{O}(N^{-2})$ . It is possible to show that the integrand of the  $\hat{\mathbf{y}}$ -integral is as regular as  $\hat{y}_2$  arcsinh( $(1-\hat{y}_1)/\hat{y}_2$ ), for which standard N-point Gauss quadrature on triangles converges at the rate  $\mathcal{O}(N^{-2})$ . Therefore, we obtain M-point quadrature rules for 4D singular integrals that converge at the rates  $\mathcal{O}(M^{-0.5})$ ,  $\mathcal{O}(M^{-0.75})$ , and  $\mathcal{O}(M^{-1})$ . We compute the integral (4.4) with the singularity cancellation method of Sauter and Schwab [46, Sec. 5.2.1] to 8-digit accuracy and plot the errors in Figure 8.

Scattering by two half-spheres. Let  $\Omega \subset \mathbb{R}^3$  be a bounded domain whose complement is connected,  $\Gamma$  its boundary, and k > 0 the wavenumber. Given an incident wave  $u^i(\boldsymbol{x})$ , a solution to  $\Delta u + k^2 u = 0$  in  $\mathbb{R}^3$ , we look for the scattered field  $u^s(\boldsymbol{x})$ , a solution to  $\Delta u + k^2 u = 0$  in  $\mathbb{R}^3 \setminus \overline{\Omega}$ , satisfying the Sommerfeld radiation condition<sup>4</sup> and such that  $u^i(\boldsymbol{x}) + u^s(\boldsymbol{x}) = 0$  on  $\Gamma = \partial \Omega$ . As said in the introduction, assuming that  $k^2$  is not an eigenvalue of  $-\Delta$  in  $\Omega$ , this leads to [10, Thm. 3.28],

(4.8) 
$$\frac{1}{4\pi} \int_{\Gamma} \frac{e^{ik|\boldsymbol{x}-\boldsymbol{y}|}}{|\boldsymbol{x}-\boldsymbol{y}|} \varphi^{s}(\boldsymbol{y}) d\Gamma(\boldsymbol{y}) = -u^{i}(\boldsymbol{x}), \quad \boldsymbol{x} \in \Gamma.$$

Once the equation (4.8) is solved for  $\varphi^s$ , the scattered field  $u^s$  is given by

(4.9) 
$$u^{s}(\boldsymbol{x}) = \frac{1}{4\pi} \int_{\Gamma} \frac{e^{ik|\boldsymbol{x}-\boldsymbol{y}|}}{|\boldsymbol{x}-\boldsymbol{y}|} \varphi^{s}(\boldsymbol{y}) d\Gamma(\boldsymbol{y}), \quad \boldsymbol{x} \in \mathbb{R}^{3} \setminus \Omega.$$

(4.7) 
$$\lim_{r \to \infty} r \left( \frac{\partial u}{\partial r} - iku \right) = 0, \quad \text{uniformly with respect to } r = |\boldsymbol{x}|.$$

<sup>&</sup>lt;sup>4</sup>The Sommerfeld radiation condition, which guarantees that the scattered wave is outgoing, reads

Of particular interest is the far-field pattern  $u_{\infty}$  defined on the unit sphere  $\mathbb{S}^2$  via [11, Thm. 2.6]

(4.10) 
$$u^{s}(\boldsymbol{x}) = \frac{e^{ikr}}{r} u_{\infty} \left(\frac{\boldsymbol{x}}{r}\right) + \mathcal{O}\left(\frac{1}{r^{2}}\right), \quad r = |\boldsymbol{x}| \to \infty,$$

with integral representation [11, Thm. 3.14]

(4.11) 
$$u_{\infty}(\bar{\boldsymbol{x}}) = \frac{1}{4\pi} \int_{\Gamma} e^{-ik\bar{\boldsymbol{x}}\cdot\boldsymbol{y}} \boldsymbol{\varphi}^{\boldsymbol{s}}(\boldsymbol{y}) d\Gamma(\boldsymbol{y}), \quad \bar{\boldsymbol{x}} \in \mathbb{S}^{2}.$$

We discretize (4.8) using a boundary element method with quadratic basis functions (p = 2) and quadratic triangles (q = 2). This yields the computation of integrals of the form [46, Chap. 5]

$$(4.12) I = \frac{1}{4\pi} \int_{\mathcal{T}_{\ell}} \int_{\mathcal{T}_{\ell'}} \frac{e^{ik|\boldsymbol{x}-\boldsymbol{y}|}}{|\boldsymbol{x}-\boldsymbol{y}|} \varphi_{j'}(F_{\ell'}^{-1}(\boldsymbol{y})) dS(\boldsymbol{y}) \varphi_{j}(F_{\ell}^{-1}(\boldsymbol{x})) dS(\boldsymbol{x}),$$

where the  $\varphi_j$ 's are the basis functions defined in (2.11), and  $\mathcal{T}_{\ell}$  and  $\mathcal{T}_{\ell'}$  are two quadratic triangles. (The integral I in (4.12) is singular/near-singular when  $\mathcal{T}_{\ell}$  and  $\mathcal{T}_{\ell'}$  are identical/close—when the triangles are far apart, 4D Gauss quadrature may be used with exponential convergence.)

As in the previous numerical experiment, we first map the inner integral back to  $\widehat{T}$  and then discretize it with N-point Gauss quadrature on triangles,

$$(4.13) I \approx I_N = \frac{1}{4\pi} \sum_{n=1}^N w_n \psi_{j'}(\hat{\boldsymbol{y}}_n) \int_{\mathcal{T}_\ell} \frac{e^{ik|\boldsymbol{x} - F_{\ell'}(\hat{\boldsymbol{y}}_n)|}}{|\boldsymbol{x} - F_{\ell'}(\hat{\boldsymbol{y}}_n)|} \varphi_j(F_\ell^{-1}(\boldsymbol{x})) dS(\boldsymbol{x}),$$

where  $\psi_{j'}$  includes the Jacobian. We are left with the computations of N integrals of the form

(4.14) 
$$\int_{\mathcal{T}_{\ell}} \frac{e^{ik|\boldsymbol{x}-\boldsymbol{x}_n|} - 1}{|\boldsymbol{x}-\boldsymbol{x}_n|} \varphi_j(F_{\ell}^{-1}(\boldsymbol{x})) dS(\boldsymbol{x}) + \int_{\mathcal{T}_{\ell}} \frac{\varphi_j(F_{\ell}^{-1}(\boldsymbol{x}))}{|\boldsymbol{x}-\boldsymbol{x}_n|} dS(\boldsymbol{x}).$$

The first integral, whose integrand has bounded first derivatives, is also discretized with N-point Gauss quadrature (convergence rate  $\mathcal{O}(N^{-1.5})$ ), while the second one is discretized with the method described in this paper with  $T_{-1}$  regularization (convergence rate  $\mathcal{O}(N^{-1})$ ); we take  $N = 16^2$  points.

We take  $k \in \{2\pi, 4\pi, 8\pi, 16\pi\}$  and consider the scattering of a plane wave  $u^i(r, \theta) = e^{ikr\cos\theta}$  by two half-spheres of radius 1 centered at  $(0, 0, \pm \delta)$ ; see Figure 9. We first compute the solution for  $\delta = 0$ , which corresponds to the scattering of the incident wave by the unit sphere—we solve (4.8) and evaluate (4.11) for an increasing number of quadratic elements. We plot the relative  $\infty$ -norm error in the far-field pattern in Figure 10 (left); the exact far-field pattern is [11, Eqn. 3.32]

(4.15) 
$$u_{\infty}(\theta) = \frac{i}{k} \sum_{n=0}^{\infty} (2n+1) \frac{j_n(k)}{h_n^{(1)}(k)} P_n(\cos \theta), \quad \theta \in [0, 2\pi],$$

with Legendre polynomials  $P_n$ , and spherical Bessel and Hankel functions  $j_n$  and  $h_n^{(1)}$ . We observe quartic superconvergence as the mesh size  $h \to 0$ ; cubic convergence was expected.<sup>5</sup>

$$(4.16) |u_{\infty}(\theta) - u_{\infty,h}(\theta)| \le c \left\{ h^{2(p+1)+1} \| \varphi^{s} \|_{H^{p+1}(\Gamma)} + h^{q+1} \| \varphi^{s} \|_{L^{2}(\Gamma)} \right\}.$$

Results of this form go back to [36]; see also [46, Chap. 8]. For the sphere,  $\mathcal{O}(h^{q+1})$  seems to improve to  $\mathcal{O}(h^{2q})$ .

<sup>&</sup>lt;sup>5</sup>For boundary elements of degree (p,q) with a mesh of size h, the error in the numerical far-field is bounded by

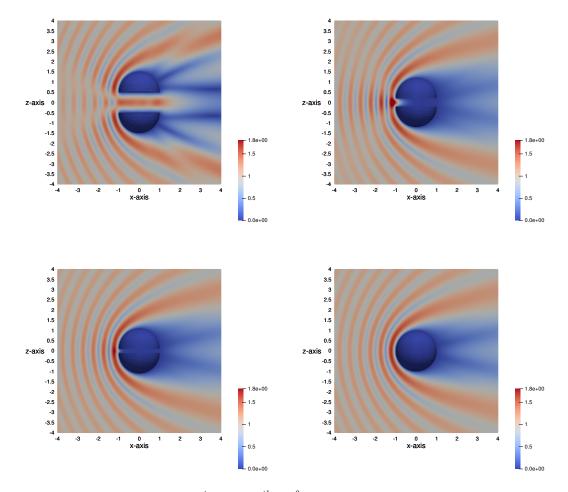
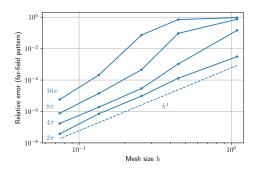


Fig. 9: The incident plane wave  $u^i(r,\theta) = e^{ikr\cos\theta}$  travels along the x-axis towards x > 0 and is scattered by two half-spheres of radius 1 centered at  $(0,0,\pm\delta)$ . We plot the amplitude of  $u^i + u^s$  for  $k = 2\pi$  and  $\delta = 0.5$  (top left),  $\delta = 0.2$  (top right),  $\delta = 0.1$  (bottom left), and  $\delta = 0$  (bottom right). For  $\delta = 0.5$ , the distance between the two half-spheres,  $2\delta = 1$ , equals the wavelength  $\lambda = 2\pi/k = 1$ ; the incident wave "sees the gap" and is able to go through it. This not the case when  $\delta < \lambda$ .

We now compute the solution for  $k=2\pi$  and small values of  $\delta>0$ —for each of these values, we solve (4.8) and evaluate (4.11) for a mesh size  $h\approx 10^{-1}$ , which gives about five digits of accuracy. We observe in Figure 10 (right) linear convergence of these far-field patterns to (4.15) as  $\delta\to 0$ , in agreement with [9, 12]. This experiment is particularly challenging when  $\delta\ll h$ . The method of Sauter and Schwab [46, Sec. 5], designed for elements that touch each other, cannot be applied to elements facing each other across the gap—these would simply be computed with Gauss quadrature, yielding very inaccurate results. We obtained accurate results for values of  $\delta$  as small as  $5\times 10^{-4}$ .



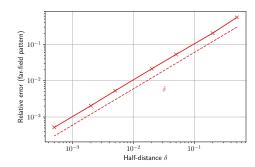


Fig. 10: For  $\delta = 0$ , the incident wave is scattered by the unit sphere; the numerical far-field converges quartically to the exact far-field (4.15) as the mesh size  $h \to 0$  (left). For  $\delta > 0$ , it is scattered by two half-spheres centered at  $(0,0,\pm\delta)$  and separated by a distance  $2\delta$ ; the numerical far-field for  $k = 2\pi$  is computed for each  $\delta$  with  $h \approx 10^{-1}$ . It converges linearly to (4.15) as  $\delta \to 0$  (right).

We wrap up this section with a few words about implementation. We added our novel method for computing singular and near-singular integrals—as well as new features to handle high-order boundary elements and basis functions—to the C++ castor library of École Polytechnique, whose lead developer is the second author. The castor library provides tools to create and manipulate matrices à la MATLAB, and uses an optimized BLAS library for fast linear algebra computations. The finest meshes ( $h \approx 7.45 \times 10^{-2}$ ) yield dense matrices of size  $\approx 32,000 \times 32,000$ —we employed hierarchical matrices for compression, and, to solve the resulting linear systems, GMRES [44] preconditioned with a hierarchical LU factorization at a lower precision. Finally, we utilized Gmsh [14] to generate quadratic triangular elements. The computations were carried out on an Intel Xeon Gold 6154 processor (3.00 GHz, 36 cores) with 512 GB of RAM.

5. Discussion. We presented in this work algorithms for computing singular and near-singular integrals on curved triangular elements of the form of (1.3). These are particularly relevant to the single-layer potential formulation of the 3D Helmholtz Dirichlet problem in the presence of close obstacles. These are also useful for evaluating the boundary element solution close to the surface over which the single-layer potential is defined. Our methodology is based on singularity projection, singularity subtraction, the continuation approach, and transplanted Gauss quadrature.

We provided several numerical examples for quadratic basis functions and triangles in section 4 but our method works for functions and triangles of any degree  $p \ge 0$  and  $q \ge 1$ . Moreover, the extension to quadrilateral elements is straightforward. Finally, we focused on functions F and  $\varphi$  that arise with boundary elements, but our techniques apply to any smooth functions F and  $\varphi$ .

There are many ways in which this work could be profitably continued. For instance, one could consider singularity subtraction with Taylor-like asymptotic expansions of order  $\ell \geq 4$ , which would lead to N-point quadrature rules that converge at the rates  $\mathcal{O}(N^{-(\ell+1)/2})$ . One could also extend our procedure to strongly singular kernels, which will be the subject of a forthcoming publication. This would allow us to solve the Dirichlet problem with the double-layer potential via [10, Thm. 3.15]

(5.1) 
$$\int_{\Gamma} \frac{\partial G(\boldsymbol{x}, \boldsymbol{y})}{\partial n(\boldsymbol{y})} \varphi(\boldsymbol{y}) d\Gamma(\boldsymbol{y}) + \frac{\varphi(\boldsymbol{x})}{2} = u_D(\boldsymbol{x}), \quad \boldsymbol{x} \in \Gamma.$$

Appendix A. Taylor coefficients of  $R^2$ . The Taylor expansion of  $R^2 = |F(\hat{x}) - x_0|^2$  is

$$|F(\hat{\boldsymbol{x}}) - \boldsymbol{x}_0|^2 = \underbrace{|J_0 \delta \hat{\boldsymbol{x}}|^2 + h^2}_{\mathcal{O}(\delta \hat{x}^2)} + \underbrace{h \sum_{i=1}^3 a_i \delta \hat{x}_1^{3-i} \delta \hat{x}_2^{i-1} + \sum_{i=1}^4 c_i \delta \hat{x}_1^{4-i} \delta \hat{x}_2^{i-1}}_{\mathcal{O}(\delta \hat{x}^3)} + \underbrace{h \sum_{i=1}^4 b_i \delta \hat{x}_1^{4-i} \delta \hat{x}_2^{i-1} + \sum_{i=1}^5 d_i \delta \hat{x}_1^{5-i} \delta \hat{x}_2^{i-1}}_{\mathcal{O}(\delta \hat{x}^4)} + \mathcal{O}(\delta \hat{x}^5).$$

The coefficients are:

$$a_{1} = e_{h} \cdot F_{\hat{x}_{1}\hat{x}_{1}},$$

$$a_{2} = 2e_{h} \cdot F_{\hat{x}_{1}\hat{x}_{2}},$$

$$a_{3} = e_{h} \cdot F_{\hat{x}_{2}\hat{x}_{2}},$$

$$b_{1} = \frac{1}{3}e_{h} \cdot F_{\hat{x}_{1}\hat{x}_{1}\hat{x}_{1}},$$

$$b_{2} = e_{h} \cdot F_{\hat{x}_{1}\hat{x}_{1}\hat{x}_{2}},$$

$$b_{3} = e_{h} \cdot F_{\hat{x}_{1}\hat{x}_{2}\hat{x}_{2}},$$

$$b_{4} = \frac{1}{3}e_{h} \cdot F_{\hat{x}_{2}\hat{x}_{2}\hat{x}_{2}},$$

$$c_{1} = F_{\hat{x}_{1}} \cdot F_{\hat{x}_{1}\hat{x}_{2}} + F_{\hat{x}_{2}} \cdot F_{\hat{x}_{1}\hat{x}_{1}},$$

$$c_{2} = 2F_{\hat{x}_{1}} \cdot F_{\hat{x}_{1}\hat{x}_{2}} + F_{\hat{x}_{2}} \cdot F_{\hat{x}_{1}\hat{x}_{1}},$$

$$c_{3} = 2F_{\hat{x}_{2}} \cdot F_{\hat{x}_{1}\hat{x}_{2}} + F_{\hat{x}_{1}} \cdot F_{\hat{x}_{2}\hat{x}_{2}},$$

$$c_{4} = F_{\hat{x}_{2}} \cdot F_{\hat{x}_{2}\hat{x}_{2}},$$

$$d_{1} = \frac{1}{3}F_{\hat{x}_{1}} \cdot F_{\hat{x}_{1}\hat{x}_{1}\hat{x}_{1}} + \frac{1}{4}F_{\hat{x}_{1}\hat{x}_{1}} \cdot F_{\hat{x}_{1}\hat{x}_{1}} + F_{\hat{x}_{1}\hat{x}_{1}} \cdot F_{\hat{x}_{1}\hat{x}_{2}},$$

$$d_{2} = \frac{1}{3}F_{\hat{x}_{2}} \cdot F_{\hat{x}_{1}\hat{x}_{1}\hat{x}_{1}} + F_{\hat{x}_{1}} \cdot F_{\hat{x}_{1}\hat{x}_{2}\hat{x}_{2}} + F_{\hat{x}_{2}} \cdot F_{\hat{x}_{1}\hat{x}_{1}\hat{x}_{2}} + F_{\hat{x}_{1}\hat{x}_{1}\hat{x}_{2}} + F_{\hat{x}_{1}\hat{x}_{1}\hat{x}_{2}} + F_{\hat{x}_{1}\hat{x}_{2}} \cdot F_{\hat{x}_{1}\hat{x}_{2}},$$

$$d_{3} = \frac{1}{2}F_{\hat{x}_{1}\hat{x}_{1}} \cdot F_{\hat{x}_{2}\hat{x}_{2}\hat{x}_{2}} + F_{\hat{x}_{1}} \cdot F_{\hat{x}_{1}\hat{x}_{2}\hat{x}_{2}} + F_{\hat{x}_{1}} \cdot F_{\hat{x}_{1}\hat{x}_{2}\hat{x}_{2}} + F_{\hat{x}_{1}\hat{x}_{2}\hat{x}_{2}} + F_{\hat{x}_{1}\hat{x}_{2}\hat{x}_{2}} + F_{\hat{x}_{1}\hat{x}_{2}\hat{x}_{2}} + F_{\hat{x}_{1}\hat{x}_{2}\hat{x}_{2}} \cdot F_{\hat{x}_{1}\hat{x}_{2}},$$

$$d_{4} = \frac{1}{3}F_{\hat{x}_{1}} \cdot F_{\hat{x}_{2}\hat{x}_{2}\hat{x}_{2}} + F_{\hat{x}_{2}} \cdot F_{\hat{x}_{1}\hat{x}_{2}\hat{x}_{2}} + F_{\hat{x}_{2}\hat{x}_{2}} \cdot F_{\hat{x}_{1}\hat{x}_{2}},$$

$$d_{5} = \frac{1}{3}F_{\hat{x}_{2}} \cdot F_{\hat{x}_{2}\hat{x}_{2}\hat{x}_{2}} + \frac{1}{4}F_{\hat{x}_{2}\hat{x}_{2}} \cdot F_{\hat{x}_{2}\hat{x}_{2}},$$

where  $e_h$  is the unit vector such that  $F(\hat{x}_0) - x_0 = he_h$ . Note that the  $c_i$ 's and the  $d_i$ 's are those derived in [1]—our contributions are the  $a_i$ 's and the  $b_i$ 's. Partial derivatives are evaluated at  $\hat{x}_0$ .

Appendix B. Taylor coefficients of  $\psi R^{-1}$ . The expansion of  $\psi R^{-1} = v|F(\hat{\boldsymbol{x}}) - \boldsymbol{x}_0|^{-1}$  is (B.1)  $\psi(\hat{\boldsymbol{x}})|F(\hat{\boldsymbol{x}}) - \boldsymbol{x}_0|^{-1} = T_{-1}(\hat{\boldsymbol{x}};h) + T_0(\hat{\boldsymbol{x}};h) + T_1(\hat{\boldsymbol{x}};h) + \mathcal{O}(\delta\hat{x}^2).$ 

The coefficients are (the  $g_i$ 's and the  $h_i$ 's are from [1], the  $e_i$ 's and  $f_i$ 's appear to be new):

$$\begin{split} e_1 &= -\frac{1}{2} \left[ a_1 \psi_{\hat{x}_1} + b_1 \psi_0 \right], \\ e_2 &= -\frac{1}{2} \left[ a_2 \psi_{\hat{x}_1} + a_1 \psi_{\hat{x}_2} + b_2 \psi_0 \right], \\ e_3 &= -\frac{1}{2} \left[ a_3 \psi_{\hat{x}_1} + a_2 \psi_{\hat{x}_2} + b_3 \psi_0 \right], \\ e_4 &= -\frac{1}{2} \left[ a_3 \psi_{\hat{x}_2} + b_4 \psi_0 \right], \\ f_1 &= \frac{3}{8} \psi_0 \left[ a_1^2 \right], \\ f_2 &= \frac{3}{8} \psi_0 \left[ 2a_1 a_2 \right], \\ f_3 &= \frac{3}{8} \psi_0 \left[ 2a_2 a_3 \right], \\ f_5 &= \frac{3}{8} \psi_0 \left[ a_3^2 \right], \\ g_1 &= -\frac{1}{2} \left[ c_1 \psi_{\hat{x}_1} + d_1 \psi_0 \right], \\ g_2 &= -\frac{1}{2} \left[ c_2 \psi_{\hat{x}_1} + c_1 \psi_{\hat{x}_2} + d_2 \psi_0 \right], \\ g_3 &= -\frac{1}{2} \left[ c_3 \psi_{\hat{x}_1} + c_2 \psi_{\hat{x}_2} + d_3 \psi_0 \right], \\ g_5 &= -\frac{1}{2} \left[ c_4 \psi_{\hat{x}_1} + c_3 \psi_{\hat{x}_2} + d_4 \psi_0 \right], \\ g_5 &= -\frac{1}{2} \left[ c_4 \psi_{\hat{x}_2} + d_5 \psi_0 \right], \\ h_1 &= \frac{3}{8} \psi_0 \left[ c_1^2 \right], \\ h_2 &= \frac{3}{8} \psi_0 \left[ 2c_1 c_2 \right], \\ h_3 &= \frac{3}{8} \psi_0 \left[ 2c_1 c_2 \right], \\ h_4 &= \frac{3}{8} \psi_0 \left[ 2c_1 c_4 + 2c_2 c_3 \right], \\ h_5 &= \frac{3}{8} \psi_0 \left[ 2c_3 c_4 \right], \\ h_6 &= \frac{3}{8} \psi_0 \left[ 2c_3 c_4 \right], \\ h_7 &= \frac{3}{8} \psi_0 \left[ c_4^2 \right]. \end{split}$$

(B.2)

Appendix C. Computation of  $I_0$  and  $I_1$ . Using the continuation approach, we obtain

$$I_{0}(h) = \sum_{j=1}^{3} \hat{s}_{j} \int_{\partial \widehat{T}_{j} - \hat{\boldsymbol{x}}_{0}} \psi_{0}'(\hat{\boldsymbol{x}}) \frac{|J_{0}\hat{\boldsymbol{x}}| \sqrt{|J(\hat{\boldsymbol{x}}_{0})\hat{\boldsymbol{x}}|^{2} + h^{2}} - h^{2} \mathrm{asinh}\left(\frac{|J_{0}\hat{\boldsymbol{x}}|}{h}\right)}{2|J_{0}\hat{\boldsymbol{x}}|^{3}} ds(\hat{\boldsymbol{x}})$$

$$(C.1) \qquad -\frac{h\psi_{0}}{2} \sum_{i=1}^{3} a_{i} \sum_{j=1}^{3} \hat{s}_{j} \int_{\partial \widehat{T}_{j} - \hat{\boldsymbol{x}}_{0}} \hat{x}_{1}^{3-i} \hat{x}_{2}^{i-1} \frac{|J_{0}\hat{\boldsymbol{x}}|^{2} + 2h\left(h - \sqrt{|J_{0}\hat{\boldsymbol{x}}|^{2} + h^{2}}\right)}{|J_{0}\hat{\boldsymbol{x}}|^{4} \sqrt{|J_{0}\hat{\boldsymbol{x}}|^{2} + h^{2}}} ds(\hat{\boldsymbol{x}})$$

$$-\frac{\psi_{0}}{2} \sum_{i=1}^{4} c_{i} \sum_{j=1}^{3} \hat{s}_{j} \int_{\partial \widehat{T}_{j} - \hat{\boldsymbol{x}}_{0}} \hat{x}_{1}^{4-i} \hat{x}_{2}^{i-1} \frac{3h^{2}|J_{0}\hat{\boldsymbol{x}}| + |J_{0}\hat{\boldsymbol{x}}|^{3}}{\sqrt{|J_{0}\hat{\boldsymbol{x}}|^{2} + h^{2}}} - 3h^{2} \mathrm{asinh}\left(\frac{|J_{0}\hat{\boldsymbol{x}}|}{|h|}\right) ds(\hat{\boldsymbol{x}}),$$

as well as

$$I_{1}(h) = \sum_{i=1}^{3} \hat{s}_{j} \int_{\partial \widehat{T}_{j} - \hat{x}_{0}} \psi_{0}''(\hat{x}) \frac{2h^{3} - 2h^{2}\sqrt{|J_{0}\hat{x}|^{2} + h^{2}} + |J_{0}\hat{x}|^{2}\sqrt{|J_{0}\hat{x}|^{2} + h^{2}}}{3|J_{0}\hat{x}|^{4}} ds(\hat{x})$$

$$+ h \sum_{i=1}^{4} e_{i} \sum_{j=1}^{3} \hat{s}_{j} \int_{\partial \widehat{T}_{j} - \hat{x}_{0}} \hat{x}_{1}^{4-i} \hat{x}_{2}^{i-1} \frac{3h^{2}|J_{0}\hat{x}| + |J_{0}\hat{x}|^{3}}{\sqrt{|J_{0}\hat{x}|^{2} + h^{2}}} - 3h^{2} \sinh\left(\frac{|J_{0}\hat{x}|}{h}\right) ds(\hat{x})$$

$$+ h^{2} \sum_{i=1}^{5} f_{i} \sum_{j=1}^{3} \hat{s}_{j} \int_{\partial \widehat{T}_{j} - \hat{x}_{0}} \hat{x}_{1}^{5-i} \hat{x}_{2}^{i-1} \frac{8h^{4} + 12h^{2}|J_{0}\hat{x}|^{2} + 3|J_{0}\hat{x}|^{4} - 8h\left[|J_{0}\hat{x}|^{2} + h^{2}\right]^{\frac{3}{2}}}{3|J_{0}\hat{x}|^{6} \left[|J_{0}\hat{x}|^{2} + h^{2}\right]^{\frac{3}{2}}} ds(\hat{x})$$

$$(C.2) + \sum_{i=1}^{5} g_{i} \sum_{j=1}^{3} \hat{s}_{j} \int_{\partial \widehat{T}_{j} - \hat{x}_{0}} \hat{x}_{1}^{5-i} \hat{x}_{2}^{i-1} \frac{-8h^{4} - 4h^{2}|J_{0}\hat{x}|^{2} + |J_{0}\hat{x}|^{4} + 8h^{3}\sqrt{|J_{0}\hat{x}|^{2} + h^{2}}}{3|J_{0}\hat{x}|^{6}\sqrt{|J_{0}\hat{x}|^{2} + h^{2}}} ds(\hat{x})$$

$$+ \sum_{i=1}^{7} h_{i} \sum_{j=1}^{3} \hat{s}_{j} \int_{\partial \widehat{T}_{j} - \hat{x}_{0}} \hat{x}_{1}^{7-i} \hat{x}_{2}^{i-1} \frac{-16h^{6} - 24h^{4}|J_{0}\hat{x}|^{2} - 6h^{2}|J_{0}\hat{x}|^{4} + |J_{0}\hat{x}|^{6}}{3|J_{0}\hat{x}|^{8} |[|J_{0}\hat{x}|^{2} + h^{2}]^{\frac{3}{2}}} ds(\hat{x})$$

$$+ \sum_{i=1}^{7} h_{i} \sum_{j=1}^{3} \hat{s}_{j} \int_{\partial \widehat{T}_{j} - \hat{x}_{0}} \hat{x}_{1}^{7-i} \hat{x}_{2}^{i-1} \frac{16h^{5}\sqrt{|J_{0}\hat{x}|^{2} + h^{2}} + 16h^{3}|J_{0}\hat{x}|^{2}\sqrt{|J_{0}\hat{x}|^{2} + h^{2}}}{3|J_{0}\hat{x}|^{8} |[|J_{0}\hat{x}|^{2} + h^{2}]^{\frac{3}{2}}} ds(\hat{x}).$$

The integrals (C.1)–(C.2) are, again, analytic but nearly singular. The main difference with (2.36), however, is that when the origin lies on an edge, these are no longer singular but  $\mathcal{O}(1)$  and  $\mathcal{O}(\delta \hat{x})$ . As a consequence, the Gauss quadrature error with a single quadrature point is small. For example, for (C.1), the quadrature error when the origin is close to an edge plateaus at  $\mathcal{O}(\epsilon \log(2/\epsilon))$  as the distance to that edge  $\epsilon \to 0$ . Moreover, since the corresponding integral is multiplied by  $\epsilon$ , this only generates an error  $\mathcal{O}(\epsilon^2 \log(2/\epsilon))$  in the total computation of (C.1). Similarly, for (C.2), the Gauss quadrature error is  $\mathcal{O}(\epsilon^2 \log(2/\epsilon))$  and introduces an error  $\mathcal{O}(\epsilon^3 \log(2/\epsilon))$ .

We recommend using the transplanted Gauss quadrature rule of subsection 2.5 for both (C.1) and (C.2); it outperforms Gauss quadrature in theory and practice (see Theorem 2.1 and Figure 7).

Appendix D. Python code. The following short Python code assumes that numpy has been imported as np and uses the minimize method from scipy.optimize. Finally, confmap(t,mu,nu) returns the value of the map (2.44) and of its derivative at points t and for parameters  $\mu$  and  $\nu$ .

```
# Step 1 - Mapping back:
a, b, c = 0.6, 0.7, 0.5
Fx = lambda x: x[0] + 2*(2*a-1)*x[0]*x[1]
Fy = lambda x: x[1] + 2*(2*b-1)*x[0]*x[1]
Fz = lambda x: 4*c*x[0]*x[1]
F = lambda x: np.array([Fx(x), Fy(x), Fz(x)])
                                                                               # map
J1 = lambda x: np.array([1 + 2*(2*a-1)*x[1], 2*(2*b-1)*x[1], 4*c*x[1]]) # Jacobian (1st col)
J2 = lambda x: np.array([2*(2*a-1)*x[0], 1 + 2*(2*b-1)*x[0], 4*c*x[0]]) # Jacobian (2nd col)
x0 = F([0.5, 1e-4]) + 1e-4*np.array([0, 0, 1])
                                                                               # singularity
# Step 2 - Locating the singularity:
e = lambda x: F(x) - x0
E = lambda x: np.linalg.norm(e(x))**2
                                                                               # cost function
\mathtt{dE} = \mathtt{lambda} \ \mathtt{x:} \ 2*\mathtt{np.array}([\mathtt{e}(\mathtt{x}) \ \mathtt{0} \ \mathtt{J1}(\mathtt{x}), \ \mathtt{e}(\mathtt{x}) \ \mathtt{0} \ \mathtt{J2}(\mathtt{x})])
                                                                               # gradient
x0h = minimize(E, np.zeros(2), method='BFGS', jac=dE, tol=1e-12).x
                                                                               # minimization
h = np.linalg.norm(F(x0h) - x0)
# Step 3 - Taylor & 2D Gauss quadrature:
                                                                               # 1D wts/pts
n = 10; t, w = np.polynomial.legendre.leggauss(n)
W = 1/8*np.outer(w*(1+t), w)
                                                                               # 2D wts
X = \text{np.array}([1/2*\text{np.outer}(1-t, \text{np.ones}(n)), 1/4*\text{np.outer}(1+t, 1-t)])
                                                                               # 2D pts
psi = lambda x: np.linalg.norm(np.cross(J1(x), J2(x), axis=0), axis=0)
tmp = lambda x, i: F(x)[i] - x0[i]
nrm = lambda x: np.sqrt(sum(tmp(x,i)**2 for i in range(3)))
tmp0 = lambda x,i: J1(x0h)[i]*(x[0]-x0h[0]) + J2(x0h)[i]*(x[1]-x0h[1])
\label{eq:nrm0} \mbox{ rrm0 = lambda x: np.sqrt(sum(tmp0(x,i)**2 for i in range(3)))}
f = lambda x: psi(x)/nrm(x) - psi(x0h)/nrm0(x)
                                                                               # regularized integrand
                                                                               # 2D Gauss
I = np.sum(W * f(X))
# Steps 4 & 5 - Continuation & 1D (transplanted) Gauss quadrature:
s1, s2, s3 = x0h[1], np.sqrt(2)/2*(1-x0h[0]-x0h[1]), x0h[0]
                                                                               # Distances
dr1, dr2, dr3 = 1/2, np.sqrt(2)/2, 1/2
tmp = lambda t,r,i: (J1(x0h)[i]*r(t)[0] + J2(x0h)[i]*r(t)[1])**2
g, dg = confmap(t, -1 + 2*x0h[0], 2*s1)
r = lambda t: np.array([-x0h[0] + (t+1)/2, -x0h[1]])
                                                                               # edge r1
nrm = lambda t: np.sqrt(tmp(t,r,0) + tmp(t,r,1) + tmp(t,r,2))
f = lambda t: (np.sqrt(nrm(t)**2 + h**2) - h)/nrm(t)**2
I += psi(x0h) * s1 * dr1 * (dg * w @ f(g))
                                                                               # 1D transplanted Gauss
r = lambda t: np.array([1 - x0h[0] - (t+1)/2, -x0h[1] + (t+1)/2])
                                                                               # edge r2
nrm = lambda t: np.sqrt(tmp(t,r,0) + tmp(t,r,1) + tmp(t,r,2))
f = lambda t: (np.sqrt(nrm(t)**2 + h**2) - h)/nrm(t)**2
I += psi(x0h) * s2 * dr2 * (w @ f(t))
                                                                               # 1D Gauss
r = lambda t: np.array([-x0h[0], 1 - x0h[1] - (t+1)/2])
                                                                               # edge r3
nrm = lambda t: np.sqrt(tmp(t,r,0) + tmp(t,r,1) + tmp(t,r,2))
f = lambda t: (np.sqrt(nrm(t)**2 + h**2) - h)/nrm(t)**2
I += psi(x0h) * s3 * dr3 * (w @ f(t))
                                                                               # 1D Gauss
```

Fig. 11: Python code for computing the integrals of the first example when the origin is close to  $\hat{r}_1$ . A code for general quadratic triangles/singularities is available on the first author's GitHub page.

**Acknowledgments.** We thank Christian Soize for sharing a classified manuscript that served as the basis of a series of papers in the 1990s [3, 4, 5]. We also thank Mikael Slevinsky for a fruitful exchange of emails about the computation of near-singular integrals using conformal mapping.

#### REFERENCES

- [1] M. H. Aliabadi, W. S. Hall, and T. Phemister, Taylor expansions for singular kernels in the boundary element method, Int. J. Numer. Methods Eng., 21 (1985), pp. 221–2236.
- [2] B. K. Alpert, Hybrid Gauss-trapezoidal quadrature rules, SIAM J. Sci. Comput., 20 (1999), pp. 1551-1584.
- [3] J.-J. Angélini, C. Soize, and P. Soudais, Hybrid numerical method for solving the harmonic Maxwell equations: I—Mathematical formulation, La Recherche Aérospatiale (English edition), 4 (1992), pp. 27– 43.
- [4] J.-J. Angélini, C. Soize, and P. Soudais, Hybrid numerical method for solving the harmonic Maxwell equations: II—Construction of the numerical approximations, La Recherche Aérospatiale (English edition), 4 (1992), pp. 45–55.
- [5] J.-J. Angélini, C. Soize, and P. Soudais, Hybrid numerical method for solving the harmonic Maxwell equations: III—Iterative algorithm, code and validations, La Recherche Aérospatiale (English edition), 4 (1992), pp. 57–72.
- [6] O. P. Bruno and E. Garza, A Chebyshev-based rectangular-polar integral solver for scattering by geometries described by non-overlapping patches, J. Comput. Phys., 421 (2020), p. 109740.
- [7] O. P. Bruno and C. A. Geuzaine, An O(1) integration scheme for three-dimensional surface scattering problems, J. Comput. Appl. Math., 204 (2007), pp. 463-476.
- [8] O. P. Bruno and L. A. Kunyansky, A fast, high-order algorithm for the solution of surface scattering problems: basic implementation, tests, and applications, J. Comput. Phys., 169 (2001), pp. 80-110.
- [9] X. Claeys and B. Delourme, High order asymptotics for wave propagation across thin periodic interfaces, Asymptot. Anal., 83 (2013), pp. 35–82.
- [10] D. COLTON AND R. KRESS, Integral Equation Methods in Scattering Theory, SIAM, Philadelphia, 1983.
- [11] D. COLTON AND R. Kress, Inverse Acoustic and Electromagnetic Scattering Theory, Springer, New York, third ed., 2013.
- [12] B. Delourme, H. Haddar, and P. Joly, Approximate models for wave propagation across thin periodic interfaces, J. Math. Pures Appl., 98 (2012), pp. 28-71.
- [13] M. G. Duffy, Quadrature over a pyramid or cube of integrands with a singularity at a vertex, SIAM J. Numer. Anal., 19 (1982), pp. 1260–1262.
- [14] C. GEUZAINE AND J.-F. REMACLE, Gmsh: a three-dimensional finite element mesh generator with built-in pre- and post-processing facilities, Int. J. Numer. Meth. Eng., 79 (2009), pp. 1309–1331.
- [15] R. D. Graglia and G. Lombardi, Machine precision evaluation of singular and nearly singular potential integrals by use of Gauss quadrature formulas for rational functions, IEEE Trans. Antennas Propag., 56 (2008), pp. 981–998.
- [16] L. Greengard and V. Rokhlin, A fast algorithm for particle simulations, J. Comput. Phys., 73 (1987), pp. 325–238.
- [17] M. Guiggiani and A. Gigante, A general algorithm for multidimensional Cauchy principal value integrals in the boundary element method, ASME J. Appl. Mech., 57 (1990), pp. 906-915.
- [18] M. GUIGGIANI, G. KRISHNASAMY, T. J. RUDOLPHI, AND F. J. RIZZO, A general algorithm for the numerical solution of hypersingular boundary integral equations, ASME J. Appl. Mech., 59 (1992), pp. 603–614.
- [19] W. Hackbusch, Hierarchical Matrices: Algorithms and Analysis, Springer, Berlin, 2015.
- [20] W. HACKBUSCH AND S. A. SAUTER, On the efficient use of the Galerkin-method to solve Fredholm integral equations, Appl. Math, 38 (1993), pp. 301–322.
- [21] W. Hackbusch and S. A. Sauter, On numerical cubatures of nearly singular surface integrals arising in BEM collocation, Computing, 52 (1994), pp. 139–159.
- [22] N. HALE AND L. N. TREFETHEN, New quadrature formulas from conformal maps, SIAM J. Numer. Anal., 46 (2008), pp. 930–948.
- [23] W. S. Hall and T. T. Hibbs, Subtraction, expansion and regularising transformation methods for singular kernel integrations in elastostatics, Math. Comput. Model., 15 (1991), pp. 313-323.
- [24] S. HAO, A. H. BARNETT, P. G. MARTINSSON, AND P. YOUNG, High-order Nyström discretization of integral equations with weakly singular kernels on smooth curves in the plane, Adv. Comput. Math., 40 (2014), pp. 245–272.

- [25] K. HAYAMI AND C. A. BREBBIA, A new coordinate transformation method for singular and nearly singular integrals over general curved boundary elements, in Boundary Elements IX, C. A. Brebbia, W. L. Wendland, and G. Kuhn, eds., Springer, 1987, pp. 375–399.
- [26] S. Järvenpää, M. Taskinen, and P. Ylä-Oijala, Singularity subtraction technique for high-order polynomial vector basis functions on planar triangles, IEEE Trans. Antennas Propag., 54 (2006), pp. 42–49.
- [27] B. Johnston, P. R. Johnston, and D. Elliott, A new method for the numerical evaluation of nearly singular integrals on triangular elements in the 3D boundary element method, J. Comput. Appl. Math., 245 (2013), pp. 148–161.
- [28] S. Kapur and V. Rokhlin, High-order corrected trapezoidal quadrature rules for singular functions, SIAM J. Numer. Anal., 34 (1997), pp. 1331–1356.
- [29] M. A. Khayat and D. R. Wilton, Numerical evaluation of singular and near-singular potential integrals, IEEE Trans. Antennas Propag., 53 (2005), pp. 3180–3190.
- [30] A. Klöckner, A. Barnett, L. Greengard, and M. O'Neil, Quadrature by expansion: A new method for the evaluation of layer potentials, J. Comput. Phys., 252 (2013), pp. 332–349.
- [31] R. Kress, Boundary integral equations in time-harmonic acoustic scattering, Mathl. Comput. Modelling, 15 (1991), pp. 229–243.
- [32] R. Kress, Linear Integral Equations, Springer, New York, third ed., 2014.
- [33] M. Lenoir and N. Salles, Evaluation of 3D singular and nearly singular integrals in Galerkin BEM for thin layers, SIAM J. Sci. Comput., 34 (2012), pp. A3057–A3078.
- [34] F. M. Lether, Computation of double integrals over a triangle, J. Comput. Appl. Math., 2 (1976), pp. 219-224.
- [35] H. MA AND N. KAMIYA, Distance transformation for the numerical evaluation of near singular boundary integrals with various kernels in boundary element method, Eng. Anal. Bound. Elem., 26 (2002), pp. 329– 339.
- [36] J. C. Nédélec, Curved finite element methods for the solution of singular integral equations on surfaces in  $\mathbb{R}^3$ , Comput. Methods Appl. Mech. Eng., 8 (1976), pp. 61–80.
- [37] J. NOCEDAL AND S. J. WRIGHT, Numerical Optimization, Springer, New York, second ed., 2006.
- [38] C. Pérez-Arancibia, C. Turc, and L. Faria, Planewave density interpolation methods for 3D Helmholtz boundary integral equations, SIAM J. Sci. Comput., 41 (2019), pp. A2088–A2116.
- [39] X. Qin, J. Zhang, X. Guizhong, Z. Fenglin, and L. Guanyao, A general algorithm for the numerical evaluation of nearly singular integrals on 3D boundary element, J. Comput. Appl. Math., 235 (2011), pp. 4174–4186.
- [40] M. T. H. Reid, K. White, J. and S. G. Johnson, Generalized Taylor-Duffy method for efficient evaluation of Galerkin integrals in boundary-element method computations, IEEE Trans. Antennas Propag., 63 (2015), pp. 195–209.
- [41] D. ROSEN AND D. E. CORMACK, Analysis and evaluation of singular integrals by the invariant imbedding approach, Int. J. Numer. Methods Eng., 35 (1992), pp. 563–587.
- [42] D. ROSEN AND D. E. CORMACK, Singular and near singular integrals in the BEM: a global approach, SIAM J. Appl. Math., 53 (1993), pp. 340–357.
- [43] D. ROSEN AND D. E. CORMACK, The continuation approach: A general framework for the analysis and evaluation of singular and near-singular integrals, SIAM J. Appl. Math., 55 (1995), pp. 723-762.
- [44] Y. Saad and M. H. Schultz, GMRES: a generalized minimal residual algorithm for solving nonsymmetric linear systems, SIAM J. Sci. Stat. Comput., 7 (1986), pp. 856–869.
- [45] N. Salles, Calcul des singularités dans les méthodes d'équations intégrales variationnelles, PhD thesis, Université Paris-Sud, 2013.
- [46] S. Sauter and C. Schwab, Boundary Element Methods, Springer, Berlin, 2011.
- [47] L. Scuderi, On the computation of nearly singular integrals in 3D BEM collocation, Int. J. Numer. Meth. Eng., 74 (2008), pp. 1733–1770.
- [48] T. W. Tee and L. N. Trefethen, A rational spectral collocation method with adaptively transformed Chebyshev grid points, SIAM J. Sci. Comput., 28 (2006), pp. 1798–1811.
- [49] J. C. F. Telles, A self-adaptive co-ordinate transformation for efficient numerical evaluation of general boundary element integrals, Int. J. Numer. Meth. Eng., 24 (1987), pp. 959–973.
- [50] L. N. Trefethen, Approximation Theory and Approximation Practice, SIAM, Philadelphia, extended ed., 2019
- [51] S. VIJAYAKUMAR AND D. E. CORMACK, An invariant imbedding method for singular integral evaluation on finite domains, SIAM J. Appl. Math., 48 (1988), pp. 1335–1349.
- [52] S. VIJAYAKUMAR AND D. E. CORMACK, A new concept in near-singular integral evaluation: the continuation approach, SIAM J. Appl. Math., 49 (1989), pp. 1285–1295.