

# Multi-agent simulation of collective self-consumption: Impacts of storage systems and large-scale energy exchanges

Jérémy Albouys-Perrois, Nicolas Sabouret, Yvon Haradji, Mathieu Schumann, Benoit Charrier, Quentin Reynaud, François Sempé, Christian Inard

## ▶ To cite this version:

Jérémy Albouys-Perrois, Nicolas Sabouret, Yvon Haradji, Mathieu Schumann, Benoit Charrier, et al.. Multi-agent simulation of collective self-consumption: Impacts of storage systems and large-scale energy exchanges. Energy and Buildings, 2022, 254, pp.111543. 10.1016/j.enbuild.2021.111543 . hal-03505248

## HAL Id: hal-03505248 https://hal.science/hal-03505248

Submitted on 5 Jan 2024  $\,$ 

**HAL** is a multi-disciplinary open access archive for the deposit and dissemination of scientific research documents, whether they are published or not. The documents may come from teaching and research institutions in France or abroad, or from public or private research centers. L'archive ouverte pluridisciplinaire **HAL**, est destinée au dépôt et à la diffusion de documents scientifiques de niveau recherche, publiés ou non, émanant des établissements d'enseignement et de recherche français ou étrangers, des laboratoires publics ou privés.



Distributed under a Creative Commons Attribution - NonCommercial 4.0 International License

Version of Record: https://www.sciencedirect.com/science/article/pii/S0378778821008276 Manuscript\_c202a769d0b066ded3164883f527cb6c

1	Multi-agent simulation of collective self-consumption: impacts of
2	storage systems and large-scale energy exchanges
3	Jérémy Albouys-Perrois <sup>1,2,3,4,*</sup> , Nicolas Sabouret <sup>2</sup> , Yvon Haradji <sup>3,4</sup> , Mathieu Schumann <sup>3,4</sup>
4	Benoit Charrier <sup>3,4</sup> , Quentin Reynaud <sup>5</sup> , François Sempé <sup>6</sup> , Christian Inard <sup>1,4</sup>
5	<sup>1</sup> LaSIE, CNRS, La Rochelle Université, La Rochelle, France
6	<sup>2</sup> Université Paris-Saclay, CNRS, Laboratoire Interdisciplinaire des Sciences du Numérique, 91400, Orsay,
7	France
8	<sup>3</sup> EDF R&D, Palaiseau, France
9	<sup>4</sup> 4evLab, EDF R&D, CNRS, LaSIE, La Rochelle Université, Avenue Michel Crépeau, La Rochelle Cedex 1,
10	17042, France
11	<sup>5</sup> QRCI, Clermont-Ferrand, France
12 13 14 15 16 17	<sup>6</sup> FSCI, Paris, France * Corresponding author at: LaSIE, Pôle Sciences et Technologie, Avenue Michel Crépeau, 17042 La Rochelle, Cedex 1 – France E-mail address: jeremy.albouys1@univ-lr.fr Abstract
18	Collective self-consumption (CSC) is often presented as an approach for better energy management. This paper
19	proposes a multi-agent and multi-level model to analyze the impact of CSC in the residential sector. It considers
20	human activity as the core of electricity consumption in the household. In addition to a co-simulation between
21	a multi-agent model of human activity and a thermal model, we added a layer to simulate interactions within
22	an association of households, together with collective means of production and storage. This model was used
23	to perform various studies. First, CSC configurations with individual and collective storage were simulated. The
24	results highlight the impact of individual and collective means of storage on the way energy is consumed,
25	exchanged, charged or discharged in the group of households and within each household. Finally, a large
26	structure including energy exchanges between a set of households (neighborhood) forming a CSC was modeled.
27	The results clearly show the impact of energy exchange between neighborhoods on the overall CSC.
28	Keywords: Multi-agent simulation, human activity, collective self-consumption, storage systems

#### 29 1. Introduction

The residential sector is the largest consumer of electricity in the world (23 000 TWh in 2017<sup>1</sup>). This consumption is mostly based on fossil resources, which are characterized by their limited availability and their negative consequences on the environment and their role in climate change. To reduce the carbon footprint, the development of renewable energies (RE) is widely supported in this sector.

34 Generating one's own energy using a local source (e.g., photovoltaic panels, windmills) and consuming all or a 35 part of this energy is called individual self-consumption (ISC) (Luthander et al., 2015; Matallanas et al., 2011). This way of producing and consuming energy is being developed around the globe, especially the use of 36 37 photovoltaic panels in the residential sector<sup>2</sup>. However, only 25% to 40% of this energy is consumed by the 38 producers and the surplus is generally sold to an electricity supplier (Luthander et al., 2015). This impacts the 39 electricity transport and distribution operators, who have to perform load balancing, which in turn leads to 40 additional costs and is less and less sustainable at a large scale (Tarroja et al., 2013) and is therefore an obstacle to the development of ISC. 41

42 Several solutions exist today to accelerate the development of self-consumed energy. Luthander et al. (2015) proposed the use of storage systems in order to stagger the use of the electricity produced, or to apply 43 44 demand-side management (DSM) to stagger the use of some appliances during the periods of energy 45 production. The use of individual storage systems, like batteries, to store the excess electricity and use it when 46 the local energy production is low is well developed alongside ISC. In addition to these individual strategies, 47 both Tushar et al. (2018) and Yaagoubi & Mouftah (2017) suggested sharing or exchanging the locally 48 generated energy between households. This is called collective self-consumption (CSC), and enables 49 households to absorb the excess energy produced by other households. CSC consists in regrouping households 50 so that the excess production is exchanged between the households of a neighborhood. Even if, from a physical point of view, the energy distribution is continuous and accomplished by the electricity distribution network, 51 52 the energy exchange operations and the resulting financial flows in CSC are performed on a contractual basis, at regular time steps. CSC operations can be set up in various ways by varying the available means of 53 54 production or storage, the contractual organization of energy exchange and the characteristics of the

<sup>&</sup>lt;sup>1</sup> <u>https://www.iea.org/</u>

<sup>&</sup>lt;sup>2</sup> <u>https://www.solarpowereurope.org/</u>

households (such as the type and composition of families, the characteristics of the built environment, the
electrical appliances available, etc.). Until now, however, only a limited variety of CSC configurations have been
analyzed in real settings, hence the need for a simulation to study the diversity of possible cases.

58 In order to develop new CSC operations, CSC stakeholders such as building owners, property developers, urban 59 communities, energy providers and network operators need to be informed about the various ways RE can be 60 consumed and exchanged between households. Our approach, based on the SMACH project (Simulation of 61 Activity and Consumption in Households) (Reynaud et al., 2017), consists in using multi-agent simulation (MAS) 62 to study the energy consumption in households and the way energy can be exchanged in a CSC operation. The 63 originality of this work lies in the fact that it considers human activities and their interactions as the principal 64 spur for energy needs, and the driver of energy consumption and energy exchange. The energy needs and 65 excess consumption of each household are strongly dependent on the characteristics of their inhabitants, such 66 as household composition, and daily activities. This makes the SMACH approach a suitable tool to study CSC 67 while taking into consideration the diversity of residential energy consumption.

68 In the next section, we will present related work on the simulation of human activity and energy exchange. In 69 the third section, we present the SMACH platform that we used to simulate the human activity and the 70 electrical consumption of the households. In the fourth section, we will describe a multi-agent multi-level 71 model for the simulation of CSC that addresses the limitations identified in the literature. Various cases studies 72 and their results are described in Section 5 to illustrate the genericity and the possibilities offered by our model. 73 The first focuses on the different impacts of individual and collective energy storage within a CSC association. 74 The second case study examines how energy is exchanged in a new, sustainable neighborhood with a collective 75 solar farm. The last case study illustrates the capacity of our model to simulate energy exchange not only 76 between households but also between different groups of households. Finally, future work will be discussed in 77 Section 6.

78 2. Background

### 79 2.1. Simulation of human activity

Planning and sizing CSC operations in the residential sector requires a precise knowledge of electricity
 consumption in each household. However a realistic simulation of electricity consumption needs to take into

account the activity of its inhabitants (Carlucci et al., 2020; Happle et al., 2018). An insufficient level of detail in
the modeling of human activity can lead to serious discrepancies between simulated and measured electricity
consumption (Clevenger & Haymaker, 2006; de Menezes et al., 2012; Norford et al., 1994; Soebarto &
Williamson, 2001).

86 Human activity is complex, with four principal features that must be taken into consideration in order to 87 simulate it precisely and derive a precise evaluation of energy consumption in households. First, human activity 88 is characterized by a strong variability (Kang & Scott, 2010) from one individual to another (interpersonal 89 variability) but also for a same individual (intrapersonal variability) (Bakaloglou & Charlier, 2019; Feldman & 90 Pentland, 2003). Human activity is characterized by repetitive phenomena, called routines, through which individuals organize their activity at a low cognitive cost (Salembier et al., 2009). Finally, human activity is 91 92 characterized by its collective dimension, characterized by cooperation between individuals who live together 93 (Haradji et al., 2012). This cooperation is achieved through information exchange and communication between 94 individuals.

95 Several approaches that simulate human activity have been described in the literature, most of them combined 96 with building energy models in order to calculate the energy needs of a building associated with heating, air 97 conditioning, Domestic Hot Water (DHW), artificial lighting and ventilation (Fang et al., 2014; Kim & Moon, 2009; Yuan et al., 2017). The deterministic model which simulates human activity through fixed schedules and 98 99 deterministic rules (Abushakra et al., 2004; Happle et al., 2017) or the stochastic models use a probabilistic 100 approach to simulate dynamic decision-making (Happle et al., 2018). But these kinds of models do not take into 101 account all the characteristics of the human activity like the variability or the collective dimension or human 102 activity (Gaetani et al., 2016).

The *Multi-agent models* represent inhabitants of households by autonomous entities, the agents, which interact in a given environment. Reynaud et al. (2017) highlighted the capacity of multi-agent simulation (MAS) to simulate reactive and adaptive individuals who are able to collaborate to perform various tasks. MAS is therefore considered as a more relevant approach that increases the realism of simulated human activity compared to deterministic and stochastic models (Amouroux et al., 2013; Chapman et al., 2018; Ferreri et al., 2015; Kashif et al., 2013). SMACH platform, described in Section 3, is based on three components namely (1) a population generator based on national census data, (2) a MAS to simulate human activity (Amouroux et al., 2013), and (3) a co-simulation with a building energy model. SMACH applies a holistic approach that takes into account the four principal aspects of human activity we presented, in a comprehensive manner and simulates human activity and decision-making as the determining factors in energy consumption. However, local production, energy storage, energy exchange and CSC have not yet been implemented in these models.

### 114 2.2. Simulation of energy exchange

Energy exchange in CSC can take different forms, and two categories of exchange are generally distinguished in
 CSC modeling: distributed energy exchange and centralized energy exchange.

117 In distributed energy exchange, trading operations take place directly between producers and consumers 118 without going through a third party, households directly transmit the necessary information to each other to 119 exchange energy. For example Lee et al. (2014) and Yaagoubi & Mouftah (2017) use game theory to represent 120 these kind of energy exchange. On the contrary in centralized energy exchange, some of the decisions 121 concerning energy exchange are taken by a third party. The goal of this third party is to distribute energy 122 between the households according to precise rules. For example, Vytelingum et al. (2010) proposed the 123 creation of an energy market based on a continuous double auction in which buyers and sellers simultaneously 124 make offers to buy and sell. The market distributes energy in order to satisfy the offers as much as possible.

125 In CSC, an important distinction must be made between the physical layer (responsible for the distribution of 126 energy, i.e., the physical energy that actually transits on the electricity network), and the contractual layer 127 (responsible for the contractual and financial organization of energy exchange between households). Experiments on CSC in the field rely on this distinction, as illustrated by Mengelkamp et al. (2018), who 128 described these two layers in the implementation of a CSC in Brooklyn. In their experiment, the centralized 129 contractual layer takes the form of an energy market, similar to the one described by Vytelingum et al. (2010). 130 131 Given this distinction, the model we propose focuses on the simulation of the contractual layer, which can be applied to any organization of the physical layer. We call a collective organization of energy exchange a 132 133 situation where a central entity (e.g., a marketplace) is responsible for contractual energy exchanges. We call 134 an individualized organization of energy exchange a situation where households exchange energy directly, 135 without the intermediary of a central entity. Current CSC experiments usually use a collective organization of 136 energy exchange (Mengelkamp et al., 2018).

137 Our contribution, presented in this article, is a multi-agent multi-level model that can be used to study different 138 ways to organize the contractual layer of exchange in a group of CSC households. This model is built upon the 139 SMACH multi-agent platform of human activity and therefore consider human activity to compute the energy 140 consumption of the households which is a key data to perform energy exchanges. Such a consideration is not taken into account in the existing CSC model. Moreover, as we will show, our model is able to simulate and 141 142 study numerous CSC configurations in terms of population, storage and production equipment, or in the way 143 energy is exchanged between households, which is not the case for models presented in the literature. The 144 model presented in this paper focuses on the collective organization of energy exchange, with the presence of 145 a central entity responsible for managing the contractual layer, as this organization is the one commonly used 146 today in field experiments.

### 147 3. SMACH and single-building consumption simulation

We used the SMACH platform to simulate human activity and the electricity consumption of households that formed a CSC. The SMACH platform combines three components in order to simulate a realistic electricity consumption.

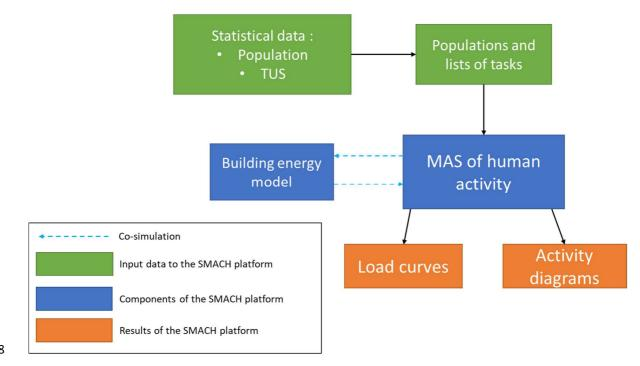
151 The first component of the SMACH platform is the Population Generator. By using national census and energy-152 related data, it creates synthetic populations that are statistically representative of the studied area (e.g., a city, a region, a whole country). Each generated household is characterized by a family profile, the age, gender and 153 154 socio-professional category of each individual, their electricity tariffs, the type of heating and DHW energy 155 available (electrical or non-electrical), a set of electrical appliances, as well as a building with a given surface 156 and energy performance. Moreover, for each inhabitant of each household, the generator provides a 157 provisional daily and weekly schedule containing a list of tasks that an individual tries to perform. For this purpose, SMACH uses data from the Time Uses Surveys (TUS), carried out in France between 2009 and 2010 158 (Reynaud et al., 2017). These surveys consist in 27000 notebooks, on which the 18500 participants wrote their 159 160 current activity every 10 minutes over a complete week and weekend day. From these TUS notebooks, SMACH builds a provisional schedule consistent with the profile of each inhabitant of the household. All these elements 161 162 form a static description of the daily life of a household. However, the provisional schedule alone is not enough 163 to forecast the activities of each simulated individual: these will be decided by the individuals themselves 164 during the multi-agent simulation.

165 The second component of SMACH is the MAS of each household. The model transforms the static description 166 of the household into a dynamic simulation of human activity. Each inhabitant is represented by an agent, and 167 the MAS simulates their activity at a 1-minute time step. The result of this simulation is an activity diagram 168 describing, at each moment of the simulation, the activity performed by an inhabitant, and in which location. 169 The 1-minute time step was chosen by the developers of the platform in order to account for realistic human 170 activity and interactions between individuals. A time-step greater than 1 min could lead to a lack of precision in 171 the simulation of human activity, while an inferior time step does not significantly improve the realism of the 172 activity but leads to longer simulation times. During a SMACH simulation, the agents select a task to perform in 173 their provisional schedule at each time step. The selection is based on a level of dynamic priority. The priority 174 of a task changes depending on associated parameters like duration, preferred time step or rhythm. Other 175 factors like energy price, the availability of an electrical appliance or the actions of the other inhabitants also 176 influence a task's priority level. Each activity performed by an occupant of the household is linked to the use, 177 programming or control of one or more electrical devices, thus resulting in an energy consumption metered at 178 each time step. The load curve of the household is therefore a consequence of the activities performed.

179 The last component of the SMACH platform is a co-simulation between a multi-zone thermal energy model and 180 the MAS. This co-simulation provides a precise computation of the indoor temperature for each zone of the 181 building, impacted by parameters and variables such as the exterior air temperature, how well the building is 182 insulated, the presence of the occupant in each room and the nominal power of electrical heaters. The 183 buildings are modeled with the BuildSysPro Modelica library<sup>3</sup> developed by EDF (Plessis et al., 2014). The cosimulation between the multi-agent system of human activity and the thermal building model is achieved using 184 185 the FMI (Functional Mock-up Interface) standard (Plessis et al., 2014). The building energy model was validated using laboratory and field data, and compared to the IEA BESTEST benchmarks (Judkoff & Neymark, 1995). 186

187 Figure 1 presents the interaction between the three components of the SMACH platform.

<sup>&</sup>lt;sup>3</sup> https://github.com/EDF-TREE/BuildSysPro accessed 21/01/2020





#### Figure 1 : Schematic representation of SMACH platform and its components

190 A specific approach was devised to validate the human-centered approach of SMACH for the simulation of both 191 activity and energy consumption, at both the individual and aggregated level. First, the capacity of the model to 192 faithfully reproduce realistically human activity was verified in a cognitive ergonomics field study using 193 participatory simulations with real households who were able to manipulate a dedicated SMACH human-194 computer interface (Amouroux et al., 2014). The SMACH load curves were also compared to the metered load 195 curves of the same households and shown to be within acceptable confidence intervals. Secondly, a 196 macroscopic study was performed with 100 simulated households to verify that the simulations reproduced 197 relevant indicators at the aggregated level when compared to TUS data (e.g., average duration of the activities 198 per day, the number of repetitions for each activity and of a sequence of activities). Finally, aggregated load 199 curves of 1000 simulated households representative of Metropolitan France were compared to the annual and 200 weekly profiles used for the assessment of injection and withdrawal flows on the public distribution network 201 (DSO open data). This work validated the values and dynamics of the simulated load curves, which were 202 representative of the energy consumption in the residential sector (Reynaud et al., 2020, in French).

The SMACH platform is therefore a useful basis for studying CSC as it already incorporates a robust simulation of human activity and the ability to represent statistically representative households. We therefore propose to consider CSC as a multi-level construction, based on inhabitants in households who themselves participate in an energy exchange organization between households. SMACH is used to simulate the first two levels of the CSC (individual human activity and household-level activities). We extended it to 1) incorporate individual selfconsumption (ISC) into the SMACH platform, and 2) model the energy exchange between households, as well as the energy exchange between groups of households.

### 210 4. Model of collective self-consumption

211 In this section we present a multi-agent four-level model to simulate CSC. In the first level, we simulate the individual activity of the inhabitants using the SMACH platform. The second level is a MAS which simulates the 212 interaction between the inhabitants and the electrical appliances in the household to calculate the load curve 213 of the household. In order to simulate ISC, we adapted this level by attributing a means of local energy 214 215 generation and storage to households, and including a calculation of the amount of energy that is produced 216 locally, and then charged or discharged at each simulation time step. We will present this ISC model in section 217 4.1. The third level of our model, which is also a MAS, simulates the contractual energy exchange between 218 households. In this level, a third-party entity carries out the contractual energy exchanges and the computes 219 financial flows by following the rules for a given CSC configuration. It is presented in section 4.2. The fourth 220 level of our model simulates energy exchange between different groups of households already using CSC. This 221 level is also a MAS which works like the third level of our model.

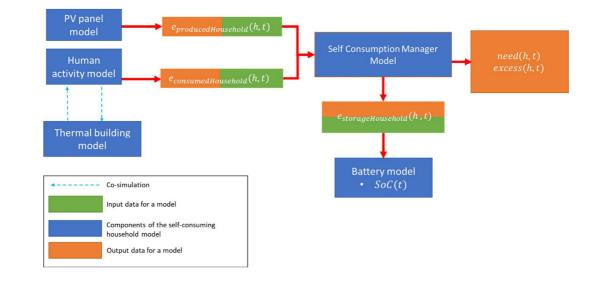
#### 222

### 4.1. Simulation of individual self-consumption

223 To simulate ISC, we first adapted the SMACH platform so that each household could produce, charge and 224 discharge energy. The households were equipped with means of local energy production. In the current model, 225 this production was obtained using a model of photovoltaic (PV) panels. The PV panels were modeled with the 226 BuildSysPro Modelica library. Like the building, the PV panels were co-simulated with the MAS of human 227 activity using the FMI standard. The model simulates crystalline silicon type PV panels and computes the PV panel temperature, electrical power generated and the cumulative PV production based on the work of Martin 228 & Ruiz (2001) and Luque & Hegedus (2003). The PV panels are characterized by their surface, their tilt and their 229 230 orientation. The model calculates the power produced by the PV panels at each simulation time step using the 231 meteorological data associated with the location studied: outdoor temperature, wind direction and speed as 232 well as solar radiation.

The energy storage systems were simulated by a battery model with a linear charge and discharge curve. Such models have already been used to study the impact of storage systems with ISC (Munkhammar et al., 2013; Weniger et al., 2014). The batteries are characterized by their maximum capacity and the amount of energy they can charge or discharge at each simulation time step. Charging or discharging energy impacts the battery's State of Charge (SoC). At each time step, the SoC, noted SoC(t), is computed according to the quantity of energy that is charged or discharged.

239 To manage the produced, consumed, charged and discharged energy, we developed a new entity in the 240 household called the Self-Consumption Manager (SCM). The purpose of this manager is to compute the result 241 of all energy-related operations within a household at each simulation time step. Thus, using the household's 242 consumption, production and the SoC, the SCM calculates the household's energy needs and any excess, and 243 the amount of energy that is charged or discharged from the battery. The SCM can carry out various ISC 244 strategies on the energy produced by the household or its individual battery. For example, a household can 245 decide to use all of its energy production for itself and only exchange the excess energy it can't consume or 246 store. But it can also decide to exchange all its energy production, regardless of its own consumption. An 247 intermediate strategy could be to set the ratio of energy available for external exchanged based on a given ISC 248 rate. Formally, for a simulation time step t,  $e_{consumedHousehold}(h, t)$  is the amount of energy consumed by a 249 household h and  $e_{producedHousehold}(h, t)$  the amount of energy produced by the PV panels. With this 250 information, and knowing the battery SoC, the SCM computes  $e_{storageHousehold}(h, t)$ , the quantity of energy 251 charged or discharged from the individual battery of the household accord to the battery usage policy. Then, 252 with these values, the SCM computes  $need_{household}(h, t)$  and  $excess_{household}(h, t)$ , the energy needs and 253 surplus, respectively, for a household h calculated for the simulation time step t. These values are used to 254 perform the energy exchange operations in the third level of the model. The precise functioning of the SCM 255 and the various associated equations are detailed by (Albouys-Perrois, 2021) .The Figure 2 shows the different 256 models that compose the complete model of a household practicing ISC with the different input and output 257 data.



259

#### Figure 2 : Model of a self-consuming energy household

260 4.2. Simulation of collective self-consumption

We named the third level of the model an *association* of households, where the CSC operations are carried out. An association can also produce, charge or discharge energy using the collective means of production and the collective means of storage. An association is therefore composed of households, one or several collective means of production, one or several means of storage and a third-party entity which will perform the contractual energy exchanges between the households.

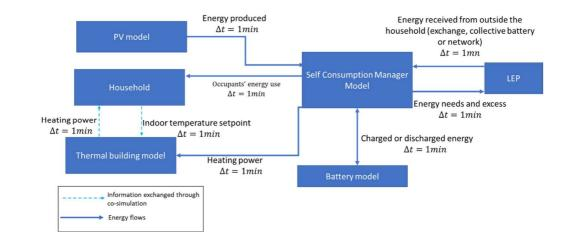
We denote *H* for "Households", the set of households in an association. For each simulation time step *t*, we can evaluate  $excess_{household}$  (*h*, *t*) and  $need_{household}$  (*h*, *t*), which are the needs and the energy surplus of a household *h* calculated by its SCM.

The collective means of energy production and storage use the same model as their individual counterparts presented in the previous section. For an association and a simulation time step t,  $E_{producedAsso}(t)$  is the amount of energy produced by all the collective PV panels,  $E_{chargedeAsso}(t)$  the amount of energy charged and

- 272  $E_{dischargedAsso}(t)$  the amount of energy discharged from the collective battery.
- In an association, the *Local Exchange Place* (LEP) is the third-party entity responsible for the energy exchanges
  between households. To perform these energy exchanges, the LEP inputs are:
- The quantity of energy produced by the collective means of production;
- The surplus energy produced but not consumed by every household;
- The energy needs for every household;

• The amount of energy discharged from the collective means of storage.

279 With these values, the LEP first exchanges the energy produced by the collective means of production and the 280 energy surplus of the households, according to the exchange policies defined below. Then, the LEP distributes 281 the energy discharged from the collective means of production between the households. As CSC is modeled as 282 a contractual operation, CSC simulation consists in the computation of the energy allocation after the energy has been used by the different households and electrical devices at the physical level. The simulation platform 283 284 therefore uses two-time steps. Simulation time step t triggers the calculation of the quantities of energy 285 consumed, produced, charged or discharged depending on human activity, local energy production and storage. 286 This corresponds to the physical aspects of the simulation performed by the SMACH platform at a 1-minute 287 time step. The Figure 3 present the different energy flow chart of a self-consuming household performed at 288 this time-step but also the information exchange between the thermal building model and the household (the 289 human activity model).



291

290

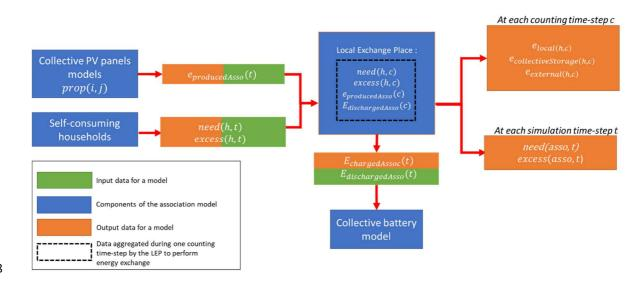
#### Figure 3 : Energy flow chart of the self-consuming household

The counting time-step c triggers the computation of the contractual energy allocation according to the aggregated results of the previous accounting period the LEP is responsible to aggregate these values. This second time step is a parameter whose value was set to 15 minutes, a common value in Europe for smart meters.

To calculate the allocation of the energy produced within the association, the LEP follows a set of contractual rules called **energy exchange policies**. The architecture of the CSC model means it can be used to study any type of exchange policy, as long as the rules are formalized and implemented in accordance with the

- requirements of the model. We defined and implemented three different exchange policies based on the most
   common policies identified by CSC experts and the work of Bonnardot et al. (2020, in French):
- A proportional exchange policy in which the LEP allocates a quantity of energy that is proportional to
   the energy needs of each household;
- A fixed rate exchange policy where households receive a fixed share of the total available energy;
- A competitive exchange policy where households make offers to buy and sell (quantity of energy and price). In order to manage these offers, we implemented a first price sealed-bid auction model
   (McAfee & McMillan, 1987) in which the LEP plays the role of an auctioneer.
- In order to divide and share the energy discharged from the collective batteries, the LEP follows a set of rules
  called a collective storage policy. In a similar way, any type of collective storage policy can be implemented.
  We defined a single collective storage policy, namely a proportional collective storage policy. With this policy,
  the LEP divides the energy discharged from the collective batteries in proportion to the energy needs of each
  household.
- With these sets of rules, the LEP computes the following value for each household *h* in the association, at each counting time step *c*:
- *e*<sub>local</sub>(*h*, *c*): the amount of energy produced locally and received by a household. This value is
   computed using the exchange policy of the LEP;
- *e<sub>collectiveStorage</sub>(h, c)*: the amount of energy received by a household from the collective means of
   storage. This value is computed using the collective storage policy of the LEP;
- *e<sub>external</sub>(h, c)*: the amount of energy consumed by a household that comes from a source that is
   external to the association. In the model this energy is provided by the electricity providers of the
   households.
- Moreover, the association computes its own energy surplus and needs for each simulation time step. excess(asso, t) and need(asso, t) are the energy needs and excess production of the association asso for the time step t. These values make it possible to establish invoicing at the level of the association, and in some cases to study the energy exchanges in detail, and the impact of CSC policies on the consumption of the households and the association. The Figure 4 presents the different elements that compose the complete

- 326 model of an association with the different input and output data. In this figure we also show at which time step,
- 327 the different values related to the CSC operations are calculated.



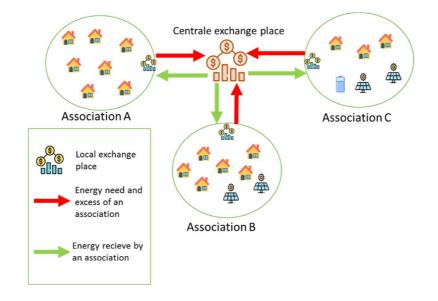
329

Figure 4 : Model of the Association to perform CSC

**330** 4.3. Energy exchange between multiple associations

At the level of a CSC association, the excess energy that cannot be exchanged or stored is usually sold to a 331 332 relevant third party such as an electricity provider. This is the case in our three-level model. However, 333 associations of households will be limited in size, and a city or region might be composed of several 334 associations. Energy exchange between associations could therefore be a way to maximize the consumption of 335 locally produced energy without selling it back to the grid. We decided to add a fourth level to our model in order to simulate inter-association energy exchange. Similar to energy exchange within an association, energy 336 exchange between associations is managed by a third-party entity that we call the Central Exchange Place 337 (CEP). 338

The goal of the CEP is to evaluate the needs and excess energy of several associations at each counting time step *c*, and to exchange the excess energy between associations. To perform these exchange operations, the CEP follows its own specific exchange policy. When an association receives energy through an inter-association exchange, the energy is exchanged between the households of the association by its LEP according to the exchange policy defined by the association. Figure 5 illustrates a configuration in which three associations exchange energy.



346

Figure 5 : Example of an organization for inter-association energy exchange

347 Formally, a CEP takes in input:

348	•	need(asso, c): the energy needs of an association asso at the end of a counting time step c;

excess(asso, c): the excess energy produced by an association asso at the end of a counting time
 step c.

For each association *asso*, the CEP computes  $e_{exchangeExtAsso}(asso, c)$ , the amount of energy received by an association at the end of a counting time step c.

Finally, the addition of levels to this CSC model can be repeated indefinitely and used to create large structures in which energy is exchanged at several levels, *i.e.* from the home to the city.

**355** 5. Results

356 In this section, we will present three different case studies to illustrate the capacity of the model to simulate 357 and study various CSC configurations. Currently, the study and understanding of the different mechanisms of 358 CSC are major challenges for the main players in the energy world. Indeed, the transition to CSC will raise new 359 questions about the ways in which energy is consumed, exchanged or the impact of storage systems on the 360 consumption or activity of inhabitants... The main objective of the model developed here is to simulate CSC configurations to address these major questions. The CSC model in this paper therefore allows experts in the 361 362 field to characterize and simulate numerous configurations with the aim of proposing and validating 363 hypotheses or answering scientific, technical or economic questions related to CSC. To highlight the possibilities offered by this model, we present in the following the results of 3 different case studies based on the same reference situation in terms of population but with changes in the means on energy production or storage inside the association. In the first study, we assessed the impact of individual and collective storage systems on the electricity consumption of an association of CSC households. In the second study, we analyzed the impact of CSC on the electricity consumption of a recent, sustainable neighborhood with high-performance buildings. In the third case study, we demonstrate the capacity of our model to simulate energy exchange between several associations.

### **371** 5.1. Simulation parameters

372 The parameters of the model were sorted into three categories.

The **Population** category comprises the parameters that describe the household, the inhabitants, the building, and the electrical appliances. This category also defines the ISC equipment in each household, *i.e.* the presence of a PV panel or an individual battery and their parameters.

The **Collective Equipment** category includes the parameters of the collective means of production and the collective means of storage within an association.

The **Energy Exchange** category contains the energy exchange policy that the LEP will follow to exchange energy within an association. It defines the policy for the exchange of locally produced energy as well as how to manage the collective means of storage.

**381** 5.2. Reference situation and performance indicators

The results presented in the first two case studies are based on the same reference situation, i.e., an association composed of 100 households. The population and buildings of the association were generated with the SMACH platform with the following characteristics:

- Building type: apartment;
- Building insulation: statistical distribution based on French thermal regulations, chosen from 1982 to
   2012;
- *Electrical heating:* statistical distribution between electrical and non-electrical heating in France;
- *DHW production:* distribution between electrical and non-electrical DHW production based on
   heating type and electricity tariffs;

- Population: statistically representative of French households based on census data;
- 392 *Location:* city of La Rochelle, France.

This reference situation represents a typical French population living in an apartment. We located the reference situation in the meteorological area of La Rochelle, situated in the South-West of France, a region in which many PV panels have been installed.<sup>4</sup> The simulation was performed over a year. This allowed us to observe the impact of seasonal weather on human activity and decision-making, electricity consumption, as well as local energy production. The three energy exchange policies defined in Section 4.2 were simulated.

398 To analyze the results, we used two indicators in their instantaneous and integrated forms:

Self-sufficiency rate gives the proportion of energy consumed by a household that derives from local
 production, energy exchange, and individual and collective storage:

404 
$$rate_{selfSufficency} = \frac{consumption_{local}}{consumption_{total}} (1)$$

where *consumption*<sub>local</sub> is the quantity of energy consumed that was produced by PV panels, or
 derived from an individual or collective means of storage, and energy exchange; and
 *consumption*<sub>total</sub> the total energy consumed by a household;

Self-consumption rate gives the proportion of energy produced locally and directly consumed by the
 association or by the household:

408 
$$rate_{self consumption} = \frac{consumption_{local}}{production_{total}} (2)$$

407 where *production*<sub>local</sub> is the quantity of energy produced by one association or household.

These two indicators have already been used in order to analyze ISC at the scale of households (Castillo-Cagigal et al., 2010; Luthander et al., 2015) but also to study CSC at the scale of the neighborhood (Vinyals et al., 2018). Other metrics exists to analyze self-consumption (Salom et al., 2011), but self-production and self-sufficiency rates are widely used to analyze ISC and CSC, that is why only these two indicators are considered in this paper.

<sup>&</sup>lt;sup>4</sup> <u>https://resources.solarbusinesshub.com/solar-industry-reports/item/global-market-outlook-for-photovoltaics-2014-2018</u>

#### **413** 5.3. Impact of individual and collective storage systems on electricity consumption

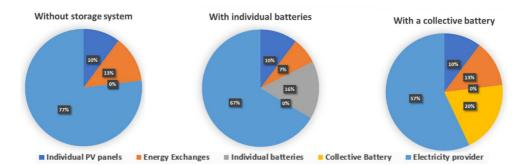
414 With this first case study, we compared the impact of individual and collective storage on electricity 415 consumption within an association. Based on the reference situation, we defined and simulated three different 416 CSC configurations. In all of them, 50 households within the association were equipped with individual 3.5-417 kilowatt peak (kWp) PV panels. We chose to equip only 50 households as, according to Luthander et al. (2015), a household, equipped with PV panels, consumes between 30% and 40% of its energy production, suggesting 418 that an energy surplus would be available for exchange between households. In the second case study, 419 420 households owning PV panels were also equipped with individual batteries. Each battery could store 14 kWh of energy. The maximal electrical charge or discharge power was 5 kW. We used the following battery 421 422 management rule: if the energy produced by the PV panels of the household was lower than its energy 423 consumption, then the battery discharged energy to meet the needs of the household. Otherwise, the battery 424 was charged from the excess energy produced by the PV panels. In the third case study, the association was 425 equipped with a collective battery. The collective storage capacity was 700 kWh i.e., equal to the entire storage 426 capacity of individual storage. The maximal charge or discharge power of the collective battery was 250 kW.

	Self-consumption	Self-sufficiency
ISC	21%	10%
CSC without battery	48%	23%
CSC with individual batteries	70%	34%
CSC with collective battery	90%	43%

Table 1 : Annual values of self-sufficiency and self-consumption of the association for ISC and CSC without energy storage,
 with individual batteries and with a collective battery with a proportional exchange policy

429 Table 1 gives the values of self-production and self-consumption for the association without energy exchange (ISC) and for the three case studies (CSC without and with storage systems). Using individual or collective 430 431 storage systems resulted in an improvement in both self-consumption and self-production in the association, 432 i.e., more of the energy produced locally was consumed directly by the association. The self-consumption and 433 self-sufficiency values were the same for the 3 exchange policies we modeled because all three allocated all the 434 energy that could be consumed within the association. It is worth noting that, for an equivalent capacity and 435 charge/discharge power, collective storage produced higher self-consumption and self-production. This is 436 because all the households in the association could benefit from collective energy storage, in contrast to individual storage, where only 50 households had access to collective storage. Over a year, only 21 MWh of
energy were not consumed or stored in the association with a collective battery, which is an improvement
compared to the CSC without a battery (107 MWh) and the CSC with individual batteries (61 MWh).

Figure 2 shows the origin of the energy consumed by the households in their association. The use of individual storage negatively impacted energy exchange by lowering the quantity of energy exchanged between the households. Indeed, without individual batteries, **13%** of the energy consumed came from exchanges compared with only **7%** after the installation of individual batteries. On the other hand, a collective battery did not impact the quantity of energy exchanged and more energy was consumed from the collective battery than from the individual batteries.

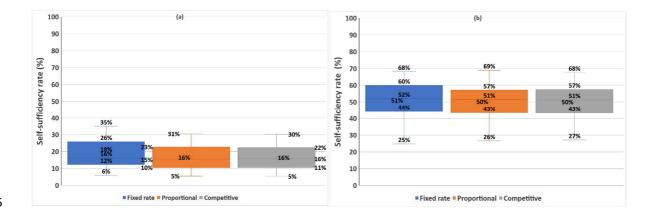


446

447 448

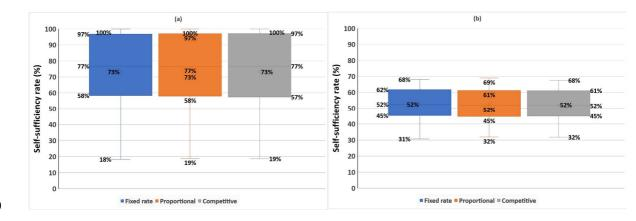
Figure 6 : Origin of energy consumed in the association without storage systems, with individual batteries and with a collective battery

To study the impact of the individual and collective batteries on energy consumption at the household level, we first analyzed the self-sufficiency of the 50 households that did not possess PV panels. Figure 7 presents the distribution of this indicator for these households for each exchange policy. This box-plot representation displays the minimum and maximum self-sufficiency, the upper and lower quartile, the median value, and the mean. Figure 4 on the other hand, presents the self-sufficiency for the household owning PV panels for each exchange policy.





### Figure 7 : Distribution of annual self-sufficiency levels for a household without PV panels (a) in an association with individual batteries (b) in an association with collective batteries



### 459

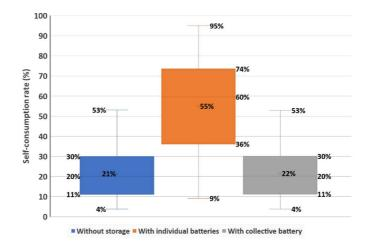
460 461 462

### Figure 8 : Distribution of annual self-sufficiency levels for a household with PV panels (a) in an association with individual batteries (b) in an association with collective batteries

463 For the three exchange policies, it is clear that the use of individual batteries led to lower self-production for 464 households without PV panels than with a collective battery. For example, with a proportional exchange policy, 465 the average self-production went from 16% with individual storage to 50% with collective storage. On the 466 other hand, the self-sufficiency of a household with PV panels was higher with individual storage than with collective storage. For example, with individual batteries, for some households, annual self-sufficiency was 467 468 close to 100%. However, these are households with neither heating nor electrical DHW production and 469 therefore with a relatively low electricity consumption. Moreover, the use of individual batteries resulted in 470 large differences between the self-sufficiency levels within the association. For instance, for a proportional 471 exchange policy, the mean self-sufficiency of the households owning individual PV panels and owning 472 individual battery was 77% (Figure 8) compared with 16% (Figure 7) for a household without individual PV

#### 473 panels and owning individual batteries. However, there was no such difference between the households of the

#### 474 association.



#### 475

476

#### Figure 9 : Distribution of self-consumption levels for households with PV panels

Figure 9 shows the self-consumption in the association for the households equipped with a PV panel. It is clear 477 that using individual batteries significantly improved the quantity of energy produced which is self-consumed 478 479 by these households. Mean self-consumption varied from 20% without storage to 60% with individual batteries. 480 These results are in accordance with those in the literature dealing with the use of individual storage systems 481 for ISC or CSC (Braun et al., 2009; Munkhammar et al., 2013). However, the use of collective batteries in the 482 association did not impact the self-consumption of the household owning PV panels. Indeed, this indicator only 483 takes into account the energy that comes from the individual systems (batteries and PV panels) of the households. The self-consumption values were therefore identical to a configuration without collective storage. 484

This study shows how individual and collective storage can impact CSC operations and indicators. Individual batteries can greatly increase the self-consumption and self-sufficiency of households that own them to the detriment of households without production and storage equipment, which then receive a lower share of locally produced energy. In contrast, the use of collective batteries makes it possible to distribute excess energy among all the households in the association, and so a greater share of the local energy can be consumed within the association. With collective storage the differences between the self-production of the households in the association were smaller compared to an association with individual batteries. 492 5.4. Impact of CSC and collective energy production on the electricity consumption of a sustainable493 neighborhood

In this case study, we analyzed how CSC with a collective means of production impacted the electricity consumption of a sustainable neighborhood. This type of neighborhood is characterized by the use of one or more sources of renewable energy, low energy consumption and a low carbon footprint. To simulate this sustainable neighborhood, several parameters from the reference situation were changed:

- The buildings were energy efficient, in conformity with the French building thermal regulation
   standards of 2012 (Le Muet & Machner, 2012), which improved the properties of a building (e.g.,
   better thermal insulation).
- Heating systems and DHW tanks that were previously modeled with resistive heating did not consume
   electricity from the grid, but used another energy source (wood or gas, for example) which is not
   included in the electricity consumption simulated by our model. Heat-pump based heating and DHW
   systems have not yet been modeled.
- 505 3. The association was equipped with 100 kWc collective PV panels.

506 Moreover, for this case study we only simulated proportional and fixed-rate exchange organizations. Indeed, 507 although a competitive exchange policy is not incompatible with a collective PV panel, this case study was 508 inspired by a real CSC experiment in France<sup>5</sup> which did not look at competitive exchange policies.

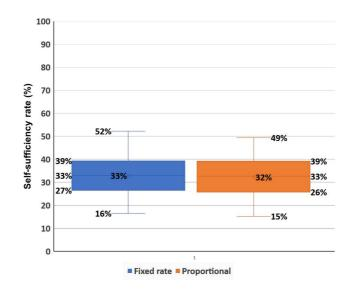
First, the simulation results highlighted the positive impact of the neighborhood's performance on the electricity consumption of the association. Indeed, the annual electricity consumption of the entire neighborhood decreased from 438 MWh (from the case studies of section 5.3) to 164 MWh.

	Self-consumption	Self-sufficiency
Proportional exchange policy	43%	46%
Fixed rate exchange policy	43%	45%

512 *Table 2 : self-consumption and self-sufficiency values of a sustainable neighborhood equipped with collective PV panels* 513 The values given in Table 2 show that self-sufficiency and self-consumption in the association were almost 514 identical for the two exchange policies we implemented. By comparing the second row of Table 1 (an

<sup>&</sup>lt;sup>5</sup> https://www.energetica-india.net/news/edf-installs-frances-largest-collective-self-consumption-pv-project

515 association with individual PV panels without storage systems) with the results from Table 2, the self-516 sufficiency varied from 45% to 46% compared to 23% in Table 1. However, it is also clear that self-consumption 517 did not really change from Table 1 to Table 2. This means that the households consumed less energy from the 518 energy provider, but they did not consume more local energy compared to an association with individual PV panels without storage. Indeed, by creating a sustainable neighborhood we only reduced the total electricity 519 520 consumption of the households without changing their consumer habits, which is why self-consumption at the scale of the association was similar between this case study and the reference association with individual PV 521 522 panels and without energy storage (section 5.2).



### 523

524

#### Figure 10 : Distribution of self-sufficiency of sustainable neighborhood households

Looking at the distribution of self-sufficiency between the households shown in Figure 10, the exchange policy did not impact the quantity of energy received by the households of the association. The main reason is that the annual electricity consumption of the households in the association (**164 MWh**) was close to the quantity of energy produced by the collective PV panels during the same year (**120 MWh**). Thus, the distribution of selfsufficiency values was similar for the two exchange policies. In this case, during the day the collective PV panels produced enough electricity to power the households of the association most of the time and the energy exchange policy did not fundamentally impact the quantity of energy received by each household.

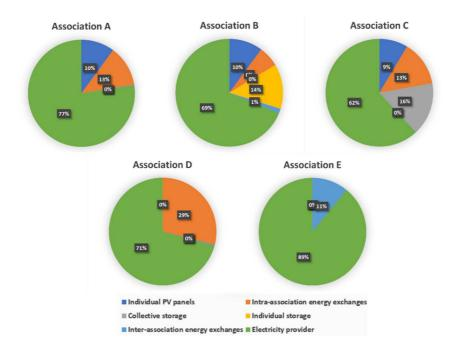
However, even if the production and the consumption in the association were similar, there was still 52 MWh
 of energy produced by the collective PV panels which was not consumed by the households of the association

and which had to be sold to the electricity provider. Nevertheless, the use of individual or collective batteriescould allow the association to consume all or part of this surplus energy.

#### **536** 5.5. Inter-association exchange

For this case study, we focused on the impact of inter-association exchange on the electricity consumption of several associations. We simulated 5 CSC associations of 20 households each. Each association was characterized by specific parameters to represent different ways of consuming, producing and storing energy.

540 For association A 10 households were equipped with 3.5 kWp PV panels. For association B, 10 households were equipped with 3.5 kWp PV panels and an individual battery with a capacity of 14 kWh, and an electrical 541 542 power of 5 kW. For association C, 10 households were equipped with a 3.5 kWp PV panel. This association was 543 also equipped with a collective battery with a capacity of 140 kWh and an electrical power of 50 kW. For 544 association D, the buildings were high performance and built according to the French thermal regulation 545 standards of 2012; these households did not use resistive heaters or DHW production. The goal of this 546 modification was to reduce the electricity consumption. This association was also equipped with collective 20 547 kWp PV panels. Association E did not have any energy production or storage equipment. These 5 associations 548 used a proportional exchange policy to exchange energy. This is also the exchange policy used by the CEP for 549 inter-association energy exchange. Figure 11 shows the origin of the energy consumed by the different 550 associations.



552

#### Figure 11 : Origin of energy consumed by the five associations

Associations A, B, C and D received only a small share of energy from inter-association exchange. Indeed, these associations already produced energy at the same time and therefore wanted to exchange their excess energy concurrently. However, of these 4 associations, association B received more energy from inter-association exchange than the others. This is due to the presence of individual batteries, which reduced the amount of energy potentially exchangeable between the households of the group.

Association E was the largest consumer of energy from inter-association exchange because it had no means of producing energy. Inter-association exchange therefore allowed it to reduce its consumption of energy from the network. In all, **11%** of the energy it consumed came from the production of other associations.

561 It will be of great interest to set up studies at different scales, from the neighborhood to the city, for example.
562 With inter-association exchange, it will be possible to study the impact of the social, economic and
563 technological differences between associations on energy exchange.

### 564 Conclusion

In this paper, we presented a multi-agent and multi-level model to simulate CSC in the residential sector while taking into account the activity of the inhabitants. Specifically, we modeled the contractual layer of the CSC, responsible for energy exchange in the form of a metering operation. The first two levels of our model simulate human activity and electricity consumption of the households through the SMACH platform, to which we added ISC mechanisms. This allowed us to obtain a realistic energy consumption profile by co-simulating a MAS of human activity and a building thermal model. The third level, the association of households, is also a MAS that was used to simulate energy exchange between households. The fourth level of the model allowed a simulation of energy exchange between associations. One originality of this CSC model for the residential sector is that it relies on a realistic simulation of human activity and household electricity consumption. To our knowledge, the incorporation of human activity in a CSC simulation has not yet been included in the various studies dealing with the simulation of CSC.

576 The case studies in this paper highlighted the capacity of the model to simulate various CSC configurations and 577 energy exchange policies. The first case study presented in this paper focused on the different impacts of 578 collective and individual storage systems on the electricity consumption of CSC households. The results showed 579 that, at the scale of the association, the use of collective batteries increased the quantity of energy produced 580 locally that is consumed by the households when compared to the use of individual batteries. It also reduced 581 the consumption of energy from the electricity provider. These results also showed the importance of taking 582 into account the objectives of households when setting up a CSC in an association. For an association where 583 the objective is only to increase self-consumption, the use of individual storage systems is, according to our 584 results, a solution to consider. On the other hand, within an association seeking a form of equity in terms of 585 self-sufficiency between households, the use of a collective storage system is a more appropriate solution. The 586 second case study focused on a sustainable neighborhood characterized by low electricity consumption. The 587 results showed that the exchange policy did not impact the self-sufficiency of the households when their 588 electricity consumption was similar to the electricity production within the association. Nevertheless, the 589 excess energy, i.e. not consumed by the association, was still high, even for a sustainable neighborhood. The 590 third case study highlighted the capacity of the model to simulate energy exchange between associations with 591 different characteristics. With such simulations it becomes possible to simulate associations with different 592 social, economic or technical characteristics. Thus, the model can be used to simulate CSC at different scales 593 such as a group of districts, a city or several nearby towns.

These first contributions to CSC simulation leave several questions unanswered for the development of a general framework for studying CSC configurations. The next step is to consider the impact of CSC on the energy policy *within households,* i.e. their preferences and decision-making related to the use of electrical

597 appliances. In fact, residents could choose to adapt their activities to skew the use of certain electrical devices 598 such as the washing machine to be in line with the availability of renewable energy. We started to work on this 599 question by developing a skewing strategy in SMACH, but we still need to validate these simulated decision-600 making processes with field data in real CSC campaigns. Likewise, we are starting to set up policies for the use 601 of storage systems in SMACH, for example with strategies for charging or discharging energy depending on the 602 price of electricity in the group. The impact of energy exchange between households and associations on the 603 energy policy of the association itself must also be considered. An association is a legal entity that will take 604 decisions, for example on the way the collective means of production or storage are used within the 605 association. The cost of storage systems, whether individual or collective, will also be a factor to be considered 606 in this perspective and may therefore impact decision-making at the household or group level. Indeed, for the 607 current version of the model, we consider the energy coming from individual battery free of charge for the 608 household owning them. However, it's important to consider the relatively high-cost of battery storage system 609 (Hafiz et al., 2018) in terms of installation but also the operation of such system. In case of individual storage 610 systems, storage cost must be considered by the inhabitants or by an algorithm which can automatically 611 manage the charge or discharge operations of the battery (Arora & Chanana, 2014). For collective batteries, 612 the storage costs could be charged to the residents in accordance with the energy they consume from shared 613 storage systems through various pricing strategies. The model of the present study should allow to implement and test various alternative costs for individual and collective storage systems. Furthermore, the 614 615 implementation and operation of the local exchange place has a cost that must be taken over by the 616 households. Two kinds of cost for such systems were identified. First, the operating costs of the local exchange 617 place itself and the gain wanted by the operators of the local exchange place. Some authors already consider 618 such cost while calculating a price paid by each household for the energy exchanged (Wu et al., 2015). The 619 second cost is linked to the physical energy network not currently taken into account by the model. 620 Nevertheless, some authors consider an energy transmission cost for each exchange operation realized in a 621 group of household practicing CSC (Wu et al., 2015; Yaagoubi & Mouftah, 2017). An extensive simulation of 622 the costs paid by each household in an association considering storage costs is an important step that we must 623 consider in the future versions of the model.

624 Other longer-term perspectives can be considered, namely the incorporation of CSC in an environment with 625 dynamic price offers, or the use of electric vehicles as a source of energy consumption but also of energy 626 storage. The modeling of an association in which households and buildings of the tertiary sector (e.g. a 627 supermarket, offices, hotels) using CSC could also be a way to enrich our model. Indeed, the geographical 628 proximity of buildings in the residential and tertiary sectors, particularly in cities, makes them good candidates 629 for energy exchange. The aim is to build a comprehensive approach articulating these different interactions at 630 different scales, and to validate these simulations by evaluating not only energy consumption but also the 631 behavior associated with energy exchange. As with SMACH, this work will be part of a research program on the multi-agent simulation of energy use in households, which requires a strong multidisciplinary approach 632 633 combining computer science, cognitive ergonomics, statistics, economics and building energy modeling.

### 634 Acknowledgements

### 635 This work was funded by the European Regional Development Fund (ERDF)

### 636 Bibliography

- Abushakra, B., Haberl, J., & Claridge, D. (2004). Overview of existing literature on diversity factors and
   schedules for energy and cooling load calculations. *ASHRAE Transactions*, *110*, 164–176.
- 639 Albouys-Perrois, J. (2021). Simulation multi-agent de l'autoconsommation collective de l'énergie à l'échelle du
- 640 quartier en lien avec l'activité humaine et la consommation énergétique des bâtiments [Theses,
  641 Université de La Rochelle]. https://hal.archives-ouvertes.fr/tel-03271756
- Amouroux, É., Huraux, T., Sempé, F., Sabouret, N., & Haradji, Y. (2013). Simulating human activities to
   investigate household energy consumption. *Proceedings of the 5th International Conference on Agents and Artificial Intelligence*, *2*, 71–80.
- Amouroux, É., Huraux, T., Sempé, F., Sabouret, N., & Haradji, Y. (2014). SMACH: Agent-Based Simulation
  Investigation on Human Activities and Household Electrical Consumption. In J. Filipe & A. Fred (Eds.), *Agents and Artificial Intelligence* (pp. 194–210). Springer. https://doi.org/10.1007/978-3-662-44440-
- 648 5\_12

Arora, M., & Chanana, S. (2014). Residential demand response from PV panel and energy storage device. 2014 *IEEE 6th India International Conference on Power Electronics (IICPE)*, 1–6.
https://doi.org/10.1109/IICPE.2014.7115731

Bakaloglou, S., & Charlier, D. (2019). Energy Consumption in the French Residential Sector: How Much do
Individual Preferences Matter? *The Energy Journal, 40*(3).
https://doi.org/10.5547/01956574.40.3.sbak

- Bonnardot, Z., Haradji, Y., Salembier, P., Prieur, E., & Vial, S. (2020). Anticiper des interactions humaines par le
  design et l'ergonomie: Le partage d'énergies renouvelables entre voisins. Actes Du 55ème Congrès de
  La SELF, L'activité et Ses Frontières. Penser et Agir Sur Les Transformations de Nos Sociétés.
- 658Braun, M., Büdenbender, K., Magnor, D., & Jossen, A. (2009). Photovoltaic self consumption in Germany using659Li-ionstoragetoincreaseself-consumedPVenergy.34.
- 660 https://www.researchgate.net/profile/Martin\_Braun5/publication/43248782\_Photovoltaic\_self-

661 consumption\_in\_Germany\_-\_Using\_lithium-ion\_storage\_to\_increase\_self-

- 662 consumed\_photovoltaic\_energy/links/53e44b590cf21cc29fc8f428/Photovoltaic-self-consumption-in-663 Germ
- Carlucci, S., De Simone, M., Firth, S. K., Kjærgaard, M. B., Markovic, R., Rahaman, M. S., Annaqeeb, M. K.,
  Biandrate, S., Das, A., Dziedzic, J. W., Fajilla, G., Favero, M., Ferrando, M., Hahn, J., Han, M., Peng, Y.,
  Salim, F., Schlüter, A., & van Treeck, C. (2020). Modeling occupant behavior in buildings. *Building and Environment*, *174*, 106768. https://doi.org/10.1016/j.buildenv.2020.106768
- Castillo-Cagigal, M., Matallanas, E., Masa Bote, D., Caamaño-Martín, E., Gutiérrez, A., Monasterio-Huelin, F., &
   Jimenez-Leube, Fco. J. (2010). Self-consumption enhancement with storage system and demand-side
   management: GeDELOS-PV system. *5th International Renewable Energy Storage Conference (IRES* 2010), 5.
- Chapman, J., Siebers, P.-O., & Robinson, D. (2018). On the multi-agent stochastic simulation of occupants in
  buildings. *Journal of Building Performance Simulation*, 11(5), 604–621.
  https://doi.org/10.1080/19401493.2017.1417483
- 675 Clevenger, C., & Haymaker, J. (2006). The impact of the occupant on building energy simulations. *Joint* 676 *International Conference on Computing and Decision Making in Civil and Building Engineering,* 677 *Montreal, Canada.*

- 678 de Menezes, A. C. K., Cripps, A., Bouchlaghem, D., & Buswell, R. (2012). *Predicted vs. actual energy* 679 *performance of non-domestic buildings: Using post-occupancy evaluation data to reduce the* 680 *performance gap.*
- 681 https://repository.lboro.ac.uk/articles/Predicted\_vs\_actual\_energy\_performance\_of\_non-
- 682 domestic\_buildings\_using\_post-
- 683 occupancy\_evaluation\_data\_to\_reduce\_the\_performance\_gap/9452129
- Fang, Z., Li, N., Li, B., Luo, G., & Huang, Y. (2014). The effect of building envelope insulation on cooling energy
  consumption in summer. *Energy and Buildings*, *77*, 197–205.
  https://doi.org/10.1016/j.enbuild.2014.03.030
- Feldman, M. S., & Pentland, B. T. (2003). Reconceptualizing Organizational Routines as a Source of Flexibility
   and Change. Administrative Science Quarterly, 48(1), 94. https://doi.org/10.2307/3556620
- 689 Ferreri, E., Salotti, J. M., & Favier, P. A. (2015). Behavioural approach for the simulation of electrical
- consumption at the neighbourhood level. International Journal of Simulation: Systems, Science and
   Technology, 16(3), 12.1-12.8. https://doi.org/10.5013/IJSSST.a.16.03.12
- Gaetani, I., Hoes, P.-J., & Hensen, J. L. M. (2016). Occupant behavior in building energy simulation: Towards a
  fit-for-purpose modeling strategy. *Energy and Buildings*, *121*, 188–204.
  https://doi.org/10.1016/j.enbuild.2016.03.038
- Hafiz, F., Lubkeman, D., Husain, I., & Fajri, P. (2018). Energy Storage Management Strategy Based on Dynamic
   Programming and Optimal Sizing of PV Panel-Storage Capacity for a Residential System. 2018 IEEE/PES
- 697Transmission and Distribution Conference and Exposition (T&D), 1–9.698https://doi.org/10.1109/TDC.2018.8440251
- Happle, G., Fonseca, J. A., & Schlueter, A. (2017). Effects of air infiltration modeling approaches in urban
  building energy demand forecasts. *Energy Procedia*, *122*, 283–288.
  https://doi.org/10.1016/j.egypro.2017.07.323
- Happle, G., Fonseca, J. A., & Schlueter, A. (2018). A review on occupant behavior in urban building energy
   models. *Energy and Buildings*, *174*, 276–292. https://doi.org/10.1016/j.enbuild.2018.06.030
- Haradji, Y., Poizat, G., & Sempé, F. (2012). Human activity and social simulation. In *Advances in applied human modeling and simulation* (pp. 416–425). CRC Press.
- Janda, K. B. (2011). Buildings don't use energy: People do. Architectural Science Review, 54(1), 15–22.

- 707 Judkoff, R., & Neymark, J. (1995). Home energy rating system: Building energy simulation test (HERS BESTEST). 708 National Renewable Energy Laboratory.
- 709 Kang, H., & Scott, D. M. (2010). Exploring day-to-day variability in time use for household members. 710 Transportation Research Policy Practice, 44(8), 609-619. Part A: and
- 711 https://doi.org/10.1016/j.tra.2010.04.002

- 712 Kashif, A., Ploix, S., Dugdale, J., & Le, X. H. B. (2013). Simulating the dynamics of occupant behaviour for power 713 residential buildings. Buildings, management in Energy and 56, 85-93. 714 https://doi.org/10.1016/J.ENBUILD.2012.09.042
- 715 Kim, J., & Moon, J. W. (2009). Impact of Insulation on Building Energy Consumption.
- 716 Le Muet, Y., & Machner, R. (2012). Impact of the new French thermal regulation on office indoor environment: 717 Combine innovative cooling technology and high acoustic demand. *Euronoise Prague*.
- 718 Lee, W., Xiang, L., Schober, R., & Wong, V. W. S. (2014). Direct Electricity Trading in Smart Grid: A Coalitional 719 Game Analysis. IEEE Journal on Selected Areas in Communications, 32(7), 1398-1411. https://doi.org/10.1109/JSAC.2014.2332112
- 721 Luque, A., & Hegedus, S. (Eds.). (2003). Handbook of photovoltaic science and engineering. Wiley.
- 722 Luthander, R., Widén, J., Nilsson, D., & Palm, J. (2015). Photovoltaic self-consumption in buildings: A review. 723 Applied Energy, 142, 80-94. https://doi.org/10.1016/j.apenergy.2014.12.028
- 724 Martin, N., & Ruiz, J. M. (2001). Calculation of the PV modules angular losses under field conditions by means
- 725 of an analytical model. Solar Energy Materials and Solar Cells, 70(1), 25-38. https://doi.org/10.1016/S0927-0248(00)00408-6 726
- 727 Matallanas, E., Castillo-Cagigal, M., Caamaño-Martín, E., Masa-Bote, D., Gutiérrez, A., & Monasterio, F. (2011). 728 Analysis of the Self-Consumption Possibilities in Small Grid-Connected Photovoltaic Systems in Spain. 729 26th European Photovoltaic Solar Energy Conference and Exhibition, 6.
- McAfee, R. P., & McMillan, J. (1987). Auctions and Bidding. Journal of Economic Literature, 25(2), 699–738. 730 731 JSTOR.
- 732 Mengelkamp, E., Gärttner, J., Rock, K., Kessler, S., Orsini, L., & Weinhardt, C. (2018). Designing microgrid energy 733 markets: A case study: The Brooklyn Microgrid. Applied Energy, 210, 870-880. 734 https://doi.org/10.1016/j.apenergy.2017.06.054

- Munkhammar, J., Grahn, P., & Widén, J. (2013). Quantifying self-consumption of on-site photovoltaic power
  generation in households with electric vehicle home charging. *Solar Energy*, *97*, 208–216.
  https://doi.org/10.1016/j.solener.2013.08.015
- Norford, L., Socolow, R. H., Hsieh, E. S., & Spadaro, G. (1994). Two-to-one discrepancy between measured and
   predicted performance of a 'low-energy'office building: Insights from a reconciliation based on the
   DOE-2 model. *Energy and Buildings*, *21*(2), 121–131.
- Plessis, G., Amouroux, E., & Haradji, Y. (2014). Coupling occupant behaviour with a building energy model—A
   FMI application. *Modelica Conference 2014*, 321–326. https://doi.org/10.3384/ECP14096321
- Plessis, G., Kaemmerlen, A., & Lindsay, A. (2014). BuildSysPro: A Modelica library for modelling buildings and
   energy systems. https://doi.org/10.3384/ECP140961161
- Reynaud, Q., Albouys-Perrois, J., Haradji, Y., Inard, C., Sabouret, N., Schumann, M., & Sempé, F. (2020). L'apport
  de la modélisation multi-agent dans la prédiction de la consommation d'énergie des bâtiments
  résidentiels. *IBPSA 2020 France*.
- Reynaud, Q., Haradji, Y., Sempé, F., & Sabouret, N. (2017). Using Time-Use Surveys in Multi Agent Based
   Simulations of Human Activity. *Proceedings of the 9th International Conference on Agents and Artificial Intelligence Volume 1: ICAART, Icaart*, 67–77. https://doi.org/10.5220/0006189100670077
- Salembier, P., Dugdale, J., Frejus, M., & Haradji, Y. (2009). A descriptive model of contextual activities for the
  design of domestic situations. *ECCE*, 13.
- Salom, J., Widén, J., Candanedo, J., Sartori, I., Voss, K., & Marszal, A. (2011). Understanding net zero energy
   buildings: Evaluation of load matching and grid interaction indicators. *Proceedings of Building Simulation 2011*. 12th Conference of International Building Performance Simulation Association,
   Sidney.
- Soebarto, V. I., & Williamson, T. J. (2001). Multi-criteria assessment of building performance: Theory and
  implementation. *Building and Environment*, *36*(6), 681–690. https://doi.org/10.1016/S03601323(00)00068-8
- Tarroja, B., Mueller, F., & Samuelsen, S. (2013). Solar power variability and spatial diversification: Implications
   from an electric grid load balancing perspective: Solar power variability: characterization and
   implications. International Journal of Energy Research, 37(9), 1002–1016.
   https://doi.org/10.1002/er.2903

- Tushar, W., Yuen, C., Mohsenian-Rad, H., Saha, T., Poor, H. V., & Wood, K. L. (2018). Transforming energy
   networks via peer-to-peer energy trading: The potential of game-theoretic approaches. *IEEE Signal Processing Magazine*, *35*(4), 90–111. https://doi.org/10.1109/MSP.2018.2818327
- Vinyals, M., Velay, M., & Sisinni, M. (2018). A multi-agent system for energy trading between prosumers. In S.
   Omatu, S. Rodríguez, G. Villarrubia, P. Faria, P. Sitek, & J. Prieto (Eds.), *Distributed Computing and Artificial Intelligence, 14th International Conference* (pp. 79–86). Springer International Publishing.
- 770 https://doi.org/10.1007/978-3-319-62410-5\_10
- Vytelingum, P., Ramchurn, S. D., Voice, T. D., Rogers, A., & Jennings, N. R. (2010). Trading agents for the smart
   electricity grid. *9th International Conference on AAMAS 2010*, 897–904.
- Weniger, J., Tjaden, T., & Quaschning, V. (2014). Sizing of Residential PV Battery Systems. *Energy Procedia*, 46,
  774 78–87. https://doi.org/10.1016/j.egypro.2014.01.160
- Wu, Y., Tan, X., Qian, L., & Tsang, D. H. K. (2015). Optimal management of local energy trading in future smart
  microgrid via pricing. *Proceedings IEEE INFOCOM*, 2015-Augus(1), 570–575.
  https://doi.org/10.1109/INFCOMW.2015.7179446
- Yaagoubi, N., & Mouftah, H. T. (2017). Energy trading in the smart grid: A distributed game-theoretic approach. *Canadian Journal of Electrical and Computer Engineering*, 40(2), 57–65.
  https://doi.org/10.1109/CJECE.2016.2583923
- Yuan, L., Kang, Y., Wang, S., & Zhong, K. (2017). Effects of thermal insulation characteristics on energy
  consumption of buildings with intermittently operated air-conditioning systems under real time
  varying climate conditions. *Energy and Buildings*, 155, 559–570.
  https://doi.org/10.1016/j.enbuild.2017.09.012