

What Information Do Shoppers Share? The Effect of Personnel-, Retailer-, and Country-Trust on Willingness to Share Information

Monica Grosso, Sandro Castaldo, Hua (ariel) Li, Bart Larivière

▶ To cite this version:

Monica Grosso, Sandro Castaldo, Hua (ariel) Li, Bart Larivière. What Information Do Shoppers Share? The Effect of Personnel-, Retailer-, and Country-Trust on Willingness to Share Information. Journal of Retailing, 2020, 96, pp.524 - 547. 10.1016/j.jretai.2020.08.002 . hal-03493849

HAL Id: hal-03493849 https://hal.science/hal-03493849v1

Submitted on 2 Jan 2023

HAL is a multi-disciplinary open access archive for the deposit and dissemination of scientific research documents, whether they are published or not. The documents may come from teaching and research institutions in France or abroad, or from public or private research centers. L'archive ouverte pluridisciplinaire **HAL**, est destinée au dépôt et à la diffusion de documents scientifiques de niveau recherche, publiés ou non, émanant des établissements d'enseignement et de recherche français ou étrangers, des laboratoires publics ou privés.



What Information Do Shoppers Share? The Effect of Personnel-, Retailer-, and Country-Trust on Willingness to Share Information

Monica Grosso^a, Sandro Castaldo^b, Hua (Ariel) Li^c and Bart Larivière^d

^a Monica Grosso*

Associate Professor of Marketing – lifestyle research center emlyon Business School

23 Avenue Guy de Collongue, CS40203, 69134 Ecully Cedex, FRANCE grosso@em-lyon.com

tel. +33 4 78 33 70 58

^b Sandro Castaldo

Full Professor of Marketing
SDA Bocconi School of Management
Via Bocconi 8, 20136 Milano, ITALY

^c Hua (Ariel) Li

Lecturer

CEFAM International School of Business and Management

47, rue Sergent Michel Berthet, CP 606, 69258 Lyon Cedex 09, FRANCE

^d Bart Larivière

Associate Professor of Marketing

KU Leuven

Naamsestraat 69, 3000 Leuven, BELGIUM

&

Research Fellow

Ghent University, Tweekerkenstraat 2, 9000 Ghent, BELGIUM

Declarations of interest: none

*corresponding author

What Information Do Shoppers Share? The Effect of Personnel-, Retailer-, and Country-Trust on Willingness to Share Information

INTRODUCTION

Retailers are at the forefront of leveraging digital technologies to create personalized customer experiences for their clients in order to increase sales and customer loyalty (Bleier and Eisenbeiss 2015; Inman and Nikolova 2017; Aguirre et al. 2015). This applies to physical and digital retailers, since we have entered a new retail era in which omnichannel strategies have reshaped the sector's competitive logic (Verhoef, Kannan and Inman (2015), and in which customers buy as easily from a physical store as from an online e-commerce website (Gao and Su 2017). Given the various devices that multiply the number of touch points with clients and facilitate the collecting of their data (Bell, Gallino and Moreno 2018), one could claim that creating a smooth, personalized shopping experience is rather straightforward. Nevertheless, retailers have never been so much in need of customer-specific data to reach their objective effectively than in this data era.

Two main elements complicate retailers' activities in the current landscape. First, technologies' effective utilization often requires collecting voluntarily disclosed customer data, such as identification and financial data that cannot be tracked. Second, in the wake of high-profile privacy scandals, customers have become increasingly worried about how organizations store and exploit their personal data. Consumers have therefore become more cautious about sharing such data with retail companies. In general, privacy concerns (PCs) are associated with negative consumer responses, the worst being refusal to provide personal information or to purchase. Researchers have, nevertheless, noted that consumers may be subjected to "the privacy paradox" (Dienlin and Trepte 2015; Norberg, Horne and Horne 2007); that is, they "claim to value their data

privacy while simultaneously acting in ways that compromise their privacy" (Palmatier and Martin 2019, p. 9).

In various attempts to explain this discrepancy between PCs and behaviors, previous literature advanced numerous theoretical explanations (Kokolakis 2017) that share a common underlying element: the context. The aim of this paper is to take various context-specific elements into account and to investigate how they affect customers' information disclosure decisions. In this way, we contribute to the retail privacy literature that has not yet integrated context-dependent variables, and help retailers boost customers' data disclosure. We do so by relying on the emerging stream of research based on contextual integrity theory (Nissenbaum 2004; 2011). According to this view, individuals' data disclosure choice is based on their perception of whether the information flow is appropriate in a given context. Consequently, the type of organization (a retailer, a health organization, the government, etc.) with which customers share information may influence their willingness to do so, and is a first key contextual variable that could affect a study's results. This implies that studies on privacy in other sectors may not be useful for retailers. Our literature review reveals that not many studies on privacy focus specifically on retail (see details on web appendix A). By specifically focusing on the context's impact on privacy disclosure, we aim at helping retail companies gain further insights into what affects their customers' willingness to disclose. To this end, we develop a multi-level contextual model that considers several intervening variables that could impact customers' disclosure. First, we analyze customers' trust, which can simultaneously refer to several "objects," namely the retailers from which they buy (hereafter labelled "retailer-trust"), the retailers' personnel with whom they eventually interact ("personnel-trust"), and the broader institutional context at the country level within which the two above trusted relationships occur ("country-trust"). We classify these trust types into two main levels (Scott 2005), referring to them as micro-level trust (i.e., retailer- and personnel-trust) and macro-level trust (i.e., country-trust), and examine how trusts at

different levels influence consumers' willingness to share their personal information (WSPI) with retailers. To ensure variance in the country-trust, we collected data in 14 countries: Argentina, Australia, Brazil, Canada, China, Colombia, France, Italy, Japan, Mexico, South Africa, Spain, the UK, and the US.

Second, the type of product that retailers sell may condition customers' disclosure propensity; our study therefore considers seven different types of product categories that retailers sell: men and women apparel, children and teenager apparel, luxury goods, pharmaceuticals, grocery, home décor and DIY goods, and consumer electronics.

Finally, customers' disclosure intentions are contingent upon the types of information retailers request their customers to provide. We therefore consider seven types of information: identification, medical, financial, location, demographic, lifestyle, and media usage data. We test our model by using the multilevel Bayesian estimation method on 22,050 respondents; this method reflects the phenomenon's hierarchical nested structure (i.e., the individual data nested within retailers' product categories and within a specific country). In particular, we investigate a total of 686 contexts, comprising all possible combinations of the seven information types, seven product categories, and 14 countries, and, in a post-hoc cluster analysis, explore how these contexts can be classified on the basis of the effect sizes of the trusts and PCs estimated in our multi-level model.

Our work contributes to prior retail privacy research by focusing 1) on the specific context in which the information sharing occurs and 2) on this context's different levels by means of a cross-national multilevel modeling; it therefore provides a fine-grained contextual understanding of consumers' WSPI, providing insights for retailers to develop privacy policies.

PRIVACY AS CONTEXTUAL INTEGRITY

A growing body of theoretical scholarship is moving toward a contextual conceptualization of privacy. This literature stream was developed from Nissenbaum's (2004; 2010) conceptualization

of privacy as contextual integrity; that is, privacy is defined as the appropriate norms of information flow in a given context (Nissenbaum 2004; 2011). Unlike previous views, which usually conceptualized privacy as a static, generic concept cutting across different situations, the context-dependent view of privacy postulates that individuals have different privacy expectations in different contexts (Martin and Nissenbaum 2016; Martin 2016). This means that, when confronted with a specific disclosure request from retailers, customers assess this as either respecting or violating their privacy according to whether the request conforms to their expectations of the appropriate information flow within that particular context (Martin and Nissenbaum 2016). An important implication of defining privacy as contextual integrity is that it reveals the key difference between "giving up" privacy and giving up information (Martin and Nissenbaum 2016)—a central element which also explains the privacy paradox (Palmatier and Martin 2019). According to Martin and Nissenbaum (2016), when customers share their personal data, they do not relinquish their privacy, just certain personal information, because they perceive the information flow as appropriate for that specific context. This behavior is therefore compatible with privacy's declared high value, which has often been found to be linked to high levels of PCs (e.g., Smith, Milberg and Burke 1996; Baruh, Secinti and Cemalcilar 2017). PCs have long been considered a key factor that influences consumers' decisions to disclose personal information negatively (Smith, Milberg and Burke 1996; Li 2011). PCs are

personal information negatively (Smith, Milberg and Burke 1996; Li 2011). PCs are conceptualized as a general disposition that transcends a situation's details and reflects an individual's general tendency to worry about information privacy (Smith, Milberg and Burke 1996; Bélanger and Crossler 2011). Many studies operationalize PCs as a multidimensional construct comprising four dimensions (Smith, Milberg and Burke 1996): data collection, unauthorized secondary use, improper access, and errors. Extant empirical research on the relationship between PCs and information disclosure yields mixed findings (Baruh, Secinti and Cemalcilar 2017; Gerber, Gerber and Volkamer 2018). In keeping with contextual integrity

theorization of privacy, we argue that much of the inconsistency is due to these studies' different contexts (Bansal, Zahedi and Gefen 2016; Bansal, Zahedi and Gefen 2010). While PCs are an individual variable remaining generally stable across contexts, decisions to disclose information are highly contextual—they are shaped by the informational norms deemed appropriate within the given context (Martin 2020). This suggests that the relationship between PCs and WSPI is more complex than a simple negative one, and that it can only be better understood by investigating the information flow's context in detail.

In this paper, we aim to contribute to the understanding of the relationship between PCs and WSPI by adopting the context-dependent view of privacy, which is based on the contextual integrity theory, and by applying it to the retail sector. This theory defines context as the social domain that comprises informational norms according to which customers develop context-specific expectations (Nissenbaum 2018).

Information disclosure decisions are, as mentioned, based on the evaluation of the information flow's appropriateness within a context (Nissenbaum 2004; 2011; 2018). That is to say, the context delimits the contours of the analysis within which the information flow's appropriateness is assessed. This appropriateness assessment depends on the discloser's perception of the informational norms (Martin and Nissenbaum 2016). These norms can be explicitly expressed in rules or laws, or they can be implicitly embodied in "conventional" behaviors (Nissenbaum 2004). Within their respective contexts, these norms emerge and develop over time as a result of the interactions between various actors and between the actors and the social settings (Nissenbaum 2018; Wright and Xie 2019) characterizing the context in which these actors interact. According to this theoretical framework, two key elements should therefore be investigated to better understand PCs' impact on WSPI: 1) the interactions between customers and retailers and 2) the context in which these interactions take place.

Is a relationship within specific contexts, it primarily becomes attached to a relationship (Martin 2016; Martin 2018). Consequently, it is crucial to understand the relationship between customers and retailers within a specific context in order to unravel information disclosure's dynamics. Trust is a core construct for understanding relationships, particularly in a risky situation such as information disclosure. Trust, referred to as the intention or willingness to accept vulnerability based on one's positive expectations of another's intentions or behaviors (Rousseau et al. 1998), is essential for economic and social interactions (Mayer, Davis and Schoorman 1995; Gefen, Karahanna and Straub 2003). It arises from the need to curb risks in situations of uncertainty, interdependence, and fear of potential loss (Gefen and Pavlou 2012; Rousseau et al. 1998). Sharing personal information with retailers bears risks for consumers, making them vulnerable (Palmatier and Martin 2019). Trust built on confident, positive expectations of another's future behavior is an essential tool to lessen one's perceptions of risk and to encourage "a leap of faith" (Möllering 2006) despite one's uncertainty and inability to monitor or control the other party's conduct. In keeping with the contextual integrity theory, trust can be seen as a kind of implicit social norms (Heide and John 1992) for the customer-retailer relationship. Since this relationship is embedded in a specific context, its context's characteristics affect it. In retail settings, it is important that we take three contextual characteristics into account. First, the

Since this relationship is embedded in a specific context, its context's characteristics affect it. In retail settings, it is important that we take three contextual characteristics into account. First, the country-level institutional context in which the customer-retailer relationships occur, is a potential intervening variable. We therefore consider 14 countries in this study to cover a variety of social institutional contexts, since these countries differ in the level of trust their citizens on average have in business in general.

Second, the type of retailer to which the information is given, can also influence customers' information disclosure decision making. In the marketing literature, previous studies on privacy in retail were sometimes experimental and referred to fictitious companies (e.g. Bleier and Eisenbeiss 2015; Aiken and Boush 2006), which clearly limits privacy's contextualization. Studies

referring to actual retailers mainly focused on just one particular company, contextualizing it either online (e.g. McCole, Ramsey and Williams 2010; Cho 2006) or offline (e.g. Inman and Nikolova 2017). This online/offline distinction is, we believe, not the best frame to consider, since the majority of retailers currently sell on both channels (Gao and Su 2017). We therefore consider actual companies and contextualize them by referring to seven product categories.

Finally, the type of information the retailer requests should also be taken into account. Previous research mainly referred to the information type's sensitivity (Malhotra, Sung and Agarwal 2004; Bansal, Zahedi and Gefen 2010; Rohm and Milne 2004), finding that, in general, consumers perceive medical and financial information as most sensitive; nonetheless, the information classifications were found to lack consistency (Milne et al. 2016; Markos, Labrecque and Milne 2018). Contextual integrity theory actually calls for a more nuanced analysis, as general

categorizations of context based on specific information classes might not be effective (Martin and

Nissenbaum 2016). Our study therefore considers a broad range of personal information

higher/lower sensitivity classification.

comprising seven types, and compares the nuanced analysis results with those based on the

In the following pages, we develop a multilevel conceptual model (see Figure 1) grounded in contextual integrity theory to investigate how trust-based interactions between customers and retailers impact the relationship between PC and WSPI in different contexts.

<Insert Figure 1 about here>

RESEARCH MODEL AND HYPOTHESES DEVELOPMENT

In this paper, as mentioned, we adopt the contextual integrity view of privacy and consider trust as the key implicit social norm underlying the information flow from customers to retailers. We use customers' willingness to share seven types of personal information with retailers as the dependent variables (DVs). In this section, we will postulate our hypotheses referring generically to the WSPI; we do not formulate hypotheses pertaining to specific information types, since the lack of

literature does not justify different results. To verify the contextual integrity theory's claim that the context needs to be investigated in a nuanced way (Martin and Nissenbaum 2016), we will report and compare the results of two models: 1) our model using willingness to share each type of information as the dependent variable (DV), resulting in a total of seven DVs and 2) an alternative model following traditional privacy research that classifies information types into higher vs. lower sensitivity types (e.g., Bansal, Zahedi and Gefen 2010; Mothersbaugh et al. 2012), resulting in a total of two DVs.

We also focus on the central role of trust, which favors an information flow from customers to retailers. Previous literature distinguished between a first type of trust, which refers to customers' trust in individual firms and their representatives (thus only affecting the relationship in which it developed) and a second type, customers' trust in the broader social context in which a relationship might develop (Grayson, Johnson and Chen 2008). Two main levels of trust can therefore be identified: the micro-level trusts (i.e., retailer- and personnel-trust) and the macro-level trust (i.e., country-trust), respectively embodying the micro- and macro-contexts in which privacy decisions are made (Scott 2005). Although trust is a multilevel phenomenon, our literature review (see web appendix A) revealed that previous empirical work on privacy and trust in the marketing literature had important limitations¹. First, in marketing journals, only a few privacy studies focused specifically on retail (see the list and main findings in Table 1), which is why we also draw on other literature streams' findings to develop our hypotheses.

Second, previous studies were predominantly conducted at a single level of analysis, therefore largely ignoring trust and privacy's multilevel nature. Conceptually, single-level analysis confounds lower- and higher-level influences. Methodologically, single-level analysis does not account for data's nested structure (i.e., data's nonindependence), leading to biased standard errors of the estimates (Aguinis and Gottfredson 2010; Klein and Kozlowski 2000). Bliese and Hanges

¹ Extensive literature reviews on privacy can be found in Baruh, Secinti and Cemalcilar (2017); Yun, Lee and Kim (2018); Smith, Dinev and Xu (2011); Li (2011); Martin and Murphy (2017).

(2004) mentioned that the estimates based on single-level analysis can be "too liberal or too conservative," indicating that the bias can either inflate the significant level or reduce the power to detect a significant effect.

Third, previous studies on privacy and trust mainly referred to trust in the company (i.e., trust in the retailer in our study), thereby ignoring the macro-level trust, which Grayson et al. (2008) identified. Consequently, although the traditional approach to information privacy research is valuable in terms of the richness and depth of the knowledge it has produced, focusing on just a single level of analysis at a time has prevented us from having a fully holistic and integrative view of our theorizing on information privacy. In fact, our observation of these limitations in marketing literature echoes what privacy scholars (e.g., Smith, Dinev and Xu 2011; Bélanger and Crossler 2011; Baruh, Secinti and Cemalcilar 2017) and trust scholars (Rousseau 2003; Fulmer and Dirks 2018) have long pointed out. By considering the three trust types in the context of retail, and linking them with a multi-level approach, our study aims at overcoming these limitations. The multilevel trust conceptualization provides us with a framework to explore the contextual influences at multiple levels of analysis. In the next two sections, we present the micro- and macro-level hypothesized effects of trust on WSPI.

<Insert Table 1 about here>

Micro-level Context—Direct and Moderating Effects of Retailer- and Personnel-Trusts

Trust at the micro level can be defined as one party having confidence in its exchange partner's integrity and reliability (Morgan and Hunt 1994). In the context of customer-retailer relationships, customers' trust represents an overall belief that the retailer will take actions that will result in positive outcomes for them (Anderson and Narus 1990). The overall relationship a customer has with a company usually incorporates a set of different, but strictly interconnected, relationships (Guenzi, Johnson and Castaldo 2009). In consumer markets, a distinction can be made between individual-to-individual and individual-to-firm relationships (Iacobucci and Ostrom 1996). The

first type is particularly relevant in service environments, such as retailing (Guenzi, Johnson and Castaldo 2009), where interpersonal interactions take place between customers and other individuals (e.g. salespeople and front line employees, but also by phone through call centers or online through chats). Customers' familiarity with the selling organization in general characterizes the second relationship type (Guenzi, Johnson and Castaldo 2009). In this setting, customers develop trust in the retail company, but also in its personnel with whom they may eventually interact.

The privacy retail literature has not investigated personnel-trust's role, but broader studies on the customer-retailer relationship have done so. Sivadas and Baker-Prewitt (2000) demonstrated that sales personnel's characteristics and behaviors are a key component of customers' overall evaluation of the service quality, leading to higher customer satisfaction with the retailer.

Although the specific linkages between interpersonal trust and WSPI have not been investigated, extant research on personnel-trust consistently supports the existence of a positive association between the quality of the personal relationship with the sales personnel and that of the overall relationship with the retailer (Beatty et al. 1996; Reynolds and Beatty 1999; Guenzi, Johnson and Castaldo 2009), which could therefore translate into higher WSPI. We therefore hypothesize that:

H₁: Personnel-trust is positively related to WSPI.

Prior research investigating the key factors shaping customers' WSPI focused mainly on trust in a company, and showed that trust promotes WSPI (Bansal, Zahedi and Gefen 2016; Bansal, Zahedi and Gefen 2015). Bowie and Jamal (2006) found that firms perceived as "safe" or "trustworthy" regarding consumers' information privacy have a competitive advantage. Similarly, trust building factors, such as familiarity and positive past experiences with a firm, have proven to ensure consumers that their personal information's collection and usage occur in terms of fair practices (Chellappa and Sin 2005). When consumers trust a retailer, they feel their collected personal data are safe with the firm and will be used ethically (Taylor, Davis and Jillapalli 2009). Consumers are

therefore increasingly inclined to disclose personal information in high-trust situations (Reichheld and Schefter 2000). We therefore hypothesize:

H₂: Retailer-trust is positively related to WSPI.

As a key contextual factor for enhancing WSPI, we argue that trust could moderate PCs' impact on consumers' disclosure intentions. Trust has often been studied in tandem with PCs to explain privacy-related intentions/behaviors (Wirtz and Lwin 2009; Pavlou 2011; Bélanger and Crossler 2011; Gerber, Gerber and Volkamer 2018). However, most researchers consider the two as independent factors exerting separate influences on intentions/behaviors to disclose personal information (Dinev and Hart 2006; Anderson and Agarwal 2011; Kehr et al. 2015). Their interacting effect has not been well studied (Martin 2018; Smith, Dinev and Xu 2011; Pavlou 2011), although the studies by Alashoor, Han and Joseph (2017) and Joinson et al. (2010) are exceptions. In an experimental study, Joinson et al. (2010) found that participants were willing to waive their PCs when faced with a trusted requestor. These findings suggest that personnel-trust could mitigate PCs' negative impact on WPSI. We therefore hypothesize:

H₃: Personnel-trust moderates the negative relationship between PCs and WSPI, such that high trust in retail personnel mitigates this negative relationship.

Similarly, Alashoor, Han and Joseph (2017) showed that concerned customers were more likely to provide falsified information about themselves in social networks, but that high levels of trust in a social network website could weaken the strength of the negative relationship between PCs and self-disclosure accuracy. Although previous literature found no direct evidence of retailer-trust's moderating role, these findings show that, in addition to its direct promoting effect on WSPI, trust in the retail company could exert an indirect effect by suppressing PCs' influence. We therefore hypothesize:

H₄: Retailer-trust moderates the negative relationship between PCs and WSPI, such that high retailer-trust mitigates this negative relationship.

Macro-level Context—How does Country-Trust shape Micro-level Privacy Decisions?

Nissenbaum (2010) defines contexts as "the structured social systems that have evolved to manage and accomplish aspects of social life recognized as fundamental in a given society" (p. 242-43). This definition implies two important points that need to be integrated into our contextual analysis of privacy in retail. First, contexts are social systems, or social domains as stated explicitly by Nissenbaum (2018) in one of her latest articles. By referring to social domains, contexts are understood as "abstract representation of social structures experienced in daily life" (Nissenbaum 2010, p. 134).

Second, contexts are structured. A social system comprises micro- and macro-level structures; consequently, context is multilevel by nature. Macro-level contextual factors, such as cultures, laws, technology, and regulations, bestow meanings, rules, tools, and structures to micro-level interactions (Möllering 2016b; Hansen 2012; Grayson, Johnson and Chen 2008). Customers' privacy decision making cannot therefore be fully understood without taking the macro-level context into account. At this level, trust reflects customers' perceptions of the context with respect to their belief in the social system' ability and reliability to safeguard individuals' interests, including their privacy (Martin 2019). In this study, we capture the macro-level contextual influences relevant to the retail settings via the country-trust construct. Following the conceptualization of macro-level trust (e.g., Rousseau 2003; Fulmer and Gelfand 2012), countrytrust refers to trust that the public of a country broadly hold in the overall business. This trust is collectively held and captures generalized attitudes that reflect the public's overall perception of the rules, norms, and regulations for businesses at the country level. Higher trust in the social system lessens customers' concerns about retailers' unfair collection, storage, and usage of their personal data, thereby promoting customers' information sharing (e.g., Martin and Murphy 2017). Despite its conceptual emphasis on the multilevel and social aspects of the context, contextual integrity theory has not yet gone into the details of how contextual influences at different levels

relate to one another and exert a joint influence on individual privacy attitudes/behaviors (Rule 2019). Previous research on multilevel trust (e.g., Grayson, Johnson and Chen 2008) has, however, provided some directions to finding an answer to the above question. Möllering (2006b) argues that macro-level trust is a basis for micro-level trust. Similarly, Fuglsang and Jagd (2015) posit that a broader trusted environment is conducive to the emergence and reinforcement of micro-level trusts. Wang and Gordon (2011) demonstrated the macro-level context's enabling effect in a multilevel study by finding that a better performing national economy with a more robust legal system provides people with conditions favoring the development of trusting relationships.

Some trust researchers argue that not only does macro-level trust enable the creation of micro-level trust, it also enhances micro-level trust's effect on individual attitudes/behaviors (McEvily, Perrone and Zaheer 2003; Fuglsang and Jagd 2015). In other words, high macro-level trust might amplify micro-level trust's impact on individual behaviors. Gefen and Pavlou (2012) examined how an institutional structure's perceived effectiveness influences online transactions. Focusing on online marketplaces, such as eBay and Amazon, they found that trust in the community of sellers facilitates online transactions and that this direct effect is enhanced when the institutional structures are perceived to be effective. These results provide preliminary support for macro-level trust's amplifying effect. In light of these findings, we postulate that macro-level trust facilitates the functioning of micro-level trust, thereby amplifying micro-level personnel- and retailer-trust's previously identified effects as follows:

H₅: Country-trust moderates the positive relationship between personnel-trust and WSPI, such that high country-trust enhances this positive relationship.

H₆: Country-trust moderates the positive relationship between retailer-trust and WSPI, such that high country-trust enhances this positive relationship.

H₇: Country-trust moderates personnel-trust's moderating effect on the negative relationship between PCs and WSPI, such that high country-trust enhances this moderating effect.

H₈: Country-trust moderates retailer-trust's moderating effect on the negative relationship between PCs and WSPI, such that high country-trust enhances this moderating effect.

METHODOLOGY

Measures

We undertook a comprehensive literature review of previous privacy studies to select the best scales to measure our variables. An expert panel of two retail professors (one each from the EU and the US) and four top retail managers (with different cross-cultural backgrounds – European, American, and Asian) evaluated the different scale options. The panel was responsible for checking the scales' content, scope, and purpose across the countries (content validity), ensuring their face validity. Based on the expert panel's inputs, we finalized the questionnaire in English (see details in Table 2). Professionals translated it into the seven languages required to cover all the countries, using the translation-independent back-translation procedure (Kim and Lim 1999). Several scales have been developed to measure PCs², of which Smith et al.'s (1996) scale is the one most adopted outside the information systems field, from which all these scales originated, probably because it was the first well-established scale that could be equally well applied to online and offline situations (Martin, Borah and Palmatier 2017). The panel retained this scale to measure PCs at the individual level, but adapted it by deleting four items due to face validity issues (Table 2).

We used a context-specific measure of WSPI, asking the respondents about their willingness to share seven different types of information (Premazzi et al. 2010). The items were then split into

² The best -known scales include: the Concern for Information Privacy (CFIP) by Smith et al. (1996), Internet Users' Information Privacy Concerns (IUIPCs) by Malhotra, Sung and Agarwal (2004), and Internet Privacy Concerns (IPCs) by Diney and Hart (2004).

information of higher sensitivity versus lower sensitivity based on a previous classification by Bansal, Zahedi and Gefen (2010). By doing so, we could verify this classification's usefulness by means of our analysis.

We also used a context-specific conceptualization of trust at the micro level by asking the respondents to refer to a specific retailer when rating their level of retailer- and personnel-trust during the survey. At the beginning of the questionnaire, the respondents were asked to indicate, from a list of seven, the product categories with which they were familiar. Thereafter, the online survey system allocated them randomly to a product category from those the respondents had selected. In the next step of the data collection, the respondents were asked to focus on their buying experience in this assigned category, which was the first contextual control variable in our model (at level 2). Imposing the same retailer on the whole sample would have meant that some respondents might not have known this company. Respondents were therefore asked to indicate a known retailer from a proposed set within the assigned product category and to refer to this company throughout the questionnaire. The panel of experts structured the list to be as exhaustive as possible, using the country's main players in each product category. As previous studies had done (e.g. Martin, Borah and Palmatier 2017), our focus was on retailers in general, not specifically on online versus offline retailers; the list therefore comprised different company profiles, such as international, mainly online players (such as Amazon.com), international brickand-mortars companies (such as Walmart), but also local (at the country level) players. Respondents were also given the opportunity to specify a retail company not on our list and to refer to it during the questionnaire. Allowing the respondents to choose a company reduced the response bias (Podsakoff, MacKenzie and Podsakoff 2012).

The scales measuring the retailer- and personnel-trust at the micro level were taken from existing literature (Table 2).

We screened the main sources of trust measured at the country level, selecting the Edelman Trust Barometer³ as the most suitable measure of trust at the macro level in a country. This barometer measures and tracks the public's trust in their NGOs, government, business, and media across the globe. An overall score of trust in each institution is provided for each country. Since retail is part of the business world, we use the Edelman Trust Barometer's score of trust in business to measure country-trust at our model level 3 (i.e. the country level). The barometer measures this trust by asking the survey participants to indicate how much in general they trust businesses to do what is right on a nine-point scale. One means that they "do not trust them at all" and nine that they "trust them a great deal."

Finally, we considered several controls. At our model level 1 (i.e., the individual level), we considered: the respondents' demographic characteristics (age and gender), past privacy violations (yes/no), the length of their relationship with the retailer (in years), and the frequency of their visits. We used the product category on which the respondents were asked to focus at our model level 2. Finally, we used two controls at our model level 3 (i.e., the country level). First, we included the Hofstede classification of countries to take the national culture into account. Second, we considered the French Committee of IT and Liberty's (CNIL) world privacy protection level⁴. This body classifies all countries according to their level of protection by analyzing their laws in this respect. Countries are allocated a score ranging from 0 (maximum level of protection, which applies to European countries since the introduction of the new GDPR law on the topic), to 5 (minimum level of protection, applying to countries with no specific law on privacy protection). We reversed this score to facilitate its interpretation.

Since several of our study's variables were collected from the same questionnaire, we needed to establish whether common method bias (CMB) was an issue. We addressed this by following a number of recommendations during the research design and during the analysis phases (Podsakoff

³ https://www.edelman.com/trust-barometer

⁴ https://www.cnil.fr/en/data-protection-around-the-world

et al. 2003; Podsakoff, MacKenzie and Podsakoff 2012). The data collection could not be temporally separated, owing to the risk of a lower response rate during the second round of collection, and the impossibility of controlling for any intervening variable that could determine the responses between the two rounds. In the research design phase, we therefore guaranteed the survey respondents' anonymity and their data's confidentiality. We also structured the questionnaire to maximize the psychological and methodological separation of the questions referring to our model's variables. We added a few differently structured questions to map the overall shopping decision process, mentioning that this was a market research survey to mask the study's real objective and to avoid desirability bias (Nederhof 1985). Finally, CMB was assessed in our data by means of Harman's single-factor test (Podsakoff et al. 2003) and the marker variable technique (Lindell and Whitney 2001), whose results are reported in web appendix C and show that CMB is not an issue in our database. The same web appendix reports on our multicollinearity tests, which were once again not an issue. Prior to distribution, the data provider tested the questionnaire on a small sample of 30 subjects, slightly revised the IT interface for data collection, and retested the survey to avoid issues during the actual collection.

Sample

Over a four-month period, we collected data in 14 countries via a web survey, and using the online panel members of MarketTools, an independent third party used in previous multi-country studies (Migliore 2011). Using this company ensured that our final sample would represent the various countries' populations as far as possible, avoided cross-national studies' traditional use of students as a convenient sample, and allowed us to control for data collection equivalence (Hult et al. 2008). Using the same online administrative process without a time lapse, we also controlled for the data collection's coverage comparability (Hult et al. 2008). Randomly selecting a representative sample of each country from the MarketTools panel - a minimum of whom reflected the key demographic characteristics (i.e. gender, age, income, study degree, etc.) -

ensured comparability across the countries and guaranteed that uncontrolled, systematic errors would not bias our results (Hult et al. 2008). The final sample comprised 22,050 usable questionnaires, referring to 368 retail brands. The participants' ages ranged from 13 (parental approval was required for minors) to 99 years old.

MODEL DEVELOPMENT

This section presents our multi-level model. We begin by modelling the relationships between PCs, personnel- and retailer-trust and customers' WSPI at the individual relationship level (level 1), the product category level (level 2), and the country level (level 3). Thereafter, we detail the random coefficient analysis and its drivers at the product category level (level 2) and the country level (level 3). This is followed by a description of the estimation method.

Testing the Link between PCs, Personnel-Trust, Retailer-Trust, and WSPI

To assess PCs' impact on customers' WSPI with a retailer at the individual relationship, product category, and country levels, we used a three-level (based on Choi and Seltzer 2010), hierarchical Bayes model (Rossi and Allenby 2003). In this study, customers' willingness to share different types of personal information were estimated jointly (Asparouhov and Muthén 2010) in the following structure:

At the first level,

$$WSPI_{ibct} = \beta_{1bct} + \beta_{2bct} PCs_{ibc} + \beta_{3bct} Personnel_Trust_{ibc} + \beta_{4bct} Retailer_Trust_{ibc}$$

$$+ \beta_{5bct} PCs \times Personnel_Trust_{ibc} + \beta_{6bct} PCs \times Retailer_Trust_{ibc}$$

$$+ \beta_{7it} X_{filibc} + \varepsilon_{ibct}. \tag{1}$$

At the second level,

$$\beta_{lbct} = \gamma_{lct} + u_{lcjt} Z_{[j]bc} + \varepsilon_{lbct}, \tag{2}$$

$$\beta_{2bct} = \gamma_{2ct} + u_{2cjt} Z_{fj|bc} + \varepsilon_{2bct}, \tag{3}$$

$$\beta_{3bct} = \gamma_{3ct} + u_{3cjt} Z_{fj|bc} + \varepsilon_{3bct}, \tag{4}$$

$$\beta_{4bct} = \gamma_{4ct} + u_{4cit} Z_{fi]bc} + \varepsilon_{4bct}, \tag{5}$$

$$\beta_{5bct} = \gamma_{5ct} + u_{5cjt} Z_{[j]bc} + \varepsilon_{5bct}, \tag{6}$$

$$\beta_{6bct} = \gamma_{6ct} + u_{6cjt} Z_{fj|bc} + \varepsilon_{6bct}, \tag{7}$$

at the third level,

$$\gamma_{lct} = \gamma_{lt} + u_{lt} Country_Trust_c + u_{2jt} C_{[j]c} + \varepsilon_{lct},$$
(8)

$$\gamma_{2ct} = \gamma_{2t} + u_{2t} Country_Trust_c + \varepsilon_{2ct}, \tag{9}$$

$$\gamma_{3ct} = \gamma_{3t} + u_{3t} Country_Trust_c + \varepsilon_{3ct}, \tag{10}$$

$$\gamma_{4ct} = \gamma_{4t} + u_{4t} Country_Trust_c + \varepsilon_{4ct}, \tag{11}$$

$$\gamma_{5ct} = \gamma_{5t} + u_{5t} Country_Trust_c + \varepsilon_{5ct}, \tag{12}$$

$$\gamma_{ct} = \gamma_{ct} + u_{6t} Country_Trust_c + \varepsilon_{6ct}, \tag{13}$$

WSPI_{ibct} denotes customer i's willingness to share a specific type (t) of personal information with a retailer. Specifically, in the first set of analyses, we examined two categories of personal information: WSPI of both higher and lower sensitivity with a retailer (hence, t ranges from 1 to 2 in which t=1 denotes "higher sensitive data" and t=2 denotes "lower sensitive data"). In a subsequent analysis, the different information types were explored further (hence, t ranges from 1 to 7 in which t=1 denotes "identification data," t=2 denotes "medical data," t=3 denotes "financial data," t=4 denotes "locational data," t=5 denotes "demographic data," t=6 denotes "lifestyle data," and t= 7 denotes "media usage data"). $X_{\{j\}|bc}$ is a vector of five (j=5) control variables at the individual customer level (age, gender, past privacy violations, length of relationship, and visit frequency), while $Z_{\{j\}bc}$ is a vector of six (j=6) product categories. These categories include men and women apparel, children and teenager apparel, luxury goods, pharmaceuticals, grocery, home décor and DIY goods, and consumer electronics. Note that the product category home décor and DIY goods serves as a reference category. $C_{\{j\}c}$ is a vector of four (j=4) control variables taken into account at the country level and includes Hofstede's cultural values and data-protection level classification.

PCs_{ibc} denotes the customer's PCs; Personnel_Trust_{ibc} and PCs× Personnel_Trust_{ibc} reflect personnel-trust's direct and indirect effect on WSPI; Retailer_Trust_{ibc} and PCs× Retailer_Trust_{ibc} reflect the direct and indirect effect of retailer-trust on WSPI; ϵ_{ibct} are the error terms with the intercorrelation ρ .

Testing the Impact of Country-Trust and Product Category: Random Coefficients Analysis The parameter β_{1bct} is the random intercept (hereafter referred to as "link a"). The specification of a random intercept (β_{1bct}) allows different retail brands (at level 2) and countries (at level 3) to have different regression intercepts, thereby accounting for unobserved heterogeneity and decreasing the potential endogeneity problems that omitted variables usually cause (Germann, Ebbes and Grewal 2015). The parameters β_{2bct} , β_{3bct} , β_{4bct} , β_{5bct} , and β_{6bct} are the random slopes. In a similar vein, the random slopes allow PCs to influence WSPI (β_{2bct} ; hereafter referred to as "link b"), personnel-trust's influence on WSPI (β_{3bct} ; hereafter referred to as "link c"), the influence of retailer-trust on WSPI (β_{4bct} ; hereafter referred to as "link d"), the influence of PCs x personneltrust on WSPI (β_{5bct}; hereafter referred to as "link e"), and the influence of PCs x retailer-trust on WSPI (β_{6bct} ; hereafter referred to as "link f") to diverge from the population average at both the retail brand (b, or level 2) and country (c, or level 3) levels. In other words, each retail brand within a specific country (i.e., level 2) and each country (i.e., level 3) are allowed to have their own effects on the WSPI, which could deviate from the population-averaged parameter estimates. Specifically, the impact of product categories and country-trust on the estimated random effects are respectively explored at the second (Equations 2, 3 4, 5, 6, and 7) and third levels (Equations 8, 9, 10, 11, 12, and 13).

Estimation

We estimated the Bayesian multilevel moderation models using the Markov chain Monte Carlo (MCMC) techniques. Yuan and MacKinnon (2009) mention that, unlike conventional frequentist

analysis, the Bayesian approach does not impose restrictive normality assumptions on estimates' sampling distributions, which makes statistical inference straightforward and exact. In addition, Gelman and Hill (2006) maintain that the Bayesian estimation provides a more natural and simpler analysis in multilevel models. Furthermore, modelling the multilevel data in our research required Bayesian estimation, since models with ML estimation do not converge well (see the Robustness Checks section below). In line with Yuan and MacKinnon (2009, p. 302), we used Bayesian inference as an ideal approach to the complex multilevel analyses outlined in the aforementioned equations.

We ran three independent MCMC chains with different starting points (as suggested by Gelman and Rubin 1992) for our analyses and 60,000 iterations each, of which the first half is considered the "burn-in" phase and the remaining half is used to estimate the parameters' posterior distribution, resulting in a distribution based on 90,000 points. As recommended in the literature (Asparouhov and Muthén 2010), and following the approach of Keiningham Timothy et al. (2018) and Larivière et al. (2016), we used the Inverse-Wishart for the error covariance matrix IW(0, -p-1) and the normal distribution for the remaining priors N(0, infinity). Next, we assessed the Gelman-Rubin convergence statistic R and examined the autocorrelation plots and the trace plots of the parameter estimates' residual variance. This investigation provided evidence of the MCMC algorithm's convergence. Specifically, given the last 30,000 iterations (used to estimate the parameters), the largest value of the Gelman-Rubin convergence statistic R ranged between 1.013 and 1.089 (note that Yuan and MacKinnon (2009) have suggested that a value of R close to 1 [the highest cut-off being 1.2] is an indication of reasonable convergence).

Finally, we ran several robustness checks, whose results are reported in the web appendix C. Specifically, we ran different models, starting with a simple model based on Equation 1 only and fixed effects, followed by adding more complexity by including moderators and random effects at levels 2 and 3. Across the models, the results showed that we obtain similar findings regarding the

focal effects (expressed in the hypotheses) and that the Bayesian estimation was preferred for model convergence and for performance.

FINDINGS

Measurement Model

In order to assess the scales' psychometric measurement properties, we undertook a confirmatory factor analysis (CFA) that, in line with prior literature, modeled PCs as a second-order latent variable (Smith, Milberg and Burke 1996). Similar factor loadings were obtained for all the level 1 latent variables when comparing the single level factor loadings with the multilevel CFA. The CFA indicated a good model fit (GFI = 0.917, TLI = 0.949, CFI = 0.955, and the RMSEA = 0.055, sRMR=0.055).

<Insert Table 2 about here>

All the standardized factor loadings (Table 2) were larger than the cut-off value (> 0.514) and significant (p < 0.000). We checked the measurement model several times. We first assessed the internal consistency by using Cronbach's alpha. As shown in Table 2, Cronbach's alpha scores exceed the minimum suggested level of 0.7 for internal consistency (Lin and Huang 2008), with the exception of willingness to provide higher sensitive data. Second, we checked for convergent validity by using the composite reliability (CR) and the average variance extracted (AVE) values. The CR values were no less than 0.7 and the AVE above 0.5 (Table 2), suggesting that the study's convergent validity is acceptable (Zhang, Cheung and Lee 2014). The only issue is the AVE of the willingness to share higher sensitive information, which doesn't reach the cut off value. A key issue was to test that the instruments used to measure our model's relevant constructs are a cross-national invariant in each of the countries, because conclusions based on this scale could be erroneous if a measure lacks invariance (Steenkamp and Baumgartner 1998). Web appendix B shows the details of the measurement invariance check.

<Insert Table 3 about here>

The Direct Impact of Personnel-Trust on the WSPI (Testing H_1)

The first hypothesis postulates that personnel-trust is positively related to WSPI. Table 3 provides strong evidence that personnel-trust enhances customers' WSPI with a retailer, since all types of data have significant and positive parameter estimates (link c, β_{3bct}), thereby supporting H_1 . In addition, we observe that the impact of personnel-trust is significantly (see web appendix D for the p-values of different data dependents) higher regarding higher sensitive data ($\beta_{3bc_all_higher_sensitive_data} = 0.103$) than for lower sensitive data ($\beta_{3bc_all_lower_sensitive_data} = 0.050$). The personnel-trust effect size differs as a function of the information type (see web appendix C).

The Direct Impact of Retailer-Trust on WSPI with a Retailer (Testing H_2)

The second hypothesis postulates that retailer-trust is positively related to WSPI. Table 3 reveals that retailer-trust has a positive effect on customers' WSPI, since all types of data have significant and positive parameter estimates (link d, β_{4bct}), thereby supporting H₂.

Interestingly, we also observe that the impact of retailer-trust is significantly (p-value <0.01; see web appendix D) less in respect of higher sensitive data ($\beta_{4bc_all_higher_sensitive_data} = 0.136$) than lower sensitive information ($\beta_{4bc_all_lower_sensitive_data} = 0.189$). The retailer-trust effect size differs as a function of the information type (see web appendix D).

The Moderating Impact of Personnel-Trust (H₃)

The third hypothesis postulates that personnel-trust moderates the negative relationship between PCs and WSPI, such that high personnel-trust mitigates this relationship. Table 3 reveals that identification data only have a significant moderating effect ($\beta_{5bc_identification_data} = 0.025$), whereas no significant moderating effects are found for all other types of data sharing. As depicted in Figure 2, low levels of PCs (in contrast to high levels of PCs) are associated with a higher willingness to share identification data, while higher levels of personnel-trust (dashed line) are also associated with a higher willingness to share identification data with a retailer, such that the highest levels of willingness to share identification data are observed when PCs are low and trust

in retail personnel is high. A similar, but slightly stronger, moderating influence is found in situations in which PCs are high. Consequently, H₃ is supported in respect of identification data, whereas no such influence was observed in respect of all other data types.

<Insert Figure 2 about here>

The Moderating Impact of Retailer-trust (Testing H₄)

The fourth hypothesis postulates that retailer-trust moderates the negative relationship between PCs and WSPI, such that high retailer-trust mitigates this relationship. Table 3 reveals that all of the lower sensitive dependents' moderating effects are significant ($\beta_{6bc_demographic_data} = -0.053$; $\beta_{6bc_lifestyle_data} = -0.042$; $\beta_{6bc_media_usage_data} = -0.045$), whereas the higher sensitive dependents' only significant effects are observed in respect of identification ($\beta_{6bc identification data} = -0.036$) and financial ($\beta_{6bc_financial_data} = 0.057$) data. As depicted in panel A of Figure 3, low levels of PCs (in contrast with high levels of PCs) are associated with a higher willingness to share identification data, while higher levels of retailer-trust (dashed line) are associated with a higher willingness to share identification data with a retailer. A similar, but slightly weaker moderating influence, is found in situations in which consumers' PCs are high. With respect to sharing financial data, Panel B of Figure 3 reveals that customers are most likely to share financial data with a retailer if their PCs are low, regardless of their level of retailer-trust. In contrast, when PCs are high, higher levels of retailer-trust are likely to mitigate PCs' negative impact on consumers' willingness to share financial data. With respect to both demographic and media usage data, Panels C and E reveal that higher levels of retailer-trust are associated with a higher willingness to share both demographic (Panel C) and media usage (Panel E) data, irrespective of consumers' PCs' level (i.e., a flat dashed line). In contrast, when retailer-trust is low (solid line), individuals with high PCs tend to be more likely to share their demographic and media usage data than in situations in which their PCs are low. This effect is small, but nevertheless significant, and in line with PCs' positive parameter estimate ($\beta_{2bct\ demographic\ data} = 0.017$; $\beta_{2bct\ media\ usage\ data} = 0.062$) regarding willingness to share

demographic and media usage data. Finally, Panel D of Figure 3 reveals that high levels of retailer-trust are associated with greater willingness to disclose lifestyle data with a retailer, especially when consumers' PCs are low. Consequently, H₄ is only supported for consumers' identification, financial, and lifestyle data, since we found no effects regarding medical and locational data or contrary ones (we observed PCs' positive impact) on demographic and media usage.

<Insert Figure 3 about here>

The Moderating Impact of Country-Trust (Testing H_5 , H_6 , H_7 , and H_8) and of Product Categories

The results presented in Table 3 also provide the parameter estimates of the random slopes analysis. Specifically, the impact of country-trust combined with that of different product categories on the estimated random effects (cf. *link a, link b, link c, link d, link e* and *link f*) is presented in Panel 2 of Table 3. These findings allow us to test the hypotheses linked to country-trust's moderating impact on WSPI with a retailer.

The fifth hypothesis postulates that country-trust moderates the positive relationship between personnel-trust and WSPI (i.e., link c), such that high country-trust enhances this relationship. With respect to H_5 , we see a positive, significant influence of country-trust on both the willingness to share information of higher ($u_3_{all_higher_sensitive_data} = 0.031$) and lower ($u_3_{all_lower_sensitive_data} = 0.027$) sensitivity with a retailer. Interestingly, we observe that these significant effects only apply to locational ($u_3_{locational_data} = 0.026$) and demographic ($u_3_{all_higher_sensitive_data} = 0.018$) data. Consequently, H_5 is supported in respect of locational and demographic data.

With respect to the remaining hypotheses linked to the moderating influence of country-trust on $link\ d\ (H_6)$, $link\ e\ (H_7)$, and $link\ f\ (H_8)$, and in line with the aforementioned reasoning, Panel B in Table 3 reveals that H_6 is only supported in respect of identification and financial data. This is due to country-trust's positive, significant effect on the relationship between retailer-trust and

willingness to disclose identification ($u_{4_identification_data} = 0.061$), as well as on financial data ($u_{4_inncial_data} = 0.037$). H₇ is not supported, since country-trust has no positive, significant effects on any of the data-sharing dependents; H₈ is only supported in respect of identification data, since country-trust has a positive, significant effect on the moderating influence of retailer-trust on the relationship between PCs and willingness to disclose identification data ($u_{6_identification_data} = 0.033$).

The Impact of Control Variables

Our findings reveal that past privacy violations exert a strong negative influence, since they lessen customers' willingness to share all types of data with a retailer. Higher visit frequencies are associated with higher tendencies to share all types of data with a retailer, while the length of the customer relationship is found to have a positive effect on customers' willingness to share financial, locational, demographic, and lifestyle data. In addition, older customers are less inclined to share data with a retailer, since the impact of age has been found to have a significant, negative influence on all types of data under investigation in this study, with the exception of medical data, in respect of which we could not find that age has a significant effect. With respect to gender, the findings reveal that men are more likely to share identification, financial, locational, demographic, and lifestyle data than women, but that women are more likely to share media usage data. With respect to product categories, the findings indicate that customers are more inclined to share data with retailers of luxury brands, and less likely to share their data with grocery stores. Our results also take the impact of country differences on willingness to share data with a retailer into account. The findings reveal that higher levels of Hofstede's uncertainty avoidance are associated with a lower willingness to share identification, financial, locational, and lifestyle data with a retailer. Finally, a country's higher data protection level is also associated with a higher willingness to share locational data with a retailer.

Post-hoc analysis on trust effect size across contexts

The last aim of our analysis was to see if a taxonomy of retail contexts, based on trust's different effect sizes, could be identified (Wang et al. 2017). To this end, we ran the level 1 model on each context in our database (equation 1). A context was identified by combining countries, product categories, and information types in our sample. This resulted in the analysis of 686 contexts in our study.

The next step consisted of employing k-means cluster analysis (Hair et al. 1998; Milligan 1980). Table 5 illustrates the effect sizes' cluster means, which was the final assignment of cases into clusters, resulting in three clusters of $n_1 = 248$ (36% of the sample), $n_2 = 235$ (34% of the sample), and $n_3 = 203$ (30% of the sample). The ANOVA indicates significant mean differences across the three clusters in respect of all the effect sizes, with the exception of the interaction between PCs and retailer-trust. This finding implies that the moderating effect of retailer-trust doesn't change in terms of magnitude in the three clusters. Further, Tukey's HSD post hoc tests shows differences between specific cluster means in respect of the direct effect sizes of the PCs, personnel- and retailer-trust, as well as the interaction between PCs and personnel-trust.

PCs' strong negative effect on WSPI characterizes Cluster 1, while personnel- and retailer-trust have a similar direct and indirect effect (see Table 5); we therefore labelled this cluster "PCs relevant contexts." Retailer-trust's strong direct impact on WSPI, as well as PCs' and personnel-trust's very low direct effect characterize Cluster 2, while trust's indirect effect is similar in the two types of trust; we labelled this "retailer-trust relevant contexts." Finally, personnel-trust's strong direct and indirect impact on WSPI, PC's medium negative impact, and retailers' low direct impact characterize Cluster 3; the interaction of the latter in this cluster is the same as in the other two clusters, as the ANOVA is not significant; we labelled this "personnel-trust relevant contexts."

<Insert Table 5 about here>

The difference between the clusters regarding personnel- and retailer-trusts' effect on WSPI is confirmed in respect of all the types of information considered in our study, (see Figure 4).

We tried to identify which contexts correspond to each cluster by means of (1) the type of data sharing, (2) country differences, and (3) product category differences. Cluster 1 (PCs' relevant contexts) is linked to financial and location information types, mainly in France, Argentina, South Africa, and Mexico and to the man and women apparel and to the home décor and DIY goods categories. Cluster 2 (retailer-trust relevant contexts) is mainly linked to identification and media usage data in the US, the UK, Japan, and China and to consumer electronics as a product category. Finally, Cluster 3 (personnel-trust relevant contexts) is mainly linked to lifestyle data in Brazil, Colombia, and Italy, and to the luxury goods category.

These cluster descriptions seem to contradict well-established classifications in the literature. For examples, countries considered traditionally "similar," mainly appear in the different clusters. This becomes more evident if we consider that neither the Hofstede dimensions, nor the country-trust explain why a context belongs to a cluster. The same applies to the information types, as no meaningful patterns can be discerned when trying to profile the clusters based on the classification of higher/lower sensitivity information types. Furthermore, some countries' (Canada, Spain, and Australia) product categories (children and teenager apparel, grocery, and pharmaceuticals) and information types (medical and demographic) cannot be clearly attributed to a cluster. This indicates that the context' variety is so complex that none of the established classifications related to privacy can parameterize a context simply. Our cluster results are therefore helpful for managers in that retailers can refer their specific context to identify in which type of trust (personnel- or retailer-trust, or both) they should invest more to improve their relationships with their customers. This confirms the need for a contextual view of privacy in retail. How these results could benefit retailers will be discussed in the next section.

<Insert Figure 4 about here>

DISCUSSION

Our research drew on contextual integrity theory of privacy as the overarching theoretical framework to develop the multilevel conceptual model with which we examined the context-specific role of micro- and macro-level trusts in shaping consumers' WSPI with retailers. In general, our findings supported context integrity theory's suggestion that consumers' privacy intentions are context-dependent, and confirmed the importance of taking a multilevel approach to examining privacy intentions. As summarized in Table 4, our study confirmed that trust plays an important role in influencing WSPI. At the micro-level, trust (e.g., retailer- and personnel-trust) is directly and indirectly positively related to WSPI by attenuating PCs' negative impact on it. While the direct effects of retailer- and personnel-trust hold for all types of information, trust's indirect effect at the micro- and macro-levels was found to be context-dependent and to vary across information types.

Interestingly, PCs' effect on WSPI was highly unstable across different contexts, which might be why we couldn't find full support for our H₃, H₄, H₇, and H₈ - the hypotheses related to the PCs-WSPI link. In particular, PCs were found to be positively rather than negatively related to willingness to share demographic and media usage data; which is in line with the privacy paradox previously observed in the literature (Dienlin and Trepte 2015; Norberg, Horne and Horne 2007). Moreover, our model showed that the sum of the regression coefficients⁵ of retailer- and personnel-trust's direct effects exceeded the regression coefficient of PCs' direct effect for all types of information, with the exception of financial data. This finding suggests that trust might directly overwrite PCs' negative impact—if any—on consumers' intentions to disclose almost all types of information. In respect of financial data, retailer-trust was reported to have both a significant direct and an indirect effect on WSPI. This suggests that trust promotes sharing financial data directly with retailers, while simultaneously alleviating the negative impact of

⁵ Note that PCs, retailer-trust and personnel-trust were all measured with the same seven-point scale anchored by "1= strongly disagree" and "7= completely agree", such that the regression coefficients can be compared.

customers' PCs. In a similar vein, our cluster results showed that clusters 2 (retailer-trust relevant contexts) and 3 (personnel-trust relevant contexts) were contexts in which PCs only had a small effect on WSPI and the two clusters combined represented 64% of the 686 analyzed contexts. In cluster 1 (PCs relevant contexts), in which PCs' effect is strong, PCs' and trust's relative effect sizes (see Table 5) suggest that the combined effect of personnel- and retailer-trust (including their direct and moderating effects) outweighs PCs' negative impact on WSPI. All these results corroborate the contextual integrity theory's argument that the reliance on general PCs—an individual disposition variable—to understand privacy behaviors is flawed.

Our results also reveal that the conventional categorization of information types into higher vs. lower sensitivity information does not help explain how different contextual forces interact to shape consumers' privacy intentions within specific contexts. We concur with previous privacy research that consumers' perceptions of information sensitivity are highly contextual—a type of information could be perceived as highly sensitive in one context, but not sensitive in another (Milne et al. 2016; Markos, Milne and Peltier 2017; Markos, Labrecque and Milne 2018). This confirms the contextual integrity theory argument that a general one-size-fits-all categorization of information types according to degrees of sensitivity is of little use to researchers and practitioners, since they fail to capture the privacy decision context's nuances, and could potentially lead to ill-informed privacy policies and practices (Martin and Nissenbaum 2016).

Theoretical implications

Our study drew on contextual integrity theory to examine how the multilevel context conditions privacy disclosure intentions in retailing. This research makes several theoretical contributions. First, our study contributes to the retail privacy research by introducing the contextual view that has to date been neglected, and by considering the context's different levels. In this way, we provide a context-dependent and nuanced understanding of consumers' WSPI, thus supporting retailers' privacy policies.

Second, our study adds to the contextual integrity theory by providing empirical support for its development. In particular, by exploring a multitude of retail contexts (all together 686), our work is one of the first to provide large scale empirical support for contextual integrity theory's suggestions that privacy can only be understood properly within its specific contexts (Martin and Nissenbaum 2016; Nissenbaum 2011).

Third, we extend literature on trust and privacy by focusing on the roles that different types of trust (i.e., personnel-, retailer-, and country-trust) play in privacy decisions, and by pointing out the under-investigated interaction between trust and PCs. In particular, our work answers the call by Smith, Dinev and Xu (2011) and Bélanger and Crossler (2011) for more multilevel empirical research on privacy. Our multilevel modelling reflects the multilevel nature of trust and sheds light on the dynamic mechanism through which trusts at the micro- and macro-levels work in tandem to influence individuals' privacy decisions. As such, our study also adds to the growing body of research on multilevel trust (Rousseau 2003; Fulmer and Gelfand 2012; Wang and Gordon 2011) within the retailing context.

Finally, our results corroborate recent criticisms of the overreliance on PCs to understand privacy (Martin 2016; Nissenbaum 2011; Martin 2020) by demonstrating that PCs' influence is highly conditioned by the contextual elements of a privacy decision, such as the type of information to share, with whom, and the relationships between the parties involved in the information sharing.

Managerial Implications

Our results show that trust's relevance at different levels is important for information disclosure to retailers. The first managerial implication of our study is that a trust strategy should be considered a good alternative to (or in combination with) more traditional PCs' containing/reducing strategy to obtain customers' data. Our model showed both retailer- and personnel-trust's key role in mitigating PCs' direct effect on WSPI by indicating that retailers aiming to collect customers' data need to have a stronger trust strategy.

The second relevant implication is that there is no unique recipe for managing trust. We investigated micro- and macro-contexts to demonstrate the different trustee interfaces' variable roles. The same retail chain, operating in different contexts, might need a privacy strategy based on the required information type, country, and product category. To properly outline their strategy, retailers should first of all define the information type they need, and then define each context in which they operate in terms of the country and product category. These data allow retailers to position the specific company context in one of the three identified clusters, providing them with a better understanding of retailer- and/or personnel-trust's role. This will subsequently allow them to define their managerial priorities. The results of our post-hoc cluster analysis therefore provide retailers with a useful instrument to understand which type of micro-level trust (personnel- or retailer-trust or both) they should prioritize when managing their relationship with consumers. For a practical example of how to apply it, see our web appendix E.

Furthermore, our research underlines personnel-trust's key role in many contexts (in clusters 1 and 3, and covering 66% of the context we examined). This implies that retailers should include their personnel in their privacy strategies. For instance, employees could be trained to understand customers' PCs, and to alleviate their effect by building customers' trust. In such situations, it is essential to design appropriate incentive mechanisms to support sales staff's role in increasing WSPI. According to this logic, online retailers specifically should invest in developing a "human touch" in respect of their customers, which some are already doing, for example, by means of their "personal shopper" or "home delivery by the concierge" services. These investments should be carefully evaluated according to the different contexts in which the retailers operate and be developed as prioritized local strategies in the contexts (indicated in our cluster 3), in which personnel-trust is the most relevant.

Our data also reveal that the frequency with which customers visit retailers is associated with higher willingness to disclose all types of information. Retailers should therefore invest in promoting activities that can increase customers' visit frequency. The retail personnel can also play a key role in this regard by building trustworthy relationships with customers.

Finally, retail managers should be aware that in some retail settings it is more difficult and challenging to promote customers' information sharing. Our results point out that customers are more inclined to share data with luxury retailers than with grocery ones. This implies that grocery retail managers should put extra emphasis on and effort in fostering trust with their customers to increase willingly information sharing.

Limitations and Future Research

This research has limitations that future research could address. First, our conceptualization of context is not exhaustive, since we based it on the country, information type, and product categories. Future studies could investigate other variables that might provide additional insights into the multi-faceted privacy-related context, such as retailers' pricing and promotion policies, retail concentration, and competitive intensity.

Second, risk is a key variable linked to PCs (Dinev and Hart 2006; Kehr et al. 2015; Wang, Duong and Chen 2016). Although we considered it implicitly within the definition of trust (based on vulnerability), we did not measure it explicitly. Future studies could focus on the perceived risk of data disclosure to examine how this variable interacts with the others.

Third, this study is cross-sectional. Future research could consider a longitudinal analysis that might reveal how the observed relationships evolve in keeping with the customers' lifecycle evolution, changes in retailers' privacy policies, and regulatory evolutions.

Finally, we focused on retailing in general, without distinguishing between online and offline ones, since this differentiation makes less sense in the omnichannel era in which retailers are investing in increasing the convergence of the shopping experience in these two channels. This convergence is in progress, so there might be differences in retailers' omnichannel strategy's

advancement, which could impact customer disclosure choices. Future studies should include retail companies' omnichannel advancement as another intervening variable.

CONCLUSIONS

The nexus between privacy concerns and information disclosure behaviors is more complex than a mere negative relationship. Drawing on the contextual integrity theory of privacy, we modelled privacy decisions in retailing's complex context as the multilevel, trusting surroundings of an individual, ranging from trust in retail personnel and in the retailer at the micro-level of analysis to country-trust at the macro-level. Our Bayesian multilevel analysis reveals that the interplay between trusts, privacy concerns, and information type shapes consumers' information disclosure intentions and that the context plays a central role in influencing this interplay.

REFERENCES

- Aguinis, Herman and Ryan Gottfredson (2010). "Best-Practice Recommendations for Estimating Interaction Effects Using Moderated Multiple Regression." *Journal of Organizational Behavior* 31, 776-86.
- Aguirre, Elizabeth, Dominik Mahr, Dhruv Grewal, Ko de Ruyter, and Martin Wetzels (2015). "Unraveling the Personalization Paradox: The Effect of Information Collection and Trust-Building Strategies on Online Advertisement Effectiveness." *Journal of Retailing* 91 (1), 34-49.
- Aiken, K. Damon and David M. Boush (2006). "Trustmarks, Objective-Source Ratings, and Implied Investments in Advertising: Investigating Online Trust and the Context-Specific Nature of Internet Signals." *Journal of the Academy of Marketing Science* 34 (3), 308.
- Alashoor, Tawfiq, Sehee Han, and Rhoda Joseph (2017). "Familiarity with Big Data, Privacy Concerns, and Self-Disclosure Accuracy in Social Networking Websites: An Apco Model." *Communications of the Association for Information Systems* 41.
- Anderson, Catherine L. and Ritu Agarwal (2011). "The Digitization of Healthcare: Boundary Risks, Emotion, and Consumer Willingness to Disclose Personal Health Information." *Information Systems Research* 22 (3), 469-90.
- Anderson, James C. and James A. Narus (1990). "A Model of Distributor Firm and Manufacturer Firm Working Partnerships." *Journal of Marketing* 54 (1), 42-58.
- Asparouhov, T. and B. Muthén (2010). "Bayesian Analysis Using Mplus: Technical Implementation (Technical Appendix)." in: Muthén & Muthén, Los Angeles, CA.
- Bansal, G., F. Zahedi, and D. Gefen (2015). "The Role of Privacy Assurance Mechanisms in Building Trust and the Moderating Role of Privacy Concern." *European Journal of Information Systems* 24 (6), 624-44.

- Bansal, Gaurav, Fatemeh "Mariam" Zahedi, and David Gefen (2010). "The Impact of Personal Dispositions on Information Sensitivity, Privacy Concern and Trust in Disclosing Health Information Online." *Decision Support Systems* 49 (2), 138-50.
- Bansal, Gaurav, Fatemeh Mariam Zahedi, and David Gefen (2016). "Do Context and Personality Matter? Trust and Privacy Concerns in Disclosing Private Information Online." *Information & Management* 53 (1), 1-21.
- Baruh, Lemi, Ekin Secinti, and Zeynep Cemalcilar (2017). "Online Privacy Concerns and Privacy Management: A Meta-Analytical Review." *Journal of Communication* 67 (1), 26-53.
- Beatty, Sharon E., Morris Mayer, James E. Coleman, Kristy Ellis Reynolds, and Jungki Lee (1996). "Customer-Sales Associate Retail Relationships." *Journal of Retailing* 72 (3), 223-47.
- Bélanger, France and Robert E. Crossler (2011). "Privacy in the Digital Age: A Review of Information Privacy Research in Information Systems." *MIS Quarterly* 35 (4), 1017-A36.
- Bell, David R., Santiago Gallino, and Antonio Moreno (2018). "The Store Is Dead -- Long Live the Store." *MIT Sloan Management Review* 59 (3), 59-66.
- Bleier, Alexander and Maik Eisenbeiss (2015). "The Importance of Trust for Personalized Online Advertising." *Journal of Retailing* 91 (3), 390-409.
- Bliese, Paul D. and Paul J. Hanges (2004). "Being Both Too Liberal and Too Conservative: The Perils of Treating Grouped Data as Though They Were Independent." *Organizational Research Methods* 7 (4), 400-17.
- Bowie, Norman and Karim Jamal (2006). "Privacy Rights on the Internet: Self-Regulation or Government Regulation?" *Business Ethics Quarterly* 16, 323-42.
- Chellappa, Ramnath and Raymond Sin (2005). "Personalization Versus Privacy: An Empirical Examination of the Online Consumer's Dilemma." *Information Technology and Management* 6, 181-202.
- Cho, Jinsook (2006). "The Mechanism of Trust and Distrust Formation and Their Relational Outcomes." *Journal of Retailing* 82 (1), 25-35.
- Choi, Kilchan and Michael Seltzer (2010). "Modeling Heterogeneity in Relationships between Initial Status and Rates of Change: Treating Latent Variable Regression Coefficients as Random Coefficients in a Three-Level Hierarchical Model." *Journal of Educational and Behavioral Statistics* 35 (1), 54-91.
- Dienlin, Tobias and Sabine Trepte (2015). "Is the Privacy Paradox a Relic of the Past? An in-Depth Analysis of Privacy Attitudes and Privacy Behaviors." *European Journal of Social Psychology* 45 (3), 285-97.
- Diney, Tamara and Paul Hart (2006). "An Extended Privacy Calculus Model for E-Commerce Transactions." *Information Systems Research* 17 (1), 61-80.
- --- (2004). "Internet Privacy Concerns and Their Antecedents Measurement Validity and a Regression Model." *Behaviour & Information Technology* 23 (6), 413-22.
- Fuglsang, Lars and Søren Jagd (2015). "Making Sense of Institutional Trust in Organizations: Bridging Institutional Context and Trust." *Organization* 22 (1), 23-39.
- Fulmer, C. Ashley and Michele J. Gelfand (2012). "At What Level (and in Whom) We Trust:Trust across Multiple Organizational Levels." *Journal of Management* 38 (4), 1167-230.
- Gao, Fei and Xuanming Su (2017). "Omnichannel Retail Operations with Buy-Online-and-Pick-up-in-Store." *Management Science* 63 (8), 2478-92.
- Gefen, D. and P. A. Pavlou (2012). "The Boundaries of Trust and Risk: The Quadratic Moderating Role of Institutional Structures." *Information Systems Research* 23 (3), 940-59.
- Gefen, David, Elena Karahanna, and Detmar W. Straub (2003). "Trust and Tam in Online Shopping: An Integrated Model." *MIS Quarterly* 27 (1), 51-90.
- Gelman, Andrew and Jennifer Hill (2006). *Data Analysis Using Regression and Multilevel/Hierarchical Models*. Cambridge: Cambridge University Press.

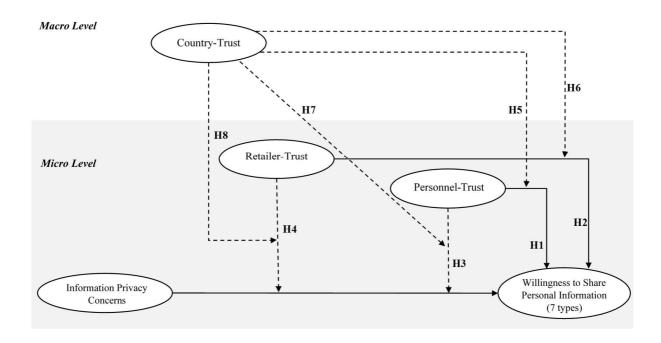
- Gelman, Andrew and Donald B. Rubin (1992). "Inference from Iterative Simulation Using Multiple Sequences." *Statist. Sci.* 7 (4), 457-72.
- Gerber, Nina, Paul Gerber, and Melanie Volkamer (2018). "Explaining the Privacy Paradox: A Systematic Review of Literature Investigating Privacy Attitude and Behavior." *Computers & Security* 77, 226-61.
- Germann, Frank, Peter Ebbes, and Rajdeep Grewal (2015). "The Chief Marketing Officer Matters!" *Journal of Marketing* 79, 1-22.
- Grayson, K., D. Johnson, and D. F. R. Chen (2008). "Is Firm Trust Essential in a Trusted Environment? How Trust in the Business Context Influences Customers." *Journal of Marketing Research* 45 (2), 241-56.
- Guenzi, Paolo, Michael Johnson, and Sandro Castaldo (2009). "A Comprehensive Model of Customer Trust in Two Retail Stores." *Journal of Service Management* 20, 290-316.
- Hair, Joseph F. Jr., Rolph E. Anderson, Ronald L. Tatham, and William C. Black (1998). *Multivariate Data Analysis*. Upper Saddle River, NJ Prentice Hall.
- Hansen, T. (2012). "The Moderating Influence of Broad-Scope Trust on Customer-Seller Relationships." *Psychology & Marketing* 29 (5), 350-64.
- Heide, Jan B. and George John (1992). "Do Norms Matter in Marketing Relationships?" *Journal of Marketing* 56 (2), 32-44.
- Hult, Tomas, David J Ketchen, David Griffith, Carol Finnegan, Tracy Gonzalez-Padron, Nukhet Harmancioglu, Ying Huang, Mehmet Talay, and S. Cavusgil (2008). "Data Equivalence in Cross-Cultural International Business Research: Assessment and Guidelines." *Journal of International Business Studies* 39, 1027-44.
- Iacobucci, Dawn and Amy Ostrom (1996). "Commercial and Interpersonal Relationships; Using the Structure of Interpersonal Relationships to Understand Individual-to-Individual, Individual-to-Firm, and Firm-to-Firm Relationships in Commerce." *International Journal of Research in Marketing* 13, 53-72.
- Inman, J. Jeffrey and Hristina Nikolova (2017). "Shopper-Facing Retail Technology: A Retailer Adoption Decision Framework Incorporating Shopper Attitudes and Privacy Concerns." *Journal of Retailing* 93 (1), 7-28.
- Joinson, Adam, Ulf-Dietrich Reips, Tom Buchanan, and Carina Paine Schofield (2010). "Privacy, Trust, and Self-Disclosure Online." *Human*, ÄìComputer Interaction 25, 1-24.
- Kehr, Flavius, Tobias Kowatsch, Daniel Wentzel, and Elgar Fleisch (2015). "Blissfully Ignorant: The Effects of General Privacy Concerns, General Institutional Trust, and Affect in the Privacy Calculus." *Information Systems Journal* 25 (6), 607-35.
- Keiningham Timothy, Lee, T. Rust Roland, Bart Lariviere, Lerzan Aksoy, and Luke Williams (2018). "A Roadmap for Driving Customer Word-of-Mouth." *Journal of Service Management* 29 (1), 2-38.
- Kim, Ahyoung and Eun-Young Lim (1999). "How Critical Is Back Translation in Cross-Cultural Adaptation of Attitude Measures?".
- Klein, Katherine J. and Steve W. J. Kozlowski (2000). "From Micro to Meso: Critical Steps in Conceptualizing and Conducting Multilevel Research." *Organizational Research Methods* 3 (3), 211-36.
- Kokolakis, Spyros (2017). "Privacy Attitudes and Privacy Behaviour: A Review of Current Research on the Privacy Paradox Phenomenon." *Computers & Security* 64, 122-34.
- Larivière, Bart, Timothy L. Keiningham, Lerzan Aksoy, Atakan Yalçin, Forrest V. Morgeson, and Sunil Mithas (2016). "Modeling Heterogeneity in the Satisfaction, Loyalty Intention, and Shareholder Value Linkage: A Cross-Industry Analysis at the Customer and Firm Levels." *Journal of Marketing Research* 53 (1), 91-109.

- Li, Yuan (2011). "Empirical Studies on Online Information Privacy Concerns: Literature Review and an Integrative Framework." *Communications of the Association for Information Systems* 28, 453-96.
- Lin, Tung-Ching and Chien-Chih Huang (2008). "Understanding Knowledge Management System Usage Antecedents: An Integration of Social Cognitive Theory and Task Technology Fit." *Information & Management* 45, 410-17.
- Lindell, Michael and David Whitney (2001). "Accounting for Common Method Variance in Cross-Sectional Research Design." *The Journal of applied psychology* 86, 114-21.
- Malhotra, Naresh K., S. Kim Sung, and James Agarwal (2004). "Internet Users' Information Privacy Concerns (Iuipc): The Construct, the Scale, and a Causal Model." *Information Systems Research* 15 (4), 336-55.
- Markos, Ereni, Lauren I. Labrecque, and George R. Milne (2018). "A New Information Lens: The Self-Concept and Exchange Context as a Means to Understand Information Sensitivity of Anonymous and Personal Identifying Information." *Journal of Interactive Marketing* 42, 46-62.
- Markos, Ereni, George R. Milne, and James W. Peltier (2017). "Information Sensitivity and Willingness to Provide Continua: A Comparative Privacy Study of the United States and Brazil." *Journal of Public Policy & Marketing* 36 (1), 79-96.
- Martin, K. (2018). "The Penalty for Privacy Violations: How Privacy Violations Impact Trust Online." *Journal of Business Research* 82, 103-16.
- Martin, Kelly D., Abhishek Borah, and Robert W. Palmatier (2017). "Data Privacy: Effects on Customer and Firm Performance." *Journal of Marketing* 81 (1), 36-58.
- Martin, Kelly and Patrick Murphy (2017). "The Role of Data Privacy in Marketing." *Journal of the Academy of Marketing Science* 45 (2), 135-55.
- Martin, Kirsten (2020). "Breaking the Privacy Paradox: The Value of Privacy and Associated Duty of Firms." *Business Ethics Quarterly* 30 (1), 65-96.
- --- (2019). "Privacy Governance for Institutional Trust (or Are Privacy Violations Akin to Insider Trading?)." *Washington University Law Review* 96 (6), 1367-408.
- --- (2016). "Understanding Privacy Online: Development of a Social Contract Approach to Privacy." *Journal of Business Ethics* 137 (3), 551-69.
- Martin, Kirsten and Helen Nissenbaum (2016). "Measuring Privacy: An Empirical Test Using Context to Expose Confounding Variables." *Columbia Science & Technology Law Review* 18, 176-218.
- Mayer, Roger C., James H. Davis, and F. David Schoorman (1995). "An Integrative Model of Organizational Trust." *The Academy of Management Review* 20 (3), 709-34.
- McCole, Patrick, Elaine Ramsey, and John Williams (2010). "Trust Considerations on Attitudes Towards Online Purchasing: The Moderating Effect of Privacy and Security Concerns." *Journal of Business Research* 63 (9/10), 1018-24.
- McEvily, Bill, Vincenzo Perrone, and Akbar Zaheer (2003). "Trust as an Organizing Principle." *Organization Science ORGAN SCI* 14, 91-103.
- McGrath, Hannah (2018). "Consumers Wary of Data-Sharing Despite Personalisation Trend."
- Migliore, Laura Ann (2011). "Relation between Big Five Personality Traits and Hofstede's Cultural Dimensions." *Cross Cultural Management: An International Journal* 18 (1), 38-54.
- Milligan, Glenn W. (1980). "An Examination of the Effect of Six Types of Error Perturbation on Fifteen Clustering Algorithms." *Psychometrika* 45 (3), 325-42.
- Milne, George, George Pettinico, Fatima Hajjat, and Ereni Markos (2016). "Information Sensitivity Typology: Mapping the Degree and Type of Risk Consumers Perceive in Personal Data Sharing." *Journal of Consumer Affairs*.
- Möllering, Guido (2006). Trust: Reason, Routine, Reflexivity. Oxford, UK: Elsevier.

- --- (2006). "Trust, Institutions, Agency: Towards a Neoinstitutional Theory of Trust." *Handbook of Trust Research*, 355-376 (2006).
- Morgan, Robert M. and Shelby D. Hunt (1994). "The Commitment-Trust Theory of Relationship Marketing." *Journal of Marketing* 58 (3), 20-38.
- Mothersbaugh, David L., William K. Foxx, Sharon E. Beatty, and Sijun Wang (2012). "Disclosure Antecedents in an Online Service Context: The Role of Sensitivity of Information." *Journal of Service Research* 15 (1), 76-98.
- Nederhof, Anton J. (1985). "Methods of Coping with Social Desirability Bias: A Review." *European Journal of Social Psychology* 15 (3), 263-80.
- Nissenbaum, Helen (2011). "A Contextual Approach to Privacy Online." Daedalus 140, 32-48.
- --- (2004). "Privacy as Contextual Integrity." Washington Law Review 79.
- --- (2010). *Privacy in Context: Technology, Policy, and the Integrity of Social Life.* the University of Chicago Press.
- --- (2018). "Respecting Context to Protect Privacy: Why Meaning Matters." *Science and Engineering Ethics* 24 (3), 831-52.
- Norberg, Patricia A., Daniel R. Horne, and David A. Horne (2007). "The Privacy Paradox: Personal Information Disclosure Intentions Versus Behaviors." *Journal of Consumer Affairs* 41 (1), 100-26.
- Palmatier, Robert and Kelly Martin (2019). *The Intelligent Marketer's Guide to Data Privacy: The Impact of Big Data on Customer Trust*. Palgrave Macmillan.
- Pavlou, Paul A. (2011). "State of the Information Privacy Literature: Where Are We Now and Where Should We Go?" *MIS Quarterly* 35 (4), 977-88.
- Podsakoff, Philip M., Scott B. MacKenzie, and Nathan P. Podsakoff (2012). "Sources of Method Bias in Social Science Research and Recommendations on How to Control It." *Annual Review of Psychology* 63 (1), 539-69.
- Podsakoff, Philip M., Scott MacKenzie, Jeong-Yeon Lee, and Nathan P. Podsakoff (2003). "Common Method Biases in Behavioral Research: A Critical Review of the Literature and Recommended Remedies." *The Journal of applied psychology* 88, 879-903.
- Premazzi, Katia, Sandro Castaldo, Monica Grosso, Pushkala Raman, Susan Brudvig, and Charles F. Hofacker (2010). "Customer Information Sharing with E-Vendors: The Roles of Incentives and Trust." *International Journal of Electronic Commerce* 14 (3), 63-91.
- Reichheld, F. and P. Schefter (2000). "E-Loyalty: Your Secret Weapon on the Web." *Harvard Business Review* 78.
- Reynolds, Kristy E. and Sharon E. Beatty (1999). "A Relationship Customer Typology." *Journal of Retailing* 75 (4), 509-23.
- Rohm, Andrew J. and George R. Milne (2004). "Just What the Doctor Ordered: The Role of Information Sensitivity and Trust in Reducing Medical Information Privacy Concern." *Journal of Business Research* 57 (9), 1000-11.
- Rossi, Peter E. and Greg M. Allenby (2003). "Bayesian Statistics and Marketing." *Marketing Science* 22 (3), 304-28.
- Rousseau, Denise (2003). "Now Let's Make Multi-Level Research on Trust Doable." *Research in Multi Level Issues* 3, 159-66.
- Rousseau, Denise M., Sim B. Sitkin, Ronald S. Burt, and Colin Camerer (1998). "Not So Different after All: A Cross-Discipline View of Trust." *Academy of Management Review* 23 (3), 393-404.
- Rule, James B. (2019). "Contextual Integrity and Its Discontents: A Critique of Helen Nissenbaum's Normative Arguments." *Policy & Internet* 11 (3), 260-79.
- Scott, W. Richard (2005). "Institional Theory." Pp 409-14 in *Encyclopedia of Social Theory*, George Ritzer (ed). Thousand Oaks, California: SAGE Publications, Inc.

- Sivadas, Eugene and Jamie L. Baker-Prewitt (2000). "An Examination of the Relationship between Service Quality, Customer Satisfaction, and Store Loyalty." *International Journal of Retail & Distribution Management* 28 (2), 73-82.
- Smith, H. Jeff, Tamara Dinev, and Heng Xu (2011). "Information Privacy Research: An Interdisciplinary Review." *MIS Quarterly* 35 (4), 980-A27.
- Smith, H. Jeff, Sandra J. Milberg, and Sandra J. Burke (1996). "Information Privacy: Measuring Individuals' Concerns About Organizational Practices." *MIS Quarterly* 20 (2), 167-96.
- Steenkamp, Jan-Benedict and Hans Baumgartner (1998). "Assessing Measurement Invariance in Cross-National Consumer Research." *Journal of Consumer Research* 25, 78-90.
- Taylor, David G., Donna F. Davis, and Ravi Jillapalli (2009). "Privacy Concern and Online Personalization: The moderating Effects of Information Control and Compensation." *Electronic Commerce Research* 9 (3), 203-23.
- Verhoef, Peter C., P. K. Kannan, and J. Jeffrey Inman (2015). "From Multi-Channel Retailing to Omni-Channel Retailing: Introduction to the Special Issue on Multi-Channel Retailing." *Journal of Retailing* 91 (2), 174-81.
- Wang, H., D. Chen, M. T. Hueman, L. Sheng, and D. E. Henson (2017). "Clustering Big Cancer Data by Effect Sizes." in 2017 IEEE/ACM International Conference on Connected Health: Applications, Systems and Engineering Technologies (CHASE), 58-63.
- Wang, Lanlan and Peter Gordon (2011). "Trust and Institutions: A Multilevel Analysis." *The Journal of Socio-Economics* 40 (5), 583-93.
- Wang, Tien, Trong Danh Duong, and Charlie C. Chen (2016). "Intention to Disclose Personal Information Via Mobile Applications: A Privacy Calculus Perspective." *International Journal of Information Management* 36 (4), 531-42.
- Wirtz, Jochen and May O. Lwin (2009). "Regulatory Focus Theory, Trust, and Privacy Concern." *Journal of Service Research* 12 (2), 190-207.
- Wright, Scott and Vincent Guangxin Xie (2019). "Perceived Privacy Violation: Exploring the Malleability of Privacy Expectations." *Journal of Business Ethics* 156.
- Yuan, Ying and David P. MacKinnon (2009). "Bayesian Mediation Analysis." *Psychological methods* 14 (4), 301-22.
- Yun, Haejung, Gwanhoo Lee, and Dan J. Kim (2018). "A Chronological Review of Empirical Research on Personal Information Privacy Concerns: An Analysis of Contexts and Research Constructs." *Information & Management*.
- Zhang, Kem Z. K., Christy M. K. Cheung, and Matthew K. O. Lee (2014). "Examining the Moderating Effect of Inconsistent Reviews and Its Gender Differences on Consumers' Online Shopping Decision." *International Journal of Information Management* 34 (2), 89-98.

Figure 1. Theoretical Model





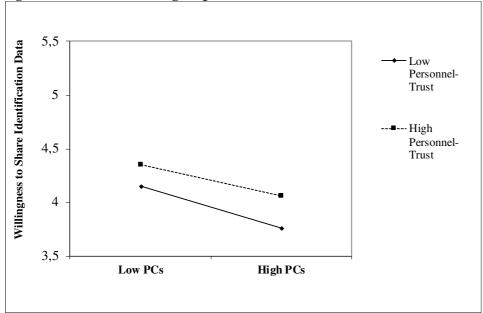
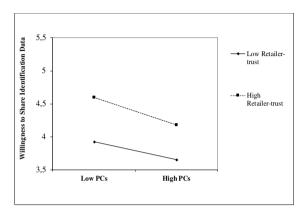
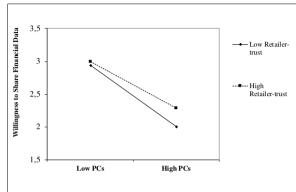


Figure 3: The Moderating Impact of Retail Trust

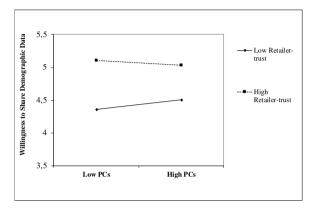
Panel A



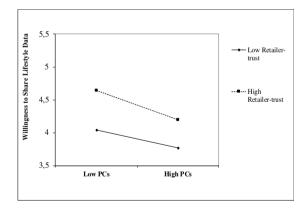
Panel B



Panel C



Panel D



Panel E

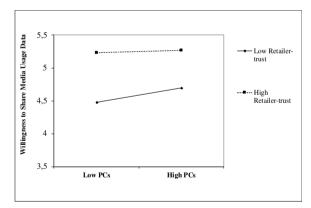
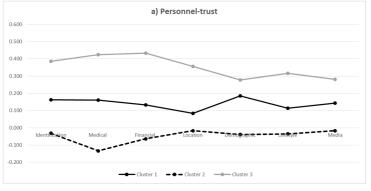


Figure 4. Direct effects of personnel-and retailer-trust on willingness to disclose different types of information within clusters



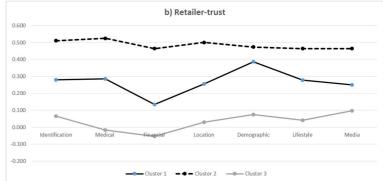


Table 1- Findings of studies on trust and privacy in retail

	Data	Level of Trust analyzed		privacy m					
	Collection	Macro- Micro-level			1				
Study	Context	Institut ions/Co untry	Compa ny (in retailer	Inter- personal (in personne	Role of trust	Findings			
Our Study	RETAILER (offline and/or online)	X	X	X	MODERATOR & INDEPENDENT	We take a multilevel approach to examining how micro-level trust (i.e., personnel-trust, retailer-trust), macro-level trust (i.e., country-trust), and privacy concerns interact to influence customers' willingness to share personal information with the retailer. We also explore how the roles of trusts and privacy concerns differ across contexts as a function of the type of information to share, product category, and country.			
Inman & Nikolova (2017)	RETAILER (physical)		X		MEDIATOR	Relationship trust and privacy concerns mediated the effect of the new retail technology on shopper behavioral reactions such as retail patronage intention and WOM communication.			
Martin et al. (2017)	(experimenta l study) RETAILER (offline and/or online)		X		MEDIATOR	Trust in the retailer mediated the effect of customer data vulnerability on negative consumer reactions such as falsifying information, negative WOM, and switching behavior.			
Bleier, & Eisenbeiss (2015)	(experimenta 1 study) ONLINE RETAILER (targeted adv)		X		MODERATOR	Trust in the retailer moderated the impact of ad personalization on consumers' response (i.e. reactance, privacy concerns, click-through rate); personalized ads from less trusted retailers triggered increased privacy concerns.			
Cases et al. (2010)	ONLINE WEBSITE (including retailers)		X		MEDIATOR	Low consumers' perceived privacy concerns facilitated the formation of trust in the website which, in turn, led to strong intention to return to the website.			
McCole et al. (2010)	ONLINE RETAILER	X	X		INDEPENDENT	Trust in the internet, trust in the vendor, and trust in third parties were positively related to attitude towards online purchasing, and trust in the vendor became more important when consumers had high perceived privacy and security concerns.			
Aiken & Bousch (2006)	(experimenta 1 study) ONLINE RETAILER	X			DEPENDENT	Internet retail firm could build trust via having third-party certificates (trustmark). Consumers' beliefs about privacy and security mediated the positive effect of trustmark on trust in the retailer.			
Bart et al. (2006)	ONLINE WEBSITE (including retailers)		X		DEPENDENT	Different driving forces were behind the building of online trust across website categories and consumer segments. Privacy and order fulfillment were the dominant drivers of trust for sites in which both information risk and involvement were high.			
Cho (2006)	ONLINE RETAILER		X		MEDIATOR	Consumers' judgements of an e-vendor's trustworthiness shaped trust and distrust which, in turn, influenced consumers' self-disclosure and willingness to commit.			
Rifon et al. (2005)	(experimenta 1 study) ONLINE RETAILER		X		DEPENDENT	Privacy seal enhanced trust in the website. Privacy self- efficacy, confidence in ability to protect one's privacy, moderated seal effects.			
White (2004)	(experimenta l) RETAILER		X		INDEPENDENT	Trust in the marketer enhanced consumers' willingness to disclose privacy-related personal information, but decreased their willingness to disclose embarrassing information in exchange for customized benefit offerings.			
Wang et al. (2004)	(experimenta 1) ONLINE RETAILER		X		MEDIATOR	Security disclosures and awards from neural sources enhanced the building of initial trust in the online retailer which, in turn, positively influenced willingness to provide personal information.			
Schoenbachler & Gordon (2002)	(mail order) RETAILER		X		MEDIATOR	The study examined the antecedents and outcomes of trust. Trust in the company was found to enhance customers' willingness to provide the information necessary to help build a strong relationship.			

Table 2- Measures details and validity

Table 2- Measures details and validity				
Items	Factor loadings	Cronbach's Alpha	CR	AVE
PRIVACY CONCERN Source: Adapted from Smith, Milberg and Burke	?	•		
(1996)*				
Data collection		0.890	0.890	0.737
When companies ask me for personal information, I sometimes think	0.789			
twice before providing it (PC_DCOL_1)				
It bothers me to give personal information to so many companies (PC_DCOLL_2)	0.902			
I am concerned that companies are collecting too much personal information about me (PC_DCOLL_3)	0.880			
Data access		0.868	0.872	0.773
Companies should devote more time and effort to preventing	0.869			
unauthorised access to personal information (PC_DACS_1)				
Companies should take more steps to ensure that unauthorised	0.889			
personnel cannot access personal information on their computers (PC_DACS_2)				
Data accuracy		0.887	0.892	0.773
Companies should take more steps to make sure that the personal	0.833			
information in their files is accurate (PC_DACR_1)				
Companies should have better procedures to correct errors in personal information (PC_DACR_2)	0.883			
Companies should devote more time and effort to verifying the	0.852			
accuracy of the personal information in their databases (PC_DACR_3)				
Data secondary usage		0.923	0.92	0.805
When people give personal information to a company for some reason,	0.869			
it should never use the information for any other purpose				
(PC_DUSE_1)				
Companies should never sell the personal information in their	0.921			
databases to other companies (PC_DUSE_2)				
Companies should never share personal information with other	0.900			
companies unless it has been authorised by the individuals who				
_provided the information (PC_DUSE_3)				
RETAILER TRUST Source: Bart et al., 2005		0.960	0.963	0.838
I have confidence in this retailer** (RT_1)	0.938			
Customers can trust this retailer** (RT_2)	0.954			
This retailer keeps its promises** (RT_3)	0.925			
This retailer** has my best interests at heart (RT_4)	0.823			
This retailer** is reliable (RT_5)	0.931			
PERSONNEL TRUST Sources: Guenzi, Johnson and Castaldo,		0.913	0.915	0.782
2009/ Swan et al. 1999				
This retailer's** personnel can be trusted	0.876			
This retailer's** s personnel have my interests in mind	0.875			
This retailer's** personnel keep their promises	0.902			
WILLINGNESS TO PROVIDE INFORMATION Source: Premazzi				
et al., 2010		0.040	0.050	0.674
Willingness to provide lower sensitive information	0.004	0.849	0.850	0.654
I am willing to share my demographic data with this retailer** (WINS_1)	0.804			
I am willing to share my lifestyle data with this retailer** (WINS_2)	0.821			
I am willing to share my media usage data with this retailer** (WINS_3)	0.800	0.745	0.000	0.424
Willingness to provide sensitive information	0.514	0.745	0.800	0.434
I am willing to share my identification data with this retailer** (WIS_1)	0.514			
I am willing to share my medical data with this retailer** (WIS_2)	0.727			
I am willing to share my financial data with this retailer** (WIS_3)	0.623			
I am willing to share my location-based data with this retailer** (WIS_4)	0.745			

^{*} Face validity issues emerged during the items' translation, as some items were too similar after translation into certain languages; consequently the following items have been deleted items:
- On Data Collection: "It usually bothers me when companies ask me for personal information"

⁻ On Data Access: "Computer databases that contain personal information should be protected from unauthorised access - no matter how much this costs"

⁻ On Data Accuracy: "All the personal information in computer databases should be double-checked for accuracy - no matter how much this costs"

⁻ On Data Use: "Companies should not use personal information for any purpose unless it has been authorized by the individuals who provided the information"

^{**} The system specified the name of the retailer the respondent had selected in each question related to a retailer.

Table 3: Model Findings

Panel 1 (Fixed Effects)		Willingne	ess to Share Info	Willingness to Share Information of Lower Sensitivity to the Retailer						
		All (Higher Sensitive Data ¹)	Identification Data ²	Medical Data ²	Financial Data²	Locational Data ²	All (Lower Sensitive Data ¹)	Demograp hic Data ²	Lifestyle Data²	Media Usage Data ²
Intercept (link a)		1.220**	5.646**	4.621**	4.563**	5.683**	0.720**	5.855**	5.270**	5.941**
Level 1 (individual relationship level)										
Key Drivers	Privacy Concerns ¹ (PC) (link b) Trust in Retail Personnel ¹ (link c) (Testing H ₁) Retailer Trust ¹ (link d) (Testing H ₂)	-0.204** 0.103** 0.136**	-0.169** 0.125** 0.300**	-0.297** 0.175** 0.212**	-0.410** 0.176** 0.084**	-0.280** 0.120** 0.233**	-0.018** 0.050** 0.189**	0.017* 0.076** 0.316**	-0.177** 0.105** 0.257**	0.062** 0.064** 0.333**
	Privacy Concerns x Trust in Retail Personnel (link e) (Testing H3)	0.009	0.025*	0.010	0.011	0.006	0.005	0.010	0.020	-0.009
	Privacy Concerns x Retailer Trust (link f) (Testing H4)	0.003	-0.036**	0.001	0.057**	-0.019	-0.029**	-0.053**	-0.042**	-0.045**
Control Variables Level 2 (retail	Gender_female (1= female, 0 = male) Age Previous_privacy_violation (1= yes, no=0) Length_of_relationship Visit_frequency	-0.142** -0.004** -0.142** 0.002 * 0.033**	-0.173** -0.002** -0.275** 0.003 0.022**	-0.023 -0.004** -0.224** 0.001 0.065**	-0.359** -0.011** -0.149** 0.003* 0.052**	-0.246** -0.008** -0.189** 0.004* 0.053**	-0.025** -0.004** -0.122** 0.002** 0.025**	-0.084** -0.006** -0.167** 0.003* 0.029**	-0.168** -0.006** -0.258** 0.006** 0.051**	0.122** -0.006** -0.150** 0.001 0.039**
<u>category level)</u> Control Variables										
	Product_category_MenWomenApparel Product_category_YouthKidsTeenApparel Product_category_Luxury Product_category_Pharmaceuticals Product_category_Grocery Product_category_ConsumerElectronics	-0.013 -0.012 0.251** 0.002 -0.117** 0.020	-0.012 0.032 0.168** -0.205** -0.230** 0.022	0.007 0.039 0.326** 0.259** -0.101* -0.004	0.008 -0.066 0.556** -0.086* -0.191** 0.106**	-0.078* -0.054 0.372** 0.036 -0.167** -0.017	-0.020 -0.011 0.107** 0.031 -0.073** -0.027	0.035 0.011 0.168** 0.049 -0.087* -0.041	-0.081* -0.055 0.270** 0.088* -0.135** -0.025	-0.056 -0.012 0.086* 0.025 -0.128** -0.067*
Level 3 (country level)										
Control Variables	Individualism (Hofstede) Masculine (Hofstede) Uncertainty Avoidance (Hofstede)	-0.003 -0.004 -0.007**	0.011** -0.017** -0.007*	-0.011** 0.004 -0.002	-0.004 -0.003 -0.012**	-0.009* -0.008 -0.016**	0.002 -0.003 -0.004	0.004 -0.006 -0.005	0.005 -0.004 -0.011*	-0.001 -0.003 -0.005
R-Squared	Data Protection Level (reversed)	-0.002 0.097**	-0.088* 0.050**	-0.077 0.055**	-0.010 0.096**	0.149* 0.054**	-0.023 0.060**	-0.067 0.050**	0.002 0.045**	-0.041 0.061**

Panel 2 (Random Effects)	Willingness	to Share Inform R	Willingness to Share Information of Lower Sensitivity to the Retailer						
	All (Higher Sensitive Data ¹)	Identification Data ²	Medical Data ²	Financial Data ²	Locational Data ²	All (Lower Sensitive Data ¹)	Demographic Data ²	Lifestyle Data ²	Media Usage Data ²
Drivers of Random Effects at Level 2 (retail category level)									
Moderating influence of retail category on the random intercept (link a)									
Product_category_MenWomenApparel Product_category_YouthKidsTeenApparel	-0.004 -0.007	0.001 0.025	0.009 0.041	0.015	-0.071 -0.063	0.015 0.013	0.040 0.003	-0.067 -0.046	-0.055 -0.034
Product_category_Luxury Product_category_Pharmaceuticals	0.214** 0.005	0.108* -0.219**	0.277** 0.258**	0.478** -0.091*	0.320** 0.033	0.073** 0.034	0.127** 0.046	0.230** 0.082*	0.008 0.018
Product_category_Grocery	-0.112**	-0.219***	-0.104*	-0.091** -0.176**	-0.183**	-0.074**	-0.100**	.138**	-0.142**
• • •									
Product_category_ConsumerElectronics Moderating influence of retail category on the PC - WTSPI relationship (link b)	0.024	0.024	-0.014	0.114**	-0.024	-0.031	-0.047	-0.036	-0.083**
Product_category_MenWomenApparel	0.020	0.025	0.000***	-0.026	0.034	0.050**	0.099**	0.066	0.080*
Product_category_YouthKidsTeenApparel	0.033	0.085**	0.099** 0.059	0.029	0.039	0.018	0.025	0.033	0.039
Product_category_Luxury	0.047*	0.062	0.148**	0.005	0.086*	0.079**	0.101**	0.188**	0.097*
Product_category_Pharmaceuticals	0.000	-0.013	0.148***	-0.043	-0.002	0.035	0.020	0.082*	0.060
Product_category_Grocery	0.024	-0.014	0.060	0.035	0.038	0.035	-0.002	0.111**	0.043
Product_category_ConsumerElectronics	0.025	0.104**	0.032	-0.007	0.044	0.010	-0.030	0.079*	0.015
Moderating influence of retail category on the Trust in Retail Personnel - WTSPI relationship (link c)									
Product_category_MenWomenApparel	0.049*	0.163**	0.084*	-0.003	0.089*	0.044*	0.037	0.100**	0.092*
Product_category_YouthKidsTeenApparel	0.033	0.115**	0.015	0.022	0.074	0.014	0.001	0.069	0.019
Product_category_Luxury	0.071**	0.125 *	0.093	0.074	0.150**	0.008	-0.032	0.021	0.060
Product_category_Pharmaceuticals	-0.001	0.086	-0.022	-0.082*	0.065	0.001	0.005	0.016	0.007
Product_category_Grocery	0.000	0.091*	-0.055	-0.033	0.026	0.003	0.001	-0.011	0.031
Product_category_ConsumerElectronics	-0.017	0.023	-0.083*	-0.037	0.020	-0.039	-0.096**	-0.067	-0.017
Moderating influence of retail category on the Retailer Trust - WTSPI relationship (link d)									
Product_category_MenWomenApparel	-0.030	-0.136**	-0.041	0.013	-0.046	-0.033	-0.022	-0.081*	-0.063
Product_category_YouthKidsTeenApparel Product_category_Luxury	0.002 0.008	-0.115** -0.037	0.048 0.003	0.008 0.093	0.033 -0.034	0.005 0.063*	0.027 0.129**	-0.062 0.061	0.042 0.111*
Product_category_Pharmaceuticals	-0.012	-0.037 -0.176**	0.003	0.093	-0.034	-0.007	-0.001	-0.033	-0.007
Product_category_Grocery	-0.009	-0.116**	0.053	0.009	-0.008	-0.022	-0.023	-0.008	-0.050
Product_category_ConsumerElectronics	0.046*	-0.043	0.161**	0.116**	0.005	0.065**	0.141**	0.090*	0.065
foderating influence of retail category on the impact that Trust in etail Personnel has on the PC - WTSPI relationship (link e)									
Product_category_MenWomenApparel	0.101**	0.132**	0.178**	0.105**	0.137**	0.089**	0.159**	0.137**	0.109**
Product_category_YouthKidsTeenApparel	0.052*	0.009	0.166**	0.030	0.039	0.042	0.063	0.038	0.076*
Product_category_Luxury	0.082**	0.077	0.119**	0.136**	0.067	0.020	-0.005	0.006	0.042
Product_category_Pharmaceuticals	0.094**	0.154**	0125**	0.140**	0.083*	0.062**	0.118**	0.047	0.085*
Product_category_Grocery Product_category_ConsumerElectronics	0.037 0.039	0.069 0.074	0.041 0.083*	0.024 0.024	0.047 0.014	0.010 0.078**	0.023 0.138**	-0.028 0.082*	0.018 0.136**

Panel 2 (Random Effects) (continued)	Willingness	to Share Inform	Higher Sens	Willingness to Share Information of Lower Sensitivity to the Retailer					
	All (Higher Sensitive Data ¹)	Identification Data ²	Medical Data ²	Financial Data ²	Locational Data ²	All (Lower Sensitive Data ¹)	Demographic Data ²	Lifestyle Data ²	Media Usage Data ²
Drivers of Random Effects at Level 2 (retail category level)									
Moderating influence of retail category on the impact that Retailer									
Trust has on the PCs - WSPI relationship (link f)									
Product_category_MenWomenApparel	-0.060**	-0.083*	-0.099*	-0.058	-0.088*	-0.073**	-0.115**	0.126**	-0.073*
Product_category_YouthKidsTeenApparel	-0.019	0.029	-0102*	-0.005	0.017	-0.012	-0.004	-0.059	0.031
Product_category_Luxury	0.004	0.046	0.031	-0.005	0.026	0.037	0.074	0.068	0.097**
Product_category_Pharmaceuticals	-0.030	-0.053	-0.030	-0.014	-0.041	-0.034	-0.059	-0.033	-0.025
Product_category_Grocery	-0.008	-0.026	-0.004	-0.004	0.030	0.005	0.018	0.033	0.020
Product_category_ConsumerElectronics	-0.006	-0.017	0.010	-0.013	0.007	-0.024	-0.052	-0.012	-0.018
Drivers of Randeom Effects at Level 3 (country level)									
Moderating influence of country trust on the random intercept (link a) $$									
Country-Trust (Edelman Barometer)	0.065	-0.047	0.204*	0132*	0.056	0.007	0.008	-0.064	0.070
Moderating influence of Country Trust on the PCs - WSPI									
relationship (link b)									
Country-Trust (Edelman Barometer)	0.011	-0.017	0.040	0.002	0.019	0.016	0.023	-0.015	0.034*
Moderating influence of Country Trust on the Trust in Retail Personnel - WSPI relationship (link c)									
Country-Trust (Edelman Barometer) (Testing H5)	0.031**	0.013	0.017	0.039	0.026*	0.027**	0.018*	0.005	0.014
Moderating influence of Country Trust on the Retailer Trust - WSPI									
relationship (link d)	0.040	0.06444		0.00=1	0.044	0.044	0.004	0.04.	0.004
Country-Trust (Edelman Barometer) (Testing H6)	0.018	0.061**	0.017	0.037*	-0.011	-0.014	0.004	-0.017	-0.021
Moderating influence of Country Trust on the impact that Trust in									
Retail Personnel has on the PC - WTSPI relationship (link e)	0.004	0.002	0.006	0.006	0.001	0.011	0.015	0.011	0.021*
Country-Trust (Edelman Barometer) (Testing H7) Moderating influence of Country Trust on the impact that Retailer	-0.004	-0.003	0.006	0.006	-0.001	-0.011	0.015	-0.011	-0.021*
Trust has on the PCs - WSPI relationship (link f)									
Country-Trust (Edelman Barometer) (Testing H8)	0.014	0.033**	-0.003	0.006	0.003	0.008`	-0.012	0.003	0.005
Intercepts at Level 3		*****			*****		****	*****	
link a	-0.038	4.581**	2.657**	2.528**	3.948**	0.190	5.044**	4.984**	4.884**
link b	-0.299**	-0.129	0.589**	-0.439**	-0.420**	-0.140*	-0.144	-0.176	-0.175
link c	-0.082	-0.022	0.090	-0.021	-0.080	-0.106*	-0.014	0.067	à.039
link d	0.045	0.063	0.064	-0.142	0.312**	0.262**	0.267**	0.361**	0.441**
link e	-0.026	-0.030	-0.123	-0.080	-0.040	0.019	-0.150*	0.042	0.040
link f	-0.047	-0.207**	0.057	0.045	-0.016	-0.052	0.043	-0.036	-0.073

Notes: 1 Factor scores are used, based on the results of the multilevel confirmatory factor analysis (CFA); 2 Single items are used, as measured in the questionnaire; $**p \le 0.05 * p \le 0.10$; PC = Privacy Concerns; WTSPI = Willingness to Share Personal Information to the Retailer; L1 = Level 1 (i.e., individual relationship level), L2 = Level 2 (i.e., retail category level); L3 = Level 3 (i.e., country level).

To facilitate the interpretation of the moderating influence of trust on the impact of privacy concerns on the willingness the share personal information to the retailer, Panel 1 of this Table reports the fixed slopes of these variables, which are obtained from a model in which the parameter estimates for the antecedent variables are not allowed to be retail category/country specific (i.e., fixed effects). In Panel 2, the results of the random models are reported (i.e., random coefficients analysis).

Table 4: Summary of the Findings

Hypothesis	Result
H ₁ : positive impact of personnel trust on WSPI	Supported for all types of data
H _{2a} : positive impact of retailer trust on WSPI	Supported for all types of data
H ₃ : moderation of trust in retail personnel on PC → WSPI	Supported for identification data
H ₄ : moderation of retailer trust on PC effect on WSPI	Supported for identification data; for identification and lifestyle
	data, the moderating effect of retailer trust is significant but in
	opposite direction; for demographic and media usage data, there
	is significant moderating effect of retailer trust on the positive
	relationship between PCs and WSPI.
H ₅ : moderation country trust on trust in retail personnel → WSPI	Supported for location and demographic data
H ₆ : moderation country on retailer trust → WSPI	Supported for identification and financial data
H ₇ : moderation of country trust on trust in retail personnel \rightarrow WSPI	Not supported (for media usage data, the moderation effect is
	significant but negative).
H ₈ : moderation of country trust retailer trust → WSPI	Supported for identification data
Controls	Result
Privacy violations	Reduces willingness to share all types of data
Visit frequency	Increases willingness to share all types of data
Length of relationship	Increases willingness to share financial, location, demographic and lifestyle data
Age	Reduces willingness to share all types of data <u>except</u> medical data
Gender: MALE	Greater willingness to share identification, location, demographic and lifestyle data
FEMALE	Greater willingness to share media usage data
Retail category: LUXURY	Increases willingness to share all types of data
GROCERY	Reduces willingness to share all types of data
Uncertainty avoidance	Reduces willingness to share identification, financial, location
	and lifestyle data
Data protection level	Increases willingness to share location data

Table 5. Results of non-hierarchical cluster analysis

	Cluster 1: PCs	Cluster 2: Retailer-	Cluster 3: Personnel-	F.	Sign.
	relevant contexts	trust relevant contexts	trust relevant contexts		
PCs' effect size	437	029	122	304.726	.000
Personnel trust's effect size	.129	035	.351	284.796	.000
Retailer trust's effect size	.238	.482	.035	344.992	.000
PCs X trust in retail personnel	.163	.157	.205	8.162	.000
effect size					
PCs X retailer trust effect size	.150	.160	.170	.878	.416

^{*} Parameter estimates marked in **bold**, emphasize what characterizes this cluster compared to the other clusters.

GRAPHICAL ABSTRACT

