

# Improving marine protected area governance through collaboration and co-production

Antonio Di Franco, Katie E. Hogg, Antonio Calò, Nathan J. Bennett, Marie-Aude Sévin-Allouet, Oscar Esparza Alaminos, Marianne Lang, Drosos Koutsoubas, Mosor Prvan, Luca Santarossa, et al.

## ▶ To cite this version:

Antonio Di Franco, Katie E. Hogg, Antonio Calò, Nathan J. Bennett, Marie-Aude Sévin-Allouet, et al.. Improving marine protected area governance through collaboration and co-production. Journal of Environmental Management, 2020, 269, pp.110757 -. 10.1016/j.jenvman.2020.110757 . hal-03490761

## HAL Id: hal-03490761 https://hal.science/hal-03490761

Submitted on 22 Aug 2022

**HAL** is a multi-disciplinary open access archive for the deposit and dissemination of scientific research documents, whether they are published or not. The documents may come from teaching and research institutions in France or abroad, or from public or private research centers. L'archive ouverte pluridisciplinaire **HAL**, est destinée au dépôt et à la diffusion de documents scientifiques de niveau recherche, publiés ou non, émanant des établissements d'enseignement et de recherche français ou étrangers, des laboratoires publics ou privés.



Distributed under a Creative Commons Attribution - NonCommercial 4.0 International License

Improving marine protected area governance through collaboration and co-production

Antonio Di Franco<sup>a,b\*</sup>, Katie E. Hogg<sup>c,d\*</sup>, Antonio Calò<sup>b,e\*</sup>, Nathan J Bennett<sup>b,f</sup>, Marie-Aude Sévin-Allouet<sup>c</sup>, Oscar Esparza Alaminos<sup>g</sup>, Marianne Lang<sup>h</sup>, Drosos Koutsoubas<sup>i</sup>, Mosor Prvan<sup>I</sup>, Luca Santarossa<sup>m</sup>, Federico Niccolini<sup>n</sup>, Marco Milazzo<sup>e,o</sup>, Paolo Guidetti<sup>b,o,p</sup>

<sup>a</sup> Department of Integrative Marine Ecology, Sicily, Stazione Zoologica Anton Dohrn, Lungomare Cristoforo Colombo (complesso Roosevelt), 90149 Palermo, Italy

<sup>b</sup> ECOSEAS Lab. UMR 7035, Université Côte d'Azur, CNRS, Parc Valrose 28, Avenue Valrose, 06108 Nice, France

<sup>c</sup> IUCN Center for Mediterranean Cooperation, C/Marie Curie 22, Campanillas, 29590, Málaga, Spain, <sup>d</sup> Kate Hogg Consulting, Via Giosue Carducci, Palermo, Italy

<sup>e</sup> Dipartimento di Scienze della Terra e del Mare (DiSTeM), Università di Palermo, Via Archirafi 20,
90123 Palermo, Italy

Nathan J Bennett

<sup>f</sup> Institute for the Oceans and Fisheries and Institute for Resources, Environment and Sustainability, University of British Columbia, Vancouver, Canada

<sup>g</sup> WWF Spain. Gran Vía de San Francisco, 8. 28005 Madrid, Spain, oesparza@wwf.es, +34 695 667 982

<sup>h</sup> MedPAN 58 quai du Port 13002 Marseille - France, marianne.lang@medpan.org, +33 491 523 433

<sup>i</sup> Department of Marine Sciences, School of Environment, University of the Aegean, Mytilini, Greece

<sup>1</sup>WWF Adria, Zelinska 2, Zagreb, Croatia, mprvan@wwfadria.org

<sup>m</sup> Federparchi – Europarc Italy, V. Nazionale 280 Roma, luca.santarossa@parks.it, +393397154290

<sup>n</sup> Department of Economics and Management, University of Pisa, Via Ridolfi, 56124, Pisa, Italy

° CoNiSMa (Consorzio Nazionale Interuniversitario per le Scienze del Mare), P.le Flaminio 9, 00196 Rome, Italy

<sup>p</sup> Stazione Zoologica 'A. Dohrn' di Napoli, Villa Comunale, 80121, Naples, Italy

\* These authors contributed equally to this work

corresponding author: Antonio Di Franco, Department of Integrative Marine Ecology, Sicily, Stazione Zoologica Anton Dohrn, Lungomare Cristoforo Colombo (complesso Roosevelt), 90149 Palermo, Italy. Email: antonio.difranco@szn.it

## 1 Abstract

2 Marine protected areas (MPAs) socio-ecological effectiveness depends on a number of management 3 and governance elements, among which stakeholder engagement and community support play key 4 roles. Collaborative conservation initiatives that engage stakeholders in action research and 5 knowledge co-production processes can enhance management and governance of MPAs. To design 6 effective strategies aimed at reconciling biodiversity conservation and management of sustainable 7 human uses, it is key to assess how local communities respond to such initiatives and identify the set 8 of contextual factors, institutional, local and individual, potentially affecting these responses. This 9 paper presents the approach and results of one such initiative, spanning 6 EU countries and 11 MPAs 10 in the Mediterranean Sea, focusing on small-scale fishers as key MPA users. Through a collaborative project, managers and fishers agreed upon specific governance interventions (e.g. increasing 11 stakeholder engagement, engaging fishers in monitoring activities, reducing fishing efforts) to be 12 13 implemented in each MPA for one year. Structured surveys queried: MPA managers on the MPA 14 context, governance structure, feasibility and effectiveness of the tested interventions; and small-15 scale fishers on their perceptions of the impact of the tested interventions on a set of 9 socio-16 ecological variables (e.g. amount of fish caught, level of participation in decision-making, support for 17 the MPA). Results revealed that the interventions tested were relatively feasible, effective and cost-18 effective. Fishers reported positive perceptions of the interventions for the 9 variables considered, 19 especially for level of support for the MPA and for those associated with aspects of governance. 20 Proportional odds models highlighted perceived effects are maximized under certain institutional, local and individual circumstances (e.g. old MPAs, small fisher communities, and fishers with a high 21 22 proportion of income from fisheries). Findings highlight that employing good governance processes 23 involving stakeholders may rapidly generate improved local support for conservation and provide 24 insights for potential leverage points upon which to act to maximize perceived effectiveness and 25 enhance support toward MPAs.

26

## 27 Keywords

Marine protected areas; good governance; perceived socio-ecological benefits; collaboration; co production; action research

### 31 **1. Introduction**

32

33 Marine protected areas (MPAs) are the most widely promoted spatially explicit conservation tool 34 and policy solution to address many of the well-documented problems of marine habitat 35 degradation and overfishing (Caveen et al., 2013). However, marine environments are highly 36 complex and MPAs are found to vary significantly in their effectiveness. Many studies indicate that, 37 when properly designed, funded, enforced, organised and managed, MPAs are able to provide a 38 series of ecological benefits within their borders (namely the 'reserve effect') (Di Franco et al., 2018; 39 Edgar et al., 2014; Giakoumi et al., 2017; Gill et al., 2017; Scianna et al., 2019), which can potentially 40 lead to positive socio-economic effects in nearby areas (Di Franco et al., 2016; Hattam et al., 2014; 41 Kerwath et al., 2013; Sala et al., 2013). However, there remains some debate as research has also 42 shown that MPAs can be both an ecological success and a social failure (Chaigneau and Brown, 2016; Christie, 2004; Hogg et al., 2019). There remains considerable controversy over what makes MPAs 43 44 successful and how they should be governed (Bown et al., 2013; Chuenpagdee et al., 2013; Jentoft et 45 al., 2007; Jones et al., 2011).

46

47 MPAs can be viewed as complex social-ecological systems where humans and nature overlap and 48 interact. When MPAs are created human activities and behaviours are directly curtailed or 49 regulated, which can affect nearby communities and lead to local opposition. MPA conservation 50 problems need to be examined hand-in-hand with social factors, including local livelihoods, values, 51 interests and perceptions (Voyer et al., 2012). Yet, research on the human dimension and the social 52 impacts of MPAs have been limited (Bennett, 2016; Bennett et al., 2017; Christie et al., 2017). 53 Mounting evidence suggests that organisational and social factors determine the overall success or 54 failure of a MPA, indicating the inherent need for increased consideration of the human dimension 55 (Bennett et al., 2019; Bennett et al., 2020; Blount and Pitchon, 2007; Chaigneau and Brown, 2016; 56 Hogg et al., 2017b; Jentoft et al., 2012; Lubchenco and Grorud-Colvert, 2015; Mascia et al., 2010; 57 Pollnac et al., 2010).

58

In addition to the failure to understand and incorporate the human dimension, MPA success has been found to be significantly hampered by governance shortcomings (e.g., lack of participation, inadequate communication and transparency) and capacity shortfalls (e.g., inadequate management processes, staff and budget capacity, and lack of enforcement) (Di Franco et al., 2016; Gill et al., 2017; Guidetti et al., 2008; Scianna et al., 2015). One response to addressing such shortfalls and the complexities associated with dynamic socio-ecological systems has been to increase stakeholder engagement, which aligns with a shift in marine conservation and governance towards more inclusive and participatory strategies (Freeman et al., 2018). Supporters of stakeholder participation claim that it facilitates representation of diverse views and values; provides local knowledge and solutions tailored to specific contexts and local needs; prepares the ground for more effective implementation of long-term management policies; legitimizes marine resource governance; and effectively develops individual learning capacities through action (Armitage et al., 2008; Berghöfer et al., 2008; Carlsson and Berkes, 2005; Hogg et al., 2017b; Nenadovic and Epstein, 2016).

72

73 Stakeholder participation and management insights can be facilitated through action research or 74 knowledge co-production processes (Beier et al., 2017; Djenontin and Meadow, 2018; Norström et 75 al., 2020; Rodela and Swartling, 2019). Conservation initiatives that encourage action research 76 (research carried out by a team encompassing scientists and local actors, e.g. resource users, 77 inhabitants of a defined area, etc., seeking to improve their situation, Cassell and Johnson, 2016; 78 Greenwood and Levin, 2007) and knowledge co-production (Beier et al., 2017; Djenontin and 79 Meadow, 2018; Norström et al., 2020; Rodela and Swartling, 2019) which directly involve scientists, local actors (e.g. resource users) and public managers and policy makers are increasingly being 80 81 funded, developing participatory and capacity building initiatives that can better address some of 82 the issues undermining biodiversity conservation and fisheries management (Chuenpagdee et al., 83 2010; Garcia and Charles, 2007; Leleu et al., 2012; Mackinson et al., 2011; Norström et al., 2020). In 84 order to design effective strategies aimed at reconciling biodiversity conservation and management 85 of sustainable human uses, it is important to assess how local communities respond to such 86 knowledge co-production initiatives and identify circumstances that can make these initiatives 87 successful.

88

89 Here we present the approach and results of one such initiative carried out between 2016-2019, 90 spanning 6 EU countries and 11 MPAs in the Mediterranean region, encompassing a wide spectrum 91 of governance systems, legislation schemes, MPA and small-scale fisheries (SSF) community 92 characteristics. The aim of the initiative was to enhance MPA capacity; reconciling biodiversity 93 conservation and SSF management, testing a series of interventions developed through a 94 participatory approach with local actors. The initiative entailed a systematic approach (applied to 11 case study MPAs) which went a step beyond the business as usual approach to conservation. The 95 process was designed to ensure that: local actors were involved; interventions met local needs; and 96 97 the process and outcomes of the initiative were evaluated (i.e. the success or failure of interventions 98 was tested in each MPA, and level of perceived support for the interventions was examined).

100 The current study aims to contribute to the growing literature on participatory initiatives and the 101 important role of perceptions in understanding local actors support for conservation by: 1) providing 102 a descriptive analysis of the governance-intervention approach implemented; 2) examining how the interventions tested may have improved perceived MPA socio-ecological effectiveness and 103 104 specifically affected local actor support toward MPAs; and 3) assessing which elements (institutional and individual) can affect stakeholder perceptions of effectiveness of implemented interventions. 105 106 We hypothesise that the governance intervention process applied can improve perceptions of 107 ecological and social factors even in such a short timeframe (~1 year) and, through the participative 108 process, generate increased support for the MPA and its governance.

109

## 110 2. Methods

#### 111 2.1 Geographical context

112

The Mediterranean Sea is a highly valued and diverse inland sea, yet among the most heavily 113 114 degraded, with presence of invasive species and human pressures such as pollution, resource 115 exploitation, tourism and extraction continually increasing (Coll et al., 2011; Micheli et al., 2013). 116 Estimates from 2017 suggest that 78% of fish stocks are harvested at biologically unsustainable 117 levels (FAO, 2018). An estimated 86,500 fishing vessels operate in the Mediterranean and Black Sea, 118 directly employing about 240,000 people on board vessels and contributing \$2.8 billion in landed 119 value (FAO, 2018). Small-scale fisheries represent 84% (70,000 vessels) of the fleet in the 120 Mediterranean and Black Sea, employing 60% (150,000) of all fishers in the region, and producing 121 26% of total fishery revenue (FAO, 2018).

122

123 In 2016, there were a total of 1,215 MPAs covering 6.81% of the Mediterranean Sea (MedPANSPA-124 RAC, 2019), by 2019, 9.68% of the Mediterranean Sea had been designated as MPAs (Gomei et al., 125 2019). Most of the surface covered is located in the Western Mediterranean, with the majority of 126 these in EU waters. Yet only 2.48% of MPAs have a management plan, 1.27% are effectively 127 implementing these plans and only 0.03% of the Mediterranean is covered by fully-protected areas 128 (Gomei et al., 2019). MPAs in the Mediterranean generally follow a centralised form of governance 129 (yet there is some movement towards co-management) (Hogg et al., 2013), often enforcement is weak and they are characterised by a lack of financial and staff capacity (Scianna et al., 2018). In 130 131 general, studies into the human dimension of MPAs in the Mediterranean are missing, and the social

dimension is not regularly monitored by MPA managers as part of their plan or strategy (Hogg et al.,
2017a; 2017c; Scianna et al., 2018).

134

In this study small-scale fishing communities were investigated, operating inside or close to 11 EU
MPAs in 6 countries: <u>Telašćica</u> Nature Park (Croatia), Nature Reserve of Bouches de <u>Bonifacio</u>, <u>Cap</u>
<u>Roux</u> Fishing Reserve and <u>Côte Bleue</u> Marine Park (France), <u>Zakynthos</u> National Marine Park
(Greece), <u>Egadi Islands</u> MPA, <u>Portofino</u> MPA and <u>Torre Guaceto</u> MPA (Italy), <u>Strunjan</u> Landscape Park
(Slovenia), <u>Cabo de Palos</u>-Islas Hormigas Marine Reserve of Fisheries Interest and <u>Es Freus</u> D'Evissa I
Formentera Marine Reserve of Fisheries Interest (Spain) (Figure 1) (from here on MPAs are referred
to by the underlined part of their name).

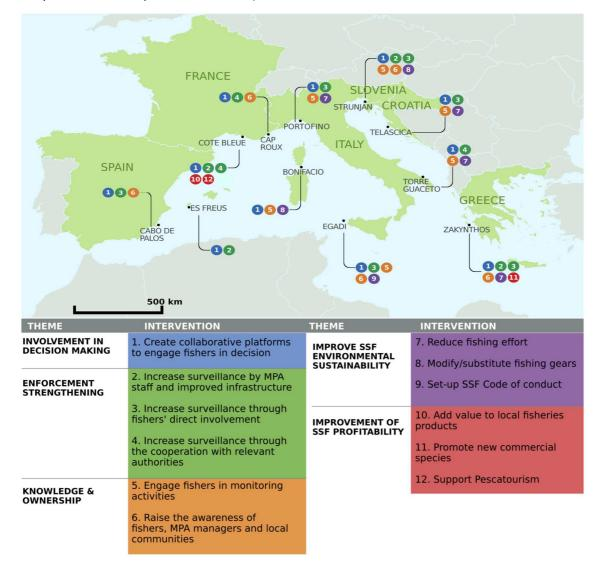


Figure 1. Map of MPA case studies. For each MPA circles represent the governance interventions selected by the relative Local Governance Group (LGG): colours indicate the governance categories in which interventions have been clustered, numbers represent the specific intervention implemented. Legend at the bottom details the interventions.

148

149 2.2 Governance-intervention approach

150

151 Twelve interventions believed to benefit SSF management within and around MPAs, broadly divided 152 into 5 governance categories (involvement in decision making; enforcement strengthening; knowledge and ownership; improvement of SSF environmental sustainability; and improvement of 153 154 SSF profitability, see Figure 1) were identified through a preliminary study in 2015-2016 (Bennett et al., 2019; Di Franco et al., 2016). Here we focused on small-scale fishers as key users of MPAs, and 155 156 SSF as an activity potentially promoting sustainable local economies that benefit from MPAs 157 (Claudet and Guidetti, 2010; Di Franco et al., 2016; Guidetti and Claudet, 2010). The present study 158 (2016-2019) tested these interventions in 11 MPAs, to quantify and assess the effectiveness in achieving socio-ecological benefits. The governance intervention approach adopted followed the 159 160 same systematic sequence in each MPA (see Figure 2) which created: MPA profiles allowing needs to 161 be identified (collected through questionnaires administered to MPA managers in March 2017 and complemented with a literature review) (Step 1); a stakeholder engagement process through the 162 establishment of a Local Governance Group (LGG) in each MPA, involving fishers in the decision-163 making process, ensuring local MPA needs were better understood through sharing of more diverse 164 165 points of view (Note: in some MPAs fishers were already part of the MPA management committee) 166 (Step 2); prioritisation of MPA needs, selection of governance interventions through participatory 167 processes seeking consensus in each LGG and implementation of selected interventions (Step 3); and 168 closure of the project and assessment of the successes and challenges of the interventions tested (Step 4) (access 10.6084/m9.figshare.12144789 for: project deliverables including the document 169 170 created at the beginning of the project containing all the MPA profiles; and the reports describing 171 the specific process followed in each LGG). After the period of implementation of the interventions, 172 managers were asked to rate, on a 3-point scale (from 1=low to 3=high), the performance of 173 interventions tested using three different indicators: economic feasibility, time efficiency and stakeholder participation required. Closure meeting minutes and notes were analysed and feedback 174 175 on the interventions extracted to provide a tentative guide on the overall effectiveness of each 176 implemented tool (on a 3-point scale low-high). This information was used to generate a set of web

- 177 plots, that provide a simple visualization of strengths and weaknesses of the governance categories
- 178 and each individual intervention.
- 179



- 180
- 181 **Figure 2**. Collaborative governance-intervention approach followed by the 11 pilot MPAs.
- 182

#### 183 2.3 Assessment of perceived socio-ecological effectiveness of interventions

184

To assess the perceived socio-ecological impacts of the governance interventions implemented, a questionnaire was administered to small-scale fishers a year after the start of their implementation. Fieldwork was carried out in each MPA between June - July 2018, with interviews conducted with 120 SSFs (54.3% of all fishers operating within the selected MPAs) in 10 of the 11 MPAs (for details about numbers of fishers interviewed per MPA see Supplementary Materials, Table SM1). 190 Respondents were mostly targeted through purposive, opportunistic and snowball sampling 191 (Bryman, 2012) ensuring a representative proportion of each community (i.e. the fishers operating 192 within and/or around each MPA) was interviewed ( $\geq 27\%$  of all fishers in each MPA). Three of the 193 120 fishers did not wish to respond to the questions about the perceived socio-ecological impacts of 194 the governance interventions. These interviews were maintained in the sample but due to the lack 195 of some data could not be included in all the analyses that follow. During this fieldwork period fishers from Bonifacio declared to MPA staff that they were involved in too many projects and 196 197 suffering interviewer fatigue, a common concern for projects and social researchers (Bryman, 2012). 198 They elected not to respond to the final questionnaire, however participated fully in all previous 199 activities related to the project, i.e. implementing and testing the governance interventions.

200

201 Fishers were asked if they had awareness of the initiative and governance interventions tested. This 202 allowed assessment of whether fishers beyond those directly involved in the LGG were well 203 informed. Following this, they were asked to rate their opinion, on a 5-point Likert scale from very 204 negative to very positive impact, on 9 statements related to the impact/potential impact of each 205 intervention on a set of variables describing MPA socio-ecological effectiveness: 1) the abundance of 206 fish in the MPA; 2) the quality or health of habitats in the MPA; 3) the amount of fish that small-scale 207 fishers can catch; 4) the income of small-scale fishers; 5) the relationships between MPA managers 208 and small-scale fishers; 6) the level of conflict between small-scale fishers and other users in the 209 MPA; 7) the participation of small-scale fishers in decision making processes; 8) the level of illegal fishing or poaching activities within the MPA; and 9) the support of small-scale fishers for the MPA 210 211 (Supplementary Materials, Table SM2). Surveys were designed by the project team, shared with 212 project partners for feedback, translated into local languages, pilot tested for layout and question comprehension, amended and approved in their final version by the project steering committee. 213 214 Prior to being asked for verbal consent and proceeding with the survey, small-scale fishers and MPA managers were informed about the purpose of the survey and the intended use of the data, how 215 216 data would be stored and treated anonymously and confidentially. To account for the 6 languages 217 each MPA community had a dedicated individual to conduct interviews. Survey administrators 218 received training and continuous assistance from the project team and followed a protocol on how 219 to administer the survey, aiding consistency in all the MPAs.

220

221 2.4 Data analysis

223 Descriptive tables were used to examine demographics and characteristics of small-scale fishers. 224 Small-scale fishers' perceptions about the effect of the interventions on the 9 socio-ecological 225 variables (Supplementary Materials, Table SM2) from the 10 MPAs were analysed at the level of 226 single MPAs to explore potential variability among-MPAs and represented through intervention-227 specific pie-chart maps. The data was then plotted on a Likert plot (ranging from least-most 228 potential benefit) to highlight regional patterns. The results for the nine different variables were 229 summed to create a single composite perception score capturing the overall effectiveness of the 230 governance interventions. The sum was normalized and rounded on a scale from 1 to 10. Before 231 summing the single items, internal coherence of the items in each scale was made using Chronbach's 232 alpha co-efficient. No issue with internal coherence was highlighted for any of the 9 items (always 233 >0.7). To identify potential predictors of perceived socio-ecological effectiveness of the 234 implemented interventions, perceptions about effects of the governance interventions and the 235 composite perception score were tested against a set of variables including: a) demographic 236 characteristics at the scale of fisher (age, education level and proportion of household incomes deriving from SSF); b) individual perceptions of MPA governance (extent to which decision-makers 237 238 consider fishers' point of view and needs); and c) characteristics at the location level (MPA age, 239 presence of single/multiple villages in each fishers community and overall size of fishers 240 community). Drivers of perceptions were investigated through a model-selection approach (see 241 Supplementary Materials, Text SM1 for modelling details). Given that single response items were 242 recorded as ordered categorical variables (on a scale from 1 to 5), analysis was carried out using proportional odds models, implementing in R the function 'clm' of the 'ordinal' package 243 244 (Christensen, 2018). A single model was run for 7 of the 9 perception items (perceptions on 'habitat' 245 and 'catch' were not considered for collinearity issues, see Supplementary Materials Figure SM1) and for the composite score. Following analysis of collinearity, the predictor 'Extent to which 246 247 decision-makers consider your (fisher) needs' was dropped for redundancy (Supplementary Materials Figure SM 2). Model outputs were presented as odds ratio (OR) and relative confidence 248 249 intervals (CI). All analyses were conducted in R environment (R Core Team, 2018).

250

#### 251 **3. Results**

252 3.1 MPA management and governance features

253

The survey conducted with MPA managers (step 1) highlighted that the set of 11 MPAs selected included a wide range of management contexts. MPAs differed in terms of: surface area, zoning 256 schemes, enforcement strategies, governance type, interaction with stakeholders (especially 257 fishers), management needs and activities; and several organizational characteristics such as the 258 structure of the management authority, and the presence of, style and detail in management plans 259 (Table 1). On engagement with fishers all MPA managers reported some degree of interaction: 260 54.5% (6) reported a bidirectional interaction (i.e. where fishers and the MPA management body are 261 able to express their own views and ideas); in one case the MPA management body reported a 262 proactive interaction where fishers/their representatives have a proactive interaction (i.e. fishers 263 actively propose and organise meetings); in the remaining MPAs (36.6%: 4) informal or 264 unidirectional interactions were reported, with fishers simply being informed once management 265 decisions were taken. On the number of meetings and fishers' attendance, 63.6% (7) reported 1-2 266 meetings a year are held, and fishers' attendance varied relatively evenly across all categories. The 267 majority of managers (72%: 8) reported an overall staff shortfall to manage the MPA. All MPAs 268 declared that the annual MPA budget was insufficient for all management needs. On enforcement 269 operated by MPA personnel, one management body (9%) does not perform surveillance activities 270 (Cap Roux), 4 (36%) perform interpretative/educational enforcement, and 6 (54%) performed both 271 interpretative/educational and legal enforcement. Managers declared that the biggest shortfalls 272 were enforcement, outreach programs (found to be very limited or absent in most of the cases, 9: 273 81.8%), and stakeholder engagement. See Supplementary Materials Text SM2 for an extended 274 description of the results.

Table 1. Summary information of MPA characteristics (see Supplementary Materials Text SM2 foradditional details).

МРА	Country	Area (km²)	Established	Zoning (NT=no-take, PP=partially protected)	Management authority	Number of meetings with fishers per year	Fishers attendance to meetings %	Management Plan
Egadi Islands MPA	Italy	540	1991	NT and PP	Local	1 to 2	0-25	Implemented
Portofino MPA	Italy	3.46	1999	NT and PP	Local	3 to 5	25-50	Implemented
Torre Guaceto MPA	Italy	22	1991	NT and PP	Local	>5	50-100	Implemented Includes a section for SSF management
Cabo de Palos- Islas Hormigas Marine Reserve of Fisheries Interest	Spain	19.3	1995	NT and PP	National + Regional	1 to 2	25-50	Implemented

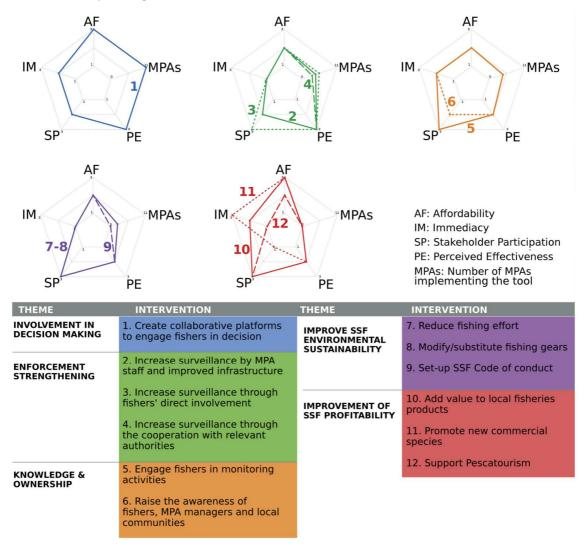
Es Freus D'Evissa I Formentera Marine Reserve of Fisheries Interest	Spain	150	1999	NT and PP	Regional	1	0-25	Implemented
Cap Roux Fishing Reserve	France	4.45	2003	NT	Local	3 to 5	50-100	Implemented
Cote Bleue Marine Park	France	100	1982	NT	Local	1 to 2	50-100	Implemented Includes a section for SSF management
Nature Reserve of Bouches de Bonifacio	France	800	1999	NT and PP	Local	1 to 2	0-25	Implemented Includes a section for SSF management
Strunjan Landscape Park	Slovenia	1.14	1990	NT and PP	Local	0	0	Prepared but not implemented yet
Telašćica Nature Park	Croatia	70	1988	NT and PP	Local	1 to 2	50-100	Implemented
Zakynthos National Marine Park	Greece	83.3	1999	NT (only for 6 months) and PP	Local	1 to 2	50-100	Prepared but not implemented yet

<sup>278</sup> 

#### 279 3.2 Selected governance interventions and feasibility

280

281 On which management interventions to implement, all LGGs selected engagement of fishers in 282 decision-making, and 10 selected interventions to improve enforcement (Figure 1 and Figure 3 for 283 details on the interventions). Improving fishers' engagement in decision-making included actions to 284 increase the number of MPA meetings held and strengthening fishers' organisations through Fishers 285 Local Action Groups (FLAGs). In one pilot site (Egadi Islands) fishers created and signed a voluntary 286 code of conduct for SSF within the MPA. Overlapping with fishers' engagement in decision-making 287 were actions to improve enforcement through fishers' direct involvement, and to improve 288 knowledge and awareness by involving fishers directly in MPA monitoring. Several MPAs committed 289 to address capacity shortfalls in enforcement, by using the project funds available to improve the 290 infrastructure and train staff to better enforce fisheries regulations. Capacity building focused on 291 ensuring MPA staff had legal authority to issue sanctions to transgressors. One LGG selected to 292 install a state-of-the-art video surveillance system that would provide wide coverage of the MPA day 293 and night. All actors were committed to this plan, however unforeseen bureaucratic and legislative 294 challenges significantly delayed the process. In terms of cost, feasibility, level of stakeholder 295 engagement required, and overall perceived effectiveness, the closing meetings and interviews with 296 MPA managers revealed that engaging fishers in decision-making required low financial investment, 297 a medium investment of time yet the impact was perceived to be very high (Figure 3). Similarly, 298 interventions tested to increase enforcement capacity were rated as having medium cost, longer time requirements and depending on which intervention, medium to high involvement from stakeholders, with a high impact expected/perceived. No interventions were expected or perceived to have low impact (Figure 3).



302

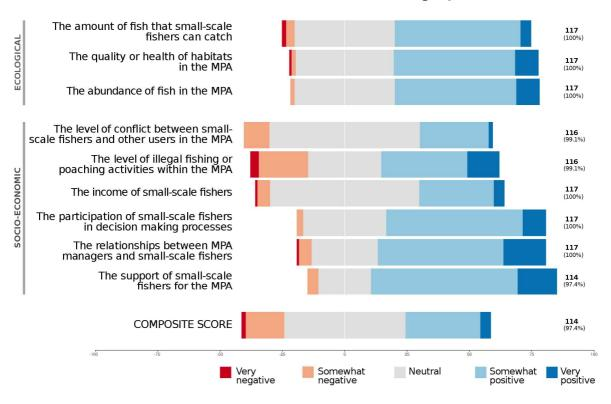
Figure 3. Web-plots showing, on a 1 (low) to 3 (high) scale, the economic affordability (AF), immediacy of implementation (IM), level of stakeholder participation (SP) as rated by MPA managers, perceived effectiveness (PE) as rated by small-scale fishers, and the number of MPAs (from 0 to 11) implementing each intervention (counter-clockwise from the top vertex of the pentagon respectively). Colours represent governance categories. Different line types (whole, dashed, dotted) are used to distinguish the different interventions along with the numbers which represent the specific interventions reported in the table.

- 311 3.3 Small-scale fishers survey sample and perceived socio-ecological outcomes
- 312

All 120 survey respondents were male small-scale fishers, mainly coming from the local villages/towns or the nearby area of each MPA. More than half of fishers were older than 50 years (Supplementary Materials, Table SM3). The majority of respondents had a middle school (39%) or elementary school degree (35%). Households were often composed by two (28%), three (24%), or four (28%) people, with 1 or 2 of them employed and contributing to the total household income. Only 32% of the respondent's family incomes were derived solely from small-scale fishing.

On awareness of the management interventions, survey results revealed that 85.5% of fishers knew about the interventions being tested. On the potential effects of governance interventions implemented, considering all the responses pooled together, 54.2% of fishers perceived positive effects, while very few fishers perceived that the implemented interventions were having or will have negative effects (6.8%) on the socio-ecological variables considered (Figure 4, Supplementary Materials Table SM4 and SM5).





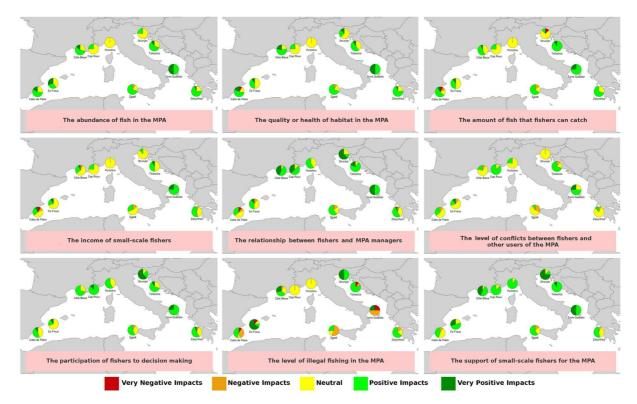
What impact do you think the changes of MPA management have had or will have on each of the following aspects?

Figure 4. Likert stacked bar-chart of fishers' perceptions regarding the potential impact the interventions had or will have on different aspects reported on the left. Within the two categories of perceptions (ecological and socio-economic), items are ordered from the most negative to the most positive. Composite score rescaled from 1-5 scale for visualization purposes. Absolute number of

respondents for each statement and %'s of the total interviewed population are reported on the right.

333

334 Concerning the amount of fish that small-scale fishers can catch, 57% stated that the interventions 335 tested in the toolkit can produce positive or very positive benefits. Concerning both the abundance 336 of fishes and the health of habitat in their MPA, 58.1% of fishers stated the new interventions adopted were producing or will produce positive or very positive effects. Concerning the level of 337 338 conflicts between fishers and others MPA users, 60% of fishers stated that the governance 339 interventions implemented in their MPAs were not (or will not) providing any benefits on reducing 340 conflict with other users. On the potential effects of illegal fishing or poaching activities within the 341 MPA the results were more heterogeneous with 23% perceiving negative effects, 30% neutral and 342 47% perceiving a positive or very positive effects. Thirty-five percent of fishers perceived a positive 343 or very positive impact on their income, while 40% of fishers perceived no impacts (neither positive 344 nor negative). The two questions concerning the potential benefits of the governance interventions 345 on fishers' participation in decision-making and the relationship with MPA managers revealed that 346 the majority of fishers (64.1% and 67%, respectively) agreed that the new governance interventions 347 were or can provide positive benefits on these two aspects. Besides these general patterns it is 348 interesting to highlight that responses were heterogeneous among MPAs, with some cases where 349 responses were generally all skewed toward positive perceptions (e.g. Torre Guaceto), while others 350 showing greater variability within the community (e.g. Cabo de Palos) (Figure 5, and please see Supplementary Materials, Text SM3 for more detail on individual MPAs). 351



353

Figure 5. Detailed perceptions for each MPA about the effects of the governance tools on each one of the aspects considered. Each aspect is represented by a map. Please see Supplementary Materials, Text SM3 for more detail on individual MPAs.

357

Finally, 74.6% believed the governance interventions are improving support for the MPA. Concerning the composite score, although variable among MPAs, an overall slight positive trend was highlighted (mean=5.9±0.13, Figure 4). It is noteworthy that there was also a significant proportion of respondents in the neutral range, perhaps due to the short-time frame since the interventions were implemented.

363

364 Proportional odds models highlighted that perceptions on the effect of the interventions on "the 365 abundance of fish" were significantly affected by the 'proportion of household income derived from 366 SSF' with positive perceptions more likely with higher proportion of income from SSF (Figure 6 details odd ratio and confidence intervals for each significant predictor). The same predictor was 367 368 found to positively and significantly affect perceptions on the effect of interventions on fishers' incomes. Concerning the perceptions on the effect of the interventions on the relationship between 369 370 fishers and MPA managers, perceptions were found to be significantly and more positively 371 correlated with increasing age of the MPA, increasing consideration of fishers' point of view in 372 decision-making and for MPAs that span multiple villages. These perceptions were found to be 373 negatively affected by increasing overall size of the fisher community. The size of the community

374 was also the only significant factor to affect the perceptions on the effects of the interventions on 375 the level of conflict between small-scale fishers and other users in the MPA, i.e. the larger the 376 community of fishers, the more likely are negative perceptions about the effect of interventions on 377 the level of conflicts. No factors significantly relate with the effect of the governance interventions 378 on the participation of small-scale fishers in decision-making. Perceptions on intervention effects on 379 the level of illegal fishing or poaching activities within the MPA were positively related to MPA age, 380 while negatively by the overall size of the SSF community. The same pattern was observed for the 381 perception of intervention effects on the support of small-scale fishers for the MPA, found to be 382 more positive with increasing MPA age and negative with increasing SSF community size. The level 383 of consideration of small-scale fishers' point of view by decision makers also positively related to the 384 perceived support for the MPA. Finally, the composite score was significantly positively related with 385 the age of the MPA and the proportion of income deriving from SSF while was negatively related to 386 the size of the community (see Supplementary Table SM6 for the full summary of the models). 387

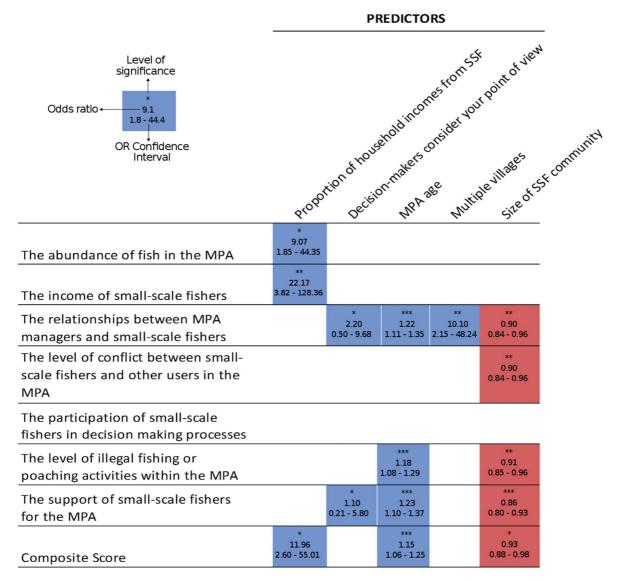


Figure 6. Significant predictors, derived from proportional odds models, for the perceptions about 389 the effects of the interventions implemented on the 9 variables considered. Perceptions on 'habitat' 390 391 and 'catch' were not considered (and are not reported here) for collinearity issues (see Methods). Composite perception score capturing the overall effectiveness of the governance interventions 392 implementation is the sum of the nine different items. Blue colour indicates positive relation with 393 predictors, red colour indicates negative relation with predictors. For each significant predictor, odds 394 ratio (OR) and the relative confidence interval (CI) are reported, together with the level of 395 significance (see legend on top-left, \* p<0.05, \*\* p<0.01, \*\*\* p <0.001). See Supplementary Table 396 397 SM6 for the full summary of the models.

398

### 399 4. Discussion

400 This research provides a multi-site study of a governance-intervention approach, quantifying the 401 perceived socio-ecological impacts of conservation interventions by small-scale fishers. Our study 402 builds on previous literature examining perceptions of conservation, that have mostly used 403 qualitative methods based on individual case studies (Bennett, 2016; Bennett et al., 2019). It extends 404 previous conservation work and research employing a participative governance-intervention 405 approach, to examine how participation in decision-making can affect perceptions and MPA support. 406 Overall, results show that small-scale fishers are interested in increasing their level of engagement in 407 decision-making and in other activities related to compliance and management (such as surveillance 408 and monitoring) in MPAs. Previous evidence highlighted that perceptions of ecological effectiveness, 409 social impacts, and good governance are drivers of local support toward MPAs (Bennett et al., 2019). 410 Our findings suggest that perceptions of these elements can be enhanced through a participative 411 governance-intervention approach. This change is a process as situations and perceptions 412 continually evolve; however, it is a positive sign that within a relatively short time period (~1year) 413 we can see progress has been made. While small-scale fishers perceived positive effects for all the 414 socio-ecological variables considered, it was those mostly associated with relationships with 415 management, participation in decision-making and overall MPA support that revealed the most 416 positive perceptions for potential/real impact. The perceived potential or real benefits associated 417 with ecological and economic factors (e.g. abundance of fishes, habitat health, availability of fish to catch and fishers' income) were more varied, given that biological results from protection take a 418 419 significant amount of time (5 years plus) (Claudet et al., 2008; Edgar et al., 2014). The timespan of 420 the initiative is insufficient to expect significant changes in these factors. The social and governance 421 factors that can be accrued are however much more immediate (Blount and Pitchon, 2007; Christie, 422 2004; Kelleher and Recchia, 1998; Mascia, 2004).

423

424 Our results highlighted that the perceived effects of tested interventions varied between MPAs and 425 also when considering the different socio-ecological variables. This could be due to, among other 426 things, the different contexts of each MPA (socioecological and in terms of MPA management and 427 governance, Bennett et al. 2020) highlighted by the significant effect of some of the predictors we 428 considered in our analyses. The fishers who reported no perceived benefits, could have done so due 429 to the short time frame the governance interventions were implemented which was perhaps 430 insufficient to modify their perceptions. Alternatively, these fishers could have already taken part in 431 previous participatory processes that were unsuccessful, or have in some way been deceived by false promises regarding the MPAs management and potential results and are therefore more
resigned to being more cautious (Chaigneau and Brown, 2016; Hogg et al., 2019).

It is important to point out that perceived benefits related to ecological and economic factors do not necessarily mirror factual improvements in these variables. Yet, perceptions represent crucial information and despite often being dismissed as anecdotal, can be effectively used to improve management (Bennett, 2016). Different methods (e.g. ecological assessment using underwater visual census or similar techniques to investigate potential change in fish abundance) can provide complementary insights and enable accurate impact assessments of biological and economic change over a longer period.

441

442 Our results concur with previous research that reveal employment of good governance processes 443 (e.g. involving stakeholders in decision-making) and management of social aspects are key for 444 ensuring local support for conservation (Bennett et al., 2019). The demand of each MPA to create 445 the LGG represented a first step towards improved engagement and is representative of the much-446 needed shift towards co-management (Hogg et al., 2013). Management arrangements developed by 447 LGGs or similar platforms, in line with what has been observed in community-based management in 448 other geographical contexts, can better align with local social and ecological conditions, conferring 449 social benefits, such as: increased collaboration and learning among partners; integration of 450 scientific and local knowledge systems; community empowerment; improved social capital, in terms 451 of social cohesion between stakeholders, a key element to increase a community's adaptive capacity 452 and to reduce vulnerability to local threats and global pressures that may threaten local small-scale 453 fisher communities livelihoods and wellbeing; and higher levels of compliance (Kittinger et al., 2013; 454 Norström et al., 2020; Silva et al., 2019; Thiault et al., 2019).

455

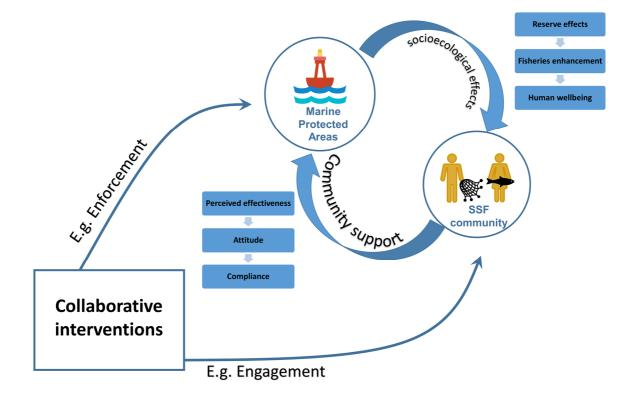
456 The findings of this study are extremely relevant considering the shortfall in MPA capacities, both in 457 terms of staff and funds, as declared by MPA managers in the 11 case study sites, and as reported 458 previously in other cases (Gill et al., 2017; Scianna et al., 2018). These features are key drivers of 459 MPA ecological effectiveness (Gill et al., 2017; Scianna et al., 2019) and therefore represent vital 460 aspects for MPA governance and management. Particularly relevant is the fact that enforcement 461 and stakeholder engagement, two elements largely acknowledged as key to enhance MPA 462 effectiveness (Di Franco et al., 2016; Edgar et al., 2014; Gill et al., 2017), represent major capacity 463 shortfalls for the investigated MPAs. From this standpoint, we have presented a number of interventions that have been perceived positively by both MPA managers and small-scale fishers to 464 465 overcome these shortfalls which sound promising to improve current MPA status. Specifically,

increased enforcement can help reduce poaching, which is now acknowledged as widespread in
MPAs globally (Bergseth et al., 2018; 2017) and represents a major threat to small-scale fisher
communities (Thiault et al., 2019).

469

470 We highlight that collaborative interventions like the ones tested in this study can rapidly enhance 471 stakeholder perceptions of MPA socio-ecological effectiveness and increase support toward MPAs. 472 This could potentially lead to enhanced stakeholders' compliance with rules, both for members of 473 local communities and also for external members through increased patrolling and voluntary 474 surveillance (Bergseth et al., 2018; Thiault et al., 2019). Increased compliance could in turn 475 contribute towards ecological benefits, that need more time to arise, and potentially impact stakeholders' livelihoods and wellbeing (through increased catches), finally creating a positive 476 477 feedback loop for stakeholder perceptions and support toward conservation initiatives i.e. a virtuous 478 cycle (Figure 7).

479



480

481

Figure 7. Conceptual scheme of the cycle linking Marine Protected Areas (MPA) socio-ecological effectiveness and community support. Blue filled boxes with arrows indicate the potential chain of elements for each item represented in the two thick curved arrows (socioecological effects, community support). Collaborative interventions can affect both the MPA and its socioecological

486 effectiveness (e.g. through enforcement and surveillance) and SSF community and its support
487 toward the MPA (e.g. through engagement and participatory decision-making).

488

489 However this cycle can be stopped, and the associated benefits quickly eroded if good governance 490 stops, shattering stakeholder trust, expectations and potentially inducing a decrease in MPA support 491 and compliance with rules (Chaigneau and Brown, 2016). This could prompt a decrease in MPA 492 socio-ecological effectiveness and induce a vicious cycle, potentially pushing the system into a socio-493 ecological trap, defined as a situation when feedback between social and ecological systems lead 494 toward an undesirable state that may be difficult or impossible to reverse (Cinner, 2011; Kittinger et 495 al., 2013). The potential shift between the virtuous and vicious cycle, with all the related societal 496 implications, stresses further the importance of giving sufficient attention to the human dimension 497 in MPAs and making use of information on both the factual and perceived socio-ecological 498 effectiveness of the MPA. From this point of view, we also highlighted that the perceived 499 effectiveness of conservation interventions can be affected by a set of elements at individual (e.g. 500 demographic), community (e.g. size) and MPA (age, size) levels, that represent potential leverage 501 points upon which to act in order to maximize perceived effectiveness and enhance support toward 502 MPAs. Specifically, perceptions of socio-ecological effectiveness are positively associated with small 503 communities, old MPAs and fishers with high proportions of household income derived from small-504 scale fisheries. It is interesting to note that our results suggest that the overall size of the fisher 505 community is relevant in shaping perceived effectiveness of the interventions. This may suggest that 506 MPA management and governance efforts, in terms of capacities and resources allocated, should be 507 planned based on the size of the community, adding to recent findings suggesting that these 508 elements should be set based on MPA surface area (Scianna et al., 2019). These two variables (size 509 of the community and MPA surface area) are not necessarily related, and further investigations 510 should be carried out to understand how and if they interact. It is also possible that in large communities economic activities are more complex and diversified, meaning they could be less 511 512 dependent on the MPA conservation status.

513

To create the virtuous cycle and/or prevent it from stopping it is crucial for an MPA to: 1) set the right conditions to determine the onset of the reserve effect, in terms for instance of increased fish biomass, that will then potentially translate into socio-economic benefits for local communities; and 2) support participation and create allies of local communities in decision-making and management processes to help generate long-term support for conservation initiatives.

520 We acknowledge that the establishment of a LGG or similar collaborative platform alone is 521 insufficient to ensure long-term change. In addition, we recommend, that future studies sample a 522 broader group of stakeholders, and extend participation in decision-making beyond small-scale 523 fishers to include a wider array of actors, especially as MPAs are often multi-use or affect a wider 524 range of actors, thus ensuring a more complete representation of community' needs.

525

526 This study has a number of relevant implications for other conservation initiatives, policy makers and 527 practitioners. First and foremost, it reveals that conservation practitioners and managers need to be 528 attentive to the quality of governance and the social impacts of conservation (Bennett and 529 Satterfield, 2018; Borrini-Feyerabend and Hill, 2015; Lockwood, 2010). It confirms the merit of 530 engaging stakeholders in long-term and well managed decision-making processes that ultimately 531 affect their livelihoods (Jentoft, 2005; Wilson, 2003). In addition, this study highlights that the 532 positive perceptions yielded were accrued by giving increased attention, effectiveness and 533 continuity to governance and management processes (Bennett et al., 2019) and not reliant on improved ecological or fisheries outcomes (as there was not enough time to see these results). 534 Second, it highlights the benefits of considering the human dimension and people's perceptions 535 536 (Bennett, 2016; Voyer et al., 2012). Monitoring people's perceptions can help confirm whether 537 and/or which management interventions can increase support for MPAs or other conservation 538 initiatives (Bennett, 2016; Hogg et al., 2019; 2017b; Voyer et al., 2012). Finally, the testing of 539 multiple interventions across different MPA contexts has provided actionable insight into the overall 540 feasibility and effectiveness of each. Given the variability of MPAs included in our relatively large and 541 heterogeneous sample, which represent a wide range of socio-ecological and governance contexts, 542 the governance approach and governance interventions tested are transferable and can likely be 543 adapted to many MPA settings globally.

544

545 Our recommendation for other MPAs aiming to increase the level of support is to permanently 546 involve stakeholders in the process. Following a similar governance intervention approach to that 547 outlined in this paper can have positive impacts on perceptions and level of support for MPAs, with 548 relatively low demands in terms of time, money and resources from the MPA and stakeholders. For 549 each of the 11 MPAs involved in this project our recommendation for the next step is to establish 550 what kind of engagement the fishers want, and perhaps employ a system of trial and error 551 experimenting with different engagement strategies until one that is suitable for all stakeholders is 552 found while still ensuring effective and efficient decision-making (Hogg et al., 2017b). In addition, we

strongly recommend that participatory decision-making processes employ neutral parties trained infacilitation, mediation and conflict resolution.

555

## 556 **5.** Conclusion

557 Engagement of local people and perceived MPA socio-ecological benefits are crucial elements for 558 garnering support for and long-term success of conservation initiatives. Here we have reported an 559 approach tested in 11 MPAs that provides clear and actionable elements that can help to support 560 this process. This study demonstrated that small-scale fishers' perceptions of MPA ecological 561 effectiveness, social impacts and good governance can be quickly enhanced through collaborative 562 conservation interventions co-produced with local communities. Although perceptions towards 563 ecological and economic outcomes were positive it was perceptions of governance and other social factors that were found to have the greatest prospect of being improved in the short-term by the 564 management interventions tested and approach applied. If MPAs and stakeholders continue to 565 566 apply these interventions, it is likely that there will also be positive impacts on ecological and 567 economic factors. The results of this study strongly suggest that conservation practitioners need to 568 be attentive to all three dimensions - ecological effectiveness, social impacts and good governance -569 during the implementation and ongoing management of conservation initiatives, yet small changes 570 in the governance structure and increased engagement of fishers and other actors can easily and 571 quickly improve overall support for conservation. It is essential to ensure good governance is 572 sustained over time and adequately resourced (financially and by full-time trained personnel who 573 can carry out participative decision-making processes).

## 574 Acknowledgements

575 This research was carried out in the framework of FishMPABlue 2 project (https://fishmpablue-576 2.interreg-med.eu/) funded by European Territorial Cooperation Programme MED and co-financed by European Regional Development Fund (ERDF). Antonio Calò was also funded by the Italian 577 Ministry of Education, University and Research (MIUR) in the framework of the PON 'Research and 578 579 Innovation 2014-2020' - section 2 'AIM: Attraction and International Mobility' - CUP 580 B74I18000300001. Authors are grateful to Frédéric Bachet, Eric Charbonnel, Francesco de Franco, Victor Decugis, Charalampos Dimitriadis, Ilenia Domina, Ivoni Fournari-Konstantinidou, Luka 581 582 Kastelic, Daniela Marzo, Lorenzo Merotto, Milena Ramov, Marie-Catherine Santoni, Leila Seddiki, 583 Francisco Sobrado-Llompart, and María Trujillo-Alarcón for their invaluable help in administering the

- questionnaires. Many thanks also to all the small-scale fishers and MPA managers that participated
- to the project.

## 586 **References**

- Armitage, D., Marschke, M., Plummer, R., 2008. Adaptive co-management and the paradox of
   learning. Glob. Environ. Change 18, 86–98. doi:10.1016/j.gloenvcha.2007.07.002
- Beier, P., Hansen, L.J., Helbrecht, L., Behar, D., 2017. A How-to Guide for Coproduction of Actionable
   Science. Conserv. Lett. 10, 288–296. doi:10.1111/conl.12300
- Bennett, N.J., 2016. Use of perceptions to improve conservation and environmental management.
   Conserv. Biol. 30, 582–592.
- Bennett, N. J., Calò, A., Di Franco, A., Niccolini, F., Marzo, D., Domina, I., Dimitriadis, C., Sobrado, F.,
  Santoni, M.-C., Charbonnel, E., Trujillo, M., Garcia-Charton, J., Seddiki, L., Cappanera, V., Grbin,
  J., Kastelic, L., Milazzo, M., Guidetti, P., 2020. Social equity and marine protected areas:
  Perceptions of small-scale fishermen in the Mediterranean Sea. Biol. Cons. 244, 108531.
- 597 https://doi.org/10.1016/j.biocon.2020.108531
- Bennett, N.J., Di Franco, A., Calò, A., Nethery, E., Niccolini, F., Milazzo, M., Guidetti, P., 2019. Local
   support for conservation is associated with perceptions of good governance, social impacts, and
   ecological effectiveness. Conserv. Lett. 12, e12640. doi:10.1111/conl.12640
- Bennett, N.J., Roth, R., Klain, S.C., Chan, K., Christie, P., Clark, D.A., Cullman, G., Curran, D., Durbin,
  T.J., Epstein, G., Greenberg, A., Nelson, M.P., Sandlos, J., Stedman, R., Teel, T.L., Thomas, R.,
  Veríssimo, D., Wyborn, C., 2017. Conservation social science: Understanding and integrating
  human dimensions to improve conservation. Biol. Conserv. 205, 93–108.
  doi:10.1016/j.biocon.2016.10.006
- Bennett, N.J., Satterfield, T., 2018. Environmental governance: A practical framework to guide
   design, evaluation, and analysis. Conserv. Lett. 11, e12600. doi:10.1111/conl.12600
- Berghöfer, A., Wittmer, H., Rauschmayer, F., 2008. Stakeholder participation in ecosystem-based
  approaches to fisheries management: A synthesis from European research projects. Mar. Policy
  32, 243–253.
- Bergseth, B.J., Gurney, G.G., Barnes, M.L., Arias, A., Cinner, J.E., 2018. Addressing poaching in marine
  protected areas through voluntary surveillance and enforcement. Nat. Sust. 1, 421–426.
  doi:10.1038/s41893-018-0117-x
- Bergseth, B.J., Williamson, D.H., Russ, G.R., Sutton, S.G., Cinner, J.E., 2017. A social–ecological
  approach to assessing and managing poaching by recreational fishers. Front. Ecol. Environ. 15,
  67–73. doi:10.1002/fee.1457
- Blount, B., Pitchon, A., 2007. An anthropological research protocol for marine protected areas:
  creating a niche in a multidisciplinary cultural hierarchy. Hum. Organ. 66, 103–111.
- Borrini-Feyerabend, G., Hill, R., 2015. Governance for the Conservation of Nature, in: Worboys, G.L.,
  Lockwood, M., Kothari, A., Feary, S., Pulsford, I. (Eds.), Protected Area Governance and
  Management. Canberra, Australia.
- Bown, N.K., Gray, T.S., Stead, S.M., 2013. Co-management and adaptive co-management: Two
  modes of governance in a Honduran marine protected area. Mar. Policy 39, 128–134.
  doi:10.1016/j.marpol.2012.09.005
- 625 Bryman, A., 2012. Social Research Methods, 4 ed. Oxford University Press, NY.
- 626 Carlsson, L., Berkes, F., 2005. Co-management: concepts and methodological implications. J. Environ.
   627 Manage. 75, 65–76. doi:10.1016/j.jenvman.2004.11.008
- 628 Cassell, C., Johnson, P., 2016. Action research: Explaining the diversity. Hum. Relat. 59, 783–814.
   629 doi:10.1177/0018726706067080
- 630 Caveen, A.J., Gray, T.S., Stead, S.M., Polunin, N.V.C., 2013. MPA policy: What lies behind the science?
  631 Mar.Policy 37, 3–10.

- Chaigneau, T., Brown, K., 2016. Challenging the win-win discourse on conservation and
   development: analyzing support for marine protected areas. Ecol. Soc 21, art36. doi:10.5751/ES 08204-210136
- 634 08204-210136
  635 Christensen, R.H.B., 2018. Cumulative link models for ordinal regression with the R package ordinal.
  636 J. Stat. Softw. 40.
- 637 Christie, P., 2004. Marine protected areas as biological successes and social failures in Southeast
   638 Asia. American Fisheries Society Symposium 42, 155–164.
- 639 Christie, P., Bennett, N.J., Gray, N.J., Aulani Wilhelm, T., Lewis, N.A., Parks, J., Ban, N.C., Gruby, R.L.,
  640 Gordon, L., Day, J., Taei, S., Friedlander, A.M., 2017. Why people matter in ocean governance:
  641 Incorporating human dimensions into large-scale marine protected areas. Mar. Policy 84, 273–
  642 284. doi:10.1016/j.marpol.2017.08.002
- 643 Chuenpagdee, R., Fraga, J., Euán-Avila, J.I., 2010. Progressing Toward Comanagement Through 644 Participatory Research. Soc. Nat. Resour. 17, 147–161. doi:10.1080/08941920490261267
- 645 Chuenpagdee, R., Pascual-Fernández, J.J., Szeliánszky, E., Alegret, J.L., Fraga, J., Jentoft, S., 2013.
  646 Marine protected areas Re-thinking their inception. Mar. Policy 39, 234–240.
  647 doi:10.1016/j.marpol.2012.10.016
- 648 Cinner, J.E., 2011. Social-ecological traps in reef fisheries. Glob. Environ. Change. 21, 835–839.
  649 doi:10.1016/j.gloenvcha.2011.04.012
- 650 Claudet, J., Guidetti, P., 2010. Fishermen contribute to protection of marine reserves. Nat. 464, 673–
  673. doi:10.1038/464673b
- Claudet, J., Osenberg, C.W., Benedetti-Cecchi, L., Domenici, P., García-Charton, J.A., Perez-Ruzafa, A.,
  Badalamenti, F., Bayle-Sempere, J., Brito, A., Bulleri, F., Culioli, J.-M., Dimech, M., Falcón, J.M.,
  Guala, I., Milazzo, M., Sánchez-Meca, J., Somerfield, P.J., Stobart, B., Vandeperre, F., Valle, C.,
  Planes, S., 2008. Marine reserves: size and age do matter. Ecol. Lett. 11, 481–489.
  doi:10.1111/j.1461-0248.2008.01166.x
- Coll, M., Piroddi, C., Albouy, C., Ben Rais Lasram, F., Cheung, W.W.L., Christensen, V., Karpouzi, V.S.,
  Guilhaumon, F., Mouillot, D., Paleczny, M., Palomares, M.L., Steenbeek, J., Trujillo, P., Watson,
  R., Pauly, D., 2011. The Mediterranean Sea under siege: spatial overlap between marine
  biodiversity, cumulative threats and marine reserves. Glob. Ecol. and Biogeogr. 21, 465–480.
  doi:10.1111/j.1466-8238.2011.00697.x
- Di Franco, A., Plass-Johnson, J. G., Di Lorenzo, M., Meola, B., Claudet, J., Gaines, S. D., GarcíaCharton, J. A., Giakoumi, S., Grorud-Colvert, K., Werner Hackradt, C., Micheli, F., Guidetti, P.,
  Linking home ranges to protected area size: The case study of the Mediterranean Sea.
  Biol. Cons. 221, 175–181. Doi: 10.1016/j.biocon.2018.03.012
- Di Franco, A., Thiriet, P., Di Carlo, G., Dimitriadis, C., Francour, P., Gutiérrez, N.L., de Grissac, A.J.,
  Koutsoubas, D., Milazzo, M., del Mar Otero, M., Piante, C., Plass-Johnson, J., Sainz-Trapaga, S.,
  Santarossa, L., Tudela, S., Guidetti, P., 2016. Five key attributes can increase marine protected
  areas performance for small-scale fisheries management. Sci. Rep. 6, 1–10.
  doi:10.1038/srep38135
- Djenontin, I.N.S., Meadow, A.M., 2018. The art of co-production of knowledge in environmental
  sciences and management: lessons from international practice. Environ. Manage. 61, 885–903.
  doi:10.1007/s00267-018-1028-3
- Edgar, G.J., Stuart-Smith, R.D., Willis, T.J., Kininmonth, S., Baker, S.C., Banks, S., Barrett, N.S.,
  Becerro, M.A., Bernard, A.T.F., Berkhout, J., Buxton, C.D., Campbell, S.J., Cooper, A.T., Davey,
  M., Edgar, S.C., Forsterra, G., Galvan, D.E., Irigoyen, A.J., Kushner, D.J., Moura, R., Parnell, P.E.,
  Shears, N.T., Soler, G., Strain, E.M.A., Thomson, R.J., 2014. Global conservation outcomes
- depend on marine protected areas with five key features. Nat. 506, 216–220.
- FAO, 2018. The state of Mediterranean and Black Sea Fisheries. General Fisheries Commission forthe Mediterranean, Rome.

- Freeman, E.R., Civera, C., Cortese, D., Fiandrino, S., 2018. Strategising stakeholder empowerment for
  effective co-management within fishery-based commons. Brit. Food J. 120, 2631–2644.
  doi:10.1108/BFJ-01-2018-0041
- Garcia, S.M., Charles, A.T., 2007. Fishery systems and linkages: from clockworks to soft watches. ICES
   J. Mar. Sci. 64, 580–587. doi:10.1093/icesjms/fsm013
- 686 Giakoumi, S., Scianna, C., Plass-Johnson, J., Micheli, F., Grorud-Colvert, K., Thiriet, P., Claudet, J., Di
  687 Carlo, G., Di Franco, A., Gaines, S.D., García-Charton, J.A., Lubchenco, J., Reimer, J., Sala, E.,
  688 Guidetti, P., 2017. Ecological effects of full and partial protection in the crowded Mediterranean
  689 Sea: a regional meta-analysis. Sci. Rep. 7, 1–12.
- Gill, D.A., Mascia, M., Ahmadia, G.N., Glew, L., Lester, S.E., Barnes, M., Craigie, I., Darling, E.S., Free,
  C.M., Geldmann, J., Holst, S., Jensen, O.P., White, A.T., Basurto, X., Coad, L., Gates, R.D.,
  Guannel, G., Mumby, P.J., Thomas, H., Whitmee, S., Woodley, S., Fox, H.E., 2017. Capacity
  shortfalls hinder the performance of marine protected areas globally. Nat. 1–16.
  doi:10.1038/nature21708
- Gomei, M., Abdulla, A., Schröder, C., Yadav, S., Sanchez-Rodriguez, A., Abdel, M.D., 2019. *Towards* 2020: how Mediterranean countries are performing to protect their sea. WWF.
- 697 Greenwood, D.J., Levin, M., 2007. Introduction to Action Research. SAGE, Thousand Oaks, CA.
- 698 Guidetti, P., Claudet, J., 2010. Comanagement Practices Enhance Fisheries in Marine Protected 699 Areas. Conserv. Biol. 24, 312–318. doi:10.1111/j.1523-1739.2009.01358.x
- Guidetti, P., Milazzo, M., Bussotti, S., Molinari, A., Murenu, M., Pais, A., Spanò, N., Balzano, R.,
   Agardy, T., Boero, F., Carrada, G., Cattaneo-Vietti, R., Cau, A., Chemello, R., Greco, S.,
- Manganaro, A., Notarbartolo di Sciara, G., Russo, G.F., Tunesi, L., 2008. Italian marine reserve
   effectiveness: Does enforcement matter? Biol. Conserv. 141, 699–709.
- Hattam, C.E., Mangi, S.C., Gall, S.C., Rodwell, L.D., 2014. Social impacts of a temperate fisheries
  closure: understanding stakeholders' views. Mar. Policy 45, 269–278.
  doi:10.1016/j.marpol.2013.09.005
- Hogg, K., Gray, T., Noguera- Méndez, P., Semitiel-García, M., Young, S., 2019. Interpretations of MPA
  winners and losers: a case study of the Cabo De Palos-Islas Hormigas Fisheries Reserve. Marit.
  Stud. 18, 159–171. doi:10.1007/s40152-019-00134-5
- Hogg, K., Noguera-Méndez, P., Semitiel- García, M., 2017a. Lessons from three north-western
  Mediterranean MPAs: A governance analysis of Port-Cros National Park, Tavolara Punta-Coda
  Cavallo and Ustica. Mar. Policy. doi:10.1016/j.marpol.2017.10.034
- Hogg, K., Noguera-Méndez, P., Semitiel- García, M., Giménez-Casalduero, M., 2013. Marine
  protected area governance: Prospects for co-management in the European Mediterranean.
  Advan. Ocean. Limnol. 4, 241–259.
- Hogg, K., Noguera-Méndez, P., Semitiel- García, M., Gray, T., Young, S., 2017b. Controversies over
  stakeholder participation in marine protected area (MPA) management: A case study of the
  Cabo de Palos-Islas Hormigas MPA. Ocean. Coast. Manage. 144, 120–128.
- 719 doi:10.1016/j.ocecoaman.2017.05.002
- Hogg, K., Semitiel- García, M., Noguera-Méndez, P., Antonio García-Charton, J., 2017c. A governance
  analysis of Cabo de Palos-Islas Hormigas and Cabo de Gata-Níjar Marine Protected Areas, Spain.
  Mar. Policy. doi:10.1016/j.marpol.2017.10.035
- Jentoft, S., 2005. Fisheries co-management as empowerment. Mar. Policy 29, 1–7.
  doi:10.1016/j.marpol.2004.01.003
- Jentoft, S., Pascual-Fernández, J.J., la Cruz Modino, de, R., Gonzalez-Ramallal, M., Chuenpagdee, R.,
  2012. What Stakeholders Think About Marine Protected Areas: Case Studies from Spain. Hum.
  Ecol. 40, 185–197.
- Jentoft, S., Son, T.C., Bjørkan, M., 2007. Marine Protected Areas: A Governance System Analysis.
   Hum. Ecol. 35, 611–622. doi:10.1007/s10745-007-9125-6
- Jones, P., Qiu, W., De Santo, E.M., 2011. Governing Marine Protected Areas–Getting the Balance
   Right. Technical Report, United Nations Environment Programme 126.

- Kelleher, G., Recchia, C., 1998. Editorial: lessons from marine protected areas around the world.
   Parks 8, 1–4.
- Kerwath, S.E., Winker, H., Götz, A., Attwood, C.G., 2013. Marine protected area improves yield
  without disadvantaging fishers. Nat. Commun. 4, 1–6. doi:10.1038/ncomms3347
- Kittinger, J.N., Finkbeiner, E.M., Ban, N.C., Broad, K., Carr, M.H., Cinner, J.E., Gelcich, S., Cornwell,
   M.L., Koehn, J.Z., Basurto, X., Fujita, R., Caldwell, M.R., Crowder, L.B., 2013. Emerging frontiers
   in social-ecological systems research for sustainability of small-scale fisheries. Curr. Opin. Env.
   Sust. 5, 352–357. doi:10.1016/j.cosust.2013.06.008
- Leleu, K., Alban, F., Pelletier, D., Charbonnel, E., Letourneur, Y., Boudouresque, C.F., 2012. Fishers'
   perceptions as indicators of the performance of Marine Protected Areas (MPAs). Mar.Policy 36,
   414–422.
- Lockwood, M., 2010. Good governance for terrestrial protected areas: A framework, principles and
   performance outcomes. J. Environ.Manage. 91, 754–766. doi:10.1016/j.jenvman.2009.10.005
- Lubchenco, J., Grorud-Colvert, K., 2015. Making waves: The science and politics of ocean protection.
   Sci. Mag. 350, 382–383. doi:10.1126/science.aad5443
- Mackinson, S., Wilson, D.C., Galiay, P., Deas, B., 2011. Engaging stakeholders in fisheries and marine
   research. Mar.Policy 35, 18–24.
- Mascia, M., 2004. Social dimensions of marine reserves, in: Sobel, J., Dahlgren, C. (Eds.), Marine
   Reserves: a Guide to Science, Design and Use. Island Press, Washington, USA, p. 164.
- Mascia, M., Claus, C.A., Naidoo, R., 2010. Impacts of Marine Protected Areas on Fishing
   Communities. Conserv. Biol. 24, 1424–1429. doi:10.1111/j.1523-1739.2010.01523.x
- MedPAN, SPA-RAC, 2019. The 2016 status of Marine Protected Areas in the Mediterranean. SPA-RAC
   & MedPAN, Tunis.
- Micheli, F., Halpern, B.S., Walbridge, S., Ciriaco, S., Ferretti, F., Fraschetti, S., Lewison, R., Nykjaer, L.,
   Rosenberg, A.A., 2013. Cumulative Human Impacts on Mediterranean and Black Sea Marine
   Ecosystems: Assessing Current Pressures and Opportunities. PLoS One 8, e79889.
   doi:10.1371/journal.pone.0079889
- Nenadovic, M., Epstein, G., 2016. The relationship of social capital and fishers' participation in multi level governance arrangements. Environ. Sci. Policy. 61, 77–86.
- Norström, A.V., Cvitanovic, C., Löf, M.F., West, S., Wyborn, C., Balvanera, P., Bednarek, A.T., Bennett,
  E.M., Biggs, R., de Bremond, A., Campbell, B.M., Canadell, J.G., Carpenter, S.R., Folke, C., Fulton,
  E.A., Gaffney, O., Gelcich, S., Jouffray, J.-B., Leach, M., Le Tissier, M., Martín-López, B., Louder,
- E., Loutre, M.-F., Meadow, A.M., Nagendra, H., Payne, D., Peterson, G.D., Reyers, B., Scholes, R.,
- Speranza, C.I., Spierenburg, M., Stafford-Smith, M., Tengö, M., van der Hel, S., van Putten, I.,
  Osterblom, H., 2020. Principles for knowledge co-production in sustainability research. Nat.
  Sust. 461, 1–9. doi:10.1038/s41893-019-0448-2
- Pollnac, R., Christie, P., Cinner, J.E., Dalton, T., Daw, T.M., Forrester, G.E., Graham, N.A.J.,
  McClanahan, T.R., 2010. Marine reserves as linked social–ecological systems. PNAS 107, 18262–
  18265. doi:10.1073/pnas.0908266107
- R Core Team, 2018. R: A language and environment for statistical computing. R Foundation for
   Statistical Computing, Vienna, Austria.
- Rodela, R., Swartling, Å.G., 2019. Environmental governance in an increasingly complex world:
   Reflections on transdisciplinary collaborations for knowledge coproduction and learning.
   Environ. Policy Governance. 29, 83–86. doi:10.1002/eet.1842
- Sala, E., Costello, C., Dougherty, D., Heal, G., Kelleher, K., Murray, J.H., Rosenberg, A.A., Sumaila, R.,
  2013. A General Business Model for Marine Reserves. PLoS One 8, e58799.
- 778 doi:10.1371/journal.pone.0058799
- Scianna, C., Niccolini, F., Bianchi, C.N., Guidetti, P., 2018. Applying organization science to assess the
   management performance of Marine Protected Areas: An exploratory study. J. Environ.
- 781 Manage. 223, 175–184. doi:10.1016/j.jenvman.2018.05.097

- Scianna, C., Niccolini, F., Gaines, S.D., Guidetti, P., 2015. "Organization Science": A new prospective
  to assess marine protected areas effectiveness. Ocean. Coast. Manage. 116, 443–448.
  doi:10.1016/j.ocecoaman.2015.09.005
- Scianna, C., Niccolini, F., Giakoumi, S., Di Franco, A., Gaines, S.D., Bianchi, C.N., Scaccia, L., Bava, S.,
  Cappanera, V., Charbonnel, E., Culioli, J.-M., Di Carlo, G., De Franco, F., Dimitriadis, C., Panzalis,
  P., Santoro, P., Guidetti, P., 2019. Organization Science improves management effectiveness of
- 788 Marine Protected Areas. J. Environ. Manage. 240, 285–292. doi:10.1016/j.jenvman.2019.03.052
- Silva, M.R.O., Pennino, M.G., Lopes, P.F.M., 2019. Social-ecological trends: managing the
  vulnerability of coastal fishing communities. Ecol. Soc 24, art4–36. doi:10.5751/ES-11185240404
- Thiault, L., Gelcich, S., Cinner, J.E., Tapia Lewin, S., Chlous, F., Claudet, J., 2019. Generic and specific
   facets of vulnerability for analysing trade-offs and synergies in natural resource management.
   People and Nature 1, 573–589. doi:10.1002/pan3.10056
- Voyer, M., Gladstone, W., Goodall, H., 2012. Methods of social assessment in Marine Protected Area
   planning: Is public participation enough? Mar.Policy 36, 432–439.
- 797 Wilson, D.C., 2003. The community development tradition and fisheries co-management, in: The
- 798 Fisheries Co-Management Experience. Kluwer Academic Pub, pp. 17–29.

