

Modeling interaction traces of an online panel: From raw interaction traces to actionable indicators: lessons learned

Simon Dellac, Elodie Petorin

► To cite this version:

Simon Dellac, Elodie Petorin. Modeling interaction traces of an online panel: From raw interaction traces to actionable indicators: lessons learned. European Survey Research Association (ESRA), Jul 2019, Zagreb, Croatia. 10.5281/zenodo.3765240. hal-03462872

HAL Id: hal-03462872 https://hal.science/hal-03462872v1

Submitted on 2 Dec 2021

HAL is a multi-disciplinary open access archive for the deposit and dissemination of scientific research documents, whether they are published or not. The documents may come from teaching and research institutions in France or abroad, or from public or private research centers. L'archive ouverte pluridisciplinaire **HAL**, est destinée au dépôt et à la diffusion de documents scientifiques de niveau recherche, publiés ou non, émanant des établissements d'enseignement et de recherche français ou étrangers, des laboratoires publics ou privés.





Modeling interaction traces of an online panel

From raw interaction traces to actionable indicators: lessons learned

8th European Survey Research Association conference July 2019, Zagreb **Simon DELLAC Elodie PETORIN** (both CDSP, Sciences Po) doi:10.5281/zenodo.3765240

Creative Commons Attribution 4.0 International (CC BY 4.0)

ELIPSS : Longitudinal Study by Internet for the Social Sciences

- → Probability-based online panel
- → Monthly questionnaires designed by researchers
- → Device and internet access provided to panel member
- → Around 2400 panel members in June 2019

Panel ELIPSS, bonjour

- → Methodological corpus to standardize processes
- → Different layers of processes over the years
- → Recording of every interactions and/or actions
- → Incident ticket tracking and follow up calls

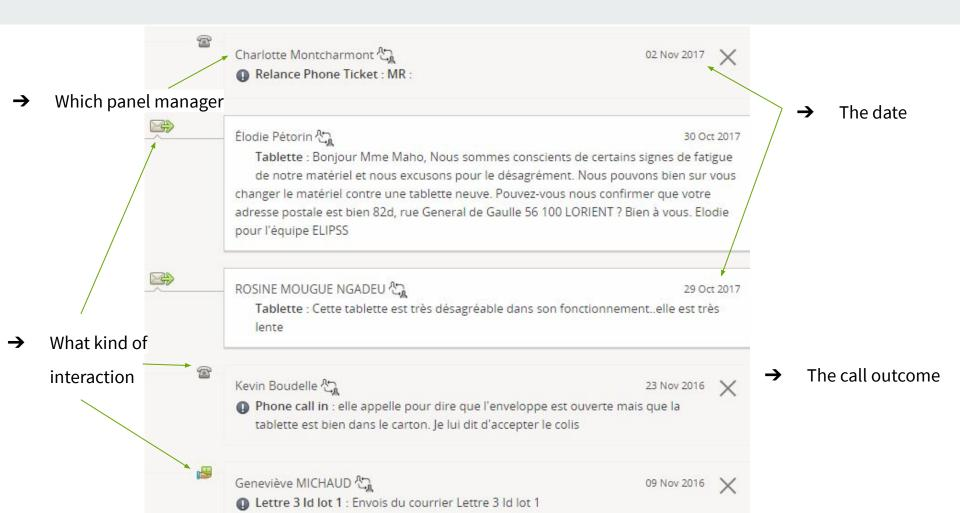
Panel management system

- → In-house tool
- → ELIPSS

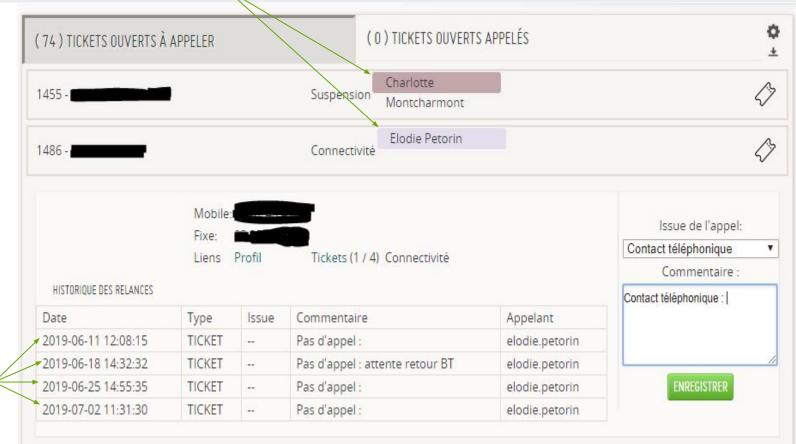
identification

- → Contact information
- → Passwordmodification

MATÉRIEL ÉDITER	DÉSACTIVER CHANGER MDP
Groupes	invi-enquête
Tx rép	1/32 (3%)
Dern enq	14 déc. 2017
Coord	Oui
Tickets	0/3
Relance	R0 🕨
IMEI	354438070050137
Identifiant Xenmobile	s0007
Dernière authentification	27 septembre 2018 18:17
Tél. tablette	0762016885
Jours d'absences	0
Femto	Non
	Groupes Tx rép Dern enq Coord Tickets Relance IMEI Identifiant Xenmobile Dernière authentification Tél. tablette Jours d'absences



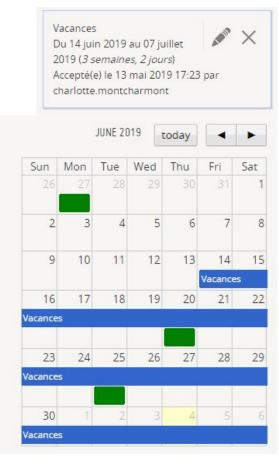
→ Which panel manager



The date

9 99216 - PETORIN_STA ablette cassée (<i>Cassé</i>)	FF2 ELODIE	09 Juil 201	9 → 09 Juil 2019 (6)
Q	Label Cassé •	Statut du ticket	VALIDER
lodie.pétorin	- 20 44 005 00 52 4		09 Juil 2019
eturn package number	: 8K4160566734		Cassé 🗙 🕇
élodie.pétorin	he panelist the broken tablet procedure		09 Juil 2019 🔶
none can rexplain to t	ne parlenst the broken ablet procedure		Cassé 🗙 🔶
élodie.pétorin Received by email : My t do we proceed ?	ablet was on the table and my cat pushed it, it	t fell o the ground. I'm sorry but the sc	09 Juil 2019 reen is broken now. How
			Cassé 🗙
élodie.pétorin imei : 354438070050137			09 Juil 2019
mer. 554456676650157			Cassé 🗙

- Incident reason
- Resolution Step
- Contact type
- Interaction abstract



lours d'absences	23
ours u abserres	23



- → Absence period
- → Acceptance date
- → Unavailability reason
- → How many days in the panel lifetime



as of March 2019

- → 76 surveys
- → 3 556 panelists (2400 still active)
- → 25 000 phone calls
- → 510 000 messages (sms, in app, push)
- → 5 800 tickets
- → 4 500 follow up letters
- → 6 million survey paradata records

— Panel management: what impact on response behaviour

Our intuition: resources allocated for panel management have a large impact on response rate and panel attrition.

Stakes:

- → Review the practices + tools developed for each need
- → Cleanse our large / old database tables
- → Publish an exploitable dataset
- → Eventually learn from our design choices

Interaction traces as a dataset

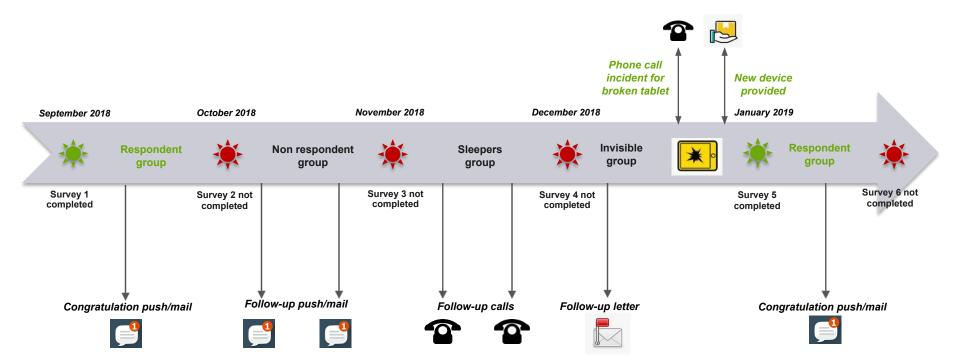
Our choice: produce two distinct atomic timelines:

- → The set of events between a panelist and the panel management system
- → The set of events between a panelist and the surveys


Event types

- → 'Easy' to build: follow-ups, incidents, phone call motive, survey interactions...
- → Hard to build: messages → laborious parsing

Panelist timeline







From raw to derived traces

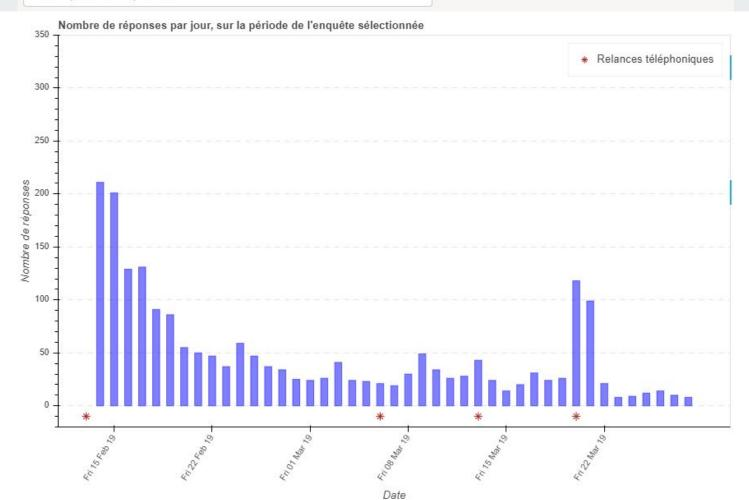
Combined together, enhanced with panelist demographics, raw data become meaningful

Questions:

- → What parameters influence response rates/behaviors and how?
- → Can we identify standard profiles that inform us on response behavior?
- → Do we have more leverage on certain group of people?

Enquête





.

Work in progress

Regarding the publication of the dataset:

- → Establishing which interactions to keep √
- ightarrow Building a dataset based on the interactions corpus $\sqrt{}$
- → Documentation ×
- ➔ Integrating panelists socio-demographic data X

Lessons learned

→ On general strategies

- More A/B testing throughout the panel lifespan
- → On a development/database perspective
 - ♦ change of people + change of practices → inhomogeneous data
- → On in-app tools improvements
 - Incident ticket tracking → missing information about the panelist contact mode

Thank you!

elodie.petorin@sciencespo.fr

simon.dellac@sciencespo.fr