

Properties of A Supercritical Quasi-Perpendicular Interplanetary Shock Propagating in Super-Alfvénic Solar Wind: from MHD to Kinetic Scales

Mingzhe Liu, Zhongwei Yang, D. Liu Ying, Bertrand Lembège, Karine Issautier, Lynn Bruce Wilson Iii, Siqi Zhao, Vamsee Krishna Jagarlamudi,

Xiaowei Zhao

► To cite this version:

Mingzhe Liu, Zhongwei Yang, D. Liu Ying, Bertrand Lembège, Karine Issautier, et al.. Properties of A Supercritical Quasi-Perpendicular Interplanetary Shock Propagating in Super-Alfvénic Solar Wind: from MHD to Kinetic Scales. 23rd EGU General Assembly, Apr 2021, Online, Unknown Region. 10.5194/egusphere-egu21-4908. hal-03451671

HAL Id: hal-03451671 https://hal.science/hal-03451671

Submitted on 2 Mar 2022

HAL is a multi-disciplinary open access archive for the deposit and dissemination of scientific research documents, whether they are published or not. The documents may come from teaching and research institutions in France or abroad, or from public or private research centers. L'archive ouverte pluridisciplinaire **HAL**, est destinée au dépôt et à la diffusion de documents scientifiques de niveau recherche, publiés ou non, émanant des établissements d'enseignement et de recherche français ou étrangers, des laboratoires publics ou privés.

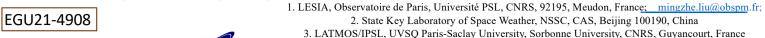
Properties of A Supercritical Quasi-Perpendicular Interplanetary Shock Propagating in Super-Alfvénic Solar Wind: from MHD to Kinetic Scales

Mingzhe Liu^{1,2,3}, Zhongwei Yang², Ying D. Liu^{2,4}, Bertrand Lembège³, Karine Issautier¹, L. B. Wilson III⁵, Siqi Zhao⁶, Vamsee Krishna Jagarlamudi⁷, Xiaowei Zhao²

4. University of Chinese Academy of Sciences, Beijing 100049, China

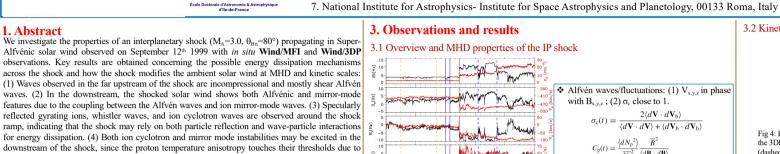
5. NASA Goddard Space Flight Center, Code 672, Greenbelt, Maryland, MD20707, USA

6. Deutsches Elektronen Synchrotron (DESY), Platanenallee 6. D-15738 Zeuthen, Germany



1200

bservatoire | PSI



the enhanced proton temperature anisotropy. (5) Whistler heat flux instabilities excited around the shock give free energy for the whistler precursors, which help explain the isotropic electron number and energy flux together with the normal betatron acceleration of electrons across the shock. (6) The shock may be somehow connected to the electron foreshock region of the Earth's bow shock, since $B_x > 0$, $B_y < 0$, and the electron flux varies only when the electron pitch angles are less than $PA = 90^{\circ}$, which should be further investigated.

2. Research background and motivations 2.1 Research background

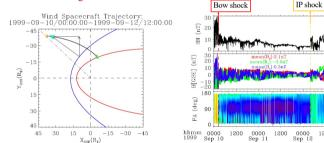


Fig 1: (Left) Wind Satellite orbit (green) with empirical model bow shock (blue, see Peredo et al., 1995) and magnetopauso (red, see Roelof & Sibeck., 1993) plotted for reference. The triangle and diamond respectively represent the start and end of Wind trajectory. The asterisk denotes the position where an IP shock was detected by Wind. (Right) The Wind observations which corresponds to the trajectory shown in the left. From top to bottom, the panels show the magnetic field magnitude. GSE components of the magnetic field, pitch-angle distribution of 340 eV electrons.

- IP Shock Information Obtained from SDAT (Vinas & Scudder 1986). (1) Mf=2.1 & MA=3.0: Supercritical; θBn=80 deg: Quasi-perpendicular; (2) |B| increases across the shock: Fast shock; Vshn=532.8 km/s > Vp : Forward shock.
- The IP shock was immersed in the quasi-parallel region of the Earth's bow shock. (1) Time: 03:57:56 UT on September 12th, 1999
- (2) Location: GSE (33.1, -38.1, -3.9) RE; To the Earth's bow shock: ~34.0 RE. 2.2 Motivations
- > When IP shocks are Earth-directed, how IP shock interact with the foreshock region of Earth's bow shock? Mutual affectation on each other.
- > Alfvén waves/fluctuations are usually observed in the foreshock region of Earth's bow shock (eg., Wang et al., 2015 and references therein): Properties of IP shock propagating in the high-Alfvénic solar wind.
- > The properties of the bow-shock-reflected electrons and how they are affected by the IP shock.



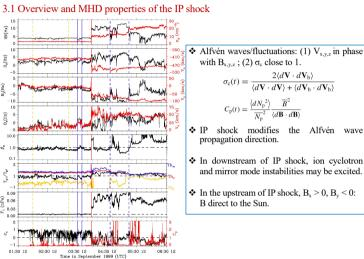
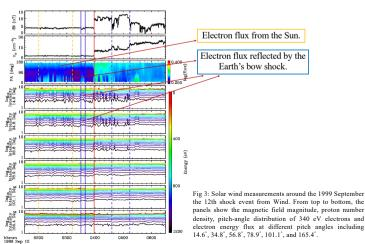



Fig 2: Solar wind measurements around the 1999 September the 12th shock event from Wind. From top to bottom, the panels show the comparison between magnetic field strength and proton number density, the comparison between X (Y, Z) component of magnetic field and proton bulk velocity in Geocentric Solar Ecliptic (GSE) coordinates, plasma βp, the ratio of the perpendicular temperature to the parallel temperature with thresholds of ion cyclotron (red), mirror-mode (blue) and firehose (vellow) instabilities for comparison, the total plasma pressure (proton thermal pressure plus magnetic pressure), and the comparison between cross-helicity and the compressibility, respectively. The red vertical line marks the shock propagating in the the ambient solar wind. The region denoted by two blue dashed vertical lines in the downstream of the shock are mirror mode wave structures





ACAV

*** île**deFrance

Fig 4: Evolution of the ion distributions (in the solar wind frame) across the shock ramp obtained from the 3DP/PESA-High instruments. Projected onto the planes are the following: shock normal direction (dashed red line), shock surface (solid red line), and solar wind velocity direction (solid black line).

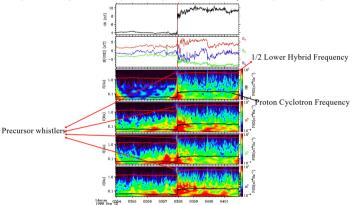


Fig 5: Wavelet analysis of the magnetic measurements around the 1999 September the 12th shock case. From top to bottom, the panels show the magnetic field magnitude, GSE components of the magnetic field, wavelet analysis of magnetic field magnitude |B| and components including Bx, By and Bz, respectively.

		$ h = h + c _c$	<i>β</i> ∥c	$n_{ce}(cm^{-3})$	$n_{he}(cm^{-3})$	n_{he}/n_{ce}	Whistler heat flux instabilities
03:57:49-03:57:52 0	0.71 0.65	9.85	1.61	3.61	0.27	0.075	
03:57:52-03:57:55 0	0.72 0.89	6.90	1.67	2.27	0.20	0.087	(1)Unstable when $T_{\perp h}/T_{\parallel h} > 1.01$;
03:57:55-03:57:58 1	.10 1.09	7.56	0.84	4.27	0.27	0.063	
03:57:58-03:58:02 1	.03 1.10	10.31	1.10	7.35	0.10	0.014	(2)Stable when $\beta_{\parallel c} \leq 0.25$.
03:58:02-03:58:05 0	.98 1.07	10.31	1.23	7.20	0.10	0.015	

Table 1: Wind/3DP Electron Parameters from EESA-Low Burst Mode Data.

4. Discussion and perspective

- ✓ Starting from the Earth's bow shock, its electron foreshock region can reach more than 34 R_F.
- ✓ The electrons coming from both the Sun and the Earth's bow shock are pitch-angle scattered across the shock by both the whistler heat flux instabilities and normal betatron acceleration.
- The IP shock modifies the properties of the waves/fluctuation at the Earth's foreshock region (eg., propagation direction, compression).

✓ The evolution of the turbulence across the IP shock needs to be further investigated.