

Spatio-temporal variations in chemical pollutants found among urban deposits match changes in thiopurine S-methyltransferase-harboring bacteria tracked by the tpm metabarcoding approach

Axel Aigle, Emilie Bourgeois, Laurence Marjolet, Sabine Houot, Dominique Patureau, Benoit Cournoyer, Wessam Galia, Yannick Colin, Rayan Bouchali, Romain Marti, et al.

▶ To cite this version:

Axel Aigle, Emilie Bourgeois, Laurence Marjolet, Sabine Houot, Dominique Patureau, et al.. Spatiotemporal variations in chemical pollutants found among urban deposits match changes in thiopurine S-methyltransferase-harboring bacteria tracked by the tpm metabarcoding approach. Science of the Total Environment, 2021, 767, pp.145425. 10.1016/j.scitotenv.2021.145425. hal-03445972

HAL Id: hal-03445972 https://hal.science/hal-03445972

Submitted on 13 Feb 2023 $\,$

HAL is a multi-disciplinary open access archive for the deposit and dissemination of scientific research documents, whether they are published or not. The documents may come from teaching and research institutions in France or abroad, or from public or private research centers. L'archive ouverte pluridisciplinaire **HAL**, est destinée au dépôt et à la diffusion de documents scientifiques de niveau recherche, publiés ou non, émanant des établissements d'enseignement et de recherche français ou étrangers, des laboratoires publics ou privés.



Distributed under a Creative Commons Attribution - NoDerivatives 4.0 International License

Spatio-temporal variations in chemical pollutants found among urban deposits match changes in thiopurine *S-*, *Se*methyltransferase-harboring bacteria tracked by the *tpm* metabarcoding approach

Axel Aigle¹, Yannick Colin^{1#}, Rayan Bouchali¹, Emilie Bourgeois¹, Romain Marti¹, Sébastien Ribun¹, Laurence Marjolet¹, Adrien C. M. Pozzi¹, Boris Misery¹^{\U05}, Céline Colinon¹, Claire Bernardin-Souibgui¹, Laure Wiest², Didier Blaha¹, Wessam Galia¹, Benoit Cournoyer¹

¹Université de Lyon, Université Claude Bernard Lyon 1, VetAgro Sup, UMR Ecologie Microbienne, CNRS 5557, INRA 1418, Research team «Bacterial Opportunistic Pathogens and Environment», 69280 Marcy L'Etoile, France; and ²Université de Lyon, Université Claude Bernard Lyon 1, Institut des Sciences Analytiques, CNRS 5280, 5 rue de la Doua, 69100, Villeurbanne, France.

[#]Present address : Normandie Université, UNIROUEN, UNICAEN, [#]UMR CNRS 6143, Morphodynamique Continentale et Côtière, 76000 Rouen, and [#]ABTE, 14000 Caen, France

Corresponding author:

B. Cournoyer, UMR Microbial Ecology, CNRS 5557, CNRS 1418, VetAgro Sup, Main building, aisle 3, 1st floor, 69280 Marcy-L'Etoile, France. Tel. (+33) 478 87 56 47. Fax. (+33) 472 43 12 23. Email: benoit.cournoyer@vetagro-sup.fr

Running title: Bacterial exposure to high priority pollutants

Keywords: urban ecology, pollutants, *tpm* metabarcoding, DADA2, Mothur, sediments, ecotoxicology

1 **1. Introduction**

2 Urban road deposits lead to the formation of novel habitats for micro-organisms (Reese et al., 2016). They are made of organic matter, plant debris, solid wastes (sand, gravels, plastics) and 3 mixtures of chemical pollutants (Grimm et al., 2008). Their microbiome can be considered 4 representative of the forces and components which led to their aggregation into structured 5 matrices often termed sediments. These road deposits and sediments represent an opportunity for 6 deciphering the outdoor urban microbiome, and investigate the incidence of combined exposures 7 to high risk priority pollutants on their diversity. During rain events, these deposits are partly 8 washed off, and are often transferred into a separated network of pipes devoted to the 9 10 management of urban waters. This network will transfer the stormwaters into either rain gardens, ditches, rivers, brooks, or detention and infiltration basins (Sébastian et al., 2014). Detention 11 basins are frequently used in urban contexts to: (1) mitigate runoff peak flows and protect 12 downstream areas from flooding, and (2) remove some pollutants from urban waters by favoring 13 settling of the suspended matters prior transfer of the waters to an infiltration basin (Yan et al., 14 15 2014) that will contribute at recharging a connected aquifer (Voisin et al., 2018). While detention basins represent efficient technical devices for handling urban waters, they also offer an 16 opportunity to gain access to urban road deposits and sediments from a well-defined urban 17 watershed. These deposits can then be used as reference matrices to evaluate the local spread of 18 19 hazardous chemicals (Becouze-Lareure et al., 2018) and biological agents (Bernardin-Souibgui 20 et al., 2018a).

The selective forces and constraints that can impact the microbiome of urban deposits and their related more organized sediments among a detention basin include the (1) chemical interactions that will affect the aggregation / disaggregation of particles (Badin et al., 2008; Crawford et al., 2012), (2) toxicity of the co-mobilized chemical pollutants (Gonzalez-Merchan et al., 2014), (3) the hydrodynamic parameters that will generate variable flows, turbulences, and

shearing forces impacting the structure of the deposits and related sediments (Yan et al., 2014), 26 (4) weather conditions including temperature and duration of dry periods, and (5) biological 27 interactions such as predation e. g. nematodes, amoeba or the development of a plant cover 28 29 which can lead to a production of antimicrobials or favor the enrichment of certain microbial taxa e. g. phytopathogens (Cournoyer et al., 1995) or rhizosphere bacteria (Balandreau et al., 30 2001). 16S rRNA gene Operational Taxonomic Unit (OTU) profilings of urban deposits and 31 sediments were recently found to be sufficiently informative to infer the incidence of some of the 32 above constraints on urban microbiomes. Their genetic structures were found indicative of the 33 sources of their physical components such as soil and fecal matters (Marti et al., 2017a). 34 Similarly, 16S rRNA gene OTU patterns of urban soils were found strongly structured by 35 physico-chemical constraints such as pH (Yan et al., 2016), and Mn, Ni, Sb and Tl 36 concentrations (Xu et al., 2014). Their OTU patterns were shown to contain DNA imprints 37 38 matching the urbanization level of their surrounding area (Xu et al., 2014). These observations supported the hypothesis that urban deposits should contain DNA signatures indicative of their 39 40 geographical origin but also of human activities and associated pollutants driving the 41 differentiation of their microbiome. In fact, Cd, Cr, Ni, Pb, fluorene, and chrysene concentrations were found to be strongly correlated to 16S rRNA gene OTU patterns of urban deposits when 42 accumulating in a detention basin (Marti et al., 2017a). Harsher environmental constraints 43 building-up over time due to pollutant accumulations in such basins were also found to increase 44 the occurrence of extremophiles such as Acidibacter and Haliangium (Marti et al., 2017a). 45

In order to go deeper into the analysis of the incidence of multiple chemical stressors on urban microbiomes, the ecology of the *tpm* gene encoding the bTPMT (bacterial thiopurine methyltransferase) enzyme was explored. bTPMTs are involved in the transformation of toxic S-, Se-, Te-containing substances. It was initially described as a detoxifying process for metalloidbased oxyanions, and to be a key component of resistomes expressed to fight the deleterious

effects of highly oxidative molecules (Cournoyer et al., 1998; Prigent-Combaret et al., 2012). 51 52 The bTPMT can induce the depletion of these toxic metalloid-based oxyanions by driving their transformation into volatile methylated metalloids (Prigent-Combaret et al., 2012). However, 53 bTPMTs are likely to have a much broader range of substrates. In fact, they were shown to 54 inactivate 6-mercaptopurine (6-MP) drugs through S-methylation (Cournoyer et al., 1998). 55 Furthermore, the human (h) and mice TPMT orthologs were found to be involved in the 56 biotransformation of several toxic cellular by-products and pharmaceuticals (e. g. Katara and 57 Kuntal, 2016). The human TPMT is considered essential to circumvent the lethal effects of 6-58 MPs by favoring chemical conjugation reactions making these drugs more prone to excretion. 6-59 60 MP and the related azathioprine are commonly used to treat leukemia, rheumatic diseases, inflammatory bowel diseases, and to favor solid organ transplantations (Coussement et al., 2016; 61 Ford and Berg, 2010). TPMTs were found distributed among about 150 bacterial genera mainly 62 allocated to the γ -proteobacteria such as the *Pseudomonas* and *Aeromonas* (Cournoyer et al., 63 1998; Colin et al., 2020). The tpm gene has highly conserved DNA boxes that were found to 64 delineate highly informative sequences in terms of phylogenetic and taxonomic inferences 65 (Favre-Bonte et al., 2005; Favre-Bonté et al., 2006). This gene was suggested to make possible 66 inferences down to the species and sub-species levels. These levels could not be reached with 67 16S rRNA gene metabarcoding analyses as shown in Marti et al. (2017a). 68

Here, we hypothesized that: (1) high risk priority pollutants can explain the organization of *tpm*-harboring bacterial communities among urban sediments, and (2) *tpm* sequence types can be used as indicators of the level of contamination of outdoor systems by multiple chemical pollutants. These hypotheses were tested by using the experimental design reported in Wiest et al. (2018) based on the analysis of urban sediments and deposits from an urban industrial catchment (named Mi-Plaine) connected to a stormwater infiltration system (SIS). This catchment is part of a field observatory of urban waters in Lyon named "OTHU"

(/www.graie.org/othu/). This observatory keeps record of all datasets and samples (DNA, 76 sediments, soils, runoffs) conserved for this catchment, and favors their uses through multi-77 disciplinary research actions. This work could thus benefit of DNA samples and datasets 78 produced over several years. The OTHU sampling scheme allowed to obtain multiple 79 independent DNA replicates per sampling points of the detention basin (DB) of the selected SIS 80 and its settling pit, but also of a control point located outside the DB. A tpm DNA metabarcoding 81 approach was then implemented to build-up large DNA libraries of tpm sequences. The tpm 82 reads generated by this procedure were analysed using both the DADA2 (Callahan et al. 2016) 83 and Mothur (Schloss et al. 2009) MiSeq standard operating procedures (SOP). Mothur is based 84 85 on the use of a re-sampled dataset (mothur) and definition of operational taxonomic units (OTUs), and DADA2 makes use of all the sequenced reads through the definition of amplicon 86 sequence variants (ASVs) but implies a deeper analysis of sequence quality scores. Significant 87 88 correlations between their respective filtered output DNA sequences were observed. Relationships between the monitored physico-chemical variables and distribution patterns of 89 90 high risk priority pollutants, and the tpm-metabarcoding profiles generated by mothur and 91 DADA2 were investigated. This allowed a demonstration of significant changes among bTPMTharboring bacteria over time matching the accumulation of several priority pollutants (listed at 92 https://ec.europa.eu/environment/water/water-framework/priority_substances.htm) like HAPs 93 and nonylphenols. Assessment of the ecotoxicological consequences of combined exposures to 94 high priority toxic substances was achieved using the *tpm* DNA metabarcoding approach. 95

96

97 2. Material and Methods

98 **2.1.** Experimental site and sampling design

99 Urban deposits were collected from a dry stormwater detention basin named 'Django100 Reinhardt' (abbreviated Django-R) located in Chassieu (Auvergne-Rhône-Alpes region, France),

shown in the graphical abstract and in Marti et al. (2017a). This detention basin (DB) collects 101 urban waters from a 185 ha industrial area named Mi-Plaine (45°44'12.3"N; 4°57'28.2"E). This 102 basin handles runoff peak flows, and favors a decantation of polluted particles (sand, gravels and 103 104 solid wastes) on its surface or in a central settling pit. Deposits are removed every 7 years, and last removals were recorded in February 2006 and in April 2013. Seven sampling campaigns 105 have been considered in this investigation, and covered the 2010 and 2015 periods (Table S1). 106 Details about these sampling campaigns can be obtained from Bernardin-Souibgui et al. (2018). 107 108 Deposits were sampled from four "surface" points (P1, P2, P4 and P7; maximum thickness of 50 cm), the DB settling pit (P12 – at a depth of 150 cm) and a control area outside the DB (P0). The 109 DB surface points were chosen based on the basin hydrodynamics and chemical pollutant 110 contents (Yan et al., 2014). Samples were collected over a 50 cm² area by the quartering method 111 112 (Gy, 2004).

113

114 2.2. High priority pollutants monitoring, and qPCR assays

Deposits were characterized by 46 variables including general physico-chemical and microbial qPCR datasets, polycyclic aromatic hydrocarbons (PAH), bisphenol A, metallic traces elements (MTE), pesticides and alkyphenol concentrations (**Table S2**). These datasets were reported in Marti et al. (2017a), Sébastian et al. (2014), and Wiest et al. (2018), and had been obtained from the samples analysed in this study. This is the first study presenting full comparisons between these chemical monitorings, and microbiological DNA patterns.

DNA extracts for the microbiological analyses were obtained from the sediments/soils using the FastDNA SPIN® Kit for Soil (MP Biomedicals, Carlsbad, France). DNAs were quantified using a nanodrop UV-Vis Spectrophotometer. DNA extracts were visualized as indicated in Colin et al. (2020). DNAs were kept at -80°C. The 16S rRNA gene, *int1*, *int2*, *int3* genes of integrons (mobile genetic elements often associated with antibiotic resistances), HF183 (a DNA

target for *Bacteroides* species specific of Human fecal matters) and total *Bacteroides* qPCR
assays were performed as described in Marti et al. (2017a, 2017b) and Voisin et al. (2019).
Assays were all triplicated.

129 2.3. Phylogenetic analyses, *tpm* PCR screenings, and construction of the *tpm* database

Phylogenetic analyses of *tpm* and encoded bTPMTs (bacterial thiopurine methyltransferases) 130 were performed from sequences extracted from GenBank. Multiple alignments were generated 131 using ClustalX (Higgins and Sharp, 1988). The MEGA6 software was used to compute 132 maximum likelihood or Neighbor-Joining phylogenetic trees from Kimura-2 parameters 133 divergence matrices for DNA sequences or from observed % divergences for the amino acids 134 sequences (Tamura et al., 2013). Pairwise homoplasy index (phi) analyses were performed using 135 Splitstree4 (Bruen et al., 2006; Huson and Bryant, 2006) in order to investigate the impact of 136 recombination on *tpm* sequences. The adjusted Wallace coefficient analysis (computed according 137 138 to Severiano et al. 2011) using UMMI web site at Lisboa University (http://www.comparingpartitions.info/) was used to compare the resolution of the tpm CDS in 139 140 bacterial classification against other genetic markers.

141 Full length TPMT multiple alignments were used to confirm the presence of the wellconserved VPLCGK and YDRAAM TPMT motifs reported in Favre-Bonte et al. (2005). The 142 corresponding DNA sequences of these motifs were targeted for the definition of Illumina 143 (ILMN) PCR primers to be used in a high throughput DNA sequencing of tpm PCR products 144 (Table S3). All PCR primer pairs were tested using reference DNA extracts from type strains 145 and a panel of additional strains per targeted groups of sequences (γ -proteobacteria including the 146 Acinetobacter, Aeromonas, Legionella, Pseudomonas, and Vibrio). PCR reactions were 147 performed with the 5X HOT BIOAmp ® Blend Master Mix using 12.5 mM MgCl₂, 1 µM of each 148 PCR primer, and the HotStart Taq polymerase (Biofidal, Vaulx-en-Velin, France). Only the 149 PTCF2-PTCR2 and PTCF2m-PTCR2m primer pairs yielded positive PCR products from DNA 150

extracts of urban deposits, and were thus conserved in this study. These primers were adapted for 151 a use in a Nextera Illumina-sequencing pipeline of PCR products, and termed ILMN-tpm 152 (5'-P5 adapter 153 primers. ILMN-PTCF2 universal primer tag ++154 GTGCCGYTRTGYGGCAAGA-'3), ILMN-PTCF2m (5'- P5 adapter tag + universal primer + GTGCCCYTRTGYGGCAAGT-'3), ILMN-PTCR2 (5'- P7 adapter tag + universal primer + 155 ATCAKYGCGGCGCGCGTCRTA-'3), and ILMN-PTCR2m (5'- P7 adapter tag + universal 156 primer + ATGAGBGCTGCCCTGTCRTA-'3) were used at equimolar concentrations to 157 generate the PCR products from field DNA extracts (Table S3). The universal primer sequence 158 was 5'-AGATGTGTATAAGAGACAG-'3. The P5 adapter tag was : 5'-TCGTCGGCAGCGTC-159 '3. The P7 adapter tag was : 5'- GTCTCGTGGGGCTCGG-'3. PCR reactions were performed 160 using the 5X Hot BIOAmp® master mix (Biofidal, France) containing 12,5 mM MgCl2, and 161 with 10% DMSO and 50 ng DNA final concentrations. PCR cycles were as follow: (1) a hot start 162 163 at 94°C for 5 min, (2) 35 cycles consisting of 94°C for 30 s, 58°C for 30 s and 72°C for 30 s, and (3) a final extension of 5 min at 72°C. PCR products and blank control samples were visualized 164 165 as indicated above using a 2% agarose gel. PCR products showed sizes around 320 bp but blanks did not show detectable and quantifiable PCR products. Index and Illumina P5 or P7 DNA 166 sequences were added by Biofidal (Vaulx-en-Velin, France) through a PCR procedure using the 167 same Hot BIOAmp® master mix and the above temperatures except annealing which was 168 performed at 55°C. PCR cycles were limited at 15. Indexed P5/P7 tagged PCR products were 169 purified using the SPRIselect procedure (Beckman Coulter, Roissy, France). PCR products and 170 blank control samples were analysed using the QIAxcel DNA kit (Qiagen, France), and band 171 sizes between 400 bp were observed but not in the blank samples. Quantification of PCR 172 products by the picogreen approach using the Quantifluor dsDNA kit (Promega, France) and a 173 Qubit® 2.0 Fluorometer (Thermo Fisher Scientific, France) was performed, and showed low 174 values among the blanks which were at the limit of detection (around 0,07 ng/µl). Still, tpm 175

harboring bacteria being in low number among a bacterial community (about 2-3%), these 176 controls were kept during DNA sequencing. MiSeq Illumina V3 paired-end sequencing of the 177 performed Biofidal (Vaulx-en-Velin, tpm PCR products was by France 178 http://www.biofidal.com), and set up to obtain around 40K reads per sample. Blank samples 179 generated low number of sequences, and these have been listed in **Table S4**. Three blanks over 180 six did not yield *tpm* sequences. The other blanks led to less than 34 sequences that were further 181 compared to the tpm database, and tpm sequences from the field samples. The tpm DNA 182 produced in this deposited webin 183 sequences study were on (https://www.ebi.ac.uk/ena/submit/sra/#home) under the accession number PRJEB40142. 184

A database of tpm bacterial sequences covering the region between the VPLCGK and 185 YDRAAM motifs was built from representative sequences extracted from GenBank. This 186 "BD TPM Mar18 v1.unique 770seq", and is named available from 187 database was 188 https://www.graie.org/othu/donnees. New sequences from undefined bacterial taxa were imported in this database. It is to be noted that redundancy was avoided in the database by 189 190 keeping a single entry when identical sequences from different taxa were observed.

191

192 2.4. Manipulation of *tpm* PCR products DNA libraries through the Mothur and DADA2 193 bio-informatic packages

The paired-end *tpm* DNA libraries were manipulated using standard operating procedures available in the Mothur suite (v.1.36.1) as described by Schloss et al. (2009), and using the MiSeq standard operating procedure (SOP) developed by Kozich et al. (2013), and available at http://www.mothur.org/wiki/MiSeq_SOP. DADA2 analyses were performed according to the SOP of Callahan et al. (2016). Results from these two approaches were compared because one is based on the use of a re-sampled dataset (Mothur) and definition of operational taxonomic units (OTUs), and the other one makes use of all the sequenced reads through the definition of

amplicon sequence variants (ASVs) but implies a deeper analysis of sequence quality scores and 201 frequencies using a probabilistic noise model for nucleotide transitions. Comparison of these two 202 approaches has rarely been reported. The SOP from Mothur allowed removing chimeric 203 204 sequences, primers, barcodes, and limited the dataset to sequences of a minimum length of 210 bp (average length=215 bp). Aligned sequences were screened and filtered according to length 205 (going from position 1 to 269). The pre.cluster command was applied on the dataset in order to 206 mask up the remaining sequencing errors. The split.abund cut off was set at 1 to remove 207 208 singletons. Chimeric sequences were searched by chimera.uchime, and removed using the remove.seq command. A sub-sampling of sequences was performed at 3600 reads on the cleaned 209 dataset (Table S1). OTU clustering was performed at an identity threshold of 100% (leading to 210 exact sequence variants), and these OTUs were allocated to a taxonomic group using the "Wang" 211 2007) classifier 212 text-based Bayesian (Wang et al.. against the 213 "BD_TPM_Mar18_v1.unique_770seq" database, and using a bootstrap cutoff of 80%. The contingency table for the *tpm* OTUs is shown in **Table S5a**, and their matching sequences are 214 215 shown in Table S5b. The original OTU table was converted into genus and species-like 216 groupings (Table S5c, d, e).

The DADA2 SOP was applied on the same dataset. Raw reads were trimmed in order to 217 remove barcodes and primers using Trimgalore (--paired, --clip_R1 19, --clip R2 20, -q 15) 218 219 (https://github.com/FelixKrueger/TrimGalore). DADA2 v3.10 was then used. Briefly, reads were 220 filtered and trimmed (maxN=0, maxEE=c(2,2), truncQ=2, truncLen=c(200,200), minLen = 126) and the learnErrors command was applied, and the reads were merged into a table of ASVs. 221 Chimeras were removed (method="consensus") and taxonomy was assigned using the 222 assignTaxonomy command (minBoot=80) along with 223 the "BD_TPM_Mar18_v1_unique_770seq" database. These taxonomic allocations implied the use 224 of a Wang text-based Bayesian classifier. In order to remove non-tpm reads from the ASV table, 225

align.seq from the Mothur 226 the command package was applied using the "BD_TPM_Mar18_v1_unique_770seq" database as reference and a minimum of 150 nucleotides 227 alignment as a cutoff. The decontam package (Davis et al., 2018) was used along with the 228 phyloseq package (McMurdie and Holmes, 2013) in order to remove contaminant sequences 229 found in the negative controls (Table S4). Contaminants were identified with the "frequency" 230 method and removed. The contingency table for the *tpm* ASVs is shown in **Table S6a**, and their 231 matching sequences are shown in Table S6b. These ASVs were grouped into genus and species-232 233 like groupings for some analyses (Table S6c, d, e).

Between 25% (ASV) to 33% (OTU) of the tpm sequences from the detention basin could not 234 be attributed to well-defined lineages among the Bacteria. The unclassified OTUs (the OTU 235 contingency table showed more of these than the ASV one) were compared by molecular 236 phylogeny, and groups of at least three distinct OTUs (with a bootstrap p-value >90%) were 237 238 further analysed by BLASTx comparisons (Table S7). This allowed the definition of twentyseven novel sequence types in the database for the α , β , δ , and γ -proteobacteria, and the 239 Spirochaetes and Nitrospirae. Species contingency tables (Tables S5c, d, e and S6c, d, e) were 240 used to define the core tpm bacterial groups (i. e. species among all samples) of urban deposits. 241 The DESEQ2 package (Love et al., 2014) was used to highlight species with significant changes 242 in abundance in the deposits/sediments of the DB over time and space, as recommended by 243 Callahan et al. (2016). Kruskal-Wallis (kruskal.test function from the vegan package) and Dunn 244 tests (post-hoc Holm analysis, kwAllPairsDunnTest function, PMCMRplus package (Pohlert, 245 2018); https://CRAN.R-project.org/package=PMCMRplus) were performed to highlight 246 significant differences in distribution patterns of tpm reads allocated to Aeromonas and 247 248 Pseudomonas species.

249

250 **2.5.** Metabarcoding *tpm* diversity and community analyses

Rarefaction curves were computed according to the ASV and subsampled OTU tpm 251 contingency tables using the rarecurve function of the vegan package (Oksanen et al., 2017; 252 https://CRAN.R-project.org/package=vegan) (option raremax). Diversity indices (Shannon, 253 254 Simpson and Shannon-Evenness) and richness were calculated with the Mothur suite from the tpm subsampled OTU, and ASV tables (Tables S5a and S6a). Kruskal-Wallis and Dunn tests 255 were applied to assess significant differences in diversity indices and richness. Hellinger 256 transformation was applied on both tpm subsampled OTU and AVS tables (decostand function, 257 258 method='total'). Bray-Curtis dissimilarity matrices were then computed (vegdist function from the vegan package, option "bray"), and used to generate Non-metric MultiDimensional Scaling 259 (NMDS) plots (metaNMDS function). The ordispider option was used to visualize groups 260 (drawn from the centroid of the confidence ellipse defined by the standard deviations from the 261 computed ordinations), and adonis tests (999 permutations) were performed to assess the 262 263 significance of these groupings (pairwise.adonis and vegdist (option "bray") function implemented in pairwise.adonis package 264 the (Arbizu, 2017; 265 https://github.com/pmartinezarbizu/pairwiseAdonis). To validate differences between tpm 266 community profiles between urban deposits against a soil control sample recovered outside the DB (P0) (shown in Marti et al. 2017a), discriminatory tests were applied on the diversity indices, 267 richness and pairwise tpm OTU dissimilarities. 268

NMDS (envfit function), Redundancy Analysis (RDA, rda function, according to the Akaike's Information Criterion) and Canonical Correspondance Analysis (CCA, cca function, followed by ANOVA, and ANOVA by term) were performed on each set of variables (nutrients, MTE, PAH, pesticides, bisphenol A, alkyphenols, integrons *int* DNA targets, and MST (microbial source tracking) DNA markers) to highlight those significantly related to the *tpm* community patterns (**Tables S5 and S6**). The *tpm* ASV and subsampled OTU contingency tables were transformed according to the requirements for NMDS, RDA and CCA analyses. Chemical variables were log10 standardized (decostand function, "log"). Permutations (n=999) were
performed to test the significance of the observed correlations.

278 **3. Results**

279 **3.1.** Phylogenetic reliability of the *tpm*-inferred taxonomic allocations

A total of 721 reference proteins covering the diversity of the bTPMT family involved in the 280 detoxification of metalloid-based toxic substances was extracted from GenBank. Bacterial 281 TPMT coding regions (CDS) were observed among more than 130 genera. To assess the genetic 282 283 stability of the tpm CDS, phi-tests (pairwise homoplasy index) were performed. No significant recombination was found among most of the tested genera (n=9/11) (p > 0.05). When signs of 284 recombination were detected, a good congruence between the tpm and 16S rRNA gene 285 286 phylogenetic tree topologies was still observed (Fig. S1 and S2). Nevertheless, a few inconsistencies between tpm phylogenies and reported taxonomic allocations among the 287 Xanthomonas and Pseudomonas were observed. These were likely related to misleading 288 classifications (Fig. S3). It is to be noted that the taxonomy of *Xanthomonas* has been the subject 289 of considerable debates, and many reclassifications have been done (Schaad et al., 2006, 2005). 290 In a few instances, tpm sequences reported from different species of Pseudomonas were found to 291 harbor identical tpm sequences (Fig. S4). To keep record of these discrepancies, complexes of 292 species were defined and indicated in the annotations of the tpm database built for the 293 294 metabarcoding analyses.

Infraspecific genetic variations of the *tpm* CDS were investigated for some bacterial species to further assess the reliability of the *tpm* marker. Specifically, *tpm* CDS from 65 whole genome sequences of *P. aeruginosa* (Pae) were analyzed (**Table S8**). Phi-tests detected no significant level of recombination in this species (p=0.89). Furthermore, the comparison of phylogenetic trees based on the full *tpm* Open Reading Frame (ORF) with the one inferred from the MLST (multi locus sequence typing) scheme gene loci (the one from PubMLST - Public databases for

molecular typing and microbial genome diversity at https://pubmlstg/) confirmed a reliable 301 302 allocation of P. aeruginosa tpm reads into sub-clades termed PAO1, PA14, PA7, and PA39 (Fig. S5). Adjusted Wallace coefficient analysis confirmed the full tpm ORF (tpm_{FL}) to reliably 303 predict sub-clade classifications among *P. aeruginosa* (tpm_{FL} \rightarrow *pae* clade, probability (prob) of 304 proper allocation = 82%) (Fig. S6 and S7). The CDS area covered by the ILMN-*tpm* primers 305 being about one third of the ORF, a loss in discriminatory power was observed (tpm_{SL} \rightarrow clade 306 prob differentiation=59%) but differentiation at subspecies levels remained possible, especially 307 for distinguishing clades PAO1/PA14 from clades PA7 and PA39 (tpm_{sL} \rightarrow clade prob 308 differentiation=84%) (Fig. S7 and S8). Similarly, the reliability of the *tpm* phylogenetic 309 groupings were also demonstrated for P. syringae (Psyr) among which several pathovars have 310 been differentiated (Table S9, Fig. S9). The distribution of tpm sequence types was assessed 311 among P. syringae (Fig. S10 and S11), and adjusted Wallace coefficients indicated high 312 313 probabilities to predict a pathovar from both full tpm_{FL} CDS (probability to differentiate pathovars =90%), and the short tpm_{SL} segment used in the metabarcoding scheme (probability to 314 315 differentiate pathovars =74%) (Fig. S7).

These analyses allowed to build the ILMN (Illumina)-tpm database used in section 3.4. The 316 taxonomic status of each unique tpm sequence found between the ILMN tpm primer pairs (Table 317 318 S3) from GenBank was declined into its respective phyla, class, order, family, genus, species and subspecies or pathovar taxonomic level. If several species or sub-species/pathovars were 319 detected for a same tpmsL sequence, all names were kept in the taxonomic record of the 320 sequence. A phylogenetic tree was built from the ILMN-tpm alignment to detect redundant 321 sequences. A single sequence was kept per ILMN-tpm sequence type. This led to an ILMN-tpm 322 323 database covering 8 bacterial phyla, 15 classes, 35 orders, 66 families, 132 genera, 461 species and 46 subspecies or pathovars. Unique sequences that could not be attributed to well-defined 324 325 bacterial groups were classified as novel TPMT lineages using letter codes defined according to

the nomenclature of Favre-Bonte et al. (2005). A total of 79 ILMN-*tpm* lineages were defined bythis approach.

328 **3.2.** Metabarcoding *tpm* diversity and community analyses of urban deposits

329 The *tpm* metabarcoding dataset was built from 40 samples which led to 1.73 million raw reads among which 540 277 (DADA2 processing) to 568 633 reads (Mothur processing) were 330 confirmed to cover the DNA sequences encoding the VPLCGK and YDRAAM motifs of 331 332 bTPMTs. ASVs and OTUs were defined at 100% identity (exact sequence variants). This led to a total of 12 217 OTUs and 2 412 ASVs (Tables S5a and S6a), ranging from 88 to 634 OTUs, 333 and 95 to 617 ASVs per sample (Table S1). Contaminant tpm reads among the blanks were 334 335 either absent or in low numbers (<34 reads) (Table S4). For the ASV-based analyses, sequence variants identified in the blank samples, considered as being contaminants, were deleted from the 336 dataset. Among the OTU dataset, samples with < 3,600 reads were deleted (Table S1). The 337 DADA2 approach for filtering reads appeared more stringent than the one used in the Mothur 338 SOP. Rarefaction curves are presented in Fig. S12. P0 OTU and ASV rarefaction curves reached 339 340 the asymptote faster than the ones derived from the urban deposits (P1 to P12). P0 richness was found significantly lower than the one of the P12 samples for the OTU dataset, and of the P1, P2 341 and P12 samples for the ASV one (Table S1; Kruskal-Wallis, p<0.05). For the ASV dataset, P0 342 343 showed significantly lower values than those of the P1 and P2 samples for the Shannon index, and higher values than P1 for the Simpson index (Table S1; Kruskal-Wallis, p<0.05). This 344 indicated a significant difference in the tpm diversity patterns between sediments recovered in a 345 detention basin (DB), and urban soils. It is noteworthy that indices computed from the OTU and 346 ASV datasets were found to be correlated (Table S1). Spearman Rank Correlation tests 347 348 comparing the richness values based on the OTU and ASV contingency tables gave a rho=0.6, of 0.7 for the Simpson and Shannon indices, of 0.8 for the Shannon-Evenness indices, and p<0,01 349 350 which are indicative of significant tests.

NMDS ordinations computed from the Bray Curtis matrices of dissimilarities (Tables S10 & 351 S11) between pairwise tpm ASV or OTU profiles, including all samples but differentiated by 352 sampling zone, confirmed a clear differentiation of the P0 control samples against the DB ones 353 354 (Fig. S13, Table S12, Adonis tests, p<0.05). Adonis tests indicated a significant differentiation of the urban sediments tpm profiles from P0 using the ASV dataset, and of those from P1, P4 and 355 P12 from those of P0 using the OTU dataset (Table S12; p<0.05). The P2 and P7 profiles of the 356 OTU dataset against those of P0 showed a clear differentiation but the adjusted P values for 357 multiple tests were not significant. NMDS ordinations (ASV and OTU) and associated Adonis 358 tests without P0 samples discriminated tpm profiles according to the deposits maturation time 359 360 periods in the detention basin and according to their origin (Fig. 1, and Fig. S14). This led to the definition of the following categories for further statistical analyses of the datasets: (1) recent 361 deposits/sediments having settled in the DB between 6 to 15 months, (2) old sediments having 362 settled in the DB for more than 24 months, (3) surface sediments accumulating over the concrete 363 slab, and (4) the settling pit sediments (Fig. 1). 364

365

366 3.3. Spatio-temporal variations of high risk toxic pollutants among urban deposits, and 367 their correlations with *tpm* gene metabarcoding profiles

All values of high risk chemical pollutants monitored during these investigations have been 368 compiled in Table S2. Principal component analyses (PCA) and other statistical analyses of 369 370 these variables were previously reported (Marti et al. 2017a; Wiest et al. 2018). Nevertheless, PCA were performed to verify the datasets. These analyses were in agreement with those that 371 were previously published for the PAHs and MTE contents of these deposits/sediments, and 372 confirmed P0 (control zone outside the detention basin (DB)) to be contaminated by chemical 373 pollutants such as PAHs. Furthermore, higher concentrations in alkyphenols (para-ter-374 octylphenol (A1), nonylphenol-mono-ethoxyle (A4) and nonylphenol-bi-ethoxyle (A5)) were 375

confirmed to be significantly associated with the recent sediment samples from the decantation
pit, while higher 4-nonylphenol (A2) concentrations were associated to samples that had settled
over a long time period in the decantation pit (Table S2; Fig. S15). Bisphenol A (A3)
concentrations were confirmed to be significantly higher (p<0.05) among recent surface samples
(Fig. S15). No significant concentrations of dibenzo(a,h)anthracene (H15), diuron, isoproturon,
and trifluraline were observed (Table S2).

To infer the impact of all these substances on the *tpm* community structure defined by OTUs 382 and ASVs, envfit on NMDS ordinations, RDA, and CCA were performed. RDA, CCA and envfit 383 confirmed the significant relationships (p<0.05) between accumulation time periods (old against 384 385 recent) and location in the detention basin (surface against pit), and the *tpm* community profiles (Table 1; Table S13a, b for RDA and envfit and Table S13c, d for CCA). Cadmium, nickel, 386 and chrome contents were found to match significantly both tpm datasets through envfit, and 387 388 partially by CCA analyses (Table 1; Table S13; p<0.05). Regarding PAH concentrations, several forms showed significant variations matching the tpm profiles. Most significant 389 390 relationships were observed for anthracene, chrysene, benzo(b)fluoranthene, fluorene, naphthalene, through envfit, RDA, or CCA (Table 1). Significant relationships were also 391 observed by envfit, RDA, or CCA with the concentrations of chlorpyrifos, 4-nonyphenol and 392 nonylphenol-mono-ethoxylate concentrations (Table 1; Table S13). However, relationships 393 between *tpm* ordinations, and contents in total C, N, and P were not significant (Table S12). 394

395 CCA of *tpm* ASV and OTU profiles from urban deposits / sediments constrained by 396 accumulation time periods and / or position of the sampling points, and the monitored 397 concentrations of high risk priority pollutants were performed (**Table S14**, and **Fig. S16**, **S17**, 398 **S18**). All significant CCA (anova) tests are shown in **Table 1**, and most significant ones 399 (observed with the OTU and ASV datasets) are shown in **Fig. 2**. Other significant CCA are 400 presented in the supplementary materials (**Table S14**; **Fig. S19 and S20**). In brief, using both the

OTU and ASV datasets, significant CCA ordination patterns that linked accumulation time 401 periods and sampling location of the urban sediments/deposits, and variations in the 402 concentrations of (i) chrysene, (ii) chlorpyrifos, or (iii) 4-nonylphenols, were observed. These 403 CCA ordination patterns also significantly linked the accumulation time periods and location, 404 and the qPCR datasets indicative of variations in the occurrences of (iv) int2, (v) int3, or (vi) 405 total Bacteroides cells (Table 1; Fig. S19 and S20). High chrysene and chlorpyrifos 406 concentrations were found associated to community structures of the recent surface deposits 407 while high nonylphenol contents matched the *tpm* patterns of the old pit deposits (Fig. 2). The 408 CCA (anova) of the ASV dataset (but not for the OTU patterns) constrained by anthracene (H6) 409 410 was also found significant, and H6 was found in higher amounts among the recent surface deposits (Table 1; Fig. S20). Naphthalene (H1) concentrations were found related to community 411 structures of the old decantation pit deposits only using the ASV dataset (Table 1, Fig. S20). 412 413 Significant relationships with variations in fluorene (H4) were also detected using the ASV ordinations constrained by the accumulation time periods (Fig. S17). CCA (anova) of the OTU 414 415 contingency table constrained by anthracene (H6), or benzo(a)anthracene (H9), and the 416 accumulation period were also significant (Table 1; Fig. S16). CCA (anova) of the ASV dataset also showed significant relationships between accumulation periods and sampling position, and 417 bacterial contents in HF183 human fecal contaminations (Table 1, Fig. S20). Significant human 418 fecal contaminations (not coming from the sewer system) over the commercial zone appeared to 419 420 have impacted the tpm diversity observed in recent deposits but also of sediments recovered from the DB settling pit. 421

422

423 **3.4.** Taxonomic allocations of *tpm* OTUs

424 **3.4.1.** Spatio-temporal dynamics at the levels of bacterial phyla and genera

The full taxonomic allocations of the *tpm* ASVs and OTUs are shown in **Tables S5** and **S6**, 425 and summarized in Fig. 3. Most sequences were attributed to the Proteobacteria but a group 426 belonged to the Terrabacteria (Crinalium of the Cyanobacteria), and one to the Nitrospirae 427 (Fig. 3). Crinalium are large size cyanobacteria with poor environmental records (Mikhailyuk et 428 al., 2019). This is the first report of C. epipsammum among urban samples, and on the French 429 territory. Between 25% (ASV) to 33% (OTU) of the tpm sequences from the detention basin 430 (Tables S5 and S6) could not be attributed to well-defined lineages among the *Bacteria* using 431 the *tpm* metabarcoding database. Nevertheless, about 20% of these unclassified *tpm* sequences 432 could be grouped into clusters of more than three OTU/ASV (bootstrap p-values > 90%), and 433 434 were further investigated by BLASTx for similarity searches with well-defined bTPMTs (Table S7). These translated tpm reads showed, respectively, 70% similarities with the TPMT from 435 Alteromonas, 92% with the TPMT from Archangium, 73% with the one from Azoarcus, 82% 436 437 with the one from Collimonas, 88-90% with the one from Dechloromonas, 77-79% with the one from Hyphomicrobium, 72% with the one from Haliangium, 78% with the one from Leptospira, 438 439 71% with the one from Methylotenera, 69% with the one from Methylomonas, 71 to 83% 440 similarities (CJ lineage) with the one from Myxococcales, 85-87% similarities (DE lineage) with the one from Nitrospira, 82% similarities with the one from Nitrotoga, and 66% with the one 441 from Sideroxydans. The status of these novel tpm reads was used to improve the tpm 442 metabarcoding taxonomic allocations. 443

Among all the resolved taxonomic allocations, reads allocated to the γ class of *Proteobacteria* represented 50% of the lineages, the β class 8%, and the α 3%. Among the γ -*Proteobacteria*, the *tpm* lineages from the *tpm* dataset were attributed to the *Pseudomonadaceae*, *Shewanellaceae*, *Aeromonadaceae*, and *Xanthomonadaceae*. Some of these lineages were found to be related to well-defined genera such as the *Pseudomonas*, *Azotobacter*, and *Aeromonas* (**Fig. 3**). Reads allocated to the *Pseudomonas* were found among all samples, and those allocated to the

Aeromonas and Herbaspirillum were found among all recent sediment samples (Fig. 4). 450 DESEQ2 analyses of distribution biases indicated significant variations for about 30 genera 451 among the OTU dataset and 36 among the ASV one. These analyses were in agreement but the 452 DADA2 dataset led to more significant results (Fig. 4). DESEQ2 showed a significant (p<0.05) 453 decrease in *Pseudomonas* (3.5 log2 Fold Change for the OTU dataset (FC^{OTU})), *Aeromonas* (5.9 454 log2 FC^{OTU}), Nitrosomonas (1.9 log2 FC^{OTU}), Herbaspirillum (8.6 log2 FC^{OTU}), 455 Stenotrophomonas (2.5 log2 FC^{OTU}) and Aquaspirillum (3.4 log2 FC^{OTU}) tpm reads during the 456 457 sediment aging process in the DB (Fig. 4; Tables S15 and S16). Reads from several unclassified taxa (e. g. CC5-8, CC3, CG1, CZ1, DE, CJ2-3 and DC2) showed a significant increase over time 458 in the DB sediments (Fig. 4; Tables S15 and S16). Among these latter taxa, only the DE (1.5 459 log2 FC^{OTU}) and CJ2-3 (6 log2 FC^{OTU}) tpm reads could be further related to known taxa i. e. 460 Nitrospira, and Myxococcales, respectively, through BLASTx analyses (Table S7). Most of 461 462 these unclassified lineages were among the lineages (CG1, CC8, CZ1, DC2, BD, DD2, CJ2, DD1, CB, CL, CR, CJ1, DE; 7 to 2 log2 FC^{OTU}) that were found in higher numbers in the surface 463 464 deposits rather than the pit ones (Fig. 4). A single group named OTU_genus_53 showed a significant increase in the pit sediments by DESEQ2, but could only be allocated to an unknown 465 group of γ -Proteobacteria (Fig. 4). It is to be noted that analyses performed from the OTU 466 contingency table allowed a detection of slightly more genera than those performed from ASV: 467 (1) tpm OTUs were found allocated to eighteen genera (plus twenty-six genus-like lineages) with 468 469 reads from Cellvibrio, Achromobacter, Spirosoma, candidatus mu-proteobacteria, Rugosibacter, and *Methylovulum* only found in this dataset; (2) tpm ASV were allocated to sixteen genera (plus 470 471 thirty genus-like lineages) with reads from Azoarcus, Curvibacter and Marinobacter only found 472 in this latter dataset.

473

474 **3.4.2.** Inferred spatio-temporal dynamics at the scale of bacterial species

All taxonomically well-defined species recorded in this study are indicated in Fig. 3. It is to 475 476 be noted that analyses performed from the OTU contingency table allowed a detection of more species than those performed from ASV. S. maltophilia/pictorum, A. veronii, P. fluorescens, P. 477 mendocina, P. synxantha, and P. pelagia tpm reads were recorded among the OTU contingency 478 table but not the ASV one (Tables S5a and S6a). Nevertheless, in a one instance, the ASV 479 approach detected tpm sequences from a species not recorded in the OTU table i. e. P. 480 hunanensis. All OTUs and ASVs of Tables S5a and S6a that could be grouped into well-481 established species or equivalent groupings (species-like) were converted into taxonomic entities 482 named OTU^{sp} (Table S5c) or ASV^{sp} (Table S6c). A total of 119 and 110 species groupings were 483 generated respectively for the OTU and the ASV datasets, with a distribution going from 19 to 484 56 OTU^{sp} and 21 to 55 ASV^{sp} per sample (Table S5c and S6c). Fig. 5 indicates the core bacterial 485 OTU^{sp}001/ASV^{sp}001 species sample categories. (unknown proteobacteria), 486 per 487 OTU^{sp}003/ASV^{sp}011 (unknown phylum), Pseudomonas sp. OTU^{sp}002/ASV^{sp}002 (PGPPP3like). OTU^{sp}005/ASV^{sp}003 (an unknown gammaproteobacteria), Pseudomonas 488 sp. 489 OTU^{sp}007/ASV^{sp}008, and the Proteobacteria Gp_DE OTU^{sp}008/ ASV^{sp}14 were found among all DB samples, and were considered to be part of the core microbiome of urban sediments. 490 Considering the recurrent *tpm*-harboring species found among the recent deposits, the following 491 species can also be added to this core microbiome: OTU^{sp}019 / ASV^{sp}022 of the 492 Pseudomonadaceae, OTU^{sp}012/ASV^{sp}009 of the Gp_CH allocated to the Proteobacteria, and 493 ASV^{sp}016/OTU^{sp}013 allocated to *Herbasprillum aquaticum*. It is to be noted that *Pseudomonas* 494 sp. OTU^{sp}002/ASV^{sp}002 (PGPPP3-like), Nitrosomonas oligotropha ASV^{sp}007/OTU^{sp}010, 495 Herbasprillum aquaticum ASV^{sp}016/OTU^{sp}013, P. koreensis ASV^{sp}021/OTU^{sp}020, P. 496 anguilliseptica ASV^{sp}016/OTU^{sp}021, and Stenotrophomonas terrae ASV^{sp}025/OTU^{sp}027 and S. 497 acidaminiphila ASV^{sp}031/OTU^{sp}033 showed the highest number of tpm reads among the well-498 defined species (Tables S5 and S6). 499

The spatio-temporal dynamics of the OTU^{sp} and ASV^{sp} bacterial groups among the DB were 500 investigated (Fig. 5 and 6). DESEQ2 analyses indicated significant variations for 28 OTU^{sp} and 501 38 ASV^{sp}. Overall, eleven over eighteen OTU^{sp} (and 29 over 36 ASV^{sp}) were found to be 502 significantly more abundant in the recent than the old sediments (Fig. 5; Tables S17 and S18). 503 Using both species contingency tables (ASV^{sp} and OTU^{sp}), Pseudomonas sp. (OTU^{sp}002 -504 PGPPP3-like; 5.5 log2 FC^{OTU})), *Pseudomonas anguilliseptica* (2.2 log2 FC^{OTU}), the GpI lineage 505 (belonging to the Pseudomonadaceae, OTU^{sp}016 / ASV^{sp}015; 2.1 log2 FC^{OTU}), Aeromonas 506 hydrophila (OTU^{sp}017/ ASV^{sp}030; 6.6 log2 FC^{OTU}), Aeromonas sp. (OTU^{sp}022/ASV^{sp}020; 4.4 507 log2 FC^{OTU}), N. oligotropha (OTU^{sp}010/ ASV^{sp}007; 2.8 log2 FC^{OTU}), H. aquaticum (8 log2 508 FC^{OTU}) as well as three additional undefined Proteobacterial species (Gp_CH (OTU^{sp}012/ 509 ASV^{sp}009), Gp_CF (OTU^{sp}014/ ASV^{sp}012) and Gp_CO (OTU^{sp}024/ASV^{sp}024) were found 510 significantly more abundant in the recent sediments (Fig. 5, and Tables S17 and S18). 511 512 Furthermore, the ASV^{sp} dataset allowed to detect additional species undergoing a decrease over time in the detention basin such as A. eucrenophila (6.4 log2 FC^{ASV}), A. media (5.7 log2 FC^{ASV}), 513 and Nitrospira defluvii (2.4 log2 FC^{ASV}) (Fig. 5; Table S18). Regarding the tpm bacterial species 514 515 which had undergone an increase in the older sediments, these were mainly limited to unclassified lineages: CJ2, CZ1-2 DC2, and CC3, CC5, CC7-8. They had DESEQ2 log2 fold 516 change increasing from 4.4 to 7.2, and the CC8 species was among the most abundant tpm-517 518 harboring species found in the aged sediments (Tables S17 and S18). These taxa were all found among the surface sediments. OTU^{sp}005 / ASV^{sp}003 was the only species (an unknown 519 gammaproteobacteria) found to be significantly more abundant in the pit deposit samples than 520 the surface ones (Fig. 5). 521

Pairwise Kruskal-Wallis tests were performed to complete these analyses because DESEQ2 is
highly sensitive to highly variable distribution patterns. These tests were limited to *tpm* reads
allocated to species of the *Pseudomonas* and *Aeromonas*. These two genera showed the most

important diversity in terms of number of species detected among the urban sediments. Thirty-525 three Pseudomonas OTU^{sp} / ASV^{sp} lineages were detected and allocated to 27 species (Fig. 6, 526 Tables S5d and S6d). Several species were found significantly more abundant in the settling pit 527 528 than among the surface sediments: P. koreensis, P. rhodesia, P. umsongensis, P. reinekei, P. nitroreducens, P. mendocina, P. hunanensis, P. fluvialis, and P. azotoformans. However, P. 529 anguilliseptica tpm reads, P. anguilliseptica-like sp. reads, and those allocated to P. sp. PGPPP3-530 like *tpm* sequences (OTU^{sp}002/ASV^{sp}002) and a *P*. unclassified lineage (OTU^{sp}007/ASV^{sp}008) 531 were found significantly more abundant in the recent urban deposits (Kruskal-Wallis tests; 532 p<0.05) while *P. syringae tpm* were significantly more abundant in the older sediments (Fig. 6; 533 Tables S5d and S6d). The *P. syringae* OTUs were further allocated to pathovars when analysed 534 by molecular phylogeny using the dataset of Fig. S11 and Table S9. Otu10054 (type= 535 tpm psyr6:7), otu00171 (tpm psyr22), and otu04275 (type= tpm psyr5) (Table S5a) were, 536 537 respectively, attributed to the lineages of (i) P. s. pv. aceris, (ii) P. s. pv. pisi, and (iii) P. s. pv. lachrymans/tomato. Similarly, tpm OTUs allocated to P. aeruginosa, which were found to have a 538 539 relatively conserved distribution pattern over time and space, could be allocated to sub-clades 540 using datasets of Fig. S8 and Table S8. Otu05807 matched tpmG types pae12:15-17-18-35 (LESB58-like; PAO1 sub-clade); Otu03611 matched *tpmG* pae11 type (PAO1 clade); Otu01667 541 = tpmG pae19:21-25-27:29 (PAO1 clade); Otu00259 = tpmG pae8-24 (PA14 clade); Otu01855 =542 *tpmG* pae32 (PAO1 clade); and Otu03914= *tpmG* pae30 (PA14 clade) (**Table S8**). Concerning 543 the OTU^{sp} / ASV^{sp} allocated to Aeromonas species, sixteen species could be differentiated (Fig. 544 6). Most of these species were found significantly more abundant in the recent urban deposits of 545 546 the DB than the older ones (Fig. 6; Tables S5e and S6e). The tpm reads allocated to A. eucrenophila, Aeromonas Gp_CI1, Aeromonas Gp_CI2, A. hydrophila, A. media, A. 547 salmonicida, and two Aeromonas sp. were found significantly more abundant in the recent urban 548 deposits of the detention basin than among the more mature sediments (Kruskal-Wallis tests; 549

p<0.05) (Fig. 6). These analyses were in agreement with those performed using DESEQ2 (Fig. 5) but detected more significant trends in the datasets.

552

553 **4. Discussion**

The ecological consequences of combined high risk chemical pollutants on urban biomes 554 were investigated through an analysis of road deposits and sediments recovered from a 555 stormwater infiltration system (SIS). The bacterial community involved in the detoxification of 556 557 metalloid-based toxic substances through the expression of bTPMTs encoded by the *tpm* gene was used to assess the incidence of these pollutants. A tpm DNA metabarcoding approach was 558 559 designed and applied to investigate the spatio-temporal dynamics of these *tpm*-harboring bacterial taxa. This approach was built from exhaustive phylogenetic analyses of the bTPMTs. 560 These bTPMT gene sequences (tpm) were found distributed mainly among Proteobacteria, and 561 about 60% were allocated to the γ -Proteobacteria. They were also recorded among the 562 Actinobacteria (Actinokineospora, Actinoplanes, Saccharothrix, Actinosynnema), Bacteroidetes 563 (Spirosoma and Fibrisoma), Chloroflexi (Herpetosiphon), Cyanobacteria (Leptolyngbya, 564 Pseudanabaena, Leptolyngbya, Crinalium, Halomicronema, and Pseudanabaena), Nitrospirae 565 (Nitrospira), Spirochaetae (Leptospira and Leptonema), and Verrucomicrobia (Terrimicrobium). 566 The tpm gene was not found to have undergone horizontal gene transfers (HGT), but to have 567 strictly evolved vertically among the Bacteria which have conserved this gene over time. These 568 analyses confirmed the reliability of the tpm gene as a DNA metabarcoding marker enabling 569 taxonomic allocations down to the species level. Infra-specific tpm gene sequence 570 diversifications could also be resolved, and be used to differentiate pathovars and sub-clades. 571 The *tpm* metabarcoding scheme reported here allowed an investigation of the diversity among all 572 tested DNA extracts obtained from urban sediments and deposits. The tpm community profiles 573 of urban deposits/sediments were found to harbor about 50% of γ -Proteobacteria, 8% of β ones, 574

and about 3% of α -*Proteobacteria*, and to contain sequences allocated to three other phyla, the *Cyanobacteria* (*Crinalium*), *Bacteroidetes*, and *Nitrospirae*. Among the γ -*Proteobacteria*, most lineages were attributed to the *Pseudomonadaceae*, *Shewanellaceae*, *Aeromonadaceae*, and *Xanthomonadaceae*.

579 It is to be noted that the *tpm* metabarcoding DNA sequences were analysed using both the Mothur and DADA2 SOP. Comparative analyses of contingency tables generated by these two 580 bio-informatic packages have been rarely reported, so far (Olson et al. 2020; Prodan et al. 2020). 581 DADA2 had the advantage of using the full tpm dataset to define amplicon sequence variants 582 (ASV), while Mothur recommended the use of a random sub-sampling to obtain identical 583 584 number of reads per sample for defining operational taxonomic units (OTU; defined threshold at 100% identity). Nevertheless, these approaches led to strongly correlated datasets. The most 585 586 significant trends in terms of *tpm* diversity indices were found correlated (rho=0.6-0.8, p<0.01), 587 and community changes inferred from NMDS, RDA or CCA were in agreement. However, the Mothur SOP detected more sequence variants (12 217 OTUs against 2 412 ASVs). Taxonomic 588 allocations of these OTUs/ASV led to similar numbers of bacterial genera but each approach 589 590 detected a few genera not recorded by the other one. These differences concerned taxa with low 591 read numbers. Similarly, the OTU contingency table allowed to detect slightly more species than 592 the ASV one but these also concerned taxa with low read numbers. DADA2 still generated an ASV dataset which revealed more significant changes in species read numbers by the DESEQ2 593 594 statistical tests. These approaches appeared to be complementary. The ASV and OTUs datasets 595 were always compared in this study to find the most significant ecological changes among the *tpm*-harboring bacteria. 596

597 Ordination analyses (NMDS, RDA, CCA) of *tpm* ASV and OTU profiles from urban deposits 598 / sediments tested by permutated ANOVA tests were performed. These approaches differentiated 599 significantly (p<0.05) the *tpm* genetic profiles (based on ASV and OTUs) according to the

accumulation time periods (old (over two years) against recent (from 6 to 15 months)) of 600 deposits and sediments in the detention basin of the SIS, and their sampling position (surface or 601 settling pit). Furthermore, these ordinations were found to match variations in chemical 602 603 pollutants. For PAHs and metallic trace elements (MTE), (i) significantly higher [chrysene] were associated with the *tpm* profiles from recent surface deposits, (ii) significantly higher [fluorene] 604 with those of the settling pit samples, (iii) significantly higher [naphthalene], and [Cd, Cr, Ni] 605 were associated to the tpm profiles of the older surface sediments, (iv) significantly higher 606 607 [anthracene / or benzo(a)anthracene] with the ones of the surface deposits, and (v) significantly higher [benzo(b)fluoranthene] were associated to the tpm profiles of the old deposits. These 608 609 positive relationships between *tpm* metabarcoding profiles, and [MTE] and [PAHs], can be related to multiple resistance or degradation processes that could be expressed from tpm collinear 610 611 genetic loci. Several *tpm*-harboring taxa have been shown to encode key enzymes for the 612 oxidation of hydrocarbons (Rojo and Martínez, 2019) or the transformation of MTEs (Deredjian et al., 2011), and thus likely encoded the metabolic pathways required for a growth among urban 613 614 deposits. Otherwise, negative relationships between tpm-harboring bacteria and chemical pollutants were probably related to the genotoxicity of some of these pollutants and their related 615 derivatives e. g. methylated fluorenes (Rice et al. 1987). In fact, ecotoxicological assays 616 performed by the ostracod (Heterocypris incongruens) sub-chronic assay indicated a higher 617 toxicity of the sediments recovered from the settling pit than from the surface of the detention 618 basin (Becouze-Lareure et al., 2018). However, these ostracod assays did not reveal changes in 619 ecotoxicity over time (Becouze-Lareure et al., 2018). The tpm metabarcoding approach appeared 620 621 more sensitive for a detection of significant changes in the ecology of these systems. All these trends were in full agreement with those previously reported from the analysis of 16S rRNA 622 gene meta-barcoding datasets generated for the same samples (Marti et al. 2017b). The 16S 623 rRNA gene profiles of these samples were also found to match with their content in PAHs and 624

MTE. Using the envfit approach on NMDS ordinations, significant relationships between the 625 626 16S rRNA gene profiles, and Cd, Cr, Ni, fluorene, and chrysene concentrations were observed, and RDA showed high significant relationships with chrysene concentrations. High chrysene 627 levels had previously been observed in the recent surface deposits, fluorene in the decantation 628 pit, and MTE in slightly higher concentrations in the more mature sediments (Marti et al., 629 2017a). An accumulation over time of these latter pollutants had thus also been observed, and 630 considered to have driven changes in the bacterial community structures. These convergences 631 between the tpm and 16S rRNA gene community profilings confirmed the reliability of the tpm 632 metabarcoding approach. 633

634 Analyses of the relations between the occurrences of *tpm*-related bacterial taxa and chemical pollutants were completed by investigating correlations with variations in [chlorpyrifos], 635 [octylphenols] and [bisphenol A]. Chlorpyrifos (an insecticide) was previously shown to 636 637 negatively impact soil microbial activities including those of the sulfur and nitrogen cycles (Karas et al., 2018). Highly significant CCA linked [chlorpyrifos] in the sediments, their location 638 639 in the DB and maturation/accumulation periods, and tpm-community profiles. Chlorpyrifos was 640 in higher concentrations in the surface deposits. Regarding octylphenols, these appeared to share some structural similarities with 6-mercaptopurines (6-MP) and related drugs which are 641 transformed by human TPMTs (e. g. Cournoyer et al., 1998). Among these, alkylphenol 642 ethoxylates (NPE) are nonionic surfactants commonly used in the formulation of chemical 643 products such as ink, herbicides, and also used as antioxidants to protect polymers like rubber 644 and plastics (Wiest et al., 2018). Nonylphenols (NP), a degradation by-product of NPE, are of 645 646 very high concern because of their endocrine disruptive properties (ECHA, 2018). This is also the case of bisphenol A which was also monitored in these investigations. Both pollutants were 647 shown to induce the decay of bacteria involved in the sulfur cycle (Van Ginkel et al., 2010). 648 Here, NPs were found in significantly higher concentrations among the oldest sediments of the 649

decantation pit. This was indicative of significant NPE biological degradation in the pit. 650 Interestingly, strong significant relationships by CCA were detected between the [NPs], 651 accumulation time periods and position of the sediments in the DB, and the *tpm* community 652 653 profiles (with the OTU and ASV datasets). Such significant relationships were not observed with [bisphenol A]. These results suggested that the bacterial community of the pit and its tpm-654 harboring taxa can contribute at the degradation of NPEs. Further analyses will be required to 655 demonstrate a role of the *tpm* or associated genes in this degradation process but a *tpm*-harboring 656 657 strain of P. fluorescens was found as one of the best degrader of NPEs (Ruiz et al., 2013). It is to be noted that the Predicted No Effect Concentration (PNEC) for NPs in sediments (according to 658 the European Union risk assessment report) was estimated at 39 ng/g. The sediments analysed in 659 our study had >1000 ng NP/g dry weight sediment, and were thus considered to be toxic for 660 aquatic organisms. Here, high [NPs] were associated with a significant re-shuffling of tpm-661 662 harboring bacteria including changes in their relative count numbers. These taxa or tpm sequences could thus be used as a toolbox for the development of biological indicators of the 663 664 hazards associated with multiple contaminations by high risk priority chemical pollutants. To go 665 further with such developments, taxonomic allocations of the tpm bacterial taxa selected by the living conditions building-up over time among urban deposits/sediments were carried out. 666

The tpm OTUs were allocated to eighteen genera and twenty-six genus-like lineages, and the 667 ASV ones were allocated to sixteen genera and thirty genus-like lineages. These reads could then 668 be respectively allocated to 119 and 110 species. The undefined genus-like lineages are 669 indicative of a significant microbial dark matter among urban biomes as reported for other 670 671 ecological systems (e. g. Dance (2020) for a review). Reads allocated to well-defined genera such as Aeromonas, Stenotrophomonas, Pseudomonas, Xanthomonas, Aquaspirillum, 672 Herbaspirillum (particularly H. aquaticum), and Nitrosomonas (particularly N. oligotropha) 673 were found in significantly higher relative numbers among the recent deposits (showing higher 674

chlorpyrifos, chrysene (pit), NPEs) of the detention basin than the old ones (showing higher NP, 675 676 MTE, anthracene, fluorene, naphthalene). The toxic pollutants found in the aged deposits / sediments were related to a significant relative drop in these taxa. In fact, a major decline in the 677 Aeromonas tpm-harboring cells was observed in the older sediments. More than twelve species 678 of Aeromonas were recorded in the recent deposits, with the most significant ones being A. 679 hydrophila, A. media, A. caviae, A. salmonicida, and A. eucrenophila. These species were all 680 shown to decline over the sediment aging process including those representing human health 681 hazards. Some of these species (A. media, A. rivuli, A. salmonicida, and two undefined 682 Aeromonas species) were also found to be enriched by the pit physico-chemical conditions. The 683 684 pit sediments were found to be enriched in fluorene which can generate toxic degradation byproducts such as methylated fluorenes (Rice et al. 1987), and by alkylphenol ethoxylates which 685 can lead to NPs. These bacterial species could thus be tolerant or resistant to these by-products. 686 The harsher living conditions of the old sediments were also associated with the discovery of 687 several undefined *tpm*-harboring species among the Aeromonas but also other genera. 688

689 Regarding the more than 30 species of Pseudomonas detected among the tpm DB 690 metabarcoding dataset, distribution biases indicated a significant enrichment of *P. syringae tpm* reads among the old surface deposits (showing higher naphthalene, and Cd, Cr, Ni). Further 691 analysis of these tpm reads by molecular phylogeny showed that they were part of (i) P. s. pv. 692 aceris, (ii) P. s. pv. pisi, and (iii) P. s. pv. lachrymans/tomato. This higher relative number of P. 693 syringae in the old deposits could be related to their known ability at using naphthalene as a 694 carbon-source (Wald et al., 2015). The above pathovars could thus likely be used in the 695 development of biological sentinels for detecting multiple chemical contaminations in 696 environmental samples. These bacteria harbor distinct *tpm* DNA signatures that could be tracked 697 by PCR assays (e. g. Favre-Bonte et al., 2005). It is to be noted that the highest numbers of 698 Pseudomonas tpm reads were allocated to P. anguilliseptica / P. anguilliseptica-like species, P. 699

koreensis, P. extremaustralis, and two novel lineages of undefined species with one being 700 701 affiliated to PGPPP3-like genomes. These latter genomes were found among the bacterial metagenome of the star freshwater diatom named Asterionella formosa (GenBank accession 702 703 number NKIE00000000). PGPPP3-like tpm reads were in higher relative numbers in the recent deposits. The association with diatoms could be an important factor explaining the distribution 704 patterns of these bacteria. P. anguilliseptica is an emerging opportunistic fish pathogen (Fadel et 705 al., 2018), and was recorded among deep aquifers (Favre-Bonte et al., 2005). A tropism for wet 706 707 systems thus likely explains its detection in the most recent sediments of the DB, and the gradual decline of its population among older sediments. P. koreensis was reported among Korean 708 agricultural soil samples, and not much is known about its ecology (Kwon et al., 2003). 709 However, P. extremaustralis was isolated from a temporary pond in Antarctica, and was found 710 resistant to high heat and chemical pollutants (Tribelli et al., 2012); two properties that can 711 712 explain their survival among urban deposits. P. extremaustralis and other known degraders of urban pollutants identified in the tpm dataset such as P. aeruginosa and P. putida did not show 713 714 significant variations over the sampling periods. This suggests a tolerance towards most 715 chemical contaminants observed in this study. P. aeruginosa tpm reads were further classified into sub-clades, and the reads were found to belong to the PAO1 and PA14 lineages. P. 716 aeruginosa was previously found not to be well-adapted for growth among natural soils (Nazaret 717 718 et al., 2014). Here, urban sediments appeared a source of these bacteria. P. aeruginosa was the 719 most hazardous pathogenic species detected among these sediments. The detected *tpm* sequence types were attributed to isolates from the following MLST sequence types (https://pubmlst.org/): 720 721 ST146 which was mainly attributed to isolates from cystic fibrosis (CF) patients in the UK, ST244 grouping isolates from non-CF patients with urinary tract, soft tissues, and blood 722 infections (worldwide distribution), ST267 only reported in Australia so far, ST693 (no 723 epidemiological data available), ST252 from non-CF infections (reported in Spain and Senegal), 724

ST253 (found in CF lung infections and non-CF urinary tract, soft tissues, and blood infections;
reported in Europe, Senegal, Peru), ST308 (from CF lung infections and non-CF urinary tract,
soft tissues, and blood infections; reported in Australia, Africa, and Europe), and ST319
(reported in Spain and Senegal).

It is to be noted that tpm reads allocated to P. koreensis, P. rhodesia, P. umsongensis, P. 729 reinekei, P. nitroreducens, P. mendocina, P. hunanensis, P. fluvialis, and P. azotoformans were 730 found in higher numbers among the pit sediments than the surface ones. As indicated above, the 731 particular growing conditions prevailing in the settling pit including the occurrence of particular 732 pollutants can explain these differences. Still, the old pit deposits were found to be enriched in 733 tpm reads from mainly undefined species that appeared better adapted to heavily polluted 734 environments. Their tpm reads can be easily differentiated from those of the other species, and 735 could be used for the design of PCR assays for their tracking among outdoor systems impacted 736 737 by high priority toxic pollutants.

738

739 **5.** Conclusions

740 The tpm DNA metabarcoding approach developed in this study was used to evaluate the incidence of combined high risk chemical pollutants on urban microbiomes. The tpm-encoding 741 bacteria were found distributed among at least 8 phyla, and to be systematically recovered from 742 urban deposits and sediments. The *tpm* bacterial community of urban deposits was found to 743 744 change over time and space according to their evolving content in high risk pollutants. Some *tpm*-harboring bacterial taxa were found associated with a degradation of these pollutants such as 745 746 NPE. A significant finding was the decline in *tpm*-harboring Aeromonads over time among sediments that were heavily contaminated by a mixture of NPs, MTEs and some PAHs like 747 748 naphthalene. This decline was clearly indicative of harsher living conditions building up in the older urban sediments leading to a decay of all the well-known tpm-harboring Aeromonas 749

species. However, some species were favored by these living conditions such as *P. syringae*. This makes these bacterial groups and species potential ecological sentinels of environmental health hazards. The harsher living conditions of the old polluted sediments also led to the discovery of a significant microbial dark matter among urban biomes. Old sediments accumulating pollutants for over two years appeared a source of *tpm*-bacterial taxa that can be used as biological indicators for assessing the ecological threat of multiple chemical contaminations.

757

758 Credit authorship contribution statement

conceptualization, data curation, formal analysis. Yannick Colin: 759 Axel Aigle: conceptualization, data curation, formal analysis. Rayan Bouchali: conceptualization, data 760 curation, formal analysis. Emilie Bourgeois: conceptualization, data curation, formal analysis. 761 762 Romain Marti: conceptualization, data curation, formal analysis. Sébastien Ribun: conceptualization, data curation, formal analysis. Laurence Marjolet: conceptualization, data 763 764 curation, formal analysis, Adrien C. M. Pozzi: data curation, writing - review & editing. Boris 765 Misery: data curation, formal analysis, Céline Colinon: data curation, formal analysis, Claire Bernardin-Souibgui: conceptualization, data curation. Laure Wiest: conceptualization, data 766 curation. Didier Blaha: conceptualization, data curation. Wessam Galia: data curation, writing -767 review & editing. Benoit Cournover: conceptualization, data curation, formal analysis, funding 768 769 acquisition, project administration and supervision, writing - original draft, writing - review & editing. 770

771 Declaration of Competing Interest

The authors declare that they have no known competing financial interests or personalrelationships that could have appeared to influence the work reported in this paper.

774 Funding

This work was partly funded by the French national research program for environmental and
occupational health of ANSES under the terms of project "Iouqmer" EST 2016/1/120, l'Agence
Nationale de la Recherche through the ANR-17-CE04-0010 (Infiltron) project, by Labex IMU
(Intelligence des Mondes Urbains), the MITI CNRS project named Urbamic, the Greater Lyon
Urban Community, and the French water agency for the Rhône, Mediterranean and Corsica areas

through the Desir and DOmic projects.

781 Acknowledgements

- Authors thank the OTHU network for technical assistance and financial supports, the School
- of Integrated Watershed Sciences H2O'LYON (ANR 17-EURE-0018), and the Urban School of
- 784 Lyon (ANR-17-CONV-0004) for their advices and supports in the elaboration of this multi-
- 785 disciplinary research initiative.

786 Appendix A. Supplementary materials

787 The Supplementary Materials for this article can be found online at: https://....

788 **References**

- Arbizu, P.M., 2017. pairwiseAdonis: Pairwise Multilevel Comparison using Adonis. R package
 version 0.0.1.
- 791 Badin, A.-L., Faure, P., Bedell, J.-P., Delolme, C., 2008. Distribution of organic pollutants and
- natural organic matter in urban storm water sediments as a function of grain size. Sci. Total
- 793 Environ. 403, 178–187. https://doi.org/10.1016/j.scitotenv.2008.05.022
- Balandreau, J., Viallard, V., Cournoyer, B., Coenye, T., Laevens, S., Vandamme, P., 2001.
- 795 Burkholderia cepacia genomovar III is a common plant-associated bacterium. Appl. Environ.
- 796 Microbiol. 67, 982–985. https://doi.org/10.1128/AEM.67.2.982-985.2001

- Becouze-Lareure, C., Lipeme Kouyi, G., Gonzalez-Merchan, C., Bazin, C., Sebastian, C.,
 Barraud, S., Perrodin, Y., 2018. Spatial and temporal dynamics of sediment ecotoxicity in
 urban stormwater retention basins: Methodological approach and application to a pilot site
 close to Lyon in France. J. Environ. Sci. Health Part A 53, 1123–1130.
 https://doi.org/10.1080/10934529.2018.1529894
- 802 Bernardin-Souibgui, C., Barraud, S., Bourgeois, E., Aubin, J.-B., Becouze-Lareure, C., Wiest,
- L., Marjolet, L., Colinon, C., Lipeme Kouyi, G., Cournoyer, B., Blaha, D., 2018. Incidence of
 hydrological, chemical, and physical constraints on bacterial pathogens, *Nocardia* cells, and
- 805 fecal indicator bacteria trapped in an urban stormwater detention basin in Chassieu, France.
- 806 Environ. Sci. Pollut. Res. 25, 24860–24881. https://doi.org/10.1007/s11356-018-1994-2
- Bruen, T.C., Philippe, H., Bryant, D., 2006. A simple and robust statistical test for detecting the
 presence of recombination. Genetics 172, 2665–2681.
 https://doi.org/10.1534/genetics.105.048975
- 810 Callahan, B.J., Sankaran, K., Fukuyama, J.A., McMurdie, P.J., Holmes, S.P., 2016.
 811 Bioconductor workflow for microbiome data analysis: from raw reads to community analyses.
- F1000Research 5, 1492. https://doi.org/10.12688/f1000research.8986.2
- 813 Colin, Y., Bouchali, R., Marjolet, L., Marti, R., Vautrin, F., Voisin, J., Bourgeois, E., Rodriguez-
- 814 Nava, V., Blaha, D., Winiarski, T., Mermillod-Blondin, F., Cournoyer, B., 2020. Coalescence
- of bacterial groups originating from urban runoffs and artificial infiltration systems among
 aquifer microbiomes. Hydrol. Earth Syst. Sci. 24, 4257–4273. https://doi.org/10.5194/hess24-4257-2020
- 017 24 4237 2020
- 818 Cournoyer, B., Orvis, J. D., Astuto, A., Gibbon, M. J., Taylor, J., Vivian, A., 1995. Molecular
 819 Characterization of the *Pseudomonas syringae* pv. *pisi* plasmid-borne avirulence gene
- 820 *avrPpiB* which matches the *R3* resistance locus in pea. Mol. Plant. Microbe Interact. 8, 700.
- 821 https://doi.org/10.1094/MPMI-8-0700

- Cournoyer, B., Watanabe, S., Vivian, A., 1998. A tellurite-resistance genetic determinant from
 phytopathogenic pseudomonads encodes a thiopurine methyltransferase: evidence of a
 widely-conserved family of methyltransferases. Biochim. Biophys. Acta BBA Gene Struct.
 Expr. 1397, 161–168. https://doi.org/10.1016/S0167-4781(98)00020-7
- Expl: 1577, 101–100. https://doi.org/10.1010/50107-4701(90)00020-7
- Coussement, J., et al. for the European Study Group for Nocardia in Solid Organ
 Transplantation, 2016. *Nocardia* infection in solid organ transplant recipients: a multicenter
 european case-control study. Clin. Infect. Dis. 63, 338–345.
 https://doi.org/10.1093/cid/ciw241
- 830 Crawford, J.W., Deacon, L., Grinev, D., Harris, J.A., Ritz, K., Singh, B.K., Young, I., 2012.
- 831 Microbial diversity affects self-organization of the soil-microbe system with consequences
- for function. J. R. Soc. Interface 9, 1302–1310. https://doi.org/10.1098/rsif.2011.0679
- Bance, A., 2020. The search for microbial dark matter. Nature 582, 301–303.
 https://doi.org/10.1038/d41586-020-01684-z
- B35 Davis, N.M., Proctor, D.M., Holmes, S.P., Relman, D.A., Callahan, B.J., 2018. Simple statistical
- identification and removal of contaminant sequences in marker-gene and metagenomics data.
- 837 Microbiome 6, 226. https://doi.org/10.1186/s40168-018-0605-2
- B38 Deredjian, A., Colinon, C., Brothier, E., Favre-Bonté, S., Cournoyer, B., Nazaret, S., 2011.
- Antibiotic and metal resistance among hospital and outdoor strains of *Pseudomonas aeruginosa*. Res. Microbiol. 162, 689–700. https://doi.org/10.1016/j.resmic.2011.06.007
- 841 Fadel, A., Mabrok, M., Aly, S., 2018. Epizootics of *Pseudomonas anguilliseptica* among
- 842 cultured seabream (*Sparus aurata*) populations: Control and treatment strategies. Microb.
- Pathog. 121, 1–8. https://doi.org/10.1016/j.micpath.2018.04.021
- 844 Favre-Bonté, S., Ranjard, L., Champier, L., Cournoyer, B., Nazaret, S., 2006. Distribution and
- genetic diversity of bacterial thiopurine methyltransferases in soils emitting dimethyl selenide.
- Biochimie 88, 1573–1581. https://doi.org/10.1016/j.biochi.2006.09.005

- Favre-Bonte, S., Ranjard, L., Colinon, C., Prigent-Combaret, C., Nazaret, S., Cournoyer, B.,
 2005. Freshwater selenium-methylating bacterial thiopurine methyltransferases: diversity and
 molecular phylogeny. Environ. Microbiol. 7, 153–164. https://doi.org/10.1111/j.14622920.2004.00670.x
- Ford, L.T., Berg, J.D., 2010. Thiopurine S-methyltransferase (TPMT) assessment prior to
 starting thiopurine drug treatment; a pharmacogenomic test whose time has come. J. Clin.
 Pathol. 63, 288–295. https://doi.org/10.1136/jcp.2009.069252
- Gonzalez-Merchan, C., Barraud, S., Bedell, J.-P., 2014. Influence of spontaneous vegetation in
 stormwater infiltration system clogging. Environ. Sci. Pollut. Res. 21, 5419–5426.
- 856 https://doi.org/10.1007/s11356-013-2398-y
- 857 Grimm, N.B., Faeth, S.H., Golubiewski, N.E., Redman, C.L., Wu, J., Bai, X., Briggs, J.M., 2008.
- 858 Global Change and the Ecology of Cities. Science 319, 756–760.
 859 https://doi.org/10.1126/science.1150195
- Gy, P., 2004. Sampling of discrete materials—a new introduction to the theory of sampling.
 Chemom. Intell. Lab. Syst. 74, 7–24. https://doi.org/10.1016/j.chemolab.2004.05.012
- Higgins, D.G., Sharp, P.M., 1988. CLUSTAL: a package for performing multiple sequence
 alignment on a microcomputer. Gene 73, 237–244. https://doi.org/10.1016/03781119(88)90330-7
- Huson, D.H., Bryant, D., 2006. Application of Phylogenetic Networks in Evolutionary Studies.
 Mol. Biol. Evol. 23, 254–267. https://doi.org/10.1093/molbev/msj030
- 867 Karas, P.A., Baguelin, C., Pertile, G., Papadopoulou, E.S., Nikolaki, S., Storck, V., Ferrari, F.,
- 868 Trevisan, M., Ferrarini, A., Fornasier, F., Vasileiadis, S., Tsiamis, G., Martin-Laurent, F.,
- 869 Karpouzas, D.G., 2018. Assessment of the impact of three pesticides on microbial dynamics
- and functions in a lab-to-field experimental approach. Sci. Total Environ. 637–638, 636–646.
- 871 https://doi.org/10.1016/j.scitotenv.2018.05.073

Katara, P., Kuntal, H., 2016. TPMT polymorphism: when shield becomes weakness. Interdiscip. 872

Sci. Comput. Life Sci. 8, 150-155. https://doi.org/10.1007/s12539-015-0111-1 873

- Kozich, J.J., Westcott, S.L., Baxter, N.T., Highlander, S.K., Schloss, P.D., 2013. Development of 874
- 875 a dual-index sequencing strategy and curation pipeline for analyzing amplicon sequence data on the MiSeq Illumina sequencing platform. Appl. Environ. Microbiol. 79, 5112-5120. 876 https://doi.org/10.1128/AEM.01043-13 877
- Kwon, S.W., Kim, J.S., Park, I.C., Yoon, S.H., Park, D.H., Lim, C.K., Go, S.J., 2003. 878 879 Pseudomonas koreensis sp. nov., Pseudomonas umsongensis sp. nov. and Pseudomonas
- jinjuensis sp. nov., novel species from farm soils in Korea. Int. J. Syst. Evol. Microbiol. 53, 880
- 881 21-27. https://doi.org/10.1099/ijs.0.02326-0
- Love, M.I., Huber, W., Anders, S., 2014. Moderated estimation of fold change and dispersion for 882 RNA-seq data with DESeq2. Genome Biol. 15, 550. https://doi.org/10.1186/s13059-014-883 884 0550-8
- Marti, R., Bécouze-Lareure, C., Ribun, S., Marjolet, L., Bernardin Souibgui, C., Aubin, J.-B., 885 886 Lipeme Kouyi, G., Wiest, L., Blaha, D., Cournoyer, B., 2017a. Bacteriome genetic structures 887 of urban deposits are indicative of their origin and impacted by chemical pollutants. Sci. Rep. 7.
- 888
- Marti, R., Ribun, S., Aubin, J.-B., Colinon, C., Petit, S., Marjolet, L., Gourmelon, M., Schmitt, 889
- 890 L., Breil, P., Cottet, M., Cournover, B., 2017b. Human-driven microbiological contamination
- of benthic and hyporheic sediments of an intermittent peri-urban river assessed from MST and 891
- 16S rRNA genetic structure analyses. Front. Microbiol. 8. 892 https://doi.org/10.3389/fmicb.2017.00019 893
- McMurdie, P.J., Holmes, S., 2013. phyloseq: an R package for reproducible interactive analysis 894 895 and graphics of microbiome census data. **PLoS** ONE 8, e61217. https://doi.org/10.1371/journal.pone.0061217 896

- Mikhailyuk, T., Vinogradova, O., Holzinger, A., Glaser, K., Samolov, E., Karsten, U., 2019. 897 New record of the rare genus Crinalium Crow (Oscillatoriales, Cyanobacteria) from sand 898 dunes of the Baltic Sea, Germany: epitypification and emendation of Crinalium magnum 899 900 Fritsch et John based integrative approach. Phytotaxa 400. 165. on an https://doi.org/10.11646/phytotaxa.400.3.4 901
- Nazaret, S., Deredjian, A., Colinon-Dupuech, C., Ranjard, L., Dequiedt, S., Hartmann, A.,
 Brothier, E., Youenou, B., Cournoyer, B., Hien, E., Saby, N.P.A., Houot, S., Jolivet, C., 2014.
 Low occurrence of *Pseudomonas aeruginosa* in agricultural soils with and without organic
 amendment. Frontiers Cellular Infect. Microbiol. 4:53.
 https://doi.org/10.3389/fcimb.2014.00053
- Olson, N. D., Kumar, M. S., Li, S., Braccia, D. J., Hao, S., Timp, W., Salit, M. L., Stine, O. C.,
 Bravo, H. C., 2020. A framework for assessing 16S rRNA marker-gene survey data analysis
 methods using mixtures. Microbiome 8, 35. https://doi.org/10/ghtr9w
- Prigent-Combaret, C., Sanguin, H., Champier, L., Bertrand, C., Monnez, C., Colinon, C., Blaha,
 D., Ghigo, J.-M., Cournoyer, B., 2012. The bacterial thiopurine methyltransferase tellurite
 resistance process is highly dependent upon aggregation properties and oxidative stress
 response. Environ. Microbiol. 14, 2645–2660. https://doi.org/10.1111/j.14622920.2012.02802.x
- 915 Prodan, A., Tremaroli, V., Brolin, H., Zwinderman, A. H., Nieuwdorp, M., Levin, E., 2020.
- 916 Comparing bioinformatic pipelines for microbial 16S rRNA amplicon sequencing. PLoS One,
- 917 15, e0227434. https://doi.org/10/ggtjbr
- P18 Reese, A.T., Savage, A., Youngsteadt, E., McGuire, K.L., Koling, A., Watkins, O., Frank, S.D.,
 P19 Dunn, R.R., 2016. Urban stress is associated with variation in microbial species
 P20 composition—but not richness—in Manhattan. ISME J. 10, 751–760.
 P21 https://doi.org/10.1038/ismej.2015.152

- Rice, J.E., Rivenson, A., Braley, J., LaVoie, E.J., 1987. Methylated derivatives of pyrene and 922 fluorene: Evaluation of genotoxicity in the hepatocyte/DNA repair test and tumorigenic 923 J. Toxicol. Environ. Health 924 activity in newborn mice. 21, 525-532. https://doi.org/10.1080/15287398709531040 925
- 926 Rojo, F., Martínez, J.L., 2019. Hydrocarbon degraders as pathogens, in: Goldfine, H. (Ed.),
- Health consequences of microbial interactions with hydrocarbons, oils, and lipids. Springer
 International Publishing, Cham, pp. 1–15. https://doi.org/10.1007/978-3-319-72473-7_22-1
- Ruiz, Y., Medina, L., Borusiak, M., Ramos, N., Pinto, G., Valbuena, O., 2013. Biodegradation of
 polyethoxylated nonylphenols. ISRN Microbiol. 2013, 1–9.
 https://doi.org/10.1155/2013/284950
- 932 Schaad, N.W., Postnikova, E., Lacy, G., Sechler, A., Agarkova, I., Stromberg, P.E., Stromberg,
- V.K., Vidaver, A.K., 2006. Emended classification of xanthomonad pathogens on citrus. Syst.
 Appl. Microbiol. 29, 690–695. https://doi.org/10.1016/j.syapm.2006.08.001
- Schaad, N.W., Postnikova, E., Lacy, G.H., Sechler, A., Agarkova, I., Stromberg, P.E., 935 936 Stromberg, V.K., Vidaver, A.K., 2005. Reclassification of Xanthomonas campestris pv. citri 937 (ex Hasse 1915) Dye 1978 forms A, B/C/D, and E as X. smithii subsp. citri (ex Hasse) sp. nov. nom. rev. comb. nov., X. fuscans subsp. aurantifolii (ex Gabriel 1989) sp. nov. nom. rev. 938 comb. nov., and X. alfalfae subsp. citrumelo (ex Riker and Jones) Gabriel et al., 1989 sp. nov. 939 nom. rev. comb. nov.; X. campestris pv malvacearum (ex Smith 1901) Dye 1978 as X. smithii 940 subsp. smithii nov. comb. nov. nom. nov.; X. campestris pv. alfalfae (ex Riker and Jones, 941 1935) Dye 1978 as X. alfalfae subsp. alfalfae (ex Riker et al., 1935) sp. nov. nom. rev.; and 942 "var. fuscans" of X. campestris pv. phaseoli (ex Smith, 1987) Dye 1978 as X. fuscans subsp. 943 fuscans Microbiol. 28, 494-518. 944 sp. nov. Syst. Appl. 945 https://doi.org/10.1016/j.syapm.2005.03.017

38

- 946 Schloss, P.D., Westcott, S.L., Ryabin, T., Hall, J.R., Hartmann, M., Hollister, E.B., Lesniewski,
- 947 R.A., Oakley, B.B., Parks, D.H., Robinson, C.J., Sahl, J.W., Stres, B., Thallinger, G.G., Van
- 948 Horn, D.J., Weber, C.F., 2009. Introducing mothur: open-Source, platform-independent,
- 949 community-supported software for describing and comparing microbial communities. Appl.
- 950 Environ. Microbiol. 75, 7537–7541. https://doi.org/10.1128/AEM.01541-09
- 951 Sébastian, C., Barraud, S., Ribun, S., Zoropogui, A., Blaha, D., Becouze-Lareure, C., Kouyi,
- 952 G.L., Cournoyer, B., 2014. Accumulated sediments in a detention basin: chemical and
- 953 microbial hazard assessment linked to hydrological processes. Environ. Sci. Pollut. Res. 21,
- 954 5367–5378. https://doi.org/10.1007/s11356-013-2397-z
- Severiano, A., Pinto, F.R., Ramirez, M., Carriço, J.A., 2011. Adjusted Wallace coefficient as a
 measure of congruence between typing methods. J. Clin. Microbiol. 49, 3997–4000.
 https://doi.org/10.1128/JCM.00624-11
- Tamura, K., Stecher, G., Peterson, D., Filipski, A., Kumar, S., 2013. MEGA6: molecular
 evolutionary genetics analysis Version 6.0. Mol. Biol. Evol. 30, 2725–2729.
 https://doi.org/10.1093/molbev/mst197
- 961 Tribelli, P.M., Raiger Iustman, L.J., Catone, M.V., Di Martino, C., Revale, S., Mendez, B.S.,
- Lopez, N.I., 2012. Genome sequence of the polyhydroxybutyrate producer *Pseudomonas extremaustralis*, a highly stress-resistant antarctic bacterium. J. Bacteriol. 194, 2381–2382.
 https://doi.org/10.1128/JB.00172-12
- 965 Van Ginkel, S.W., Hassan, S.H.A., Oh, S.-E., 2010. Detecting endocrine disrupting compounds
 - 966 in water using sulfur-oxidizing bacteria. Chemosphere 81, 294–297.
 967 https://doi.org/10.1016/j.chemosphere.2010.05.056
 - Voisin, J., Cournoyer, B., Marjolet, L., Vienney, A., Mermillod-Blondin, F., 2019. Ecological
 assessment of groundwater ecosystems disturbed by recharge systems using organic matter

- 970 quality, biofilm characteristics, and bacterial diversity. Environ. Sci. Pollut. Res.
 971 https://doi.org/10.1007/s11356-019-06971-5
- Voisin, J., Cournoyer, B., Vienney, A., Mermillod-Blondin, F., 2018. Aquifer recharge with
 stormwater runoff in urban areas: Influence of vadose zone thickness on nutrient and bacterial
 transfers from the surface of infiltration basins to groundwater. Sci. Total Environ. 637–638,
- 975 1496–1507. https://doi.org/10.1016/j.scitotenv.2018.05.094
- Wald, J., Hroudova, M., Jansa, J., Vrchotova, B., Macek, T., Uhlik, O., 2015. Pseudomonads
 rule degradation of polyaromatic hydrocarbons in aerated sediment. Front. Microbiol. 6.
 https://doi.org/10.3389/fmicb.2015.01268
- Wang, Q., Garrity, G.M., Tiedje, J.M., Cole, J.R., 2007. Naïve Bayesian classifier for rapid
 assignment of rRNA sequences into the new bacterial taxonomy. Appl. Environ. Microbiol.
 73, 5261–5267. https://doi.org/10.1128/AEM.00062-07
- Wiest, L., Baudot, R., Lafay, F., Bonjour, E., Becouze-Lareure, C., Aubin, J.-B., Jame, P.,
 Barraud, S., Kouyi, G.L., Sébastian, C., Vulliet, E., 2018. Priority substances in accumulated
 sediments in a stormwater detention basin from an industrial area. Environ. Pollut. 243, 1669–
- 985 1678. https://doi.org/10.1016/j.envpol.2018.09.138
- 986 Xu, H.-J., Li, S., Su, J.-Q., Nie, S., Gibson, V., Li, H., Zhu, Y.-G., 2014. Does urbanization
- shape bacterial community composition in urban park soils? A case study in 16 representative
- 988 Chinese cities based on the pyrosequencing method. FEMS Microbiol. Ecol. 87, 182–192.
- 989 https://doi.org/10.1111/1574-6941.12215
- 990 Yan, B., Li, J., Xiao, N., Qi, Y., Fu, G., Liu, G., Qiao, M., 2016. Urban-development-induced
- 991 Changes in the Diversity and Composition of the Soil Bacterial Community in Beijing. Sci.
- 992 Rep. 6, 38811. https://doi.org/10.1038/srep38811
- 993 Yan, H., Lipeme Kouyi, G., Gonzalez-Merchan, C., Becouze-Lareure, C., Sebastian, C.,
- Barraud, S., Bertrand-Krajewski, J.-L., 2014. Computational fluid dynamics modelling of

- flow and particulate contaminants sedimentation in an urban stormwater detention and settling
- basin. Environ. Sci. Pollut. Res. 21, 5347–5356. https://doi.org/10.1007/s11356-013-2455-6

997

998

999 Figure captions

Fig. 1. NMDS of Bray-Curtis dissimilarities computed from *tpm* ASV profiles of all deposits / sediment samples (but without P0) investigated in this study according to (a) their accumulation and maturation time periods (old - green or recent - red), and (b) position in the detention basin (surface of the detention basin - blue, and settling pit - orange). See **Table S1** for a description of the samples. Adonis tests confirmed the significance of the differentiations between the colored groups (p<0.001) but also showed a lack of significant differentiation within each group. See **Fig. S13** for the NMDS computed for the *tpm* OTU profiles.

Fig. 2. CCA plots computed from *tpm* (a) OTU and (b) ASV profiles constrained by the accumulation and maturation time periods and the position of the urban sediments as well as by a set of high priority chemical pollutants (see **Table 1** and suppl. files for other significant relationships). The *tpm* OTU and ASV profiles were significantly related to [4-nonylphenol], [chlorpyrifos], and [chrysene]. Eigenvalues are indicated in **Table S14**.

Fig. 3. Illustration of the diversity of *tpm* sequences and of their respective taxonomic allocations 1012 1013 obtained by the metabarcoding approach presented in this work and applied on DNA extracts from urban deposits and sediments. OTUs and ASVs were used to build this figure. Phylogenetic 1014 lineages and groupings match those inferred from a maximum-likelihood (ML) phylogenetic 1015 analysis. Only the most significant bootstraps are shown. Tree branches were collapsed for 1016 1017 divergences within genera. A total of 194 DNA sites were considered to build this cladogram, 1018 and 694 bootstrap replicates were performed. Only plain lines match the bar scale. DNA sequences were retrieved from Tables S5 and S6. 1019

Fig. 4. Relative abundance of the bacterial genera inferred from the *tpm* OTU and ASV contingency tables. These genera showed significant changes in abundance according to the maturation/accumulation time periods (recent vs old) or the position of the urban

42

deposits/sediments in the detention basin (surface vs pit). These changes were estimated by
DESEQ2 using Tables S5c and S6c. Names of higher taxonomic levels than genera are
highlighted by the use of slashes. Overlaps between bubbles have no biological significance.
NA: not attributed to defined taxa.

1027 Fig. 5. Relative abundance of the bacterial species inferred from the tpm OTU and ASV contingency tables. These species showed significant changes in abundance according to the 1028 1029 maturation/accumulation time periods (recent vs old) or the position of the urban deposits/sediments in the detention basin (surface vs pit). These changes were estimated by 1030 1031 DESEQ2 using Tables S5c and S6c. Names of higher taxonomic levels than genera are 1032 highlighted by the use of slashes. *Pseudomonas* sp. corresponds to the PGPPP3-like tpm sequences matching OTU ^{sp}002 and ASV^{sp}002. Overlaps between bubbles have no biological 1033 significance. NA: not attributed to defined taxa. 1034

Fig. 6. Bar plots showing changes in the relative abundance of the species inferred from the tpm 1035 1036 OTUs and ASVs belonging to the Aeromonas or Pseudomonas genus according to the 1037 maturation state (old (o) or recent (r)) or position (surface (s) or pit (p)) of the urban deposits in the detention basin. Kruskal-Wallis tests were performed to detect significant changes; a letter 1038 code on a bar indicates a significant difference but also the group with the highest values. See 1039 1040 Tables S5d, e and S6d, e for more details. Two tpm species-like entities are not shown, P. sp. (PGPPP3-like) and *P. unclassified*, for simplification of the figure but their distribution patterns 1041 1042 are illustrated in Fig. 5.

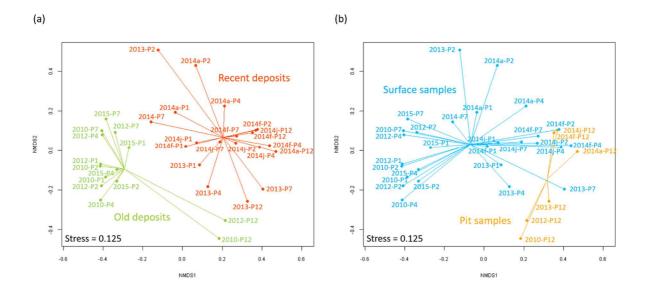


Figure 1. Aigle et al.

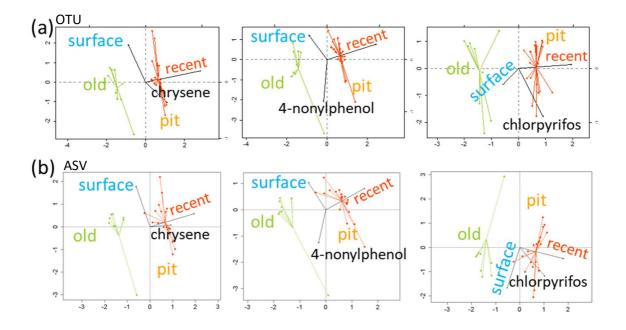


Figure 2 Aigle et al.

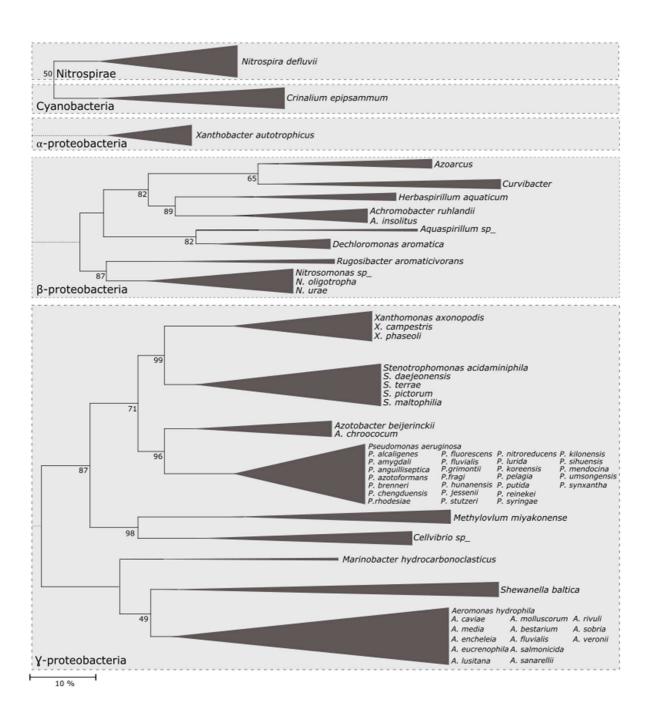




Figure 4 Aigle et al.

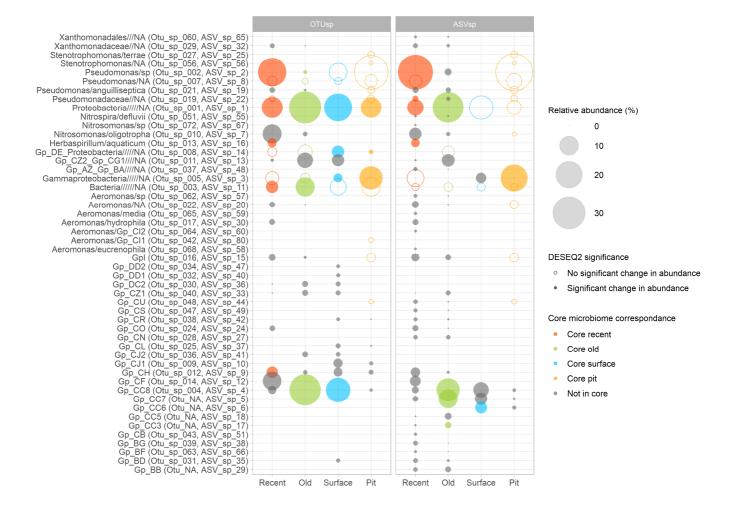


Figure 5 Aigle et al.

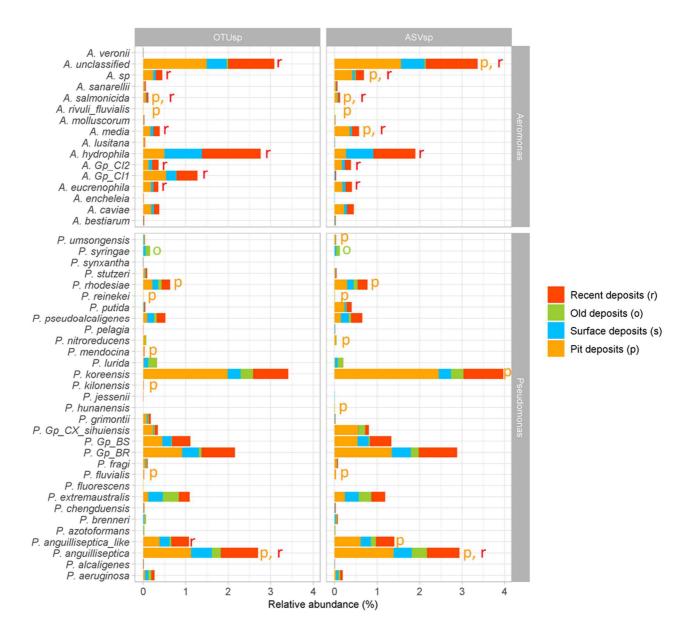


Figure 6 Aigle et al.

Table 1. Envfit (NMDS), RDA and CCA (anova) investigating the relationships between contents of urban sediments in high priority chemicals, and their *tpm* OTU or ASV profiles, while considering their origin (position) and accumulation / maturation time periods among the detention basin. See Table S2 for the full dataset.

Most significant variables (V= total number)	NMDS envfit	RDA	CCA (anova)	CCA - anova (constrained by a variable and aging)	CCA - anova (constrained by a variable and position)	CCA - anova (constrained by a variable, aging, and position)
Global field parameters						
Sediment accumulation / maturation periods	0.001/0.001	0.005/0.005	0.001/0.001	-	-	_
Position in the detention basin	0.004/0.002	0.065/0.010	0.002/ 0.001			
Metallic pollutants (V=6; no 2010/2015 samples)						
Cadmium (Cd)	0.001/0.001	NA ¹ /NA ¹	0.002/ 0.001	ns/ 0.001	ns/ns	NA ² /NA
Chrome (Cr)	0.022/0.019	NA ¹ /NA ¹	0.672/0.011	0.002 /ns	0.038/ns	NA/NA
Nickel (Ni)	0.010/0.011	NA ¹ /NA ¹	0.008/0.011	0.001/0.001	0.011 /ns	NA/NA
Polycyclic aromatic hydrocarbons (V=16, no 2010 samples)						
Naphthalene (H1)	0.098/0.010	0.200/0.600	0.002/ 0.001	0.001/0.001	0.004/ 0.001	ns/ 0.001
Fluorene (H4)	0.7/0.190	0.101/0.520	0.101/0.029	ns/ 0.001	ns/ns	NA/NA
Anthracene (H6)	0.606/0.268	0.065/0.210	0.010/0.003	0.001/0.001	ns/ 0.003	NA/ 0.001
Benzo(a)anthracene (H9)	0.315/0.185	0.765/0.795	0.004/0.021	0.001 /ns	0.064/ns	NA/NA
Chrysene (H10)	0.274/0.250	0.005/0.005	0.090/0.040	0.001/0.001	0.013/ 0.001	<u>0.001/0.001</u>
benzo(b)fluoranthene (H11)	0.107/0.089	0.005/0.005	0.001 /0.002	ns/ns	ns/ns	NA/NA
Pesticides (no 2010 samples)						
Chlorpyrifos	0.417/0.068	0.020/0.010	0.001/0.001	0.001/0.001	0.002/ 0.001	<u>0.001/0.001</u>
Alkyphenols (V=5, no 2010 samples)						
4-nonylphenol (A2)	0.591/0.043	0.040/0.010	0.012/0.002	0.001/0.001	0.007/0.003	<u>0.001/0.001</u>
Nonylphenol-mono-ethoxyle (A4)	0.010/0.013	0.120/0.165	0.005/0.016	0.001/0.001	ns/ns	NA/NA
Nonylphenol-bi-ethoxyle (A5)	0.151/0.024	0.545/0.565	0.86/0.621	ns/ 0.001	ns/ns	NA/NA
Integrons (V=4)						
int2	0.001/0.001	0.435/0.385	0.001/0.001	0.001/0.001	0.001/0.001	0.001/0.001
int3	0.001/0.001	0.120/0.015	0.075/0.118	0.001/0.001	0.001/0.001	0.001/0.001
Microbial source tracking (MST)						
HF183 (human fecal contaminations) DNA marker	0.004/0.044	0.495/0.710	0.009/0.026	0.001/0.001	0.017/0.006	NA/0.001
All Bacteroides spp. DNA	0.001/0.001	0.005/0.025	0.001 /0.003	0.001/0.001	0.001/0.001	0.001/0.001

¹Not applicable because of missing values; ²Not significant. Significant p-values are in black and the most significant are in bold characters (≤ 0.001). Non-significant relations with the tested variables (p>0.05) are shown in grey. CCA plots of underlined statistical tests are shown in Figure 2.

Aigle et al.

GRAPHICAL ABSTRACT

