

# A new fossil from the early Oligocene of Provence (France) increases the diversity of early Gruoidea and adds constraint on the origin of cranes (Gruidae) and limpkin (Aramidae)

Antoine Louchart, Anaïs Duhamel

### ▶ To cite this version:

Antoine Louchart, Anaïs Duhamel. A new fossil from the early Oligocene of Provence (France) increases the diversity of early Gruoidea and adds constraint on the origin of cranes (Gruidae) and limpkin (Aramidae). Journal für Ornithologie = Journal of Ornithology, 2021, 162 (4), pp.977-986. 10.1007/s10336-021-01891-z . hal-03429853

## HAL Id: hal-03429853 https://hal.science/hal-03429853v1

Submitted on 16 Nov 2021

**HAL** is a multi-disciplinary open access archive for the deposit and dissemination of scientific research documents, whether they are published or not. The documents may come from teaching and research institutions in France or abroad, or from public or private research centers. L'archive ouverte pluridisciplinaire **HAL**, est destinée au dépôt et à la diffusion de documents scientifiques de niveau recherche, publiés ou non, émanant des établissements d'enseignement et de recherche français ou étrangers, des laboratoires publics ou privés.

1	A new fossil from the early Oligocene of Provence (France) increases
2	the diversity of early Gruoidea and adds constraint on the origin of
3	cranes (Gruidae) and limpkin (Aramidae)
4	
5	
6	Antoine Louchart <sup>1</sup> *, Anaïs Duhamel <sup>1</sup>
7	
8	<sup>1</sup> Univ Lyon, UCBL, ENSL, UJM, CNRS, LGL-TPE, F-69622, Villeurbanne, France
9	
10	*corresponding author : <u>antoine.louchart@ens-lyon.fr</u>
11	AL ORCID ID : https://orcid.org/0000-0003-3847-6007
12	AD ORCID ID : https://orcid.org/0000-0002-3642-3609
13	
14	Acknowledgements
15	We thank Nicolas Tourment for the donation of the specimen to the collections at UCBL-
16	FSL, and Emmanuel Robert, curator of these collections, also for making available the camera
17	lucida to AD.
18	

#### 20 Abstract

21 Cranes (Gruidae) have a poor early fossil record, and the oldest ascertained fossils hitherto 22 referred to the family (either as crown or stem-representatives) date back to the early or 23 middle Miocene. Other Gruoidea have an even scarcer fossil record. Psophiidae and 24 Aramidae are virtually unknown as fossils, and other fossil representatives of the Gruoidea 25 are difficult to place. Here we describe a new fossil that sheds new light on the early history 26 of stem Gruidae, a right coracoid in dorsal view preserved on slab in limestone laminites of 27 the early Oligocene « Calcaires de Campagne-Calavon » (Alpes de Haute Provence, France). 28 It is compared with extant and fossil morphologically related taxa, and appears to differ from 29 all extant and fossil relatives in the Gruoidea. The new fossil represents, among the Gruoidea, 30 a new genus and species, *Palaeogeranos tourmenti*, placed within the clade 31 (Aramidae+Gruidae) that is referred to as epifamily Gruoidae. Within Gruoidae, placement is 32 tentative and we give arguments leading to propose a possible position as a stem Gruidae, a 33 hypothesis to be tested with further discoveries. In this hypothesis, aged around 30 million 34 years, the new fossil suggests that the stem of the Gruidae would date back to at least the 35 earliest Oligocene, which is still compatible with current molecular phylogenetic divergence 36 dates estimations, given the confidence intervals. Palaeogeranos will potentially help refining 37 future calibrations for molecular phylogenetic studies, at least concerning the earliest 38 Gruoidae (Aramidae+Gruidae). 39

40 Keywords: evolution, fossil, France, Gruoidae, Paleogene, phylogeny

41

42 Declarations

43

44 Funding: N/A

45

46	Conflicts of interest/Competing interests: the authors declare no conflicts of interests or
47	competing interests.
48	
49	Availability of data and material: all the data supporting the study are including in the article.
50	The original fossil is deposited in the public collections of Université Lyon 1.
51	
52	Code availability: N/A
53	
54	Authors contributions: AD and AL contributed to elaboration of the study, acquisition of data
55	their analysis and interpretation, and manuscript writing; AD realized illustrations.
56	
57	Introduction

58 Cranes (Gruidae) are large birds comprising today 15 species in several genera, and are 59 present worldwide except in South America (Winkler et al. 2020a). Their closest extant 60 relative is the South American Limpkin (single representative of the Aramidae). Together, the 61 Gruidae and Aramidae are sister to the South American trumpeters (three species in the 62 Psophiidae). Cranes, Limpkin and trumpeters form together a clade generally referred to as 63 the Gruoidea, which is sister to the Ralloidea (rails and finfoots) in the Gruiformes. Within the Gruoidea, whereas Aramidae and Psophiidae have virtually no confirmed fossil record, 64 65 the Gruidae comprises a fair number of fossil representatives, essentially in the Neogene of 66 North America and Europe (Segui 2002; Göhlich 2003; Mayr 2017; Mayr et al. 2020). Cranes 67 comprise the Balearicinae (today two species of Crowned cranes, genus Balearica), sister to 68 the Gruinae ('true' cranes; the more derived genera and subgenera of cranes relatively to 69 Balearica, and comprising principally the genus Grus) (Krajewski et al. 2010). Interestingly,

several fossils in North America, especially in the Miocene, are referrable to the Balearicinae, 70 71 whereas the latter live today exclusively in subsaharan Africa (Feduccia and Voorhies 1992). 72 Future investigations might assess whether thes assignments are possibly based on characters 73 that are actually plesiomorphic for the whole Gruidae or not (Mayr 2017). Nevertheless, this 74 probable relictual African distribution is noticeable and mirrors the South American relictual 75 distribution of many taxa (generally represented as fossils earlier, in the Paleogene, in Europe), and which might even concern the Psophiidae (Mayr 2017). The earliest ascertained 76 77 fossils of Gruidae are known in the early and middle Miocene of France and Germany (Mayr 78 2017). A humerus morphologically similar to that in Balearica is known in the early Miocene 79 of Germany (Mourer-Chauviré 2001); it was named Balearica rummeli, and is the earliest 80 known crown Gruidae, although Mayr (2017) considered that plesiomorphy might explain the 81 similarity, and that more material would be needed to ascertain the genus. In the early 82 Miocene of Saint-Gérand-le-Puy (France), remains known as 'Palaeogrus excelsa' have been 83 renamed Balearica excelsa, and thus considered a crown Gruidae, by Mlikovsky (2002), an 84 assignment we follow. These Miocene Balearica cranes in Europe, like the American record, 85 attest to subsequent shift or retractation of the distribution of balearicine cranes towards 86 tropical Africa, hence their highly relictual present-day range. Younger localities in the Miocene of France have yielded *B. excelsa*, and an early Middle Miocene crown Gruidae is 87 also known from Germany, named 'Palaeogrus' mainburgensis by Göhlich (2003). As Mayr 88 89 (2017) noted, such crown Gruidae should belong to a different genus from *Palaeogrus*, which 90 was applied originally to Eocene remains, the affinity of which is now known to be non-gruid, 91 but palaeognathous (Palaeotididae; Mayr 2019). Later in the Neogene and up to the Holocene 92 for insular extinct species, a number of localities have yielded fossil cranes (see e.g., Segui 93 2002, Louchart et al. 2008, Mayr et al. 2020).

94 More basal Gruoidea are known, that were considered until recently to comprise the 95 extinct families Geranoididae, Eogruidae, in addition to the much smaller Parvigruidae. The 96 family Geranoididae was since shown to be non-gruiform, but rather a member of the 97 Palaeognathae (Mavr 2019). The Eogruidae comprised two-toed, cursorial birds (*Ergilornis*, 98 Amphipelargus, Urmiornis), which were convergent on ostriches, the only other known two-99 toed birds, and which inhabited central Asian steppes until the late Neogene (Mayr 2017). The 100 Eogruidae might also turn out to be palaeognathous birds (Mayr 2019) but are still tentatively 101 considered gruiform birds. The Parvigruidae (comprising *Parvigrus* and *Rupelrallus*) are 102 known in the Oligocene of Europe, and they were first considered sister to Aramidae+Gruidae 103 (Mayr 2005), then sister to all Gruoidea (Psophiidae+Aramidae+Gruidae; Mayr 2009, 2013, 104 2017), and recently again as sister to Aramidae+Gruidae (Musser et al. 2019). Here we 105 describe a new fossil, a well-preserved complete coracoid from the early Oligocene of the 106 Konservat Lagerstätte in southeastern France (Luberon) known as the Calcaires de 107 Campagne-Calavon. The morphology of the fossil indicates that it belongs to the Gruoidea, 108 and more closely to the Gruidae than to the two other families. The new coracoid sheds new 109 light on the origin of cranes, and the clade (Aramidae+Gruidae), and the diversity of Gruoidea 110 in the middle of the Cenozoic. It is assignable to a new genus and species, and has 111 implications in terms of timing of diversification, phylogenetic calibration, and 112 paleoenvironment.

113

#### 114 Materials and Methods

The new fossil UCBL-FSL-444667 (Fig. 1d,j) is a complete right coracoid visible in dorsal
view on a slab, consisting of limestone laminite, originating from a coastal freshwater lagoon
(at the time of deposition, the sea was close to the locality). The formation, called "Calcaires
de Campagne-Calavon", is Rupelian, 33.9–27.82 Ma (Million years ago), early Oligocene

(Cavelier 1984; Ducreux et al. 1985; Escarguel et al. 1997; Sigé and Hugueney 2006). The 119 120 locality is on the commune of Limans (Alpes-de-Haute-Provence, southeastern France; 121 43.9861°N, 5.7311°E). The fossil is housed in the collections of the Faculté des Sciences de 122 Lyon (Université Claude Bernard Lyon 1, Villeurbanne, France), to which it was donated by 123 Nicolas Tourment. 124 Material of extant Gruoidea was examined as follows: Psophiade: *Psophia crepitans*, 125 USNM-345626; Aramidae: Aramus guarauna, USNM-554339; Gruidae: Balearicinae: 126 Balearica pavonina, UCBL-(I-73), UCBL-(XII-72); Gruinae: Grus (Anthropoides) virgo, 127 UCBL (no n°); Grus (Bugeranus) carunculata, UCBL (no n°); Grus grus, UCBL-133.1. In 128 addition, UCBL specimens of species in almost all other extant bird families were examined 129 too. USNM: collections of the National Museum of Natural History (Washington, D.C., USA) 130 (the two specimens concerned here were donated to the UCBL). Other comparisons with 131 additional crane species, and with other Gruiformes (extant and extinct) were made using 132 published data. 133 Osteological nomenclature follows primarily Baumel and Witmer (1993), and in 134 certain cases Howard (1929), Ballmann (1969) and Gilbert et al. (1981) (see Fig. 1). 135 Taxonomy and bird names follow the International Ornithological Congress (IOC) World 136 Bird List (http://www.worldbirdnames.org/). 137 The present publication is registered in ZooBank under the LSID [to be completed] 138 upon acceptance]. 139 Here we wish to precise the contents for the superfamily Gruoidea and what can be 140 considered a suborder Grues, compared with recent usage. For example, Mayr (2005, 2009, 141 2017) considered that Gruoidea encompassed Psophiidae, Aramidae and Gruidae, and that 142 Grues was a subclade of Gruoidea and encompassed Aramidae and Gruidae. In contrast, 143 Musser et al. (2020) considered that Grues encompassed the Gruoidea, however without

144 further precising the contents of these respective clades. Actually, Gruoidea is clearly a 145 superfamily name, and as such it is regulated by the International Code of Zoological 146 Nomenclature (ICZN), even though there is no rule that automatically precises whether the 147 Gruoidea should encompass Gruidae+Aramidae or Gruidae+Aramidae+Psophiidae. Such 148 flexibility permits adjustments of contents together with new and future advances in the 149 understanding of phylogenetic relationships, which is all the more true of new fossil 150 discoveries, and assignment of fossils to the stem of extant families, for example. In contrast, 151 Grues is not a name that corresponds to the Family-series of zoological nomenclature, nor any 152 other series that is regulated by the ICZN (i.e., up to the superfamily rank); among others it 153 does not bear a family-series suffix. Grues is a Class-series name, and therefore it must 154 automatically be more inclusive than Gruoidea, not the reverse. We do not intend to propose 155 an extension for the Grues here, but we reinstate the normal order from more inclusive to less 156 inclusive: Gruiformes, Grues, Gruoidea, Gruoidae, Gruidae (see Systematic paleontology in 157 the Results section). The clade (Aramidae+Gruidae) is here designated under the epifamily 158 name Gruoidae (see also Discussion), following rules in the family-series (see e.g., Louchart 159 et al. 2013, Dubois et al. 2021).

- A drawing of the fossil UCBL-FSL-444667 (Fig. 1d) was realized by A.D. using a
  camera lucida, which allows to avoid distortion.
- 162

#### 163 **Results**

- 164 Systematic Palaeontology
- 165
- 166 Class Aves Linnaeus, 1758
- 167 Order Gruiformes Bonaparte, 1854
- 168 Suborder Grues Bonaparte, 1854

169	Superfamily Gruoidea Vigors, 1825
170	Epifamily Gruoidae Vigors, 1825
171	?Family Gruidae Vigors, 1825
172	
173	Palaeogeranos, gen. nov.
174	LSID [to be completed once accepted]
175	
176	Type and only included species. Palaeogeranos tourmenti, sp. nov.
177	
178	Differential diagnosis.
179	Palaeogeranos is a crane-like bird, of rather small dimensions, ca 70% of a Balearica species
180	in coracoid medial length. Palaeogeranos differs more importantly from all other avian taxa
181	than from extant Gruidae. Among extant Gruidae, Palaeogeranos differs from the Gruinae as
182	follows: sterno-coracoidal fossa rounder; outline of the sternal border slightly less concave;
183	latero-sternal end less expanded sternad; angulus externus more obtuse and less protruding;
184	processus externus more rounded and much less protruding; an obtuse angle in outline visible
185	between the processus procoracoideus and the medial outline of the coracoideus corpus;
186	portion from cotyla scapularis to omal end relatively shorter; processus acrocoracoideus less
187	twisted. Palaeogeranos differs from the Balearicinae (Balearica) in: processus lateralis
188	slightly narrower; processus externus rounder and less protruding; an obtuse angle in outline
189	visible between the processus procoracoideus and the medial outline of the coracoideus
190	corpus (angle absent in Balearica); portion from cotyla scapularis to omal end relatively
191	slightly shorter than in Balearica. Palaeogeranos differs, among comparable fossil taxa, from
192	Geranopsis hastingsiae (Gruoidea) in: more developed acrocoracoid, cotyla scapularis and
193	facies glenoidalis (the latter enlarged more distally); more enlarged processus procoracoideus;

194 wider sternal end with angulus medialis much more protruding medially as an acute angle; 195 more developed processus lateralis; sterno-coracoidal fossa smaller and more central; from 196 Parvigrus pohli (Parvigruidae) in: angulus medialis more pointed; outline of the sternal 197 border more concave; medial edge from base of processus procoracoideus to angulus medialis 198 much more concave; whole latero-sternal end much more expanded sternally; processus 199 lateralis almost square-shaped; coracoid corpus narrower (at mid-length); processus 200 procoracoideus wider (omalo-sternally); tuberculum brachiale more prominent; from 201 Rupelrallus saxoniensis (Parvigruidae) at least in: angulus medialis much less expanded 202 sternad; outline of the sternal border less concave; more developed processus lateralis; and 203 from *Camusia quintanai* (Gruidae) in: portion from cotyla scapularis to omal end relatively 204 shorter; coracoid corpus narrower (at mid-length); sterno-coracoidal fossa larger; absence of 205 an angle between the medial border of corpus and the omalo-medial border of the angulus 206 medialis. 207 208 Etymology. From the greek palaios (ancient) and geranos (crane), to reflect the 209 morphological similarity of the fossil with cranes, and its relatively old age. 210 211 Palaeogeranos tourmenti, sp. nov. 212 LSID [to be completed upon acceptance] 213 214 Holotype. Complete right coracoid on slab, showing dorsal aspect, n° UCBL-FSL-444667, in 215 the Collections of the Faculté des Sciences de Lyon, Université Lyon 1, Villeurbanne, France. 216 217 Type locality and horizon. The locality is Limans (Alpes de Haute Provence, southeastern

218 France; 43.9861°N, 5.7311°E). The formation, called "Calcaires de Campagne-Calavon", is

219 Rupelian, 33.9–27.82 Ma, early Oligocene (Cavelier 1984; Escarguel et al. 1997; Sigé and 220 Hugueney 2006). 221 222 Diagnosis. As for genus. 223 224 Measurements (mm). Greatest length (from omal end to end of processus lateralis), 53.0; 225 medial length (from omal end to angulus medialis), 44.0; minimal corpus width, 8.2; sternal 226 maximal width (from angulus medialis to end of processus lateralis), 27.0. 227 228 Etymology. Named after Nicolas Tourment, for his long scientific cooperation, and precious 229 contribution to palaeornithology, and who donated the present specimen to the collections of 230 Université Lyon 1. 231 232 Description and comparisons 233 The new fossil coracoid UCBL-FSL-444667 (Fig. 1d,j) was compared with at least one 234 member of almost every of the non-passerine extant bird families (passerine coracoids being 235 readily separated, among others being much more elongated). The new fossil appears much 236 closer in shape to members of the Gruoidea, and especially Gruidae, than to any other bird 237 clade. Hereafter, comparisons are detailed with extant and extinct (fossil) Gruoidea. 238 Among extant Gruoidea, the new fossil coracoid differs from trumpeters (Psophiidae: 239 *Psophia*) principally as follows: much more triangular shape (elongated with a relatively 240 narrow sternal end in *Psophia*); absence of the thin crest, or blade, which connects in the 241 Psophiidae the processus procoracoideus straight to near the angulus medialis, and which 242 leads to an evenly very wide outline of the coracoid corpus in *Psophia*. Note that the

specimen of *Psophia* illustrated here in (Fig. 1g) exhibits no pneumatized sterno-coracoidal
fossa, but other individuals do so (Mayr and Mourer-Chauviré 2006; Mayr 2009).

245 The fossil differs from the Limpkin (Aramidae: Aramus guarauna) principally as 246 follows: whole coracoid more incurved medially towards omal and sternal ends (less straight) 247 (Fig. 2); acrocoracoid more incurved medially and with tuberculum brachiale more protruding 248 medially; wider sternal end; more square processus lateralis and less pointed processus 249 externus than in *Aramus*; angulus medialis in more omal position (pointing less sternad); 250 impressio m. sternocoracoidei bearing a round pneumatized fossa (filled with sediment but 251 unambiguously deep) (no pneumatized fossa in Aramus) (Fig. 1h). Note that the specimen of 252 Aramus illustrated in Mayr (2016 : fig. 5e) is broken and does not show the normally 253 expanded processus lateralis visible in another specimen, illustrated here (Fig. 1h).

254 Within the extant Gruidae examined, the new coracoid differs from the Gruinae 255 (genera or subgenera Grus, Anthropoides, Bugeranus, Leucogeranus) principally as follows: 256 sterno-coracoidal fossa rounder; outline of the sternal border slightly less concave; latero-257 sternal end less expanded sternad; angulus externus more obtuse and less protruding; 258 processus externus more rounded and much less protruding (pointed in the Gruinae); an 259 obtuse angle in outline visible between the processus procoracoideus and the medial outline 260 of the coracoideus corpus (angle absent in the Gruinae); acrocoracoid (and all portion from 261 cotyla scapularis to omal end) relatively shorter, and acrocoracoid more incurved medially, 262 with a more rounded tuberculum brachiale; processus acrocoracoideus less twisted (in the Gruinae the facies articularis clavicularis appears more in profile) (Fig. 1a-c). 263

The fossil coracoid differs from the Balearicinae (*Balearica*) principally as follows: outline of the sternal border slightly less concave (albeit with variation visible among individuals of *Balearica pavonina* for example); processus lateralis as expanded laterosternad, but narrower (although one individual of *B. pavonina* is quite similar; Fig. 1f);

processus externus rounder and less protruding; an obtuse angle in outline visible between the processus procoracoideus and the medial outline of the coracoideus corpus (angle absent in *Balearica*); portion from cotyla scapularis to omal end relatively slightly shorter than in *Balearica* (Fig. 1e,f,i, Fig. 2). All this takes in account the fact that a substantial individual variation within *Balearica*, visible among only three extant specimens, encompasses character states identical to *P. tourmenti*, concerning the shape of the cotyla scapularis, the depth of the sternal facet, and many other features (Fig. 1e,f,i).

The relative length of the acrocoracoid region (percentage ratio measured as the length from acrocoracoid extremity to distal end of cotyla scapularis divided by total length of coracoid to angulus externus) increases from basal Gruoidea to the more derived gruid genera. This ratio is lower in *Psophia* than in *Aramus guarauna* (in the latter 31.0% and 32.9%,

respectively specimen in Fig. 1h, and specimen in Mayr 2016), in turn lower than in

280 Balearica (33.3%, 34.5%, 37.1%), then in genera of Gruinae (higher ratios; see Fig. 1). In

281 *Palaeogeranos tourmenti*, this ratio is 32.1%, within the variation in *Aramus*.

282

283 Compared with known closely related fossil taxa (Parvigruidae), of which the coracoid
284 is known, *P. tourmenti* differs as follows.

In *Rupelrallus saxoniensis*, only the sternal part of the coracoid is known (Fischer 1997; Mayr 2013). Nevertheless, several differences appear in comparison with the Luberon fossil; the new fossil exhibits: an angulus medialis much less expanded sternad; outline of the

sternal border less concave; developed processus lateralis (versus much reduced in *R*.

289 saxoniensis, this being visible despite slightly broken processus externus; Fig. 1k).

The new fossil coracoid differs from that in *Parvigrus pohli*, at least in several features of the outline (the coracoid of *P. pohli* being visible in ventral view only; Mayr 2005),

292 principally as follows: medial edge from base of processus procoracoideus to angulus

medialis much more concave; angulus medialis more pointed (moderately acute angle, versus
square-shaped in *P. pohli*); outline of the sternal border concave (straight in *P. pohli*); whole
latero-sternal end much more expanded sternally; processus lateralis almost square-shaped
(versus making only an acute corner to the processus externus in *P. pohli*); coracoid corpus
narrower (at mid-length); processus procoracoideus wider (omalo-sternally) than in *P. pohli*;
tuberculum brachiale more prominent; (Fig. 11, Fig. 2).

The coracoid of *P. tourmenti* differs from that of the probable gruoid *Geranopsis hastingsiae* (Lydekker 1891) principally as follows: proportionately more developed acrocoracoid, cotyla scapularis and facies glenoidalis (the latter enlarged more distally); more enlarged processus procoracoideus; wider sternal end with angulus medialis much more protruding medially as an acute angle (much less protruding, more obtuse and more distad in *G. hastingsiae*); more developed processus lateralis; sterno-coracoidal fossa smaller and more central.

306 Among the fossil Gruidae in extinct genera, of which the coracoid is known, is 307 Camusia quintanai, from the late Miocene or Pliocene of Menorca (Balearic Islands) (Segui 308 2002). Palaeogeranos tourmenti differs from Camusia principally in: portion from cotyla 309 scapularis to omal end relatively shorter; coracoid corpus narrower (at mid-length); sterno-310 coracoidal fossa larger; absence of an angle between the medial border of corpus and the 311 omalo-medial border of the angulus medialis. Another extinct gruid, 'Palaeogrus' 312 *mainburgensis* (which should now be designated under another genus name), from the early 313 Middle Miocene of Germany, comprises a tentatively referred proximal coracoid, albeit 314 fragmentary (only an incomplete omal end) (Göhlich 2003). This fossil exhibits few 315 diagnostic features useful in the present case; at least Palaeogeranos tourmenti differs with a 316 facies articularis humeralis having a lateral border less convex and less protruding laterally. 317

#### 318 **Discussion**

#### 319 Phylogenetic position

320 The coracoid UCBL-FSL-444667 is morphologically closer to the Gruoidea than to any other 321 bird clade, and among extant Gruoidea (the coracoids of which differ importantly), it appears 322 closer to the Gruidae than to the Aramidae, and even more so than to the Psophiidae. UCBL-323 FSL-444667 appears sufficiently different from the coracoids of extant genera and species of 324 Gruidae, fossil Gruidae (such as *Camusia*), and more basal fossil Gruoidea (such as 325 Rupelrallus and Parvigrus in the Parvigruidae), to be assigned to a new genus and species, 326 Palaeogeranos tourmenti. Compared with gruoid taxa more basal than the clade 327 (Aramidae+Gruidae), P. tourmenti exhibits characters that are found in Gruidae and not in 328 Parvigrus, the most obvious being: angulus medialis more pointed; outline of the medial edge 329 concave; outline of the sternal border concave; whole latero-sternal end much more expanded 330 sternally; processus lateralis almost square-shaped (versus making only an acute corner to the 331 processus externus in *P. pohli*); tuberculum brachiale more prominent medially. 332 Palaeogeranos tourmenti also exhibits characters found in extant Gruidae and not in the 333 parvigruid *Rupelrallus saxoniensis* (of which only the sternal half of the coracoid is known): 334 angulus medialis much less expanded sternad; outline of the sternal border less concave; more 335 developed processus lateralis. More precisely within the clade (Aramidae+Gruidae), 336 Palaeogeranos tourmenti exhibits characters that are found in extant Gruidae and not in the 337 Aramidae, and can be proposed as gruid synapomorphies prominently as follows (compared 338 with Aramus): whole coracoid more incurved medially towards omal and sternal ends (less 339 straight), acrocoracoid more incurved medially and tuberculum brachiale round and more 340 protruding medially (found in *Balearica*), wider sternal end (also more obvious in *Balearica*); 341 as for the impressio m. sternocoracoidei bearing a round pneumatized fossa (similar deep 342 pneumatized fossa found in all gruids, and round in *Balearica*, with variable diameter), absent

343 in Aramidae, it might be a plesiomorphy (found in *Psophia*, in *Rupelrallus*) and lost only in 344 Aramidae. Comparisons of the outline of *P. tourmenti* coracoid with those of *Parvigrus*, 345 Aramus and Balearica, scaled at the same dimensions (Fig. 2), show greater overall proximity 346 with Balearica as well. A few features of Palaeogeranos might be plesiomorphic for stem 347 Gruidae, such as the relatively short omal (acrocoracoidal) part of the bone (from omal 348 extremity to sternal end of cotyla scapularis), reminiscent of the condition in Aramus. We 349 interpret all the preceding as a consequence of probable position as a stem-Gruidae (Fig. 3), 350 which we propose here only tentatively, although this is based only on a coracoid, and more 351 material will help precise its systematic position and test this hypothesis. At the very least, P. 352 tourmenti is assignable to the epifamily Gruoidae, i.e., the clade (Aramidae+Gruidae; 353 including possibly a short stem portion). The position, in all cases more basal than crown 354 cranes, seems reinforced by the general greater resemblance of *P. tourmenti* with Balearicinae 355 than with the Gruinae, the former being the most basal genus (Balearica) within the Gruidae 356 (Krajewski et al. 2010).

357

358 Palaeoenvironment

359 Palaeogeranos tourmenti adds to the known diversity of Gruoidea in the early Oligocene of 360 southeastern France, which comprises also Parvigrus (Parvigruidae) in the same formation in 361 the nearby locality of Pichovet (Mayr 2005). Compared with Parvigruidae, Palaeogeranos 362 tourmenti is 59% larger than Parvigrus pohli (based on greatest length of coracoid without the 363 proc. lat.), and 33% larger than Rupelrallus saxoniensis (based on coracoid distal width 364 without the proc. lat.). It can be inferred that *P. tourmenti* is also ca 19% larger than 365 *Rupelrallus belgicus*, (based indirectly on carpometacarpus length, the coracoid of the latter 366 species being unknown). In contrast, P. tourmenti is 30% smaller than Balearica pavonina 367 and *B. regulorum*, and 23% smaller than a specimen of *Anthropoides virgo*, the smallest

368 living crane. Among the Gruoidea, the preferred habitats of extant cranes are open, humid 369 habitats, such as marshes or grasslands (Winkler et al. 2020a). The Limpkin Aramus 370 guarauna, sister species of cranes, lives in open freshwater marshes, hence also open habitats 371 but more humid/aquatic (Winkler et al. 2020b). In contrast, the next sister clade, the 372 trumpeters (Psophiidae), live in lowland tropical forest (Winkler et al. 2020c). Palaeogeranos 373 tourmenti, assigned here tentatively to ?stem Gruidae and being at the very least a member of 374 the clade (Aramidae+Gruidae), therefore tends to indicate the presence of rather 375 humid/aquatic, open habitats around the locality in the early Oligocene. This adds to known 376 palaeoenvironmental evidence for the formation and nearby localities, including from other 377 vertebrates, insects and plants (Louchart et al. 2008). Other birds comprise at least 15 other 378 species, including some taxa indicative of tropical or subtropical climate, and diverse habitats 379 (aquatic, humid, open or semi-open, and woodland or forest) (Mayr 1999, 2000; Louchart et 380 al. 2008, 2011; Duhamel et al. 2020; Riamon et al. 2020; Duhamel and Louchart in prep.).

381

#### 382 Diversification of Gruoidea

383 In a recent molecular phylogeny that resolved the position of difficult taxa (such as the 384 Hoatzin), the age of the divergence between Aramidae and Gruidae is centered near 26 Ma. 385 but the 95% confidence interval is very large, and encompasses ages from 46 to 12 Ma (Kuhl 386 et al. 2020) (Fig. 3). In the proposed hypothesis of *P. tourmenti* being a ?stem Gruidae, it is 387 therefore plausible that, at ca 30 Ma, P. tourmenti derives from the earliest stem of Gruidae, 388 which would have diverged slightly earlier from the stem of Aramidae (case illustrated in Fig. 389 3). In the hypothesis of *P. tourmenti* being slightly more basal, on the stem of the clade 390 (Aramidae+Gruidae), there is also congruence with these recent molecular extimates. 391 Calibration using fossils incidentally serves as minimizing such large confidence intervals and 392 precising the age of nodes. In addition, there are other, non-exclusive possible explanations

393	for incomplete coincidence between morphology and molecules in phylogeny. These include
394	too much load of homoplasy in morphology to reflect phylogeny, which is frequent when
395	morphology is confronted to recent molecular phylogenies that did considerable progress in
396	the last decade, with morphologically unexpected clades such as the Mirandornithes
397	(Podicipedidae+Phoenicopteridae), the Australaves (including Psittaciformes+Passeriformes),
398	and Otididae+Musophagidae (e.g., Hackett et al. 2008; Jarvis et al. 2014; Prum et al. 2015;
399	Kuhl et al. 2020). Other possible explanations include the possibility of discordant
400	topologogies between the real phylogenetic (species tree) and gene trees due to hemiplasy
401	(Avise and Robinson 2008). Obtaining more skeletal elements of <i>P. tourmenti</i> in the future
402	will also help better approaching the morphological aspect of the phylogenetic history of the
403	Gruoidea, since mosaicism between the different elements is also a recurrent aspect of avian
404	evolution (Olson 1985; Mayr 2017).
405	
406	References
407	
408	Avise JC, Robinson TJ (2008) Hemiplasy: a new term in the lexicon of phylogenetics. Syst
409	Biol 57:503–507
410	Ballmann P (1969) Les oiseaux miocènes de la Grive-Saint-Alban (Isère). Geobios 2:157-
411	204, pl. 13–15
412	Baumel JJ, Witmer LM (1993) Osteologia. I. In: Baumel JJ, King AS, Breazile JE, Evans HE,
413	Vanden Berge JC (eds) Handbook of avian anatomy: nomina anatomica avium, Publ
414	Nuttall Ornithol Club 23, pp 45–132
415	Cavelier C (1984) Paléogène. In: Debrand-Passard S (ed) Synthèse Géologique du Sud-Est de
416	la France, Mémoires BRGM France 125, pp 389–468

- 417 Châteauneuf JJ, Nury D (1995) La flore de l'Oligocène de Provence méridionale:
- 418 implications stratigraphiques, environnementales et climatiques. Géologie de la France
  419 2:43–55
- 420 Dubois A, Ohler A, Pyron RA (2021) New concepts and methods for phylogenetic taxonomy
- 421 and nomenclature in zoology, exemplified by a new ranked cladonomy of recent
- 422 amphibians (Lissamphibia). Megataxa 5:1–738
- 423 Ducreux JL, Hugueney M, Truc G (1985) La formation des Calcaires et Lignites de Sigonce
- 424 (Oligocène moyen, bassin de Forcalquier, Alpes-de-Haute-Provence): datation à l'aide des
- 425 mammifères; reconstitution des milieux de dépôts. Geobios 18:109–114
- 426 Duhamel A, Balme C, Legal S, Riamon S, Louchart A (2020) An early Oligocene stem
- 427 Galbulae (jacamars and puffbirds) from southern France, and the position of the Paleogene
- 428 family Sylphornithidae. The Auk: Ornithological Advances 137. doi:
- 429 10.1093/auk/ukaa023.
- 430 Duhamel A, Louchart A (in prep) Regard sur l'avifaune fossile de l'Oligocène du Parc du
- 431 Luberon et ses implications paléobiologiques. Courrier scientifique du Parc naturel
- 432 régional du Luberon
- 433 Escarguel G, Marandat B, Legendre S (1997) On the numerical ages of the Paleogene
- 434 mammalian faunas from Western Europe, particularly of the lower and middle Eocene.
- 435 Mém Trav EPHE Inst Montpellier 21:443–460
- 436 Feduccia A, Voorhies MR (1992) Crowned cranes (Gruidae: Balearica) in the Miocene of
- 437 Nebraska. In: Campbell KE Jr (ed) Papers in Avian Paleontology honoring Pierce
- 438 Brodkorb, Nat Hist Mus Los Angeles Cty, Sci Ser 36:239–248
- 439 Fischer K (1997) Neue Vogelfunde aus dem mittleren Oligozän des Weisselsterbeckens bei
- 440 Leipzig (Sachsen). Mauritiana (Altenburg) 16:271–288
- 441 Gilbert BM, Martin LD, Savage HG (1981) Avian Osteology. Kearney, Laramie Wyoming

- 442 Göhlich U (2003) A new crane (Aves: Gruidae) from the Miocene of Germany. J Vertebr
  443 Paleontol 23:387–393
- 444 Hackett SJ, Kimball RT, Reddy S, Bowie RCK, Braun EL, Braun MJ et al (2008) A
- 445 phylogenomic study of birds reveals their evolutionary history. Science 320:1763–1768
- Howard H (1929) The avifauna of Emeryville shellmound. Univ Calif Publ Zool 32:301–394
- 447 Jarvis ED, Mirarab S, Aberer AJ, Li B, Houde P, Li C et al (2014) Whole-genome analyses
- resolve early branches in the tree of life of modern birds. Science 346:1320–1331
- 449 Jetz W, Thomas GH, Joy JB, Hartmann K, Mooers AO (2012) The global diversity of birds in
- 450 space and time. Nature 491:444–448
- 451 Krajewski C, Sipiorski JT, Anderson FE (2010) Complete mitochondrial genome
- 452 sequences and the phylogeny of cranes (Gruiformes: Gruidae). The Auk 127:440–452
- 453 Kuhl H, Frankl-Vilches C, Bakker A, Mayr G, Nikolaus G, Boerno ST et al (2020) An
- 454 unbiased molecular approach using 3'UTRs resolves the avian family-level tree of life.
- 455 Mol Biol Evol. doi: 10.1093/molbev/msaa191
- 456 Louchart A, Tourment N, Carrier J, Roux T, Mourer-Chauviré C (2008) Hummingbird with
- 457 modern feathering: an exceptionally well-preserved Oligocene fossil from southern France.
- 458 Naturwissenschaften 95:171–175
- 459 Louchart A, Haile-Selassie Y, Vignaud P, Likius A, Brunet M (2008) Fossil birds from the
- 460 Late Miocene of Chad and Ethiopia and zoogeographical implications. Oryctos 7:147–167
- 461 Louchart A, Tourment N, Carrier J (2011) The earliest known pelican reveals 30 million years
- 462 of evolutionary stasis in beak morphology. J Ornithol 152:15–20
- 463 Louchart A, Viriot L, Dubois A (2013) The use of the prefix Pan- and other problems in
- 464 zoological family-series nomenclature. Zootaxa 3750:197–200
- 465 Lydekker G (1891) Catalogue of the Fossil Birds in the British Museum (Natural History).
- 466 British Museum (Natural History), London

467 Mayr G (1999) A new trogon from the middle Oligocene of Céreste, France. The Auk

468 116:427–434

- 469 Mayr G (2000) Charadriiform birds from the early Oligocene of Céreste (France) and the
- 470 middle Eocene of Messel (Hessen, Germany). Geobios 33:625–636
- 471 Mayr G (2005) A chicken-sized crane precursor from the early Oligocene of France.
- 472 Naturwissenschaften 92:389–393
- 473 Mayr G (2009) Paleogene Fossil Birds. Springer, Heidelberg
- 474 Mayr G (2013) Parvigruidae (Aves, core Gruiformes) from the early Oligocene of Belgium.
- 475 Palaeobio Palaeoenv 93:77–89
- 476 Mayr G (2016) On the taxonomy and osteology of the Early Eocene North American
- 477 Geranoididae (Aves, Gruoidea). Swiss J Palaeontol 135:315–325
- 478 Mayr G (2017) Avian Evolution: The Fossil Record Of Birds And Its Paleobiological
- 479 Significance. Wiley-Blackwell, Chichester
- 480 Mayr G, Mourer-Chauviré C (2006) An unusual avian coracoid from the Paleogene Quercy

481 fissure fillings in France. Strata Série 1 13:129–133

- 482 Mayr G, Lechner T, Böhme M (2020) A skull of a very large crane from the late Miocene of
- 483 Southern Germany, with notes on the phylogenetic interrelationships of extant Gruinae. J
- 484 Ornithol 161:923–933
- 485 Mayr G (2019) Hindlimb morphology of *Palaeotis* suggests palaeognathous affinities of the
- 486 Geranoididae and other "crane-like" birds from the Eocene of the Northern Hemisphere.
- 487 Acta Palaeontol Polon 64:669–678
- 488 Mlikovsky J (2002) Cenozoic Birds of the World Part 1: Europe. Ninox Press, Praha
- 489 Mourer-Chauviré C (2001) The systematic position of the genus *Basityto* Mlikovsky, 1998
- 490 (Aves: Gruiformes: Gruidae). Proc Biol Soc Washington 114:964–971

- 491 Musser G, Ksepka DT, Field DJ (2019) New material of Paleocene-Eocene *Pellornis* (Aves:
- 492 Gruiformes) clarifies the pattern and timing of the extant gruiform radiation. Diversity

493 11:102. doi:10.3390/d11070102

- 494 Olson SL (1985) The fossil record of birds. In: Farner DS, King JR, Parkes KC (eds) Avian
  495 biology, vol 8. Academic Press, New York, pp 79–238
- 496 Prum RO, Berv JS, Dornburg A, Field DJ, Townsend JP, Moriarty Lemmon E, Lemmon AR
- 497 (2015) A comprehensive phylogeny of birds (Aves) using targeted next-generation DNA
  498 sequencing. Nature 526:569–573
- 499 Riamon S, Tourment N, Louchart A (2020) The earliest Tyrannida (Aves, Passeriformes),
- from the Oligocene of France. Scientific Reports 10:9776. https://doi.org/10.1038/s41598-
- 501 020-66149-9
- 502 Rosindell J, Harmon LJ (2012) OneZoom: A Fractal Explorer for the Tree of Life. PLoS Biol
  503 10:e1001406. https://doi.org/10.1371/journal.pbio.1001406. Website:
- 504 http://www.onezoom.org/OZtree/static/OZLegacy/EDGE\_birds.htm (accessed 29 October
  505 2020)
- 506 Segui B (2002) A new genus of crane (Aves: Gruiformes) from the Late Tertiary of the
- 507 Balearic Islands, Western Mediterranean. The Ibis 144:411–422
- 508 Sigé B, Hugueney M (2006) Les micromammifères des gisements à phosphate du Quercy
- 509 (SW France). Strata Série I 13:207–226
- 510 Winkler DW, Billerman SM, Lovette IJ (2020a) Cranes (Gruidae), version 1.0. In: Billerman
- 511 SM, Keeney BK, Rodewald PG, Schulenberg TS (eds) Birds of the World, Cornell Lab of
- 512 Ornithology, Ithaca NY USA. https://doi.org/10.2173/bow.gruida1.01
- 513 Winkler DW, Billerman SM, Lovette IJ (2020b) Limpkin (Aramidae), version 1.0. In:
- 514 Billerman SM, Keeney BK, Rodewald PG, Schulenberg TS (eds) Birds of the World,
- 515 Cornell Lab of Ornithology, Ithaca NY USA. https://doi.org/10.2173/bow.aramid1.01

517	Billerman SM, Keeney BK, Rodewald PG, Schulenberg TS (eds) Birds of the World,
518	Cornell Lab of Ornithology, Ithaca NY USA. https://doi.org/10.2173/bow.psophi1.01
519	
520	Figure legends
521	
522	Fig. 1 The new fossil coracoid UCBL-FSL-444667, of Palaeogeranos tourmenti n. gen. n. sp.
523	(d, drawing after the actual fossil; j, photograph of fossil on slab), compared with extant and
524	fossil representatives of the Gruoidea. <b>a</b> , Grus (Bugeranus) carunculata; <b>b</b> , Grus grus; <b>c</b> ,
525	Grus (Anthropoides) virgo; e,f, Balearica pavonina; g, Psophia crepitans; h, Aramus
526	guarauna; i, Balearica regulorum; k, Rupelrallus saxoniensis; l, Parvigrus pohli. All right
527	coracoids in dorsal view except (I), which is a left coracoid in ventral view, useful in outline
528	comparison, and except ( <b>b</b> , <b>h</b> , <b>i</b> ), which are left coracoids (in dorsal view) that were mirrored
529	for convenience. (i), modified after photograph in Mayr (2016). (k,l), modified after
530	photographs in Mayr (2013). ae, angulus externus; am, angulus medialis; chs*, coraco-
531	humeral surface (after Howard 1929); cs, cotyla scapularis; fac, facies articularis clavicularis;
532	fah, facies articularis humeralis; fas, facies articularis sternalis; fsc, foramen
533	supracoracoideum; fg, facies glenoidalis; ims, impressio m. sternocoracoidei; pa, processus
534	acrocoracoideus; pe, processus externus; pl, processus lateralis; pp, processus procoracoideus;
535	scf**, sterno-coracoidal fossa (after Gilbert et al. 1981), which is deep in P. tourmenti (and
536	filled with sediment); tb, tuber brachialis (all terms after Baumel and Witmer 1993, except for
537	the ones marked with asterisks, and the ones in italics that derive from Ballmann 1969). Small
538	arrows indicate the principal differences from P. tourmenti, observed in extant Gruidae, and
539	on the other hand in the fossil taxa Rupelrallus and Parvigrus. Scale bars, 10 mm.
540	

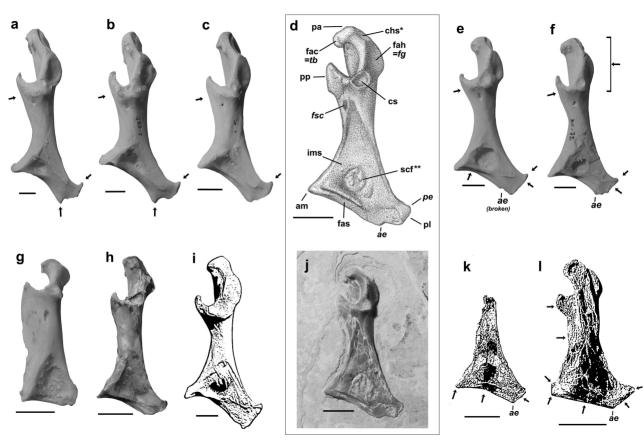
Winkler DW, Billerman SM, Lovette IJ (2020c) Trumpeters (Psophiidae), version 1.0. In:

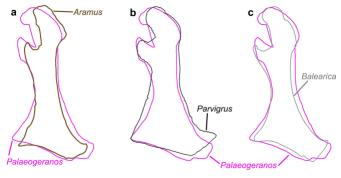
541 Fig. 2 Three comparisons of the outlines, drawn at same scale, between *Palaeogeranos* 

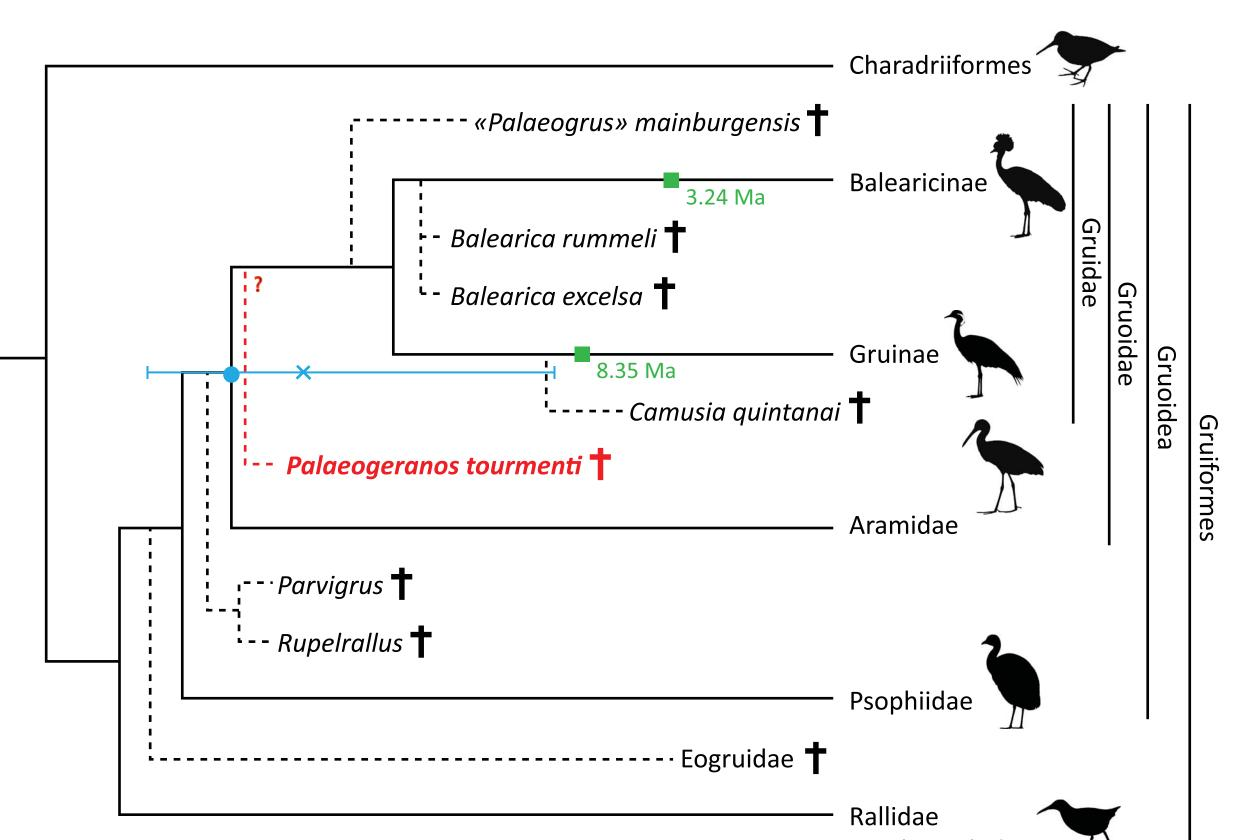
*tourmenti* n. gen. n. sp., coracoid UCBL-FSL-444667, with coracoids of *Aramus guarauna*(a), *Parvigrus pohli* (b), and *Balearica pavonina* (c).

544

545 Fig. 3 Phylogenetic position hypothesized for Palaeogeranos tourmenti n. gen. n. sp. This 546 proposed possible position derives from comparisons with other Gruoidea. Other fossil 547 Gruoidea are also placed, based on literature (see text). The phylogenetic frame of extant taxa 548 derives from Kuhl et al. (2020). The 95% confidence interval is shown (bar and limits on 549 either side of average date marked by X, the latter being the age of maximal probability) for 550 the node (Gruidae+Aramidae) based on Kuhl et al. (2020). The approximate position of P. 551 tourmenti proposed here (\*) takes into account this wide interval. We placed here the node 552 (Gruidae+Aramidae) at an earlier date than the average (maximum probability age), but still 553 within the 95% confidence interval, at ca. 35 Ma (circle). Consequently, P. tourmenti can 554 possibly be considered posterior to this node (Gruidae+Aramidae) and as a ?stem Gruidae 555 (see text). Alternatively, it might be slightly more basal, slightly stemward from this node, on 556 the stem of Gruoidae (Aramidae+Gruidae). Squares indicate the age of crown Balearicinae 557 and crown Gruinae, based on OneZoom Tree of Life Explorer (Jetz et al. 2012; Rosindell and 558 Harmon 2012). The timescale is logarithmic to avoid compression of branchings of interest 559 here. Crosses indicate fossil taxa.







+ Heliornithidae

