

# Visual Exploration and Observation of Real-Life Interactions Between Children with ASD and Service Dogs

Nicolas Dollion, Manon Toutain, Nathe Francois, Noel Champagne, Pierrich Plusquellec, Marine Grandgeorge

## ▶ To cite this version:

Nicolas Dollion, Manon Toutain, Nathe Francois, Noel Champagne, Pierrich Plusquellec, et al.. Visual Exploration and Observation of Real-Life Interactions Between Children with ASD and Service Dogs. Journal of Autism and Developmental Disorders, 2021, 51 (11), pp.3785-3805. 10.1007/s10803-021-05293-1. hal-03414332

## HAL Id: hal-03414332 https://hal.science/hal-03414332

Submitted on 12 Jan2022

**HAL** is a multi-disciplinary open access archive for the deposit and dissemination of scientific research documents, whether they are published or not. The documents may come from teaching and research institutions in France or abroad, or from public or private research centers. L'archive ouverte pluridisciplinaire **HAL**, est destinée au dépôt et à la diffusion de documents scientifiques de niveau recherche, publiés ou non, émanant des établissements d'enseignement et de recherche français ou étrangers, des laboratoires publics ou privés.



Distributed under a Creative Commons Attribution - NonCommercial 4.0 International License

1	Visual exploration and observation of real-life interactions between children with ASD
2	and service dogs
3	Nicolas Dollion* 1,2,3,4/ Manon Toutain* 1, Nathe François4, Noël Champagne4, Pierrich
4	Plusquellec <sup>2,3</sup> , Marine Grandgeorge <sup>1</sup> .
5	<sup>1</sup> Univ Rennes, Normandie Univ, CNRS, EthoS (Éthologie animale et humaine) - UMR 6552,
6	F-35000 Rennes, France
7	<sup>2</sup> Laboratoire d'Observation et d'Éthologie Humaine du Québec, Research Centre, Montral
8	Mental Health University Institute, CIUSSS Est, Montreal, Canada
9	<sup>3</sup> School of Psychoeducation, University of Montreal, Montreal, Quebec, Canada
10	<sup>4</sup> Fondation Mira, 1820 rang Nord-Ouest, Sainte-Madeleine, Québec, Canada
11	* Authors with equal contribution
12	
13	Corresponding author: Nicolas Dollion, @: <u>Nicolas.dollion@univ-rennes1.fr</u> ; Tel.:
14	+337.67.52.73.30

Autism Spectrum Disorder (ASD) figures among neurodevelopmental disorders, and its symptoms appear mainly during early childhood. It is characterized by a triad of alterations persisting over time and development (DSM-5; APA, 2013): (1) impairment of communication skills, including language deficits, deficit in joint attention and avoidance of reciprocal gaze; (2) difficulties in social interactions, with limited interest and issues to connect with others as well as (3) restricted and/or repetitive behaviours and interests, including verbal and motor stereotypies (APA, 2013; Wing & Gould, 1979).

23 Difficulties concerning social interactions are among the central issues related to ASD. 24 Different behavioural specificities characterize the social interactions of people with ASD such as 25 a particular inter-individual distance adjustment (Asada et al., 2016; Gessaroli et al., 2013), 26 avoidance or aversion of human gaze (Grandin, 1995), emotional synchrony problems (i.e. 27 infrequency or absence of social smiles), echolalia (e.g. repetition of the same word or phrase) 28 (APA, 2013). These issues relative to people with ASD's social interactions also extend to the 29 extraction of information in social context and from social stimuli. When exploring a visual scene 30 including social agents, people with ASD rarely gaze at the social stimuli (i.e. faces; Osterling & 31 Dawson, 1994; Riby & Hancock, 2008, Papagiannopoulou et al., 2014), and they respond poorly 32 to them in social contexts (i.e. to the pronunciation of their first name, Dawson et al., 1998). In 33 addition, other visual attention abnormalities are associated with ASD, such as abnormal eye 34 contact (i.e. weaker, Dawson et al., 2000) and difficulties in facial recognition (Klin et al., 1999).

Social interactions difficulties could be partly overcome through different types of treatment or interventions. Indeed, in parallel to drug management, more and more nonpharmacological alternatives have been developed to improve the daily lives of people with ASD, and in particular intervention methods involving animals (Redefer & Goodman, 1989; O'Haire, 2017; Philippe-Peyroutet & Grandgeorge, 2018). It would appear that interactions with animals (i.e., either as a therapy animals in animal assisted intervention, or as pets or service 41 dogs at home) have positive effects on various facets of children with ASD's development: 42 physical (e.g. motor development facilitator; Byström & Persson, 2015), social (e.g. increased 43 social motivation to communicate and prosocial behaviours; Redefer & Goodman, 1989; 44 Carlisle, 2012) and emotional aspects (e.g. comforting, regulating feelings and stress; Byström & Persson, 2015, Viau et al., 2010). Similarly, a decrease of problematic behaviours has been 45 46 observed (e.g. running away, crises; Redefer & Goodman, 1989; Carlisle, 2012). Integrating an 47 animal into the home of children with ASD (i.e., either a pet or a service dog) has been 48 demonstrated to improve their prosocial skills related to empathy (e.g., with pets, offering 49 sharing and comfort, Grandgeorge et al., 2012b). Moreover, in the presence of a therapy dog, 50 children with ASD laugh more often, are in a happier mood, and engage more in conversation 51 with the therapist about the therapy dog (Martin & Farnum, 2002). An animal, whatever its 52 status (i.e. pet, therapy or service animal), may also facilitate a positive reinforcement of 53 children with ASD's social behaviours, and this in turn facilitates communication with others and the development of their social skills (Carlisle, 2012). However, it is important to note that 54 55 these benefits may vary according to various factors such as the severity of children with ASD's sensory impairment or their parents' attitude (Carlisle, 2014a). Among the various forms of 56 57 interventions including animals, an increasing use and demand of service dogs for children with 58 ASD emerges (Walther et al., 2017). Service dogs for children with ASD received a specialized 59 training in order to follow and support these children in all aspects of their life, with the aim to 60 increase their daily functioning and well-being (Davis et al., 2004; O'Haire et al., 2015). In fact, 61 the latest INESSS report (2019), summarizing the benefits of dogs for children with ASD, 62 highlights that service dogs bring more benefits (e.g. social skills) than do pet dogs.

63 The benefits of owning a pet seem to be greater if the child bonds with the animal (Melson,
64 1991). Therefore, the benefits for children with ASD stem from the initial attraction to the animal
65 (Carlisle, 2012; Maurer et al., 2011). Numerous children with ASD are attracted to animals

(Grandin, 1995; Prothmann, et al., 2009, Maurer et al., 2011; Grandgeorge et al., 2012a, Dollion 66 67 et al., submitted) and various hypotheses have been proposed to explain this attraction (Prothmann, et al., 2009; Leslie, 1994; Redefer & Goodman, 1989). Among them, authors 68 69 propose that this attraction may rely on the specificities of the interaction with the animal for 70 children with ASD. Animals' behaviours would be more predictable and less complex to decode 71 than those of human beings, and the interaction with the animal relies on modalities more suited 72 to people with ASD (i.e. favouring tactile versus verbal modality) (Redefer & Goodman, 1989). 73 Leslie (1994) even suggests the distinction between animals, as agents of actions (i.e. communicating 74 their intentions non-verbally via body language) and humans, as agents of attitudes (i.e. using meta-75 representations). In line with these specificities of interactions with animals and their benefits for 76 children with ASD, some authors suggest that a phenomenon of behaviour generalisation could be 77 at the core of these benefits. Animals act as the first "transitional objects" for children with ASD, and 78 they then extend this initial connection and the behavioural strategies developed during interactions 79 with animals to other human beings (Winnicott, 1986; Martin & Farnum, 2002). Similarly, animals 80 would be a very attractive multisensory stimulus for these children (Martin & Farnum, 2002; Redefer 81 & Goodman, 1989). More recently, studies tend to show that nature of the interactions observed 82 between children with ASD and animals, and particularly visual behaviours, could be one way to 83 explore among the explanatory mechanisms (Grandgeorge et al., 2016, 2017; Valiyamattam et al., 84 2020).

Knowing the issues of people with ASD regarding interactions with human agents, notably concerning attraction to social agents and stimuli and their visual exploration, it seems legitimate to hypothesize that these difficulties may also extend to interspecific interactions. Nevertheless, studies tend to show that these difficulties would be less marked with animals (Maurer et al., 2011; Carlisle, 2014b). Indeed, as stated above, numerous children with ASD are attracted to animals and are not only able to interact with them, but also to establish

91 privileged relationships with them (Maurer et al., 2011; Grandgeorge et al., 2012b). Several 92 studies confirm that animals are attractive visual stimuli to children with ASD, both in 2D (i.e. 93 picture of animals) and in real life (i.e. animal present in the room) (Celani, 2002; Prothmann 94 et al., 2009). Experiments conducted using image presentation (human, animal versus object) show 95 that children with ASD gaze more at animals than at humans and objects (Celani, 2002). Moreover, 96 when given a choice, children with ASD interact preferentially (in terms of duration and 97 occurrence) with an unfamiliar animal (e.g. stroking, initiation of play; Prothmann et al., 2009) than 98 with an unfamiliar toy or an unfamiliar human. This interest in animals translates into various types 99 of interaction and different interaction profiles. In their study in "close to life" conditions, 100 Grandgeorge et al. (2012a, 2014) observe that during the first encounter with an unfamiliar guinea 101 pig, children with ASD could interact according to three interaction profiles: (1) "turned towards 102 humans" profile (the most frequent, with the child directing many glances towards the observer and 103 its parent, with verbal interactions about the animal with its parent), (2) "self-centered" profile (the 104 child manifests motor and verbal stereotypies, showing little or no interest in the animal) and finally 105 (3) "confident" profile (common to neurotypical children in the same situation where the child goes 106 straight to the animal, smiles and touches/kisses the animal) (Grandgeorge et al., 2012a). More 107 recently, here again, three behavioural profiles of children with ASD interacting with an unknown service dog were distinguished: "proximal and contact with the service dog" (i.e., 108 109 children who spend more time in contact with the service dog and initiated contact with it), 110 "distal and command to the service dog" (i.e., children who notably gave commands to the 111 service dog and interacted with it through distal behaviours such as vocalisations, gestures and gazes), as well as "disinterest for the service dog" (i.e., children who displayed more rejection 112 113 gestures and vocalisation towards the service dog, and less attraction and neutral behaviors (e.g. 114 vocalisations, gestures) towards it) (Dollion et al., submitted). It would thus seem that the animal 115 represents a source of motivation to interact (visually, vocally), at least for many children with 116 ASD. However, not all children with ASD are attracted by the animal and/or are able to establish 117 a bond with it (Grandgeorge et al. 2012b). For example, Grandgeorge et al. (2012a) report that a 118 third of the observed children did not exhibit any prosocial behaviours, either towards humans or 119 animals, and some maintained a distance and remained indifferent to the presence of the unknown 120 animal (i.e. guinea pig). Similarly, some children with ASD in the presence of an unknown service 121 dog remained at distance and rejected it (Dollion et al., submitted). In addition, some children with 122 ASD are attracted more to some animals than to others. Some parents describe their children with 123 ASD as being afraid of dogs, but that other pets are more tolerated, such as cats or rabbits (Carlisle, 124 2012, 2014a; Hart et al, 2018).

125 Visual exploration of conspecifics, especially human faces is a key element in social 126 interactions used by neurotypical people (Racca et al., 2012). As previously highlighted, visual 127 exploration of social stimuli also entangles specificities in ASD. Alterations in sensory and 128 perceptual processes can lead to alterations in the establishment of representations and in interactions 129 with their environment. Indeed, malfunction in the first perceptual processes may lead to alterations 130 in the extraction of information, and this may result in a general misrepresentation of the object. Such 131 alterations are often observed in people with ASD, including hypo-/hyper-sensitivity and perceptual 132 disorder, such as defective sorting of information flow (e.g. auditory, visual, tactile). This could 133 contribute to their difficulties in interpreting social situations and may explain the presence of 134 context-inappropriate behavioural responses (e.g. Gepner & Feron, 2009). In relation to these 135 alterations, the presence of an atypical visual exploration pattern in people with ASD (Klin et al., 136 2002; Riby & Hancock, 2008) could lead to poor information extraction, and therefore poor decision 137 making, and explain certain behaviours specific to ASD (Mottron & Burack, 2012). For example, 138 avoidance of human faces and of eye-contact during social interactions deprives perception of the 139 orientation of other people's attention and thus disrupts joint attention. This type of issue (i.e. 140 establishing and maintaining joint attention) lead people with ASD to have difficulties sharing experiences (Bogdashina & Casanova, 2016), or poor synchronisation of emotions with others (i.e. understanding the emotional state of the other and therefore adapting/regulating their behaviour accordingly through the emotional contagion process (Prochazkova, 2017)). Therefore, atypical information extraction from social stimuli and agents could be an explanatory track to people with ASD's interaction difficulties (Grandgeorge et al., 2016, 2017, Papagiannopoulou et al., 2014). Given these elements, it seems interesting to look at the visual strategies of the children with ASD with the animal, in order to know if alterations observed with human also extend to animals.

148 Among the visual cues that can be extracted during an interaction and that may 149 significantly contribute to it, gaze is a non-verbal vector by which an individual communicates 150 to his or her partner his or her state of attention and level of readiness to interact (Burgoon et 151 al., 2016). Children with ASD do not exhibit a "triangular" (eyes and mouth) exploration pattern 152 when gazing at human faces (Amestoy, 2013; Valiyamattam et al., 2020). They pay less 153 attention to the eye area, and pay more attention to the lower hemi-facial area (Jones et al., 154 2008; Klin et al, 2002; Spezio et al., 2007). Yet, paying attention to the eye area allows an 155 individual to capture a great deal of information and contributes to the establishment of 156 interactions with others (Klin et al., 2002). Moreover, some authors suggest that staring at the 157 eyes of a face may cause an increased emotional response for people with ASD (e.g. « his mind 158 went blank and his thoughts stopped; it was like a twilight state » Grandin, 1995). Yet, although 159 they explore significantly less of an animal's eye area than do neurotypical children, it seems that 160 the so-called "triangular" exploration is preserved in children with ASD when exploring animal faces 161 (cats, dogs, horses) (Amestoy, 2013; Grandgeorge et al., 2016). Furthermore, a recent study 162 confirmed the positive attentional bias towards animal images and showed that children with ASD 163 pay significantly more visual attention to the face and eye area of frontal animal images compared 164 to averted animal images (Valiyamattam et al., 2020). In addition, people with ASD's recognition of 165 human facial emotions is better when combined with an animal filter (e.g. human face with the

169 While the benefits from the interaction with animals for people with ASD are well 170 documented, the source of these benefits and their underlying mechanisms are still a matter of 171 debate. All together, studies highlight that among the possible explanatory leads, one would be 172 that the pattern of visual exploration used by children with ASD with animals differs from the 173 one they use with human agents (Grandgeorge et al., 2016; Valiyamattam et al., 2020). Could 174 this difference in information gathering be at the basis of the difference in interest and 175 interaction profiles that can be observed in children with ASD when interacting with an animal 176 (Grandgeorge et al., 2012a, 2014; Dollion et al., submitted)? Indeed, one could argue that the 177 way children with ASD decode information about animals and interact with them is a direct 178 reflection of their current representation of animals and therefore of their interest in them. In 179 this context, the aim of our study was to explore the links between the visual attention of 180 children with ASD towards animals, here dogs by the end of their training to become service 181 dogs<sup>1</sup>, and the kind of interactions they developed with them. Based on the current literature 182 (Grandgeorge et al., 2011, 2012a, 2011; Martin & Farnum, 2002; Prothmann et al., 2009; 183 Dollion et al., submitted), we may hypothesize that the dog would be an attractive visual target 184 for children with ASD, resulting in an increased attention towards it. Since not all children with 185 ASD present the same level of interest, we expect that observations of their behaviour would 186 reveal different profiles of interaction with the dog, as previously observed (Dollion et al., 187 submitted). Our research was based on an ethological approach involving direct observations 188 and, on an exploratory basis, eye-tracking in a real context of interactions. In the first study, 189 behaviours displayed by children with ASD while interacting for the first time with a future 190 service dog in a standardized situation were evaluated. In the second study, conducted with an

191	exploratory approach, the same design was applied with the addition of a wearable eye-tracking
192	system (i.e. eye-tracking glasses), in order to provide a finer measure of the children with ASD's
193	visual attention while interacting with the future service dog.
194	
195	Study 1
196	Materials and methods
197	Subjects
198	Videos were collected from Summer 2011 to Summer 2014.
199	Children with ASD. Recordings were extracted from the Mira Foundation's database, which
200	include videos of the standard evaluation performed by the foundation to establish the
201	admissibility of children in their service dog program. The inclusion criteria for the present
202	study were established as followed: child must have a diagnosis of ASD delivered by a clinician
203	(i.e., pediatrician, pedo-psychiatrist, neuropsychologist), have a full recording of his/her first
204	evaluation at the Mira Foundation and must not have previously been the recipient of a service
205	dog, parents must have provided a written to use their child with ASD's recording for the
206	present study. For ethical reasons, all children included in the present study had been judged as
207	being eligible for the Mira Foundation's service dog program. Sixteen children with ASD were
208	included in the first study (mean age $\pm$ SE: 8.5 $\pm$ 0.7 years old; 3.9-13.1 years old; 14 boys and 2
209	girls). Most of them (87.5%) had co-morbidities (e.g. Attention Deficit Hyperactivity Disorder
210	or ADHD, intellectual defiance, Tourette syndrome). Each child included in the project had
211	been evaluated using the Childhood Autism Rating Scale (C.A.R.S; Schopler, et al., 1988) by
212	a professional (i.e. psychologist, psychoeducator, educational psychologist) to establish the
213	severity level of their ASD. All were rated with a mild to moderate severity of ASD (C.A.R.S;
214	mean score of 27.7±1.0). All children with ASD were fully verbal, except for one who was
215	partially verbal.

216 **Dogs participants**. Fifteen trained dogs were used. All originated from the Mira Foundation's 217 husbandry. They were 10 females and 5 males, including 5 Labradors, 3 Labernois and 5 Saint-218 Pierre (mean age: 22.0±0.7 months at the time of the observations). All received the same 219 training protocol and were at the end of their training to become service dog for children with 220 ASD (i.e. about 2.5 months at least). As previously mentioned in footnote, dogs used in the 221 present study were not service dogs per se, but were dogs by the end of their training to become 222 service dogs. They will however be referred as service dogs in the rest of the manuscript for the 223 sake of clarity. Each child with ASD met a different service dog, except two children with ASD 224 who were observed within the same week and thus same service dog was present during 225 observations.

226

## **Experimental Design**

#### 227 Material

All observations were performed at the Mira Foundation (Quebec) in a room dedicated to observation and assessment of children with ASD (table, board games and toys, water point, carpet, window). This room was equipped with a wide-angle camera and an adjacent airlock with a one-way mirror, allowing non-participant observation.

#### 232 Procedure

The observations resorted to the usual procedure applied by the Mira Foundation and was conducted by a professional (i.e. psychologist, psychoeducator, educational psychologist) from the Mira foundation. In order to assess the eligibility of families to receive a service dog, a standard evaluation procedure was used in the presence of one or two parents. Brothers and sisters could be present as well (i.e., one sibling: N=7; two siblings: N=1). Evaluations were always performed as followed: Phase 1: Habituation to the new environment: The evaluator leaves the room where the
 child with ASD and his/her family member(s) are left for 20 minutes to interact freely (e.g.
 involving games).

- Phase 2: Presentation of service dog: The evaluator enters the room with a service dog on
   a leash and presents the service dog (name, age, breed).
- Phase 3: Free interaction with the service dog: The evaluator leaves the room. The family
   is left for 10 minutes and can interact freely with the service dog.
- Phase 4: Presentation of objects and commands: The evaluator enters the room with
   different objects (i.e. water bowl, kibble box, brush). She/He presents the objects and
   commands to which the service dog is trained to respond (i.e. sit, lie down, stay, come).
- Phase 5: Free interaction with the service dog: The evaluator leaves the room and leaves
   the family to interact freely with the service dog for another 10 minutes.
- Phases 2 and 3 were considered as finished when the evaluator knocked on the door. Parents were free to interact with their child with ASD during the evaluation. Siblings were free to interact with the child with ASD, as well as with the service dog and their parent(s). Then, following the completion of the evaluation (i.e. the five phases), based on observations during this assessment, the child's file (i.e. including information concerning the child and professional report) and parent's answers to a semi-directive interview conducted after the evaluation, the evaluator completed the C.A.R.S.
- 258

## Insert figure 1 and caption here

The recording of videos of children with ASD during their evaluation was usually preformed and already implemented within the Mira foundation. The videos analysed in the present study were retrieved from Mira's database.

262

Data collection and analyses

263 Data analyses

Phases 3 and 5 (approximately 10 minutes respectively) were extracted from video-recordings
and analysed using The Observer XT software (version 11.0, Noldus, Netherlands). All child
with ASD's behaviours towards the service dog and his/her parent's vocalisations concerning
him/her and the service dog were considered (Table 1).

Ethological methods of behavioural coding were applied to analyse the videos (Altmann, 1974): (1) scan sampling (i.e. collecting behavioural data from an individual's current activity at preselected moments in times, thus allowing an estimation of the child's time budget spent on the different activities) with an inter-scan interval of 5 seconds (i.e. 241 scans per child); (2) focal sampling (i.e. recording continuously an individual's behaviours of interest for a predefined sampling period, thus allowing an estimation of occurrences and durations of behavioural states).

275 Scan sampling was used to sample spatial distances between the child with ASD and the service 276 dog, spatial distances between the child with ASD and his/her closest parent (both measured in 277 terms of the child's arm), as well as the child with ASD's care behaviours towards the service 278 dog and his/her gaze orientation. All contacts between the child with ASD and the service dog, 279 his/her gestures directed towards it and the child with ASD's and his/her parent's vocalisations 280 were collected by focal sampling. We considered as command vocalisations and gestures, every 281 vocalisation and gesture to which the service dog had been trained (i.e. sit, stay, lie down, 282 come), but also vocalisations and gestures from the child with ASD aiming to trigger an action 283 from the service dog (e.g. "give paw"). The selection of behavioural items collected in the 284 present study was based on a previous study (Dollion et al., submitted). The behaviors collected 285 in the present study are thus similar to this previous study, but with some additions (i.e. parents' 286 conversation, active/passive contact with the service dog, gaze orientation towards the dog 287 accessories). As parents were present during the interaction, we were interested in the role they

288 might have on their child's behaviours with the service dog. Therefore, vocal interventions of 289 parents relative to their child's activity with the service dog were recorded by focal sampling. 290 A blind spot was present (i.e. a part of the room not covered by the camera) and limited the 291 visibility and access to the interaction between the child with ASD and the service dog, and 292 thus limited its behavioural coding. Only moments when the child with ASD was visible were 293 coded. Every video segment where part or all of the child with ASD's body was in the blind 294 spot was considered as not codable. The average percentage of codable video time per 295 individual was 88% in this study. Similarly, when the direction of a child's gaze could not be 296 decided between two possible targets, it was coded as unknown.

All videos were coded by the same observer (MT). Inter-observer reliability was calculated using a Cohen Kappa test. A second observer (ND) double-coded all behavioural items for 18.75% of the videos. Inter-raters reliability was considered excellent (mean Kappa index across all behaviours of 0.81).

301

### Insert Table 1 and caption here

#### 302 Statistical analyses

Analyses were performed using R.3.6. software© with an accepted p-level at 0.05. Since data were not normally distributed, non-parametric statistics were used (Siegel & Castellan, 1988). In order to accurately homogenize the observed data, the codable times and occurrences were reproportioned over 20 minutes for all individuals (minimum/maximum codable duration: for phase 3 between 4.4 and 9.5 minutes and for phase 5 between 4.9 and 8.6 minutes).

308 In order to explore the general behavioural pattern during interaction, Friedman tests followed 309 by Wilcoxon signed rank tests were applied to determine if some were more expressed than 310 others. A Principal Component Analysis (PCA) was performed. A varimax rotation was applied 311 to the PCA. Scores on factors from the PCA were extracted. Then a Hierarchical Ascending 312 Classification (HAC) based on Ward distances was performed to determine if groups differed 313 on the extracted factors. Differences between groups were tested on scores on factors from the 314 PCA using a Kruskall-Wallis test, followed by a Dunn test with a Bonferonni correction as a 315 post-hoc test. Spearman correlations were performed on age and PCA factors. Partial 316 correlation tests (Spearman's method) were used to test the relationship between gaze and 317 interaction with the service dog (i.e., factors from the PCA), while controlling for the impact of 318 the child with ASD's age.

- 319
- 320

## Results

## Interactions of children with ASD with a service dog

Approximately a quarter of the time, children with ASD were in physical contact with the service dog, and this contact was mostly initiated by the children (compared to the service dog z=3.31, p<0.001; and the parents, z=3.52, p<0.001; Table 2). They were also initiated more frequently by the dog than by the parents (z=2.17, p<0.05). Most physical contacts consisted in active stroking (i.e., contact with movement) rather than in passive stroking (i.e., contact without movement) (z=2.84, p<0.01).

327 This physical appeal for a service dog was measured also through inter-individual distances. 328 Indeed, children with ASD were in physical contact with the service dog more frequently than 329 with their parents (z=3.05, p<0.01; Table 2). Conversely, they were more often further away 330 (i.e. distance more than 1.5 arm) from their parents than from the service dog during interactions 331 (z=2.95, p<0.01). No significant differences between the other child-to-parent versus child-to-332 dog distances could be evidenced ( $0.88 \le z \ge 1.22$ , p>0.05). Children with ASD were more 333 frequently at a distance from the parents (contact to 0.5 arm versus 1 arm and more: z=3.05, 334 p<0.01), while no preferred distance from the service dog was detected (contact to 0.5 arm 335 versus 1 arm and more; z=0.21, p>0.05).

Children with ASD spoke (e.g. "come here", "good dog", "[dog's name] sit") and vocalized (e.g., laughs, giggles, exclamations) more to the service dog compared to their parent(s) 338 (z=3.36, p<0.001) and to the "other" item (z=3.52, p<0.001). Children with ASD also vocalised 339 more towards their parents than towards the "other" item (z=3.52, p<0.001). The type of 340 vocalisations mostly used were commands (compared to other vocalisations  $2.38 \le z \ge 3.52$ , all 341 p<0.001, except neutral z=0.41, p>0.05). The vocalisations directed to the service dog were 342 mainly neutral (compared to attraction, z=2.59, p<0.01; and rejection, z=3.52, p<0.001), while 343 rejection vocalisations were the least expressed  $(3.21 \le 2 \le 3.52, \text{ all } p \le 0.001)$ . Gestures towards 344 the service dog were mostly command gestures ( $3.36 \le z \ge 3.52$ , p<0.001), while there were as 345 many gestures of rejection as gestures of attraction (z=0.31, p>0.05). Rejection, inadequate and 346 attempt gestures were displayed the least  $(2.44 \le z \ge 3.52, all p \le 0.05)$ .

347

## Insert Table 2 and caption here

Parents' vocalisations aimed mainly at encouraging their child with ASD's activity with the service dog (compared to rectifying, z=3.10, p<0.01, and moderating, z=3.52, p<0.001; Table 2). Moreover, parents rectified more than they moderated their child's activity (z=3.01, p<0.01). The service dog was the preferred target of children with ASD's gaze during the interactions ( $2.90 \le z \ge 3.52$ , p<0.01). They gazed significantly less at service dog's accessories than at "other" item (z=3.47, p<0.001) or their parents (z=2.53, p=0.01).

The children with ASD spent a fifth of the observation time displaying caring behaviours with the service dog. No significant differences were detected between the care behaviours considered, except that they gave water less frequently than they gave a kibble, brushed the service dog or hold its leash  $(1.93 \le z \ge 2.43, all p \le 0.05)$ . No inappropriate care or gestures towards the service dog were observed, excepted for one child who pressed his foot intentionally on the service dog's leg.

## 360 Profiles of children with ASD's interactions with service dogs and their visual attention

361 Even though overall behavioural trends were consistent, three factors of the PCA explained 362 51.2% of the variance in our dataset (Table 3). After extracting PCA scores from the behavioural variables on the three factors, it was possible to differentiate three interactionstrategies.

365

## Insert Table 3 and caption here

366 The first factor (F1) explained 19.7% of the variance. It was positively loaded by contact with 367 the service dog (i.e. initiated by the child with ASD, brushing, occurrences of contact with the 368 service dog), gaze towards the parent and the service dog, neutral vocalisations about and 369 addressed to the service dog and vocalisations directed to the parent; while it was negatively 370 loaded by greater distance (i.e. distance of more than 1.5 arm length) from the service dog, gaze 371 orientation towards board games and "other". Thus, the higher the score on this factor, the more 372 children with ASD were notably in physical contact with the service dog and initiated contact 373 with it, the more they talked to the service dog and their parent, and gazed at them, and the less 374 they were far from the service dog. Given these elements, this factor was thus labelled 375 "proximal interaction and visual attention" (PIVA).

The second factor (F2) was representative of "distal interaction" with the service dog. It carried the main vocalisations (i.e. commands, service dog's name) and gestures (i.e. command, attraction, other) directed towards the service dog by the child with ASD, as well as offering a kibble and greater distance from the parent. Thus, the higher the score on this factor, the more children with ASD talked and addressed gestures to the service dog. Given these elements, this factor was labelled "**distal interaction**" (DI) with the service dog.

The third factor (F3) was characterized by vocal supervision of the child with ASD-service dog interactions by the parent (i.e. encourages, temper, rectify) as well as by the child with ASD's contact with the service dog initiated by the parent, the child with ASD-parent contacts and being close to the service dog (within 0.5 arm length). Higher scores on this factor were thus associated with more parental vocal supervision of the interaction between the child with ASD and the service dog, and more initiation of contact between the child and the service dog by the
parent. Given these elements, this factor was labelled "parental guidance" (PG).

- Age of the children with ASD was correlated positively with the PIVA factor (r=0.65, p<0.01).
- However, their age was not correlated with the other two factors (DI factor (F2): r=0.15, 391 p>0.05; PG factor (F3): r=0.06, p>0.05).
- 392 No significant correlations were observed with the severity of ASD assessed by the CARS (r 393 between [-0.11; 0.36], all p>0.05). Thus, children with ASD's age was included as a 394 confounding factor when testing correlations between gaze and interaction profiles. The more 395 children with ASD looked at their parent, the more they interacted proximally (i.e. PIVA factor) 396 with the service dog (r=0.53, p<0.05). However, they gazed less at their parent when they were 397 more subjected to parental vocal guidance while interacting with the service dog (i.e., PG factor; 398 r=-0.62, p<0.05). Furthermore, the more the children with ASD interacted proximally (i.e. 399 PIVA factor) with the service dog, the less they gazed at board games (r=-0.65, p<0.01). The 400 other correlations between factors (i.e., DI and PG factors) and gaze orientations were not 401 significant (all tests, r between [0.02; 0.47], p>0.075). It thus appears that gazing at their parents 402 during the interaction with the service dog was associated with children with ASD interacting 403 more proximally with the service dog (i.e., more time in contact with the service dog and more 404 initiation of contacts) and receiving less parental supervision during interaction (i.e., less 405 rectification, encouragement and temperance); while gazing less at board games was associated 406 with more proximal interaction with the service dog.
- 407

#### Interaction profiles

For clarity, only statistically significant effects are reported below. As some behaviours
appeared to be related, we aimed at establishing a more global view of these profiles of children
with ASD. Three behavioural profiles emerged from the cluster analysis and are described

411 below (Figure 2; Kruskall Wallis Test - F1: ddl=2, N=16, X<sup>2</sup>= 9.30, p<0.01; F2: X<sup>2</sup>= 9.58,
412 p<0.01; F3: X<sup>2</sup>= 6.02, p<0.05).</li>

#### 413 Insert figure 2 and caption here

Thus, on the PIVA factor (F1), Group 1 (N=4) differed from Group 2 (N=9) (p<0.01) (Figure</li>
2). Group 1 was characterized by more proximal interactions than Group 2. Group 1
corresponds to a child's profile that can be labelled "tactile and visual contact with service
dog".

418 The DI factor (F2) separated the "tactile and visual contact with service dog" children from the 419 Group 3 children (p<0.01). Group 3 children (N=3) mostly interacted distally with the service 420 dog. So, Group 3 corresponds to a child's profile that can be labelled "**vocal contact with the** 421 **service dog**".

The "tactile and visual contact with service dog" children and Group 2 also differed on the PG factor (F3) (p<0.05). The "tactile and visual contact with service dog" children were less subjected to parental guidance during interactions than Group 2. Thus, the profile corresponding to Group 2 was labelled "**subjected to parental supervision**".

426 Gaze orientation differed between profiles by time children with ASD spent looking at their 427 parents (Kruskall Wallis test: ddl=2, N=16 for all tests, Cluster - Parent: p<0.05; other variable 428 p>0.05, Figure 3). Indeed, children with the "tactile and visual contact with service dog" profile 429 gazed significantly more frequently at their parents than did children with ASD "subjected to 430 parental supervision" (p<0.05). Although no significant differences were found between 431 profiles for the "board games" variable (p>0.05), two-by-two comparisons showed significant 432 differences between profiles as children with ASD "subjected to parental supervision" looked 433 more at board games than did children with ASD of the "tactile and visual contact with service 434 dog" group (p<0.05).

#### 435 Insert figure 3 and caption here

436

- 437
- rJ /

438

### Study 2

Materials and methods

439

## Subjects

440 Videos were collected from January to March, 2020.

441 Children with ASD. Inclusion criteria were the same as for Study 1 with in addition three 442 criteria linked to eye tracking usage: children had to be between 6 and 15 years old, not have 443 any epileptic disorder and not wear glasses with a strong correction (i.e., glasses that the child 444 may not be retrieved without discomfort feeling or clear vision difficulties [blurry vision, issues 445 with details within a few meters, and so on]). Nine children corresponding to these inclusion 446 criteria and evaluated at the Mira Foundation were invited to participate. Two children with 447 ASD declined the offer, and one removed the eye-tracking glasses during the experiment. In 448 all, 6 children with ASD participated in the present study (mean  $\pm$  SE: 9.3 $\pm$ 1.1 years old; range: 449 6.4 and 14.0 years old; 3 boys and 3 girls). All were diagnosed with ASD and were evaluated 450 by a professional from the Mira Foundation (i.e. evaluator). All were evaluated with mild to 451 moderate severity of ASD (C.A.R.S. mean score of 31.2±1.8). Only one child had co-452 morbidities (i.e. ADHD and Anxiety disorder not otherwise specified [AnxNos]). All children 453 with ASD were fully verbal.

**Dogs participants**. Four trained dogs were recruited. They originated from the Mira Foundation's husbandry. All were females, including 2 Labradors, 1 Labernois and 1 Saint-Pierre (mean age: 25.3±1.0 months old at the time of the observations. They had the same training characteristics as in Study 1.

458

#### Experimental Design

<sup>459</sup> *Material* 

This study was conducted at the Mira Foundation, in the same room as for Study 1 (see section 460 461 2.1). In this study, the observation room was equipped with two wide-angle cameras (Nest Cam, 1920x1080p, 30 images/sec) placed in opposite corners of room to cover the entire room. The 462 463 conditions and the layout of the room were standardized: same games and placement of objects, 464 shutters systematically closed with the lights on. Eye movements were collected using eye-465 tracking glasses (Tobii Pro Glasses 2) with a sampling at 60 Hz. Data acquisition and recording 466 were performed with the dedicated software: Tobii Pro Glasses Controller (version 467 1.114.20033).

468 *Procedure* 

The procedure was identical to the evaluation procedure described in Study 1, except for phases 2 and 4, during which the children with ASD had to wear the eye-tracking glasses (Figure 1). All children with ASD had the opportunity to test the glasses before the start of the 5 phases evaluation, to ensure their acceptance to participate (i.e. no discomfort, size of glasses was adjusted as needed).

474 Phase 2: Presentation of service dog. The evaluator enters the room, invites the child with ASD to sit on a chair, installs the eye-tracking glasses and performs a one-point 475 476 calibration. The evaluator brings the service dog into the room and presents the service 477 dog (i.e. name, sex, age, breed, long or short coat, colour, temperament). Then, the 478 evaluator asks the child with ASD two questions concerning the service dog: "How do 479 you like it? Have you ever seen such a big dog?" (mean duration  $\pm$  SE = 45.5 $\pm$ 4.9 seconds). 480 Finally, she/he approaches the child with ASD with the service dog and invites the child 481 with ASD to pet it (average duration  $\pm$  SE = 13.8 $\pm$ 2.6 seconds of approach and potential 482 contact). Following this, the glasses are removed.

Phase 4: Presentation of objects and commands. The evaluator enters the room, places
 the child with ASD on the chair, installs the glasses and performs the calibration. The

485evaluator brings accessories for the service dog (i.e. a bowl of water, kibbles and a brush,486all presented on a stool placed on a predefined mark on the floor), presents the different487accessories and the commands to which the service dog is trained to respond (i.e. lie down,488sit, stay, come; average duration  $\pm$  SE = 98.7 $\pm$ 14.5 seconds). Then, the evaluator invites489the child with ASD to approach the service dog and give it a kibble (mean duration  $\pm$  SE490=13.3 $\pm$ 1.3 seconds of approach and potential contact).

One or two parents could be present during phases 1 (i.e. habituation phase), 3 (i.e. first free
interaction phase) and 5 (i.e. second free interaction phase), as well as brothers and sisters (i.e.,
one sibling: N=2).

494 During phases 2 and 4, with the eye-tracking glasses, siblings were asked to wait outside the495 room and only one of the parents had to stay.

496 The procedure was standardized to optimize the acquisition of valid oculometric data (phases 497 2 and 4). The evaluator's speech was predefined using a script and the position of all individuals 498 within the room was set. The evaluator was placed behind a defined mark on the floor (2.15 499 meters from the child with ASD), the service dog was laying down next to him/her, the parent 500 was asked to sit on a chair specifically placed (i.e. away from the child with ASD, 3 meters to 501 their side) and the child with ASD had to sit on a dedicated chair. In addition, a predefined ideal 502 time for each phase had to be respected as much as possible by the evaluators (i.e. 1 minute 30 503 for phase 2 and 2 minutes 30 for phase 4). The child with ASD was asked not to remove the 504 glasses during the experiment. Furthermore, while the child with ASD was wearing the eye-505 tracking glasses (i.e. phase 2 and 4) the parent was instructed to remain still and silent. The 506 parent could however answer if the child with ASD questioned him/her directly. Parents were 507 free to interact with their child with ASD during the rest of the evaluation (phases 1, 3 and 5). 508 On the same periods (phase1, 3 and 5) siblings were free to interact with the child with ASD, 509 as well as with the service dog and their parent.

510

#### Data collection and analyses

- 511 All sessions of evaluation were video recorded for subsequent analysis.
- 512 Data analyses

513 Behavioural measures were the same as in Study 1.

For Eye-Tracking measurements: six Areas Of Interest (AOI) were defined for **Phase 2** (**presentation of service dog**): the whole service dog, the service dog's head, the evaluator's head, the parent's head, the board games, and the rest of the visual scene, named "other" (i.e. any fixations or saccades recorded elsewhere outside the AOIs defined above).

The same six AOIs were used **for Phase 4** (**presentation of objects and commands**) with, in addition, a seventh AOI: "service dog's accessories" (including brush, water bowl and kibble box). Each AOI was defined to encompass the entire element of interest (e.g. for the service dog AOI, it included the whole service dog from tip of tail to muzzle, and from top of head to tip of legs).

523 Considering the inter- and intra-individual variability of the actors in the visual scene, the 524 differences in distance between child and service dog as well as the service dog's and the child's 525 head movements during the observation, an additional space has been tolerated and applied 526 around the target item of each AOI. A tolerance of half a service dog's leg for the service dog's 527 body and service dog's head AOIs was applied, and half a hand for the evaluator's head, the 528 parent's head and the objects AOIs.

Eye-tracking data were analysed using "Tobii Pro Lab" software Version 1.102.15986 (x64). Extraction of oculometric data was performed using an "I-VT attention filter" (i.e. I-VT: Velocity-Threshold Identification) with a velocity threshold set at 100 degrees/second. For both phases, the starting point of eye-tracking extraction was set when the evaluator began his/her first introductory word (i.e. "I present you..."). The approach phase began when he/she put his/her foot on the other side of the mark on the ground, and ended when the evaluator began her/his first word to announce the end of the experiment ("we are going to take off the glasses").
For each AOI, the number of fixations and the total duration of fixation within the AOI were
extracted.

## 538 Statistical analyses

539 Since data were not normally distributed, we used non-parametric statistics (Siegel & Castellan, 540 1988). In order to homogenize the extracted data accurately: (1) codable times and occurrences 541 were reproportioned over 20 minutes for all individuals (minimum/maximum codable duration 542 for phase 3 were 8.7 and 11 minutes and for phase 5 between were 9.6 and 13.2 minutes); (2) 543 durations of phases 2 and 4 were reproportioned to their respective ideal times as defined in the 544 initial evaluators' script (i.e. 1 minute 30 for phase 2 and 2 minutes 30 for phase 4). The eye-545 tracking data collected (target, occurrence and duration of gaze) were then related to the 546 behavioural traits adopted by the children with ASD with the service dog. Spearman 547 correlations were performed: (1) between the different AOI variables, and (2) between AOI variables and behavioural variables. Mann-Whitney tests were conducted between the AOI 548 549 variables. All possible comparisons have been made between the AOIs, except for the 550 comparison between the service dog AOI and the service dog head AOI, since these AOI were 551 in fact non-exclusive (i.e. the service dog AOI included the service dog head AOI).

552

#### Results

## 553 Characterisation of the visual exploratory pattern based on oculometric analysis

For clarity, only statistically significant effects are reported below. Children with ASD spent more time gazing at the service dog (mean percentage fixation duration:  $44.4\pm3.2\%$ ), the service dog's head ( $31.4\pm2.5\%$ ) and the rest of the scene AOIs ( $31.3\pm4.5\%$ ) than at the board games ( $0.1\pm0.05\%$ ; all z $\geq$ 2.20, all p<0.05), the service dog's accessories ( $7.4\pm1.5\%$ ; all z $\geq$ 2.20, all p<0.05) and the evaluator's head ( $16.0\pm3.5\%$ ; all z $\geq$ 2.20, all p<0.05, except for the rest of the visual scene : z= 1.78, p=0.07) (Figure 4a). The evaluator's head and the service dog's accessories were gazed at significantly more than the parent's head and the board games (mean number of fixations: respectively  $51.5\pm7.6$  and  $43.9\pm8.2$  versus  $2.1\pm1.0$  and  $0.66\pm0.4$ ) (for all comparisons: z $\geq$ 2.02, p<0.05). Furthermore, children with ASD spent more time gazing at the service dog's head than at the rest of its body (mean percentage fixation duration:  $31.4\pm2.5\%$ of the time, z=2.20, p<0.05).

565 Children with ASD also performed fixations on the service dog more frequently than on all the 566 other AOIs considered (mean number of fixations: 282.9± 29.7 vs X between 0.66±0.43 and 567 118.6 $\pm$ 22.2 for all other AOIs) (for all comparisons: z $\geq$ 2.20, p<0.05; Figure 4b). Similarly, 568 fixations on the service dog's head and on the rest of visual scene were significantly more 569 frequent than on the other AOIs (respectively, 110.6±16.2 and 118.6 ±22.3 versus X between 570 0.66±0.43 and 51.5±7.6 for all other AOIs) (all comparisons:  $z \ge 1.99$ , p<0.05). The parent's 571 head and the board games were the least explored (respectively, 0.66±0.44 and 2.09±1.03, all 572  $z \ge 2.20$ , p<0.05). Finally, the number of fixations on the dog's body was higher than on its head (z=1.99, p<0.05). 573

574

## Insert figure 4 and caption here

## 575 Visual exploration patterns and behavioural variables adopted by children with ASD 576 during interactions with the service dog

577 Correlation analyses were performed between the AOI variables to investigate associations of 578 visual exploration of the different targets. No significant correlations were found either for total 579 fixation time or for number of fixations (total fixation time: *r* between [-0.068; -0.83], p>0.058; 580 number of fixations: *r* between [-0.1; 0.83], p>0.058).

581 Correlation analyses were performed between all AOI variables (i.e. total durations of fixation 582 and number of fixations) with all behavioural variables collected for the six children with ASD 583 (cf. Table 1). The selection of behavioural variables included in this analysis was based on results of study 1 (i.e. behavioural variables significantly supporting PCA factors and all gazeorientations).

586 Analyses on animate/social targets (i.e. parent's head; evaluator's head, service dog and service 587 dog's head) showed that the longer the children with ASD gazed at the service dog's head during 588 the presentation phases (phase 2 and 4), the more they paid attention to the service dog's 589 accessories during the free interaction phases (phase 3 and 5) with the service dog (r=0.89, 590 p<0.05); the longer they gazed at the parent's head during the presentation phases (phase 2 and 591 4) the less the parent initiated contact with the service dog during the free interaction phases 592 (phase 3 and 5) (r=0.84, p<0.05). Numbers of fixations on the parent's head were positively 593 correlated to vocalisations directed towards the service dog (r=0.88, p<0.05) and command 594 gestures towards the service dog (r=0.88, p<0.021). Similarly, the more the children with ASD 595 gazed at their parent's head during the presentation phases (phase 2 and 4), the more they gazed 596 at their parent during the interaction phase with the service dog (phase 3 and 5) (r=0.88, 597 p<0.05). The longer they gazed at the evaluator's head, the less they rejected vocally the service 598 dog (r=-0.88, P<0.05), and the less they paid attention to board games afterwards (phase 3 and 599 5) (r=-0.94, p<0.05). The more they gazed at the evaluator's head, the fewer they displayed 600 rejection gestures towards the service dog (r=-0.890, p<0.05).

601 Our data concerning inanimate/non-social targets (i.e. board games, service dog's accessories, 602 the rest of the scene) showed that the longer the children with ASD gazed at board games during 603 the presentation phases (phase 2 and 4), the more time they spent near (i.e. one arm distance) 604 their parent and stroked the service dog passively during the free interaction phases (phase 3) 605 and 5) (all four tests, r=0.850, p<0.05). The more the children with ASD gazed at the service 606 dog's accessories during the presentation phases (phase 2 and 4), the more time they spent in 607 contact with the parent (r=0.81, p=0.05), and the less they initiated contact with the service dog 608 (r=-0.94, p<0.017) as well as they spent less time actively stroking the service dog (r=-1.00, r=-1.00) 609 p<0.01). Similarly, the more they gazed at the service dog's accessories during the presentation 610 (phase 2 and 4), the less they directed vocalisations towards their parent (r=-0.94, p<0.05) and 611 expressed neutral vocalisations about the service dog (r=-0.94, p<0.05) and the more they 612 displayed rejection vocalisations towards the service dog (r=0.88, p<0.05). The higher the 613 number of fixations on the service dog's accessories during the presentation phases (phase 2 614 and 4), the more children with ASD paid attention to board games (r=-0.94, p>0.05), the less 615 they were in contact with the service dog (r=-1.00, p>0.01), and the more they were further 616 from it during the free interaction phases (phase 3 and 5) (r=-0.94, p<0.05). The more time the 617 children with ASD spent gazing at the AOI covering the rest of the visual scene during the 618 presentation phases (phase 2 and 4), the less they were subjected to their parent's vocalisations 619 moderating and correcting their interactions with the service dog (r=-0.81, p=0.05; r=-1.000, 620 p<0.01; respectively).

621

622

#### Discussion

623 Our aim was to explore the links between the visual attention of children with ASD to 624 animals, here future service dogs, and the interactions they had with them. In our study 1, 625 children with ASD displayed different interaction strategies with the service dog, which were 626 associated with different types of profiles of interactions with the service dog, and some of those 627 strategies correlated with children with ASD's visual behaviours (i.e. exploration of social items 628 versus objects) during interactions. In our study 2, children with ASD spent most of the time 629 exploring the service dog visually, particularly its head. We evidenced correlations between some behaviour and the visual exploration variables, notably those reflecting attention to 630 631 animate/inanimate stimuli.

632

#### Behavioural strategies and profiles of children with ASD interacting with a service dog

Except for one child, all children with mild to moderate ASD interacted adequately with the 633 634 service dog, as previously described with pet dogs by parents (Carlisle, 2012). In our two studies, children with ASD spent most of their time during the free interaction phases in physical contact 635 636 with the service dog. This contact was mostly active (i.e. petting the service dog while moving) and 637 initiated by the children. Furthermore, the most frequently displayed "care" behaviour included 638 physical contact with the service dog: brushing and giving it a kibble. A previous experiment by 639 Prothmann et al. (2009) showed that children with ASD prefer to interact with a therapy dog, notably 640 by stroking it or by initiating interactive games rather than with other social partners (i.e. adult 641 humans).

642 Of all the vocalisations and gestures we considered, the children with ASD used 643 preferentially command vocalisations and gestures towards the service dog during interactions with 644 it. This could be induced by two non-exclusive elements: the fact that the evaluator had previously 645 shown them these behaviours could suggest a form of imitation (skill that is present even if impaired in ASD; Rogers & Pennington, 1991); children with ASD were encouraged by their parent to 646 647 practice these commands with the service dog. The valence of the other vocalisations was generally 648 neutral, while more rejection gestures than rejection vocalisations were observed. This could be 649 explained by the fact that non-verbal behaviours are subtler and not systematically associated with 650 vocalisations. For example, avoidance gestures which often resulted from unwanted contact with the 651 service dog or a specific service dog's body part (e.g. contact with the service dog's mouth or teeth, service dog licking the child's face), probably caused by sensory disturbances often associated with 652 653 ASDs (Carlisle, 2012, Ben-Sasson et al., 2009). We confirmed that interactions between children 654 with ASD and service dogs - and larger with animals - are by essence multimodal (i.e. vocal, tactile, 655 visual), as previously observed during encounters with other animals (e.g. guinea pigs, Talarovičová 656 et al., 2010, Grandgeorge et al., 2012a, 2014, therapy and pet dogs, Prothmann et al., 2005, 657 Grandgeorge et al., 2020; pet cats, Grandgeorge et al., 2020, Hart et al., 2018). Amongst these

modalities of interactions, both children with ASD (*therapy and pet dogs*, Prothmann et al., 2005,
Carlisle, 2012; *guinea pigs*, Talarovičová, et al., 2010) and children with typical development
(Maurer et al., 2011; *pet dogs*, Filiatre et al., 1986) seem to prefer nonverbal interactions with
animals.

662 As previously observed, all children with ASD do not interact in the same way with 663 animals (Grandgeorge et al., 2014; guinea pig, Grandgeorge et al., 2012a; service dog, Dollion et al., 664 submitted). They may deploy different strategies during an interaction and different profiles of 665 interaction between children with ASD and animals can be identified. Here, with the service dog, 666 children with ASD could be classified either in the first profile, "tactile and visual contact with 667 service dog" (tended to interact proximally with the service dog), or in the second profile, "subjected 668 to parental supervision" (interacting less proximally with the service dog), or in the third profile, 669 interacting more through "vocal contact with the service dog". These three profiles were similar to 670 others previously identified (i.e. "proximal and contact with the service dog", "distal and 671 command to the service dog", as well as "disinterest for the service dog"; Dollion et al., 672 submitted) except that here, parental influence appeared more clearly. This could be easily 673 explained by the addition of some parents' behavioural items (e.g. parent vocalisations). Thus, 674 all children with ASD do not exhibit the same interest in a service dog. Visual attention appeared 675 to be a key element as the children with ASD with the "tactile and visual contact with service dog" 676 profile looked more at their parent, while those with the "subjected to parental supervision" profile 677 looked less at their parent. Looking at one's parent in a new situation may reflect an active search 678 for his/her interpretation, in order to use this evaluation to adapt his/her behaviour appropriately in an ambiguous situation (i.e. social referencing) (Planche, 2010). Social referencing is known to be 679 680 poorly expressed by children with ASD and when they express it, they ignore the evaluative message 681 or take it into account only after a certain delay (Planche, 2010). However, the interspecific context 682 of interactions seems to facilitate the expression of social referencing for children with ASD. Indeed,

683 some children with ASD display many adult-oriented gazes during the first encounter with an 684 unfamiliar animal (guinea pig, Grandgeorge et al., 2012a). Children with ASD are also sensitive to the direction of social attention as, in a situation of "social rivalry" (i.e. educator pays attention 685 686 to the child-dog dyad and then focuses his/her attention exclusively on the future service dog), 687 they adapt their visual attention (i.e. increased glances, glances and joint attention) aiming at 688 recovering the educator's and dog's attention that they had lost (Grandgeorge et al., 2017). In 689 line with social referencing (Deleau, 1999) we hypothesized that since they spent more time looking 690 at their parent(s), children with ASD with the "tactile and visual contact with dog" profile may have 691 gathered information from their parent(s) relative to their interpretation of the situation, which may 692 have lifted the ambiguity of the situation and promoted proximal interaction with the service dog. On 693 the contrary, since they paid less attention to their parent and spent more time looking at board games, 694 children with ASD with the "subjected to parental intervention" profile may not have benefited from 695 parental cues to lessen the ambiguity of the situation, and this could explain why they spend less time 696 interacting proximally with the service dog. However, in line with social referencing, we cannot rule 697 out that the opposite theory could be true: spending more time in contact with the service dog may 698 also cause more uncertainty for the child (i.e. unpredictable and new interaction partner), which 699 may have promoted the expression of social referencing behaviour towards parent(s). Furthermore, 700 an alternative hypothesis concerning children with ASD with the "subjected to parental supervision" 701 profile would be that since their parent was already very supportive vocally, these children may have 702 experienced less need to seek parental cues. However, this last hypothesis does not fit entirely with 703 the rational based on social referencing, since it predicts that children with ASD with the "subjected 704 to parental supervision" profile would have interacted proximally with the service dog more as they 705 received more parental cues and guidance.

706

#### Visual exploration and interaction strategies with the service dog

707 Animals are clearly an attractive visual target for children with ASD (Grandgeorge et al., 708 2020; New et al., 2010; Prothmann et al., 2009). Here, children with ASD looked more frequently at 709 the service dog, especially at the dog's head. Previous studies using eye-tracking technology showed 710 that children with ASD paid greater visual attention to images of animal faces than to images of human 711 faces (dogs, Muszkat et al., 2015; dogs, cats, horses, Grandgeorge et al., 2016; dogs, cats, horses, 712 cows, Valiyamattam et al., 2020). Similarly, Prothmann et al. (2009) reported that children with 713 ASD clearly preferred interacting with a therapy dog to inanimate objects and humans. In view 714 of our results showing a high percentage of time children with ASD spent exploring the service dog 715 visually and in particular its head, one might have expected that this time would have varied between 716 our subjects and would have been associated with behaviours displayed during interactions with the 717 service dog. However, it appeared that all children with ASD looked at the service dog in a 718 homogenous way during the presentation phases (i.e. the service dog remained an attractive visual 719 target to children with ASD regardless of the behaviours displayed during the interaction). Indeed, the 720 time spent looking at the service dog was not associated with any subsequent behavioural tendency, 721 except that looking at the service dog's head was synonymous of more attention to the service dog's 722 accessories during the free interaction phases with it. No similar fact has been described previously. 723 Further investigation of this topic would be of interest in order to disentangle the meaning of 724 attention towards the service dog's accessories.

Looking at inanimate objects (i.e. board games and dog accessories) was associated with less active stroking of the dog, but more passive stroking (i.e. no movement on the dog), and more time spent close to their parent. Focusing on inanimate elements during the service dog's presentation would mean that the child with ASD engaged less with the service dog during the interaction. This phenomenon has been observed previously in some children with ASD during therapy sessions with therapy dogs when interactions were characterized by little tactile contact and long periods of distancing him/herself from the therapy dog with brief but glancing frequently at it (Prothmann et 732 al., 2005). The authors explained this by the fact that the dog remained unpredictable for the children 733 with ASD. From these observations, we may hypothesize that if children with ASD look less at a 734 service dog, they extract little information about it and thus, the service dog remains unpredictable 735 and less attractive to them. Differences in the meaning of gazes towards the service dog's 736 accessories during the free interaction and the presentation phases could explain the results 737 presented above. Indeed, the children with ASD may produce "care" behaviours while interacting 738 with a service dog, such as give it a kibble or water, which would require them to focus their 739 attention on the service dog's accessories. However, during the general introduction to the service 740 dog (including presentation of the dog, objects and commands), paying more attention to the 741 service dog's accessories may have another – non-exclusive - explanation. For example, this may 742 reflect a lack of general attention focus or a reduced interest in social stimuli or the novelty of 743 accessories may be more attractive than the service dog itself. Focusing on objects could also make 744 it easier for children with ASD to concentrate on the words of the evaluator, or reflect avoidance 745 of animate stimuli because of their unpredictable nature, which may generate anxiety (Grandin, 746 1995). Indeed, children with ASD have attentional orientation difficulties (O'Connor & Kirk, 747 2008), as well as concerning the perception of human biological movements (Blake et al., 2003).

748 Looking at the social agents (i.e. evaluator's and parent's head) was linked to interest and 749 interaction behaviours towards the service dog. Visual attention toward social agents has been 750 described in New et al's (2010) experiment in which both adults and children with ASD exhibit a 751 bias (attentional or preferential) towards animated stimuli (i.e. human and animal). However, our 752 study suggests a possible dichotomy around the initial attention towards animate/inanimate items in relation to the behaviours expressed by the children with ASD during subsequent interactions 753 754 with a service dog (i.e. the more they looked at a social agent during the presentation phase, the 755 more they interacted with the service dog; the more they looked at inanimate items during the 756 presentation phrase, the more they expressed withdrawal and rejection behaviours). Although our 757 results are only exploratory, they could reflect that more than having a clear dissociation between 758 humans and animals, the initial general social skills that the children with ASD had might influence 759 the strategies they might be able to use during interactions with an animal. Indeed, our results seem 760 to show that the children with ASD's ability to gather information concerning social elements were 761 linked to interactions with the service dog. Based on those exploratory observations, a hypothesis 762 would that some general social skills applied to all social agents and altered by ASD might also be 763 involved when children with ASD interact with animals; even so animals may have a specific 764 status for people with ASD (Carlisle, 2014b). It would be of interest to investigate further this topic 765 by investigating whether social deficits affect interest in and interactions with animals, and if so, to 766 characterize which social deficits may be involved. Therefore, it appears that children with ASD's 767 abilities to gather information concerning social elements are involved in interactions with a service 768 dog, resulting in the same difficulties to engage in interactions. Indeed, social communication 769 difficulties intrinsic to ASD (i.e., absence/presence of verbal communication) have been 770 demonstrated to affect children with ASD's interaction with animals (guinea pig, Grandgeorge 771 et al., 2014).

772

### Parental influence in service dog-children with ASD interactions

During interaction with a service dog, children with ASD were more likely to be at some distance from their parent(s). This observation may reflect a certain ease allowing them to interact physically "alone" with the service dog or to initiate an activity without being close to their parent(s). We cannot however rule out that this distancing from the parent may be caused by atypical regulation of inter-individual comfort distances related to ASDs (Gessaroli et al., 2013).

When parents spoke to their children with ASD, they mostly encouraged them to interact with the service dog rather than moderated their activity with the service dog. Interestingly, few reports focus on the parental role in child with ASD and dog interactions. With a larger point of view throughout studies about animal assisted interventions, as do therapists supporting children with 782 ASD's interactions with therapy animals, parents may have to promote and maintain their child's 783 engagement in activities with the service dog and help them to adjust their behavioural repertoire 784 (Redefer & Goodman, 1989). Previous reports showed that parents could influence the relationships 785 between the children with ASD and the animals indirectly (guinea pig, Grandgeorge et al, 2014; pet 786 dog, Carlisle, 2014b). Thus, exploring the influence of parenting style on children with ASD's 787 interactions with animals could be of great interest for future studies. This could be all the more 788 important because different parenting styles of parents of ASD children exist and they differ from 789 those of parents of neurotypical children (e.g. Boonen et al., 2015). We also observed that parental 790 guidance varied according to the children with ASD's behaviours during interactions with a service 791 dog. Indeed, children with the "subjected to parental supervision" profile (i.e. who received more 792 parental guidance) were the ones who also interacted less proximally with the service dog, gazed less 793 at their parent(s) and gazed more at board games. This result might reflect that parents adjust the 794 guidance provided to their children with ASD according to their behaviour, and more specifically, 795 according to their behaviour towards an animal and their visual attention.

796

#### Impact of age and ASD severity on the children's interaction with a service dog

797 The older the children with ASD were, the more they interacted proximally with the service 798 dog, and the more they looked at it or at their parent (versus at board games or other items) during the 799 interaction. Similarly, the older the children with ASD were, the more time they spent looking at the 800 evaluator's head during the presentation phase. A similar increase in the time spent looking at peoples' 801 head with age in individuals with ASD has been described in previous studies (e.g., Kaliukhovich 802 et al. 2020). Thus, our study confirms that a child's age seems to be a critical factor that must be 803 considered when studying interactions between children with ASD and an animal. For example, 804 Grandgeorge et al. (2012a) reported that the children with ASD who went directly to the unknown 805 animal (i.e., guinea pig) were the oldest. At the same time, a child's age is also important for 806 neurotypical children in interaction with animals. Indeed, the older they are, the more they use verbal interactions with animals, as adults do (e.g. *pet dogs*: Eckerlin et al., 1989; *pet cats*: Mertens &
Turner, 1988). It is important to note that, when controlling our data for children with ASD's age,
our results still highlight a significant link between visual attention and behavioural strategies during
the interaction with a service dog. Exploring the ontogeny of interactions between children with
ASD and animals, especially service dogs, could provide a great deal of elements of interests,
notably for organisms providing service for children with ASD.

Previous studies reported that the severity of symptoms may affect interactions with animals (*service dog*, Dollion et al., 2019, submitted; *guinea pig*, Grandgeorge et al., 2014). However, in the present study, this variable did not seem to impact either the behavioural strategies adopted with the service dog or the orientation of gazes of the children with ASD towards the service dog. This may be due to the fact that all the children included in our study had been diagnosed with mild to moderate ASD, resulting in less variability in the spectrum, which might have therefore lessened the effect of ASD severity.

820

#### Limits, conclusion and perspectives

821 Although our research demonstrated a link between visual attention of children with ASD and 822 their behaviour, our sample was relatively restricted. Therefore, these observations, especially our 823 second study, need to be replicated with a larger sample size, in order to improve the reliability of the 824 data and to confirm our results. Testing a larger sample would also allow gender comparisons, which 825 would be interesting as gender differences in neurotypical children-pets interactions are commonly 826 observed (dogs, cats, birds, fishes; Rost & Hartmann, 1994; dogs, cats, Kidd & Kidd, 1987). An 827 additional limitation would be that, for ethical reasons, all children with ASD included in the present 828 research had been preselected for service dog placement. This preselection was partly based on their 829 initial attraction to dogs. This recruitment constraint may have reduced inter-individual differences 830 concerning attraction to service dogs. Further studies should include deeper attention to the whole 831 body of social partners of the children with ASD. Indeed, because of the often-observed avoidance of eyes, some children with ASD may have fixated the evaluator's body (i.e. bust) rather than his/her
face. Thus, delimiting our AOIs solely on the head of social agents may have had a limiting effect on
the data collected concerning attention paid to them.

835 To conclude, our research shows that a service dog is visually attractive and an attractive 836 interaction partner for children with ASD. Furthermore, all children with ASD did not show the same 837 interest in a service dog, and they had different types of strategies and interaction behaviors with it. 838 This study demonstrated a link between children with ASD's visual attention and their behaviour 839 during interaction. The results obtained by eye-tracking not only confirmed the existence of this link 840 but also seemed to indicate that the level of attention towards other humans (i.e. their parent(s) and 841 the evaluator) is associated with how children with ASD interact with an animal. We notably 842 observed that looking at their parent (as well as the evaluator [study2]) was associated with 843 children making more physical contact with the service dog and that parents seem to adapt the 844 support they provide to their child (i.e., here their vocalisations) according to the way their child 845 with ASD interacts with the service dog. Parents could thus be an important source of support 846 and guidance for children with ASD's interaction with an animal. Furthermore, these results 847 seem to indicate that considering the child attention towards social partners (i.e., his/her parent 848 and/or the evaluator) could be an additional element that service dog agencies may consider (on 849 top of the child's interaction with the dog) in their evaluation process for placement of a service 850 dog. It would be interesting to further these results by studying in finer detail how children with ASD 851 explore animal faces and bodies while interacting with them in "close to life" conditions.

- 852
- 853

#### Ethical concern

Both these studies were observational, non-invasive, and did not involve pharmacological interventions for either the children with ASD or the service dogs. Both were performed in line with the principles of the Declaration of Helsinki and both study protocols received approval

860

#### Consent to participate

Informed consent was obtained from all individual participants included in the study. All parents provided written consent to allow their child with ASD to participate in this study. All children with ASD also provided their verbal and written approval for their participation.

864

### Abstract

865 Two original studies explored relationships between visual attention of children with ASD 866 (candidates for receiving a service dog) and their behaviors during their first interaction with a 867 service dog. The first study consisted in video behavioural analyses of 16 children with ASD 868 interacting with a service dog. During the interaction with a service dog, the time children with 869 ASD spent looking towards social items vs objects was associated with how they interacted 870 with the service dog. The second study was exploratory (i.e. 6 children), using the same 871 behavioural approach but coupled with eye-tracking data. The more children with ASD looked 872 at both their parent and the evaluator, as opposed to inanimate items, the more they interacted with 873 the service dog.

874 **Keywords:** Autism Spectrum Disorder – Visual attention – Eye-tracking – Human–animal

875 interaction – Service Dog

#### References

- Altmann, J. (1974). Observational study of behavior: sampling methods. *Behaviour*, 49(3-4),
  227-266.
- American Psychiatric Association. (2013). Diagnostic and statistical manual of mental
  disorders (DSM-5VR). Washington, DC: Author.
- Amestoy, A. (2013). La perception des visages dans la population typique et les Troubles du
  Spectre Autistique (*TSA*) (Doctoral dissertation, University of Bordeaux 2).
- Asada, K., Tojo, Y., Osanai, H., Saito, A., Hasegawa, T., & Kumagaya, S. (2016). Reduced
  personal space in individuals with autism spectrum disorder. *PLoS One*, *11*(1), e0146306.
  doi:10.1371/journal.pone.0146306
- Ben-Sasson, A., Hen, L., Fluss, R., Cermak, S. A., Engel-Yeger, B., & Gal, E. (2009). A metaanalysis of sensory modulation symptoms in individuals with autism spectrum
  disorders. *Journal of autism and developmental disorders*, *39*(1), 1-11.
- Blake, R., Turner, L. M., Smoski, M. J., Pozdol, S. L., and Stone, W. L. (2003). Visual
  Recognition of Biological Motion is Impaired in Children With Autism. *Psychological Science*.
  14, 151–157.
- Boonen, H., van Esch, L., Lambrechts, G., Maljaars, J., Zink, I., Van Leeuwen, K., & Noens,
  I. (2015). Mothers' parenting behaviors in families of school-aged children with autism
  spectrum disorder: An observational and questionnaire study. *Journal of autism and developmental disorders*, 45(11), 3580-3593.

- Bogdashina, O., & Casanova, M. (2016). Sensory Perceptual Issues in Autism and Asperger
  Syndrome, Second Edition: Different Sensory Experiences Different Perceptual Worlds.
  Jessica Kingsley Publishers.
- 899 Burgoon, J. K., Guerrero, L. K., & Manusov, V. (2016). *Nonverbal communication*. Routledge.
- 900 Byström, K. M., and Persson, C. A. L. (2015). The Meaning of Companion Animals for
- 901 Children and Adolescents with Autism: The Parents' Perspective. Anthrozoös 28, 263–275.
- 902 Carlisle, G. K. (2012). Pet dog ownership in families of children with autism: children's social903 skills and attachment to their dogs.
- 904 Carlisle, G. K. (2014a). Pet Dog Ownership Decisions for Parents of Children With Autism
  905 Spectrum Disorder. *Journal of pediatric nursing*. 29, 114–123.
- 906 Carlisle, G. K. (2014b). The Social Skills and Attachment to Dogs of Children with Autism
- 907 Spectrum Disorder. Journal of autism and developmental disorders. 45, 1137–1145.
- 908 Celani, G. (2002). Human Beings, Animals and Inanimate Objects: What do People with
  909 Autism Like? *Autism* 6, 93–102.
- 910 Cross, L., Farha, M., & Atherton, G. (2019). The Animal in Me: Enhancing Emotion
  911 Recognition in Adolescents with Autism Using Animal Filters. *Journal of autism and*912 *developmental disorders*, 49(11), 4482-4487.
- 913 Davis, B. W., Nattrass, K., O'Brien, S., Patronek, G., & MacCollin, M. 2. (2004). Assistance
- 914 dog placement in the pediatric population: Benefits, risks, and recommendations for future
- 915 application. *Anthrozoös*, 17(2), 130-145.

- Dawson, G., Meltzoff, A. N., Osterling, J., Rinaldi, J., & Brown, E. (1998). Children with
  autism fail to orient to naturally occurring social stimuli. *Journal of autism and developmental disorders*, 28(6), 479-485.
- Dawson, G., Osterling, J., Meltzoff, A. N., & Kuhl, P. (2000). Case study of the development
  of an infant with autism from birth to two years of age. *Journal of applied developmental psychology*, 21(3), 299-313.
- 922 Deleau M. (1999) Psychologie du Développement. Editions Bréal.
- 923 Dollion, N., Grandgeorge M., Trudel M., Champagne N., Saint-Pierre N. Contribution of
- severity of autism and age on dog attraction to children with autism spectrum disorder. *INSAR*
- 925 2019 Annual Meeting, May 2019, Montréal, Canada.
- Dollion, N., Herbin, A., Champagne, N., Plusquellec, P., & Grandgeorge, M. (submitted).
  Characterization of children with ASD's interaction during first encounter with a service dog:
  An ethological approach.
- Eckerlin, A., Filiatre, J.C., Millot, J.L., Montagner, H. (1989) Ethological approach to the
  acoustic cues in the relational systems between the child and his pet dog. In 5th International
  Conference of the Relationships between Humans and Animals (Monaco, France).
- Filiatre, J.C., Millot, J.L., Montagner, H. (1986). New data on communication behavior
  between the young-child and his pet dog. Behavioural Processes 12, 33-44.
- 934 Gepner, B., and Féron, F. (2009). Autism: A world changing too fast for a mis-wired brain?
- 935 Neuroscience and Biobehavioral Reviews. 33, 1227–1242.

- 936 Gessaroli, E., Santelli, E., di Pellegrino, G., & Frassinetti, F. (2013). Personal space regulation
- 937 in childhood autism spectrum disorders. *PloS one*, 8(9).
- Grandgeorge, M., Deleau, M., Lemonnier, E., & Hausberger, M. (2011). The strange animal
  situation test. *Anthrozoös*, 24(4), 393-408.
- Grandgeorge, M., Deleau, M., Lemonnier, E., Tordjman, S., and Hausberger, M. (2012a).
  Children with autism encounter an unfamiliar pet: Application of the Strange Animal Situation
  test. *Interaction Studies*. 13, 165–188.
- Grandgeorge, M., Tordjman, S., Lazartigues, A., Lemonnier, E., Deleau, M., and Hausberger,
  M. (2012b). Does Pet Arrival Trigger Prosocial Behaviors in Individuals with Autism? *PLOS ONE* 7, e41739.
- Grandgeorge, M., Bourreau, Y., Alavi, Z., Lemonnier, E., Tordjman, S., Deleau, M., and
  Hausberger, M. (2014). Interest towards human, animal and object in children with autism
  spectrum disorders: an ethological approach at home. *European Child & Adolescent Psychiatry*24, 83–93.
- Grandgeorge, M., Degrez, C., Alavi, Z., & Lemonnier, E. (2016). Face processing of animal
  and human static stimuli in children with autistic spectrum disorder. Human-Animal Interaction
  Bulletin, 4 (2): 39-53.
- Grandgeorge, M., Gautier, Y., Brugaillères, P., Tiercelin, I., Jacq, C., Lebret, M. C., &
  Hausberger, M. (2017). Social rivalry triggers visual attention in children with autism spectrum
  disorders. *Scientific reports*, 7(1), 1-8.

- Grandgeorge, M., Gautier, Y., Bourreau, Y., Mossu, H., & Hausberger, M. (2020). Visual
  Attention Patterns Differ in Dog vs. Cat Interactions With Children With Typical Development
  or Autism Spectrum Disorders. *Frontiers in Psychology*, *11*(2047).
- Grandin, T. (1995). How people with autism think. In *Learning and cognition in autism*(pp.137-156). Springer, Boston, MA.
- Hart, L. A., Thigpen, A. P., Willits, N. H., Lyons, L. A., Hertz-Picciotto, I., & Hart, B. L.
  (2018). Affectionate interactions of cats with children having autism spectrum disorder. *Frontiers in veterinary science*, *5*, 39.
- Jones, W., Carr, K., Klin, A. (2008) Absence of Preferential Looking to the Eyes of Approaching
  Adults Predicts Level of Social Disability in 2-Year-Old Toddlers With Autism Spectrum
  Disorder. (2008). Arch Gen Psychiatry.65(8):946–954.
- 967 Kaliukhovich, D. A., Manyakov, N. V., Bangerter, A., Ness, S., Skalkin, A., Goodwin, M. S.,
- 968 ... & Pandina, G. (2020). Social attention to activities in children and adults with autism
- 969 spectrum disorder: effects of context and age. *Molecular autism*, 11(1), 1-14.
- 970 Katcher, A. H. (1981). Interactions between people and their pets: form and function. In Fogle
- B. (ed.), *Interrelations between people and pets*.(pp.41-67). Springfield, IIIinois: Charles C.
  Thomas.
- Katcher, A. H., Goodman, L., & Friedmann, E. (1979). Human-pet interaction. *American Zoologist*, 19(3), 914.
- 975 Kidd, A. H., and Kidd, R. M. (1987). Reactions of Infants and Toddlers to Live and Toy
- 976 Animals. Psychol. Rep. 61, 455–464.

A normed study of face recognition in autism and related disorders. *Journal of autism and developmental disorders*, 29(6), 499-508.

980 Klin, A., Jones, W., Schultz, R., Volkmar, F., & Cohen, D. (2002). Visual fixation patterns

981 during viewing of naturalistic social situations as predictors of social competence in individuals

982 with autism. Archives of general psychiatry, 59(9), 809-816.

983 Leslie, A.M. (1994). ToMM, ToBY, and Agency: Core architecture and domain specificity. In

984 Mapping the Mind. Domain Specificity in Cognition and Culture, L.A. Hirschfeld, and S.A.

985 Gelman, eds. (Cambridge: Cambridge University Press), pp. 119-148.

Martin, F., & Farnum, J. (2002). Animal-assisted therapy for children with pervasive
developmental disorders. *Western journal of nursing research*, 24(6), 657-670.

Institut national d'excellence en santé et en services sociaux (INESSS). Effets des chiens
d'assistance et des animaux de compagnie chez les personnes présentant un trouble du spectre
de l'autisme ou un trouble de stress post-traumatique. Report written by Isabelle Linteau,
Marie-Hélène Raymond and Chloé Gaumont. Quebec, Qc : INESSS ; 2019. 99 p.

Maurer, M., Delfour, F., Trudel, M., and Adrien, J.-L. (2011). L'enfant avec un autisme et
l'animal dans un lien signifiant : des possibilités d'interventions thérapeutiques. *Psychiatrie de l'Enfant* 54, 575–609.

Melson, G. F. (1991). Studying children's attachment to their pets: A conceptual and
methodological review. *Anthrozoös* 4, 91-99.

Mertens, C., and Turner, D. C. (1988). Experimental Analysis of Human-Cat Interactions
During First Encounters. *Anthrozoös* 2, 83–97.

Mottron L, Burack JA (2012). Sensory, Motor and Attention Characteristics of Autistic
Children. In: Tremblay RE, Boivin M, Peters RDeV, eds. Elsabbagh M, Clarke ME, topic eds. *Encyclopedia on Early Childhood Development* [online]. http://www.childencyclopedia.com/autism/according-experts/sensory-motor-and-attention-characteristics
autistic-children.

Muszkat, M., Berlim de Mello, C., de Oliveira Lima Munoz, P., Kiehl Lucci, T., David, V. F.,
de Oliveira Siqueira, J., & Otta, E. (2015). Face scanning in autism spectrum disorder and
attention deficit/hyperactivity disorder: human versus dog face scanning. *Frontiers in Psychiatry*, 6, 150).

- New, J. J., Schultz, R. T., Wolf, J., Niehaus, J. L., Klin, A., German, T. C., and Scholl, B. J.
  (2010). The scope of social attention deficits in autism: Prioritized orienting to people and
  animals in static natural scenes. *Neuropsychologia* 48, 51–59.
- 1011 O'Connor, K., & Kirk, I. (2008). Brief report: atypical social cognition and social behaviours
  1012 in autism spectrum disorder: a different way of processing rather than an impairment. *Journal*1013 of Autism and Developmental Disorders, 38(10), 1989-1997.
- 1014 O'Haire, M. E., Guérin, N. A., Kirkham, A. C., & Daigle, C. L. (2015). Animal-assisted
- 1015 intervention for autism spectrum disorder. *HABRI Central Briefs*, 1(6), e1-8.
- 1016 O'Haire, M. E. (2017). Research on animal-assisted intervention and autism spectrum disorder,
- 1017 2012–2015. *Applied Developmental Science*, 21(3), 200-216.

- 1019 birthday home videotapes. Journal of autism and developmental disorders. 24, 247–257.
- 1020 Papagiannopoulou, E. A., Chitty, K. M., Hermens, D. F., Hickie, I. B., & Lagopoulos, J. (2014).
- 1021 A systematic review and meta-analysis of eye-tracking studies in children with autism spectrum
- 1022 disorders. *Social neuroscience*, *9*(6), 610-632.
- 1023 Planche, P. (2010). La réaction à la nouveauté : un indice de dépistage précoce de l'autisme ?
  1024 Annales Médico-psychologiques, revue psychiatrique, 168(8), 578–583.
- 1025 Philippe-Peyroutet, C., & Grandgeorge, M. (2018). Animal-assisted interventions for children
- 1026 with autism spectrum disorders: A survey of French facilities. People and Animals: The
- 1027 International Journal of Research and Practice, 1(1), 8.
- 1028 Prothmann, A., Albrecht, K., Dietrich, S., Hornfeck, U., Stieber, S., and Ettrich, C. (2005).
- 1029 Analysis of child—dog play behavior in child psychiatry. *Anthrozoös* 18, 43–58.
- 1030 Prothmann, A., Ettrich, C., and Prothmann, S. (2009). Preference for, and Responsiveness to,
- 1031 People, Dogs and Objects in Children with Autism. *Anthrozoös* 22, 161–171.
- Prochazkova, E., & Kret, M. E. (2017). Connecting minds and sharing emotions through
  mimicry: A neurocognitive model of emotional contagion. *Neuroscience & Biobehavioral*
- 1034 Reviews, 80, 99-114. doi:10.1016/j.neubiorev.2017.05.013
- 1035 Racca, A., Guo, K., Meints, K., and Mills, D. S. (2012). Reading Faces: Differential Lateral
- 1036 Gaze Bias in Processing Canine and Human Facial Expressions in Dogs and 4-Year-Old
- 1037 Children. PLOS ONE 7, e36076.

- 1038 Redefer, L. A., and Goodman, J. F. (1989). Brief report: Pet-facilitated therapy with autistic
- 1039 children. Journal of autism and developmental disorders, 19(3), 461-467.
- 1040 Riby, D. M., & Hancock, P. J. B. (2008). Viewing it differently: Social scene perception in
- 1041 Williams syndrome and Autism. *Neuropsychologia*, 46(11), 2855–2860.
- 1042 Rogers, S. J., & Pennington, B. F. (1991). A theoretical approach to the deficits in infantile
  1043 autism. *Development and psychopathology*, 3(2), 137-162.
- 1044 Rost, D. H., and Hartmann, A. H. (1994). Children and Their Pets. Anthrozoös 7, 242–254.
- 1045 Schopler, E., Reichler, E.J., DeVellis, R.F., et Daly, K. (1980). Toward Objective Classification
- 1046 of Childhood Autism: Childhood Autism Rating Scale (CARS). *Journal of Autism and* 1047 *Developmental Disorders*, 10(1), 91–103.
- Spezio, M. L., Adolphs, R., Hurley, R. S., & Piven, J. (2007). Abnormal use of facial
  information in high-functioning autism. *Journal of autism and developmental disorders*, *37*(5),
  929-939.
- 1051 Talarovičová, A., Olexová, L., & Kršková, L. (2010). Guinea pigs—The "small great" therapist
  1052 for autistic children, or: do guinea pigs have positive effects on autistic child social behavior?
  1053 Society & Animals, 18(2), 139-151.
- Valiyamattam, G. J., Katti, H., Chaganti, V. K., O'Haire, M. E., & Sachdeva, V. (2020). Do
  Animals Engage Greater Social Attention in Autism? An Eye Tracking Analysis. *Frontiers in Psychology*, 11, 727.

- 1057 Viau, R., Arsenault-Lapierre, G., Fecteau, S., Champagne, N., Walker, C. D., & Lupien, S.
  1058 (2010). Effect of service dogs on salivary cortisol secretion in autistic children.
  1059 *Psychoneuroendocrinology*, *35*(8), 1187-1193.
- 1060 Walther, S., Yamamoto, M., Thigpen, A. P., Garcia, A., Willits, N. H., & Hart, L. A. (2017).
- 1061 Assistance dogs: historic patterns and roles of dogs placed by ADI or IGDF accredited facilities
- 1062 and by non-accredited US facilities. Frontiers in veterinary science, 4(1), 1-14.
- Wing, L., and Gould, J. (1979). Severe impairments of social interaction and associated
  abnormalities in children: Epidemiology and classification. *Journal of autism and developmental disorders*. 9, 11–29.
- 1066 Winnicott, D.W. (1986). Transitional objects and transitional phenomena. In P. Buckley (Ed.),
- 1067 Essential papers on object relations (pp. 254-271). NewYork: NewYork University Press.
- 1068

### 1069 Acknowledgements

1070 We are very grateful to the Mira Foundation (Québec) and the Ethos Laboratory (France) for 1071 their material and logistical support as well as to Mitacs and Adrienne & Pierre Sommer 1072 Foundation for their financial support. We are very grateful to Véronique Guyot for her 1073 statistical help and Ann Cloarec for English proofreading. We owe special thanks to Eric St-1074 Pierre, the creator of the Mira Foundation, and Nicolas St-Pierre, the general director of the 1075 Mira Foundation, who gave us access to their facilities and allowed us to perform the present 1076 study and made it possible. We gratefully thank Alexandre Herbin for his previous work at the 1077 Mira Foundation. We gratefully thank all the psychoeducators (Charlotte Moses-Belanger, 1078 Isabelle Chauvin, Catherine Côté-Simard) and all the staff from the Mira Foundation for helping

1079	us to conduct this research, for their cooperation, and for their work. Finally, we thank all the
1080	families and children with ASD for their participation in present study as well as all the dogs.
1081	

### 1082 Author Contributions

- 1083 M.G., P.P. and N.D. developed the research project and designed the experiment; N.C., N.F.
- 1084 and N.D. organized the recruitment of subjects; N.C., N.F. and N.D. gathered the video
- 1086 statistical analysis; M.T., M.G. and N.D. wrote the manuscript and all authors proofread the

database; M.T. and N.D. performed the analyses; M.G., M.T. and N.D. contributed to the

- 1087 final version of the manuscript.
- 1088

1085

1089 **Competing Interests**: The authors declare that they have no competing interests

### FOOTNOTE

1091

1092 1- It is important to specify that dogs used in the present study were not service dog per se,

1093 since they were not dogs matched and living with a child (Solomon et al., 2010;

- 1094 <u>https://petpartners.org/learn/terminology/; https://www.ada.gov/service animals 2010.htm</u>),
- 1095 but were dogs by the end of their training and on the edge of becoming service dogs. However,
- 1096 for the sake of clarity, we will label them as service dogs in the rest of the manuscript.

#### **FIGURES AND TABLES**

### **Figures captions**

1099

1100 *Figure 1:* Observation procedure: the 5 evaluation phases in studies 1 and 2. Eye-tracking 1101 glasses were worn in addition during phases 2 and 4 in study 2. Times refer to the ideal durations 1102 of the different phases: during studies 1 and 2, the average durations of phases 3 and 5 were 1103  $552.0\pm54.0$  and  $582.0\pm106.8$  seconds respectively; and during study 2 the average durations of 1104 phases 2 and 4 were  $108.7\pm25.8$  and  $174.0\pm44.8$  seconds respectively).

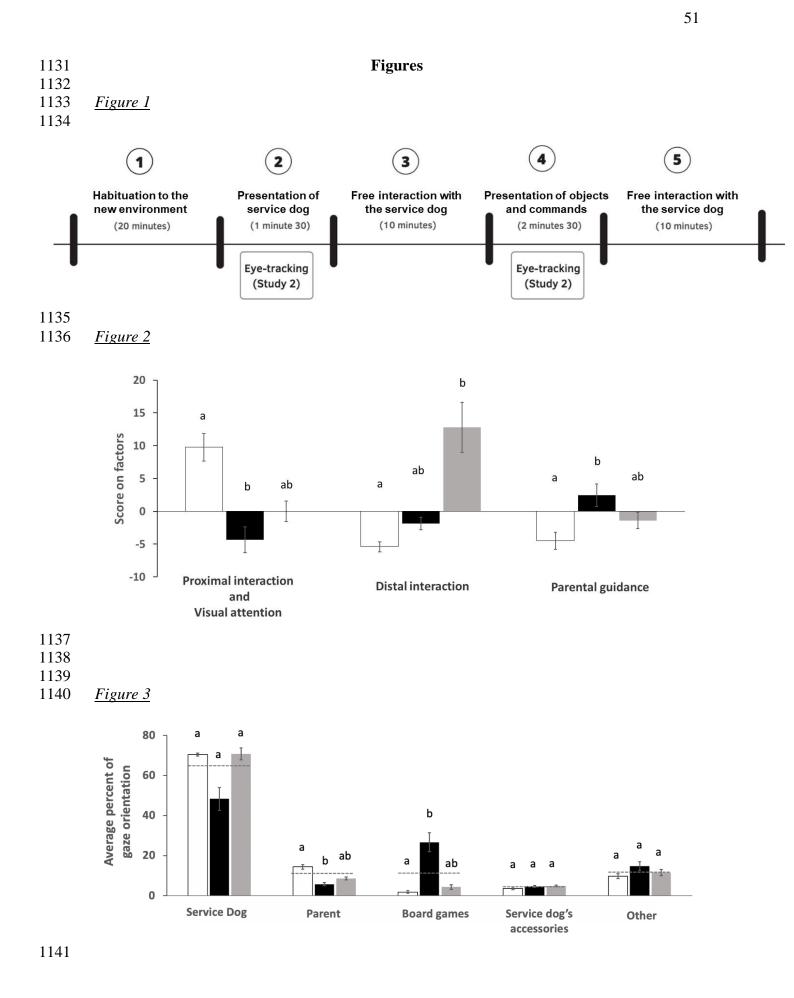
1105

1106 <u>*Figure 2*</u>: Group distribution on the factors extracted from the PCA: average scores for each 1107 group on the factors ( $\pm$ SE). The more the score was positive, the more the behaviours positively 1108 related to that factor were expressed. Data that do not share a common letter differed 1109 significantly at p>0.05 (Kruskall Wallis tests followed by Dunn tests). White bars: "Tactile and 1110 visual contact with service dog" children's profile (Group 1); black bars: "Subjected to parental 1111 supervision" children's profile (Group 2); grey bars: "Vocal contact with the service dog" 1112 children's profile (Group 3).

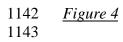
1113

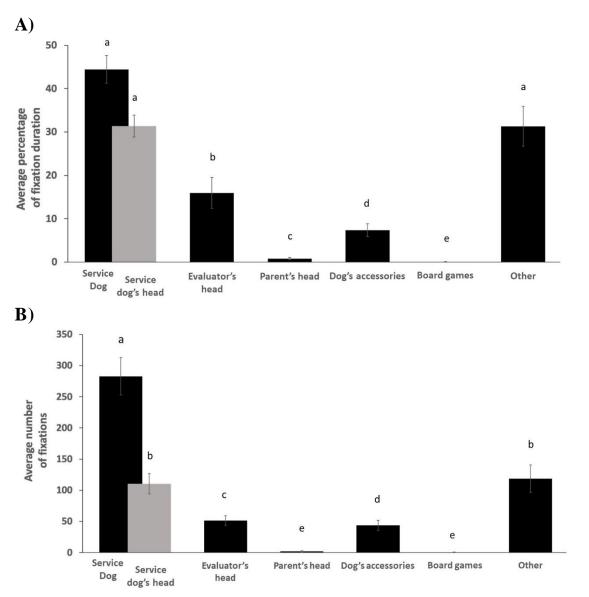
1114*Figure 3:* Gaze orientations in relation to the profile of children with ASD (mean  $\%\pm$ SE).1115Horizontal dashed lines represent the mean percent of the three groups for that variable. Data1116that do not share a common letter differed significantly at p<0.05 (Kruskall-Wallis tests follow</td>1117by Dunn tests). White bars: "tactile and visual contact with service dog" children's (Group 1);1118black bars: "Subjected to parental supervision" children's profile (Group 2); grey bars: "Vocal1119contact with the service dog" children's profile (Group 3).

1121 Figure 4: Oculometric movement data of children with ASD for AOIs targets: (A) Mean 1122 fixation times (%) on the 7 AOIs targets (black bars); (B) Mean numbers of fixations by the 1123 children with ASD on the 7 AOIs targets. Grey bars: fixation on the service dog's head AOI, 1124 which was included in fixation on the service dog AOI. Therefore, this comparison was not 1125 analysed statistically. For clarity and for comparisons between data for the service dog's head 1126 and the other variables (excluding the service dog), and between data for the entire service dog 1127 and the other variables (excluding service dog's head), a common letter was assigned to these 1128 two dog AOI. Data that do not share a common letter differed significantly at p<0.05 (Kruskall-1129 Wallis test and Dunn test).



Accepted manuscript / Final version





**Table captions** 1144 1145 1146 Table 1: Definitions of the behavioural items analysed 1147 1148 *Table 2:* Behaviours displayed by children with ASD during interaction with the service dog. A) Behaviours recorded by focal sampling (mean numbers of occurrences, except type of 1149 1150 contact (i.e. passive/active stroke)) that was estimated in seconds (mean total duration); and B) 1151 frequencies of behaviours recorded by scan sampling (percent of scans). Level of significance: 1152 p<0.05 (Friedman tests). 1153 1154 Table 3: Contribution of each behavioural variable to the PCA factors (i.e. scores of variables 1155 on the factors). Variables were considered to support factor information when the value was 1156 greater than 0.5 and are in bold characters.

53

# Tables

## 1159 <u>Tables 1</u>

Behavioural category	Definition	Subtypes and behaviours		
Child with ASD's contact with service dog	Any area of a child's and service dog's body that come into physical contact.	's Contact initiator: child with ASD, service dog, parent		
Vocalisation of child with ASD	Any child's vocalisation concerning the service dog or related to it.	<i>Directed to:</i> the service dog, the parent(s) <i>Nature of vocalisations:</i> service dog's name, command, vocalisation expressing attraction to* or rejection of the service dog**, and neutral vocalisations about the dog**.		
		*Attraction vocalisations = all vocalisations emitted by the child with ASD reflecting an interest or a willing to get in contact with the service dog, a positive affect in the contact with it, a positive comment towards it or paraverbal vocalisations expressing positive affects toward the service dog (ie.g., laugh, positive exclamation or excitement, giggles). ** <i>Rejection vocalisation</i> = all vocalisations emitted by the child with ASD reflecting an absence of interest or an unwillingness to get in contact with the service dog, a negative affect in the contact with it, a negative comment towards it or paraverbal vocalisations expressing negative affects toward the service dog or the contact with it (e.g., scream, disgust vocalisation ["eww"]). *** <i>Neutral vocalisation</i> = all vocalisations emitted by the child with ASD reflecting neither an attraction nor a rejection, such as describing the service dog, describing an ongoing action with the service dog, verbally presenting an object to the service dog and so on.		
Vocalisation of parent		<i>Nature of vocalisations:</i> (1) encourage interaction with the service dog, (2) moderate or curb the activity initiated between the child and the service dog, (3) rectify the activity initiated by the child.		
Child with ASD's gesture towards service dog	Any gesture made by the child towards the service dog	<i>Nature of gestures:</i> command, gesture expressing attraction to or rejection of the service dog, inappropriate, other types of gestures, attempt to contact the service dog (i.e. approaches the dog with part of his/her body but withdraws just before making contact).		
Distance between child with ASD and service dog	Distance between the closest part of the child's body part and the service dog	Direct contact or indirect contact, <sup>1</sup> / <sub>2</sub> arm (length), 1 arm, 1 <sup>1</sup> / <sub>2</sub> arm, further away.		
Distance between child with ASD and parent	Distance between the closest part of the child's body part and the parent (closest parent if more than one)	Direct contact or indirect contact, <sup>1</sup> / <sub>2</sub> arm (length), 1 arm, 1 <sup>1</sup> / <sub>2</sub> arm, further away.		
Gaze orientation of child with ASD	Global orientation of head and gaze	<i>Directed towards:</i> parent, service dog, board games, service dog's accessories (i.e. brush, water bowl, kibble box), other directions (i.e., when the child's gaze is not oriented towards any of the identified targets).		
Care behaviour by child with ASD	All care behaviours expressed by the child concerning the service dog	Brushes the service dog, gives it water, gives it a kibble, holds its leash, other types of care (diverted use of the object), or unsuitable care (e.g. violent).		

# 1161 <u>Table 2</u>

# A) Behaviors collected in focal sampling

		Mean	SE	Friedman test
	Initiated by the service dog	8.1	1.5	
Child with ASD's contact with	Initiated by the child with ASD	32.3	3.5	F=22.6 p<0.001
service dog	Initiated by the parents	3.3	0.8	
	Passive stroke Active stroke	58.0 226.3	12.1 57.1	F=9.0 p=0.003
	Attraction Rejection Service dog's name	22.5 3.6 27.0	4.1 1.3 6.4	F=37.8
Vocalisation of	Neutral Command	34.4 46.8	4.0 11.0	<i>p</i> <0.001
child with ASD's	Directed to the service dog	102.9	20.2	F=28.5
	Directed to the parents	31.3	3.2	<i>p</i> <0.001
	Directed to other	0.1	0.1	
Vocalisation of	Encourage	23.4	3.3	F=24.0
parent's	Curb Rectify	4.7 12.4	1.3 2.1	<i>p</i> <0.001
	Attraction	4.4	1.4	
Child with ASD's	Rejection	4.0	1.1	
gesture towards	Command	37.2	10.4	F=57.7
service dog	Others	0.7	0.3	<i>p</i> <0.001
	Attempt	0.5 0.1	0.2 0.1	
	Inappropriate	0.1	0.1	

B)

### Behaviors collected in scan Sampling

		Mean	SE	Friedman Test
	Contact	22.4	4.2	
Distance between	0.5	29.2	2.5	E 05 C
child with ASD	1	12.5	1.3	F=25.6 p<0.001
and service dog	1.5	9.6	1.1	<i>p</i> <0.001
	More	26.3	3.2	
	Contact	4.6	1.7	
Distance between	0.5	26.4	3.5	F=38.1
child with ASD	1	15.3	1.9	F=38.1 p<0.001
and parent	1.5	12.0	1.4	<i>p</i> <0.001
	More	41.8	4.4	
	Service dog	58.1	5.2	
	Parents	8.4	1.3	
Gaze orientation of	Board games	16.2	4.6	F=33.4
child with ASD	Service dog's accessories	4.4	0.5	<i>p</i> <0.001
	Other	12.9	1.9	
	Giving a kibble	28.0	5.8	
Care behaviour by child with ASD	Brushing the service dog	32.0	5.8	F=4.2
chilu wiul ASD	Keeping on a leash	28.4	6.6	<i>p</i> >.05
	Giving water	11.7	1.8	

1163	<u>Table 3</u>

Behaviou	ral Categories	<b>F1</b> Proximal interaction and visual attention (PIVA)	F2 Distal interaction (DI)	<b>F3</b> Parental guidance (PG)
	Initiated by the service dog	-0.296	0.101	< 0.100
	Initiated by the child with ASD	0.84	0.161	-0.198
Child with ASD's contact with service dog	Initiated by the parents	0.23	-0.115	0.648
with service dog	Passive stroking	< 0.100	-0.114	-0.38
	Active stroking	0.789	-0.385	-0.126
	Attraction	0.472	0.475	-0.397
	Rejection	-0.345	<0.100	0.166
	Service dog's name	<0.100	0.802	0.16
Vocalisation of child with ASD	Neutral	0.592	0.187	-0.42
ASD	Command	0.148	0.921	<0.100
	Directed to the service dog	0.14	0.945	< 0.100
	Directed to the parents	0.732	-0.377	-0.2
	Encourage	< 0.100	-0.281	0.777
Vocalisation of parent	Curb	< 0.100	< 0.100	0.759
· · · · · · · · · · · · · · · · · · ·	Rectify	-0.257	0.211	0.587
	Attraction	-0.229	0.661	-0.113
	Rejection	-0.259	0.203	0.443
Child with ASD's gesture	Command	0.223	0.203	0.172
towards service dog	Others	-0.196	0.827	-0.206
	Attempt	0.362	-0.252	<0.100
	Contact	0.859	-0.341	-0.129
	0.5	< 0.100	0.238	0.601
Distance between child with ASD and service dog	1	-0.32	0.477	0.187
with hop and service dog	1.5	-0.387	< 0.100	< 0.100
	More	-0.813	< 0.100	-0.384
	Contact	< 0.100	-0.17	0.723
	0.5	0.234	-0.497	0.376
Distance between child with ASD and parent	1	< 0.100	-0.409	< 0.100
purche	1.5	0.158	< 0.100	-0.404
	More	-0.252	0.648	-0.46
	Service dog	0.843	0.332	0.209
a	Parents	0.575	-0.13	-0.436
Gaze orientation of child with ASD	Board games	-0.813	-0.274	< 0.100
	Service dog's accessories	-0.233	< 0.100	< 0.100
	Other	-0.638	-0.153	-0.252
	Gives the service dog a kibble	0.309	0.658	0.228
Care behaviour by child	Brushes the service dog	0.571	-0.484	-0.266
with ASD	Keeps it on a leash	0.207	-0.181	0.341
	Gives it water	0.307	0.121	0.15
Eigenvalue		7.679	7.265	5.028
Percentage of cumulate	d variance	19.7 %	38.3 %	51.2 %