

Assessment of genetic diversity of rice in registered cultivars and farmers' fields in Burkina Faso

Mariam Barro, K.A. Konate, I. Wonni, A.I. Kassankogno, François Sabot,

Laurence Albar, I. Somda, Gilles Béna, Alain Ghesquière, H. Kam, et al.

▶ To cite this version:

Mariam Barro, K.A. Konate, I. Wonni, A.I. Kassankogno, François Sabot, et al.. Assessment of genetic diversity of rice in registered cultivars and farmers' fields in Burkina Faso. Crops, 2021, 1 (3), pp.129-141. 10.3390/crops1030013 . hal-03413875

HAL Id: hal-03413875 https://hal.science/hal-03413875

Submitted on 17 Mar 2022

HAL is a multi-disciplinary open access archive for the deposit and dissemination of scientific research documents, whether they are published or not. The documents may come from teaching and research institutions in France or abroad, or from public or private research centers. L'archive ouverte pluridisciplinaire **HAL**, est destinée au dépôt et à la diffusion de documents scientifiques de niveau recherche, publiés ou non, émanant des établissements d'enseignement et de recherche français ou étrangers, des laboratoires publics ou privés.



Distributed under a Creative Commons Attribution 4.0 International License



Communication



Assessment of Genetic Diversity of Rice in Registered Cultivars and Farmers' Fields in Burkina Faso

Mariam Barro ^{1,2,3,*}, Kadougoudiou Abdourasmane Konate ¹, Issa Wonni ¹, Abalo Itolou Kassankogno ¹, François Sabot ⁴, Laurence Albar ³, Irénée Somda ², Gilles Béna ³, Alain Ghesquière ⁴, Honoré Kam ¹, Moussa Sié ¹, Philippe Cubry ^{4,†} and Charlotte Tollenaere ^{3,†}

- ¹ INERA, Institut de l'Environnement et de Recherches Agricoles du Burkina Faso, Station de Farako-Bâ, Bobo-Dioulasso BP 910, Burkina Faso; kadougoudiou@gmail.com (K.A.K.); wonniissa@gmail.com (I.W.); kassinera@yahoo.fr (A.I.K.); kamhonore@gmail.com (H.K.); moussa.sie14@gmail.com (M.S.)
- ² Institut du Développement rural, Laboratoire des Systèmes naturels, Agrosystèmes et Ingénierie de l'Environnement (SyNAIE), University Nazi Boni, Bobo-Dioulasso BP 910, Burkina Faso; ireneesomda@vahoo.fr
- ³ PHIM Plant Health Institute of Montpellier, University Montpellier, IRD, CIRAD, INRAE, Institut Agro, F-34394 Montpellier, France; laurence.albar@ird.fr (L.A.); gilles.bena@ird.fr (G.B.); charlotte.tollenaere@ird.fr (C.T.)
- DIADE, University Montpellier, CIRAD, IRD, F-34394 Montpellier, France; francois.sabot@ird.fr (F.S.); alain.ghesquiere@ird.fr (A.G.); philippe.cubry@ird.fr (P.C.)
- Correspondence: mariakinabarro@gmail.com
- + These authors contributed equally to this work.

Abstract: The genetic diversity of cultivated rice in farmers' fields remains understudied in West Africa despite the importance of rice for food security in this region. In this study, we genotyped rice samples from Burkina Faso using the C6AIR SNP (Single Nucleotide Polymorphism) array (IRRI), including 27 registered cultivars and 50 rice samples collected in rice fields from three geographical zones in western Burkina Faso. Most of the registered cultivars clustered with the *indica* genetic group, except seven assigned to *japonica* and one admix. All but one of the rice samples from farmers' fields belonged to the *indica* group. The other field sample, which unexpectedly clustered with the *Aus* genetic group, originated from a rainfed lowland site known to differ in terms of agronomic practices, and which revealed to be highly differentiated from the five other sites. Apart from this peculiar site, the rice grown in irrigated areas did not differ from rice sampled in rainfed lowlands. Finally, obtained genetic data confirmed the high frequency of one cultivar, in congruence with farmers' interviews. We argue on the importance to document and preserve the high agro-biodiversity observed in rice from Burkina Faso as a prerequisite to face the current challenges of growing rice demand and global change.

Keywords: rice; genetic diversity; Oryza sativa; SNP; Burkina Faso

1. Introduction

Crop genetic diversity is a component of agro-biodiversity, with high value for nutrition and adaptation to biotic and abiotic stresses [1], particularly in the context of global changes [2]. It contributes rendering farming systems more stable, robust and sustainable. On the other hand, the development, dissemination and adoption of improved cultivars is a pathway to increasing crop productivity and aligning this with market demands. A deep knowledge of registered cultivars at a genomic level, as well as crop genetic diversity actually grown locally, are important pieces of information to take into account for plant diversity management and crop improvement.

Rice is rapidly becoming a staple food in the African diet. In West Africa, the average annual production is 10.1 million tons (milled equivalent, 2009–2019 period, [3]), and the average annual growth of production (2009–2019) is higher than 10% [3]. However, it still



Citation: Barro, M.; Konate, K.A.; Wonni, I.; Kassankogno, A.I.; Sabot, F.; Albar, L.; Somda, I.; Béna, G.; Ghesquière, A.; Kam, H.; et al. Assessment of Genetic Diversity of Rice in Registered Cultivars and Farmers' Fields in Burkina Faso. *Crops* **2021**, *1*, 129–140. https:// doi.org/10.3390/crops1030013

Academic Editor: Qing-Yao Shu

Received: 21 September 2021 Accepted: 29 October 2021 Published: 3 November 2021

Publisher's Note: MDPI stays neutral with regard to jurisdictional claims in published maps and institutional affiliations.



Copyright: © 2021 by the authors. Licensee MDPI, Basel, Switzerland. This article is an open access article distributed under the terms and conditions of the Creative Commons Attribution (CC BY) license (https:// creativecommons.org/licenses/by/ 4.0/). does not meet the demand, with imports representing 46% of rice consumption on average annually over the 2009–2019 period [3]. Efforts have consequently been pursued to increase rice production in a sustainable manner in order to decrease the gap between production and consumption.

Two rice species are cultivated in West Africa: the African rice *Oryza glaberrima* Steud. and the Asian rice *Oryza sativa* L. The second of these is, nowadays, by far the most cultivated in West African farming fields, with *O. glaberrima* being restricted to small areas, grown in places that are unsuitable for *O. sativa* and maintained mainly for social reasons [4]. African rice is known for its resistance to biotic and abiotic stresses and was consequently included in *O. sativa* genetic improvement programs, led by AfricaRice (Africa Rice Center). This resulted to the creation of improved cultivars named NERICA (New Rice for Africa) and some of the cultivars named ARICA (Advanced Rice for Africa), both being groups of elite cultivars specifically adapted to rice production in Africa [5,6].

Research aimed at describing rice genetics in West Africa remain rare. The number of genetic markers used (less than 100; [7–9]) limited the impact of various studies, but two notable exceptions exist. First, Ndjiondjop et al. [6] used a panel of 27,560 SNPs (Single Nucleotide Polymorphisms) to characterize 330 rice genotypes widely used in Africa, including NERICA and ARICA cultivars, and found two highly differentiated genetic groups corresponding to the different rice growing systems: lowland (primarily *indica* and lowland NERICAs) and upland (*japonica* and upland NERICAs). Second, Diop et al. [10] analyzed a set of 280 samples (landraces from Casamance/Senegal and other cultivars from West Africa in general) by genotyping-by-sequencing (GBS). Analyzed samples belonged to four genetic subpopulations: *O. glaberrima*, *O. sativa japonica*, *O. sativa indica* Group 1 and *O. sativa indica* Group 2, with high genetic diversity within the majority group *O. sativa indica*.

Focusing on Burkina Faso in particular, research projects aiming to describe the genetic diversity from rice landraces began with a prospection all over the country by Moussa Sié in 1983–1984 [11,12]. Then, a new sampling was performed in 2008 by Honoré Kam in 59 villages from four regions in western Burkina Faso, including 47 *O. glaberrima* samples among the 330 collected accessions, with a characterization of agro-morphological diversity [13] and genetic diversity using 23 microsatellites markers [14]. As expected, considering that upland ecology is not very common in Burkina Faso, only 11 accessions were assigned to the *O. sativa japonica* genetic group; the *indica* group was, consequently, by far the most abundant and could be subdivided into three genetic groups [14].

Considering the recent rise in areas cultivated in rice in Burkina Faso (three-fold between 2006 and 2016, FAOSTAT), and the intensification of rice cultivation [15], it is likely that the genetic diversity of rice in the fields is rapidly evolving as well, requiring a more up to date picture of rice genetic diversity in this country to be obtained.

Among the four rice production systems existing in West Africa (rainfed upland, rainfed lowland, irrigated and mangrove swamps [16,17]), two are important in Burkina Faso. First, rainfed lowland rice represents the largest rice growing area in the country (67% between 1984 and 2009, [18]). Second, irrigated rice represents less than 30% of harvest areas (FAOSTAT), but constitutes more than half of the total paddy rice produced [18]. Rice is grown in Burkina Faso over all 13 regions, but most of the production comes from the Hauts Bassins, Centre-Est, Boucle du Mouhoun and Cascades regions [18,19].

Because rice genomics is important for agro-biodiversity characterization and the objective of rice self-sufficiency in a country with a fast-growing population [20], it is timely to provide an update on the genetic characterization of rice cultivars available, and rice actually cultivated, in Burkina Faso. To this purpose, we selected two sets of samples for genotyping: (1) a set of cultivars registered in Burkina Faso or West Africa, and (2) a set of samples from farmers' fields located in six study sites in western Burkina Faso. We addressed the following questions: (i) What is the genetic diversity of rice from Burkina Faso compared to worldwide rice diversity? (ii) What is the genetic diversity and differentiation of rice actually grown by the smallholder rice farmers in irrigated and rainfed lowland sites in western Burkina Faso? (iii) What is the correspondence between registered cultivars, genetic assignation of field samples and cultivars' names as known by the farmers?

2. Materials and Methods

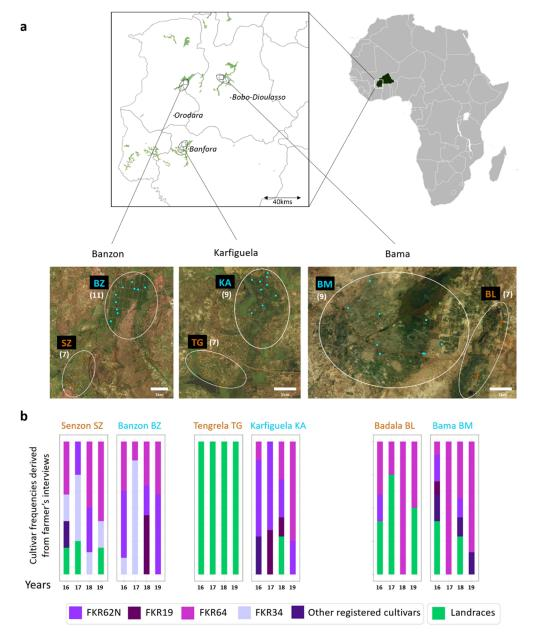
We selected 27 registered cultivars, including some already adopted by the farmers in Burkina Faso, and recent elite varieties from African breeding programs. The information related to each of them appears in Table 1.

Table 1. List of registered cultivars from INERA/Burkina Faso analyzed in this study.

Cultivar	Synonym	Origin	Introduction Date	Time to Maturity	Group	
FKR02	GAMBIAKA	Gambia	1970 145		indica	
FKR04	SINTANE DIOFOR	Senegal (Casamance)	1960 120		-	
FKR14	4418	Inde	1976	125	indica	
FKR16	4456	Inde	1976	120	indica	
FKR18	SC 27	Burkina Faso	1980	135	indica	
FKR21	ITA 257	IITA/Nigeria	1987	98	japonica	
FKR33	1195-5-2	Burkina Faso	1982	98	japonica	
FKR34	RP 1125-1526-2	Inde	1984	129	indica	
FKR42	IR64	IRRI/Philippines	1989	123	indica	
FKR45N	WAB880-1-38 NERICA 12	AfricaRice	1999	95	<i>japonica</i> (NERICA upland)	
FKR55	WAB450-I-BL-1-736-HB NERICA8	AfricaRice/INERA	-	75–95	<i>japonica</i> (NERICA upland)	
FKR56N	WSA 161-B-9-3 NERICA L-41	AfricaRice	1999	116	<i>indica</i> (NERICA, lowland)	
FKR59	WAB9984	AfricaRice	2009	90	japonica	
FKR60N	WAS122-IDSA-1 NERICA L-20	AfricaRice	1999	115	<i>Indica</i> (NERICA, lowland)	
FKR61	WAB C1 65	AfricaRice	2009	90	japonica	
FKR62N	WAS 122-IDSA-1 NERICA L-19	AfricaRice	1999	118	<i>Indica</i> (NERICA, lowland)	
FKR64	TS2	Taiwan DGPV/INERA	-	120	indica	
FKR66	WAT1046-B43	AfricaRice	2010	125	indica	
FKR70	IR 75-884-12-12	AfricaRice	2009	130	indica	
FKR74	WAB 2094-WAC2-TGR2-B ARICA1	AfricaRice/INERA	-	101	<i>indica</i> (ARICA lowland)	
FKR76	F6-36	DGPV/INERA	2012	90	indica	
FKR78	F6-41	DGPV/INERA	2012 97		indica	
FKR80	F6-49	DGPV/INERA			indica	
FKR84	ORYLUX 6	AfricaRice/INERA	-	100-105	indica	
NERICA4	WAB450-I-B-P-91-HB	AfricaRice/INERA	-	95–100	<i>japonica</i> (NERICA upland)	
SAHEL177	WAS 197-B-6-3-11	AfricaRice/Saint- Louis	-	122	indica	
SAHEL328	WAS 197-B-4-1-5	ISRA/AfricaRice	-	116	indica	

For each cultivar, we indicate the potential synonym (with usual name in bold), the country or organism of origin, the date of introduction in Burkina Faso, the time to maturity (in days) and the genetic group based on a priori knowledge. Most of the cultivars' names begin with 'FKR', which stands for 'Farako-Bâ Riz'. Further information (pedigrees and/or agro-morphological information) can be found in [21,22].

In addition, we took advantage of a sampling previously performed in six sites located in western Burkina Faso [23]. These six sites are located in three geographical zones (Bama, Banzon and Karfiguela, see Figure 1a), each zone comprising one irrigated area



and a neighboring rainfed lowland. The present study focused on 50 fields visited in 2018 (7–11 fields per site, 8.33 on average, see Table 2).

Figure 1. Information on the studied sites: geographic location, rice growing systems and rice cultivars grown according to interviewed farmers. (a) Map of the rice sampling locations: Up right: location of Burkina Faso in Africa (from https://upload.wikimedia.org/wikipedia/commons/d/d0/Location_map_of_Burkina_Faso_in_Africa.svg, accessed on 14 April 2021). Up left: location of the three studied geographic zones in western Burkina Faso, each comprising an irrigated perimeter (square) and neighboring rainfed site (triangle). The location of all rice fields and irrigated areas from the Burkina Faso land occupation database (https://www.ignfi.fr/fr/portfolio-item/occupation-desterres-burkina-fao/, accessed on 12 May 2021) appears in green on the map. Down: location of the studied fields within each of the three zones (Bama, Banzon and Karfiguela, satellite Google Earth images). Irrigated studied fields (BZ: Banzon; KA: Karfiguela; BM: Bama) are represented in blue, while fields in rainfed lowlands (SZ: Senzon; TG: Tengrela, BL: Badala) are in orange. The number of fields per site is indicated in brackets. (b) Frequency of rice cultivars, according to farmers' interviews, in the six study sites and the different years (2016–2019 dataset). Each plot corresponds to one site and each bar to a particular year, while the colors correspond to the rice cultivars cited by the farmers.

Geographical Zone	Site	Rice Production System	Latitude	Longitude	N Samples	Gene D	iversity
P	Badala (BL)	RL	11.368	-4.373	7	0.125	0.117
Bama	Bama (BM)	IR	11.390	-4.410	9		0.131
р	Senzon (SZ)	RL	11.288	-4.829	7	0.113	0.124
Banzon	Banzon (BZ)	IR	11.335	-4.796	11		0.108
Varfiquala	Tengrela (TG)	RL	10.648	-4.838	7	0.155	0.132
Karfiguela	Karfiguela (KA)	IR	10.678	-4.813	9		0.130
Average						0.131	0.124
Global					50	0.137	

Table 2. Obtained data for each of the six study sites: characteristics, GPS coordinates, number of analyzed samples and gene diversity.

Each sample corresponded to one rice leaf per field and was collected between September and December 2018. In 40 out of the 50 fields (80%), we interviewed the farmer and asked for the rice cultivar grown. We also performed farmers' interviews at the same sites in the two previous years (2016–2017) and the subsequent year (2019) [23]. A synthesis of obtained responses (annual frequencies of cultivars grown over the four-year period) are reported in Figure 1b and detailed information is available at https: //dataverse.ird.fr/dataset.xhtml?persistentId=doi:10.23708/8FDWIE (accessed on 22 April 2021). In every case, we obtained permission from the farmers to work in their fields, and the management of the entire project followed the guidelines of the Nagoya protocol regarding access and benefit sharing.

Wet lab work (both DNA extraction and SNP genotyping) was performed at the Genotyping Services Lab at the International Rice Research Institute (IRRI). DNA fingerprinting approach used the Illumina Infinium rice 6K chip (C6AIR) [24], a set of SNPs designed to characterize the diversity within *O. sativa* species. This chip has already been used in rice diversity studies, for example, to characterize rice samples from Bangladesh [25]. SNP genotyping data table was provided by the genotyping platform and used for subsequent analysis.

In order to place the rice diversity from Burkina Faso in the global context of Asian rice diversity, we downloaded the 29 mio SNP datasets from the 3K genome data available at https://snp-seek.irri.org/ (accessed on 31 March 2021). Obtained PLINK binary files were converted to VCF using PLINK software v1.9 [26], enabling the keep-allele-order option. SNPs' positions corresponding to the C6AIR were extracted from the VCF file using bcftools v1.9 [27], then imported within the R software v4.1.0 [28], as well as the genotyping table from accessions from Burkina Faso. Datasets from the chip genotyping and from the 3K genome data were merged prior to applying genomic filters. In order to keep best-quality SNPs, we applied the following filters SNPwise: less than 15% of missing data considering only the accessions from Burkina Faso, less than 10% missing data considering the whole dataset and an additional filter on heterozygosity, which removed positions with more than 45% heterozygosity. We ended up with a final dataset including 5247 SNPs.

We first conducted a Principal Component Analysis (PCA) using LEA3.1 R package [29]. Graphical display of obtained PCA (Figure 2) was made using ggplot2 R package v3.3.5 [30]. Datasets were converted to the genind format from the adegenet R package v2.1.3 [31] and analyzed both with adegenet and hierfstat R package v0.5-7 [32]. A Discriminant Analyses on Principal Components (DAPC) was performed, using the 3K diversity groups as reference, to assign accessions from Burkina Faso to these groups (Figure S1). We then focused our analysis on the accessions from this study (samples from Burkina Faso) and first computed a genetic tree within these samples (Figure 3). Genetic distances between the accessions were computed using the dist.gene function and the resulting Neighbor-Joining tree was computed using the ape R package v5.5 [33]. Graphical representation was made using the 'fan' option of the ggtree R package v3.1.2 [34]. A PCA was then computed considering only the field genotypes (with or without a peculiar accession, Figures 4 and S2) with the dudi.pca function of ade4 R

package v1.7-17 [35]. Finally, basic population genetics descriptive statistics (gene diversity and populations pairwise F_{ST}), considering different levels of hierarchy, were computed using hierfstat (Tables 2, 3 and S1).

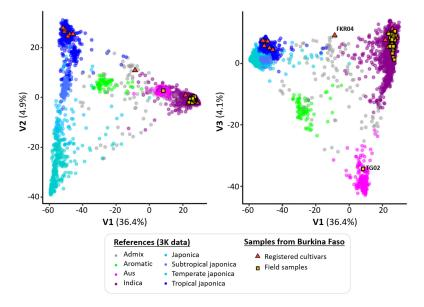


Figure 2. Principal Component Analysis (PCA) based on SNP data for the rice reference data for worldwide diversity (3K genomes) and this study's 77 samples from Burkina Faso. The reference samples represented as colored points according to the genetic group. The samples from Burkina Faso (this study) are shown: with registered cultivars represented with orange triangles and samples from farmers' fields with yellow squares. The left-hand side of the figure presents the first and second axes of the PCA, while the first and third axes are shown on the right. Among the 77 analyzed samples, two (the registered cultivar FKR04 and the landrace from Tengrela site TG02) were revealed as being very different from the rest of the samples, and they are labelled on the right-hand side of the figure.

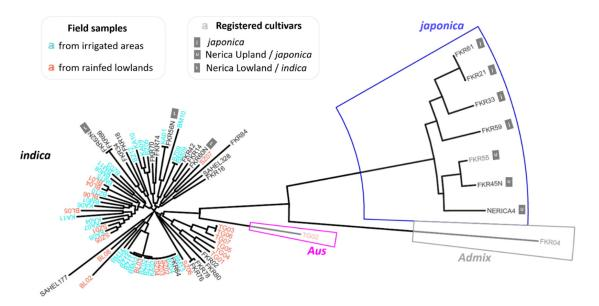


Figure 3. Unrooted Neighbor-Joining tree based on distances computed from SNP data for the 77 samples from Burkina Faso. Samples from farmers' fields begin with two letters reflecting the sampling site and appear in blue when sampled in irrigated areas (BZ: Banzon, KA: Karfiguela, BM: Bama) and in red/orange from rainfed lowlands (SZ: Senzon, TG: Tengrela, BL: Badala). On the other hand, registered cultivars appear in grey. Most of the samples (68/77 = 88.3%) are from *indica* genetic groups, surrounded in purple. The other genetic groups are indicated with colored shapes: blue for *japonica*, pink for *Aus* and grey for admix (same color scheme as in Figure 2).

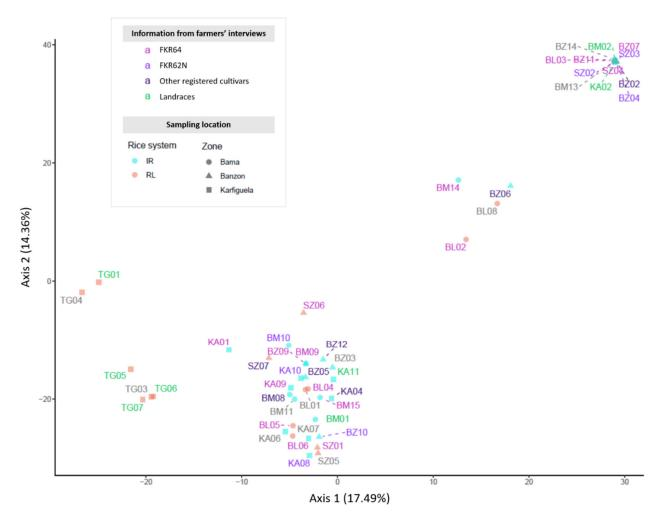


Figure 4. Principal Component Analysis (PCA) based on SNP data for the 49 samples from farmers' fields in Burkina Faso assigned to the genetic group *indica*. The color of the labels indicate the cultivar as named by the farmer during the interview. The labels are the field's identifier, with two letters reflecting the site: BL: Badala, BM: Bama, BZ: Banzon, KA: Karfiguela, SZ: Senzon TG: Tengrela. The aspect of the point indicates the sampling site: the shape corresponding to the geographical zone and the color reflecting the rice growing system.

Table 3. Pairwise F	_{ST} matrix	between tł	he six study sites.	
---------------------	----------------------	------------	---------------------	--

		Bama		Banzon		Karfiguela	
Geographical Zone	Study Site	Badala (BL)	Bama (BM)	Senzon (SZ)	Banzon (BZ)	Tengrela (TG)	Karfiguela (KA)
P	Badala (BL)	-					
Bama	Bama (BM)	0.0018	-				
P	Senzon (SZ)	0.0123	-0.0194	-			
Banzon	Banzon (BZ)	0.0563	-0.0129	-0.0194	-		
Varfinnala	Tengrela (TG)	0.2949	0.2531	0.2834	0.3288	-	
Karfiguela	Karfiguela (KA)	0.0310	0.0118	0.0408	0.1074	0.2615	-

3. Results

The PCA analysis including both this study's samples and the global reference of rice genomes (Figure 2), as well as the DAPC analysis (Figure S1), showed that the vast majority of the samples correspond to the *O. sativa indica* group. This result corresponds to the expectations, as none of the samples came from upland growing systems, where *japonica* are generally

found [6]. Moreover, Diop et al. [10] found that *indica* was the most widely cultivated type of lowland rice in West Africa, with very few of their samples revealed as *japonica*.

On the other hand, seven reference cultivars (FKR21, FKR33, FKR45N, FKR55, FKR59, FKR61, NERICA4) were attributed to the *japonica* group (Figures 2 and 3). These cultivars were known to be *japonica* or NERICA upland (Table 1, Figure 3) so that this result is congruent with expectations. The *japonica* group does not contain any of the analyzed samples from farmers' fields (Figures 2 and 3). We noticed that the NERICA cultivars, resulting from *O. sativa–O. glaberrima* crosses, do not cluster together, likely a consequence of the genotyping method. Indeed, the C6AIR SNP array [24] was designed to maximize within-species diversity for *O. sativa* and may not target the small parts of the NERICA genomes originating from *O. glaberrima*.

The cultivar FKR04, a cultivar introduced from Casamance (Senegal) in 1960 (Table 1) belonged to admix (Figures 2 and 3). Finally, one field sample, from the field labelled 'TG02', belonged to the *Aus* group (Figures 2 and 3). The *Aus* genetic group does not seem to be common in West Africa in general, as it does not appear in the two studies cited previously [6,10], whereas Sié et al. [12] reported the presence of two *Aus* rice samples in a previous sampling performed in Burkina Faso.

Global gene diversity estimated in the 27 registered cultivars from Burkina Faso was 0.282. It represented various genetic groups (*indica, japonica* and admix, Figure 2). Withingroup diversity was also apparent as we noticed the registered cultivars from Burkina Faso are not so closed from each other's within the *indica* and *japonica* diversity groups (Figure 2). Our results, however, show that the diversity used for the registered cultivars in Burkina Faso could still be enlarged by mobilizing more genetic diversity of the rice worldwide germplasm.

Global gene diversity estimated in the 50 analyzed field samples from Burkina Faso was 0.137, and within-site genetic diversity was the highest at the Tengrela site (0.132; Table 2). On the other hand, the Banzon irrigated site presented the lowest genetic diversity (0.108; Table 2). Tengrela was also involved in all of the highest pairwise genetic differentiation values (Table 3 and Table S1). The highest between site genetic differentiation was between the Tengrela rainfed lowland and Banzon irrigated perimeter sites ($F_{ST} = 0.328$ (0.311–0.347)). Such a specificity of the site of Tengrela, compared to the five other study sites, is likely related to social reasons. Indeed, it is congruent with the data obtained for farmers' interviews, showing that, in this site specifically, rice was mostly grown by women for self-consumption only, with low frequency of chemical fertilization but often the use of manure from household waste [23].

Tengrela was also the only site where a sample was attributed to a group other than *indica*, namely the *Aus* group (Figures 2 and S2). According to farmers' interviews [23], this was the only site among the six where only landraces were grown (no use of registered cultivars, Figure 1b). The farmer named the cultivar from the field TG02 (attributed to *Aus* group) 'Samperema', while other cultivars' names from this site included ETP, Bedankaki, Bandakadi/Debale and Tchombiais. These six samples from Tengrela, although assigned to the *indica* group, were, however, differentiated from the samples found in the five other sites (Figure 3, and see the point aspect in Figures 4 and S2). They likely derive from hybridization between the locally grown landrace belonging to the *Aus* diversity group and introduced *indica* varieties, as suggested by their affinity with TG02 in the PCA (Figure S2).

In terms of rice growing systems, we note that the samples from irrigated areas and rainfed lowlands (respectively in blue and orange in Figure 3) do not specifically differ from each other, with the exception of Tengrela village, as previously mentioned (sample names beginning with 'TG' in Figure 3). Rainfed lowlands considered as a whole (three sites) had a higher gene diversity (0.149) compared to irrigated areas (0.125). The genetic differentiation between all rainfed lowland fields and all the fields located in irrigated areas was estimated to be $F_{ST} = 0.030$ (0.027–0.034). This is likely due to the peculiarity of the Tengrela site, as we note that the F_{ST} obtained between rainfed lowlands and irrigated

areas from the geographic zones of Banzon and Bama did not differ from zero (Table 3 and Figure S2).

In the phylogenetic tree (Figure 3), as well as PCA analyses (Figures 4 and S2), we also note that many field samples (from five sites: Senzon, Banzon, Karfiguela, Badala, Bama) are identical to each other's and to the reference cultivar FKR64 (commonly named TS2 in Burkina Faso, see Table 1). This cultivar, originating from Taïwan (Table 1), was frequently mentioned by the farmers from all sites, except in the peculiar site of Tengrela (Figure 1b). Consequently, genetic data and farmers' responses were in agreement in that this rice cultivar was the most frequently grown in the vast majority of the studied sites from western Burkina Faso. However, Figures 4 and S2, which present the cultivar given names according to farmers' interviews as label color, show that at the field level, the genetic assignation of samples did not always correspond to a farmer's information. This likely reflects the dynamics of rice genetic diversity in a farmer's field and illustrates that the genetic pool is not fixed but is still evolving.

4. Conclusions

Understanding the present genetic diversity and distribution of crops is crucial for in situ agro-biodiversity conservation programs as well as for crop improvement, with the selection of parents with diverse genetic background.

Our results firstly offer a picture of rice genetic diversity in six sites, furthermore characterized in terms of agricultural practices and the levels of major diseases [23], representing irrigated areas and rainfed lowlands in western Burkina Faso. We confirmed that *indica* rice is by far the most frequently grown, but we also identified a sample from the Aus genetic group. We found no major differences between rice cultivated in lowlands vs irrigated areas, except for the lowland site of Tengrela (TG), where rice is grown traditionally (low input) by women using traditional landraces. We confirmed the predominance of one registered cultivar (registered as FKR64, and named TS2 by the farmers) in the five other sites. These results encourage further research to encompass rice agro-biodiversity actually grown in this country and in West Africa in general. To add to this perspective, we propose to include more registered varieties and to extend the geographic areas to cover all important rice production areas in Burkina Faso, including, for example, the Boucle du Mouhoun region that was shown to present the highest rice genetic diversity in a previous study [13]. In addition, it could be interesting to include rainfed upland rice, although this rice production system is minor in Burkina Faso (only 10% of the rice land area and 5% of national rice production [18]). Rice cultivated in upland fields likely includes japonica rice that was not found in the farmers' fields visited in this study but was represented in the set of registered cultivars, offering the farmers a diversity of rice cultivars adapted to various rice growing systems of the country. Finally, deciphering potential within-field rice genetic diversity is also an interesting research question for future work, which was not addressed in our study where only one plant sample from each field was analyzed.

We also documented the genetic diversity of 27 registered cultivars, including *indica*, *japonica* and NERICA. This may offer the perspective (not straightforward though) to try to design easy-to-use genetic markers (see [36] for markers discriminant for rice species) useful for quality control and seed certification. The apparent discrepancies observed here in Burkina Faso between genetic assignations and naming of the cultivars by the farmers illustrate the importance to strengthen these aspects. Combining the study of rice genetic diversity with human and social science in West Africa would be a way to understand further the rationale behind rice farmers' seed choice (see for example [37] in Benin). Such an integrative approach including breeders, geneticists and social scientists would deliver useful information to design suitable strategies for crop genetic diversity management.

Indeed, while genetic improvement is very important to increase yield and fight poverty and food insecurity [38], it is also critical to preserve agro-biodiversity and to include landraces, especially those preferred by farmers and consumers, in breeding programs and dissemination projects. Farmer rice cultivars in West Africa were shown to be tolerant of suboptimal conditions [39], illustrating the crucial role of crop genetic diversity for a robust food security system able to adapt to the dynamic nature of biotic and abiotic stresses, particularly with the current global changes.

Supplementary Materials: The following are available online at https://www.mdpi.com/article/10 .3390/crops1030013/s1, Figure S1: Discriminant Analyses on Principal Components (DAPC) based on SNP data for the rice reference data for worldwide diversity (3K genomes) and this study's 77 samples from Burkina Faso, Figure S2: Principal Component Analysis (PCA) based on SNP data for the 50 samples from farmers' fields in Burkina Faso. The color of the labels indicate the cultivar as named by the farmer during the interview. The labels are the field's identifier, with two letters reflecting the site: BL: Badala, BM: Bama, BZ: Banzon, KA: Karfiguela, SZ: Senzon TG: Tengrela. The aspect of the point indicates the sampling site: the shape corresponding to the geographical zone and the color reflecting the rice growing system, Table S1: Confidence interval on pairwise F_{ST} matrix between the six studied sites using 100 bootstrap. Above diagonal = upper limit, below diagonal = lower limit.

Author Contributions: I.W., K.A.K., A.G. and C.T. coordinated the project with advice from F.S. and L.A.; M.B., A.I.K., I.W. and C.T. coordinated the sampling in farmers' fields; M.B. and A.I.K. performed the sampling. I.S. and G.B. supervised the PhD work of M.B. with the help of I.W. and C.T.; A.I.K., I.W., H.K. and M.S. chose and prepared the registered cultivars. P.C., C.T. and M.B. analyzed the data. C.T. and P.C. wrote the manuscript and M.B., I.W., M.S., G.B., L.A. and F.S. edited previous versions of the manuscript. All authors have read and agreed to the published version of the manuscript.

Funding: This work was publicly funded by the CGIAR Research Program on Rice Agri-food Systems (RICE) and the ANR (the French National Research Agency) under «Investissements d'avenir» programme with the reference ANR-10-LABX-001-01 Labex Agro (RiPaBIOME project), coordinated by Agropolis Fondation under the frame of I-SITE MUSE (ANR-16-IDEX-006). The funders had no role in study design, data collection and analysis, decision to publish, or preparation of the manuscript.

Institutional Review Board Statement: Not applicable.

Informed Consent Statement: Not applicable.

Data Availability Statement: Field data are available on IRD platform DataSuds: https://dataverse. ird.fr/dataset.xhtml?persistentId=doi:10.23708/8FDWIE (accessed on 22 April 2021). Genotyping data and R script used to analyze the data and perform the figures are available on GitHub: https://github.com/Africrop/divrice_bf (accessed on 31 July 2021).

Acknowledgments: This work was performed thanks to the facilities of the 'International joint Laboratory LMI PathoBios: Observatory of plant pathogens in West Africa: biodiversity and biosafety' (www.pathobios.com, accessed on 30 October 2021; twitter.com/PathoBios). We are very grateful to Abdoul Kader Guigma, Sylvain Zougrana, Yacouba Kone, Edouard Kabore, Daouda Hema, Momouni Traoré and Roméo Dabire for their contributions to the fieldwork in Burkina Faso. We thank the rice farmers from Badala, Bama, Senzon, Banzon, Tengrela and Karfiguela for their kind collaboration. We are grateful to Siaka Bagoyogo for his help with registered cultivars, Martine Bangratz for testing some DNA extractions, and to Maria Ymber V. Reveche at IRRI Service Laboratories—Genotyping Services Lab (GSL) for her help in receiving the samples and genotyping. We thank Alexandre Soriano who inserted the data in the rice genome hub (https://rice-genome-hub.southgreen.fr/ (accessed on 30 October 2021)), and Eugénie Hebrard for helpful comments on an earlier version of the manuscript.

Conflicts of Interest: The authors declare no conflict of interest.

References

- Zimmerer, K.S.; de Haan, S.; Jones, A.D.; Creed-Kanashiro, H.; Tello, M.; Carrasco, M.; Meza, K.; Plasencia Amaya, F.; Cruz-Garcia, G.S.; Tubbeh, R.; et al. The biodiversity of food and agriculture (Agrobiodiversity) in the anthropocene: Research advances and conceptual framework. *Anthropocene* 2019, 25, 100192. [CrossRef]
- Pironon, S.; Etherington, T.R.; Borrell, J.S.; Kühn, N.; Macias-Fauria, M.; Ondo, I.; Tovar, C.; Wilkin, P.; Willis, K.J. Potential adaptive strategies for 29 sub-Saharan crops under future climate change. *Nat. Clim. Chang.* 2019, *9*, 758–763. [CrossRef]

- 3. Soullier, G.; Demont, M.; Arouna, A.; Lancon, F.; del Villar, P.M. The state of rice value chain upgrading in West Africa. *Glob. Food* Secur.-Agric. Policy Econ. Environ. 2020, 25, 100365. [CrossRef]
- Linares, O.F. African rice (*Oryza glaberrima*): History and future potential. *Proc. Natl. Acad. Sci. USA* 2002, 99, 16360. [CrossRef]
 [PubMed]
- 5. Sarla, N.; Swamy, B.P.M. Oryza glaberrima: A source for the improvement of Oryza sativa. Curr. Sci. 2005, 89, 955–963.
- Ndjiondjop, M.N.; Semagn, K.; Sow, M.; Manneh, B.; Gouda, A.C.; Kpeki, S.B.; Pegalepo, E.; Wambugu, P.; Sie, M.; Warburton, M.L. Assessment of Genetic Variation and Population Structure of Diverse Rice Genotypes Adapted to Lowland and Upland Ecologies in Africa Using SNPs. *Front. Plant Sci.* 2018, *9*, 446. [CrossRef] [PubMed]
- Chen, C.; He, W.; Nassirou, T.Y.; Nsabiyumva, A.; Dong, X.; Adedze, Y.M.N.; Jin, D. Molecular characterization and genetic diversity of different genotypes of *Oryza sativa* and *Oryza glaberrima*. *Electron. J. Biotechnol.* 2017, 30, 48–57. [CrossRef]
- Luther, Z.; Akromah, R.; Nyadanu, D.; Tokpah, D.; Page, Z.; Voor, V.; Kwaloe, A. Evaluation of genetic diversity in rice (*Oryza sativa* and *Oryza glaberrima*) germplasm from Liberia and Ghana using simple sequence repeat (SSR) markers. *Afr. J. Biotechnol.* 2017, *16*, 1990–1996.
- Yelome, O.I.; Audenaert, K.; Landschoot, S.; Dansi, A.; Vanhove, W.; Silue, D.; Van Damme, P.; Haesaert, G. Analysis of population structure and genetic diversity reveals gene flow and geographic patterns in cultivated rice (*O. sativa* and *O. glaberrima*) in West Africa. *Euphytica* 2018, 214, 215. [CrossRef]
- Diop, B.; Wang, D.R.; Drame, K.N.; Gracen, V.; Tongoona, P.; Dzidzienyo, D.; Nartey, E.; Greenberg, A.J.; Djiba, S.; Danquah, E.Y.; et al. Bridging old and new: Diversity and evaluation of high iron-associated stress response of rice cultivated in West Africa. *J. Exp. Bot.* 2020, *71*, 4188–4200. [CrossRef]
- 11. Sié, M.; Zongo, J.D.; Dona Dakouo, D. Prospection des cultivars traditionnels de riz du Burkina Faso. *Rev. CAMES Sci. Médecine* **1998**, *00*, 21–27.
- 12. Sié, M.; Ghesquière, A.; Miezan, K. Structure génétique des variétés traditionnelles de riz (*Oryza sp.*) du Burkina Faso. *Agron. Afr.* **1999**, *11*, 57–71.
- 13. Kam, H.; Ndjiondjop, M.; Sanou, J.; Sow, M.; Ouédraogo, I.; Laing, M. Diversity assessment and geographical variability of rice landraces collected from Burkina Faso. *Int. J. Dev. Sustain.* **2017**, *6*, 479–496.
- 14. Kam, H.; Ndjiondjop, M.; Laing, M.; Ahmadi, N. Molecular characterization and diversity analysis of Burkina Faso rice landraces using 23 microsatellite markers and establishment of a core collection. *Int. J. Curr. Res.* **2017**, *9*, 56222–56232.
- 15. Demont, M.; Ndour, M.; Zossou, E. Can local African rice be competitive? An analysis of quality-based competitiveness through experimental auctions. *Cah. Agric.* **2013**, *22*, 345–352. [CrossRef]
- Cotonou, B. Boosting Africa's Rice Sector: A Research for Development Strategy 2011–2020; AfricaRice: Bouaké, Cote D'Ivoire, 2011; p. 77.
- 17. Katic, P.G.; Namara, R.E.; Hope, L.; Owusu, E.; Fujii, H. Rice and irrigation in West Africa: Achieving food security with agricultural water management strategies. *Water Resour. Econ.* **2013**, *1*, 75–92. [CrossRef]
- 18. MAHRH—Ministère de l'Agriculture, de l'Hydraulique et des Ressources Halieutiques (Ministry of Agriculture, Hydraulics and Fisheries Resources in Burkina Faso). Burkina Faso National Rice Development Strategy (NRDS). 2011. Available online: https://riceforafrica.net/images/stories/PDF/burkina_faso_en.pdf (accessed on 30 October 2021).
- 19. DGPER—Direction Générale de la Promotion de l'Economie Rurale (General Direction for the Promotion of Rural Economy in Burkina Faso). Résultats Définitifs de la Campagne Agricole et de la Situation Alimentaire et Nutritionnelle 2009/2010. 2010. Available online: http://cns.bf/IMG/pdf/masa_rdepa_2009-2010.pdf (accessed on 30 October 2021).
- McCouch, S.; Wing, R.; Semon, M.; Venuprasad, R.; Atlin, G.; Sorrells, M.; Jannink, J. Making Rice Genomics Work for Africa. In *Realizing Africa's Rice Promise*; Wopereis, M., David Johnson, D., Ahmadi, N., Tollens, E., Jalloh, A., Eds.; CABI: Wallingford, UK, 2013; pp. 108–129.
- Semagn, K.; Ndjiondjop, M.N.; Cissoko, M. Microsatellites and agronomic traits for assessing genetic relationships among 18 New Rice for Africa (NERICA) varieties. *Afr. J. Biotechnol.* 2006, *5*, 800–810.
- Bocco, R.; Lorieux, M.; Seck, P.A.; Futakuchi, K.; Manneh, B.; Baimey, H.; Ndjiondjop, M.N. Agro-morphological characterization of a population of introgression lines derived from crosses between IR 64 (*Oryza sativa indica*) and TOG 5681 (*Oryza glaberrima*) for drought tolerance. *Plant Sci.* 2012, 183, 65–76. [CrossRef]
- Barro, M.; Kassankogno, A.I.; Wonni, I.; Sereme, D.; Somda, I.; Kaboré, K.H.; Bena, G.; Brugidou, C.; Tharreau, D.; Tollenaere, C. Spatiotemporal Survey of Multiple Rice Diseases in Irrigated Areas Compared to Rainfed Lowlands in the Western Burkina Faso. *Plant Dis.* 2021. [CrossRef]
- 24. Thomson, M.J. High-Throughput SNP Genotyping to Accelerate Crop Improvement. *Plant Breed. Biotechnol.* **2014**, *2*, 195–212. [CrossRef]
- Kretzschmar, T.; Mbanjo, E.G.N.; Magalit, G.A.; Dwiyanti, M.S.; Habib, M.A.; Diaz, M.G.; Hernandez, J.; Huelgas, Z.; Malabayabas, M.L.; Das, S.K.; et al. DNA fingerprinting at farm level maps rice biodiversity across Bangladesh and reveals regional varietal preferences. *Sci. Rep.* 2018, *8*, 14920. [CrossRef] [PubMed]
- 26. Chang, C.C.; Chow, C.C.; Tellier, L.C.A.M.; Vattikuti, S.; Purcell, S.M.; Lee, J.J. Second-generation PLINK: Rising to the challenge of larger and richer datasets. *GigaScience* 2015, *4*, 7. [CrossRef]
- 27. Danecek, P.; Bonfield, J.K.; Liddle, J.; Marshall, J.; Ohan, V.; Pollard, M.O.; Whitwham, A.; Keane, T.; McCarthy, S.A.; Davies, R.M.; et al. Twelve years of SAMtools and BCFtools. *GigaScience* **2021**, *10*, giab008. [CrossRef] [PubMed]

- 28. R Core Team. *R: A Language and Environment for Statistical Computing;* R Foundation for Statistical Computing: Vienna, Austria, 2018; Available online: www.r-project.org/about.html (accessed on 30 October 2021).
- 29. Gain, C.; François, O. LEA 3: Factor models in population genetics and ecological genomics with R. *Mol. Ecol. Resour.* 2021, 1–11. [CrossRef]
- Wickham, H. ggplot2: Elegant Graphics for Data Analysis; Springer: New York, NY, USA, 2016; ISBN 978-3-319-24277-4. Available online: https://ggplot2.tidyverse.org (accessed on 21 April 2021).
- 31. Jombart, T. adegenet: A R package for the multivariate analysis of genetic markers. Bioinformatics 2008, 24, 1403–1405. [CrossRef]
- 32. Goudet, J.; Jombart, T. Hierfstat: Estimation and Tests of Hierarchical F-Statistics. R Package Version 0.5-7. 2020. Available online: https://CRAN.R-project.org/package=hierfstat (accessed on 21 July 2021).
- 33. Paradis, E.; Schliep, K. ape 5.0: An environment for modern phylogenetics and evolutionary analyses in R. *Bioinformatics* **2019**, *35*, 526–528. [CrossRef] [PubMed]
- 34. Yu, G. Using ggtree to Visualize Data on Tree-Like Structures. Curr. Protoc. Bioinform. 2020, 69, e96. [CrossRef] [PubMed]
- 35. Dray, S.; Dufour, A.-B. The ade4 Package: Implementing the Duality Diagram for Ecologists. J. Stat. Softw. 2007, 22, 1–20. [CrossRef]
- Ndjiondjop, M.N.; Semagn, K.; Zhang, J.W.; Gouda, A.C.; Kpeki, S.B.; Goungoulou, A.; Wambugu, P.; Drame, K.N.; Bimpong, I.K.; Zhao, D.L. Development of species diagnostic SNP markers for quality control genotyping in four rice (*Oryza* L.) species. *Mol. Breed.* 2018, 38, 131. [CrossRef]
- 37. Loko, Y.L.E.; Ewedje, E.E.; Orobiyi, A.; Djedatin, G.; Toffa, J.; Gbemavo, C.D.S.J.; Tchakpa, C.; Gavoedo, D.; Sedah, P.; Sabot, F. On-farm management of rice diversity, varietal preference criteria, and farmers' perceptions of the African (*Oryza glaberrima* Steud.) versus Asian rice (*Oryza sativa* L.) in the Republic of Benin (West Africa): Implications for breeding and conservation. *Econ. Bot.* 2021, 75, 1–29. [CrossRef]
- Arouna, A.; Lokossou, J.C.; Wopereis, M.C.S.; Bruce-Oliver, S.; Roy-Macauley, H. Contribution of improved rice varieties to poverty reduction and food security in sub-Saharan Africa. *Glob. Food Secur.* 2017, 14, 54–60. [CrossRef]
- Mokuwa, A.; Nuijten, E.; Okry, F.; Teeken, B.; Maat, H.; Richards, P.; Struik, P.C. Robustness and Strategies of Adaptation among Farmer Varieties of African Rice (*Oryza glaberrima*) and Asian Rice (*Oryza sativa*) across West Africa. *PLoS ONE* 2013, *8*, e34801. [CrossRef]