

# Comparison of two superconducting phases induced by a magnetic field in UTe2

William Knafo, M. Nardone, M. Vališka, A. Zitouni, G. Lapertot, D. Aoki, G. Knebel, D. Braithwaite

## ▶ To cite this version:

William Knafo, M. Nardone, M. Vališka, A. Zitouni, G. Lapertot, et al.. Comparison of two superconducting phases induced by a magnetic field in UTe2. Communications Physics, 2021, 4 (1), pp.40. 10.1038/s42005-021-00545-z. hal-03404727

HAL Id: hal-03404727

https://hal.science/hal-03404727

Submitted on 26 Oct 2021

**HAL** is a multi-disciplinary open access archive for the deposit and dissemination of scientific research documents, whether they are published or not. The documents may come from teaching and research institutions in France or abroad, or from public or private research centers.

L'archive ouverte pluridisciplinaire **HAL**, est destinée au dépôt et à la diffusion de documents scientifiques de niveau recherche, publiés ou non, émanant des établissements d'enseignement et de recherche français ou étrangers, des laboratoires publics ou privés.

# Comparison of two superconducting phases induced by a magnetic field in UTe<sub>2</sub>

W. Knafo,<sup>1\*</sup> M. Nardone,<sup>1</sup> M. Vališka,<sup>2,3</sup> A. Zitouni,<sup>1</sup> G. Lapertot,<sup>2</sup> D. Aoki<sup>2,4</sup>, G. Knebel,<sup>2</sup> D. Braithwaite<sup>2</sup>

Laboratoire National des Champs Magnétiques Intenses, UPR 3228, CNRS-UPS-INSA-UGA, 143
 Avenue de Rangueil, 31400 Toulouse, France
 Univ. Grenoble Alpes, CEA, Grenoble INP, IRIG, PHELIQS, 38000, Grenoble, France.
 Charles Univ. Prague, Fac. Math. & Phys., Dept. Condensed Matter Phys., Ke Karlovu 5, CZ-12116 Prague 2, Czech Republic
 Institute for Materials Research, Tohoku University, Ibaraki 311-1313, Japan

#### **Abstract**

Superconductivity induced by a magnetic field near metamagnetism is a striking manifestation of magnetically-mediated superconducting pairing. After being observed in itinerant ferromagnets, this phenomenon was recently reported in the orthorhombic paramagnet UTe<sub>2</sub>. Here we explore the phase diagram of UTe<sub>2</sub> under two magnetic-field directions: the hard magnetization axis **b**, and a direction titled by  $\simeq 25\text{--}30\,^{\circ}$  from **b** in the (**b**,**c**) plane. Zero-resistivity measurements confirm that superconductivity is established beyond the metamagnetic field  $H_{\rm m}$  in the tilted-field direction. While superconductivity is locked exactly at fields either smaller (for **H** || **b**), or larger (for **H** tilted by  $\simeq 27\,^{\circ}$  from **b** to **c**), than  $H_{\rm m}$ , the variations of the Fermi-liquid coefficient in the electrical resistivity and of the residual resistivity are similar for the two field directions. The resemblance of the normal states for the two field directions puts constraints for theoretical models of superconductivity and implies that some subtle ingredients must be in play.

<sup>\*</sup> Corresponding author: william.knafo@lncmi.cnrs.fr

#### Introduction

Unconventional superconductivity is observed in an ever-growing number of correlated-electron systems [1], ranging from heavy-fermion [2,3], high-temperature cuprate [4], iron-based pnictide and chalcogenide [5], to the newly-discovered nickelate [6] and graphene-superlattice [7] families. New unusual superconducting phases continue to be discovered, such as those reported during the last two decades in the ferromagnets UGe2, URhGe, and UCoGe [8,9,10] with orthorhombic crystal structures. Instead of antiferromagnetic fluctuations, which are suspected to be the glue for superconductivity and to lead to a singlet order parameter in most heavy-fermion superconductors [3], ferromagnetic fluctuations were proposed to drive the pairing mechanism of these ferromagnets, where the strong exchange field suggests that a spin-triplet superconducting order parameter with equal-spin pairing may be realized [11]. Nuclear-magnetic-resonance (NMR) experiments brought microscopic support for such triplet state and they further highlighted the role of magnetic fluctuations [12,13]. In these three systems, a magnetic field also leads to a re-entrance or reinforcement of superconductivity, and magnetic-field-induced ferromagnetic fluctuations are suspected to directly control the pairing strength, which can be qualitatively understood as the enhancement of a strong-coupling superconducting parameter  $\lambda$  with field [11]. A S-shape in the temperature dependence of the superconducting critical field  $H_{c2}$  was observed in UGe<sub>2</sub> under pressure with a magnetic field along the easy magnetization axis a [14]. Reentrance or reinforcement of superconductivity occurs in the isostructural ferromagnets URhGe and UCoGe under a magnetic field applied along their hard magnetic axis b [15,16]. In URhGe, field-induced superconductivity coincides with a metamagnetic transition at  $\mu_0 H_m = 12 \text{ T}$ , where enhanced magnetic fluctuations [17,18] accompany a sudden rotation of the magnetic moments (from the initial easy direction c to the direction **b**) [15]. In this system, a Fermi-surface instability is observed at  $H_m$ , beyond which a polarized paramagnetic (PPM) regime is established [19,20,21]. In UCoGe, the situation is more subtle, since a metamagnetic transition occurs at a field  $\mu_0 H_m \simeq 50$  T much higher than that of  $\simeq 15$ T at which the reinforcement of superconductivity is observed [22].

Recently, superconductivity was found to develop in the paramagnetic heavy-fermion material UTe<sub>2</sub> at temperatures below  $T_{sc} = 1.6 \text{ K}$  [23,24]. This system crystallizes in an orthorhombic crystal structure with space group Immm (#71,  $D_{2h}^{25}$ ) and is characterized by an anisotropic magnetic susceptibility [see Figure 1(a)]. No sign of long-range magnetic order has been found down to the lowest temperatures (25 mK) [25]. For a magnetic field applied along the easy magnetic axis **a**, a large low-temperature magnetic susceptibility and a scaling plot of magnetization data were interpreted as the indication for a nearby ferromagnetic instability [23]. Following the observation of a large anisotropic upper critical field which exceeds the normal paramagnetic limitation for all field directions [23,24] and of a tiny change in the NMR Knight shift through  $T_{sc}$  [26], a spin-triplet nature of superconductivity has been proposed [23]. The possibility of chiral spin-triplet superconductivity was suggested from scanning tunneling microscopy [27] and Kerr-effect experiments [28]. However, while magnetic fluctuations were observed by NMR [29] and muon-spin relaxation measurements [25], evidence supporting their ferromagnetic nature is still lacking. Furthermore, the presence of antiferromagnetic fluctuations has been reported by inelastic neutron scattering [30].

In UTe<sub>2</sub> at temperatures  $T < T_{CEP} \simeq 7$  K, a magnetic field applied along the hard-magnetic axis **b** induces a first-order metamagnetic transition at  $\mu_0 H_m \approx 35$  T, which separates a low-field correlated paramagnetic (CPM) regime from a high-field PPM regime [31,32,33]. It is accompanied by sudden

jumps  $\Delta M \approx 0.3$ -0.6 μ<sub>B</sub>/U in the magnetization [31,33] and  $\Delta \rho \approx 100$  μΩ cm in the residual resistivity [32], and by a large enhancement of the effective mass at  $H_{\rm m}$  [31,32,34]. An empirical and almost universal relation 1 T  $\leftrightarrow$  1 K between  $H_{\rm m}$  and the temperature  $T_{\chi}^{max} \approx 35$  K at the maximum in the magnetic susceptibility [35] is observed, as for a large number of heavy-fermion paramagnets [36]. It indicates that the CPM regime delimited by  $H_{\rm m}$  and  $T_{\chi}^{max}$  is, within a first approximation, controlled by a single energy scale. For **H** || **b**, superconductivity is reinforced above 15 T and it abruptly disappears in the PPM regime above  $H_{\rm m}$  [33,37]. Calorimetric studies showed the appearance of a second superconducting phase, labeled by SC2, under pressure in zero magnetic field [38]. A boundary between SC2 and the ambient-pressure and low-field superconducting phase SC1 was observed from tunnel-diode-oscillator measurements under pressure and magnetic field **H** || **b** [39].

The extrapolation of this boundary for  $p \to 0$  suggests that the superconducting phase SC2 induced under pressure and the superconducting region induced by a magnetic field  $\mathbf{H} \parallel \mathbf{b}$  could be the same phase. In the following, we will label SC1 and SC2 the respective low-field and high-field superconducting regions for  $\mathbf{H} \parallel \mathbf{b}$ . However, to date there is no definitive experimental evidence of a magnetic-field-induced transition between SC1 and SC2 at ambient pressure. An alternative picture without phase transition between SC1 and SC2 cannot be excluded, since the upturn of  $H_{c2}$  could result from a tight balance between the orbital limitation and the increase of the coupling  $\lambda$  with field [37]. We further note that, at ambient pressure and zero magnetic field, a single superconducting transition was identified in [23,24,40] but two separated superconducting transitions were reported in [28,41].

Figure 1(b) presents a combination of low-temperature magnetic-field versus field-angle phase diagrams of UTe<sub>2</sub> obtained by Ran et al [33] and Knebel et al [37]. It summarizes the effect of magnetic fields applied in the  $(\mathbf{a},\mathbf{b})$  and  $(\mathbf{b},\mathbf{c})$  planes. A key property is that  $H_m$  is minimum for  $\mathbf{H} \parallel \mathbf{b}$ . It strongly increases when the field is tilted from **b** towards the easy magnetic axis **a**, and exceeds the maximum applied field (60 T) for  $\phi = (\mathbf{b}, \mathbf{a}) > 20^{\circ}$ . The increase of  $H_m$  is softer when the field is tilted from **b** towards **c**, where it could be followed up to angles  $\theta = (\mathbf{b}, \mathbf{c}) \approx 50^{\circ}$ . At small angles  $\phi$ and  $\theta$ , the field-reinforcement of superconductivity rapidly disappears. For the three field-directions **a**, **b**, and **c**, the low-temperature critical fields  $\mu_0 H_{c2,a} \approx 6$  T,  $\mu_0 H_{c2,c} \approx 10$  T, and  $\mu_0 H_{c2,b} \approx 15\text{-}20$  T (i.e., the extrapolated value of  $\mu_0 H_{c2,b}$  ignoring the field-reinforcement below 300 mK) delimiting the low-field superconducting phase SC1 are inversely-correlated with the low-temperature magnetic susceptibilities  $\chi_a > \chi_c > \chi_b$  (see Figure 1 and [23,31,35]). A similar inverse relation between the magnetic anisotropy and the anisotropy of  $H_{c2}$  was observed in many other heavy-fermion superconductors, such as URu<sub>2</sub>Si<sub>2</sub> [42,43], CeCoIn<sub>5</sub> [44,45], UCoGe and URhGe [11,46]. Spectacularly, a second field-induced superconducting phase was reported in UTe2 for a field tilted from **b** towards **c** by an angle  $20 < \theta < 40^{\circ}$  [33]. This phase, labeled here as SC-PPM, was observed only in the PPM regime, in fields higher than  $\mu_0 H_m \simeq 40\text{-}45 \text{ T}$  and up to more than 60 T [33].

In the present work, we focus on a study by electrical resistivity of the superconducting phases SC2 and SC-PPM induced in UTe<sub>2</sub> at ambient pressure, under a magnetic field applied either along **b**, or tilted by an angle  $\theta \simeq 27 \pm 5$  ° from **b** towards **c**. In the initial report of the SC-PPM phase, the electrical resistivity was not exactly zero, likely due to a phase issue in the pulsed-field measurement and to deviations from isothermal measurements resulting from the use of fastly-varying pulsed magnetic fields [33]. The almost isothermal conditions of our experiments using long-duration (rise = 70 ms, fall = 300 ms) magnetic-field pulses allow studying temperature-dependent effects in a high magnetic field. Our results show zero resistance in the SC-PPM phase, confirming its

superconducting nature. We extract the full magnetic-field-temperature phase diagrams of UTe<sub>2</sub> for  $\mathbf{H} \parallel \mathbf{b}$  and  $\mathbf{H}$  tilted by  $\theta \simeq 27$ ° from  $\mathbf{b}$  to  $\mathbf{c}$ . From a Fermi-liquid analysis we also determine the field dependence of the residual resistivity  $\rho_0$  and estimate the variation of the effective mass  $m^*$  [47]. These quantities show striking similarities for the two field-directions in contrast with the very different superconducting phase diagrams. In the discussion, elements resulting from experiments are summarized and confronted to the theoretical challenge to understand the nature of the field-induced superconducting phases in UTe<sub>2</sub>.

#### Results

#### Low-temperature and high-magnetic-field electrical resistivity

The magnetic-field variation of the electrical resistivity  $\rho$  of UTe<sub>2</sub> single crystals, measured with a current injected along the **a**-direction, is presented in Figure 2. Data obtained for the two magnetic field directions,  $\mathbf{H} \parallel \mathbf{b}$  and  $\mathbf{H}$  tilted by  $\theta = 27 \pm 5$ ° from  $\mathbf{b}$  in the ( $\mathbf{b}$ , $\mathbf{c}$ ) plane are shown in Figure 2(a-b) and Figure 2(c-d), respectively, for a large range of temperatures varying from 200 mK to 80 K. A comparison of field-upsweep and downsweep data (see Supplementary Note 1 and Supplementary Figures 1-6) shows almost no heating of the samples by eddy currents in the low-temperature data, which were obtained in long-duration pulsed magnetic fields. At temperatures from T = 2.2 K to  $T_{CEP} \approx 5$ -6 K, at which a critical end-point is observed in the data, and under magnetic fields  $\mathbf{H} \parallel \mathbf{b}$  (Figure 2(a)) and  $\mathbf{H}$  tilted by  $\theta = 27 \pm 5$ ° (Figure 2(c)), similar and sharp first-order step-like increases of  $\rho$  are observed at  $\mu_0 H_m$ , which equals 34 and 45 T for the two field directions, respectively. For both directions, when the temperature is increased above  $T_{CEP}$ , the sharp anomaly at  $H_m$  changes into a broad maximum, at a field also labeled  $H_m$ , which vanishes at temperatures higher than 30 K.

Figure 2(b) shows that, for  $\mathbf{H} \parallel \mathbf{b}$ , field-induced superconductivity develops just below  $H_m$ , with an onset at a maximal temperature of 1.2 K and a zero-resistivity reached below the maximal superconducting temperature  $T_{SC} \simeq 1$  K. In spite of a non-zero resistivity due to small out-of-phase contamination of the signal, this new set of data confirms, in magnetic fields extended up to 60 T, the two recent reports of field-reinforcement of superconductivity in UTe<sub>2</sub> for  $\mathbf{H} \parallel \mathbf{b}$  [33,37]. For  $\mathbf{H}$  tilted by  $\theta = 27 \pm 5$ ° from  $\mathbf{b}$  in the ( $\mathbf{b}$ , $\mathbf{c}$ ) plane, Figure 2(d) shows a zero-resistivity regime in fields higher than  $H_m$ . These data support the presence of a field-induced superconducting phase SC-PPM above  $H_m$  [33]. After an onset at a maximal temperature of 2 K, zero-resistivity is reached below the maximal superconducting temperature  $T_{SC} \simeq 1.5$  K, which is higher than the superconducting temperature reported for the field-induced phase for  $\mathbf{H} \parallel \mathbf{b}$ . The magnetic field at which the zero-resistivity superconducting phase SC-PPM develops is locked to the value  $\mu_0 H_m \simeq 45$  T observed for  $T > T_{SC}$ . Inside the CPM regime, the onset of the phase SC-PPM at  $\simeq 43$  T precedes the zero-resistivity-state reached beyond  $H_m$ . We also confirm that the low-field superconducting phase SC1 is well-separated from the field-induced phase SC-PPM. At the lowest temperature, the phase SC1 vanishes at a moderate critical field of  $\simeq 10$  T (see Figure 1b).

#### Temperature-magnetic field phase diagrams and quantum critical fluctuations

Figure 3(a) presents the magnetic-field-temperature phase diagram extracted here for UTe<sub>2</sub> in a field  $\mathbf{H} \parallel \mathbf{b}$ , in agreement with [37]. Although the field-induced transition between SC1 and SC2 was not observed so far at ambient pressure, the phase diagram suggests that two different superconducting regimes exist with a transition or crossover at  $\simeq 15$  T. The transition temperature  $T_{SC}$  of SC2 is maximal at a magnetic field just below  $\mu_0 H_m = 34$  T. SC2 is presumably driven by the magnetic fluctuations induced on approaching the metamagnetic transition. These fluctuations also control the enhancement of the Sommerfeld coefficient  $\gamma$  in the heat capacity [36] and of the coefficient A of the Fermi liquid  $T^2$  term of the electrical resistivity [32]. We confirm here that SC2 is strictly bounded by  $H_m$ , at which the magnetization was found to suddenly increase and above which a PPM regime is reached [31,33].

Figure 3(b) presents the magnetic field - temperature phase diagram extracted here for UTe<sub>2</sub> in a field  $\mathbf{H}$  tilted by  $\theta = 27 \pm 5$ ° from  $\mathbf{b}$  in the ( $\mathbf{b}$ , $\mathbf{c}$ ) plane. While the low-field superconducting phase SC1 vanishes at a critical field  $\mu_0 H_{c2} \simeq 10$  T,  $\mu_0 H_m$  reaches 45 T at low temperature for this field direction. When the temperature is increased, the behavior is similar to that reported for  $\mathbf{H} \parallel \mathbf{b}$ :  $H_m$  loses its first-order character at the temperature  $T_{CEP} \approx 5$ -6 K. It transforms into a cross-over at higher temperatures and finally disappears above 20-30 K. In agreement with the previously-published data [33], the superconducting phase SC-PPM is only observed in fields higher than  $H_m$ , and up to a superconducting critical field higher than 60 T at low temperature. A maximal field-induced superconducting temperature  $T_{SC} \approx 1.5$  K appears at a field close to  $H_m$ , emphasizing a direct link with the metamagnetic transition.

In many heavy-fermion magnets, a maximum of the effective mass is observed in the vicinity of a magnetic instability. It is commonly understood as resulting from the critical quantum magnetic fluctuations, coupled or not with a Fermi-surface instability [48]. Within a Fermi-liquid description, the electrical resistivity can be fitted by  $\rho(T) = \rho_0 + AT^2$ , and the A coefficient varies as the square of the effective mass  $m^*$ . A Fermi-liquid picture is generally valid within first approximation, and deviations from the empirical law  $A \propto m^{*2}$  can result from additional electronic effects, such as changes in carrier scattering, Fermi surface and band structure, field-induced cyclotron motion of the carriers, etc. (see for instance this work [49]). In heavy-fermion systems, m\* is mainly controlled by magnetic fluctuations related with the proximity of quantum magnetic instabilities. In several compounds, a non-Fermi-liquid deviation from this law is observed near quantum magnetic instabilities [50]. In other compounds, as  $CeRu_2Si_2$  [51],  $CeRh_2Si_2$  [52], and URhGe [20], a  $T^2$  law in  $\rho(T)$  was observed down the lowest accessible temperatures at the pressure and/or magnetic-field instabilities. Recently, Fermi-liquid behaviors, including  $T^2$  laws in the electrical resistivity, were reported at the quantum instabilities of UTe<sub>2</sub> under pressure [38] and magnetic field **H** || **b** [31,32,34]. In continuity with these studies, fits to the electrical-resistivity data of UTe2 were done here for all fields investigated in the temperature windows  $1.5 \le T \le 4.2 \text{ K}$  for  $\mathbf{H} \parallel \mathbf{b}$ , and  $2.2 \le T \le 4.2 \text{ K}$  for  $\mathbf{H}$ tilted by  $\theta = 27 \pm 5^{\circ}$  from **b** to **c** (see Supplementary Note 1 and Supplementary Figure 7). As shown in Figures 4(a-b), we find almost similar field-variations of A and  $\rho_0$  at  $H_m$  for the two field directions: while A increases by a factor  $\simeq 6$  and passes through a maximum,  $\rho_0$  undergoes a sharp step-like enhancement, jumping from 15 to 80  $\mu\Omega$ .cm. The field-variation of A reported here for  $\mathbf{H} \parallel \mathbf{b}$ , in good agreement with a previous report [32], indicates a sharp and strong enhancement of the magnetic fluctuations at  $H_m$ . For  $\mathbf{H} \parallel \mathbf{b}$ , a qualitatively similar enhancement of  $m^*$  at  $H_m$  was found by applying a Maxwell relation to magnetization data [31] and by direct heat-capacity measurements [34].

Small differences between the two field-directions are visible from plots of A and  $\rho_0$  versus  $H/H_m$  [Figures 4(c) and 4(d)]. While the variation of A through  $H_m$  is almost symmetric for  $\mathbf{H} \parallel \mathbf{b}$ , it is slightly asymmetric for  $\mathbf{H}$  tilted by  $\theta = 27 \pm 5$ ° from  $\mathbf{b}$ . For the tilted-field direction, A(H) is steeper for  $H < H_m$  and more gradual for  $H > H_m$ . As well, the decrease of  $\rho_0$  beyond  $H_m$  is more marked for  $\mathbf{H}$  tilted by  $\theta = 27 \pm 5$ ° from  $\mathbf{b}$ . Beyond these small differences, the main result here is the robust finding that the variations of A and  $\rho_0$  are similar for the two field directions. New high-field experiments on a unique sample, using a rotation probe, are now needed for a complete angular study of the Fermi-liquid behavior.

#### **Discussion**

The ultimate goal would be to provide a full microscopic description of the different superconducting phases and their pairing mechanisms in UTe<sub>2</sub>. We are still far from this objective, but the experimental data presented here, in complement to those from [33], offer a broad set of constraints for theories. The role of magnetic fluctuations for superconductivity is indicated by the maximum critical temperature of the reentrant phases observed very near to  $H_m$  for both field directions. A striking feature of the phase diagrams presented in Figures 3(a-b) is that the superconducting phases SC2 for  $\mathbf{H} \parallel \mathbf{b}$  and SC-PPM in a field  $\mathbf{H}$  tilted by  $\theta = 27 \pm 5$ ° from  $\mathbf{b}$  towards  $\mathbf{c}$  are bounded by the metamagnetic field  $H_m$ , with a substantial difference that the phase SC2 is pinned inside the CPM regime and it does not survive in the PPM regime while, inversely, the phase SC-PPM is pinned inside the PPM regime and does not develop in the CPM regime. A natural explanation would be that the pairing mechanism changes drastically on crossing the first-order line  $H_m$ , at which one would expect a difference in the nature of the critical magnetic fluctuations in the CPM and PPM regimes. This difference would change substantially for the two field-directions  $\mathbf{H} \parallel \mathbf{b}$  and  $\mathbf{H}$  tilted by 27° from  $\mathbf{b}$ .

A rough estimation of the field-dependence of the pairing strength can be obtained from the Fermiliquid analysis done above. A maximum of the quadratic coefficient A at  $H_m$  indicates an increase of the effective mass  $m^*$ , presumably controlled by critical magnetic fluctuations. In the case of URhGe, A is maximum at  $H_m$  [17], where critical magnetic fluctuations were evidenced by NMR [18]. A similar symmetrical enhancement of A is observed in many heavy-fermion systems at  $H_m$ , where drastic changes of magnetic fluctuations and Fermi surfaces were found [53,54]. In URhGe under pressure [55], or in a magnetic field tilted away from **b** [18],  $H_m$  increases and the maxima of  $T_{sc}$  and of the magnetic fluctuations remain glued to  $H_m$ . This suggests that field-reentrant superconductivity is induced by enhanced critical magnetic fluctuations at  $H_m$ . In a simple picture, the superconducting pairing strength  $\lambda$  increases as the effective mass  $m^*$  in the proximity of  $H_m$  [56,57]. In UTe<sub>2</sub>, the fact that the enhancement of A is almost symmetric around  $H_m$  is puzzling with respect to the abrupt suppression of superconductivity for  $\mathbf{H} \parallel \mathbf{b}$ , and its abrupt appearance for  $\mathbf{H}$  tilted by  $\theta = 27 \pm 5^{\circ}$ from **b** towards **c**. The abrupt disappearance/appearance of superconductivity at  $H_m$  could also result from a sudden change of the Fermi surface. A Fermi-surface reconstruction is compatible with the large and sudden variation of the residual resistivity  $\rho_0$  at  $H_m$  for the two field directions, but also with the sign changes in the thermo-electric power and Hall coefficient at  $H_m$  for  $\mathbf{H} \parallel \mathbf{b}$  [58]. However our results raise a serious hurdle to both these pictures since the field-driven enhancement of A is very similar for **H**  $\parallel$  **b** and **H** tilted by  $\theta = 27 \pm 5$  ° from **b** to **c**. If it is an intrinsic property, the asymmetry in the field-variation of A for H tilted by 27 ° could suggest that the magnetic fluctuations are slightly more intense above  $H_m$  for this field direction. However, this effect would be too small to explain the

differences between the phases SC2 and SC-PPM. The magnetization jumps at  $H_m$  are also very similar for  $\mathbf{H} \parallel \mathbf{b}$  and  $\mathbf{H}$  tilted by 27 ° [33]. Extra ingredients are, thus, needed to describe the field and angle domains of stability of these two field-induced superconducting phases.

Figures 5(a-c) presents views of the crystal structure of UTe<sub>2</sub> where the magnetic uranium ions can be seen to form a ladder structure [59]. We highlight the family of reticular (and cleaving) planes of Miller indices (0 1 1), which contain sets of ladders having the smallest inter-ladder U-U distance ( $d_3 = 4.89 \text{ Å}$ ). Interestingly, the direction **n** normal to these planes coincides, within the experimental uncertainty, with the field-direction along which the phase SC-PPM develops [33]. It lies in the (**b**,**c**) plane and has an angle  $\theta = 23.7 \text{ °}$  with **b**. Figure 5(d) presents a view of the Brillouin zone. It emphasizes that the direction **n** in real space is equivalent to the direction **k** = (0 1 1) in reciprocal space. Although the connection with the pairing mechanism remains unclear, this coincidence may not be accidental and may constitute a possible line of approach for future theories. Indeed, the field-induced superconducting phases SC2 and SC-PPM may be sensitive to fine details of the Fermi surface topology, in relation with high-symmetry directions. Further experimental studies, with a more accurate positioning of the samples (within misorientations  $\Delta\theta, \Delta\phi < 1 \text{ °}$ ), are now needed to test the robustness of the coincidence observed here.

In relation with the ladder structure, magnetic frustration has been invoked as a possible origin of the paramagnetic ground state in UTe<sub>2</sub> at zero field and ambient pressure, and a competition between ferromagnetic and antiferromagnetic configurations has been discussed [59,60]. Electronic-structure calculations pointed out that the ground state is sensitive to the Coulomb repulsion, and that the ferromagnetic and antiferromagnetic configurations are energetically-close [59]. The respective roles of ferromagnetic and antiferromagnetic fluctuations in UTe<sub>2</sub> may, thus, be important for the superconducting phases. While UTe<sub>2</sub> was first proposed to be nearly-ferromagnetic [23], the nature of the pressure-induced magnetic phase, initially reported in [38], was not determined so far. Several studies suggested that UTe2 is not a simple nearly-ferromagnet and may be close to an antiferromagnetic instability [41,61], which is supported by the observation of antiferromagnetic fluctuations [30]. At ambient pressure, the absence of metamagnetism in a magnetic field up to 55 T applied along the easy magnetic axis a [31,32] indicates that UTe<sub>2</sub> is at least not a conventional Ising paramagnet close to a ferromagnetic instability, unlike UGe<sub>2</sub> under pressure [62] and UCoAl at ambient pressure [63]. The negative Curie-Weiss temperatures extracted from the high-temperature magnetic susceptibility, for the three directions  $\mathbf{H} \parallel \mathbf{a}$ ,  $\mathbf{b}$ , and  $\mathbf{c}$  [see Figure 1(a)], indicate antiferromagnetic exchange interactions (see also [35]). A broad maximum at the temperature  $T_{\gamma}^{max}$ = 35 K in the magnetic susceptibility for  $\mathbf{H} \parallel \mathbf{b}$  is also compatible with the onset of antiferromagnetic fluctuations, as observed in several heavy-fermion paramagnets [36]. Low-temperature downward deviations of the magnetic susceptibility for H || a,c (in comparison with its high-temperature behavior) are observed in the log-log plot shown in Inset of Figure 1(a). These deviations confirm the formation of a heavy-fermion state below 50 K, which may coincide with the onset of antiferromagnetic fluctuations, possibly those observed by inelastic neutron scattering [30]. Interestingly, the high-temperature magnetic susceptibility for  $\mathbf{H} \parallel \mathbf{a}$  varies as  $1/T^{0.75}$  over more than one decade, from 20 to 300 K. However, further investigations are needed to understand this powerlaw behavior. Magnetic anisotropy, which drives the preferential direction of the magnetic fluctuations, is also suspected to play a significant role for superconductivity. The inverse relationship between the low-field magnetic anisotropy and the critical fields of the phase SC1 was emphasized in the introduction. The evolution of the magnetic anisotropy in a high magnetic field may also play a role for the stabilization of the field-induced superconducting phases.

The different superconducting regimes may correspond to different order parameters, with different sensitivities to a magnetic field. It has been generally assumed that all the superconducting phases in UTe<sub>2</sub> have a triplet order parameter, mainly because of high values of the superconducting upper critical field, a small decrease of the NMR Knight shift below  $T_{sc}$  [26] and a supposed proximity to ferromagnetism [23,24,59,64]. However, this still needs confirmation especially if, as pointed out above, antiferromagnetic fluctuations may play a much larger role than initially thought. The disappearance of superconducting phase SC2 as the PPM regime is entered for **H** || **b** could be related to the loss of magnetic fluctuations characteristic of the CPM regime. Thereafter, for **H** tilted by  $\theta$ = 27 ± 5 ° from **b** to **c**, the phase SC-PPM could be a natural candidate for triplet superconductivity with no paramagnetic limitation. However, two questions remain: why this phase appears only for such a specific angular range, possibly in relation with the previous symmetry considerations, and especially why this phase does not develop in fields smaller than  $H_{\rm m}$ ? Interestingly, other superconducting phases develop in UTe2 under pressure combined with a magnetic field applied along the easy axis a [61], and the resulting isobar magnetic-field-temperature phase diagrams have similar features than that reported for another compound with multiple superconducting phases, UPt<sub>3</sub> at ambient pressure [65].

A full understanding of the magnetic fluctuations and their feedback on the superconducting pairing undoubtedly requires the knowledge of the Fermi surface and electronic structure of UTe<sub>2</sub>. As mentioned above, calculated Fermi surfaces strongly depend on the Coulomb repulsion *U*: for large values of *U*, two-dimensional Fermi surfaces along **c** similar to that of ThTe<sub>2</sub> and corresponding to a localized *f*-electrons limit have been expected [59,60,66]. For quasi one-dimensional [67] or quasi two-dimensional [68,69] Fermi surfaces, Ginzburg-Landau theories, which neglect the role of magnetic fluctuations, also predict that the orbital limit could be suppressed for particular field directions. However, while angle-resolved-photo-emission-spectroscopy revealed a light low-dimensional band, they also showed the presence of a heavy three-dimensional band centered around the point Z of reciprocal space [70]. The observation of low-dimensional features in the bulk properties (for instance strongly-anisotropic electrical resistivity) are now needed to support a low-dimensional Fermi-surface model of superconductivity for UTe<sub>2</sub>.

Rich phase diagrams were obtained for UTe<sub>2</sub> under different field directions and pressures. Although the measurements presented here and in other works [33,37,38,39,41,61,71] start to bring a clear picture of the complex phase diagram of UTe<sub>2</sub>, which includes multiple superconducting and magnetic phases, we are still far from a deep understanding of its electronic properties. A target is now to perform microscopic studies to identify the nature of the magnetic fluctuations and their change through  $H_{\rm m}$ . In relation with these magnetic fluctuations, a challenge will be to identify the nearby long-range-ordered magnetic phases. The objective to characterize the Fermi surface in the different phases is also emphasized. Beyond the need for solid experimental findings, theoretical developments are needed to describe the superconducting pairing mechanism(s) and order parameter(s). This is a stiff challenge but the rare flurry of stunning phenomena observed in UTe<sub>2</sub> fully justifies such forthcoming efforts.

#### Methods

**Samples.** Single crystals of UTe<sub>2</sub> were prepared by the chemical vapor transport method with iodine as transport agent. Their structure and orientation was checked by single-crystal X-ray diffraction. A sharp bulk transition at  $T_{sc} = 1.6$  K was indicated from specific heat measurements, while zero-

resistivity at temperatures below  $T_{sc}$  was confirmed by zero-field AC resistivity measurements. Samples #5, #6 and #7, whose electrical-resistivity data are presented here, have similar residual-resistivity ratios  $\rho(300 \text{ K}) / \rho(2 \text{ K}) \simeq 25$  to those of samples #1, #2 and #3 studied previously [32,37], indicating similar sample qualities.

Pulsed-field experiments. Electrical-resistivity measurements were performed at the Laboratoire National des Champs Magnétiques Intenses (LNCMI) in Toulouse under long-duration pulsed magnetic fields, either up to 68 T (30 ms raise and 100 ms fall) and combined with an <sup>4</sup>He cryostat offering temperatures down to 1.4 K, or up to 58 T (55 ms rise and 300 ms fall) and combined by a home-developed dilution fridge made of a non-metallic mixing chamber offering temperatures down to 100 mK. A standard four-probe method with currents I || a, at a frequency of 20-70 kHz, and a digital lock-in detection were used. Resistivity data were normalized so that the maximal value, at a temperature of  $\approx 65$  K and at zero-field, reaches 450  $\mu\Omega$ ·cm (a different normalization lead to a maximum of 650 μΩ·cm in a previous work [32]). Normalization was made following absolute resistivity measurements on samples whose geometrical shape was known. The measurements in different field directions were done on different samples, and we cannot exclude that the small differences, as those seen in the variations of A and  $\rho_0$  extracted from a  $T^2$  law, have an extrinsic origin (they could result from a limit of reproducibility in our measurements). Concerning the tiltedfield direction, the choice for an angle  $\theta \simeq 27^{\circ}$  was made following the initial study made by Ran et al [33], where electrical-resistivity measurements indicated that the phase SC-PPM is centered at a tilt angle  $\theta \simeq 23.7$ °, while tunnel-diode-oscillator measurements showed that it is centered around  $\theta \simeq 33$  °.

**Data availability.** The data that support the findings of this study are available from the corresponding author on reasonable request.

#### Acknowledgments

We acknowledge A. Miyake, J. Béard, F. Hardy, J.-P. Brison, K. Ishida, Y. Tokunaga, Y. Yanase, and H. Harima for useful discussions.

This work at the LNCMI was supported by the "Programme Investissements d'Avenir" under the project ANR-11-IDEX-0002- 02 (reference ANR-10-LABX-0037-NEXT). We acknowledge the financial support of the Cross-Disciplinary Program on Instrumentation and Detection of CEA, the French Alternative Energies and Atomic Energy Commission, and KAKENHI (JP15H05882, JP15H05884, JP15K21732, JP16H04006, JP15H05745, JP19H00646).

### **Author contributions**

Samples were grown by G.L. in close collaboration with D.A. They were characterized in zero and low fields by G.L., M.V., D.B. and G.K. Samples measured in pulsed fields were prepared by M.V. Experiments in pulsed magnetic field were performed by W.K., M.N., and A.Z. Data were analyzed by W.K. The paper was written by W.K. and D.B., with contributions from all of the authors.

**Competing interests:** The authors declare no competing interests.

#### References

- 1. Stewart, G.R. Unconventional superconductivity, *Advances in Physics*, **66**, 75-196, (2017).
- 2. Flouquet, J., On the heavy-fermion road. *Prog. Low Temp. Phys.* 15, 139-281 (2005).
- 3. Pfleiderer, C., Superconducting phases of f-electron compounds. Rev. Mod. Phys. 81, 1551 (2009).
- 4. Keimer, B., Kivelson, S.A., Norman, M.R., Uchida, S., & Zaanen, From quantum matter to high-temperature superconductivity in copper oxides. J. *Nature* **518**, 179 (2015).
- 5. Johnston, D.C., The puzzle of high temperature superconductivity in layered iron pnictides and chalcogenides. *Adv. Phys.* **59**, 803 (2010).
- 6. Li, D., Lee, K., Wang, B. Y., Osada, M., Crossley, S., Lee, H. R., Cui, Y., Hikita, Y. & Hwang, H. Y. Superconductivity in an infinite-layer nickelate. *Nature* 572, 624 (2019).
- 7. Cao, Y., Fatemi, V., Fang, S., Watanabe, K., Taniguchi, T., Kaxiras, E. & Jarillo-Herrero, P. Unconventional superconductivity in magic-angle graphene superlattices. *Nature* 556, 43 (2018).
- 8. Saxena, S., Agarwal, P., Ahilan, K., Grosche, F., Haselwimmer, R., Steiner, M., Pugh, E., Walker, I., Julian, S., Monthoux, P., Lonzarich, G., Huxley, A., Sheikin, I., Braithwaite, D., & Flouquet, J. Superconductivity on the border of itinerant-electron ferromagnetism in UGe<sub>2</sub>. *Nature* **406**, 587 (2000).
- 9. Aoki, D., Huxley, A., Ressouche, E., Braithwaite, D., Flouquet, J., Brison, J.P., Lhotel, E., & Paulsen, C. Coexistence of superconductivity and ferromagnetism in URhGe. *Nature* **413**, 613 (2001).
- 10. Huy, N.T., Gasparini, A., de Nijs, D.E., Huang, Y., Klaasse, J.C.P., Gortenmulder, T., de Visser, A., Hamann, A., Görlach, T., & v. Löhneysen, H. Superconductivity on the Border of Weak Itinerant Ferromagnetism in UCoGe. *Phys. Rev. Lett.* **99**, 067006 (2007).
- 11. Aoki, D., Ishida, K., & Flouquet, J. Review of U-based Ferromagnetic Superconductors: Comparison between UGe<sub>2</sub>, URhGe, and UCoGe. *J. Phys. Soc. Jpn.* **88**, 022001 (2019).
- 12. Hattori, T., Karube, K., Ishida, K., Deguchi, K., Sato, N.K., & Yamamura, T. Relationship between Ferromagnetic Criticality and the Enhancement of Superconductivity Induced by Transverse Magnetic Fields in UCoGe. *J. Phys. Soc. Jpn.* **83**, 073708 (2014).
- 13. Manago, M., Kitagawa, S., Ishida, K., Deguchi, K., Sato, N.K., & Yamamura, T. Spin-triplet superconductivity in the paramagnetic UCoGe under pressure studied by <sup>59</sup>Co NMR. *Phys. Rev. B* **100**, 035203 (2019).
- 14. Sheikin, I., Huxley, A., Braithwaite, D., Brison, J.P., Watanabe, S., Miyake, K., & Flouquet, J. Anisotropy and pressure dependence of the upper critical field of the ferromagnetic superconductor UGe<sub>2</sub>. *Phys. Rev. B* **64**, 220503(R) (2001).

- 15. Lévy, F., Sheikin, I., Grenier, B., & Huxley, A.D. Magnetic Field-Induced Superconductivity in the Ferromagnet URhGe. *Science* **309**, 1343 (2005).
- 16. Aoki, D., Matsuda, T.D., Taufour, V., Hassinger, E., Knebel, G. & Flouquet, J. Extremely Large and Anisotropic Upper Critical Field and the Ferromagnetic Instability in UCoGe. *J. Phys. Soc. Jpn.* **78**, 113709 (2009).
- 17. Miyake, A., Aoki, D., & Flouquet, J. Field Re-entrant Superconductivity Induced by the Enhancement of Effective Mass in URhGe. *J. Phys. Soc. Jpn.* 77, 094709 (2008).
- 18. Tokunaga, Y., Aoki, D., Mayaffre, H., Krämer, S., Julien, M.-H., Berthier, C., Horvatic, M., Sakai, H., Kambe, S., & Araki, S. Reentrant Superconductivity Driven by Quantum Tricritical Fluctuations in URhGe: Evidence from <sup>59</sup>Co NMR in URh<sub>0.9</sub>Co<sub>0.1</sub>Ge. *Phys. Rev. Lett.* **114**, 216401 (2015).
- 19. Yelland, E.A., Barraclough, J.M., Wang, W., Kamenev, K.V., & Huxley, A.D. High-field superconductivity at an electronic topological transition in URhGe. *Nat. Phys.* **7**, 890 (2011).
- 20. Gourgout, A., Pourret, A., Knebel, G., Aoki, D., Seyfarth, G., & Flouquet, J. Collapse of Ferromagnetism and Fermi Surface Instability near Reentrant Superconductivity of URhGe. *Phys. Rev. Lett.* **117**, 046401 (2016).
- 21. Sherkunov, Y., Chubukov, A.V., & Betouras, J.J. Effects of Lifshitz Transitions in Ferromagnetic Superconductors: The Case of URhGe. *Phys. Rev. Lett.* **121**, 097001 (2018).
- 22. Knafo, W., Matsuda, T.D., Aoki, D., Hardy, F., Scheerer, G.W., Ballon, G., Nardone, M., Zitouni, A., Meingast, C., & Flouquet, J. High-field moment polarization in the ferromagnetic superconductor UCoGe. *Phys. Rev. B* **86**, 184416 (2012).
- 23. Ran, S., Eckberg, C., Ding, Q.-P., Furukawa, Y., Metz, T., Saha, S.R., Liu, I.-L., Zic, M., Kim, H., Paglione, J., & Butch, N.P. Nearly ferromagnetic spin-triplet superconductivity. *Science* **365**, 684 (2019).
- 24. Aoki, D., Nakamura, A., Honda, F., Li, D., Homma, Y., Shimizu, Y., Sato, Y.J., Knebel, G., Brison, J.-P., Pourret, A., Braithwaite, D., Lapertot, G., Niu, Q., Vališka, M., Harima, H., & Flouquet, J. Unconventional Superconductivity in Heavy Fermion UTe<sub>2</sub>. *J. Phys. Soc. Jpn.* **88**, 043702 (2019).
- 25. Sundar, S., Gheidi, S., Akintola, K., Côté, A.M., Dunsiger, S.R., Ran, S., Butch, N.P., Saha, S.R., Paglione, J., & Sonier, J.E. Coexistence of ferromagnetic fluctuations and superconductivity in the actinide superconductor UTe<sub>2</sub>. *Phys. Rev. B* **100**, 140502(R) (2019).
- 26. Nakamine, G., Kitagawa, S., Ishida, K., Tokunaga, Y., Sakai, H., Kambe, S., Nakamura, A., Shimizu, Y., Homma, Y., Li, D., Honda, F., & Aoki, D. Superconducting Properties of Heavy Fermion UTe<sub>2</sub> Revealed by <sup>125</sup>Te-nuclear Magnetic Resonance. *J. Phys. Soc. Jpn.* **88**, 113703 (2019).
- 27. Jiao, L., Howard, S., Ran, S., Wang, Z., Rodriguez, J.O., Sigrist, M., Wang, Z., Butch, N., & Madhavan, V. Chiral superconductivity in heavy-fermion metal UTe<sub>2</sub>. *Nature* **579**, 523 (2020).

- 28. Hayes, I. M., Wei, D.S., Metz, T., Zhang, J., Eo, Y. S., Ran, S., Saha, S.R., Collini, J., Butch, N.P., Agterberg, D.F., Kapitulnik, A., & Paglione, J. Weyl superconductivity in UTe<sub>2</sub>, arXiv:2002.02539.
- 29. Tokunaga, Y., Sakai, H., Kambe, S., Hattori, T., Higa, N., Nakamine, G., Kitagawa, S., Ishida, K., Nakamura, A., Shimizu, Y., Homma, Y., Li, D. X., Honda, F., & Aoki, D. <sup>125</sup>Te-NMR Study on a Single Crystal of Heavy Fermion Superconductor UTe<sub>2</sub>. *J. Phys. Soc. Jpn.* **88**, 073701 (2019).
- 30. Duan, C., Sasmal, K., Maple, M.B., Podlesnyak, A., Zhu, J.-X. Si, Q. & Dai, P. Incommensurate Spin Fluctuations in the Spin-triplet Superconductor Candidate UTe<sub>2</sub>, *Phys. Rev. Lett.* **125**, 237003 (2020).
- 31. Miyake, A., Shimizu, Y., Sato, Y.J., Li, D., Nakamura, A., Homma, Y., Honda, F., Flouquet, J., Tokunaga, M., & Aoki, D. Metamagnetic Transition in Heavy Fermion Superconductor UTe<sub>2</sub>. *J. Phys. Soc. Jpn.* **88**, 063706 (2019).
- 32. Knafo, W., Vališka, M., Braithwaite, D., Lapertot, G., Knebel, G., Pourret, A., Brison, J.-P., Flouquet, J., & Aoki, D. Magnetic-Field-Induced Phenomena in the Paramagnetic Superconductor UTe<sub>2</sub>. *J. Phys. Soc. Jpn.* **88**, 063705 (2019).
- 33. Ran, S., Liu, I.-L., Eo, Y.S., Campbell, D. J., Neves, P., Fuhrman, W.T., Saha, S.R., Eckberg, C., Kim, H., Paglione, J., Graf, D., Singleton, J., & Butch, N.P. Extreme magnetic field-boosted superconductivity. *Nature Physics* **15**, 1250–1254 (2019).
- 34. Imajo, S., Kohama, Y., Miyake, A., Dong, C., Tokunaga, M., Flouquet, J., Kindo, K., & Aoki, D. Thermodynamic Investigation of Metamagnetism in Pulsed High Magnetic Fields on Heavy Fermion Superconductor UTe<sub>2</sub>. *J. Phys. Soc. Jpn.* **88**, 083705 (2019).
- 35. Ikeda, S., Sakai, H., Aoki, D., Homma, Y., Yamamoto, E., Nakamura, A., Shiokawa, Y., Haga, Y., & Ōnuki, Y. Single Crystal Growth and Magnetic Properties of UTe<sub>2</sub>. *J. Phys. Soc. Jpn. [Suppl.]* **75**, 116 (2006).
- 36. Aoki, D., Knafo, W., & Sheikin, I. Heavy fermions in a high magnetic field. C. R. Phys. 14, 53 (2013).
- 37. Knebel, G., Knafo, W., Pourret, A., Niu, Q., Vališka, M., Braithwaite, D., Lapertot, G., Nardone, M., Zitouni, A., Mishra, S., Sheikin, I., Seyfarth, G., Brison, J.-P., Aoki, D., & Flouquet, J. Field-Reentrant Superconductivity Close to a Metamagnetic Transition in the Heavy-Fermion Superconductor UTe<sub>2</sub>. J. Phys. Soc. Jpn. **88**, 063707 (2019).
- 38. Braithwaite, D., Vališka, M., Knebel, G., Lapertot, G., Brison, J.-P., Pourret, A., Zhitomirsky, M.E., Flouquet, J., Honda, F., & Aoki, D. Multiple superconducting phases in a nearly ferromagnetic system. *Communications Physics* 2, 147 (2019).
- 39. Lin, W.-C., Campbell, D.J., Ran, S., Liu, I.-L., Kim, H., Nevidomskyy, A.H., Graf, D., Butch, N.P., & Paglione, J. Tuning magnetic confinement of spin-triplet superconductivity, *npj Quantum Materials* 5, 68 (2020).
- 40. Cairns, L.P., Stevens, C.R., O'Neill, C.D., & Huxley, A. Composition dependence of the superconducting properties of UTe<sub>2</sub>, *J. Phys.: Condens. Matter* **32**, 415602 (2020).

- 41. Thomas, S.M., Santos, F.B., Christensen, M.H., Asaba, T., Ronning, F., Thompson, J.D., Bauer, E.D., Fernandes, R.M., Fabbris, G., & Rosa, P.F.S. Evidence for a pressure-induced antiferromagnetic quantum critical point in intermediate valence UTe<sub>2</sub>. *Science Advances* 6, eabc8709 (2020).
- 42. Palstra, T.T., Menovsky, A.A., van den Berg, J., Dirkmaat, A.J., Kes, P.H., Nieuwenhuys, G.J., & Mydosh, J.A. Superconducting and Magnetic Transitions in the Heavy-Fermion System URu<sub>2</sub>Si<sub>2</sub>. *Phys. Rev. Lett.* **55**, 2727 (1985).
- 43. Bastien, G. Aoki, D., Lapertot, G., Brison, J.-P., Flouquet, J., & Knebel, G. Fermi-surface selective determination of the g-factor anisotropy in URu<sub>2</sub>Si<sub>2</sub>. *Phys. Rev. B* **99**, 165138 (2019).
- 44. Petrovic, C., Pagliuso, P.G., Hundley, M.F., Movshovich, R., Sarrao, J.L., Thompson, J.D., Fisk, Z., & Monthoux, P. Heavy-fermion superconductivity in CeCoIn<sub>5</sub> at 2.3 K. *J. Phys.: Condens. Matter* **13**, L337–L342 (2001).
- 45. Howald, L., Knebel, G., Aoki, D., Lapertot, G., & Brison, J.-P. The upper critical field of CeCoIn<sub>5</sub>. *New Journal of Physics* **13**, 113039 (2011).
- 46. Braithwaite, D., Aoki, D., Brison, J.-P., Flouquet, J., Knebel, G., Nakamura, A., & Pourret, A. Dimensionality Driven Enhancement of Ferromagnetic Superconductivity in URhGe. *Phys. Rev. Lett.* **120**, 037001 (2018).
- 47. Kadowaki, K., & Woods, S.B. Universal relationship of the resistivity and specific heat in heavy-Fermion compounds. *Solid State Commun.* 58, 507 (1986).
- 48. von Löhneysen, H., Rosch, A., Vojta, M., & Wölfle, P. Fermi-liquid instabilities at magnetic quantum phase transitions. *Rev. Mod. Phys.* **79**, 1015-1075 (2007).
- 49. Moriya, T., & Ueda, K., Spin fluctuations and high temperature superconductivity. *Adv. Phys.* **49**, 555-606 (2000).
- 50. Stewart, G.R. Non-Fermi-liquid behavior in d-and f-electron metals, *Rev. Mod. Phys.* **73**, 797-855 (2001).
- 51. Daou, R., Bergemann, C., & Julian, S.R. Continuous Evolution of the Fermi Surface of CeRu<sub>2</sub>Si<sub>2</sub> across the Metamagnetic Transition. *Phys. Rev. Lett.* **96**, 026401 (2006).
- 52. Knafo, W., Settai, R., Braithwaite, D., Kurahashi, S., Aoki, D., & Flouquet, J. Three-dimensional critical phase diagram of the Ising antiferromagnet CeRh<sub>2</sub>Si<sub>2</sub> under intense magnetic field and pressure, *Phys. Rev. B* **95**, 014411 (2017).
- 53. Raymond, S., Raoelison, D., Kambe, S., Regnault, L.P., Fak, B., Calemczuk, R., Flouquet, J., Haen, P., & Lejay, P. Magnetic instabilities in CeRu<sub>2</sub>Si<sub>2</sub> compounds. *Physica B* **259-261**, 48 (1999).
- 54. Flouquet, J., Haen, P., Raymond, S., Aoki, D., & Knebel, G. Itinerant metamagnetism of CeRu<sub>2</sub>Si<sub>2</sub>: bringing out the dead. Comparison with the new Sr<sub>3</sub>Ru<sub>2</sub>O<sub>7</sub> case. *Physica. B Condens. Matter* **319**, 251 (2002).

- 55. Miyake, A., Aoki, D., & Flouquet, J. Pressure Evolution of the Ferromagnetic and Field Reentrant Superconductivity in URhGe. *J. Phys. Soc. Jpn.* **78**, 063703 (2009).
- 56. Eliashberg, G. Interactions between electrons and lattice vibrations in a superconductor. *Soviet Phys. JETP-USSR* **11**, 696–702 (1960).
- 57. Bulaevskii, L.N., Dolgov, O.V., & Ptitsyn, M.O. Properties of strong-coupled superconductors. *Phys. Rev. B* **38**, 11290–11295 (1988).
- 58. Niu, Q., Knebel, G., Braithwaite, D., Aoki, D., Lapertot, G., Vališka, M., Seyfarth, G., Knafo, W., Helm, T., Brison, J.-P., Flouquet, J., & Pourret, A. Evidence of Fermi Surface Reconstruction at the Metamagnetic Transition of the Strongly Correlated Superconductor UTe<sub>2</sub>. *Physical Review Research* **2**, 033179 (2020).
- 59. Xu, Y., Sheng, Y., & Yang, Y.-f. Quasi-Two-Dimensional Fermi Surfaces and Unitary Spin-Triplet Pairing in the Heavy Fermion Superconductor UTe<sub>2</sub>. *Phys. Rev. Lett.* 123, 217002 (2019).
- 60. Ishizuka, J., Sumita, S., Daido, A., & Yanase, Y. Insulator-Metal Transition and Topological Superconductivity in UTe2 from a First-Principles Calculation. *Phys. Rev. Lett.* **123**, 217001 (2019).
- 61. Aoki, D., Honda, F., Knebel, G., Braithwaite, D., Nakamura, A., Li, D., Homma, Y., Shimizu, Y., Sato, Y.J., Brison, J.-P., & Flouquet, J. Multiple Superconducting Phases and Unusual Enhancement of the Upper Critical Field in UTe<sub>2</sub>. *J. Phys. Soc. Jpn.* 89, 053705 (2020).
- 62. Taufour, V., Aoki, D., Knebel, G., & Flouquet, J. Tricritical Point and Wing Structure in the Itinerant Ferromagnet UGe<sub>2</sub>. *Phys. Rev. Lett.* 105, 217201 (2010).
- 63. Aoki, D., Combier, T., Taufour, V., Matsuda, T.D., Knebel, G., Kotegawa, H., & Flouquet, J., Ferromagnetic Quantum Critical Endpoint in UCoAl. *J. Phys. Soc. Jpn.* **80**, 094711 (2011).
- 64. Metz, T., Bae, S., Ran, S., Liu, I-L., Eo, Y.S., Fuhrman, W.T., Agterberg, D.F., Anlage, S., Butch, N.P., & Paglione, J., Point-node gap structure of the spin-triplet superconductor UTe<sub>2</sub>. *Phys. Rev. B* **100**, 220504(R) (2019).
- 65. Hasselbach, K., Taillefer, L., & Flouquet, J. Critical point in the superconducting phase diagram of UPt<sub>3</sub>. *Phys. Rev. Lett.* **63**, 93 (1989).
- 66. Harima, H. How to Obtain Fermi Surfaces of UTe<sub>2</sub>. JPS Conf. Proc. 29, 011006 (2020).
- 67. Lebed, A.G., & Sepper, O. Quantum limit in a magnetic field for triplet superconductivity in a quasi-one-dimensional conductor. *Phys. Rev. B*, **90**, 024510 (2014).
- 68. Mineey, V. Reentrant Superconductivity in UTe<sub>2</sub>, JETP Letters 111, 715-719 (2020).
- 69. Lebed, A.G. Restoration of superconductivity in high magnetic fields in UTe<sub>2</sub>, *Mod. Phys. Lett.* B **34**, 2030007 (2020).
- 70. Miao, L., Liu, S., Xu, Y., Kotta, C., Kang, C.-J., Ran, S., Paglione, J., Kotliar, G., Butch, N.P., Denlinger, J.D., & Wray, L.A. Low Energy Band Structure and Symmetries of UTe<sub>2</sub> from Angle-Resolved Photoemission Spectroscopy. *Phys. Rev. Lett.* **124**, 076401 (2020).

71. Knebel, G., Kimata, M., Vališka, M., Honda, F., Li, D., Braithwaite, D., Lapertot, G., Knafo, W., Pourret, A., Sato, Y.J., Shimizu, Y., Kihara, T., Brison, J., Flouquet, J., & Aoki, D. Anisotropy of the Upper Critical Field in the Heavy-Fermion Superconductor UTe<sub>2</sub> under Pressure. *J. Phys. Soc. Jpn.* 89, 053707 (2020).

#### **Figures**

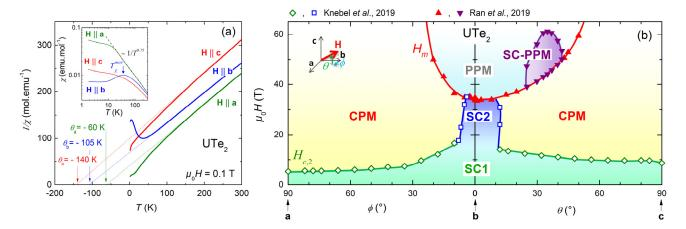


Figure 1. Magnetic susceptibility and phase diagram of UTe<sub>2</sub>. (a) Temperature-dependence of the inversed magnetic susceptibility  $1/\chi$  of UTe<sub>2</sub> in magnetic fields **H** applied along the three main crystallographic directions **a**, **b**, and **c**. Inset: Temperature-dependence of the magnetic susceptibility  $\chi$  for **H**  $\parallel$  **a**, **b**, and **c**, in a log-log scale. (b) Low-temperature magnetic-field versus angle phase diagram of UTe<sub>2</sub>, in fields applied along variable directions from **b** to **a** (angle  $\phi$ ) and from **b** to **c** (angle  $\theta$ ). Two low-temperature paramagnetic regimes and identified: correlated paramagnetism (CPM) and polarized paramagnetism (PPM). SC1 is the low-field superconducting phase, and SC2 and SC-PPM are the superconducting phases induced by magnetic fields **H** $\parallel$ **b** and **H** tilted by 27±5 ° from **b** in the (**b**,**c**) plane, respectively.  $H_{c,2}$  is the critical superconducting field and  $H_m$  is the metamagnetic field. Data from by Ran et al [33] and Knebel et al [37] were plotted in this Figure.

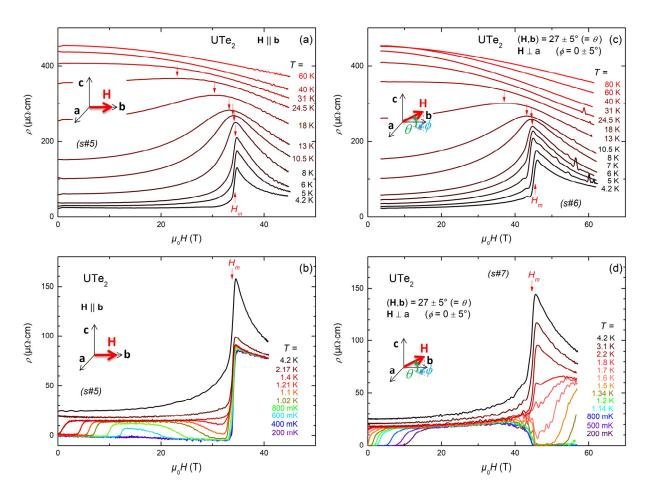


Figure 2. Electrical resistivity of UTe<sub>2</sub> versus magnetic field. (a) High-temperature and (b) low-temperature resistivity of UTe<sub>2</sub> in a magnetic field  $\mathbf{H}||\mathbf{b}|$ . (c) High-temperature and (d) low-temperature resistivity of UTe<sub>2</sub> in a magnetic field  $\mathbf{H}$  tilted by  $27\pm5$  ° from  $\mathbf{b}$  in the  $(\mathbf{b},\mathbf{c})$  plane.

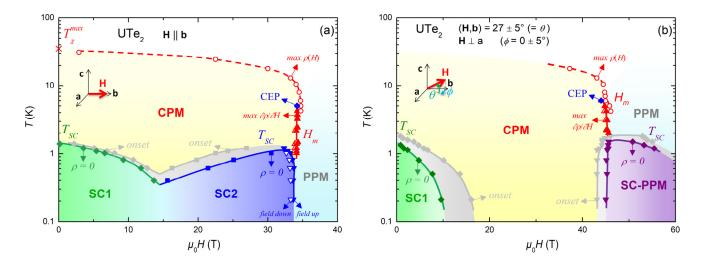


Figure 3. Magnetic phase diagrams of UTe<sub>2</sub>. (a) Magnetic-field-temperature phase diagram of UTe<sub>2</sub> in a magnetic field  $\mathbf{H} \parallel \mathbf{b}$ . (b) Magnetic-field-temperature phase diagram of UTe<sub>2</sub> in a magnetic field  $\mathbf{H}$  tilted by  $27\pm5$ ° from  $\mathbf{b}$  in the ( $\mathbf{b}$ , $\mathbf{c}$ ) plane. Two low-temperature paramagnetic regimes and identified: correlated paramagnetism (CPM) and polarized paramagnetism (PPM). SC1 is the low-field superconducting phase, and SC2 and SC-PPM are the superconducting phases induced by magnetic fields  $\mathbf{H} \parallel \mathbf{b}$  and  $\mathbf{H}$  tilted by  $27\pm5$ ° from  $\mathbf{b}$  in the ( $\mathbf{b}$ , $\mathbf{c}$ ) plane, respectively.fv  $T_{SC}$  is the critical superconducting temperature,  $T_{\chi}^{max}$  is the temperature at the maximum of the magnetic susceptibility, and  $H_m$  is the metamagnetic field. For the superconducting phases, colored points indicate the temperature at which zero-resistivity is reached and grey points indicate the temperature at the onset of the downwards deviation of the resistivity. CEP indicates the critical end-point of the first-order metamagnetic transition.

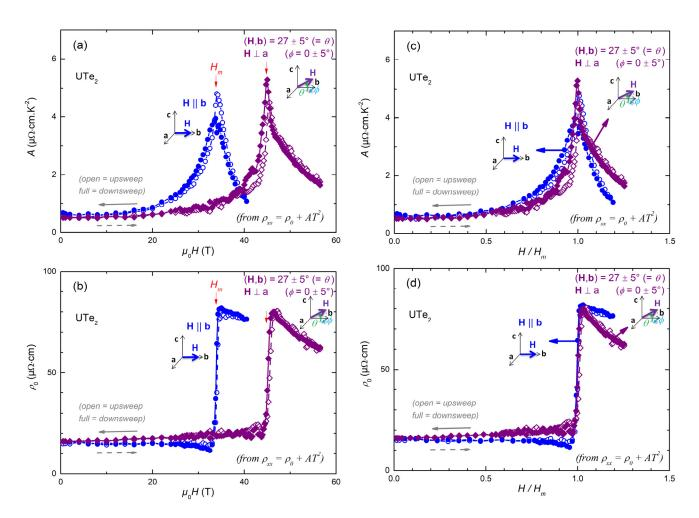


Figure 4. Quadratic coefficient A and residual resistivity of UTe<sub>2</sub>. (a) Magnetic-field variation of the quadratic coefficient A and (b) residual resistivity  $\rho_0$  extracted from Fermi-liquid fits to the electrical resistivity of UTe<sub>2</sub> in a magnetic field  $\mathbf{H}||\mathbf{b}|$  and in a magnetic field  $\mathbf{H}$  tilted by  $27\pm5$  ° from  $\mathbf{b}$  in the ( $\mathbf{b}$ , $\mathbf{c}$ ) plane. Plots of ( $\mathbf{c}$ ) A and ( $\mathbf{d}$ )  $\rho_0$  versus  $H/H_m$  for the two field-directions. Data are presented for both field-upsweeps and downsweeps. Details about the Fermi-liquid fits are given in Supplementary Note 1 and Supplementary Figure 7.

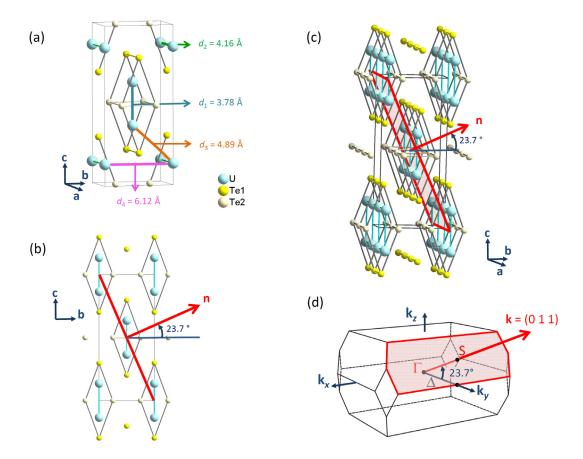


Figure 5. Crystal structure and Brillouin zone of UTe<sub>2</sub>. (a) Elementary unit cell and identification of the four smallest U-U distances, (b) projection of the lattice structure in the ( $\mathbf{b}$ , $\mathbf{c}$ ) plane, (c) crystal structure extended to several unit cells emphasizing the network of two-leg ladders, and (d) Brillouin zone of UTe<sub>2</sub>. The vector  $\mathbf{n}$  normal to a family of reticular (and cleaving) planes of Miller indices (0 1 1), with an angle  $\theta = (\mathbf{b}, \mathbf{n}) = 23.7$ °, is indicated. These reticular planes are characteristic of the ladder structure. In reciprocal space, the corresponding wavevector  $\mathbf{k} = (0\ 1\ 1)$ , expressed in relative lattice units, is perpendicular to two planes of the Brillouin zone boundary.

# **Supplementary Information**

# Comparison of two superconducting phases induced by a magnetic field in UTe<sub>2</sub>

W. Knafo,<sup>1\*</sup> M. Nardone,<sup>1</sup> M. Vališka,<sup>2,3</sup> A. Zitouni,<sup>1</sup> G. Lapertot,<sup>2</sup> D. Aoki<sup>2,4</sup>, G. Knebel,<sup>2</sup> D. Braithwaite<sup>2</sup>

<sup>&</sup>lt;sup>1</sup> Laboratoire National des Champs Magnétiques Intenses, UPR 3228, CNRS-UPS-INSA-UGA, 143
Avenue de Rangueil, 31400 Toulouse, France

<sup>2</sup> Univ. Grenoble Alpes, CEA, Grenoble INP, IRIG, Pheliqs, F-38000 Grenoble, France

<sup>3</sup> Charles Univ. Prague, Fac. Math. & Phys., Dept. Condensed Matter Phys., Ke Karlovu 5, CZ
12116 Prague 2, Czech Republic

<sup>4</sup> Institute for Materials Research, Tohoku University, Ibaraki 311-1313, Japan

<sup>\*</sup> Corresponding author: william.knafo@lncmi.cnrs.fr

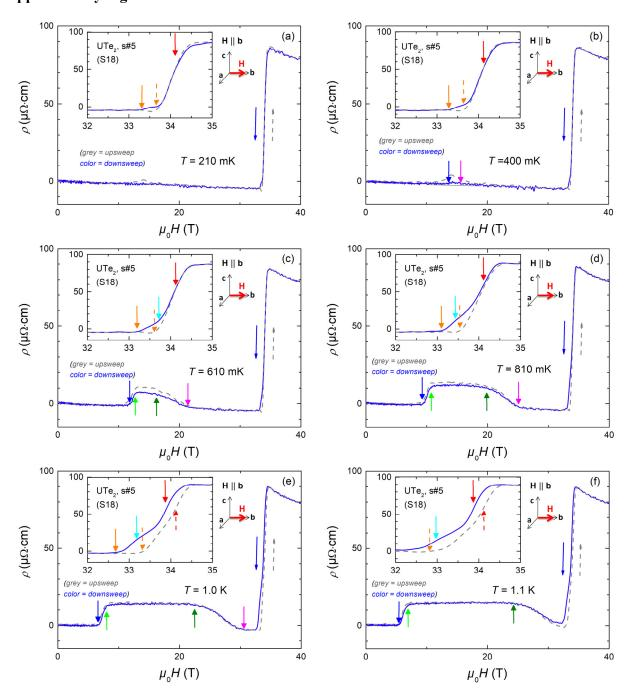
### **Supplementary Note 1**

In Supplementary Figures 1-4, we present complementary plots of the low-temperature resistivity data. In particular, a comparison of field-up and field-down data is shown, indicating almost negligible eddy current heating of the sample in the magnetic field pulses.

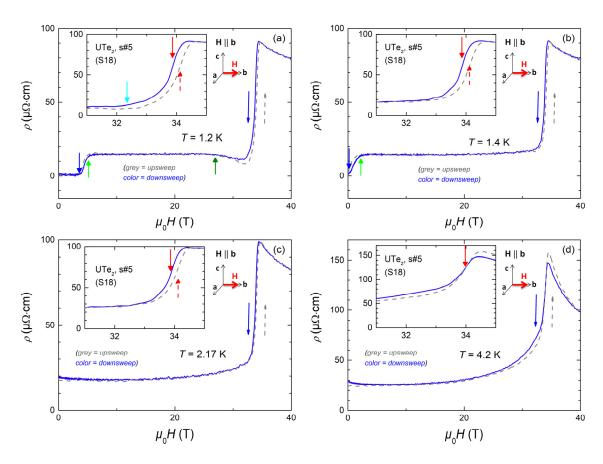
Supplementary Figure 5 (a) shows a zoom on the low-temperature resistivity of UTe<sub>2</sub> in a magnetic field  $\mathbf{H} || \mathbf{b}$  close to  $H_m$ . A small negative value of  $\rho$  is due to out-of-phase contamination in the resistive signal in high fields. At T=1 and 1.4 K, a hysteresis of field width  $\Delta H=0.25$  T is visible at the first-order transition field  $H_m$ , which reaches 33.9 and 34.15 T (minimum of slope of  $\rho$ ) for falling and rising fields, respectively. Supplementary Figure 5(b) shows that the hysteresis observed at  $H_m$  at T=1.8 and 2.2 K is lost at low temperatures once superconductivity develops. We do not understand the reason of this feature in our pulsed-field data. We note that a hysteresis, observed at temperatures down to 450 mK, was found to extend up to 35.5 T in a steady magnetic field by Niu *et al* [59]. No out-of-phase contamination is observed in this set of data.

Supplementary Figure 6 presents resistivity versus temperature plots in magnetic fields  $\mathbf{H} \parallel \mathbf{b}$  and  $\mathbf{H}$  tilted by  $27\pm5$ ° from  $\mathbf{b}$  in the  $(\mathbf{b},\mathbf{c})$  plane. In Supplementary Figure 7, the Fermi-liquid like fits to the electrical resistivity data are presented. These fits were used to extract the magnetic-field variations of the quadratic coefficient A and of the residual resistivity  $\rho_0$ .

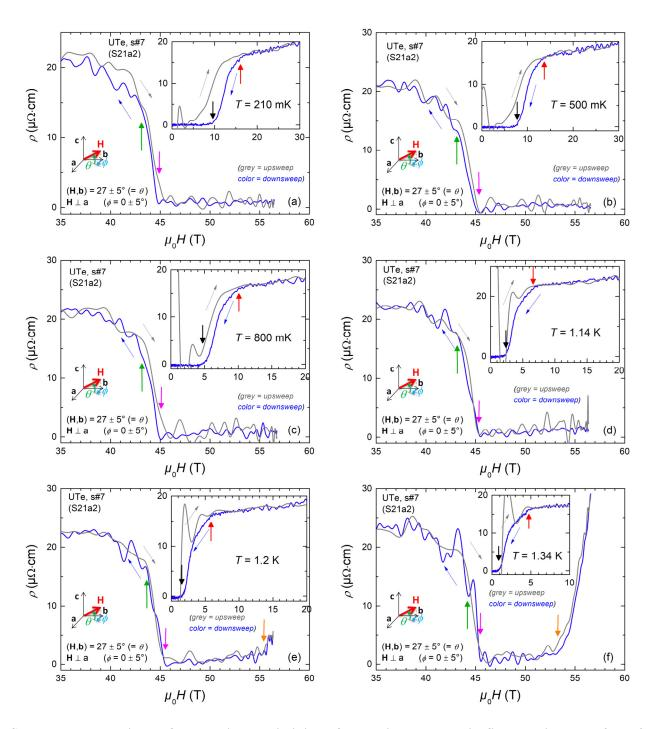
### **Supplementary Figures**



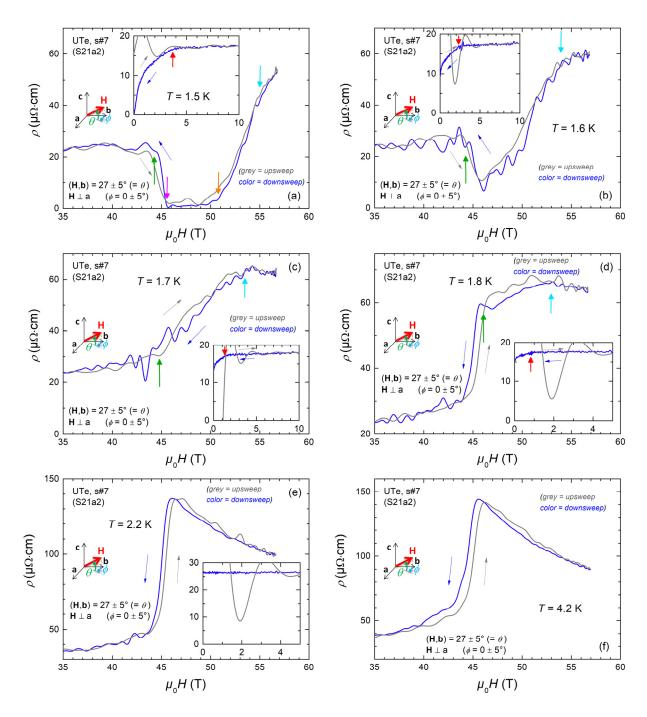
Supplementary Figure 1. Electrical resistivity of UTe<sub>2</sub> in a magnetic field  $H\|b$ . Comparison of field-up and field-down sweeps at temperatures from 210 mK to 1.1 K.



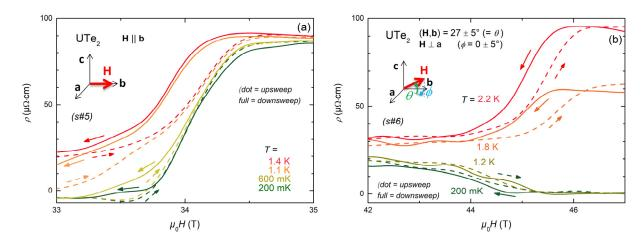
Supplementary Figure 2. Electrical resistivity of UTe<sub>2</sub> in a magnetic field H||b|. Comparison of field-up and field-down sweeps at temperatures from 1.2 K to 4.2 K.



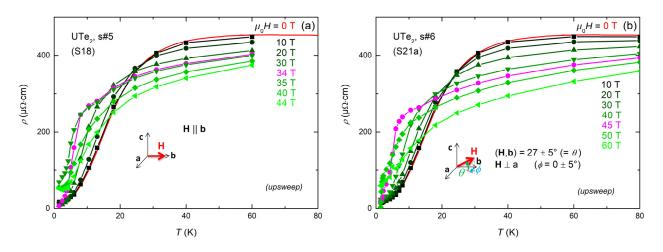
Supplementary Figure 3. Electrical resistivity of UTe<sub>2</sub> in a magnetic field H tilted by  $27\pm5$ ° from b in the (b,c) plane. Comparison of field-up and field-down sweeps at temperatures from 210 mK to 1.34 K.



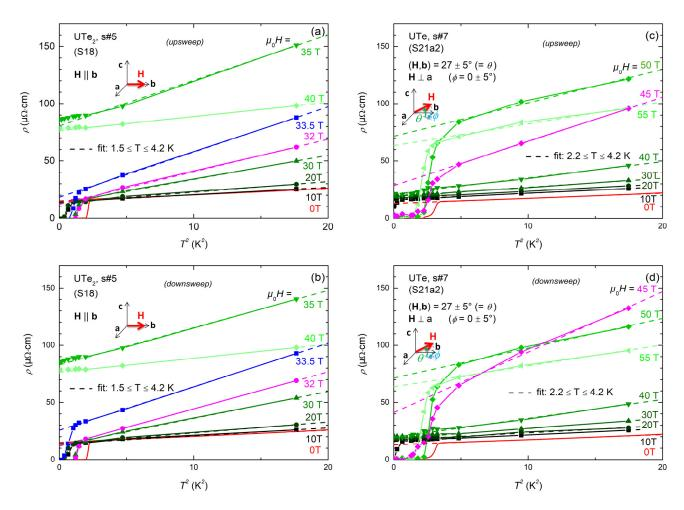
Supplementary Figure 4. Electrical resistivity of UTe<sub>2</sub> in a magnetic field H tilted by 27±5° from b in the (b,c) plane. Comparison of field-up and field-down sweeps at temperatures from 1.5 K to 4.2 K.



Supplementary Figure 5. Electrical resistivity of UTe<sub>2</sub> in the vicinity of the metamagnetic transition. (a) Low-temperature resistivity of UTe<sub>2</sub> in a magnetic field  $\mathbf{H} \parallel \mathbf{b}$ . (b) Low-temperature resistivity of UTe<sub>2</sub> in a magnetic field  $\mathbf{H}$  tilted by  $27\pm5$  ° from  $\mathbf{b}$  in the ( $\mathbf{b}$ , $\mathbf{c}$ ) plane.



Supplementary Figure 6. Electrical resistivity of UTe<sub>2</sub> versus temperature in magnetic fields H || b and H tilted by 27±5 ° from b in the (b,c) plane. Data are presented for field-up sweeps.



Supplementary Figure 7. Electrical resistivity of UTe<sub>2</sub> versus square of temperature and its  $T^2$  fits in magnetic fields H ||b and H tilted by  $27\pm5$ ° from b in the (b,c) plane. Data are presented for field-up and field-down sweeps.