

Cluster Observations of Energetic Electron Acceleration Within Earthward Reconnection Jet and Associated Magnetic Flux Rope

A. Vaivads, Yu. Khotyaintsev, A. Retinò, H. Fu, E. Kronberg, P. Daly

▶ To cite this version:

A. Vaivads, Yu. Khotyaintsev, A. Retinò, H. Fu, E. Kronberg, et al.. Cluster Observations of Energetic Electron Acceleration Within Earthward Reconnection Jet and Associated Magnetic Flux Rope. Journal of Geophysical Research Space Physics, 2021, 126 (8), 10.1029/2021JA029545. hal-03390211

HAL Id: hal-03390211 https://hal.science/hal-03390211

Submitted on 22 Nov 2021

HAL is a multi-disciplinary open access archive for the deposit and dissemination of scientific research documents, whether they are published or not. The documents may come from teaching and research institutions in France or abroad, or from public or private research centers. L'archive ouverte pluridisciplinaire **HAL**, est destinée au dépôt et à la diffusion de documents scientifiques de niveau recherche, publiés ou non, émanant des établissements d'enseignement et de recherche français ou étrangers, des laboratoires publics ou privés.

Cluster observations of energetic electron acceleration within earthward reconnection jet and associated magnetic flux rope

A. Vaivads¹, Yu. V. Khotyaintsev², A. Retinò³, H. S. Fu⁴, E. A. Kronberg⁵, P. W. Daly⁶

¹Space and Plasma Physics, School of Electrical Engineering and Computer Science, KTH Royal Institute

of Technology, Sweden ²Swedish Institute of Space Physics, Uppsala, Sweden ³Laboratoire de Physique des Plasmas LPP, Centre National de la Recherche Scientifique CNRS, France ⁴School of Space and Environment, Beihang University, Beijing, China ⁵Department of Earth and Environmental Sciences, University of Munich, Munich, Germany ⁶Max Planck Institute for Solar System Research, Göttingen, Germany

Key Points:

2

3

5

6

13

14	•	Detailed study of energetic electron acceleration in the braking region of earth-
15		ward propagating reconnection jet
16	•	Large electron acceleration in the magnetic flux pile-up region and in the turbu-
17		lent region containing a magnetic flux rope in front of the jet
18	•	The largest energetic electron fluxes are inside the flux rope, probably due to Fermi

acceleration process 19

Corresponding author: A.Vaivads, vaivads@kth.se

20 Abstract

We study acceleration of energetic electrons in an earthward plasma jet due to magnetic 21 reconnection in the Earth magnetotail for one case observed by Cluster. The case has 22 been selected due to the presence of high fluxes of energetic electrons, Cluster being in 23 the burst mode and Cluster separation being around 1000 km that is optimal for stud-24 ies of ion scale physics. We show that two characteristic acceleration mechanisms are op-25 erating during this event. First, significant acceleration is achieved inside the magnetic 26 flux pile-up of the jet, the acceleration mechanism being consistent with betatron accel-27 eration. Second, strong energetic electron acceleration occurs in magnetic flux rope like 28 structure forming in front of the magnetic flux pile-up region. Energetic electrons inside 29 the magnetic flux rope are accelerated predominantly in the field-aligned direction and 30 the acceleration can be due to Fermi acceleration in a contracting flux rope. 31

32 1 Introduction

High-speed jets created by the magnetic reconnection process are one of the ma-33 jor source regions of suprathermal/energetic electrons in astrophysical plasmas. The near-34 Earth space, particularly magnetotail, is an ideal place to make experimental observa-35 tions of the regions where those electrons are accelerated (Birn et al., 2012; Sitnov et al., 36 2019). Statistical studies have shown that highest electron fluxes are occurring closer to 37 the Earth where the magnetic field gets more dipolar(Åsnes et al., 2008; Luo et al., 2011). 38 According to observations and numerical simulations one of important driver of electron 39 energization is the reconnection process that allows electron acceleration both close to 40 the reconnection site as well as in the regions of outflow jets (Birn et al., 2012; Hoshino 41 et al., 2001; Imada et al., 2007). 42

One region of particular importance for the electron acceleration is the region where 43 earthward jets are braking against the dipolar field lines of near-Earth magnetosphere 44 (Khotyaintsev et al., 2011; Malykhin, Grigorenko, Kronberg, & Daly, 2018). Detailed 45 studies of selected events show that magnetic pile-up regions, also called dipolarization 46 fronts, forming in front of the reconnection jets can contain high fluxes of energetic elec-47 trons accelerated due to both betatron and Fermi acceleration mechanisms (Fu et al., 2011; 48 Birn et al., 2012; Fu et al., 2013). It has also been shown on an event-case basis that the 49 region where reconnection jets are braking against the dipolar field are associated with 50 high fluxes of energetic electrons (Vaivads et al., 2011; Malykhin, Grigorenko, Kronberg, 51 Koleva, et al., 2018). However, there are still open questions regarding which are the most 52 efficient acceleration processes and what is the relative contribution of the various pro-53 cesses. 54

Different studies have pointed out that magnetic islands or flux ropes can contribute 55 to the acceleration of electrons. Particularly, a recent study using ARTEMIS data from 56 tailward flows and comparisons with 2D PIC numerical simulations suggested that en-57 ergetic electrons are correlated to the center of the magnetic islands(Lu et al., 2020). Mag-58 netic flux ropes on much smaller scale associated with energetic electrons has been re-59 ported earlier also as seen by Cluster spacecraft (Retinò et al., 2008; Huang et al., 2012; 60 Chen et al., 2008). Detailed MMS observations within a magnetic fluc rope produced 61 by reconnection showed a difference in the acceleration on both sides of the island and 62 identified the betatron acceleration mechanism as the dominant player (Zhong et al., 2020). 63 Statistical studies of magnetic flux ropes have shown that only about one fourth of them 64 show increased fluxes of energetic electrons (Borg et al., 2012). Numerical simulations have 65 shown energetic electron production in kinetic scale flux ropes (Oka, Fujimoto, et al., 2010; 66 Oka, Phan, et al., 2010). The important role of ion-scales magnetic flux ropes for gen-67 eration of energetic electrons has been shown also in large-scale simulations (Zhou et al., 68 2018). 69

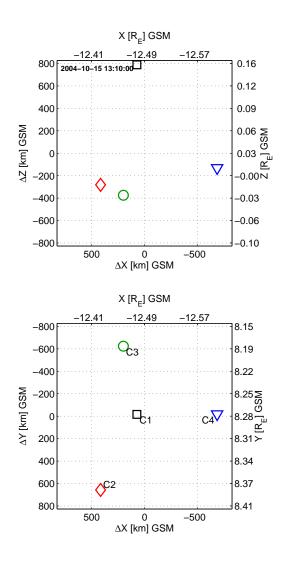


Figure 1. Cluster location and configuration in GSM reference frame.

The reconnection jet fronts can be one of the places of the magnetic island formation. Recent high resolution numerical simulations have shown the process of island formation in front of reconnection jets, however they could not study the energetic electron properties(Lapenta et al., 2015). The experimental observations of such island formation are scarce. In this paper we present a detailed study of a single event showing high fluxes of energetic electrons generated inside kinetic-scale magnetic flux rope in front of the reconnection jet and associated magnetic pile-up region.

77 **2** Observations

We have selected for deeper study one event of high suprathermal/energetic electron fluxes associated with the reconnection jet in the Earth's magnetotail based on several criteria: 1) Cluster is in the magnetotail, 2) the presence of strong energetic electron acceleration, 3) reconnection jet associated with a magnetic flux pile-up region, 4) Cluster separation is comparable to the ion scales allowing us to study microphysics of energetic electron acceleration, 5) Cluster is running in Burst Mode (high telemetry mode), providing the highest resolution data from both field and particle instruments. Based

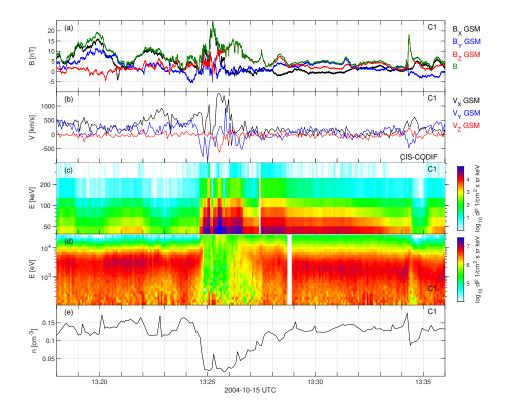


Figure 2. Event overview as seen by C1. (a) Magnetic field in GSM coordinates, (b) ion velocity as measured by the CIS-CODIF instrument, (c) energetic electron differential number flux, measured by RAPID, (d) electron differential number flux, measured by PEACE, (e) electron density measured by PEACE.

on these criteria we could identify several events. For the detailed study presented in this
 paper we select the event around 2004-10-15 13:26 UT.

⁸⁷ During the selected event Cluster is located close to the neutral sheet at [-12.5, 8.3, ⁸⁸ 0] $R_{\rm E}$ GSM, see Figure 1. The Cluster separation is ~1000 km which is comparable to ⁸⁹ a characteristic local ion scale, which is the gyroradius of 10 keV proton in 10 nT field ⁹⁰ ρ_i ~1400 km. Of particular importance for the paper will be that C4 is located most ⁹¹ tailward and C1 is located most northward.

We use measurements of magnetic field (FGM instrument), electric field (EFW), ions (CIS) and electrons (PEACE, RAPID) (Escoubet et al., 1997). During the event Cluster was in the Burst Mode (high-telemetry mode) allowing detailed and high-time resolution measurements of particles and fields. We identify the four Cluster spacecraft as C1, C2, C3 and C4.

Figure 2 shows the large-scale context of the event as seen by Cluster spacecraft 97 C1. During most of the event $|B_X|$ is close to zero or is small in comparison to its ex-98 pected lobe field value of ~ 20 nT, see Figure 2a. Thus C1 is located inside the plasma 99 sheet close to the neutral sheet. Similar argument applies to the other Cluster spacecraft 100 (not shown). The plasma sheet can be also identified by the presence of several keV hot 101 thermal electrons, see Figure 2d. Plasma ions show earthward flows throughout the in-102 terval, $V_X > 0$ in Figure 2b, being the highest in the beginning of the interval with the 103 peak reaching 1500 km/s at 13:25:30 UT. Around the peak of V_X we observe an increase 104

ESSOAr | https://doi.org/10.1002/essoar.10507069.1 | CC_BY_

in B_Z , and the region of increased B_z (flux pile-up region) continues for a few minutes 105 after the peak in velocity. Also, around the V_X peak we observe a significant density de-106 crease, Figure 2e. All these signatures are characteristic for earthward jets produced by 107 the reconnection tailward of the spacecraft. Figure 2c shows the energetic electron spec-108 trogram, by energetic we mean the electron energies are tens of times larger than the ther-109 mal energy of electrons. Very strong increase in energetic electron fluxes is seen in as-110 sociation with the ion jet and magnetic flux pile-up region. The magnetic flux pile-up 111 region and its associated energetic electron generation is the focus of this paper. 112

113 There is another smaller magnetic flux pile-up region during the second part of interval in Figure 2. There are ion flows with a localize peak of about 500 km/s around 114 13:34:30 UT and distinct magnetic flux pile-up associated to this peak. However, there 115 are no associated peak in energetic electron flux. It is interesting to note that the sec-116 ond pile-up region was included in a large statistical study (Fu et al., 2012) analyzing 117 energetic electron acceleration at the dipolarization fronts, while the first one is not. The 118 reason for this is that the second pile-up region has a very distinct and sharp front which 119 was used as a condition for event selection in previous studies (Fu et al., 2012). The first 120 pile-up region does not have such a front, but it is associated with strong energetic elec-121 tron acceleration. This indicates that many pile-up regions with strong energetic elec-122 tron generation may be missed by earlier studies of dipolarization fronts due to their com-123 plex front structure. We return in the discussion part to the possible reasons why sec-124 ond pile-up region does not show any signs of energetic electron generation. 125

Figure 3 shows detailed observations of the first magnetic flux pile-up region as seen 126 by all four Cluster spacecraft during a 3 min interval. Figure 3a shows the magnitude 127 of magnetic field. The low values of |B| indicate that spacecraft are inside the plasma 128 sheet close to the neutral sheet. Only during the short interval around 13:25:15 UT C1 129 is observing B larger than $20 \,\mathrm{nT}$ indicating that C1 enters into the lobe during that time 130 period. Figure 3b shows that all spacecraft observed magnetic flux pile-up, seen as in-131 crease in the B_Z . All spacecraft observe the entering into the pile-up region almost si-132 multaneously consistent with pile-up region passing spacecraft with high speed. How-133 ever, the exiting of the pile-up region takes much longer time and thus the boundary is 134 moving slowly, consistent with ion velocity in Figure 2. We can also see that C4 is the 135 first that sees the B_Z decrease after the passage of the pile-up region, This is consistent 136 with C4 being the most tailward spacecraft, see Figure 1. Figure 3c shows the sunward 137 velocities (X-component in ISR2 reference frame) estimated from $\mathbf{E} \times \mathbf{B}$ -drift and mea-138 sured by the ion spectrometer. The ISR2 reference frame is individual to each of the satel-139 lites, it is close to GSE but has X and Y components in the satellite spin plane. In gen-140 eral $\mathbf{E} \times \mathbf{B}$ velocities are higher than ion drift velocities, consistent with ion instrument 141 not being able to observe all thermal ions due to their high thermal energy which ex-142 ceeds the maximum energy which can be measured by the CODIF instrument. Figure 143 3d shows the velocity component in the dawn-dusk direction (ISR2 Y). Large flow in the 144 dawn direction can be seen before the magnetic pile-up. During the peak sunward ve-145 locity, there is no significant ISR2 Y-component of velocity. Figure 3e shows the ener-146 getic electrons flux observed by C4. There is a general increase of energetic electron flux 147 associated with the sunward flow seen both before and during the magnetic flux pile-up 148 region. However, the peak fluxes are very localized and there can be large change be-149 tween the measurements performed during the consecutive spacecraft spins (satellite spin 150 is 4 s). The last two panels Figure 3f,g show current and $\mathbf{j} \times \mathbf{B}$ force estimates based on 151 the multi-spacecraft curlometer technique. A significant positive j_Y can be seen in Fig-152 ure 3f during the first half of the interval, while the current gets week during the sec-153 ond half where the plasma velocity is small and B_Z dominates. Figure 3g shows the $\mathbf{j} \times \mathbf{B}$ 154 force acting on plasma. There is a significant positive $(\mathbf{j} \times \mathbf{B})_X$ during the first half of 155 the interval corresponding to the earthward jet. In the center of interval there is a sig-156 nificant negative $(\mathbf{j} \times \mathbf{B})_Z$ as the spacecraft constellation is slightly above the center of 157

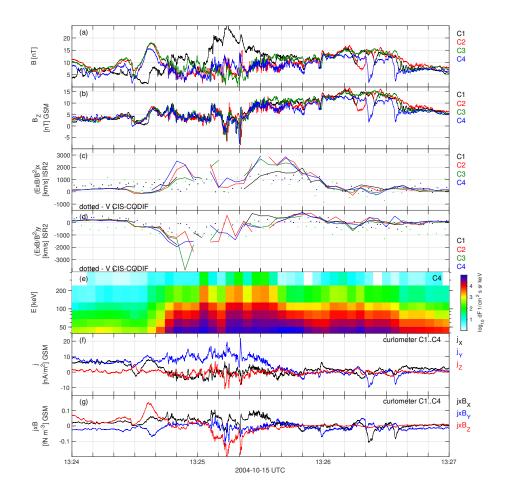


Figure 3. Multi-spacecraft overview. (a) The magnitude of magnetic filed, (b) B_Z GSM, (c) V_X ISR2 from CIS-CODIF measurements and from $\mathbf{E} \times \mathbf{B}$ -velocity estimates using electric field measurement, (d) same but for Y ISR2 component, (e) energetic electron differential flux as seen by C4, (f) current estimate based on the curlometer method, (g) $\mathbf{j} \times \mathbf{B}$ -force based on the curlometer method.

the current sheet. The negative $(\mathbf{j} \times \mathbf{B})_Y$ in the beginning of the interval is consistent with strong plasma flows in the -Y direction.

Figure 4 shows detailed observations of the pile-up region and energetic electrons 160 as seen by all Cluster spacecraft. Figure 4a shows magnetic field B_Z GSM. The pile-up 161 region is reached around 13:25:30 UT when B_Z reaches steady values of about 10 nT. Next 162 four panels, Figure 4b-e, show the pitch angle distribution of energetic electrons at $\sim 60 \text{ keV}$ 163 energy. To understand the details of the energization process, we are plotting the sub-164 spin resolution data. The electron instrument provides the full 3D distribution during 165 a full spin. However, assuming that electrons are gyrotropic, we can use instantaneous 166 2D measurements during the spin (subspin resolution) to cover a limited range of pitch-167 angles. This range will vary during the spin due to varying orientation of \mathbf{B} relative to 168 the 2D plane of the measurement and this variation can be clearly seen in the plot. The 169 grey areas show regions that have not been accessible to the measurement. C1 observes 170 the lowest fluxes because C1 is the furthest away from the center of the current sheet 171 as can be seen from C1 having largest B values in Figure 3a. As adiabatic acceleration 172 mechanisms involve changes in magnetic field magnitude, we overplot the magnitude of 173

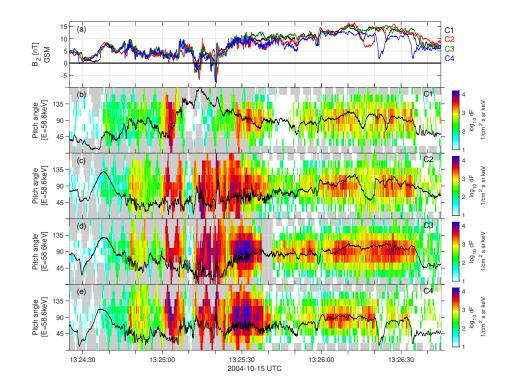


Figure 4. Magnetic pile-up region and energetic electron anisotropies. (a) B_Z in GSM from all Cluster spacecraft, (b-e) pitch angle spectrogram of energetic electrons corresponding to the RAPID channel of 60 keV at subspin resolution, the areas marked in gray correspond to pitch angles not accessible for measurement during that moment of the spin and the white areas correspond to low or zero fluxes.

B (solid line) on top of electron spectrograms. Several important observations can be 174 noted. 1) During the maximum of magnetic pile-up, around 13:26:00-13:26:40, there is 175 a clear increase in energetic electron fluxes and the highest fluxes are close to 90 degree 176 pitch angles. However, this is not the region of the highest fluxes. The highest fluxes are 177 observed in the interval 13:25:00-13:25:40 UT which corresponds to the region before the 178 pile-up and the beginning of the pile-up region. During this time period the highest sun-179 ward velocities are observed, see Figure 3c. Inside the beginning of the pile-up region elec-180 trons are dominated by fluxes close to 90 degree pitch angles. Before the pile-up region 181 there is no clear pitch-angle dependence and the magnetic field is highly variable. We 182 focus on this region in even more detail. 183

To better identify the location of the most energetic electrons with respect to the 184 magnetic structure, Figure 5 shows an additional zoom in. Figure 5 shows B_Z GSM and 185 Figure 5b-d show C2-C4 energetic electron spectrograms, those satellites are closest to 186 the current sheet and observe the largest fluxes. The color-scale of the electron spectro-187 grams has been changed to better identify the most energetic electrons. The largest fluxes 188 are seen by C3 and C4. Inside the pile-up region there is a wide region of high flux with 189 the peak at 90 degree pitch angle. However, also at subspin resolution the highest elec-190 tron fluxes are highly varying. There is another region, just after 13:25:20 UT where very 191 high electron fluxes are briefly (for just a few energy sweeps) observed. In this region the 192 instrument observes the highest instantaneous electron fluxes during the whole event. 193 In the discussion we argue that this region is consistent with being a magnetic flux rope. 194 There are several important observations related to these electrons. 1) Magnetic field 195

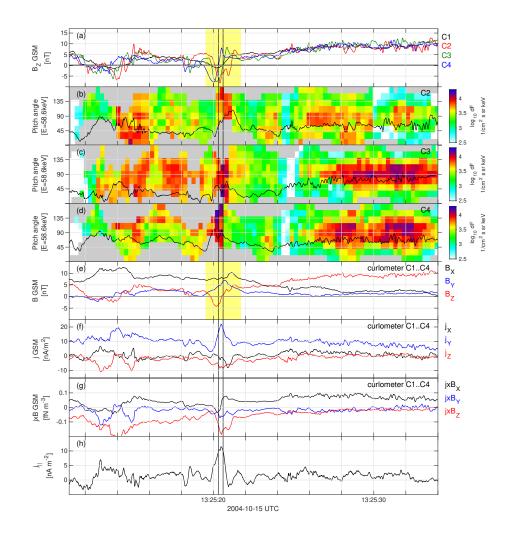


Figure 5. Zoom in around the front of magnetic flux pile-up region. (a) B_Z in GSM from all Cluster spacecraft, the region of negative/positive variation is marked yellow. (b-d) C2-C4 pitch angle spectrogram of energetic electrons corresponding to the RAPID channel of 60 keV at subspin resolution, the areas marked in gray correspond to pitch angles not accessible for measurement during that moment of the spin. (e-f) Observations based on all four spacecraft measurements: (e) average magnetic field, (f) current estimate based on curlometer method, (g) $\mathbf{j} \times \mathbf{B}$ force based on curlometer method, (h) current parallel to the ambient magnetic field.

shows a negative-positive bipolar B_Z variation near the region of the highest fluxes, the 196 region is marked yellow in Figure 5a. 2) The peak fluxes on C3 and C4 coincide with the 197 center of bipolar B_Z variation. The center of the bipolar structures where B_Z crosses 198 zero (going from negative to positive values) are marked by solid lines for C3 and C4 re-199 spectively. 3) The magnitude of magnetic field shows a dip at the location of the high-200 est fluxes at C3 and C4. 4) The highest fluxes of electrons are not necessary centred around 201 90 degree pitch angle. There even seems to be a tendency for electrons to be more field-202 aligned than perpendicular. 5) C2 sees lower electrons fluxes, there is no dip in magnetic 203 field magnitude and also the bipolar structure is less clear. We will discuss later that these 204 observations are consistent with the presence of a magnetic flux rope. 205

To better characterize this magnetic structure in Figure 5e-h we plot various quan-206 tities computed using 4-point measurements by Cluster. Figure 5e shows the average mag-207 netic field. It can be seen that during the time of the bipolar B_Z variation there is also 208 a strong B_Y component. Such a B_Y component is consistent with core field of magnetic flux rope as we will show in the discussion part. Figure 5f shows the current, the peak 210 in the current is coinciding with the region of highest energetic electron fluxes. Figure 5g 211 shows $\mathbf{j} \times \mathbf{B}$ force. During the whole interval $(\mathbf{j} \times \mathbf{B})_X$ is mainly positive, and around 212 the highest fluxes one can see a bipolar negative/positive signature in $(\mathbf{j} \times \mathbf{B})_X$. Finally, 213 Figure 5h shows the current parallel to the average magnetic field j_{\parallel} , and we can see a 214 strong peak in $j_{||}$ coinciding with the location of high energetic electron fluxes. 215

216 **3** Discussion

Based on the observations presented above we can make the overall interpretation 217 of the event. During the time interval 13:25-13:26 we see high-speed earthward jet that 218 reaches above $1000 \,\mathrm{km/s}$ in ion data and more than $2000 \,\mathrm{km/s}$ in $\mathbf{E} \times \mathbf{B}$ -velocity. This 219 is consistent with an observation of an earthward reconnection jet. The energies of ther-220 mal ions reach above the energy range of the CODIF instrument used to estimate the 221 velocity moment and therefore the ion velocity shows values lower than the $\mathbf{E} \times \mathbf{B}$ ve-222 locity. During about 2 min following the peak of the jet velocity we observe a region where 223 B_Z is dominating, with the B_Z values of the order of 10 nT. We interpret this as the mag-224 netic flux pile-up region driven by the jet. However, during the last part of the B_Z -dominated 225 region V_X decreases to small values and even reverses the sign. This suggests that space-226 craft are on the dipolar field lines close to the jet braking region. Thus the spacecraft 227 are located in the right region to observe the incoming magnetic pile-up region driven 228 by the reconnection jet, how it brakes due to the near Earth dipolar-like field and how 229 the jet driven magnetic pile-up becomes part of the near Earth dipolar field. Additional 230 support for this hypothesis comes from the j_Y observations, see Figure 3. In the begin-231 ning of the interval j_Y is strong and positive both before and in the beginning of the mag-232 netic flux pile-up region. This is consistent with spacecraft located in the thin current 233 sheet in the beginning of the interval followed by reconnection jet driven magnetic flux 234 pile-up. As the jet brakes and its velocity decreases to zero also j_Y value goes to zero 235 consistent with spacecraft being on dipolar field lines. Finally, on the exit boundary of 236 dipolar like field region j_Y is negative as expected when being on the outer region of dipo-237 lar field lines. Thus, we are observing the whole chain consisting of the onset of fast re-238 connection jet, followed by jet braking and spacecraft location close to the dipolar field 239 lines where the jet brakes. 240

During the interval of jet we observe significantly increased energetic (40-400keV) 241 electron fluxes. The Cluster separation of $\sim 1000 \,\mathrm{km}$ comparable to characteristic ions 242 scales allows for detailed exploration of energetic electron acceleration. We observe that 243 there are several mechanisms in play providing the acceleration. In the pile-up region 244 the dominant acceleration is occurring at close to 90 degree pitch angles, with the high-245 est fluxes observed at 13:25:30 UT simultaneous with the detection of the highest jet ve-246 locities. Thus, this region is most probably a magnetic flux pile-up region driven by the 247 reconnection jet and what we observe is the betatron acceleration as has been reported 248 in earlier studies (Khotyaintsev et al., 2011; Fu et al., 2011). However, high fluxes of en-249 ergetic electrons are also observed in the turbulent region in front of the pile-up region, 250 as can be clearly seen in Figure 4 and Figure 5. Closer inspection of data in Figure 5 shows 251 that this turbulent region contains the highest electron fluxes during the whole event (ob-252 served during a short time interval around 13:25:20 UT). 253

Multi-pacecraft observations allow to clearly identify the structure of the region with the highest electron fluxes at 13:25:20 UT. The magnetic field observations are consistent with it being a flux-rope-like structure: a negative-positive B_Z variation for earthward moving structure, converging $\mathbf{j} \times \mathbf{B}$ force, strong parallel current in the center of

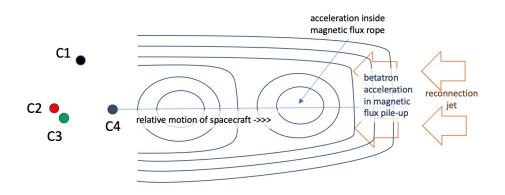


Figure 6. Simplified sketch showing the location of Cluster spacecraft with respect to the current sheet and how they cross the magnetic island and magnetic flux pile-up region.

the structure and a significant core field B_Y . The characteristic cross-section of the flux 258 rope is of the order of the spacecraft separation (ion scales). This is observed both in 259 the X-direction and Z-direction. In the X-direction the two spacecraft separated in X-260 direction, C2 and C4, simultaneously observe peak values of B_Z of opposite sign con-261 sistent with C2-C4 separation being comparable to the flux rope size. In the Z-direction, 262 C1 is separated by ~ 1000 km from the other 3 spacecraft, and while C1 sees lobe field 263 values the other 3 spacecraft are still near the center of the current sheet; this is also con-264 sistent with the flux-rope scale being comparable to the spacecraft separation. Figure 6 265 summarizes in a simplified sketch the characteristic separation of spacecraft in compar-266 ison to the thickness of the current sheet and the size of magnetic island and illustrates 267 how the spacecraft cross the flux rope. 268

There have been studies showing presence of high fluxes of energetic electrons in 269 kinetic-scale magnetic islands in the thin current sheet close to the reconnection onset (Retinò 270 et al., 2008; Huang et al., 2012). Both studies show that the highest electron fluxes where 271 detected in the center of magnetic island, while the island was embedded into a thin re-272 connecting current sheet. When it was possible to measure pitch angle distribution, it 273 was concluded that main acceleration is of energetic electrons at perpendicular direction 274 to the magnetic field. The study by Retinò et al. (2008) also analyzed the pitch-angle 275 distribution and found the highest fluxes for electrons close to 90 degree pitch angles sug-276 gesting that they can be energized by the betatron mechanism. Similarly, there is a case 277 study using the MMS observations of energetic electrons inside an ion-scale magnetic is-278 land with perpendicular acceleration of electrons (Zhong et al., 2020). Here, we show that 279 magnetic islands can also form in front of the magnetic pile-up region driven by the re-280 connection jet. In addition, we show that other acceleration mechanisms than betatron 281 acceleration can be at play in the center of the magnetic island. This is related to the 282 fact that we observe the dominant acceleration in filed-aligned direction, and not in the 283 perpendicular direction as expected for the betatron mechanism. 284

There can be several possible electron acceleration mechanisms inside the flux rope. 285 One is the direct acceleration by the parallel electric field (Pritchett, 2006). The pres-286 ence of the strong parallel current in the center of the flux rope suggest that there should 287 be also strong parallel fields forming leading to acceleration of electrons in the anti-parallel 288 direction. The presence of parallel fields inside the flux ropes is indirectly supported by 289 observations of electron holes inside the ropes (Khotyaintsev et al., 2010). There is some 290 indication in data, see Figure 5, that C4 which looks in the anti-parallel direction detects 291 the highest fluxes, however, there are too few data points to make a solid conclusion. It 292 is also seen, that C3 that is looking predominantly in the parallel direction also sees in-293

creased electron fluxes. Thus there should be additional acceleration mechanisms in play, 294 such as wave-particle interaction or Fermi acceleration in contracting flux rope (Drake 295 et al., 2006). Possible importance of the Fermi acceleration in magnetic flux ropes has 296 been demonstrated also in recent 2D numerical simulations of magnetic reconnection (Arnold 297 et al., 2021). Those simulations show that in case of not too large guide field, which is 298 the case for the magnetotail reconnection, magnetic flux ropes can provide efficient ac-299 celeration of energetic electrons. Such a Fermi acceleration mechanism could work also 300 in our case. First, the size of the cross-section of magnetic flux rope most probably is 301 decreasing because flux rope should be gone once the jet pile-up region hits the near Earth 302 dipolar field. Thus the decrease of the cross-section effectively leads to contraction of field 303 lines with a following Fermi acceleration. Secondly, in 3D the flux rope should have a 304 finite length in the direction along the core of the flux rope, corresponding to out-of-plane 305 direction in 2D plots of a magnetic island. In such a case the initial build-up of the flux-306 rope's core field efficiently corresponds to shortening the length of the field line between 307 the ends of the flux rope. If there are trapped electrons inside the flux rope then this short-308 ening of the field lines will again effectively lead to Fermi acceleration. Thus, both mech-309 anisms separately or in combination can lead to Fermi acceleration inside the flux rope 310 that we observe. 311

The few detailed case studies of electron acceleration inside flux ropes clearly show that more than one acceleration mechanism can be at play and more studies are needed to understand the relative importance of all those mechanisms. In addition, an important question remain of the relative importance of energetic electron acceleration mechanisms due to acceleration inside the magnetic pile-up region and the turbulent region in front of the jet, including magnetic flux ropes. This requires further statistical studies.

Finally, we discuss the second pile-up region that we mentioned discussing Figure 2 319 and on which we zoom in Figure 7. The magnetic flux pile-up as seen in Figure 7a has 320 very sharp and clear B_Z increase, there is a significant up to 500 km/s earthward V_X com-321 ponent, see Figure 7b, and as such this event has passed the criteria for earlier dipolar-322 ization front studies. However, in comparison to the first pile-up region, this event shows 323 very low flux levels of high energy electrons, see Figure 7c,e. The thermal electron pop-324 ulation shown in Figure 7d shows that spacecraft are in the plasma sheet, with relatively 325 small changes in the properties of the electron population. Also density observations in 326 Figure 2e show that density varies inside the jet and the pile-up region but stays close 327 to the surrounding values which is in contrast to the first pile-up region that shows very 328 low densities. One possible explanation might be that the electrons in this second flux 329 pile-up region were initially accelerated at a reconnection site different from the one as-330 sociated to the first pile-up region and associated to different plasma sheet source elec-331 trons. However, we find this unlikely since the two pile-up regions are observed with about 332 10 minutes time differences during which the overall plasma sheet conditions around the 333 reconnection site should have not changed substantially. Instead, our interpretation is 334 that the second pile-up region is associated to a local flow enhancement which cant still 335 be driven by a reconnection jet and jet braking, as for the first pile-up region, but it is 336 not the reconnection jet itself. This interpretation is supported by the V_Y and $\mathbf{j} \times \mathbf{B}$ force 337 observations, see Figure 7b,g. The V_Y is larger than the V_X and the $\mathbf{j} \times \mathbf{B}$ force in -Y338 direction, consistent with the pile-up region pushing the plasma in front of it in the -Y339 direction. This sideways motion can be generated by an incoming jet as it brakes or in-340 teracts with another reconnection jet ahead of it, and it pushes surrounding plasma side-341 ways. Such scenario was recently suggested by observations of two consecutive recon-342 nection jets, where the trailing jet had a V_Y much larger than V_X while for the leading 343 jet the largest velocity was V_X (Catapano et al., 2021). Inside the second pile-up region 344 there is some energetic electron energization in perpendicular direction, see Figure 7e, 345 that is most probably caused by the betatron acceleration. However, following the ar-346 guments above, it is likely that such energetic electrons come from the pile-up of the lo-347

Wed, 19 May

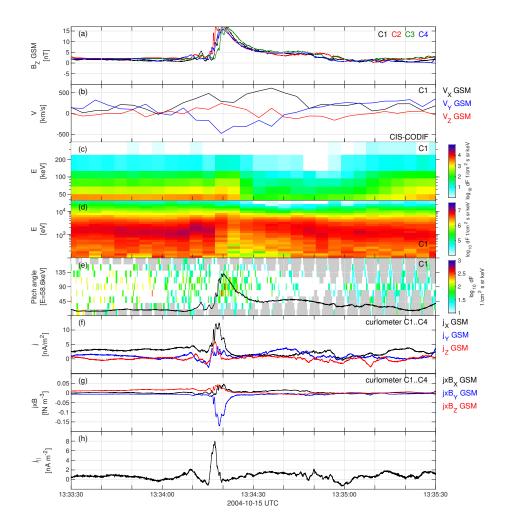


Figure 7. Second magnetic flux pile-up region. (a) B_Z in GSM, (b) plasma velocity in GSM, (c) high energy electron differential number flux, (d) electron differential number flux, (f) current in GSM based on curlometer method, (g) $\mathbf{j} \times \mathbf{B}$ -force in GSM, (h) current parallel to the ambient magnetic field.

cal plasma sheet plasma which has lower fluxes of energetic electrons compared to those 348 with the reconnection jet itself. For this reason, the overall fluxes of energetic electrons 349 stay small and this second pile-up region is less important for energetic electron gener-350 ation compared to the case where the piling-up plasma comes directly from the recon-351 nection site with preexisting high flux levels of energetic electrons, which is the case for 352 the first pile-up region. The highest fluxes of energetic electrons in the magnetic flux pile-353 up and jet braking regions would then be expected for jets produced by lobe reconnec-354 tion, as has been suggested also earlier in e.g. Vaivads et al. (2011). Although less im-355 portant for electron acceleration, the boundary in front of the second pile-up region shows 356 strong parallel current, see Figure 7h, suggesting that this kind of pile-up regions can be 357 important for field aligned coupling to the ionosphere. 358

4 Summary and conclusions 359

We present a detailed case study of energetic electron acceleration observed in the 360 region where an earthward reconnection jet reaching up to $2000 \,\mathrm{km/s}$ brakes close to the 361 near-Earth dipolar-like field. We use data from Cluster spacecraft separated by $\sim 1000 \, \mathrm{km}$ 362 that is comparable to the characteristic ion scales (gyroradius of thermal ions). Such sep-363 aration scale is well suited for applying multi-spacecraft methods to estimates current 364 and $\mathbf{j} \times \mathbf{B}$ force on characteristic ion kinetic scales in the region. We show that the en-365 ergetic electrons are accelerated both in the magnetic flux pile-up region of the jet mainly 366 through betatron acceleration, as well as in a turbulent region in front of the jet. Inside the turbulent region we can clearly identify a magnetic flux rope or magnetic island-like 368 structure that shows the highest fluxes of energetic electron during the whole event. The 369 highest acceleration region coincides with the center of the flux rope where we also ob-370 serve the largest current during the event, including the largest field-aligned current. The 371 energetic electrons inside the flux rope have the highest fluxes in the field-aligned direc-372 tions consistent with being accelerated by either parallel electric field or Fermi acceler-373 ation due to contraction of the magnetic island. This event clearly demonstrates the im-374 portance of turbulent regions, including flux-rope-like structures, in front of reconnec-375 tion jets in the acceleration of energetic electrons. In addition, we compare the event with 376 the second magnetic flux pile-up region observed during the same interval but showing 377 much lower fluxes of energetic electrons. The second pile-up region is most probably formed 378 due to local flow enhancement in the plasma sheet and does not plasma coming directly 379 from the reconnection site. We conclude that for highest electron energization it is im-380 portant that the pile-up region is forming from plasma coming from the reconnection site 381 with preexisting high levels of energetic electrons. 382

Acknowledgments 383

Cluster data are downloaded from Cluster Science Archive https://csa.esac.esa.int/csa-384

web/. We acknowledge the Cluster instrument CIS, EFW, FGM, PEACE, RAPID teams. 385

AV acknowledges support from Swedish Research Council, grant 621-2013-4309. YK ac-386

knowledges support from the Swedish National Space Agency grant 139/18. EK is sup-387

- ported by German Research Foundation (DFG) under number KR 4375/2-1 within SPP 388
- "Dynamic Earth". PWD is supported by the Deutches Zentrum für Luft- und Raum-389 fahrt (DLR) under grant 50 OC 1602. 390

References 391

- Arnold, H., Drake, J. F., Swisdak, M., Guo, F., Dahlin, J. T., Chen, B., ... 392 Shen, C. (2021, March). Electron Acceleration during Macroscale Mag-393 netic Reconnection. *Physical Review Letters*, *126*(13), 135101. doi: 394 395
 - 10.1103/PhysRevLett.126.135101
- Åsnes, A., Friedel, R. W. H., Lavraud, B., Reeves, G. D., Taylor, M. G. G. T., & 396 Daly, P. (2008).Statistical properties of tail plasma sheet electrons above 397 40 keV.Journal of Geophysical Research: Space Physics, 113(A3). doi: 398 10.1029/2007JA012502 399
- Birn, J., Artemyev, A. V., Baker, D. N., Echim, M., Hoshino, M., & Zelenyi, L. M. 400 (2012, November). Particle Acceleration in the Magnetotail and Aurora. Space 401 Science Reviews, 173(1), 49–102. doi: 10.1007/s11214-012-9874-4 402
- Borg, A. L., Taylor, M. G. G. T., & Eastwood, J. P. (2012, May). Observations of 403 magnetic flux ropes during magnetic reconnection in the Earth's magnetotail. 404 Annales Geophysicae, 30(5), 761–773. doi: 10.5194/angeo-30-761-2012 405
- Catapano, F., Retinò, A., Zimbardo, G., Alexandrova, A., Cohen, I. J., Turner, 406 D. L., ... Burch, J. L. (2021, February). In Situ Evidence of Ion Acceleration 407 between Consecutive Reconnection Jet Fronts. The Astrophysical Journal, 408 908(1), 73. doi: 10.3847/1538-4357/abce5a409

410	Chen, LJ., Bhattacharjee, A., Puhl-Quinn, P. A., Yang, H., Bessho, N., Imada, S.,
411	Georgescu, E. (2008, January). Observation of energetic electrons within momentia islands. <i>Nature Physica</i> (1), 10, 22, doi: 10.1028 (pphys777)
412	magnetic islands. Nature Physics, $4(1)$, 19–23. doi: 10.1038/nphys777
413	Drake, J. F., Swisdak, M., Che, H., & Shay, M. A. (2006, October). Electron ac-
414	celeration from contracting magnetic islands during reconnection. Nature,
415	443(7111), 553-556. doi: 10.1038/nature05116
416	Escoubet, C., Schmidt, R., & Goldstein, M. (1997, January). CLUSTER – SCI-
417	ENCE AND MISSION OVERVIEW. Space Science Reviews, 79(1), 11–32.
418	doi: 10.1023/A:1004923124586 Fu, H. S., Cao, J. B., Khotyaintsev, Y. V., Sitnov, M. I., Runov, A., Fu, S. Y.,
419	Huang, S. Y. (2013). Dipolarization fronts as a consequence of transient re-
420	connection: In situ evidence. Geophysical Research Letters, $40(23)$, $6023-6027$.
421	doi: 10.1002/2013GL058620
422	Fu, H. S., Khotyaintsev, Y. V., André, M., & Vaivads, A. (2011, August). Fermi and
423	betatron acceleration of suprathermal electrons behind dipolarization fronts.
425	Geophysical Research Letters, 38, L16104. doi: 10.1029/2011GL048528
426	Fu, H. S., Khotyaintsev, Y. V., Vaivads, A., André, M., Sergeev, V. A., Huang,
427	S. Y., Daly, P. W. (2012, December). Pitch angle distribution of
428	suprathermal electrons behind dipolarization fronts: A statistical overview.
429	Journal of Geophysical Research (Space Physics), 117, A12221. doi:
430	10.1029/2012JA018141
431	Hoshino, M., Mukai, T., Terasawa, T., & Shinohara, I. (2001). Suprathermal elec-
432	tron acceleration in magnetic reconnection. Journal of Geophysical Research:
433	Space Physics, 106 (A11), 25979–25997. doi: 10.1029/2001 JA900052
434	Huang, S. Y., Vaivads, A., Khotyaintsev, Y. V., Zhou, M., Fu, H. S., Retinò, A.,
435	Pang, Y. (2012). Electron acceleration in the reconnection diffusion
436	region: Cluster observations. Geophysical Research Letters, 39(11). doi:
	10 1000 /0010/01 051040
437	10.1029/2012 GL 051946
437 438	Imada, S., Nakamura, R., Daly, P. W., Hoshino, M., Baumjohann, W., Mühlbachler,
438	 Imada, S., Nakamura, R., Daly, P. W., Hoshino, M., Baumjohann, W., Mühlbachler, S., Rème, H. (2007). Energetic electron acceleration in the downstream reconnection outflow region. Journal of Geophysical Research: Space Physics,
438 439	 Imada, S., Nakamura, R., Daly, P. W., Hoshino, M., Baumjohann, W., Mühlbachler, S., Rème, H. (2007). Energetic electron acceleration in the downstream reconnection outflow region. Journal of Geophysical Research: Space Physics, 112(A3). doi: 10.1029/2006JA011847
438 439 440	 Imada, S., Nakamura, R., Daly, P. W., Hoshino, M., Baumjohann, W., Mühlbachler, S., Rème, H. (2007). Energetic electron acceleration in the downstream reconnection outflow region. Journal of Geophysical Research: Space Physics, 112(A3). doi: 10.1029/2006JA011847 Khotyaintsev, Y. V., Cully, C. M., Vaivads, A., André, M., & Owen, C. J. (2011,
438 439 440 441	 Imada, S., Nakamura, R., Daly, P. W., Hoshino, M., Baumjohann, W., Mühlbachler, S., Rème, H. (2007). Energetic electron acceleration in the downstream reconnection outflow region. Journal of Geophysical Research: Space Physics, 112(A3). doi: 10.1029/2006JA011847 Khotyaintsev, Y. V., Cully, C. M., Vaivads, A., André, M., & Owen, C. J. (2011, April). Plasma Jet Braking: Energy Dissipation and Nonadiabatic Electrons.
438 439 440 441 442	 Imada, S., Nakamura, R., Daly, P. W., Hoshino, M., Baumjohann, W., Mühlbachler, S., Rème, H. (2007). Energetic electron acceleration in the downstream reconnection outflow region. Journal of Geophysical Research: Space Physics, 112 (A3). doi: 10.1029/2006JA011847 Khotyaintsev, Y. V., Cully, C. M., Vaivads, A., André, M., & Owen, C. J. (2011, April). Plasma Jet Braking: Energy Dissipation and Nonadiabatic Electrons. Physical Review Letters, 106 (16), 165001. doi: 10.1103/PhysRevLett.106
438 439 440 441 442 443	 Imada, S., Nakamura, R., Daly, P. W., Hoshino, M., Baumjohann, W., Mühlbachler, S., Rème, H. (2007). Energetic electron acceleration in the downstream reconnection outflow region. Journal of Geophysical Research: Space Physics, 112 (A3). doi: 10.1029/2006JA011847 Khotyaintsev, Y. V., Cully, C. M., Vaivads, A., André, M., & Owen, C. J. (2011, April). Plasma Jet Braking: Energy Dissipation and Nonadiabatic Electrons. Physical Review Letters, 106 (16), 165001. doi: 10.1103/PhysRevLett.106.165001
438 439 440 441 442 443 444	 Imada, S., Nakamura, R., Daly, P. W., Hoshino, M., Baumjohann, W., Mühlbachler, S., Rème, H. (2007). Energetic electron acceleration in the downstream reconnection outflow region. Journal of Geophysical Research: Space Physics, 112 (A3). doi: 10.1029/2006JA011847 Khotyaintsev, Y. V., Cully, C. M., Vaivads, A., André, M., & Owen, C. J. (2011, April). Plasma Jet Braking: Energy Dissipation and Nonadiabatic Electrons. Physical Review Letters, 106 (16), 165001. doi: 10.1103/PhysRevLett.106 .165001 Khotyaintsev, Y. V., Vaivads, A., André, M., Fujimoto, M., Retinò, A., & Owen,
438 439 440 441 442 443 444 445	 Imada, S., Nakamura, R., Daly, P. W., Hoshino, M., Baumjohann, W., Mühlbachler, S., Rème, H. (2007). Energetic electron acceleration in the downstream reconnection outflow region. Journal of Geophysical Research: Space Physics, 112(A3). doi: 10.1029/2006JA011847 Khotyaintsev, Y. V., Cully, C. M., Vaivads, A., André, M., & Owen, C. J. (2011, April). Plasma Jet Braking: Energy Dissipation and Nonadiabatic Electrons. Physical Review Letters, 106(16), 165001. doi: 10.1103/PhysRevLett.106 .165001 Khotyaintsev, Y. V., Vaivads, A., André, M., Fujimoto, M., Retinò, A., & Owen, C. J. (2010, October). Observations of Slow Electron Holes at a Mag-
438 439 440 441 442 443 444 445 446	 Imada, S., Nakamura, R., Daly, P. W., Hoshino, M., Baumjohann, W., Mühlbachler, S., Rème, H. (2007). Energetic electron acceleration in the downstream reconnection outflow region. Journal of Geophysical Research: Space Physics, 112 (A3). doi: 10.1029/2006JA011847 Khotyaintsev, Y. V., Cully, C. M., Vaivads, A., André, M., & Owen, C. J. (2011, April). Plasma Jet Braking: Energy Dissipation and Nonadiabatic Electrons. Physical Review Letters, 106 (16), 165001. doi: 10.1103/PhysRevLett.106 .165001 Khotyaintsev, Y. V., Vaivads, A., André, M., Fujimoto, M., Retinò, A., & Owen, C. J. (2010, October). Observations of Slow Electron Holes at a Mag- netic Reconnection Site. Physical Review Letters, 105, 165002. doi:
438 439 440 441 442 443 444 445 446 447	 Imada, S., Nakamura, R., Daly, P. W., Hoshino, M., Baumjohann, W., Mühlbachler, S., Rème, H. (2007). Energetic electron acceleration in the downstream reconnection outflow region. Journal of Geophysical Research: Space Physics, 112 (A3). doi: 10.1029/2006JA011847 Khotyaintsev, Y. V., Cully, C. M., Vaivads, A., André, M., & Owen, C. J. (2011, April). Plasma Jet Braking: Energy Dissipation and Nonadiabatic Electrons. Physical Review Letters, 106 (16), 165001. doi: 10.1103/PhysRevLett.106 .165001 Khotyaintsev, Y. V., Vaivads, A., André, M., Fujimoto, M., Retinò, A., & Owen, C. J. (2010, October). Observations of Slow Electron Holes at a Mag- netic Reconnection Site. Physical Review Letters, 105, 165002. doi: 10.1103/PhysRevLett.105.165002
438 439 440 441 442 443 444 445 444 445 446 447 448 449	 Imada, S., Nakamura, R., Daly, P. W., Hoshino, M., Baumjohann, W., Mühlbachler, S., Rème, H. (2007). Energetic electron acceleration in the downstream reconnection outflow region. Journal of Geophysical Research: Space Physics, 112 (A3). doi: 10.1029/2006JA011847 Khotyaintsev, Y. V., Cully, C. M., Vaivads, A., André, M., & Owen, C. J. (2011, April). Plasma Jet Braking: Energy Dissipation and Nonadiabatic Electrons. Physical Review Letters, 106 (16), 165001. doi: 10.1103/PhysRevLett.106 .165001 Khotyaintsev, Y. V., Vaivads, A., André, M., Fujimoto, M., Retinò, A., & Owen, C. J. (2010, October). Observations of Slow Electron Holes at a Mag- netic Reconnection Site. Physical Review Letters, 105, 165002. doi: 10.1103/PhysRevLett.105.165002 Lapenta, G., Markidis, S., Goldman, M. V., & Newman, D. L. (2015, August).
438 439 440 441 442 443 444 445 446 447 448 449 450 451	 Imada, S., Nakamura, R., Daly, P. W., Hoshino, M., Baumjohann, W., Mühlbachler, S., Rème, H. (2007). Energetic electron acceleration in the downstream reconnection outflow region. Journal of Geophysical Research: Space Physics, 112 (A3). doi: 10.1029/2006JA011847 Khotyaintsev, Y. V., Cully, C. M., Vaivads, A., André, M., & Owen, C. J. (2011, April). Plasma Jet Braking: Energy Dissipation and Nonadiabatic Electrons. Physical Review Letters, 106 (16), 165001. doi: 10.1103/PhysRevLett.106 .165001 Khotyaintsev, Y. V., Vaivads, A., André, M., Fujimoto, M., Retinò, A., & Owen, C. J. (2010, October). Observations of Slow Electron Holes at a Mag- netic Reconnection Site. Physical Review Letters, 105, 165002. doi: 10.1103/PhysRevLett.105.165002 Lapenta, G., Markidis, S., Goldman, M. V., & Newman, D. L. (2015, August). Secondary reconnection sites in reconnection-generated flux ropes and recon-
438 439 440 441 442 443 444 445 446 447 448 449 450 451	 Imada, S., Nakamura, R., Daly, P. W., Hoshino, M., Baumjohann, W., Mühlbachler, S., Rème, H. (2007). Energetic electron acceleration in the downstream reconnection outflow region. Journal of Geophysical Research: Space Physics, 112 (A3). doi: 10.1029/2006JA011847 Khotyaintsev, Y. V., Cully, C. M., Vaivads, A., André, M., & Owen, C. J. (2011, April). Plasma Jet Braking: Energy Dissipation and Nonadiabatic Electrons. Physical Review Letters, 106 (16), 165001. doi: 10.1103/PhysRevLett.106 .165001 Khotyaintsev, Y. V., Vaivads, A., André, M., Fujimoto, M., Retinò, A., & Owen, C. J. (2010, October). Observations of Slow Electron Holes at a Mag- netic Reconnection Site. Physical Review Letters, 105, 165002. doi: 10.1103/PhysRevLett.105.165002 Lapenta, G., Markidis, S., Goldman, M. V., & Newman, D. L. (2015, August). Secondary reconnection sites in reconnection-generated flux ropes and recon- nection fronts. Nature Physics, 11(8), 690–695. doi: 10.1038/nphys3406
438 439 440 441 442 443 444 445 446 447 448 449 450 451 452	 Imada, S., Nakamura, R., Daly, P. W., Hoshino, M., Baumjohann, W., Mühlbachler, S., Rème, H. (2007). Energetic electron acceleration in the downstream reconnection outflow region. Journal of Geophysical Research: Space Physics, 112(A3). doi: 10.1029/2006JA011847 Khotyaintsev, Y. V., Cully, C. M., Vaivads, A., André, M., & Owen, C. J. (2011, April). Plasma Jet Braking: Energy Dissipation and Nonadiabatic Electrons. Physical Review Letters, 106(16), 165001. doi: 10.1103/PhysRevLett.106 .165001 Khotyaintsev, Y. V., Vaivads, A., André, M., Fujimoto, M., Retinò, A., & Owen, C. J. (2010, October). Observations of Slow Electron Holes at a Mag- netic Reconnection Site. Physical Review Letters, 105, 165002. doi: 10.1103/PhysRevLett.105.165002 Lapenta, G., Markidis, S., Goldman, M. V., & Newman, D. L. (2015, August). Secondary reconnection sites in reconnection-generated flux ropes and recon- nection fronts. Nature Physics, 11(8), 690–695. doi: 10.1038/nphys3406 Lu, S., Artemyev, A. V., Angelopoulos, V., & Pritchett, P. L. (2020, June). Ener-
438 439 440 441 442 443 444 445 446 447 448 449 450 451 452 453	 Imada, S., Nakamura, R., Daly, P. W., Hoshino, M., Baumjohann, W., Mühlbachler, S., Rème, H. (2007). Energetic electron acceleration in the downstream reconnection outflow region. Journal of Geophysical Research: Space Physics, 112(A3). doi: 10.1029/2006JA011847 Khotyaintsev, Y. V., Cully, C. M., Vaivads, A., André, M., & Owen, C. J. (2011, April). Plasma Jet Braking: Energy Dissipation and Nonadiabatic Electrons. Physical Review Letters, 106(16), 165001. doi: 10.1103/PhysRevLett.106 .165001 Khotyaintsev, Y. V., Vaivads, A., André, M., Fujimoto, M., Retinò, A., & Owen, C. J. (2010, October). Observations of Slow Electron Holes at a Magnetic Reconnection Site. Physical Review Letters, 105, 165002. doi: 10.1103/PhysRevLett.105.165002 Lapenta, G., Markidis, S., Goldman, M. V., & Newman, D. L. (2015, August). Secondary reconnection sites in reconnection-generated flux ropes and reconnection fronts. Nature Physics, 11(8), 690–695. doi: 10.1038/nphys3406 Lu, S., Artemyev, A. V., Angelopoulos, V., & Pritchett, P. L. (2020, June). Energetic Electron Acceleration by Ion-scale Magnetic Islands in Turbulent Mag-
438 439 440 441 442 443 444 445 444 445 446 447 448 449 450 451 452 453 454	 Imada, S., Nakamura, R., Daly, P. W., Hoshino, M., Baumjohann, W., Mühlbachler, S., Rème, H. (2007). Energetic electron acceleration in the downstream reconnection outflow region. Journal of Geophysical Research: Space Physics, 112(A3). doi: 10.1029/2006JA011847 Khotyaintsev, Y. V., Cully, C. M., Vaivads, A., André, M., & Owen, C. J. (2011, April). Plasma Jet Braking: Energy Dissipation and Nonadiabatic Electrons. Physical Review Letters, 106(16), 165001. doi: 10.1103/PhysRevLett.106 .165001 Khotyaintsev, Y. V., Vaivads, A., André, M., Fujimoto, M., Retinò, A., & Owen, C. J. (2010, October). Observations of Slow Electron Holes at a Magnetic Reconnection Site. Physical Review Letters, 105, 165002. doi: 10.1103/PhysRevLett.105.165002 Lapenta, G., Markidis, S., Goldman, M. V., & Newman, D. L. (2015, August). Secondary reconnection sites in reconnection-generated flux ropes and reconnection fronts. Nature Physics, 11(8), 690–695. doi: 10.1038/nphys3406 Lu, S., Artemyev, A. V., Angelopoulos, V., & Pritchett, P. L. (2020, June). Energetic Electron Acceleration by Ion-scale Magnetic Islands in Turbulent Magnetic Reconnection: Particle-in-cell Simulations and ARTEMIS Observations.
438 439 440 441 442 443 444 445 446 447 448 449 450 451 452 453 454 455	 Imada, S., Nakamura, R., Daly, P. W., Hoshino, M., Baumjohann, W., Mühlbachler, S., Rème, H. (2007). Energetic electron acceleration in the downstream reconnection outflow region. Journal of Geophysical Research: Space Physics, 112(A3). doi: 10.1029/2006JA011847 Khotyaintsev, Y. V., Cully, C. M., Vaivads, A., André, M., & Owen, C. J. (2011, April). Plasma Jet Braking: Energy Dissipation and Nonadiabatic Electrons. Physical Review Letters, 106(16), 165001. doi: 10.1103/PhysRevLett.106 .165001 Khotyaintsev, Y. V., Vaivads, A., André, M., Fujimoto, M., Retinò, A., & Owen, C. J. (2010, October). Observations of Slow Electron Holes at a Mag- netic Reconnection Site. Physical Review Letters, 105, 165002. doi: 10.1103/PhysRevLett.105.165002 Lapenta, G., Markidis, S., Goldman, M. V., & Newman, D. L. (2015, August). Secondary reconnection sites in reconnection-generated flux ropes and recon- nection fronts. Nature Physics, 11(8), 690–695. doi: 10.1038/nphys3406 Lu, S., Artemyev, A. V., Angelopoulos, V., & Pritchett, P. L. (2020, June). Ener- getic Electron Acceleration by Ion-scale Magnetic Islands in Turbulent Mag- netic Reconnection: Particle-in-cell Simulations and ARTEMIS Observations. The Astrophysical Journal, 896(2), 105. doi: 10.3847/1538-4357/ab908e
438 439 440 441 442 443 444 445 446 447 448 449 450 451 452 453 454 455 455	 Imada, S., Nakamura, R., Daly, P. W., Hoshino, M., Baumjohann, W., Mühlbachler, S., Rème, H. (2007). Energetic electron acceleration in the downstream reconnection outflow region. Journal of Geophysical Research: Space Physics, 112 (A3). doi: 10.1029/2006JA011847 Khotyaintsev, Y. V., Cully, C. M., Vaivads, A., André, M., & Owen, C. J. (2011, April). Plasma Jet Braking: Energy Dissipation and Nonadiabatic Electrons. Physical Review Letters, 106 (16), 165001. doi: 10.1103/PhysRevLett.106 .165001 Khotyaintsev, Y. V., Vaivads, A., André, M., Fujimoto, M., Retinò, A., & Owen, C. J. (2010, October). Observations of Slow Electron Holes at a Mag- netic Reconnection Site. Physical Review Letters, 105, 165002. doi: 10.1103/PhysRevLett.105.165002 Lapenta, G., Markidis, S., Goldman, M. V., & Newman, D. L. (2015, August). Secondary reconnection sites in reconnection-generated flux ropes and recon- nection fronts. Nature Physics, 11(8), 690–695. doi: 10.1038/nphys3406 Lu, S., Artemyev, A. V., Angelopoulos, V., & Pritchett, P. L. (2020, June). Ener- getic Electron Acceleration by Ion-scale Magnetic Islands in Turbulent Mag- netic Reconnection: Particle-in-cell Simulations and ARTEMIS Observations. The Astrophysical Journal, 896(2), 105. doi: 10.3847/1538-4357/ab908e Luo, B., Tu, W., Li, X., Gong, J., Liu, S., des Roziers, E. B., & Baker, D. N. (2011).
438 439 440 441 442 443 444 445 446 447 448 449 450 451 452 453 454 455 455 456 457	 Imada, S., Nakamura, R., Daly, P. W., Hoshino, M., Baumjohann, W., Mühlbachler, S., Rème, H. (2007). Energetic electron acceleration in the downstream reconnection outflow region. Journal of Geophysical Research: Space Physics, 112(A3). doi: 10.1029/2006JA011847 Khotyaintsev, Y. V., Cully, C. M., Vaivads, A., André, M., & Owen, C. J. (2011, April). Plasma Jet Braking: Energy Dissipation and Nonadiabatic Electrons. Physical Review Letters, 106(16), 165001. doi: 10.1103/PhysRevLett.106 .165001 Khotyaintsev, Y. V., Vaivads, A., André, M., Fujimoto, M., Retinò, A., & Owen, C. J. (2010, October). Observations of Slow Electron Holes at a Mag- netic Reconnection Site. Physical Review Letters, 105, 165002. doi: 10.1103/PhysRevLett.105.165002 Lapenta, G., Markidis, S., Goldman, M. V., & Newman, D. L. (2015, August). Secondary reconnection sites in reconnection-generated flux ropes and recon- nection fronts. Nature Physics, 11(8), 690–695. doi: 10.1038/nphys3406 Lu, S., Artemyev, A. V., Angelopoulos, V., & Pritchett, P. L. (2020, June). Ener- getic Electron Acceleration by Ion-scale Magnetic Islands in Turbulent Mag- netic Reconnection: Particle-in-cell Simulations and ARTEMIS Observations. The Astrophysical Journal, 896(2), 105. doi: 10.3847/1538-4357/ab908e Luo, B., Tu, W., Li, X., Gong, J., Liu, S., des Roziers, E. B., & Baker, D. N. (2011). On energetic electrons (>38 keV) in the central plasma sheet: Data analysis
438 439 440 441 442 443 444 445 446 447 448 449 450 451 452 453 454 455 455 456 457 458	 Imada, S., Nakamura, R., Daly, P. W., Hoshino, M., Baumjohann, W., Mühlbachler, S., Rème, H. (2007). Energetic electron acceleration in the downstream reconnection outflow region. Journal of Geophysical Research: Space Physics, 112(A3). doi: 10.1029/2006JA011847 Khotyaintsev, Y. V., Cully, C. M., Vaivads, A., André, M., & Owen, C. J. (2011, April). Plasma Jet Braking: Energy Dissipation and Nonadiabatic Electrons. Physical Review Letters, 106(16), 165001. doi: 10.1103/PhysRevLett.106 .165001 Khotyaintsev, Y. V., Vaivads, A., André, M., Fujimoto, M., Retinò, A., & Owen, C. J. (2010, October). Observations of Slow Electron Holes at a Magnetic Reconnection Site. Physical Review Letters, 105, 165002. doi: 10.1103/PhysRevLett.105.165002 Lapenta, G., Markidis, S., Goldman, M. V., & Newman, D. L. (2015, August). Secondary reconnection sites in reconnection-generated flux ropes and reconnection fronts. Nature Physics, 11(8), 690–695. doi: 10.1038/nphys3406 Lu, S., Artemyev, A. V., Angelopoulos, V., & Pritchett, P. L. (2020, June). Energetic Electron Acceleration by Ion-scale Magnetic Islands in Turbulent Magnetic Reconnection: Particle-in-cell Simulations and ARTEMIS Observations. The Astrophysical Journal, 896(2), 105. doi: 10.3847/1538-4357/ab9088 Luo, B., Tu, W., Li, X., Gong, J., Liu, S., des Roziers, E. B., & Baker, D. N. (2011). On energetic electrons (>38 keV) in the central plasma sheet: Data analysis and modeling. Journal of Geophysical Research: Space Physics, 116(A9). doi:
438 439 440 441 442 443 444 445 446 447 448 449 450 451 452 453 454 455 456 455 456 457 458 459	 Imada, S., Nakamura, R., Daly, P. W., Hoshino, M., Baumjohann, W., Mühlbachler, S., Rème, H. (2007). Energetic electron acceleration in the downstream reconnection outflow region. Journal of Geophysical Research: Space Physics, 112(A3). doi: 10.1029/2006JA011847 Khotyaintsev, Y. V., Cully, C. M., Vaivads, A., André, M., & Owen, C. J. (2011, April). Plasma Jet Braking: Energy Dissipation and Nonadiabatic Electrons. Physical Review Letters, 106(16), 165001. doi: 10.1103/PhysRevLett.106 .165001 Khotyaintsev, Y. V., Vaivads, A., André, M., Fujimoto, M., Retinò, A., & Owen, C. J. (2010, October). Observations of Slow Electron Holes at a Magnetic Reconnection Site. Physical Review Letters, 105, 165002. doi: 10.1103/PhysRevLett.105.165002 Lapenta, G., Markidis, S., Goldman, M. V., & Newman, D. L. (2015, August). Secondary reconnection sites in reconnection-generated flux ropes and reconnection fronts. Nature Physics, 11(8), 690–695. doi: 10.1038/nphys3406 Lu, S., Artemyev, A. V., Angelopoulos, V., & Pritchett, P. L. (2020, June). Energetic Electron Acceleration by Ion-scale Magnetic Islands in Turbulent Magnetic Reconnection: Particle-in-cell Simulations and ARTEMIS Observations. The Astrophysical Journal, 896(2), 105. doi: 10.3847/1538-4357/ab908e Luo, B., Tu, W., Li, X., Gong, J., Liu, S., des Roziers, E. B., & Baker, D. N. (2011). On energetic electrons (>38 keV) in the central plasma sheet: Data analysis and modeling. Journal of Geophysical Research: Space Physics, 116(A9). doi: 10.1029/2011JA016562
438 439 440 441 442 443 444 445 446 447 448 449 450 451 452 453 454 455 455 456 457 458	 Imada, S., Nakamura, R., Daly, P. W., Hoshino, M., Baumjohann, W., Mühlbachler, S., Rème, H. (2007). Energetic electron acceleration in the downstream reconnection outflow region. Journal of Geophysical Research: Space Physics, 112(A3). doi: 10.1029/2006JA011847 Khotyaintsev, Y. V., Cully, C. M., Vaivads, A., André, M., & Owen, C. J. (2011, April). Plasma Jet Braking: Energy Dissipation and Nonadiabatic Electrons. Physical Review Letters, 106(16), 165001. doi: 10.1103/PhysRevLett.106.165001 Khotyaintsev, Y. V., Vaivads, A., André, M., Fujimoto, M., Retinò, A., & Owen, C. J. (2010, October). Observations of Slow Electron Holes at a Magnetic Reconnection Site. Physical Review Letters, 105, 165002. doi: 10.1103/PhysRevLett.105.165002 Lapenta, G., Markidis, S., Goldman, M. V., & Newman, D. L. (2015, August). Secondary reconnection sites in reconnection-generated flux ropes and reconnection fronts. Nature Physics, 11(8), 690–695. doi: 10.1038/nphys3406 Lu, S., Artemyev, A. V., Angelopoulos, V., & Pritchett, P. L. (2020, June). Energetic Electron Acceleration by Ion-scale Magnetic Islands in Turbulent Magnetic Reconnection: Particle-in-cell Simulations and ARTEMIS Observations. The Astrophysical Journal, 896(2), 105. doi: 10.3847/1538-4357/ab908e Luo, B., Tu, W., Li, X., Gong, J., Liu, S., des Roziers, E. B., & Baker, D. N. (2011). On energetic electrons (>38 keV) in the central plasma sheet: Data analysis and modeling. Journal of Geophysical Research: Space Physics, 116(A9). doi: 10.1029/2011JA016562 Malykhin, A. Y., Grigorenko, E. E., Kronberg, E. A., & Daly, P. W. (2018, Decem-
438 439 440 441 442 443 444 445 444 445 446 447 448 449 450 451 455 455 455 455 455 455 455 455 455	 Imada, S., Nakamura, R., Daly, P. W., Hoshino, M., Baumjohann, W., Mühlbachler, S., Rème, H. (2007). Energetic electron acceleration in the downstream reconnection outflow region. Journal of Geophysical Research: Space Physics, 112(A3). doi: 10.1029/2006JA011847 Khotyaintsev, Y. V., Cully, C. M., Vaivads, A., André, M., & Owen, C. J. (2011, April). Plasma Jet Braking: Energy Dissipation and Nonadiabatic Electrons. Physical Review Letters, 106(16), 165001. doi: 10.1103/PhysRevLett.106 .165001 Khotyaintsev, Y. V., Vaivads, A., André, M., Fujimoto, M., Retinò, A., & Owen, C. J. (2010, October). Observations of Slow Electron Holes at a Magnetic Reconnection Site. Physical Review Letters, 105, 165002. doi: 10.1103/PhysRevLett.105.165002 Lapenta, G., Markidis, S., Goldman, M. V., & Newman, D. L. (2015, August). Secondary reconnection sites in reconnection-generated flux ropes and reconnection fronts. Nature Physics, 11(8), 690–695. doi: 10.1038/nphys3406 Lu, S., Artemyev, A. V., Angelopoulos, V., & Pritchett, P. L. (2020, June). Energetic Electron Acceleration by Ion-scale Magnetic Islands in Turbulent Magnetic Reconnection: Particle-in-cell Simulations and ARTEMIS Observations. The Astrophysical Journal, 896(2), 105. doi: 10.3847/1538-4357/ab908e Luo, B., Tu, W., Li, X., Gong, J., Liu, S., des Roziers, E. B., & Baker, D. N. (2011). On energetic electrons (>38 keV) in the central plasma sheet: Data analysis and modeling. Journal of Geophysical Research: Space Physics, 116(A9). doi: 10.1029/2011JA016562

465	Malykhin, A. Y., Grigorenko, E. E., Kronberg, E. A., Koleva, R., Ganushkina,
466	N. Y., Kozak, L., & Daly, P. W. (2018, May). Contrasting dynamics of
467	electrons and protons in the near-Earth plasma sheet during dipolarization.
468	Annales Geophysicae, 36(3), 741–760. doi: 10.5194/angeo-36-741-2018
469	Oka, M., Fujimoto, M., Shinohara, I., & Phan, T. D. (2010). "Island surfing" mech-
470	anism of electron acceleration during magnetic reconnection. Journal of Geo-
471	physical Research: Space Physics, 115(A8). doi: 10.1029/2010JA015392
472	Oka, M., Phan, TD., Krucker, S., Fujimoto, M., & Shinohara, I. (2010, April).
473	ELECTRON ACCELERATION BY MULTI-ISLAND COALESCENCE. The
474	Astrophysical Journal, 714(1), 915–926. doi: 10.1088/0004-637X/714/1/915
475	Pritchett, P. L. (2006). Relativistic electron production during guide field magnetic
476	reconnection. Journal of Geophysical Research: Space Physics, 111 (A10). doi:
477	10.1029/2006JA011793
478	Retinò, A., Nakamura, R., Vaivads, A., Khotyaintsev, Y., Hayakawa, T., Tanaka,
479	K., Cornilleau-Wehrlin, N. (2008). Cluster observations of energetic elec-
480	trons and electromagnetic fields within a reconnecting thin current sheet in
481	the Earth's magnetotail. Journal of Geophysical Research: Space Physics,
482	113(A12). doi: $10.1029/2008JA013511$
483	Sitnov, M., Birn, J., Ferdousi, B., Gordeev, E., Khotyaintsev, Y., Merkin, V.,
484	Zhou, X. (2019, June). Explosive Magnetotail Activity. Space Science Reviews,
485	215(4). doi: 10.1007/s11214-019-0599-5
486	Vaivads, A., Retinò, A., Khotyaintsev, Y. V., & André, M. (2011, October).
487	Suprathermal electron acceleration during reconnection onset in the magne-
488	totail. Annales Geophysicae, $29(10)$, 1917–1925. doi: 10.5194/angeo-29-1917
489	-2011
490	Zhong, Z. H., Zhou, M., Tang, R. X., Deng, X. H., Turner, D. L., Cohen, I. J.,
491	Burch, J. L. (2020). Direct Evidence for Electron Acceleration Within Ion-
492	Scale Flux Rope. Geophysical Research Letters, $47(1)$, e2019GL085141. doi:
493	10.1029/2019GL085141
494	Zhou, M., El-Alaoui, M., Lapenta, G., Berchem, J., Richard, R. L., Schriver, D., &
495	Walker, R. J. (2018). Suprathermal Electron Acceleration in a Reconnecting
496	Magnetotail: Large-Scale Kinetic Simulation. Journal of Geophysical Research:
497	Space Physics, $123(10)$, 8087–8108. doi: $10.1029/2018$ JA025502