

Nozzle dynamics and wavepackets in turbulent jets

Oğuzhan Kaplan, Peter Jordan, André V.G. Cavalieri, Guillaume A Brès

▶ To cite this version:

Oğuzhan Kaplan, Peter Jordan, André V.G. Cavalieri, Guillaume A Brès. Nozzle dynamics and wavepackets in turbulent jets. Journal of Fluid Mechanics, 2021, 923, 10.1017/jfm.2021.566. hal-03374535

HAL Id: hal-03374535

https://hal.science/hal-03374535

Submitted on 12 Oct 2021

HAL is a multi-disciplinary open access archive for the deposit and dissemination of scientific research documents, whether they are published or not. The documents may come from teaching and research institutions in France or abroad, or from public or private research centers.

L'archive ouverte pluridisciplinaire **HAL**, est destinée au dépôt et à la diffusion de documents scientifiques de niveau recherche, publiés ou non, émanant des établissements d'enseignement et de recherche français ou étrangers, des laboratoires publics ou privés.

Nozzle dynamics and wavepackets in turbulent jets

Oğuzhan Kaplan 1,4 †, Peter Jordan 1 , André V. G. Cavalieri 2 and Guillaume A. Brès 3

¹Institut Pprime, CNRS - Université de Poitiers - ENSMA, Poitiers, France ²Divisão de Engenharia Aeronautica, Instituto Tecnologico de Aeronautica, 12228-900 São Jose dos Campos, SP, Brazil

³Cascade Technologies Inc., Palo Alto, CA, USA

⁴Univ. Lille, CNRS, ONERA, Arts et Metiers ParisTech, Centrale Lille, FRE 2017 - Laboratoire de Mécanique des fluides de Lille - Kampé de Feriet, Lille, France

(Received xx; revised xx; accepted xx)

We study a turbulent jet issuing from a cylindrical nozzle to characterise coherent structures evolving in the turbulent boundary layer. The analysis is performed using data from a large-eddy simulation of a Mach 0.4 jet. Azimuthal decomposition of the velocity field in the nozzle shows that turbulent kinetic energy predominantly resides in high azimuthal wavenumbers; the first three azimuthal wavenumbers, that are important for sound generation, contain much lower, but non-zero amplitudes. Using two-point statistics, low azimuthal modes in the nozzle boundary layer are shown to exhibit significant correlations with modes of same order in the free-jet region. Spectral Proper Orthogonal Decomposition (SPOD) is used to distill a low-rank approximation of the flow dynamics. This reveals the existence of tilted coherent structures within the nozzle boundary layer and shows that these are coupled with wavepackets in the jet. The educed nozzle boundary-layer structures are modelled using a global resolvent analysis, using the mean flow inside the nozzle to determine the most amplified flow responses using the linearised Navier-Stokes system. It is shown that the most-energetic nozzle structures can be successfully described with optimal resolvent response modes, whose associated forcing modes are observed to tilt against the nozzle boundary-layer, suggesting that the Orr mechanism underpins these organised, turbulent, boundary-layer structures.

Key words:

1. Introduction

Azimuthally organised coherent structures in the form of wavepackets are shown to play a central role in turbulent jet dynamics where sound generation is concerned (Mollo-Christensen 1967). These structures have correlation lengths greater than the integral scales of the turbulence field in which they evolve. Flow visualisations supporting their existence have been reported in studies of forced and natural jets by Crow & Champagne (1971) and Moore (1977). Since the first efforts by Crow & Champagne (1971), Michalke (1971), and Crighton & Gaster (1976), wavepacket modelling has relied on some form of the linearised Navier-Stokes equations. Wavepackets are thus interpreted as small

amplitude perturbations that evolve on the turbulent mean flow, which acts as an 'equivalent laminar base flow' (Crighton & Gaster 1976). Recent reviews have been provided by Jordan & Colonius (2013) and Cavalieri *et al.* (2019).

In subsonic turbulent jets, wavepackets undergo spatial growth in the initial region downstream of the jet-exit. Studies by Suzuki & Colonius (2006), Gudmundsson & Colonius (2011) and Cavalieri et al. (2013) used mean-flow based linear analysis to describe near-field pressure and velocity fluctuations associated with wavepackets; their results illustrate that Kelvin-Helmholtz instability is the main driving mechanism for wavepacket growth until the point at which the wave becomes naturally stable (Crow & Champagne 1971). Further downstream, various studies show that non-modal mechanisms play an important role for wavepacket dynamics (Jordan et al. 2017; Tissot et al. 2017a; Lesshafft et al. 2019; Schmidt et al. 2018). These non-modal effects are shown to stem from non-linearities that may be associated with non-linear wave interactions, or background turbulence. The recent emergence of resolvent analysis of turbulent flows provides a means by which to link the non-linear and linear dynamics that underpin wavepackets in jets; the non-linear terms are interpreted as an external forcing that drives the linear flow response (Sharma & McKeon 2013). Applications in wall-bounded flows, flow over backward-facing steps, and more recently in turbulent flames are reported in the works of McKeon & Sharma (2010), Beneddine et al. (2016) and Kaiser et al. (2019).

Spectral proper orthogonal decomposition (SPOD), first proposed by Lumley (1967), proves to be an effective tool for educing coherent structures in turbulent flows, and has been employed frequently in the analysis of numerical and experimental data of turbulent jets and wall-bounded flows (Citriniti & George 2000; Towne et al. 2018; Lesshafft et al. 2019; Muralidhar et al. 2019; Abreu et al. 2020). Furthermore, recent works by Semeraro et al. (2016), Towne et al. (2018) and Lesshafft et al. (2019) have drawn a parallel between resolvent and SPOD analyses: resolvent response modes and SPOD modes are equivalent if the non-linear forcing field is spatially white. However, it is clear that the forcing in turbulent flows is not white noise in space, and recent works in wall-bounded turbulence have shown that non-linear terms are quite structured (Nogueira et al. 2021; Morra et al. 2021). Nonetheless, if the resolvent operator has significant gain separation, studied in detail in §4, the leading response mode from resolvent analysis is expected to be close to the first SPOD mode regardless of the specific details of the forcing, as the much larger gain of the first mode leads to its dominance in the fluctuation statistics (Beneddine et al. 2016; Cavalieri et al. 2019). Such observations identify SPOD as an ideal signal-processing tool for use in parallel with resolvent analysis.

For Strouhal numbers—based on jet-exit values— above St > 0.3 and a range of azimuthal modes, wavepacket development appears to undergo a two-stage process (Schmidt et al. 2018; Lesshafft et al. 2019): initial wavepacket evolution can be characterised using an optimal resolvent response mode with an associated forcing mode, either localised near (Schmidt et al. 2018) or distributed within (Lesshafft et al. 2019) the nozzle, and with virtually zero support in the downstream region. This leads to spatially amplifying disturbances due to the Kelvin-Helmholtz (KH) instability mechanism. Beyond the point where the turbulent mean-flow becomes locally, neutrally stable, non-modal effects become important and wavepackets may undergo a spatial non-modal growth underpinned by the Orr mechanism (Tissot et al. 2017a,b), which is activated/excited by non-linear flow interactions that can be modelled as a volumetric forcing of the linear operator in the resolvent framework. The same non-modal mechanism is also shown to underlie wavepacket development at low frequencies in the initial shear-layer region of the jet, which the modal stability models fail to characterise (Breakey et al. 2017; Cavalieri et al. 2013).

1.1. Nozzle-exit conditions and their effect on sound generation

Many studies have explored the effect of (initial) nozzle-exit conditions on flow development in jets (Bradshaw 1966; Batt 1975; Hussain & Zedan 1978 a,b; Hill Jr et al. 1976). These studies have informed and guided research efforts to explore the sensitivity of jet-noise radiation to the initial conditions. The state of the nozzle-exit boundary layer is documented to impact sound generation in subsonic jets (Mollo-Christensen 1967; Maestrello & McDaid 1971; Grosche 1974).

Jets with initially laminar boundary layers are shown to emit greater far-field noise than those with disturbed laminar boundary layers with high turbulence intensities $(u'/U_j \approx 0.1)$ (Zaman 1985, 2012; Viswanathan & Clark 2004). The augmented noise is shown to be associated with vortex roll-up and pairing dynamics in the initial region of jet, observed experimentally by Bridges & Hussain (1987); Zaman & Hussain (1981) and in numerical simulations (Bogey & Bailly 2010). The observed differences are particularly pronounced at higher frequencies (St > 1).

Fontaine et al. (2015) studied the effect of turbulent boundary layers with different thicknesses but with similar turbulence intensities, and showed that a thicker boundary layer resulted in up to 3 dB reduced far-field sound at low polar angles. The authors assert that because the thicker shear-layer has a missing 'initial thickness' at the nozzle exit, the potential core closes earlier, leading to a more constricted volume for sound generation. This results in noise reduction at high frequencies; the associated sound was found to scale with the momentum thickness of the exit shear layer.

Drawing on a wide range of numerical and experimental studies cited above, Brès et al. (2018) recently explored the relevance of nozzle-exit conditions for jet-noise radiation using a large-eddy-simulation of an isothermal M=0.9 jet, and provided a meticulous account of the relation between jet noise and boundary layers at the nozzle exit. The authors conducted a parametric study to characterise the effects of wall modelling, grid refinement near the nozzle interior surface and implementation of synthetic turbulence on the downstream flow development and far-field noise. Comparisons with a companion experiment with turbulent nozzle-exit boundary layer (Cavalieri et al. 2013) emphasised the importance of application of the three methods for predicting flow development and sound radiation. Consistent with the earlier findings in the literature, initially laminar jets are found to emit more noise at high frequencies. Results of the linear stability analysis of the near-nozzle mean flow for the low azimuthal modes, which are shown to be important for sound generation, suggest that this difference is associated with greater amplification of Kelvin-Helmholtz mode near the nozzle exit at high frequencies for laminar jets.

Over the past decades, significant insights are obtained on wavepackets and their importance for sound radiation in turbulent jets. Their signatures, both in the near and far fields, are observed; and the associated dynamics can be described using linear models. But there remain many questions. And among these, what fixes the amplitudes of wavepackets? Non-linear turbulent interactions in the region downstream of the jet-exit and/or upstream conditions? Nozzle-exit boundary-layer conditions are shown to influence both noise generation and jet turbulence. However, it is not clear what role upstream conditions play in the evolution of downstream wavepackets. This raises a question regarding the eventual presence of wavepackets in the upstream region of the nozzle-exit, the relationship between these and downstream wavepackets, and the modelling framework that would describe such structures within the nozzle.

With these questions in mind, we explore the dynamics of a turbulent nozzle boundary layer of a M=0.4 jet and broadly address three research questions using a high-fidelity large-eddy simulation database: (1) Characterisation of the dynamics of the

Table 1: Grid parameters of the large-eddy-simulation of the M=0.4 jet

nozzle boundary layer for low azimuthal wavenumbers. (2) The connection between the associated flow-structures in the nozzle and wavepackets in the downstream region of the jet. (3) Modelling these structures using the linearised Navier-Stokes equations.

The paper is organised around four sections. §2 introduces the large-eddy-simulation. We characterise the mean nozzle boundary-layer properties and its azimuthal structure, and move on to explore how low-order nozzle dynamics are connected to wavepackets in the downstream region of the jet in §3. The last section is devoted to the characterisation and modelling of flow structures identified in the preceding section. Motivated by the success of linear theory in modelling wavepackets downstream of the jet exit, §4 attempts to model low-order azimuthal nozzle boundary-layer structures using input-output or resolvent analysis. Conclusions and future avenues for research close the paper.

2. Numerical database : Large-eddy-simulation of a M=0.4 turbulent jet

The numerical database used is provided by a high-fidelity large-eddy-simulation (LES) of a subsonic isothermal axisymmetric turbulent jet, using the compressible flow solver 'Charles' developed at Cascade Technologies (Brès et al. 2017; Brès & Lele 2019). The characteristic scales used in the non-dimensionalisation of velocity, length and time are jet-exit velocity U_j , jet diameter D and $t=D/U_j$ respectively. The Reynolds and Mach numbers of the jet with the selected scales are $Re=U_jD/\nu\simeq 450~000~M=U_j/c_\infty=0.4$ respectively. This database is an extension of the previous work by Brès et al. (2018) and validated for the same nozzle configuration at M=0.9. The cylindrical coordinate system is centered at the jet-exit in the computational domain which extends over -10 < x < 50 in the axial direction and spreads from r=20 to r=50 in the radial direction in the jet.

Wall modelling and near-wall adaptive mesh refinement are employed on the internal nozzle surface, in addition to synthetic turbulence boundary conditions over -2.8 < x < -2.5 to mimic the boundary-layer trip in the experiment. The near-wall resolution was chosen based on an initial estimate of the nozzle-exit boundary-layer thickness in the companion experiment by Cavalieri et al. (2013) to produce approximately 10-20 LES cells in the developing boundary-layer region. The resulting wall-normal grid spacing in wall units y_{LES}^+ is of order O(70), and of order O(100) for the streamwise and azimuthal grid spacings for the present case. Therefore, the physics of the viscous sublayer is described using wall modelling, and the results in the (very) near-wall region should be considered with caution. Nevertheless, main boundary-layer dynamics, and in particular structures as large as the boundary-layer thickness are well resolved and accurately captured in the LES, as comparison with experimental measurements will show in a later stage of the paper. The total simulation time in acoustic units is $t = tc_{\infty}/D = 2000$ and the flow field is sampled with time intervals of $\Delta t = \Delta tc_{\infty}/D = 0.2$, where c_{∞} denotes

Experiment
$$4.2 \cdot 10^5$$
 $9.0 \cdot 10^{-2}$ $9.5 \cdot 10^{-3}$ $3.8 \cdot 10^4$ $4.0 \cdot 10^3$ LES $4.5 \cdot 10^5$ $8.9 \cdot 10^{-2}$ $8.4 \cdot 10^{-3}$ $4.0 \cdot 10^4$ $3.8 \cdot 10^3$

Table 2: Nozzle-exit boundary-layer integral parameters for the M=0.4 turbulent jet. Experimental results are reported in Cavalieri et al. (2013). Boundary-layer thickness δ_{99} is estimated as the wall-normal distance at which velocity reaches 99% of local mean centerline velocity U_c . Reynolds number based on the integral parameters are defined as $Re_{\delta} = U_c \delta/\nu$ and $Re_{\theta} = U_c \delta/\nu$.

the free-stream speed of sound. The corresponding sampling Strouhal number St_s based on jet-exit velocity and diameter is $St_s = f_s D/U_j = 12.5$ ($f_s = 1/\Delta t$), providing 10000 snapshots of the flow. The flow is simulated on an unstructured mesh; the LES data are interpolated onto a structured cylindrical grid and its parameters are summarised in table 1. A comprehensive description of the numerical simulation and the nozzle interior flow modelling can be found in Brès et al. (2017, 2018).

3. Analysis of nozzle flow

3.1. Nozzle mean-flow properties and single-point statistics

The objective of this section is to characterise the mean-flow state throughout the nozzle. Displacement δ_1 and momentum θ thicknesses of the nozzle boundary layer are estimated as

$$\delta_1(x) = \int_{0.5}^0 \left(1 - \frac{\overline{u_x}(x,r)}{\overline{u_x}(x,0)} \right) dr. \tag{3.1}$$

$$\theta(x) = \int_{0.5}^{0} \frac{\overline{u_x}(x,r)}{\overline{u_x}(x,0)} \left(1 - \frac{\overline{u_x}(x,r)}{\overline{u_x}(x,0)} \right) dr, \tag{3.2}$$

where $\overline{(.)}$ refers to time- and azimuthal-averaged values; u_x denotes streamwise velocity. Figure 1a shows the streamwise evolution of Reynolds number in terms of boundary-layer units. Nozzle-exit values of the boundary-layer parameters are summarised in table 2; these are compared with estimations made from hot-wire measurements in the corresponding experiment (Cavalieri et al. 2013), revealing a good agreement and suggesting that the boundary layer is turbulent at the nozzle exit, which is also corroborated by the value of shape factor $H = \delta_1/\theta$ approaching a value typical for zero-pressure-gradient boundary layers in figure 1b (Schlichting & Gersten 2016, p. 423). The large-eddy-simulation of the same nozzle with an operation condition M = 0.9 has been previously validated against the experiments in terms of nozzle-exit conditions. Here the current comparisons serve as a prior validation of these conditions for M = 0.4 so they are be not analysed further—rather the object of the analysis is the interior nozzle dynamics.

The straight circular cross-section and thin boundary layer ($\delta/r << 1$) allows curvature effects to be neglected and the mean turbulent nozzle boundary layer to be approximated as a flow over a flat plate (see Schlichting & Gersten 2016, p. 446). Velocity profiles can

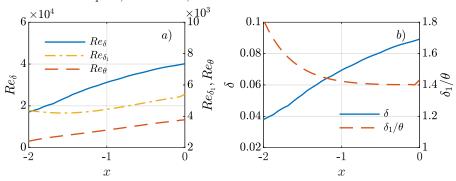


Figure 1: Streamwise evolution of (a) Reynolds number based on nozzle boundary-layer outer units and (b) nozzle boundary-layer thickness and shape factor $H = \delta_1/\theta$ for M = 0.4 jet.

thus be compared with results obtained from experimental and numerical data available in the literature. Schlatter & Örlü (2010) computed a canonical flat-turbulent-boundary layer using direct numerical simulation, providing well-resolved boundary-layer profiles at varying momentum-thickness-based Reynolds numbers, that facilitate an evaluation of the current nozzle profiles in terms of inner and outer units. The velocity scale for inner units is given by friction velocity $u_{\tau}/U_c = \sqrt{c_f/2}$, where c_f refers to skin-friction coefficient with local nozzle centerline velocity U_c . The associated length scale simply becomes ν/u_{τ} and the distance from the nozzle surface (y=0.5-r) and mean velocity scaled in inner units are written respectively as $y^+ = u_{\tau}y/\nu$ and $U^+ = U/u_{\tau}$.

The mean LES and DNS profiles are compared for two streamwise positions, at which the friction Reynolds numbers $Re_{\tau} = u_{\tau}\delta/\nu$ are equivalent. At x = -1.5, the LES mean velocity profile already shows reasonable agreement with DNS profile in figure 2 and collapses with a slope proportional to $1/\kappa$ in the overlap region—though the variance of streamwise velocity fluctuations is overestimated (figure 2(c)). Further downstream at x = -0.95, figure 2(f) shows that LES variance profile compares very well with those of DNS, and likewise mean velocity profile fits reasonably to the power and log laws (figure 2(d,e)). Overall, the comparisons corroborate the idea that the LES nozzle boundary layer develops into a turbulent regime far upstream of the nozzle-exit and its large-scale dynamics are captured by the LES.

3.2. Azimuthal structure of nozzle flow

The azimuthally periodic fluctuation field $q(x,r,\theta,t)$ —containing streamwise, radial and azimuthal velocities u_x , u_r , u_θ , respectively, density ρ and temperature T— is first decomposed into Fourier modes

$$q(x, r, \theta, t) = \sum_{m} \tilde{q}_{m}(x, r, t)e^{im\theta}, \qquad (3.3)$$

where \tilde{q}_m is the modal amplitude associated with azimuthal wavenumber m. Figure 3 shows the energy distribution of streamwise velocity fluctuations as a function of azimuthal wavenumber along $y^+\approx 185$ at several axial positions. It is seen that a large proportion of energy resides predominantly in higher-order azimuthal modes, and the peak is located at $m\approx 23$ for x=-1. Once the spectrum is presented as a function of pseudo-spanwise wavenumber, $\lambda_z=2\pi r/m$, the peak scales with boundary-layer thickness $\lambda_z/\delta\approx 1.5$. This matches results for the outer peak at $\lambda_z/\delta\approx 1$ in

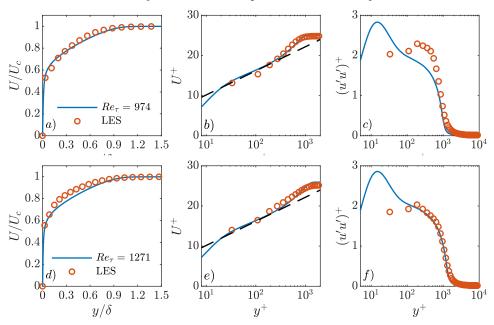


Figure 2: Nozzle boundary-layer profiles at x=-1.5 (top row) and x=-0.95 (bottom row): mean velocity in (a,d) outer and (b,e) inner variables; (c,f) streamwise Reynolds stress in inner variables. DNS data is taken from Schlatter & Örlü (2010) at $Re_{\tau}=974$ and 1271. Dashed lines in (b,e) is logarithmic law $U^{+}=\frac{1}{\kappa}log(y^{+})+C$ with $\kappa=0.384$ and C=4.17.

turbulent boundary layers (Eitel-Amor et al. 2014). These fluctuations, with azimuthal wavelength of the order of the boundary layer thickness, correspond to turbulent motions referred to as superstructures (Smits et al. 2011), which are elongated in the streamwise direction. These are the dominant structures in the velocity fluctuations far from the wall. However, with respect to the question we address, low-azimuthal wavenumbers have non-zero amplitudes throughout the nozzle. Since the jet wavepackets related to the peak sound radiation have low azimuthal wavenumber, it is indeed these components of the nozzle flow that we explore, in terms of their connection with downstream wavepackets and the modelling framework that would describe their behaviour within the nozzle.

3.3. Wavepackets in the nozzle

Under the assumption of ergodicity, different temporal segments of the signal can be treated as statistically independent realisations. The entire time signal is partitioned into 50% overlapping blocks containing 256 snapshots, providing $N_b = 78$ independent realisations. Short-time Fourier transforms are applied to each realisation to obtain the Fourier modes $\hat{q}_{m\omega}$,

$$\tilde{q}_m(x,r,t) = \int_{\omega} \hat{q}_{m\omega}(x,r)e^{-i\omega t}d\omega, \qquad (3.4)$$

where $\omega = 2\pi St$ refers to angular frequency. A Hann window is applied to time segments to mitigate spectral leakage. Estimates of power-spectral-density (p.s.d.) for a given frequency - azimuthal wavenumber (hereafter $m - \omega$) pair can be found using

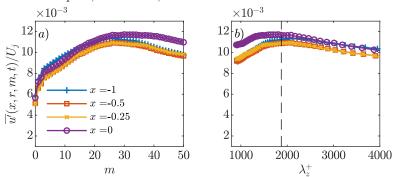


Figure 3: Root-mean square of streamwise velocity fluctuations as a function of azimuthal wavenumber at r = 0.4895, $y^+ \approx 185 - 188$: (a) scaled with jet-radius, (b) in pseudo-spanwise coordinates. Dashed-line indicates $1.5\delta_{99}$ at x = -1.

$$\hat{P}_{qq}(x,r) = \frac{1}{N_b} \sum_{i=1}^{N_b} \hat{q}_{m\omega}^{(i)}(x,r) \hat{q}_{m\omega}^{*(i)}(x,r), \tag{3.5}$$

where $\hat{q}_{m\omega}^{(i)}$ is the *i*-th segment, $\hat{q}_{m\omega}^{*(i)}$ its complex conjugate, and N_b is the total number of realisations. Figure 4(top row) tracks the axial envelope of the streamwise velocity fluctuations of the first three azimuthal modes along r=0.45, for three representative frequencies. All $m-\omega$ pairs of interest undergo a similar evolution: fluctuations experience a steep exponential growth in the initial region of the nozzle that ceases approximately around x=-1; there is then a slower amplitude decline—with frequency dependent decay rate—towards the jet-exit plane. Their amplitudes then amplify dramatically downstream of the jet exit. Finally figure 4(bottom row) presents the radial structure of the streamwise velocity component of the modes in the nozzle, revealing structures as large as the local boundary-layer thickness. In what follows, we explore whether the dynamics of these low-order nozzle structures are correlated with the downstream jet dynamics.

The foregoing results provide an initial characterisation of the flow dynamics upstream of the nozzle exit, that shows the turbulent nozzle flow to contain low-order azimuthal structures comparable in size to the thickness of the nozzle-boundary-layer. The first three azimuthal modes (m=0,1,2), whose downstream jet counterparts are important for sound generation, comprise a small percentage of the total turbulent kinetic energy, similar to what is observed in the jet. We now look to establish whether the dynamics of these low-order nozzle structures are correlated with their counterparts in the free-jet by means of cross-spectral-density.

Using the Fourier modes obtained from equation (3.4), cross-spectral-density (c.s.d.) between a correlation point (x', r') and all other points (x, r) in the flow domain for a given $m - \omega$ pair can be computed as

$$\hat{C}_{qq}(x, r, x', r', m, \omega) = \frac{1}{N_b} \sum_{i=1}^{N_b} \hat{q}_{m\omega}^{(i)}(x, r) \hat{q}_{m\omega}^{*(i)}(x', r'). \tag{3.6}$$

Figure 5 shows the c.s.d. of the axisymmetric streamwise velocity field with respect to a reference correlation point within the nozzle boundary-layer for St = 0.6, highlighting wavepacket activity both upstream and downstream of the jet exit, and significant

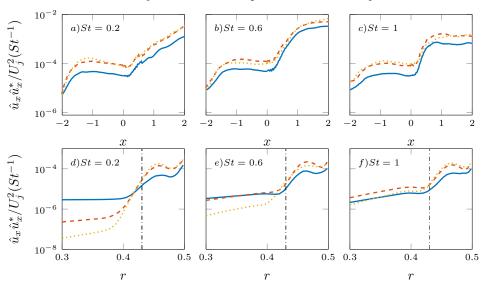


Figure 4: P.s.d. of streamwise velocity fluctuations for M = 0.4 jet. (a,b,c) Axial envelopes at r = 0.45. (d,e,f) Radial profiles at x = -1; local boundary thickness (-----). m = 0 (-----); m = 1 (-----); m = 2 (------).

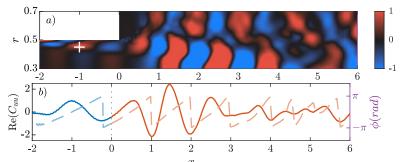


Figure 5: Cross-spectral-density of axisymmetric streamwise velocity fluctuations with point indicated by '+' for St=0.6: (a) c.s.d animation: $\blacksquare \blacksquare$, ± 1 of the power-spectral-density at the reference point (movie online); (b) axial envelope on r=0.45: Real part (solid line); Phase angle (dashed line). Vertical dotted-line indicates the nozzle-exit. Colour map is courtesy of Kovesi (2015).

correlations between these. This and the axial envelope plotted in figure 5b illustrate a synchronization between structures in the nozzle boundary-layer and jet wavepackets, suggesting that internal nozzle dynamics are strongly related to external jet dynamics.

3.4. Spectral Proper Orthogonal Decomposition (SPOD)

We now use SPOD as a basis to find coherent structures of low-azimuthal order in the nozzle boundary layer and the downstream region of the turbulent jet, and to further probe the connection between the nozzle and the jet regions. Similar to the previous section, this analysis is concerned with the first three azimuthal modes of the flow field. SPOD provides an orthogonal basis of modes according to their energy at a given frequency. The basis provides an optimal compression in terms of the fluctuation energy

with respect to a specified norm. Our SPOD analysis draws on the procedure proposed by Towne *et al.* (2018), which we briefly outline here.

To perform SPOD, the Fourier realisations obtained in equation (3.4) are first stored in a matrix $Q_{m\omega}$ for each $m - \omega$ pair

$$\mathbf{Q}_{m\omega} = \left[\hat{q}_{m\omega}^{(1)}, \ \hat{q}_{m\omega}^{(2)}, \ \hat{q}_{m\omega}^{(3)}, \dots, \hat{q}_{m\omega}^{(N_b)} \right]. \tag{3.7}$$

From this, a global two-point cross-spectral-density matrix $S_{m\omega}$ is calculated as

$$S_{m\omega} = Q_{m\omega} Q_{m\omega}^{\mathsf{H}},\tag{3.8}$$

with $(\cdot)^{\mathsf{H}}$ denoting Hermitian transpose. Finally, SPOD modes are obtained through eigendecomposition of the weighted cross-spectral-density matrix,

$$S_{m\omega}W = \Psi_{m\omega}\Lambda_{m\omega}\Psi_{m\omega}^{-1}.$$
(3.9)

Here, $\Psi_{m\omega}$ is the set of SPOD modes for a given $m-\omega$ pair, and its i^{th} column corresponds to the i^{th} SPOD mode ψ^i . The modes are ranked according to their energies contained in the diagonal eigenvalue matrix $\Lambda_{m\omega} = diag(\lambda^1, \lambda^2, ..., \lambda^{N_b})$. The mode with the highest energy is referred to as the leading or optimal mode and the lower energy modes are accordingly called sub-optimal modes. W is the weight matrix associated with numerical spatial integration and the compressible energy norm (Chu 1965; Hanifi et al. 1996) based on which a inner product is defined. SPOD modes satisfy the orthogonality relation under this weight,

$$\langle \psi^i, \psi^j \rangle_{\mathbf{W}} = \delta_{ij}. \tag{3.10}$$

with $\langle \cdot, \cdot \rangle$ the inner product. As shown by Towne *et al.* (2018), the modified cross-spectral matrix $\hat{S}_{m\omega} = Q_{m\omega}^{\mathsf{H}} W Q_{m\omega}$, has the same non-zero eigenvalues as (3.9)

$$\hat{\mathbf{S}}_{m\omega}\boldsymbol{\xi}_{m\omega} = \boldsymbol{\xi}_{m\omega}\tilde{\boldsymbol{\Lambda}}_{m\omega},\tag{3.11}$$

and the eigenvectors associated with the non-zero eigenvalues can be obtained through

$$\tilde{\boldsymbol{\Psi}}_{m\omega} = \boldsymbol{Q}_{m\omega} \boldsymbol{\xi}_{m\omega} \tilde{\boldsymbol{\Lambda}}_{m\omega}, \tag{3.12}$$

which renders the extraction of SPOD modes from large data more straightforward.

The weight matrix \boldsymbol{W} allows extracting SPOD modes to optimally describe dynamics in a specified flow domain (Freund & Colonius 2009). Two choices are considered in employing this weight. Firstly, we seek modes that maximise the energy downstream of the jet-exit and hence attribute zero weight to the nozzle region. These modes are referred to as 'Jet-Weighted' SPOD modes. Subsequently, the region downstream of the jet-exit is excluded to identify energy maximising modes in the nozzle; these are accordingly called 'Nozzle-Weighted' SPOD modes.

3.4.1. Convergence analysis

In addition to the SPOD analysis with the full data, we also conduct a convergence study by splitting the data into two subsets, each comprising half of the original set, and compute SPOD modes using each subset. A normalised inner product $\beta_{i,j}$ between each SPOD mode ψ_j educed from the full data and $\psi_{i,j}$ from subsets is then computed to evaluate the convergence for every $m - \omega$ pair,

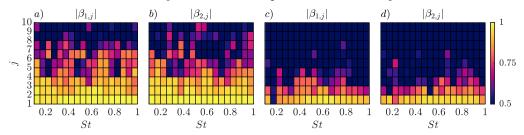


Figure 6: Convergence maps of SPOD modes for m = 0: (a,b) 'Nozzle-Weighted' SPOD modes; (c,d) 'Jet-Weighted' SPOD modes.

$$\boldsymbol{\beta_{i,j}}(m, St) = \frac{\langle \psi_{i,j}, \psi_j \rangle}{\|\psi_{i,j}\|_W \|\psi_j\|_W}$$
(3.13)

where the subscript i denotes the indices of subsets, j corresponds to the j^{th} SPOD mode and $\|\cdot\|$ refers to modulus. This expression leads to correlation coefficients with values between 0 and 1, where $\beta \approx 1$ for a given SPOD mode indicates a statistical convergence, i.e. the SPOD mode maintains its spatial organisation with an increasing number of realisations.

Figure 6 shows the correlation map obtained for the axisymmetric mode. It shows reasonably converged optimal modes both in 'Jet-Weighted' and 'Nozzle-Weighted' SPOD analyses, with correlation coefficients greater than 0.8. In the 'Nozzle-Weighted' SPOD, the level of agreement is retained for the first two sub-optimal modes for most frequencies; whereas in the 'Jet-Weighted' SPOD the correlation is around 0.6-0.7 for first sub-optimal modes, and drops to low levels for higher-order modes. The results altogether indicate that both SPOD analyses provide converged optimal modes for the modes we focus on throughout the paper. We observe similar trends for other $m-\omega$ modes, and provide their convergence maps in Appendix A.

3.4.2. Energy spectra

The SPOD eigenvalue spectra resolved as a function of frequency, for the axisymmetric and the first helical mode, is presented in figure 7. The energies are shown as a fraction of total energy for each $m-\omega$. Towne et al. (2018) have shown in their SPOD analysis of the same jet, analogous to 'Jet-Weighted' SPOD considered here (figure 7(b,d)), that low-azimuthal dynamics show a low-rank behaviour over a frequency range 0.2 < St < 2, i.e. a small number of modes account for the large proportion of the energy at given frequency. In the free-jet region, the associated physical mechanism is mostly due to the inflectional mean-velocity profile that leads to a well-known Kelvin-Helmholtz instability. On the other hand, we observe a low-rank behaviour in a more pronounced way in the 'Nozzle-Weighted' SPOD spectrum: the leading SPOD mode has at least more than one-third of the total fluctuation energy over a range of frequencies. It is accordingly anticipated that low-azimuthal nozzle dynamics would be predominantly characterised by this mode, and we aim to understand its underlying mechanism.

The analysis in § 4 will evaluate if the leading SPOD mode may be approximated by the optimal response obtained using resolvent analysis. While it would be desirable to also model the second and higher SPOD modes, this is usually more challenging, as amplification mechanisms become significantly weaker (Schmidt *et al.* 2018; Lesshafft *et al.* 2019). These trends persist also for other azimuthal modes, and their eigenvalue spectra are shown in § A.

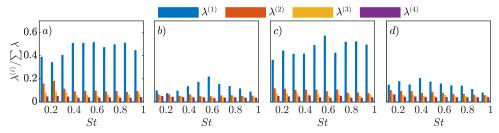


Figure 7: SPOD eigenvalue spectra for 'Nozzle-Weighted' (a,c) and 'Jet-Weighted' (b,d) as a function of frequency: (a,b) m = 0; (c,d) m = 1.

3.5. The link between nozzle structures and downstream wavepackets

Figure 8 shows the streamwise velocity component of the leading axisymmetric 'Jet-Weighted' SPOD mode for a range of frequencies. Wavepackets are clearly seen in the nozzle boundary layer and further downstream in the jet, and more pronounced compared to CSD, as SPOD filters out uncorrelated fluctuations. Wavepackets in the initial shearlayer are known to be associated with the Kelvin-Helmholtz instability mechanism, as the leading SPOD mode is accurately modelled as a Kelvin-Helmholtz wave with exponential growth in space (Gudmundsson & Colonius 2011; Cavalieri et al. 2013; Sasaki et al. 2017). Further downstream their dynamics exhibit the characteristics of non-modal evolution following the Orr mechanism, with further amplitude growth underpinned by the tilting of structures by the sheared mean flow (Tissot et al. 2017a,b; Schmidt et al. 2018; Lesshafft et al. 2019). These wavepackets appear to be coupled with wavepackets mainly supported within the nozzle boundary layer, which are clearly seen to tilt into the meanflow direction for St = 1 (figure 8e). Wavepackets in both regions are characterised by an increasing wavenumber with increasing frequency: this explains the poor wavepacket eduction within the nozzle at low frequencies both in SPOD and CSD (e.g. St = 0.2), for which wavelengths extend up to approximately five to six jet diameters from the nozzle-exit plane.

To determine whether the nozzle structures associated with jet wavepackets—educed via 'Jet-Weighted' SPOD— correspond to the most-energetic axisymmetric nozzle structures, figure 9 compares the streamwise velocity fields of the leading 'Jet-Weighted' (taken from figure 8) and 'Nozzle-Weighted' SPOD modes within the nozzle. This comparison clearly reveals, over a range of frequencies, that the leading axisymmetric SPOD modes within the nozzle, which the 'Jet-Weighted' SPOD modes show to be connected to the downstream axisymmetric jet dynamics, are also the most-energetic axisymmetric nozzle structures. Moreover, a similar conclusion can be made where the higher-order azimuthal modes are concerned (figure 10). Differences between the fields appear mainly as noise for the 'Jet-Weighted' modes inside the nozzle. Such modes have lower amplitudes inside the nozzle, as shown in figure 8, and this region is thus more prone to convergence issues. The dominant features inside the nozzle are nonetheless captured in a similar manner by both 'Nozzle-Weighted' and 'Jet-Weighted' SPOD modes.

The SPOD modes inside the nozzle have a wave behaviour. The phase speed is lower than the jet velocity, which characterises a predominantly hydrodynamic phenomenon. Such waves are similar to the spanwise coherent structures in the turbulent boundary layer over an airfoil, extracted by SPOD by Sano *et al.* (2019). As in the cited work, the streamwise velocity displays a change of phase in the wall-normal direction, with nearwall u fluctuations nearly in phase opposition with fluctuations for larger wall distances. Such phase jump of π is consistent with a critical-layer mechanism (Tissot *et al.* 2017b).

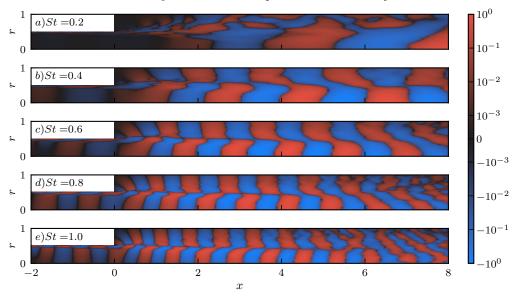


Figure 8: Streamwise velocity component of the leading 'Jet-Weighted' SPOD modes for m=0. The modes maximise the energy in the free-jet region, i.e. $x \in [0,30]$ and $r \in [0,6]$. Each field is normalised with its absolute value in the domain and the contour levels are distributed logarithmically.

Despite the low overall energy of azimuthal modes m=0,1,2 in the nozzle (as seen from figure 4), such coherent waves inside the nozzle are clearly connected to the downstream jet wavepackets, as seen in the SPOD modes displayed in figures 8-10.

We thus establish a connection between downstream wavepackets and structures observed in the turbulent nozzle boundary layer. It appears that where the nozzle region is concerned, the structures that dominate its low-order dynamics are also those that connect with the downstream wavepackets. Global resolvent analysis is used to model the nozzle boundary-layer structures educed using the 'Nozzle-Weighted' SPOD in the following section. Here and throughout, the results concerning this SPOD are reported and the prefix 'Nozzle-Weighted' is dropped.

4. Global resolvent analysis

We now model the educed nozzle boundary-layer structures through a global resolvent analysis, in which linearised Navier-stokes equations are recast as an input-output system. This framework is useful for the description of coherent structures in fluid systems with stable eigenvalues, and has been extensively employed in the study of turbulent jets (Garnaud et al. 2013; Schmidt et al. 2018; Lesshafft et al. 2019; Nogueira et al. 2019; Cavalieri et al. 2019; Pickering et al. 2020) and wall-bounded flows (McKeon & Sharma 2010; Hwang & Cossu 2010; Abreu et al. 2020). The dynamics are conceptually understood as being excited by external forcing that may be associated with ambient noise or non-linear flow interactions. We show that the locally parallel turbulent nozzle mean flow is marginally stable to the incompressible disturbances in Appendix B. We also regard the flow as incompressible in the resolvent analysis on account of the fact that the jet is isothermal and that density variation in the nozzle is almost negligible.

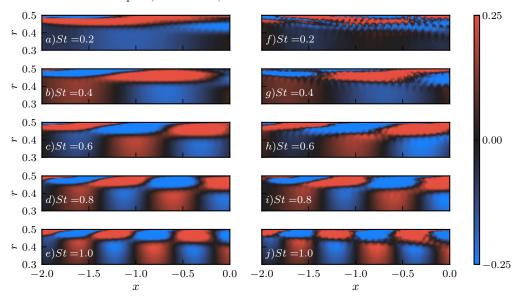


Figure 9: Streamwise velocity component of the leading SPOD mode in the nozzle at different frequencies for m=0: (a-e) 'Nozzle-Weighted' SPOD; (f-j) 'Jet-Weighted' SPOD. The 'Nozzle-Weighted' SPOD modes maximise the energy in the nozzle region, i.e. $x \in [-2.8,0]$ and $r \in [0,0.5]$. Each field is normalised with its absolute value in the nozzle.

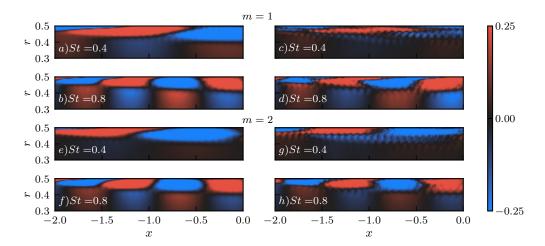


Figure 10: Streamwise velocity component of the leading SPOD mode in the nozzle at different frequencies for m=1 (a-d) and m=2 (e-h): 'Nozzle-Weighted' SPOD (left column); 'Jet-Weighted' SPOD (right column). Each field is normalised with its absolute value in the nozzle.

Moreover, the compressibility effects on the stability characteristics of turbulent jets play a little role at the Mach number of the studied jet (Michalke 1984, fig. 17).

Homogeneity of the mean flow in time and azimuthal direction permits the use of normal modes

$$\tilde{q}(x,r,\theta,t) = \hat{q}(x,r)e^{i(m\theta - \omega t)},\tag{4.1}$$

where q is the state vector containing the primitive flow variables— u_x, u_r, u_θ , and p that denote streamwise, radial, azimuthal velocities and pressure; m and ω refer to azimuthal wavenumber and angular frequency respectively. With the substitution of the perturbation ansatz, the incompressible linearised Navier-Stokes equations are arranged in matrix form as an input-output system that relates non-linear forcing terms and associated flow responses

$$(-i\omega \mathbf{I} - \mathbf{A})\hat{\mathbf{q}} = L\hat{\mathbf{q}} = B\hat{\mathbf{f}}, \tag{4.2a}$$

$$\hat{\mathbf{y}} = \mathbf{C}\hat{\mathbf{q}},\tag{4.2b}$$

where we seek most amplified linear responses to an associated forcing, considering a base flow that depends on x and r. The linear operators in the global analysis relate response and forcing in frequency - azimuthal wavenumber space, with L the linearised Navierstokes operator, \hat{q} flow response, and \hat{f} unknown input/forcing associated with non-linear terms. Note that the frequency and azimuthal wavenumber dependence of the operators is implicit, and all the related subscripts are dropped in the interest of simplicity. Matrices B and C are use to spatially restrict forcing and associated responses, which we define in a later stage of the paper. The relation between input and output can be established by introducing the resolvent operator R as

$$\hat{\mathbf{y}} = \mathbf{C} \mathbf{L}^{-1} \mathbf{B} \hat{\mathbf{f}} = \mathbf{R} \hat{\mathbf{f}}. \tag{4.3}$$

The objective of the resolvent analysis is to obtain a forcing of minimum norm that maximises the norm of an associated response. To this end, starting from the direct input-output system in eq. 4.2, an adjoint input-output system is first given by

$$\boldsymbol{L}^{\dagger} \boldsymbol{q}^{\dagger} = \boldsymbol{B}^{\dagger} \boldsymbol{f}^{\dagger}, \tag{4.4a}$$

$$\mathbf{y}^{\dagger} = \mathbf{C}^{\dagger} \mathbf{q}^{\dagger}, \tag{4.4b}$$

with adjoint operators given in discrete form by $L^{\dagger} = L^{\mathsf{H}}$, $B^{\dagger} = C^{\mathsf{H}}W_q$ and $C^{\dagger} = W_f^{-1}B^{\mathsf{H}}$. Using the resolvent operator R, an adjoint resolvent operator is thus defined as

$$\mathbf{R}^{\dagger} = \mathbf{C}^{\dagger} (\mathbf{L}^{\dagger})^{-1} \mathbf{B}^{\dagger}, \tag{4.5}$$

which allows to obtain forcing modes as eigenfunctions of the eigenvalue problem

$$\mathbf{R}^{\dagger} \mathbf{R} \mathbf{f} = \sigma^2 \mathbf{f}. \tag{4.6}$$

For a global analysis, with two-dimensional base-flow and eigenfunctions, this is a large eigenvalue problem more conveniently solved with iterative methods. We have applied the Arnoldi algorithm described by Martini et al. (2021), but differently from that work we have explicitly constructed sparse matrices, with x and r derivatives obtained with fourth-order finite differences and Chebyshev polynomials, respectively. Such sparse matrices allow fast solutions of linear systems using a sparse-matrix LU decomposition, and reduce memory requirements (Gennaro et al. 2013). For each iteration in the Arnoldi method, the action of $\mathbf{R}^{\dagger}\mathbf{R}$ onto a test forcing \mathbf{f}_i is obtained by computing

$$Lq_i = Bf_i, (4.7a)$$

$$\mathbf{y}_i = \mathbf{C}\mathbf{q}_i, \tag{4.7b}$$

$$\boldsymbol{L}^{\dagger} \boldsymbol{w}_i = \boldsymbol{B}^{\dagger} \boldsymbol{y}_i, \tag{4.7c}$$

$$\boldsymbol{f}_{i+1} = \boldsymbol{C}^{\dagger} \boldsymbol{w}_i, \tag{4.7d}$$

such that $\boldsymbol{f}_{i+1} = \boldsymbol{R}^{\dagger} \boldsymbol{R} \boldsymbol{f}_i$. Thus, the inverses of \boldsymbol{L} and \boldsymbol{L}^{\dagger} are not computed, as successive solutions of the above equations in Arnoldi iterations are obtained in an efficient manner by using the LU decompositions of \boldsymbol{L} and \boldsymbol{L}^{\dagger} .

A computational domain with $-5 \le x \le 4.1$ and $0 \le r \le 0.5$ was used, with a physical domain given by $-3.5 \le x \le 0$ and sponge zones upstream and downstream of this region. The forcing matrix B restricts the spatial support of the forcing to lie within the computational domain, by taking B as a diagonal matrix with 1 to consider forcing in the momentum equations inside the computational domain, and 0 for points in the sponge zones, or for the continuity equation. Similarly, the observation matrix Cconsiders only responses within the domain $-2.8 \le x \le 0$ used in the SPOD analysis, with a similar diagonal matrix with 1 and 0 elements. Despite such abrupt transitions, the linearised operator considers the entire domain; as such, flow responses are smooth functions, extending into the sponge zones, but only fluctuations inside the region of interest determined by the C matrix are considered in the computation of the gains. The turbulent mean flow obtained from the LES was interpolated on a grid where a discretisation in 200 points in streamwise and 100 points in radial direction was used. The mean flow from the LES is also used in the sponge zone with x > 0; for the upstream sponge zone with x < -3.5 the LES mean profile taken at x = -3.5 was used as a parallel flow. As these sponge-zone regions have zero forcing, as specified by the B matrix, they serve solely to damp outgoing disturbances and thus the specific details of the mean flow do not matter. The sponge zones were implemented as damping terms in the momentum equation, with magnitude increasing as a quadratic function in x, such that damping and its x derivative are zero at the ends of the computational domain, and increase progressively as fluctuations enter a sponge zone. The damping magnitude was adjusted to avoid spurious reflections, and, for the lengths of sponge zones used here, changes in the magnitude around the chosen value do not lead to observable changes in the results. Homogeneous Dirichlet boundary conditions were applied at the end of the sponge zones. The Arnoldi method was set up using 50 iterations, which was sufficient to converge the leading modes. Changes in the numerical parameters led to negligible differences in the results.

A Reynolds number of $3 \cdot 10^4$ was considered, as in the global resolvent analysis of jets by Schmidt *et al.* (2018). This value was seen in that work to be sufficiently high to attain asymptotic trends in the resolvent analysis, while maintaining at the same time moderate computational cost. Although not shown here, higher values of Re did not lead to significant changes for global resolvent modes inside the nozzle.

Gain curves, resolved as a function of frequency, for the axisymmetric disturbances are shown in figure 11. It is seen that the gain ratio between the optimal and sub-optimal resolvent modes are of same order. This is particularly pronounced at lower St: the low-gain separation suggests that the specific details of the forcing will likely be of significance for the linear flow response mode. Suboptimal modes show very similar gains, and thus no clear amplification mechanism appears other than the leading one. Accordingly, we will not attempt to compare suboptimal resolvent modes with higher-order SPOD modes, and focus instead on the leading SPOD and resolvent modes. Figure 12 shows a comparison of velocity fluctuation profiles between the resolvent response and SPOD modes. Over a range of frequencies, radial envelope and support of the nozzle wavepackets are retained

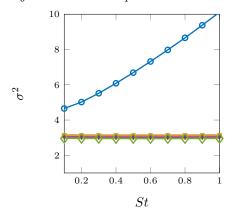


Figure 11: Gain curves of the global resolvent analysis for m=0: \circ Optimal mode; $\times, \square, +, \diamond$ Suboptimal modes in sequential order.

by the resolvent modes, although they do not precisely capture the peak radial position of the SPOD modes. A comparison of radial velocity fluctuations similarly show a fair agreement (figure 13), indicating that local characteristics of the nozzle wavepackets can be approximated by the resolvent response modes. We next compare global shapes of the leading SPOD and the optimal resolvent modes in figure 14. The figure shows that spatial organisation and essential characteristics of the nozzle wavepackets are reproduced by the resolvent response modes: the resolvent analysis provides axially organised structures that match SPOD modes, and these structures tilt into the mean-flow direction towards the nozzle-exit plane. In the global resolvent analysis the gain ratio between the optimal and sub-optimal modes for low St becomes close to 1 (figure 11), and the streamwise support of both resolvent and SPOD modes exceed the nozzle length, which help explaining the discrepancies.

Several studies have shown that in the downstream region of turbulent jets, and particularly in regions where Kelvin-Helmholtz mode becomes stable, the dowstream evolution of wavepackets is underpinned by the Orr mechanism which is responsible for non-modal growth of disturbances in a convectively stable turbulent mean flow (Tissot et al. 2017a; Towne et al. 2018; Schmidt et al. 2018; Lesshafft et al. 2019), and also appears to play a key role in the evolution of perturbations in logarithmic layer of turbulent boundary layers (Jiménez 2013). One of its defining features is the successive amplification and decay of radial/wall-normal velocity fluctuations, accompanied by streamwise tilting of boundarylayer structures into the mean-flow direction. A comparison is therefore made between the leading SPOD and resolvent response modes in terms of streamwise envelopes of radial velocity fluctuations to determine whether this mechanism is active in the nozzle boundary layer. In figure 15, we select three frequency - wavenumber pairs from the axisymmetric optimal resolvent response and SPOD modes and compare their streamwise evolution of radial velocity fluctuations at several radial positions r > 0.38 in the nozzle region. It is seen that the optimal response follows the initial trend of amplitude growth of the SPOD modes; the discrepancies further downstream may be attributed to the fact that the resolvent modes are calculated in a fully internal flow, hence the amplitude saturation of SPOD modes associated with nozzle-lip effects are not captured in the resolvent analysis. An extension of this analysis including the downstream jet, similarly to Garnaud et al. (2013) and Lesshafft et al. (2019), is thus of interest. However, this would lead to a significantly higher computational cost in order to accurately resolve the

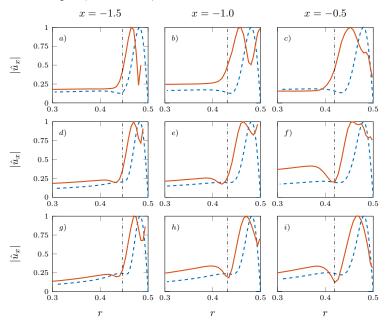


Figure 12: Comparison of streamwise velocity (m=0): Leading SPOD (red solid lines) and optimal resolvent response modes (blue dashed lines); St=0.2 (a-c), St=0.5 (d-f), St=0.8 (g-i). Dotted line is the local boundary-layer thickness.

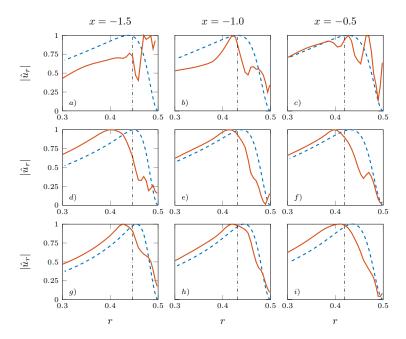


Figure 13: Comparison of radial velocity (m=0): Leading SPOD (red solid lines) and optimal resolvent response modes (blue dashed lines); St=0.2 (a-c), St=0.5 (d-f), St=0.8 (g-i). Dotted line is the local boundary-layer thickness.

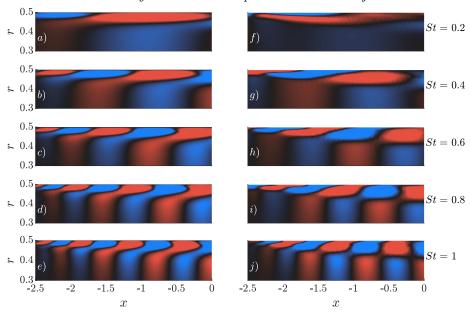


Figure 14: Streamwise velocity of (a-e) optimal resolvent response and (f-j) SPOD modes within the nozzle (m=0) Real part is shown. ($\blacksquare \blacksquare \blacksquare$, ± 0.25 of the maximum absolute value in the nozzle)

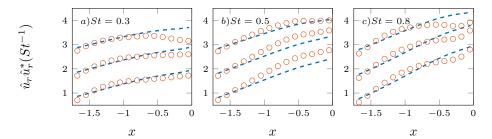


Figure 15: Evolution of radial velocity fluctuations (m = 0) along several axial slices: leading SPOD (red dots) and optimal response modes (blue dashed lines). From bottom to top for each subplot: r = 0.38, 0.4, 0.42. The curves are shifted by increment of 1 with increasing r. The modes are normalised by their corresponding amplitudes at x = -1.5.

thin boundary and shear layer close to the nozzle lip, which is outside the scope of the present work.

Finally, optimal forcing fields are shown in figure 16, where a tilting of the forcing modes against the mean shear at angle 45°, characteristic of the Orr mechanism, is evident. Equally informative is the overlap of the forcing and responses: the response modes are mostly activated near their spatial support (figures 14 and 16). This suggest that an analysis based on a locally parallel mean flow may also be an appropriate departure point for modelling nozzle wavepackets. Although such forcing modes are optimal in driving structures inside the nozzle, they are similar to the optimal forcing inside the nozzle that excite downstream wavepackets, as found in global resolvent analysis by Garnaud et al. (2013) and Lesshafft et al. (2019). They showed that the associated Kelvin-Helmholtz instability mechanism is most efficiently activated by the Orr mechanism inside

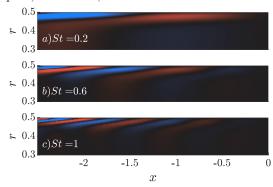


Figure 16: Optimal forcing modes associated x with the largest gain for m = 0. ($\blacksquare = 0$, ± 0.25 of the maximum absolute value in the nozzle)

the nozzle. The present analysis with the turbulent nozzle mean flow confirms that the forcing excite wavy disturbances inside the nozzle, which are advected and trigger the jet wavepackets.

5. Conclusions and outlook

We have considered a subsonic turbulent jet issuing from a cylindrical nozzle at high Reynolds number, by exploiting large-eddy simulation data, to study how fluctuations in the turbulent boundary layer inside the nozzle excite large-scale structures responsible for sound generation in the jet.

The nozzle mean flow is first characterised in terms of integral boundary-layer quantities, and comparisons with canonical zero-pressure-gradient turbulent boundary layers in the literature confirm the turbulent state of the nozzle flow upstream of the jet exit. Azimuthal decomposition of the streamwise velocity field reveals that low azimuthal wavenumbers contain significantly lower, but non-zero, fluctuation levels with respect to the higher wavenumbers, similar to the azimuthal structure observed downstream of the jet exit (Cavalieri et al. 2013).

The fluctuations of low azimuthal wavenumbers in the nozzle boundary layer are shown to have significant cross-spectral density with fluctuations in the region downstream of the jet exit, indicating that two dynamics are connected. SPOD analysis, used to educe wavepackets in both regions, reveals a link between coherent structures in the nozzle and jet regions. The analysis shows that the most-energetic, low-order azimuthal nozzle boundary-layer structures are those that drive the downstream jet dynamics.

The nozzle wavepackets are characterised using a global resolvent analysis of the turbulent mean flow, in which non-modal linear dynamics are understood to be driven by non-linear flow interactions treated as an external forcing. The results show that salient features of the educed nozzle boundary-layer structures can be described by optimal response modes in resolvent framework. The associated forcing structures are found to tilt against mean-shear in the boundary layer. This, along with streamwise growth and decay of radial velocity fluctuations seen in the data and described by resolvent response modes, suggest that the nozzle boundary-layer structures that excite wavepackets downstream of the jet exit are underpinned by non-modal dynamics; specifically, the Orr mechanism.

The results suggest that reduced-order modelling frameworks for wavepackets should include the flow within the nozzle as the dynamics here likely play an important role in fixing the amplitude of wavepackets in turbulent jets, consistent with other studies that

highlight the importance of the nozzle boundary layer (Fontaine et al. 2015; Brès et al. 2018). The global resolvent analysis, restricted to the region inside the nozzle, leads to structures in fair agreement with the SPOD modes. This suggests that a global analysis including the downstream jet may capture the excitation process of Kelvin-Helmholtz wavepackets. However, proving this last point is beyond the scope of the present work, which shows, for the first time, boundary-layer structures connected to the downstream wavepackets. The presence of wavepackets as large as nozzle boundary-layer thickness also raises the question of their exploitation for flow and noise control.

Acknowledgements

The LES studies were supported by NAVAIR SBIR projects with computational resources provided by DoD HPCMP.

Declaration of interests

The authors report no conflict of interest.

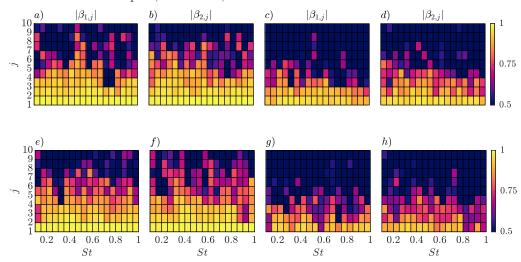


Figure 17: Convergence maps of SPOD modes for m = 1 (top row) and m = 2 (bottom row): (a,b,e,f) 'Nozzle-Weighted' SPOD modes; (c,d,g,h) 'Jet-Weighted' SPOD modes.

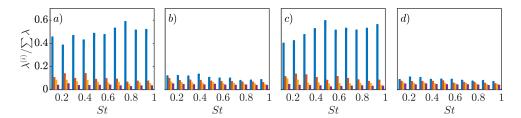


Figure 18: SPOD eigenvalue spectra for 'Nozzle-Weighted' (a,c) and 'Jet-Weighted' (b,d) as a function of frequency: (a,b) m = 2; (c,d) m = 3.

Appendix A. SPOD of helical modes

Convergence analyses of SPOD are made for the first two helical modes (m=1,2) and figure 17 shows the associated convergence maps. Similar to the axisymmetric disturbances, the leading modes in both 'Nozzle-Weighted' and 'Jet-Weighted' are seen converged for the frequencies we analyse throughout the paper. The energy spectra presented in figure 18 show that the 'Nozzle-Weighted' leading mode contains the large fraction of the energy over a range of frequencies, similar to the observations made for the axisymmetric mode.

Appendix B. Local linear stability analysis

We first consider the linear spatial stability of incompressible disturbances on a locally parallel mean flow in a circular nozzle. Homogeneity of the mean flow in time, streamwise and azimuthal directions permits the use of normal modes

$$\tilde{q}(x, r, \theta, t) = \hat{q}(r)e^{i(\alpha x + m\theta - \omega t)},$$
(B1)

where we maintain the notation introduced in the resolvent analysis. In addition, α refers to streamwise wavenumber. Following the substitution of the perturbation ansatz into

the linearised, incompressible Navier-Stokes equations, the equation system can be recast as a generalised eigenvalue problem as

$$\mathcal{L}\hat{q}_{m\omega} = \alpha \mathcal{F}\hat{q}_{m\omega},\tag{B2}$$

whose solution for a given Reynolds number, real angular frequency ω and azimuthal wavenumber m results in eigenmodes $\hat{q}_{m\omega}(r)$ with associated complex eigenvalues α . Spatial growth or decay of a stability eigenmode is governed by the imaginary part of the streamwise wavenumber: if $\alpha_i < 0$ the disturbance will grow exponentially in the positive streamwise direction, whereas it will experience a decay if $\alpha_i > 0$. The complete form of the equation (B2) includes α^2 viscous terms associated with secondorder axial derivatives of perturbations, which are excluded in the current analysis, similar to what has been done in Rodríguez et al. (2015) and Gudmundsson & Colonius (2011). Li & Malik (1997) have shown that excluding these terms removes the upstream traveling vorticity and entropy waves from the spectrum, and has negligible effect on other branches. This is also verified in the current work; omitting these terms does not influence the boundary-layer and free-stream modes we consider.

A pseudospectral method is used for of the system of equations. This results in differentitation matrices for derivatives along the radial direction. Chebyshev collocation points are used to discretise the computational domain, with a numerical grid spanning from the nozzle centerline up to the nozzle-wall $(0.5 \ge r > 0)$. The convergence of the boundary-layer and free-stream eigenmodes is achieved with $N_c = 181$ discretisation points. The discrete form of the set of equations in (B2) and the mean flow used in the analysis are reported in Appendix B.2.

On the wall (r = 0.5), the no-slip condition is applied for three velocity components in conjunction with the Neumann boundary condition for pressure (Khorrami et al. 1989),

$$\hat{u}_r = \hat{u}_r = \hat{u}_\theta = 0 \quad \hat{p}' = 0.$$
 (B3)

At the jet centerline $(r \to 0)$, particular treatment is required to obtain a bounded solution. For an incompressible flow, these conditions are applied following Khorrami et al. (1989)

$$m = 0$$
 : $\hat{u}'_r = \hat{u}_r = \hat{u}_\theta = 0$, $\hat{p}' = 2\hat{u}''_r/Re$ (B4)

$$m = 0$$
 : $\hat{u}'_x = \hat{u}_r = \hat{u}_\theta = 0$, $\hat{p}' = 2\hat{u}''_r/Re$ (B 4)
 $|m| = 1$: $\hat{u}_x = \hat{p} = \hat{u}'_r = 0$, $\hat{u}_\theta = i\hat{u}_r$ (B 5)

$$|m| > 1$$
 : $\hat{u}_x = \hat{u}_r = \hat{p} = 0$. (B6)

The governing equations are made non-dimensional using the local mean nozzle centerline velocity U_c^* and displacement thickness of the boundary layer δ_1^* at a given axial position x_0^* : this leads to Reynolds number of $Re_{\delta_1} = U_c^* \delta_1^* / \nu$. Using these characteristic scales, angular frequency ω , streamwise wavenumber α and velocity simply become

$$U = \frac{U^*}{U_c^*}, \qquad \delta_1 = \delta_1^*/D^*, \qquad \omega = 2\pi S t \delta_1^{x_0}, \qquad \alpha_D = \alpha^* D^*, \qquad \alpha = \alpha_D \delta_1^{x_0}. \quad (B7)$$

Note that the Strouhal number is based on the nozzle diameter D^* and the jet-exit centerline velocity U_i^* , i.e. $St = f^*D^*/U_i^*$. The turbulent mean nozzle flow is approximated by a velocity function for zero-pressure-gradient boundary-layer flows (Monkewitz et al. 2007). The composite function can be simply written in terms of wall distance in inner units and displacement-thickness-based Reynolds number,



24

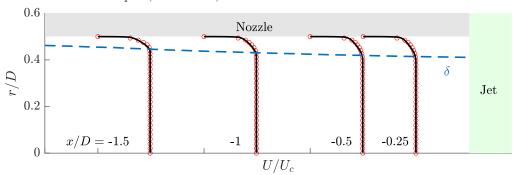


Figure 19: Streamwise mean flow profiles in the nozzle. U/U_c is plotted with U_c as local nozzle centerline velocity. Black solid lines are velocity profiles obtained through analytical fit of Monkewitz *et al.* (2007).

$$U = f(y^+, Re_{\delta_1}). \tag{B8}$$

The analytical velocity function ensures well-behaved and smooth radial derivatives and can be found in concise form in Cossu *et al.* (2009). Figure 19 presents comparison between the fit and the LES mean nozzle flow at several streamwise stations.

B.1. Eigenvalue spectra

Since the mean boundary-layer profiles at different axial positions are qualitatively similar, solution of the eigenvalue-problem in different turbulent regions of the nozzle produces nearly indistinguishable eigenspectra. The first quadrant of the spectra for axisymmetric disturbances at x=-1 is shown in figure 20. Eigenvalues can be readily classified into two families: free-stream and boundary-layer modes, and both branches are stable. Modes in the free-stream branch lie roughly on a line parallel to the α_i axis, with a phase speed $c_p = \omega/k$ approximately equal to the mean centerline velocity. These modes are advected by uniform mean flow and eventually damped by viscosity in the streamwise direction (Grosch & Salwen 1978). The boundary-layer branch consists of a cluster of modes with varying phase speeds. The streamwise velocity component of the least-stable eigenmodes from each branch are plotted in figure 20g.

Besides the class of eigenmodes introduced above, the axisymmetric eigenmodes can be further regrouped into two families: pairs of meridional and torsional modes (Böberg & Brosa 1988; Tumin 1996). A meridional mode has \hat{u}_x , \hat{u}_r , \hat{p} components with non-zero amplitudes and azimuthal velocity component \hat{u}_θ equal to zero. On the other hand, a torsional mode has \hat{u}_θ with non-zero amplitude, while the other velocity and pressure components are equal to zero. The torsional modes appear due to the decoupling of the azimuthal momentum conservation equation from other equations for m = 0.

B.2. Matrix operators for linearised Navier-Stokes equations

The matrix form of the eigenvalue problem considered in the equation (B2) is given as follows

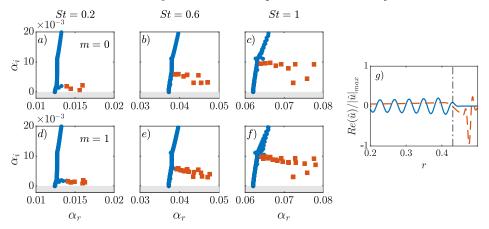


Figure 20: Eigenvalue spectra at $x_0 = x = -1$ for (a-c) m = 0 and (d-f) m = 1.

Boundary-layer modes; • Free-stream modes. g) Real part of streamwise velocity: eigenmodes from free-stream (solid line) and boundary-layer (dashed line) branches.

$$\begin{bmatrix} L_{11} & L_{12} & 0 & 0 \\ 0 & L_{22} & L_{23} & L_{24} \\ 0 & L_{32} & L_{33} & L_{34} \\ 0 & L_{42} & L_{43} & L_{44} \end{bmatrix} \begin{bmatrix} \hat{u} \\ \hat{v} \\ \hat{p} \end{bmatrix} = \alpha \begin{bmatrix} F_{11} & 0 & 0 & F_{14} \\ 0 & F_{22} & 0 & 0 \\ 0 & 0 & F_{33} & 0 \\ F_{41} & 0 & 0 & 0 \end{bmatrix} \begin{bmatrix} \hat{u} \\ \hat{v} \\ \hat{w} \\ \hat{p} \end{bmatrix}$$
(B9)

with 0 and I as, respectively, zero and identity matrices of $N \times N$ dimensions. N is the number of Chebyshev collocation points. D denotes the first order derivative in the radial direction. m and ω are azimuthal wavenumber and angular frequency respectively, and Re is Reynolds number.

$$\Delta = -\frac{m^2}{r^2} + \frac{1}{r}\frac{\partial}{\partial r} + \frac{\partial^2}{\partial r^2}$$
 (B 10)

$$C = \frac{2im}{r^2} \tag{B11}$$

$$L_{11} = -i\omega I - \frac{\Delta}{Re}, \qquad L_{12} = \frac{\partial u}{\partial r}$$
 (B 12)

$$L_{33} = L_{22} = -i\omega I - \left(\Delta - \frac{1}{r}\right)\frac{1}{Re}, \qquad L_{23} = \frac{C}{Re}$$
 (B 13)

$$L_{24} = \frac{\partial}{\partial r}, \qquad L_{32} = \frac{-C}{Re}$$
 (B 14)

$$L_{34} = L_{43} = \frac{im}{r}, \qquad L_{42} = \frac{1}{r} + \frac{\partial}{\partial r}$$
 (B 15)

$$F_{11} = F_{22} = F_{33} = -iU$$
 $F_{14} = F_{41} = -iI$ (B 16)

REFERENCES

- ABREU, L. I., CAVALIERI, A. V. G., SCHLATTER, P., VINUESA, R. & HENNINGSON, D. S. 2020 Spectral proper orthogonal decomposition and resolvent analysis of near-wall coherent structures in turbulent pipe flows. *Journal of Fluid Mechanics* 900, A11.
- BATT, R. G. 1975 Layer some measurements on the effect of tripping the two-dimensional shear. AIAA Journal 13 (2), 245–247.
- Beneddine, S., Sipp, D., Arnault, A., Dandois, J. & Lesshafft, L. 2016 Conditions for validity of mean flow stability analysis. *Journal of Fluid Mechanics* **798**, 485–504.
- BÖBERG, L. & BROSA, U. 1988 Onset of turbulence in a pipe. Zeitschrift für Naturforschung A ${\bf 43}$ (8-9), 697–726.
- BOGEY, C. & BAILLY, C. 2010 Influence of nozzle-exit boundary-layer conditions on the flow and acoustic fields of initially laminar jets. *Journal of Fluid Mechanics* **663**, 507–538.
- Bradshaw, P. 1966 The effect of initial conditions on the development of a free shear layer. Journal of Fluid Mechanics 26 (2), 225–236.
- Breakey, D. E., Jordan, P., Cavalieri, A. V., Nogueira, P. A., Léon, O., Colonius, T. & Rodríguez, D. 2017 Experimental study of turbulent-jet wave packets and their acoustic efficiency. *Physical Review Fluids* **2** (12), 124601.
- Brès, G. A., Ham, F. E., Nichols, J. W. & Lele, S. K. 2017 Unstructured large-eddy simulations of supersonic jets. AIAA journal pp. 1164–1184.
- Brès, G. A., Jordan, P., Jaunet, V., Le Rallic, M., Cavalieri, A. V., Towne, A., Lele, S. K., Colonius, T. & Schmidt, O. T. 2018 Importance of the nozzle-exit boundary-layer state in subsonic turbulent jets. *Journal of Fluid Mechanics* 851, 83–124.
- BRÈS, G. A. & LELE, S. K. 2019 Modelling of jet noise: a perspective from large-eddy simulations. *Philosophical Transactions of the Royal Society A* **377** (2159), 20190081.
- BRIDGES, J. & HUSSAIN, A. 1987 Roles of initial condition and vortex pairing in jet noise. Journal of Sound and Vibration 117 (2), 289–311.
- Cavalieri, A. V., Jordan, P. & Lesshafft, L. 2019 Wave-packet models for jet dynamics and sound radiation. *Applied Mechanics Reviews* 71 (2), 020802.
- CAVALIERI, A. V., RODRÍGUEZ, D., JORDAN, P., COLONIUS, T. & GERVAIS, Y. 2013 Wavepackets in the velocity field of turbulent jets. *Journal of fluid mechanics* **730**, 559–592.
- Chu, B.-T. 1965 On the energy transfer to small disturbances in fluid flow (part i). *Acta Mechanica* 1 (3), 215–234.
- CITRINITI, J. & GEORGE, W. K. 2000 Reconstruction of the global velocity field in the axisymmetric mixing layer utilizing the proper orthogonal decomposition. *Journal of Fluid Mechanics* 418, 137–166.
- COSSU, C., PUJALS, G. & DEPARDON, S. 2009 Optimal transient growth and very large—scale structures in turbulent boundary layers. *Journal of Fluid Mechanics* **619**, 79–94.
- CRIGHTON, D. & GASTER, M. 1976 Stability of slowly diverging jet flow. *Journal of Fluid Mechanics* 77 (2), 397–413.
- Crow, S. C. & Champagne, F. 1971 Orderly structure in jet turbulence. *Journal of Fluid Mechanics* 48 (3), 547–591.
- EITEL-AMOR, G., ÖRLÜ, R. & SCHLATTER, P. 2014 Simulation and validation of a spatially evolving turbulent boundary layer up to $re\theta = 8300$. International Journal of Heat and Fluid Flow 47, 57–69.
- Fontaine, R. A., Elliott, G. S., Austin, J. M. & Freund, J. B. 2015 Very near-nozzle shear-layer turbulence and jet noise. *Journal of Fluid Mechanics* 770, 27–51.
- FREUND, J. & COLONIUS, T. 2009 Turbulence and sound-field pod analysis of a turbulent jet. International Journal of Aeroacoustics $\bf 8$ (4), 337–354.
- Garnaud, X., Lesshafft, L., Schmid, P. & Huerre, P. 2013 The preferred mode of incompressible jets: linear frequency response analysis. *Journal of Fluid Mechanics* **716**, 189–202.
- Gennaro, E., Rodríguez, D., Medeiros, M. & Theofilis, V. 2013 Sparse techniques in global flow instability with application to compressible leading-edge flow. *AIAA journal* 51 (9), 2295–2303.

- GROSCH, C. E. & SALWEN, H. 1978 The continuous spectrum of the orr-sommerfeld equation. part 1. the spectrum and the eigenfunctions. *Journal of Fluid Mechanics* 87 (1), 33–54.
- GROSCHE, F. 1974 Distributions of sound source intensities in subsonic and supersonic jets. In AGARD, Conf. Proc., 1974, , vol. 131, pp. 4–1.
- Gudmundsson, K. & Colonius, T. 2011 Instability wave models for the near-field fluctuations of turbulent jets. *Journal of Fluid Mechanics* **689**, 97–128.
- Hanifi, A., Schmid, P. J. & Henningson, D. S. 1996 Transient growth in compressible boundary layer flow. *Physics of Fluids* 8 (3), 826–837.
- HILL JR, W. G., JENKINS, R. C. & GILBERT, B. L. 1976 Effects of the initial boundary-layer state on turbulent jet mixing. AIAA journal 14 (11), 1513–1514.
- HUSSAIN, A. & ZEDAN, M. 1978a Effects of the initial condition on the axisymmetric free shear layer: Effect of the initial fluctuation level. *The Physics of Fluids* **21** (9), 1475–1481.
- Hussain, A. & Zedan, M. 1978b Effects of the initial condition on the axisymmetric free shear layer: Effects of the initial momentum thickness. The Physics of Fluids 21 (7), 1100–1112.
- HWANG, Y. & COSSU, C. 2010 Linear non-normal energy amplification of harmonic and stochastic forcing in the turbulent channel flow. *Journal of Fluid Mechanics* **664**, 51–73.
- JIMÉNEZ, J. 2013 How linear is wall-bounded turbulence? Physics of Fluids 25 (11), 110814.
- JORDAN, P. & COLONIUS, T. 2013 Wave packets and turbulent jet noise. Annual review of fluid mechanics 45, 173–195.
- JORDAN, P., ZHANG, M., LEHNASCH, G. & CAVALIERI, A. V. 2017 Modal and non-modal linear wavepacket dynamics in turbulent jets. In 23rd AIAA/CEAS Aeroacoustics Conference, p. 3379.
- Kaiser, T. L., Lesshafft, L. & Oberleithner, K. 2019 Prediction of the flow response of a turbulent flame to acoustic pertubations based on mean flow resolvent analysis. *Journal of Engineering for Gas Turbines and Power* **141** (11).
- Khorrami, M. R., Malik, M. R. & Ash, R. L. 1989 Application of spectral collocation techniques to the stability of swirling flows. *Journal of Computational Physics* 81 (1), 206–229.
- KOVESI, P. 2015 Good colour maps: How to design them. arXiv preprint arXiv:1509.03700 .
- Lesshafft, L., Semeraro, O., Jaunet, V., Cavalieri, A. V. & Jordan, P. 2019 Resolvent-based modeling of coherent wave packets in a turbulent jet. *Physical Review Fluids* 4 (6), 063901.
- Li, F. & Malik, M. R. 1997 Spectral analysis of parabolized stability equations. *Computers & fluids* **26** (3), 279–297.
- Lumley, J. L. 1967 The structure of inhomogeneous turbulent flows. Atmospheric turbulence and radio wave propagation .
- MAESTRELLO, L. & McDaid, E. 1971 Acoustic characteristics of a high-subsonic jet. AIAA Journal 9 (6), 1058–1066.
- MARTINI, E. , RODRÍGUEZ, D. , TOWNE, A. & CAVALIERI, A. V. 2021 Efficient computation of global resolvent modes. Journal of Fluid Mechanics in press .
- MCKEON, B. & SHARMA, A. 2010 A critical-layer framework for turbulent pipe flow. *Journal of Fluid Mechanics* **658**, 336–382.
- MICHALKE, A. 1971 Instabilitaet eines kompressiblen runden freistrahis unter beruecksichtigung des einflusses der strahigrenzschichtdicke (instability of a compressible circular jet considering the influence of the thickness of the jet boundary layer). Tech. Rep.. DEUTSCHE FORSCHUNGS-UND VERSUCHSANSTALT FUER LUFT-UND RAUMFAHRT EV BERLIN
- MICHALKE, A. 1984 Survey on jet instability theory. *Progress in Aerospace Sciences* **21**, 159–199.
- MOLLO-CHRISTENSEN, E. 1967 Jet Noise and Shear Flow Instability Seen From an Experimenter's Viewpoint. *Journal of Applied Mechanics* **34** (1), 1–7.
- Monkewitz, P. A., Chauhan, K. A. & Nagib, H. M. 2007 Self-consistent high-reynoldsnumber asymptotics for zero-pressure-gradient turbulent boundary layers. *Physics of Fluids* **19** (11), 115101.
- MOORE, C. 1977 The role of shear-layer instability waves in jet exhaust noise. *Journal of Fluid Mechanics* 80 (2), 321–367.
- Morra, P., Nogueira, P. A. S., Cavalieri, A. V. G. & Henningson, D. S. 2021 The

- colour of forcing statistics in resolvent analyses of turbulent channel flows. *Journal of Fluid Mechanics* **907**, A24.
- Muralidhar, S. D., Podvin, B., Mathelin, L. & Fraigneau, Y. 2019 Spatio-temporal proper orthogonal decomposition of turbulent channel flow. *Journal of Fluid Mechanics* 864, 614–639.
- NOGUEIRA, P. A., CAVALIERI, A. V., JORDAN, P. & JAUNET, V. 2019 Large-scale streaky structures in turbulent jets. *Journal of Fluid Mechanics* 873, 211–237.
- Nogueira, P. A. S., Morra, P., Martini, E., Cavalieri, A. V. G. & Henningson, D. S. 2021 Forcing statistics in resolvent analysis: application in minimal turbulent couette flow. *Journal of Fluid Mechanics* **908**, A32.
- Pickering, E. , Rigas, G. , Nogueira, P. A. S. , Cavalieri, A. V. G. , Schmidt, O. T. & Colonius, T. 2020 Lift-up, kelvin-helmholtz and orr mechanisms in turbulent jets. Journal of Fluid Mechanics 896, A2.
- Rodríguez, D., Cavalieri, A. V., Colonius, T. & Jordan, P. 2015 A study of linear wavepacket models for subsonic turbulent jets using local eigenmode decomposition of piv data. *European Journal of Mechanics-B/Fluids* 49, 308–321.
- SANO, A., ABREU, L. I., CAVALIERI, A. V. & WOLF, W. R. 2019 Trailing-edge noise from the scattering of spanwise-coherent structures. *Physical Review Fluids* 4 (9), 094602.
- Sasaki, K., Cavalieri, A. V., Jordan, P., Schmidt, O. T., Colonius, T. & Brès, G. A. 2017 High-frequency wavepackets in turbulent jets. *Journal of Fluid Mechanics* 830
- Schlatter, P. & Örlü, R. 2010 Assessment of direct numerical simulation data of turbulent boundary layers. *Journal of Fluid Mechanics* **659**, 116–126.
- Schlichting, H. & Gersten, K. 2016 Boundary-layer theory. Springer.
- Schmidt, O. T., Towne, A., Rigas, G., Colonius, T. & Brès, G. A. 2018 Spectral analysis of jet turbulence. *Journal of Fluid Mechanics* 855, 953–982.
- Semeraro, O., Lesshafft, L., Jaunet, V. & Jordan, P. 2016 Modeling of coherent structures in a turbulent jet as global linear instability wavepackets: Theory and experiment. *International Journal of Heat and Fluid Flow* **62**, 24–32.
- Sharma, A. S. & McKeon, B. J. 2013 On coherent structure in wall turbulence. *Journal of Fluid Mechanics* **728**, 196–238.
- SMITS, A. J. , MCKEON, B. J. & MARUSIC, I. 2011 High–reynolds number wall turbulence. Annual Review of Fluid Mechanics 43.
- Suzuki, T. & Colonius, T. 2006 Instability waves in a subsonic round jet detected using a near-field phased microphone array. *Journal of Fluid Mechanics* **565**, 197–226.
- TISSOT, G., LAJÚS JR, F. C., CAVALIERI, A. V. & JORDAN, P. 2017a Wave packets and orr mechanism in turbulent jets. *Physical Review Fluids* 2 (9), 093901.
- Tissot, G., Zhang, M., Lajús, F. C., Cavalieri, A. V. & Jordan, P. 2017b Sensitivity of wavepackets in jets to nonlinear effects: the role of the critical layer. *Journal of Fluid Mechanics* 811, 95–137.
- Towne, A., Schmidt, O. T. & Colonius, T. 2018 Spectral proper orthogonal decomposition and its relationship to dynamic mode decomposition and resolvent analysis. *Journal of Fluid Mechanics* 847, 821–867.
- Tumin, A. 1996 Receptivity of pipe poiseuille flow. *Journal of Fluid Mechanics* **315**, 119–137. Viswanathan, K. & Clark, L. 2004 Effect of nozzle internal contour on jet aeroacoustics. *International Journal of Aeroacoustics* **3** (2), 103–135.
- ZAMAN, K. 1985 Effect of initial condition on subsonic jet noise. AIAA journal 23 (9), 1370–1373.
- Zaman, K. 2012 Effect of initial boundary-layer state on subsonic jet noise. AIAA journal 50 (8), 1784–1795.
- ZAMAN, K. & HUSSAIN, A. 1981 Turbulence suppression in free shear flows by controlled excitation. *Journal of Fluid Mechanics* **103**, 133–159.