

SOME/IP Intrusion Detection using Deep Learning-based Sequential Models in Automotive Ethernet Networks

Natasha Alkhatib, Jean-Luc Danger, Hadi Ghauch

► To cite this version:

Natasha Alkhatib, Jean-Luc Danger, Hadi Ghauch. SOME/IP Intrusion Detection using Deep Learning-based Sequential Models in Automotive Ethernet Networks. IEEE IEMCON 2021, Oct 2021, Vancouver, Canada. hal-03372353

HAL Id: hal-03372353 https://hal.science/hal-03372353

Submitted on 10 Oct 2021

HAL is a multi-disciplinary open access archive for the deposit and dissemination of scientific research documents, whether they are published or not. The documents may come from teaching and research institutions in France or abroad, or from public or private research centers. L'archive ouverte pluridisciplinaire **HAL**, est destinée au dépôt et à la diffusion de documents scientifiques de niveau recherche, publiés ou non, émanant des établissements d'enseignement et de recherche français ou étrangers, des laboratoires publics ou privés.

SOME/IP Intrusion Detection using Deep Learning-based Sequential Models in Automotive Ethernet Networks

1st Natasha Alkhatib *LTCI Telecom Paris, IP Paris* Palaiseau, France natasha.alkhatib@telecom-paris.fr 2nd Hadi Ghauch *LTCI Telecom Paris, IP Paris* Palaiseau, France hadi.ghauch@telecom-paristech.fr 3rd Jean-Luc Danger *LTCI Telecom Paris, IP Paris* Palaiseau, France jean-luc.danger@telecom-paris.fr

Abstract—Intrusion Detection Systems are widely used to detect cyberattacks, especially on protocols vulnerable to hacking attacks such as SOME/IP. In this paper, we present a deep learning-based sequential model for offline intrusion detection on SOME/IP application layer protocol. To assess our intrusion detection system, we have generated and labeled a dataset¹ with several classes representing realistic intrusions, and a normal class - a significant contribution due to the absence of such publicly available datasets. Furthermore, we also propose a recurrent neural network (RNN), as an instance of deep learning-based sequential model, that we apply to our generated dataset. The numerical results show that RNN excel at predicting invehicle intrusions, with F1 Scores and AUC values greater than 0.8 depending on each intrusion type.

Index Terms—Intrusion detection, Recurrent Neural Network, SOME/IP, Service-oriented communication, Automotive Ethernet, In-vehicle security, Sequential Models, Deep Learning.

I. INTRODUCTION

Automobiles are no longer solely made up of mechanical systems. In fact, mechanical components have been taken over by electronics called "Electronic Control Units" ECUs. These connected ECUs through various in-vehicle network infrastructures (CAN, FlexRay, MOST, and LIN) are in charge of making various car functions possible. However, these traditional in-vehicle networks have many limitations in terms of bandwidth and higher layer protocols. An adaptable and scalable in-vehicle network technology is thus required to realize sophisticated and innovative customer functions such as Adaptive cruise control, Collision avoidance, Driver drowsiness detection, Lane departure warning and others. To fulfill these automotive requirements, **Automotive Ethernet** technologies have been developed and standardized.

The deployment of Ethernet-based communication in invehicle network systems has several other benefits, such as the ability to reuse the associated OSI layers' protocols built and tested in other industries [21]. Furthermore, this cuttingedge technology enables the invention of new protocols for individual layers while reusing protocols for the rest such as the development of the automotive application layer protocol

¹Dataset URL: https://github.com/Alkhatibnatasha/SOMEIP_IDS

Scalable service-Oriented Middle-warE over IP (SOME/IP) [15].

SOME/IP is commonly used for relevant automotive applications due to its service-based communication approach and its adaptability to different automotive operating systems (e.g., QNX, OSEK and Linux) [21]. In other words, SOME/IP is increasingly adopted to coordinate the exchange of various services between disjoint applications on distinct ECUs. These services cover notifications about in-vehicle events, as well as Remote Procedure Call (RPC) functions that enable an ECU client to request information from an ECU server. However, no security measures, such as authentication or encryption, are defined in the SOME/IP protocol specification [3]. In fact, the absence of SOME/IP security protocols may set the ground for an attacker to exploit a legitimate automotive system and initiate attacks from inside the network, such as intercepting and manipulating messages between two ECUs and other significant threats. To reduce the risk of the various inherent security threats, a robust defense plan is needed, which first requires detecting and analyzing these vulnerabilities.

Due to their large approximation capacity, deep learningbased approaches are well-suited to detect network intrusions in various network types [1] [14]. In this work, we have developed a deep learning based sequential model to detect network intrusions on the SOME/IP protocol. Sequential models are a category of deep learning model, where the training set is known (a-priori) to have a dominant temporal or causal component: indeed, packets in a session of the SOME/IP protocol exhibit a strong temporal correlation, as each packet depends on previous ones. In the current work, we will contribute to the development of a sequence-based SOME/IP dataset, as no public SOME/IP dataset exists. Specifically, we generate and label a SOME/IP dataset, with four classes of general intrusion packets, as well as a class of normal packets. Moreover, our proposed deep learning-based model, a recurrent neural network (RNN) is able to classify these four intrusions on packets' sequences and the normal ones, with very large accuracy and F1 score. Furthermore, we will evaluate our deep learning-based sequential model using the

generated dataset.

Towards this end, our paper is organized into six sections. Section 2 discusses main publications that are related to SOME/IP intrusion detection. In section 3, we present an overview of the SOME/IP protocol. In section 4, we present our dataset and the different considered attacks. The suggested sequential model is presented in Section 5. In section 6, we present the different evaluation metrics used for performance evaluation. We discuss our experimental results in section 7. Finally, we conclude our paper with future work direction.

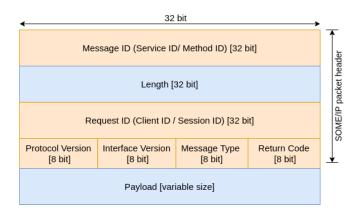


Fig. 1. SOME/IP packet

II. RELATED WORK

Deep Learning approaches were highly used in previous works to detect network intrusions on the traditional in-vehicle network protocol **CAN** [10] [11] [12] [14]. However, no previous work has been addressed to detect intrusions on Automotive Ethernet especially SOME/IP protocol using Deep Learning due to the following reasons.

- Lack of Automotive Ethernet dataset: The existence of large CAN databases [13] containing both normal and abnormal network traffic behaviour has resulted in extensive research into deep learning applications on CAN. However, SOME/IP application layer protocol does not have well-known dataset available. Despite the fact that a new Automotive Ethernet dataset is recently published [22], it is not helpful for our current work since it covers normal and abnormal streams of audio-video transport protocol (AVTP) which is different than SOME/IP protocol. Thus, the generation of the labeled dataset (and its publication) is one (but not the only) contribution of the current paper.
- Automotive Ethernet Standard gaining momentum: Automotive Ethernet, a recent network protocol for vehicles, is gaining increasing momentum in standards for connected vehicles.

In terms of SOME/IP's latest security vulnerability investigations, researchers have begun to investigate its key vulnerabilities that could lead to cyberattacks on the in-vehicle network, as well as to develop IDS using different approaches.

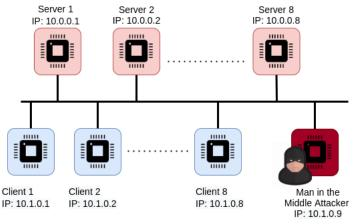


Fig. 2. Configured Network - Different SOME/IP clients and servers exchanging SOME/IP services over Automotive Ethernet Bus. Besides, a Client ECU is being compromised by an MITM Attacker.

Gehrmann et al. [5] addressed specific problems and opportunities for intrusion detection in SOME/IP, as well as suggested an architecture for a SOME/IP intrusion detection scheme and discussed its security features. Iorio et al. [6] [7] proposed a novel architecture to enhance the security of evolving SOME/IP middleware. Li at al. [16] developed Ori, a Greybox Fuzzer that can efficiently detect breaches in SOME/IP applications. Lauser et al. [9] have discussed how formal models can be used to verify the security of protocols used in modern vehicles. Rumez et al. [8] explained various security countermeasures in the fields of firewalls, intrusion detection systems (IDSs), and identity and access management. Herold et al. [3] proposed a rule-based IDS for SOME/IP protocol.

To the best of our knowledge, none of the previous works have applied deep learning-based sequential models for intrusion detection on SOME/IP protocol. That is a main contribution of this work, in addition to the generation of the labeled dataset (with multiple classes of intrusions and a normal class).

III. OVERVIEW OF SOME/IP

A "Middleware" refers to a connective tissue between different software applications. In other words, it handles all functions that are needed for a "service" to allow data exchange between several ECUs [21]. Due to the growing amount of software [17] in automobiles, as well as the spread of functions within their in-vehicle network and the deployment of a variety of software architectures and operating systems inside vehicles, the implementation of a middleware software within in-vehicle networks is essential in bridging the gap between them. Hence, after being proposed by the BMW Group in 2011 and standardized by AUTOSAR, SOME/IP was chosen as the standard middleware for IP-based serviceoriented communication in cars. The middleware SOME/IP runs at top levels of the OSI model [5]. The structure of its header layout is as shown in Figure 1. Some of the fields presented in the header of the SOME/IP packet will

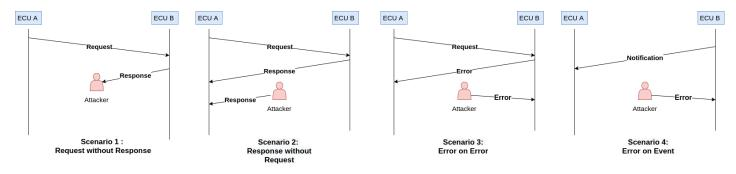


Fig. 3. Attacks on SOME/IP protocol

be considered in our work as the input features for the deep learning based IDS (Table IV).

A. SOME/IP Remote Procedure Calls

Since SOME/IP is a service-based communication approach, it allows the exchange of different types of remote procedure calls. In general, a remote procedure call RPC is an inter-process communication technique that is used for client-server based applications [15]. In this current work, we have considered three main types of SOME/IP RPC :

- **Request/Response**: a method with Request and Response messages. The Request is a message sent by the client when it invokes a method. The Response is a message sent from the server to the client that contains the method invocation's outcome.
- Fire and Forget: a procedure that only uses Request messages. As in the Request/Response scenario, the client calls a server method. However, unlike in the Request/Response instance, the client does not anticipate a response.
- Events: In this method, the server sends messages to the client with particular information either periodically or whenever there is a change (event). The server expects no response from the client.

the AUTOSAR standard specification, as well as an attacker carrying out a variety of attacks depicted in Figure 3 and described in section IV-A3. As seen in Figure 4 and Table II, we have tuned the different parameters for generating different attack scenarios such as the network architecture configuration depicted in Figure 2, the SOME/IP services to be exchanged, and the attack to be implemented along with its frequency of execution. For training and testing our deep learning based IDS, we have generated several pcap files corresponding to different attack types, concatenated them and processed them as described in section IV-A4. The distributions of both datasets are shown in Table I, and their corresponding features are described in Table IV. The training dataset comprises about 274 attacks, is 132 MB in size, and contains 2807 packets. Regarding the testing dataset, it contains around 300 attacks, has a size of 130 MB and composed of 2771 packets. Readers can get our SOME/IP intrusion dataset by referring to [24].

different clients and servers assumed to behave according to

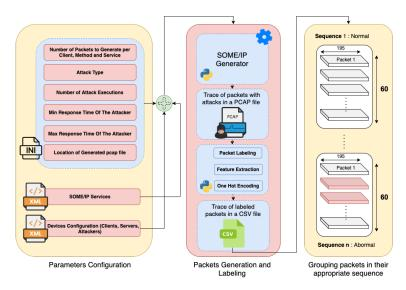


TABLE I TRAINING AND TESTING DATASET CLASSES

Class	Training Dataset	Testing Dataset
Normal	2533	2471
Error on Error	39	54
Error on Event	60	54
Missing Response	92	81
Missing Request	83	111
Total	2807	2771

IV. GENERATING LABELED DATASET

A. Dataset Generation

1) SOME/IP packet generator: In order to generate SOME/IP libpcap dump files, we have used the SOME/IP Generator developed by [3], implemented in Python 3 and available in Github [4]. The generator models the behavior of

Fig. 4. Dataset Generation

2) Dataset Imbalance: As seen in table I, the distribution of samples across the different classes is biased. In fact, the attack classes frequency is highly imbalanced, i.e., there is a bias or skewness towards the majority class (Normal class) present in the target. It is reasonable to have such a skewed dataset

 $\begin{tabular}{l} TABLE \ II \\ TUNED \ PARAMETERS \ FOR \ DATASET \ GENERATION (REPRESENTS \ FIRST \ STEP \ IN \ FIGURE \ 4) \end{tabular}$

Parameters to configure	Description	Chosen Value
Devices	Contains information like name, type, mac, ip	8 Servers, 8 Clients and
Devices	sender port and receiving port of each Client, Server and Attacker	1 Attacker
Services	Contains information about offered and requested services	3 Services
Number of packets to generate per Client, Method and Service	Defines the number of packets generated per client	50
Number of attacks to execute	Defines the rate an attack will be performed	10
Minimum Response Time of Attacker	Defines the minimum response time of the attacker in ms	1
Maximum Response Time of Attacker	Defines the maximum response time of the attacker in ms	3
		Error On Error
Turu 1 - un - u 4 - 4 - A 44 1-	Defines which attacks can be used	Error On Event
Implemented Attack		Missing Request
		Missing Response
Output File Location	Describes the location where to store the resulting pcap	output.pcap

since it represents an anomaly problem. However, we do not aim changing the nature of the data and make it balanced even though this problem poses a challenge for predictive modeling as most of the supervised deep learning algorithms used for classification were designed around the assumption of an equal number of examples for each class. An alternative solution would be the adoption of specialized techniques such as **Adaptive Weighting** [25]. This technique, implemented in our work, is considered as a popular approach for imbalance learning since it weighs samples in rare classes with high cost and then applies cost-sensitive learning methods to deal with imbalance in classes. Table III presents the weights assigned for each class, for the dataset considered in this work.

TABLE III Class Weight

Class	Class Weight
Normal	0.16
Error on Event	6.68
Error on Error	10.35
Missing Response	4.33
Missing Request	4.86

3) SOME/IP intrusions: The SOME/IP attacker is able to compromise a known device within the system. Thus, it has a valid MAC address, IP address, and service ID. It eavesdrops on all traffic within the network and send packets to all clients and all servers, and thus impersonates other SOME/IP devices and services [3]. Through our work, we are interested in cyberattacks which lead to deviations from the protocol specifications in a communication session between two devices (as seen in Figure 3) and which can be detected using deep learning based sequential Models. These four intrusion types considered in this work are detailed below (illustrated also in Figure 3):

• **Requests without Response**: Requests have to be answered with either a response or an error message. If a request was never answered, it means that an attacker has relayed the communication between the client and the server who believe that they are directly communicating

TABLE IV Dataset Features

Feature	Description		
Service ID	A unique identifier for a service		
Method ID	A unique identifier of a method,		
Method ID	an event or a field that belong to the service		
Client ID	Allows a server to differentiate		
	calls from multiple clients to the same method		
	Used to differentiate different types of messages		
Message Type	such as : request, request no return,		
	notification, response and error		
Session Id	Allows a subscriber to differentiate multiple		
Session fu	calls to the same method		
Interface Version	Contains the Major Version of the Service Interface		
Protocol Version	Contains the SOME/IP protocol version		
Return Code	Used to signal whether a request		
Ketulli Code	was successfully processed		
IP source	IP of the sending device		
IP destination	IP of the receiving device		
Protocol	Application layer protocol		
Source Port	Port number of the sending device		
Destination Port	Port number of the receiving device		
Mac source	MAC Address of the sending device		
Mac destination	MAC Address of the receiving device		
	Specifies the class of each packet such as normal,		
Label	error on error, error on event, request without		
	response, response without request		

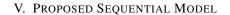
with each other.

- **Response without Request**: A response should only be delivered in response to an open, previous request. As a result, a normal request with message type 0x00 should be answered by a single response with message type 0x80. Two replies to a single request break the protocol and may indicate the existence of an attacker attempting to impersonate the server and injecting extra packets.
- Error on Error: Based on AUTOSAR standard specification, an error message should not be answered with another error message. Hence an incoming error which doesn't have a corresponding request (or other packet) with the same settings indicates the presence of a network intrusion.
- Error on Event: Notifications should not be answered with an error message. Thus, a notification replied to with

an error depicts a network intrusion between the client and the server.

4) Data Preparation: This section describes the different steps (seen in Figure 4) achieved for our dataset to be fed to our deep learning based IDS for training and testing.

- 1) **Packets generation and labeling:** The SOME/IP packet generator is able to generate pcap files composed of unlabeled packets gathered from the whole network. Since we are using a supervised learning approach, we had to label each packet. Hence, a packet is labeled by 0 if it behaves according to the AUTOSAR standard specification. Otherwise, it is labeled by 1,2,3 or 4 if it represents error on event, error on error, request without response or response without request attacks respectively.
- 2) Packets Feature Extraction and One-Hot Encoding: Each packet is represented by 16 categorical features, described in Table IV. However, these features had to be converted to binary vectors using one-hot encoding technique. In fact, many deep learning algorithms cannot work with categorical data directly. Hence, the categories must be converted into numbers. This is required for both input and output variables that are categorical. After encoding, the 15 features that represented input variables were extended to 195 features and the output variable (Label) was extended to 5 classes.
- 3) Grouping Packets into Sequences: In order to detect intrusions affecting the communication behavior between two devices, we had to group packets that belong to each communication in their appropriate sequence. Hence, each sequence represents a series of ordered packets exchanged between a client and a server with the same session identifier. As seen in Figure 4, we have grouped packets in their corresponding sequences. Thus, our IDS will detect the presence of an intrusion in a communication between a client and a server by inspecting each sequence of packets. However, since we are dealing with variable length sequence prediction problems, our data had be transformed such that each sequence has the same length. Hence, after transformation, each sequence contains 60 packets which is the maximum number of packets per sequence, i.e, a sequence is padded by zeros if it contains less than 60 packets per session. Our dataset was generated with the constraints that only one type of attack can occur between two devices. Therefore, sequences are either labeled as normal or by a number corresponding to only one of the (four) possible intrusions. Furthermore, an attack begins and ends in the same session between a client and a server. Hence, an attack cannot be executed in different sessions at the same time.
- 4) Sequences Concatenation: Finally, after labeling the different sequences that represent diverse attacks, we have concatenated them in a single dataset that will used for training and testing the deep learning based IDS.



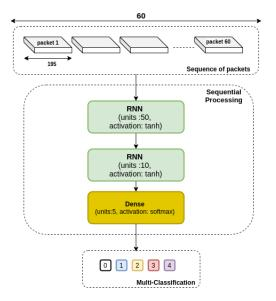


Fig. 5. RNN based IDS architecture

Deep Learning based sequential models have been widely adopted to detect intrusions and anomalies in various type of computer networks [18] [19] [20]. Our proposal in this section is to employ Recurrent Neural Networks or RNN as a sequential model to the labeled dataset generated in the previous section. The proposed RNN is presented in Figure 5. Furthermore, its resulting hyperparameters are shown in Table V. The input to the RNN consists of 60 ordered packets with 195 features each. It passes to two stacked RNN layers which have recurrent connections between hidden units. The two RNN layers read the entire input sequence of 60 packets and feed their output to a dense layer which produces 5 outputs (corresponding to each the 5 classes) using softmax function. We denote the training set, $\{(x_t, y_t)\}_{t=1}^T$, where x_t is the feature vector (a vector of dimension 195) for sample $t \in \{1, ..., T\}, y_t$ represents the corresponding label for sample $t \in \{1, ..., T\}$, and T the number of samples in the training set. Moreover, each label in the training set is such that, y_t is a binary vector of dimension 5, i.e., $y_t \in \mathbb{B}^5$, where element $i \in \{1, ..., 5\}$ of the vector y_t is a binary variable representing whether the corresponding feature vector, x_t , belongs, i.e., corresp entry = 1 (or does not belong, i.e., corres entry = 0) to class $i \in \{1, ..., 5\}$. Furthermore, y_t may only have one non-zero entry, which follows from our previous assumption that only one intrusion is possible in each sample.

The equations describing the operation for the RNN are the following :

$$a_t = Wh_{t-1} + Ux_t + b, \forall t \in \{1, ..., T-1\}.$$
 (1)

$$h_t = \psi(a_t) \tag{2}$$

$$o_t = Vh_t + c \tag{3}$$

$$\tilde{y_t} = \phi(o_t) \tag{4}$$

where the vector a_t is a linear combination between x_t , the feature vector for sample t, and the hidden layer output of the RNN for sample t - 1, h_{t-1} . h_t is a vector modeling the hidden layer output of the RNN for sample t. o_t (a vector of dimension 5) is a linear combination of the output hidden layer h_t . \tilde{y}_t is the prediction that RNN outputs for sample x_t , and has the same properties as y_t . W, U, V, are the shared weights matrices that will optimized in training. ψ and ϕ are non-linear activation functions, applied element-by-element on their respective inputs.

TABLE V
HYPERPARAMETERS

Hyperparameters	Values	
Number of layers	3	
Number of Neurons per layer	(50,10,5)	
Activation Function per layer	(tanh,tanh,softmax)	
Optimizer	Adam	
Loss	Categorical Cross Entropy	
Learning Rate	0.001	
Batch size	100	
Epoch size	50	

VI. EVALUATION METRICS

We use the Area Under The Curve (AUC) values, Receiver Operating Characteristics (ROC) curves and F1 scores and calculate them for each class to assess our IDS performance.

We also present the multi-class confusion matrices, which contains information about the actual and prediction classifications done by the classifier, to describe the performance of the multi-classifier models. The training samples corresponding to the label (ground truth) y_t , are represented by each row of the matrix, whereas the occurrences in a predicted label \hat{y}_t (RNN output), are represented by each column. Specifically, for the task at hand, the confusion matrix will be a 5×5 , where element $(i, j) \in \{1, ..., 5\} \times \{1, ..., 5\}$ denotes the normalized number of occurrences , where the true label is from class $i \in \{1, ..., 5\}$, and the predicted label is from class $j \in \{1, ..., 5\}$. Thus, for an ideal multi-class classifier all the diagonal entries should be 1, while the off-diagonal entries should be 0.

In addition to the confusion matrix, we use the following other metrics.

Recall is the ratio of correctly predicted positive observations of all the observations in the actual class.

$$Recall = \frac{TP}{TP + FN}$$
(5)

Precision is the ratio of correctly predicted positive observations of all the observations in the predicted class.

$$Precision = \frac{TP}{TP + FP} \tag{6}$$

Hence, the F1-Score is calculated using the following equation:

$$F1 - Score = \frac{2 \times Precision \times Recall}{Precision + Recall}$$
(7)

Where: TP = True Positive; FP = False Positive; TN = True Negative; FN = False Negative.

Since the dataset is imbalanced, the F1 score which is the weighted average results of both metrics precision and recall is essential for evaluating the deep learning based IDS performance. The model has a large predictive power if the F1 score is near to 1.0.

The receiver operating characteristic curve, or ROC curve, is a graphical representation of a classifier system's performance while its discrimination threshold is modified. It is calculated by displaying the true positive rate (TPR) vs the false positive rate (FPR) at different threshold levels. The ideal classifier should provide a point in the upper left corner of the ROC space, or coordinate (0,1), signifying 100 percent sensitivity (no false negatives) and 100 percent specificity (no false positives). AUC stands for "Area under the ROC Curve." It measures the entire two-dimensional area underneath the entire ROC curve. The AUC for an ideal classifier should be 1.

In the experiments, we use the Python library Keras [2] to implement our RNN model. We train and evaluate our model on an Intel(R) Core(TM) i5-6440HQ CPU @ 2.60GHz.

VII. RESULTS

Using the generated dataset, we ran a three-fold cross-validation with early stopping to ensure a large statistical confidence for our model's prediction performance. In each cross-validation, 67% and 33% of the data are chosen at random as the training and validation sets, respectively. The training set is used for model fitting and the validation set is used for model evaluation for each of the hyperparameter sets. Furthermore, they have the same proportion of classes in each validation fold. After cross-validation, we got three trained RNN models. To assess the overall performance of our approach, we ran three experiments on the testing dataset, one for each trained model.

TABLE VI RESULTS ON VALIDATION DATA

Fold	Class	Recall	Precision	F1-Score
	Normal	0.99	0.99	0.99
	Error on Event	1	0.87	0.93
1	Error on Error	0.61	0.61	0.61
	Missing Response	0.93	0.93	0.93
	Missing Request	0.93	1	0.96
	Normal	0.99	0.99	0.99
	Error on Event	1	0.95	0.97
2	Error on Error	0.77	0.91	0.83
	Missing Response	0.90	0.93	0.91
	Missing Request	0.93	0.96	0.95
	Normal	0.99	0.99	0.99
3	Error on Event	0.9	1	0.95
	Error on Error	1	0.87	0.93
	Missing Response	0.97	0.88	0.93
	Missing Request	0.77	0.87	0.82

The classification results for three-fold cross-validation are shown in Table VI. The experimental results demonstrated that the model performed well, with acceptable F1-score values for each class of the validation folds. Thus, the models can classify

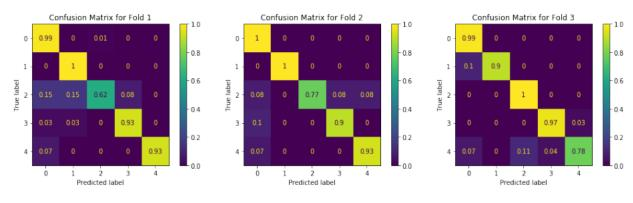


Fig. 6. Confusion matrices for three different models on Validation dataset

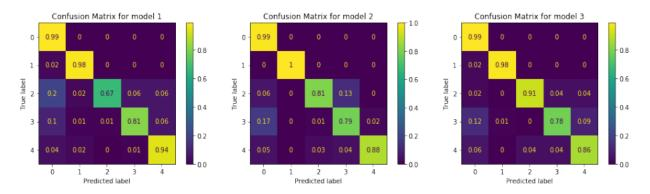


Fig. 7. Confusion matrices for three different models on Testing dataset




Fig. 8. ROC Curves and AUC values of each class of the Validation datasets

almost all type of attacks on sequences correctly. Moreover, no significant difference in performance metrics exists across the three cross-validations. As a result, the training process is robust with the selected hyperparameters.

Figure 6 show a summary of prediction results on the 3 folds for the multi-classification intrusion detection problem during cross-validation. The models have few prediction errors as values outside the diagonal of the confusion matrices approach zero. Hence, the models have well performed since most of the samples are located in the diagonal of the confusion matrices.

Figure 8 presents the ROC curves and AUC values for each attack type and for each model (micro-ROC and macro-ROC curves) during the three-fold cross-validation. The displayed figures has AUC values near 1 which means the 3 models

have a good measure of separability for the different attack types. Furthermore, the different roc curves have a point in the upper left corner or coordinate (0,1) of the ROC space for each model, representing the ability of the model to have a a huge sensitivity (no false negatives) and an outstanding specificity (no false positives). We have then performed three tests using the three models that were trained during the cross-validation on the testing dataset. Based on the results shown in Table VII, Figure 7 and 9, we found that the overall performance of the models is outstanding. In fact, the trained models were able to generalize to data that they haven't seen before and did not merely learn to model the training data. In average, the model has well predicted the normal behavior of packets in a sequence (F1-score =0.99). It is also able to predict the several




Fig. 9. ROC Curves and AUC values of each class of the Testing dataset

TABLE VII Results on Testing Data

Model	Class	Recall	Precision	F1-Score
	Normal	0.99	0.99	0.99
	Error on Event	0.98	0.93	0.95
1	Error on Error	0.67	0.97	0.79
	Missing Response	0.81	0.88	0.84
	Missing Request	0.94	0.93	0.93
	Normal	0.99	0.99	0.99
	Error on Event	1	0.93	0.96
2	Error on Error	0.81	0.81	0.81
	Missing Response	0.79	0.79	0.79
	Missing Request	0.88	0.96	0.92
	Normal	0.99	0.99	0.99
	Error on Event	0.98	0.98	0.98
3	Error on Error	0.91	0.82	0.86
	Missing Response	0.78	0.84	0.81
	Missing Request	0.86	0.89	0.87

other types of attack since F1-score value varies between 0.8 and 0.96. Moreover, the models outstanding performance is depicted in Figure 9 since the ROC curves of each class are closer to the top-left corner and the AUC values for the different classes approach 1.

VIII. LIMITATIONS

Our main contribution in this paper is to prove that deep learning algorithms are suitable for detecting intrusions on SOME/IP protocol and classifying them. Hence, our developed intrusion detection system is considered as an attack classifier rather than an anomaly detector. However, for future work, we aim to develop an anomaly based IDS able to detect any type of abnormal behavior and which can be trained using unsupervised learning. Furthermore, the dataset used for developing the proposed IDS is synthetic and has been processed for offline intrusion detection, i.e, an intrusion is detected when the session between a client and a server ends. However, for future work, we will be developing a intrusion detection system used for real-time detection and trained using an extracted dataset from real vehicle.

IX. CONCLUSION

SOME/IP is an automotive/embedded communication protocol which enhances intercommunication between several ECUs. In this paper, we have proposed a deep learning based IDS that can be leveraged to detect intrusions on SOME/IP automotive protocol. We have generated a labeled dataset to train and evaluate the performance of our model in offline mode and made it public for reproducibility. Performance results show that the proposed models can be successfully implemented to detect multiple types of intrusions on SOME/IP protocol, with very large F1-Scores and AUC values bigger than 0.8 for each class. For future work, we aim to create a SOME/IP packet-based dataset extracted from a real vehicle and test diverse unsupervised learning based IDS that can be deployed for detecting unknown intrusions in real-time.

REFERENCES

- Song, Hyun Min, Jiyoung Woo, and Huy Kang Kim. "In-vehicle network intrusion detection using deep convolutional neural network." Vehicular Communications 21 (2020): 100198.
- [2] Chollet, François and others. https://keras.io
- [3] Herold, Nadine, et al. "Anomaly detection for SOME/IP using complex event processing." NOMS 2016-2016 IEEE/IFIP Network Operations and Management Symposium. IEEE, 2016.
- [4] SOME/IP Generator [Online] Available: https://github.com/Egomania/ SOME-IPGenerator
- [5] Gehrmann, Tobias, and Paul Duplys. "Intrusion Detection for SOME/IP: Challenges and Opportunities." 2020 23rd Euromicro Conference on Digital System Design (DSD). IEEE, 2020.
- [6] Iorio, Marco, et al. "Securing SOME/IP for In-Vehicle Service Protection." IEEE Transactions on Vehicular Technology 69.11 (2020): 13450-13466.
- [7] Iorio, Marco, et al. "Protecting in-vehicle services: Security-enabled SOME/IP middleware." IEEE Vehicular Technology Magazine 15.3 (2020): 77-85.
- [8] Rumez, Marcel, et al. "An Overview of Automotive Service-Oriented Architectures and Implications for Security Countermeasures." IEEE Access 8 (2020): 221852-221870.
- [9] Lauser, Timm, Daniel Zelle, and Christoph Krauß. "Security Analysis of Automotive Protocols." Computer Science in Cars Symposium. 2020.
- [10] Gmiden, Mabrouka, Mohamed Hedi Gmiden, and Hafedh Trabelsi. "An intrusion detection method for securing in-vehicle CAN bus." 2016 17th International Conference on Sciences and Techniques of Automatic Control and Computer Engineering (STA). IEEE, 2016.
- [11] Rehman, Abdul, et al. "CANintelliIDS: Detecting In-Vehicle Intrusion Attacks on a Controller Area Network using CNN and Attention-based GRU." IEEE Transactions on Network Science and Engineering (2021).
- [12] Seo, Eunbi, Hyun Min Song, and Huy Kang Kim. "Gids: Gan based intrusion detection system for in-vehicle network." 2018 16th Annual Conference on Privacy, Security and Trust (PST). IEEE, 2018.
- [13] Han, Mee Lan, Byung Il Kwak, and Huy Kang Kim. "Anomaly intrusion detection method for vehicular networks based on survival analysis." Vehicular communications 14 (2018): 52-63.
- [14] Kang, Min-Ju, and Je-Won Kang. "A novel intrusion detection method using deep neural network for in-vehicle network security." 2016 IEEE 83rd Vehicular Technology Conference (VTC Spring). IEEE, 2016.
- [15] Scalable service-Oriented MiddlewarE over IP (SOME/IP). [Online] Available: https://some-ip.com/

- [16] Li, Yuekang, et al. "Ori: A Greybox Fuzzer for SOME/IP Protocols in Automotive Ethernet." 2020 27th Asia-Pacific Software Engineering Conference (APSEC). IEEE, 2020.
- [17] Busnelli, Andrea. "Car Software: 100M Lines of Code and Counting." linkedin. com,(accessed 2015-8-5) (2014).
- [18] Yin, Chuanlong, et al. "A deep learning approach for intrusion detection using recurrent neural networks." Ieee Access 5 (2017): 21954-21961.
- [19] Prabhu, Archana, H. N. Champa, and Deepti Kalasapura. "Network Intrusion Detection Using Sequence Models." 2019 Grace Hopper Celebration India (GHCI). IEEE, 2019.
- [20] Hossain, Md Delwar, et al. "Long short-term memory-based intrusion detection system for in-vehicle controller area network bus." 2020 IEEE 44th Annual Computers, Software, and Applications Conference (COMPSAC). IEEE, 2020.
- [21] Matheus, Kirsten, and Thomas Königseder. Automotive ethernet. Cambridge University Press, 2021.
- [22] MatheuJeong, Seonghoon, et al. "Convolutional neural network-based intrusion detection system for AVTP streams in automotive Ethernetbased networks." Vehicular Communications 29 (2021): 100338.
- [23] Scapy [Online] Available: https://scapy.net/
- [24] RNN-based IDS for SOME/IP Intrusion Detection: https://github.com/ Alkhatibnatasha/SOMEIP_IDS
- [25] Huang W., Song G., Li M., Hu W., Xie K. (2013) Adaptive Weight Optimization for Classification of Imbalanced Data. In: Sun C., Fang F., Zhou ZH., Yang W., Liu ZY. (eds) Intelligence Science and Big Data Engineering. IScIDE 2013. Lecture Notes in Computer Science, vol 8261. Springer, Berlin, Heidelberg.