

# Fractional Order $PI\lambda D\mu$ Control Design for a Class of Cyber-Physical Systems with Fractional Order Time-Delay models

J.-J. Loiseau, Marwa Boudana, Samir Ladaci

# ▶ To cite this version:

J.-J. Loiseau, Marwa Boudana, Samir Ladaci. Fractional Order PI $\lambda$ D $\mu$  Control Design for a Class of Cyber-Physical Systems with Fractional Order Time-Delay models. International Journal of Cyber-Physical Systems, 2019, 1 (2), pp.1-18. 10.4018/IJCPS.2019070101. hal-03366372

# HAL Id: hal-03366372 https://hal.science/hal-03366372

Submitted on 5 Oct 2021

**HAL** is a multi-disciplinary open access archive for the deposit and dissemination of scientific research documents, whether they are published or not. The documents may come from teaching and research institutions in France or abroad, or from public or private research centers. L'archive ouverte pluridisciplinaire **HAL**, est destinée au dépôt et à la diffusion de documents scientifiques de niveau recherche, publiés ou non, émanant des établissements d'enseignement et de recherche français ou étrangers, des laboratoires publics ou privés.

# Fractional Order PI<sup>λ</sup> and PI<sup>λ</sup>D<sup>μ</sup> Control Design for a Class of Fractional Order Time-Delay Systems

Maroua Boudana

National Polytechnic School of Constantine, Algeria. Email: <u>marouaboudana7@gmail.com</u> Samir Ladaci

National Polytechnic School of Constantine, Algeria. Email: samir\_ladaci@yahoo.fr

Jean Jacques Loiseau

LS2N-CNRS, University of Nantes, France. Email: Jean-Jacques.Loiseau@ls2n.fr

## ABSTRACT

In this paper, a fractional order  $PI^{\lambda}$  and  $PI^{\lambda}D^{\mu}$  control design is investigated for a class of fractional order Time-Delay systems. The proposed control design approach is simple and efficient. The controller parameter's adjustment is achieved in two steps: first, the relay approach is used to compute satisfactory classical PID coefficients, namely  $k_p$ ,  $T_i$  and  $T_d$ . Then, the fractional orders  $\lambda$  and  $\mu$  are optimized using performance criteria. Simulation results show the efficiency of the proposed design technique and its ability to enhance the PID control performance.

Keywords: Fractional order control; Time-delay systems; Fractional  $PI^{\lambda}$  controller, Fractional  $PI^{\lambda}D^{\mu}$  controller; Relay method; Parameters adjustment, Optimization, Performance.

#### 1. INTRODUCTION

Fractional calculus (FC) is an old mathematical analysis concept which is attracting great interest nowadays (Ladaci et al. 2008; Ladaci and Charef 2012; Rabah et al. 2017). Initially introduced pure mathematics, recently, FC has invested various engineering domains (Ladaci and Charef 2006; Petráš 2011). Fractional order models have proven to better represent many physical systems, like dielectric polarization, semi-infinite transmission lines, viscoelasticity...etc. (Schmidt and Gaul 2002). In the automatic control engineering field, an important effort is done towards design and development and application of fractional order controllers with various control strategies (Khettab et al. 2019; Vafaei et al. 2019).

Recently, a great number of researchers focused their work on the stability analysis of fractional order time-delay systems (Lazarević 2011; Zhang et al. 2016; Li et al. 2014; He et al. 2018). Finite-time stability has been investigated in (Lazarević and Spasić 2009; Chen et al. 2014; Naifar et al. 2019), while different stability criteria for this class of systems have been proposed in literature (Hwang and Cheng 2006; Merrikh-Bayat and Karimi-Ghartemani 2009; Shi and Wang 2011; Fioravanti et al. 2012; Gao 2014). Stability of linear fractional order systems with delays has been studied in many papers (Busłowicz 2008), also fractional-order nonlinear systems with delay (Lazarević and Debeljković 2008; Wang and Li

2014), neutral fractional-delay systems (Bonnet and Partington 2002; Xu et al. 2016) and fractional-order time-varying delay systems (Boukal et al. 2016).

In the field of control engineering, the introduction of fractional operators and systems has proven certain ability for performance enhancement Li and Chen 2008). One of the pioneering works was developed by Podlubny in 1999 who has proposed a generalized form for PID controllers, namely  $PI^{\lambda}D^{\mu}$  controllers, using an integrator of order  $\lambda$  and a differentiator of order  $\mu$  (where  $\lambda$  and  $\mu$  have real values) (Podlubny 1999). He showed that the fractional order PID control improves the control system performance in comparison with the classical PID controller because of the extra real parameters  $\lambda$  and  $\mu$  involved. The implementation of this fractional controller needs these non-integer operators to be approximated, using frequency domain approximations such as Oustaloup's method (Oustaloup et al. 2000) and Charef's method (Charef et al. 1992)...

However the problem of PID controllers' tuning remains an important issue (Rabah et al. 2018; Bourouba et al. 2018). There exist many adjusting techniques that do not require any model of the plant to control. All that is needed to apply such rules is to have time response of the plant. Examples of such sets of rules are those due to Ziegler and Nichols, Cohen and Coon, and the Kappa-Tau rules (Valério and Costa 2006). In particular, the Ziegler-Nichols method (Ziegler et al. 1942) still remains popular, particularly in industry. An interesting similar modern approach is based on the relay auto tuning (Atherton et al. 2014). In this paper, a fractional order  $PI^{\lambda}$  and  $PI^{\lambda}D^{\mu}$  control design technique is proposed for a class of fractional order Time-Delay systems. The controller parameter's adjustment is achieved in two steps: first, the relay approach is used to compute satisfactory classical PID coefficients, namely  $k_p$ ,  $T_i$  and  $T_d$ . Then, the fractional orders  $\lambda$  and  $\mu$  are optimized using performance criteria.

This paper is organized as follows: In Section 2, the design of both integer order PI and PID controllers with relay feedback method is given. Charef's approximation method for fractional order systems is introduced in Section 3, whereas the proposed design methodology for fractional order PI and PID controllers is given in section 4. In section 5, simulation examples about integer and fractional time delay systems are presented. Concluding remarks are given in Section 6.

## 2. DESIGN OF INTEGER ORDER PI AND PID CONTROLLERS FOR TIME-DELAY SYSTEMSD

The transfer function of an integer order PI controller and the integer order system are given respectively by,

$$C(s) = k_p \left( 1 + \frac{1}{T_i s} \right) \tag{1}$$

$$G(s) = \frac{z_m s^m + z_{m-1} s^{m-1} + \dots + z_0}{q_n s^n + q_{n-1} s^{n-1} + \dots + q_0}$$
(2)

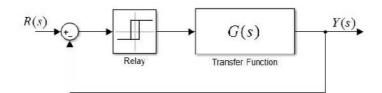
Where  $z_i$ ,  $q_i$  are real parameters and m, n are integer positive numbers. The open loop transfer function (L(s)) of the control system is given in (3),

$$L(s) = C(s)G(s) \tag{3}$$

The transfer function of integer order PID is given by

$$C(s) = k_p \left( 1 + \frac{1}{T_i s} + T_d s \right)$$
(4)

Figure 1. Relay feedback of integer plant.



The relay method is based on determining the critical gain  $K_u$  and the critical frequency  $w_u$  (Yüce et al. 2016) as illustrated in the Matlab Simulink diagram of Fig. 1. The relay input-output characteristic is given in Fig. 2 and the relay output is shown in Fig. 3.

Figure 2. Relay input-output characteristic.

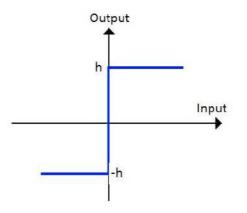


Figure 3. Relay output.

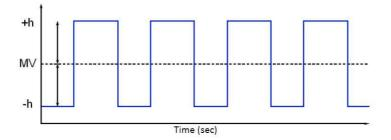
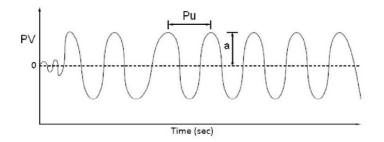


Figure 4. Output of closed loop control system with relay.



For a typical plant the oscillation obtained in the test occurring at the relay input is as shown in Figure 4. The critical frequency is taken as the measured frequency and the critical gain  $K_u$  is obtained by the formula,

$$K_u = \frac{4h}{\pi a} \tag{5}$$

Where h represents the amplitude of the relay actuation and a is the amplitude of the resulting oscillation.

From the values of  $K_u$  and the ultimate period  $P_u$ , the three parameters  $(k_p, T_i \text{ and } T_d)$  for the P, PI, and the PID gains can be calculated from Table 1 using the closed-loop Z-N method (Yüce et al. 2016).

Table 1. PID Parameters Tuning using Ziegler-Nichols method.

	$k_p$	$T_i$	$T_d$
Р	<i>K</i> <sub><i>u</i></sub> / 2		
PI	<i>K</i> <sub><i>u</i></sub> / 2.2	$P_{u} / 1.2$	
PID	$K_{_{u}}/1.7$	<i>P</i> <sub><i>u</i></sub> / 2	$P_u/8$

# 3. CHAREF'S APPROXIMATION METHOD FOR FRACTIONAL ORDER SYSTEMS

This method proposed by Charef et al. (1992), is based on the approximation of a function of the form:

$$H(s) = \frac{1}{\left(1 + \frac{s}{p_T}\right)^{\alpha}}$$

Where  $1/P_T$  is the relaxation time constant and  $0 < \alpha < 1$ .

(6)

$$H(s) = \frac{\prod_{i=0}^{n-1} \left(1 + \frac{s}{z_i}\right)}{\prod_{i=0}^{n} \left(1 + \frac{s}{p_i}\right)}$$
(7)

We define:

$$a = 10^{\left(\frac{y}{10(\alpha-1)}\right)}, b = 10^{\left(\frac{y}{10\alpha}\right)}, ab = 10^{\left(\frac{y}{10\alpha(\alpha-1)}\right)}$$
(8)

Therefore, we can obtain the distribution of poles and zeros as:

$$p_0 = p_T \sqrt{b}, \ p_i = p_0 (ab)^i, \ z_i = a p_0 (ab)^i$$
 (9)

#### A. Fractional order $PI^{\lambda}D^{\mu}$ controller realization

The transfer function of the fractional order  $PI^{\lambda}D^{\mu}$  controller is given in the frequency domain by the following irrational function,

$$C(s) = K_p + \frac{T_I}{s^{\lambda}} + T_D s^{\mu}$$
<sup>(10)</sup>

where  $K_p$  is the proportional constant,  $T_l$  is the integration constant,  $T_D$  is the differentiation constant and  $\lambda$  and  $\mu$  are positive real numbers.

In general, these real numbers are such that  $1 < \lambda < 2$  and  $1 < \mu < 2$ . Hence, (10) can be written as:

$$C(s) = K_p + \left[\frac{T_I}{s}\right] \left(\frac{1}{s^{m_1}}\right) + \left[T_D s\right] \left(s^{m_0}\right)$$
(11)

Where  $(T_I / s)$  is a first-order integrator,  $(1 / s^m)$  is a fractional order integrator with  $0 < m_1 < 1$ ,  $(T_D s)$  is a first-order differentiator and  $(s^{m0})$  is a fractional-order differentiator with  $0 < m_D < 1$ .

In order to represent the fractional  $PI^{\lambda}D^{\mu}$  controller of (10) by a linear time-invariant system model, it is necessary to approximate its irrational transfer function by a rational one. Hence, in a given frequency band of practical interest  $(w_L, w_H)$ , the fractional-order integrator can be modeled by an FPP and the fractional-order differentiator by an FPZ.

$$C(s) = K_{p} + \left[\frac{T_{I}}{s}\right] \left( K_{I} \frac{\prod_{i=0}^{N_{I}-1} \left(1 + \left(s / z_{I_{i}}\right)\right)}{\prod_{i=0}^{N_{I}} \left(1 + \left(s / p_{I_{i}}\right)\right)} \right) + \left[T_{D}s\right] \left( \left( K_{D} \frac{\prod_{i=0}^{N_{D}-1} \left(1 + \left(s / z_{D_{i}}\right)\right)}{\prod_{i=0}^{N_{D}} \left(1 + \left(s / p_{D_{i}}\right)\right)} \right) \right) \right)$$
(12)

It has also been shown how the FPP and the FPZ can be approximated by rational functions. Hence, (10) becomes (12).

#### 4. FRACTIONAL ORDER PID CONTROL DESIN STRATEGY

Fractional order  $PI^{\lambda}$  and  $PI^{\lambda}D^{\mu}$  parameters adjustment remains one of the major issues in fractional order control domain (Shaha and Agashe, 2016). This control design technique is proposed for a class of fractional order Time-Delay systems. The controller parameter's adjustment is achieved in two steps:

- First, the relay approach is used to compute satisfactory classical PID coefficients, namely k<sub>p</sub>, k<sub>i</sub> and k<sub>d</sub>.
- Then, the fractional orders  $\lambda$  and  $\mu$  are optimized using performance specifications like the rise time, the peak time, the settling time, and the overshoot and the following and quadratic error performance criteria,

$$J = \sqrt{\int_0^{t_f} e(t)^2 dt} \tag{13}$$

The cost function J is minimized relatively to the fractional integral and derivative orders in order to find the best controller tuning.

#### 5. SIMULATION EXAMPLES

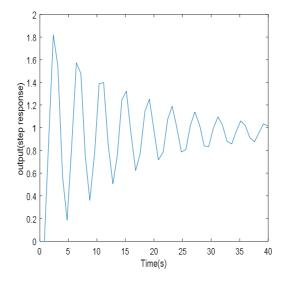
#### Example 1.

Consider the first order transfer function with time delay as fellows (Yüce et al. 2016),

$$G(s) = \frac{26e^{-s}}{16.2s + 1} \tag{14}$$

The step response of the closed loop system with unity feedback is shown in Fig. 5. which is an oscillating response.

Figure 5. Step response of the closed loop system with unit feedback.



From the Simulink diagram shown in Figure 1, critical values are calculated. And from Figure 6 we obtain the parameters shown in table 2.

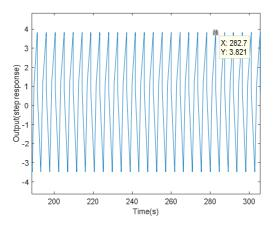


Figure 6. Output of closed loop of control system with relay.

Table 2. Critical values using the Relay method

Amplitude (a)	5.881		
Oscillating period (Pu)	8.9		
Critical gain (Ku)	0.43		

#### Design of PI controller

The design of PI controller using table 1, is given by:

$$k_p = \frac{K_u}{2.2} = \frac{0.43}{2.2} = 0.195 \tag{15}$$

$$T_i = \frac{P_u}{1.2} = \frac{8.9}{1.2} = 7.417 \tag{16}$$

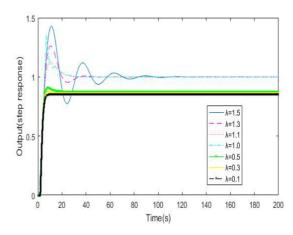
From these parameters, we obtain both, integer and fractional order PI controllers as follow:

$$C(s) = 0.195(1 + \frac{0.135}{s}) \tag{17}$$

$$C_F(s) = 0.195(1 + \frac{0.135}{s^{\lambda}}) \tag{18}$$

The step response of closed loop control system with both integer and fractional PI controllers are shown in Figure 7.

Figure 7. Step responses of closed loop control system with fractional PI controller for different values of  $\lambda$ .



Specification values for the step responses for different  $\lambda$  are given in table 3.

λ	t <sub>r</sub> (s)	t <sub>p</sub> (s)	t <sub>s</sub> (s)		M <sub>p</sub> (%)	J
			2%	5%		
1.5	5.38	11.19	67.23	52.95	44.20	3.71
1.3	5.32	10.64	19.13	18.06	25.95	2.54
1.1	3.16	10.47	22.52	17.89	13.07	2.20
1.0	5.06	6.78	22.32	18.56	36.30	2.28
0.5	5.04	8.23	11.64	5.48	3.65	$\infty$
0.3	5.07	8.32	6.10	5.60	1.53	$\infty$
0.1	5.25	-	6.93	5.99	-	$\infty$

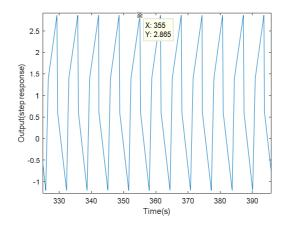
*Table 3. Step Response Performance Values for Different Values of*  $\lambda$ *.* 

From table 3 we can conclude that with decreasing the value of  $\lambda$ , values of rise time, peak time, settling time, overshoot and quadratic (square) error, decrease. For the interval [1-1.5] and from the previous results the best value of  $\lambda$  for the fractional order PI controller is equal to 1.1 for our system.

We can also see that the quadratic error tends to zero in steady state. On the other hand, we get infinitive values in the range of [0.1-0.5].

## Design of PID controller

Figure 8. Relay output.



The design of the PID controller using table 1, and Figure 8 is given by:

$$k_p = \frac{K_u}{1.7} = \frac{0.43}{1.7} = 0.25 \tag{19}$$

$$T_i = \frac{P_u}{2} = \frac{8.9}{2} = 4.45 \tag{20}$$

$$T_d = \frac{P_u}{8} = \frac{P_u}{8} = 1.11 \tag{21}$$

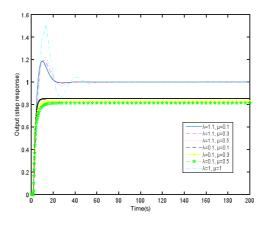
From these parameters, we obtain both, integer and fractional order PID controllers as follow:

$$C(s) = 0.25(1 + \frac{0.23}{s} + 1.11s)$$
(22)

$$C_F(s) = 0.25(1 + \frac{0.23}{s^{\lambda}} + 1.11s^{\mu})$$
(23)

The step responses of closed loop control system with integer and fractional order PID controllers are shown in Figure 9.

Figure 9. Step responses of closed loop control system with fractional PID controllers for different values of  $\lambda$  and  $\mu$ .



Specification values for the step responses for different values of  $\lambda$  and  $\mu$  are given in table 4.

TABLE 4. Step Response Performance Values for Different Values of  $\lambda$  and  $\mu$ 

λ	μ	t <sub>r</sub> (s)	t <sub>p</sub> (s)	t <sub>s</sub> (s)		M <sub>p</sub> (%)	J
				2%	5%	-	
1.1	1.5	6.14	12.06	32.20	20.33	22.84	2.45
1.1	1.3	5.74	11.59	21.42	19.44	19.88	2.32
1.1	1.1	5.29	9.97	20.00	17.59	18.45	2.24
1.0	1.0	6.74	13.47	45.72	32.80	50.76	3.73
0.1	0.5	6.84	-	11.44	8.81	-	$\infty$
0.1	0.3	6.02	-	10.44	7.80	-	$\infty$
0.1	0.1	5.17	-	7.218	6.03	-	$\infty$

Table 4 shows that, when the value of  $\lambda$  is fixed at 1.1 in the range (1.1-1.5) for values of  $\mu$ , values of rise time, peak time, settling time and overshoot decrease with decreasing the value of  $\mu$ , with a finite quadratic error at steady state.

And the best value of  $\mu$  which give us the best performances is equal to 1.1.

Otherwise, choosing values of  $\lambda$  and  $\mu$  less than zero give an infinitive quadratic error in steady state which means an unstable system despite the good values of other performances.

#### Example 2.

Consider the fractional order system with time delay:

$$G_F(s) = \frac{26e^{-s}}{(16.2s+1)^{\beta}}$$
(24)

 $\beta$  is the fractional order of the first order system (24). In our example  $\beta = 0.7$ . Before calculating critical values of the control system, we start by an approximation of the fractional order system using charef's approximating method. And from Figure 10 we can get parameters shown in table 5.

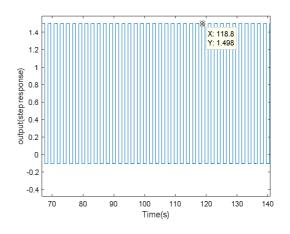


Figure 10 Output relay of the fractional system.

Table 5. Critical values of fractional system

Amplitude (a)	1.5
Oscillating period (Pu)	2
Critical gain (Ku)	0.17

#### Design of PI controller for fractional order system

The design of PI controller using table 1, is given by:

$$k_p = \frac{K_u}{2.2} = \frac{0.17}{2.2} = 0.08 \tag{25}$$

$$T_i = \frac{P_u}{1.2} = \frac{2}{1.2} = 1.67 \tag{26}$$

From these parameters, we can obtain both, integer and fractional order PI controllers as follow:

$$C(s) = 0.08(1 + \frac{0.6}{s}) \tag{27}$$

$$C_F(s) = 0.08(1 + \frac{0.6}{s^{\lambda}})$$
(28)

The step responses of closed loop control system with fractional PI controller are shown in Figure 11.

Figure 11. Step responses of closed loop control system (fractional delay system with fractional PI controller) for different values of  $\lambda$ .

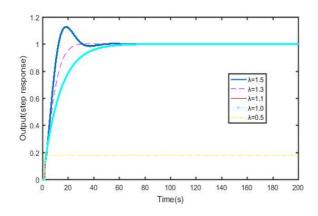


Table 4. Step Response Performance for Different Values of  $\lambda$  for Fractional Order System.

λ	t <sub>r</sub> (s)	t <sub>p</sub> (s)	t <sub>s</sub> (s)		M <sub>p</sub> (%)	J
			2%	5%		
1.5	10.9	18.48	28.75	26.07	13.06	3.8
1.3	16.57	-	23.48	19.80	-	4.4
1.1	29.47	-	48.86	38.35	-	5.9
1.0	30.23	-	50.05	40.53	-	6.2
0.5	8.00	-	16.13	11.43	-	$\infty$

Table 6 shows that with decreasing the value of  $\lambda$ , both of rise time and quadratic error increase, otherwise peak time and overshoot decrease. However settling time is variant. The best response of the control system is given by tow values of  $\lambda$  : 1.1 and 1.0. the value of  $\lambda$  less than 1 give an unstable response.

Comparing with the integer system, fractional one is more slow but its overshoot decease with decreasing  $\lambda$  to be zero in the range 1.3-1, which present a good performance. And in spite of the complexity of fractional control systems, fractional PI controller could stabilize the system with good performances.

#### 6. CONCLUSION

In this paper, a simple and efficient methodology for fractional order PID control design for a class of fractional order systems with delay is proposed.

The controller parameter's adjustment is achieved in two steps: first, the relay approach is used to compute satisfactory classical PID coefficients, namely  $k_p$ ,  $T_i$  and  $T_d$ . Then, the fractional orders  $\lambda$  and  $\mu$  are optimized using performance criteria. Simulation results show the efficiency of the proposed design technique and its ability to enhance the fractional order PID control performance.

Future research will focus on design of fractional order adaptive control laws for the class of fractional order systems with delays.

#### ACKNOWLEDGMENT

This research received no specific grant from any funding agency in the public, commercial, or not-for-profit sectors.

#### REFERENCES

Atherton, D.P., Tan, N., & Yüce, A. (2014). Methods for computing the time response of fractional-order systems. *IET Control Theory and Applications*, 9(7), 817-830.

Bonnet, C., & Partington, J. R. (2002). Analysis of fractional delay systems of retarded and neutral type. *Automatica*, 38, 1133-1138.

Boukal, Y., Zasadzinski, M., Darouach, M., & Radhy, N.E. (2016). Stability and stabilizability analysis of fractional-order time-varying delay systems via diffusive representation. *In Proceedings of the 2016 5th International Conference on Systems and Control* (pp. 262-266), Cadi Ayyad University, Marrakesh, Morocco, May 25-27.

Bourouba, B., Ladaci, S., & Chaabi, A. (2018). Moth-flame optimisation algorithm-based fractional order  $PI^{\lambda}D^{\mu}$  controller with MRAC tuning configuration. *International Journal of Systems, Control and Communications, 9*(2), 148-171.

Busłowicz, M. (2008). Stability of linear continuous-time fractional order systems with delays of the retarded type. *Bulletin of The Polish Academy of Sciences Technical Sciences*, *56*(4), 319-324.

Charef, A., Sun, H. H., Tsao, Y. Y., & Onaral, B. (1992). Fractal System as represented by singularity function", *IEEE Transaction on automatic control*, *37*(9), 1465-1470.

Chen, L., He, Y., Wu, R., Chai, Y., & Yin, L. (2014). Robust Finite Time Stability of Fractionalorder Linear Delayed Systems with Nonlinear Perturbations. *International Journal of Control, Automation, and Systems*, 12(3), 697-702.

Fioravanti, A. R., Bonnet, C., Ozbay, H., & Niculescu, S.-I. (2012). A numerical method for stability windows and unstable root-locus calculation for linear fractional time-delay systems. *Automatica*, *48*(11), 2824-2830.

Gao, Z. (2014). A computing method on stability intervals of timedelay for fractional-order retarded systems with commensurate time-delays. *Automatica*, *50*, 1611-1616.

He, B.-B., Zhou, H.-C., Chen, Y.Q., & Kou, C.-H. (2018). Asymptotical stability of fractional order systems with time delay via an integral inequality, *IET Control Theory & Applications*, 12(12), 1748-1754.

Hwang, C., & Cheng, Y.C. (2006). A numerical algorithm for stability testing of fractional delay systems. *Automatica*, 42(5), 825-831.

Khettab, K., Ladaci, S., & Bensafia, Y. (2019). Fuzzy adaptive control of fractional order chaotic systems with unknown control gain sign using a fractional order Nussbaum gain. *IEEE/CAA Journal of Automatica Sinica*, 6(3), 816–823.

Ladaci, S., & Charef, A. (2006). On fractional adaptive control. *Nonlinear Dynamics*, 43(4), 365-378.

Ladaci, S., Loiseau, J.J., & Charef, A. (2008). Fractional Order Adaptive High-Gain Controllers for a Class of Linear Systems. *Communications in Nonlinear Science and Numerical Simulations*, *13*(4), 707-714.

Ladaci, S., & Charef, A. (2012). Fractional order adaptive control systems: A survey. In: E.W. Mitchell, & S.R. Murray (Ed.), *Classification and Application of Fractals* (pp. 261-275). USA, Nova Science Publishers, Inc.

Lazarević, M.P., & Debeljkovic, D. Lj. (2008). Robust finite time stability of nonlinear fractional order time delay systems. *International Journal of Information and Systems Sciences*, 4(2), 301-315.

Lazarević, M.P., & Spasić, A.M. (2009). Finite-time stability analysis of fractional order timedelay systems: Gronwall's approach. *Mathematical and Computer Modelling*, 49, 475-481.

Lazarević, M.P. (2011). Stability and Stabilization of Fractional Order Time Delay Systems. *Scientific Technical Review*, *61*(1), 31-45.

Li, H. S., & Chen, Y. Q. (2008). A Fractional Order Proportional and Derivatives (FOPID): Controller Tuning Algorithm. *In Proceedings of Chinese Control and Decision Conference* (pp. 4059-4063).

Li, H., Zhong, S.-M., & Li, H.-B. (2014). Stability Analysis of Fractional Order Systems with Time Delay. *International Journal of Mathematical and Computational Sciences*, 8(4), 660-663.

Merrikh-Bayat, F., & Karimi-Ghartemani, M. (2009). An efficient numerical algorithm for a stability testing of fractional-delay systems. *ISA Transactions*, 48(1), 32-37.

Naifar, O., Nagy, A. M., Ben Makhlouf, A., Kharrat, M., & Hammami, M. A. (2019). Finitetime stability of linear fractional-order time-delay systems. *International journal of robust and nonlinear control*, 29(1), 180-187. Oustaloup, A., Levron, F., Mathieu, B. & M. Nanot, F. (2000). Frequency-Band Complex Noninteger Differentiator: Characterization and Synthesis. *IEEE Trans. on Circuits and Systems-I: Fundamental Theory and applications*, 47(1), 25-39.

Petráš, I. (2011). *Fractional-order nonlinear systems: modeling, analysis and simulation*. Berlin Heidelberg, Springer-Verlag, & Beijing, Higher Education Press.

Podlubny, I. (1999). Fractional-order systems and  $PI^{\lambda}D^{\mu}$ -controllers. *IEEE Transaction on Automatic Control*, 44(1), 208–214.

Rabah, K., Ladaci, S., & Lashab, M. (2017). A Novel Fractional Sliding Mode Control Configuration for Synchronizing Disturbed Fractional order Chaotic Systems. *Pramana*, 89 (3), 46.

Rabah, K., Ladaci, S., & Lashab, M. (2018). Bifurcation-based Fractional Order  $PI^{\lambda}D^{\mu}$ Controller Design Approach for Nonlinear Chaotic Systems. *Frontiers of Information Technology & Electronic Engineering*, 19(2), 180–191.

Schmidt, A., & Gaul, L. (2002). Application of fractional calculus to viscoelastically damped structures in the finite element method. *In Proceedings of International conference on structural dynamics modelling* (pp. 297-306).

Shaha, P., & Agashe, S. (2016). Review of fractional PID controller. Mechatronics, 38, 29-41.

Shi, M., & Wang, Z.H. (2011). An effective analytical criterion for stability testing of fractional-delay systems. *Automatica*, 47, 2001-2005.

Vafaei, V., Kheiri, H., & Akbarfam, A.J. (2019). Synchronization of fractional-order chaotic systems with disturbances via novel fractional-integer integral sliding mode control and application to neuron models. *Mathematical Methods in the Applied Sciences*, 42(8), 2761-2773.

Valério, D., & Costa, J. S. D. (2006). Tuning of Fractional PID Controllers with Ziegler-Nichols-Type Rules. *Signal Process*, *86*, 2771-2784.

Wang, Y., & Li, T. (2014). Stability Analysis of Fractional-Order Nonlinear Systems with Delay. *Mathematical Problems in Engineering, Volume 2014*, Article ID 301235, 8 pages.

Xu, Q., Shi, M., & Wang, Z. (2016). Stability and delay sensitivity of neutral fractional-delay systems. *Chaos*, *26*, 084301, pp. 1-10.

Yüce, A., Tan, N., & Atherton, D.P. (2016). Fractional Order PI Controller Design for Time Delay Systems. *IFAC-PapersOnLine*, 49(10), 94-99.

Zhang, L., Mao, Z.-Z., Li, X.-G., Niculescu, S.-I., & Cela, A. (2016). Complete Stability of Linear Fractional Order Time Delay Systems: A Unified Frequency-Sweeping Approach. *In Proceedings of the 35th Chinese Control Conference* (pp. 1605-1609), July 27-29, Chengdu, China.

Ziegler, J.G., & Nichols, N. B. (1942). Optimum Settings for Automatic Controllers. Transactions of the A.S.M.E. 759-765.