

Seasonal changes in problem-solving in wild African striped mice

Celine Rochais, Carsten Schradin, Neville Pillay

▶ To cite this version:

Celine Rochais, Carsten Schradin, Neville Pillay. Seasonal changes in problem-solving in wild African striped mice. Animal Cognition, 2021, 10.1007/s10071-021-01559-4 . hal-03364035

HAL Id: hal-03364035 https://hal.science/hal-03364035

Submitted on 4 Oct 2021

HAL is a multi-disciplinary open access archive for the deposit and dissemination of scientific research documents, whether they are published or not. The documents may come from teaching and research institutions in France or abroad, or from public or private research centers. L'archive ouverte pluridisciplinaire **HAL**, est destinée au dépôt et à la diffusion de documents scientifiques de niveau recherche, publiés ou non, émanant des établissements d'enseignement et de recherche français ou étrangers, des laboratoires publics ou privés.

1	Seasonal changes in problem-solving in wild African striped mice
2	
3	Celine Rochais ^a *, Carsten Schradin ^{a,b} and Neville Pillay ^a
4	
5	
6	^a School of Animal, Plant and Environmental Sciences, University of the Witwatersrand, Johannesburg,
7	South Africa
8	
9	^b IPHC, UNISTRA, CNRS, 23 rue du Loess, 67200 Strasbourg, France
10	
11	
12	*Corresponding author:
13	Celine Rochais
14	School of Animal, Plant and Environmental Sciences,
15	University of the Witwatersrand,
16	Johannesburg, South Africa
17	<u>celine.rochais@gmail.com</u>
18	
19	
20	Published as
21	Rochais, C., Schradin, C. & Pillay, N. 2021. Seasonal changes in problem-solving in

22

10.1007/s10071-021-01559-4

wild African striped mice. Animal Cognition.

Innovative problem-solving ability is a predictor of whether animals can successfully cope with 26 27 environmental changes. These environmental changes can test the limits of animals, for example when 28 energy availability decreases seasonally and, hence, problem-solving performance decreases because 29 less energy is available for cognitive processes. Here, we investigated: (1) how problem-solving 30 performance changed between seasons that differed significantly in food availability; (2) whether these 31 changes were related to environmentally induced physiological changes in blood glucose and ketone 32 levels, indicators of energy availability; and (3) whether individual variation in problem-solving was related to sex differences. We studied 99 free-ranging African striped mice, Rhabdomys pumilio, in the 33 34 Succulent Karoo, South Africa, 55 during the hot dry summer with low food availability and 44 during 35 the cold wet winter with higher food availability. We measured their problem-solving abilities using a food extraction task and found no seasonal differences in problem-solving success. However, mice 36 37 solved the problem faster in summer versus winter. In summer, food availability was reduced and blood 38 ketones increased but there was no seasonal difference in blood glucose levels. There were no correlation 39 between problem-solving performance and blood glucose or ketone levels. Overall, more males solved

- 40 the task than females. It appears that in striped mice cognitive functions can be maintained under harsh41 environmental conditions.
- 42
- 43 Key words: cognition, glucose, innovation, ketone, seasonality, sex differences
- 44

45 Anthropogenically induced global climate change represents one of the most severe threats for 46 biodiversity and causes rapid environmental change (Parmesan 2006). Consequently, wild animals face 47 novel challenges related to habitat loss, new predators or novel food sources (Buchholz et al., 2019). 48 Characterizing traits that enable successful animals to thrive in changing habitats will help to show the 49 determinants of successful adaptation to human-induced rapid environmental change (Sih et al., 2011). 50 Innovation is defined as the use of novel behaviours to meet challenges or the application of existing 51 behaviours to solve novel problems (Kummer & Goodall, 1985). Problem-solving commonly serves as 52 a proxy for innovation (e.g., Reader & Laland, 2003). Problem-solving has been proposed as a major 53 predictor of the successful establishment of species in novel or altered habitats (Sol et al., 2005). For 54 example, innovative responses to novel predators will aid survival under changing environmental 55 conditions (Berger et al. 2001; Sol et al. 2016). Therefore, the ability to solve new problems might be 56 critical for the survival of individuals (Reader & Laland 2003; Ramsey et al., 2007).

57 Behavioural changes, such as solving new problems in response to changing environmental 58 conditions, can be cognitively demanding, which might explain the variation both within and between 59 species in the ability to solve problems (Reader & Laland, 2003). However, the processes underlying problem-solving are unclear (e.g., Camacho-Alpízar et al., 2020; Chen et al., 2020). Some authors 60 61 suggest that an animal's performance in a problem-solving task might depend on non-cognitive traits 62 such as persistence (Van Horik & Madden, 2016) *i.e.*, the time that an animal spends interacting with 63 the task (Griffin & Guez, 2014), response to novelty (neophobia), and motivation to obtain the reward. 64 Furthermore, motivation could increase persistence itself and thereby increase the likelihood of 65 successfully solving a problem (Griffin & Guez, 2014). Nonetheless, there is wide support for the idea 66 that cognitive processes such as perception, learning and information storage underlie problem-solving performance (Reader et al., 2016; Audet & Lefebvre, 2017) along with mechanical (i.e., movements 67

required to solve problems) and/or morphological (i.e., physical structure to manipulate objects to solve

a problem) components as part of problem-solving ability (reviewed in Rowell et al., 2021).

70 Variation within and between species in problem-solving performance could be related to 71 environmental factors. The "necessity drives innovation" hypothesis suggests that when resources are 72 scarce, individuals will be more likely to exhibit novel problem-solving behaviour (Laland & Reader, 73 1999). Individuals in poor condition may be more motivated to solve new problems because competitive 74 ability may be directly linked to physiological condition and health (Laland & Reader, 1999). Habitat 75 type can also influence problem-solving (Prasher et al., 2019). For example, in striped field mice, 76 Apodemus agrarisu, individuals living in urban environments exhibit increased problem-solving 77 propensity (Mazza & Guenther, 2021). Mountain chickadees, Poecile gambeli, from high elevations 78 solve new problems faster than individuals from low elevations (Kozlovsky et al., 2017), and black-79 capped chickadees, *Poecile atricapillus*, from northern latitudes solve new problems more efficiently 80 than more southern conspecifics (Roth et al., 2010). These results suggest that animals which live under 81 harsher climatic conditions might have enhanced problem-solving performance as an adaptation to meet 82 specific environmental needs (Pravosudov et al., 2015), and in particular because finding food in harsh 83 habitats was more challenging, and survival depends on plastic responses such as solving new problems 84 in relation to these challenges (Kozlovsky et al., 2015).

85 Alternatively, living under harsh conditions necessitates a reduction in energy-demanding 86 processes. Animals have to continuously adjust physiologically to their environment (*i.e.*, allostasis), 87 and when energy expenditure exceeds energy acquisition, allostatic overload type I occurs and can alter 88 health status (McEwen & Wingfield, 2010). The neuronal tissue development, which is the substrate of cognition, and the maintenance of cognitive processes (e.g., propagation of neural signal) are 89 90 energetically highly expensive (Laughlin 2001). Thus, environmentally induced energy trade-offs can 91 influence how much energy is available and consumed by the brain, affecting cognitive processes 92 involved in problem-solving (Buchanan et al., 2013). However, the environmental conditions under 93 which animals might directly reduce energy investment into cognitive processes (cognitive impairment) 94 and the conditions under which they might keep this energetic investment unchanged (cognitive 95 resilience) or improved (cognitive enhancement) remain poorly understood (Maille & Schradin, 2016a).

96 One possibility to better understand the link between particular environmental demands and 97 problem-solving performance is to study how seasonal variation in food availability induces 98 physiological changes that could affect problem-solving performance. To date, only one laboratory 99 study has explored the relationship between physiological state and problem-solving performance. 100 Bókony et al., (2014) tested the necessecity drives innovation hypothesis in wild-caught house sparrows, 101 Passer domesticus, in four novel tasks of food acquisition and found that those sparrows with lower 102 corticosterone levels (the main avian stress hormone) solved the most difficult task faster. Sparrows 103 with higher concentrations of glutathione (a key antioxidant) solved easy tasks faster. Bókony et al., 104 (2014) concluded that the physiological state influenced problem-solving performance in a context-105 dependent manner and that individual differences in cognitive abilities were more likely to drive 106 problem-solving success than the health status (Bókony et al., 2014).

107 Here, we aimed to investigate whether problem-solving performance changed between seasons 108 and whether these changes were associated with environmentally induced physiological changes in a 109 free-ranging population of the African striped mouse, *Rhabdomys pumilio*. The striped mouse is an ideal 110 model to study the influence of seasonal, and hence, physiological state on problem-solving because it 111 inhabits the semi desert Succulent Karoo in southern Africa where it faces marked seasonal changes in 112 food availability (Schradin et al., 2012). The frequency and intensity of droughts has increased in this 113 area, and the Succulent Karoo biome has been identified as being at great risk from climate change 114 (Rutherford et al., 2000; Midgley & Thuiller 2007). The dry summer season is characterized by low 115 food availability (lower quantity of plants leaves, flowers and seeds for striped mice) and the blood 116 glucose levels of striped mice decrease due to decreased food availability (Schradin et al., 2015).

Glucose is the most important energy source for the brain, and thus cognitive processes (McNay et al., 2000). Unexpectedly, in striped mice, higher blood glucose levels have been associated with lower attentional state and spatial learning and memory performance (Rochais et al., 2019). Low food availability not only influences blood glucose levels, but also blood ketone levels in striped mice (Schoepf et al., 2017). Ketone bodies are derived from stored fat, and are indicators of energy availability, but their role in striped mouse cognition has not been investigated. Blood ketone levels could be used to investigate metabolic switching from utilization of liver-derived glucose to a ketogenic state under starvation (McCue 2010). This state is characaterized by the use of ketones by neurons and
muscle cells as cellular fuels to sustain cognitive performance and physical endurance under harsh food
availability conditions (Mattson 2019).

127 The dry seasons are energetically challenging periods for striped mice living in the Succulent 128 Karoo in southern Africa. Because of low food availability, they show physiological signs of fasting, 129 such as increased ketone body concentrations (Rimbach et al., 2018). When food resources decline and 130 conditions become harsher, their health deteriorates and non-survivor mice exhibit signs of permanent 131 pathology (Schoepf et al., 2017). To reduce their daily energy expenditure, striped mice also reduce their 132 metabolism and activity during the dry season (Rimbach et al., 2018a, b, c). Furthermore, philopatric 133 striped mice do not seem to accumulate fat during winter to better survive the dry season (Rimbach et 134 al., 2019), and invest heavily in body growth (Rimbach et al., 2021). Finally, previous studies in striped 135 mice also showed sex differences in attention and spatial learning: males tested during summer showed 136 faster attention toward a predator-stimulus but made more errors and took longer in a spatial learning 137 and memory task than males tested during winter (Maille et al., 2015). In contrast, females did not differ 138 between the two seasons, but their survival was correlated with faster attention to a predator stimulus 139 whereas male survival was correlated with greater spatial memory (Maille & Schradin, 2016b). 140 Therefore, seasonal variation in cognitive performance in striped mice could be related to sex-specific 141 behavioural characteristics, such as male biased dispersal (Solmsen et al., 2011), that could increase 142 demands on problem-solving since males will be more likely to encounter novel challenges.

143 We developed a novel food extraction task for striped mice to assess problem-solving and tested 144 one distinct group of striped mice by season. This testing regime allowed us to test individuals with the 145 same developmental profile and avoided any learning effects between seasons. We aimed to investigate 146 whether free-living striped mice differed in their problem-solving ability during the dry and wet seasons, 147 and whether problem-solving was correlated with their blood glucose and ketone levels. We also aimed 148 to identify the potential mechanisms underpinning between-individual differences in problem-solving, 149 focusing on the influence of non-cognitive traits *i.e.*, persistence, neophobia and motivation (Van Horik 150 & Madden, 2016). We made three predictions: 1) Problem-solving performance would vary seasonally 151 and would be enhanced during the dry summer, following the harsh environment hypothesis described in birds (*e.g.*, Pravosudov et al., 2015). 2) Based on our previous research (*e.g.*, Rochais et al., 2019), problem-solving performance would be negatively correlated with blood glucose levels and positively correlated with ketone levels. 3) Seasonal variation in problem-solving would be influenced by noncognitive traits: more persistent, neophilic and food motivated mice would show higher problem-solving success. Additionally, as shown for spatial memory performance (Maille et al., 2015), we expected that males would show better problem-solving performance in winter, whereas females would not differ between seasons.

159

```
160 METHODS
```

161 *Ethical note*

162

163 Animal ethics clearance was provided by the University of the Witwatersrand, Johannesburg, 164 South Africa (No. 2018/09/46B). All procedures were in accordance with the ethical standards of the 165 institution. Throughout the experimental procedures and thereafter, we took care in ensuring the animals' 166 welfare. We usually re-trapped the mice again on the same day after marking them with ear tags to check 167 their welfare state (e.g., checked ears, neck, eyes, external airway for obstructions). When trapped for 168 blood sampling, mice were anaesthetized with diethyl ether to limit pain and distress. They received a 169 piece of food after the procedure. We checked their awareness and breathing rate and released them at 170 their nest within 30 minutes. When trapped latter for cognitive testing, mice were transported in their 171 traps to the field laboratory, and we checked their behaviour continuously during cognitive testing via 172 video recordings. No injuries or mortality occurred due to the cognitive apparatus. Mice were fed with 173 pieces of bait (*i.e.*, a small piece of bran flake soaked in sunflower oil) to compensate for missed foraging 174 opportunities.

175

176 *Study population*

177

We studied a free-living population of African striped mice, consisting of several distinct socialgroups. Groups comprised of one breeding male, one to four breeding females and their non-

180 reproductive offspring of both sexes that remained in their natal group after reaching adulthood 181 (Schradin & Pillay, 2004). Groups contained 2 to 30 (mean \pm SEM: 14.92 \pm 0.93) adult individuals of 182 both sexes. Striped mice typically breed in the austral winter / spring (August - November / December), 183 corresponding to the period of highest rainfall (Schradin & Pillay, 2005). The age of mice was 184 determined by using long-term continuous trapping data (i.e., all year long). Upon first capture after 185 birth, body mass (if less than 30 g) and the date of first capture were used to estimate an individual's 186 birth date using a species-specific growth curve (Schradin et al., 2009). For mice with body mass of 187 more than 30 g, age cannot be determined reliably. Striped mice are diurnal and inhabit an open habitat, 188 allowing for direct behavioural observations in the field (Schradin & Pillay, 2004).

189 The study population has been continuously monitored since 2005 using a combination of 190 behavioural observations, trapping and radiotracking (Schradin & Pillay, 2004). Each striped mouse 191 group was trapped for a minimum of 6 trap days per month and observed directly at its nesting site at 192 least 2 days per month. Striped mice were trapped using baited (i.e., small piece of bran flake soaked in 193 sunflower oil) metal (Sherman-like) live traps (26 X 9 X 9 cm) placed in shade under bushes where 194 striped mice were nesting. We used numbered metal ear tags (National Band and Tag Co., Newport, 195 KY, USA) to permanently marked individuals. Additionally, each individual was marked on the pelage 196 with commercial hair dye (Rapido, Pinetown, South Africa) for visual identification that had no long-197 term effects on mouse fitness or mortality (Schradin, 2006). At least one female of each group was fitted 198 with a collar-mounted radiotransmitter (models BD-2C and PD-2C, Holohil, Ontario, Canada) to 199 determine group nesting sites (Schradin & Pillay, 2005; Schradin & Pillay, 2005). However, no 200 individuals were collared when tested for the problem-solving task.

We assessed problem-solving using a novel lid opening task that required a mouse to reach food (see below). We tested the cohort of striped mice born in the 2018 breeding season, split into two different groups: 55 mice (26 females and 29 males, originating from 13 different social groups) were tested in summer and 44 other mice (18 females and 26 males, originating from 16 groups including the same 13 groups as in summer) in winter. Testing every mouse only in one season was necessary to ensure that they were naive to the problem-solving device when tested in winter. Thus, in order to avoid any learning effects, none of the individuals were tested in both seasons. Furthermore, it was not possible to test the same individual in both seasons because striped mice disperse in early winter (Lonnstedt et al., 2012; Vuarin et al., 2019) or disappear due to predation (*e.g.*, 22 of 55 mice (40%) tested in summer were either dispersed or dead at the beginning of winter). Mice tested in winter were inevitably older than those tested in winter. All tested individuals were non breeding adults during the experimental period to avoid possible confounding effects of breeding activity on cognition. We checked for reproductive status by observing signs of sexual activity (open vagina or pregnancy in females and being scrotal in males).

- 215
- 216 *Study location and period*
- 217

218 Our study location was in Goegap Nature Reserve, near Springbok in the Northern Cape Province, 219 South Africa (S 29 41.56, E 18 1.60). The area is arid, characterized by a hot and dry summer and a wet 220 and cold winter. The vegetation is classified as Succulent Karoo. Up to sixteen social groups of striped mice occupied our 10ha study area. The study took place during the dry summer season from 1st January 221 to 22th March 2019 and during the wet winter season from 20th June to 17th August 2019. We measured 222 223 daily temperature and rainfall. Because striped mice mainly feed on all parts (leaves, flowers and seeds) 224 of annual and periannual plants, food availability was assessed twice a month through plant surveys using the Braun-Blanquet method (Wikum & Shanholtzer 1978) on the 1st and the 15th of each month of 225 226 the year. We recorded the number of food plant species for striped mice as a measure of food availability 227 (palatability is known from behavioural observations, Schradin & Pillay, 2006), in eight monitoring plots of 4 m² each that were located within the home ranges of the different social groups (Schradin & 228 229 Pillay, 2005).

230

231

Measurement of basal blood glucose and ketone levels

232

We routinely conducted blood sampling in our entire study population, and we obtained basal blood glucose and ketone levels from 97 (37 females, 60 males) striped mice in summer and 67 (32 females, 35 males) in winter. We recorded body mass to the nearest 0.1 g, length (from tip of the nose 236 to the anus; mm) and reproductive status. Mice were trapped early in the morning before they left their 237 nest to forage. Thus, blood samples were obtained after the mice had fasted overnight and before their 238 onset of foraging and pronounced physical activity. Immediately after a mouse entered a trap, it was 239 removed and anaesthetized by putting them in a jar containing diethyl ether on cotton wool (Schradin 240 2008) and a drop of blood was obtained from the sublingual vein within 3 minutes of trapping to limit 241 handling influence. We measured blood glucose (mmol/Litre) and ketone bodies (mmol/Litre) in the 242 field by using a One Touch Ultra glucometer (Lifescan, Inc., Milpitas, CA, U.S.A.) and a Freestyle 243 Optium Blood β -Ketone meter (Abbott Laboratories, Australia). The mice were given a piece of the bait 244 used in their trap just after the procedure and were released at their nest within 30 minutes. We measured 245 basal blood glucose levels 4 ± 2 days before the cognitive tests to give the mice sufficient time to 246 recuperate between blood sampling and cognitive testing (Maille et al., 2015; Rochais et al., 2019).

- 247
- 248

Cognitive testing

249

250 Each day of testing, 2-4 striped mice (that had blood taken samples 4 ± 2 days before), were trapped 251 at their nest within the first hour after sunrise and brought to a field laboratory (3.70 X 3.10 X 2.40 m) 252 within 40 minutes after trapping. The laboratory was located within a 5 minutes walking distance from 253 the field site. The laboratory was split into two areas with a black opaque curtain hanging from the 254 ceiling, one area being used for testing (1.60 X 3.10 X 2.40 m) and the other area to serve as a hide for 255 the experimenter. Before tests, mice were placed individually in a separate quiet room next to the field 256 laboratory, in a plastic cage (22 X 16.5 X 14 cm) with sand for bedding and an empty egg carton as 257 shelter. Mice were kept between 10 and 80 minutes in the separate room to allow them to habituate to 258 the test conditions. There is no influence of holding time on striped mouse behaviour (see Rochais et 259 al., 2021). Mice were then brought individually to the laboratory to perform the food-extraction 260 problem-solving test. The order of testing of individuals was randomly assigned and did not influence 261 individual performance. Each mouse was tested in the same neutral arena made of white chipboard (80 262 X 65 X 94 cm). The arena was cleaned with 70% alcohol after each test. The behaviour of mice was 263 video recorded using a Microsoft HD web camera mounted over the centre of the arena and connected to a laptop. On each day of testing, the time from capture in the trap to testing and final release to thenest was a maximum of 2 hours.

Each mouse was first placed in the right corner of the empty arena and given 5-minutes to habituate. A food extraction problem-solving device was then put into the arena (electronic supplementary material 1). The device consisted of a grey PVC foraging grid (20 X 8 X 3.5cm) containing 4 wells (each with a 3.5 cm diameter and 2.5 cm depth) that were covered with grey PVC lids. A short cotton string (3 cm) was attached to each lid, which the mice could pull to open the lid (Rochais et al., 2021). Each well contained a small piece of bran flake soaked in sunflower oil (the bait used during trapping) and a sunflower seed (highly preferred by striped mice).

273 The problem-solving device was placed alongside a wall as striped mice tend to avoid the middle 274 of the arena. Mice were first trained for 5 minutes to search the wells where they could gain access to a 275 food incentive (one small piece of food for each opened well) by first being exposed to the lids only 276 partially covering the well, so the animal could associate the set-up with a reward and learn its location. 277 We considered that a mouse explored a well when it placed its nose inside the hole. After these 5 minutes 278 with lids partially opened, the mouse stayed in the testing arena and wells were filled by the experimenter 279 with food, if necessary, all the lids of the wells were closed and the mouse was tested for 30 minutes 280 and thereafter released at its nest at the study site. In order to provide the mice with sufficient time to 281 perform the task in an unfamiliar field laboratory environment and not keeping them in captivity for too 282 long, mice were tested twice on 2 consecutive days with the same food extraction procedure (see also 283 Huebner et al., 2018) (*i.e.*, 2 x 5 minutes with lids partially opened and 2 x 30 minutes of testing). We 284 managed to trap most mice on two consecutive days (92% of individuals in summer, 100% in winter) 285 to avoid a longer period between tests which could have increased the chances of mice disappearing 286 from the field site, for example, because of predation.

Problem-solving was analysed from video footage. The video-recordings of the cognitive tests were scored using the software Kinovea (Kinovea 0.8.15). Scoring of all videos was done by one observer (C.R.) and 10% of these videos were also scored by one field assistant who was naïve to the experimental treatment. We found high inter-observer reliability of N = 12, 0.85 < rs < 0.99. We recorded whether a mouse opened at least one lid (solving outcome coded as 1/0 for success/fail) and the total number of lids opened (0–4 lids). We measured the latency (in minutes) of opening the 1st lid. Latency of opening was measured from the start of the trial until a successful lid opening. Both trials (day 1 and 2) were added, and thus latencies could be up to 60 minutes. We considered only the latency for the 1st lid opening, since opening of subsequent lids was no longer novel.

As a measure of a subject's efficiency in solving the task, we additionally measured solving time, defined as how long it took an individual that was manipulating a lid until it opened it for the 1st successful attempt (Huebner et al., 2018). Solving time (in seconds), was measured from the time the mouse touched the lid/string with its mouth and/or front legs to the time the lid was opened.

300 Since problem-solving can be related to other non-cognitive factors (Van Horik & Madden, 2016) 301 we assessed: 1) individual persistence, defined as the time that an animal spent interacting with the task 302 (Griffin & Guez 2014) by recording the total duration (in % of time according to total testing time), 303 mice spent in contact with the device (*i.e.*, sniffing, climbing, scratching), using continuous focal 304 sampling (Martin & Bateson, 1993), 2) neophobia, by scoring the latency (in seconds), of each mouse, 305 to contact the device once it was placed in the arena, and 3) motivation for food, by scoring the 306 presence/absence (yes/no) of feeding when lids were opened (71% of mice eat when lids were opened). 307 Mice that successfully opened at least one lid were characterized as 'solvers', whereas those which failed 308 were characterized as 'non-solvers', with a maximum latency of 60 minutes (2 * 30 minutes of testing). 309 Prior to release at the nest, mice were given 5 pieces of bait.

310

311 Statistical analyses

312

All statistics were performed with R v. 3.6.1 (The R foundation for statistical computing, <u>http://www.r-project.org/, Team 2019</u>). The significance level was set at 0.05. Descriptive statistics are reported as means and standard error of mean (SEM). Independence and homogeneity of variances of the models were assessed by inspection of fitted values residuals using the *plotresid* function in *RVAideMemoire* package (Hervé, 2019). Mixed models were constructed using the lm or glm function in *lme4* package (Bates et al., 2015) and statistical tests were performed using the Anova function in *car* package (Fox & Weisberg, 2019). *Post hoc* tests were performed using the *emmeans* function in the *emmeans* package (Lenth, 2019), with a Tukey correction. Cox models were built using the *coxme*(Therneau, 2020) and *survival* (Therneau, 2020b) packages.

Thereafter, we ran multiple models excluding non-significant factors, based on stepwise backward model selection using log-likelihood ratio tests and the Akaike's Information Criterion (AIC) comparison ('Irtest', 'Imtest' package; Hothorn et al., 2019) to help determine models of best fit. We also assessed for seasonal differences of non-cognitive traits by using t-test for persistence and neophobia and Chi-square for motivation for food. Non-cognitive traits did not differ between seasons (P > 0.05 for all).

328

329

Seasonal changes in weather and food availability

The seasonal changes in weather and food availability were analysed using separate linear models (LM) with daily temperature, daily rainfall and bi-monthly food availability measurements as the dependent variables and season as the fixed effect.

333

334 Seasonal changes in body condition and physiology

335 The relationship between season and blood glucose and ketone levels was analysed for all 336 samples available from our entire study population during the study period (N = 97 mice in summer and 337 N = 67 in winter) using a separate linear mixed model (LMM) with blood glucose or ketone level as the 338 dependent variable and season, sex and the interaction between season and sex specified as fixed effects, 339 age and body mass as a covariate and the identity of the mice as a random effect (to account for repeated 340 blood measurement on the same individual). The seasonal changes in body condition were analysed by 341 using a separate LMM with body mass and length as the dependent variables and season, sex and the 342 interaction between season and sex as fixed effects. We specified group identity as a random factor to 343 account for potential confounding effects of group origin (litter and/or ecology).

344

345

Seasonal and physiological influence on problem-solving performance

In all original models analysing the predictors of problem-solving performance, season, sex, the interaction between season and sex to test sex-specific seasonal variation, the interaction between sex and body condition (ratio body mass / length; as males are bigger than females), age, glucose and ketone levels were included as fixed effect and non-cognitive traits (persistence, neophobia, motivation) as covariates. We specified group identity as a random factor. We first performed a separate generalized linear mixed model (GLMM) for Binomial data with general success (solving outcome coded as 1/0 for success/fail) as the dependent variable.

In a second step, we performed a separate GLMM for Poisson data for the total number of success (0-4 lids opened) as the dependent variable.

355 To further investigate individual problem-solving efficiency, we used a LMM with solving time 356 as a dependent variable.

We checked if mice chose a particular lid location on the device by using Fisher exact tests among the 4 different locations and for each lid opened (1st, 2nd, 3rd and 4th).

359 We conducted an extended Cox proportional hazards regression on latency to open the first lid. 360 This is a semi-parametric survival analysis approach that makes no assumptions about the distribution 361 of the response variable (Therneau & Grambsch, 2000). We used this approach as an alternative to 362 assigning capped latencies to individuals that did not solve a problem and use solving performance (yes 363 versus no) as the censored variable. In previous studies investigating problem-solving performances, 364 latencies were usually analysed with ordinary regressions or ANOVAs, but these approaches are 365 inappropriate because censored variables are unlikely to meet the assumption of normality. In addition, regressions and ANOVAs give the same response value to all individuals that failed to complete the 366 367 task; however, it is quite likely that the individual values would have differed if individuals had been 368 given more time to solve the task. Thus, Cox proportional hazards regressions have been used to analyse 369 problem-solving performance (e.g., Bókony et al., 2014; Prasher et al., 2019). We used the latency to 370 solve the task as the dependent variable, expressed as the time (in minutes) elapsed from the start of the 371 test until first lid opening. Mice which did not solve a task were treated as censored observations in the 372 analyses since we did not know their true latency to solve the well opening (e.g., Prasher et al., 2019). 373 We included season, sex, the interaction between season and sex, the interaction between sex and body

374	condition, age, glucose and ketone levels as fixed effect and non-cognitive traits (persistence, neophobia,
375	motuivation) as covariates. Cox analyses model the probability of not solving the task as a function of
376	test time; positive parameter estimates indicate shorter latencies (i.e., faster decrease of probability of
377	not solving during the test), whereas negative parameter estimates indicate longer latencies.
378	
379	RESULTS
380	
381	Seasonal changes in weather and food availability
382	
383	It was warmer and drier during summer (temperature: 24.42 ± 0.36 °C; total rainfall: 0.60 mm)
384	compared to winter (temperature: 13.47 ± 0.45 °C; total rainfall: 39.60 mm; LM: N = 138, F = 368.40,
385	P < 0.001; $F = 4.31$, $P = 0.039$, respectively). Food availability increased within the study period from
386	summer (2.35 \pm 0.11 food plants/plot) to winter (3.27 \pm 0.24 food plants/plot; LM: N _{summer plots} = 48,
387	$N_{winter plots} = 48, F = 12.12, P < 0.001).$
388	
389	Seasonal changes in body condition and physiology
390	
391	Body mass and length were greater in winter than summer (body mass: summer: 41.33 ± 1.04
392	g; winter: 47.17 \pm 1.36 g; LMM: N = 99, χ^2_1 = 11.93, P < 0.001; Length: summer: 106.21 \pm 0.98 mm;
393	winter: 113.91 ± 1.28 mm; LMM: N = 99, $\chi^2_1 = 21.48$, P < 0.0001). Males were heavier than females in
394	both seasons (summer: males: 44.46 ± 1.52 g; females: 38.09 ± 1.13 g; LMM: N = 55, $\chi^{2}_{1} = 10.96$, P =
395	0.002; winter: males: 52.20 ± 1.46 g; females: 40.29 ± 1.51 g; LMM: N = 44, $\chi^2_1 = 31.54$, P < 0.0001).
396	Males were longer than females in both seasons (summer: males: 109.21 ± 1.35 mm; females: 102.00
397	\pm 0.99 mm; LMM: N = 55, χ^2_1 = -3.62, P = 0.003; winter: males: 118.12 \pm 1.52 mm; females: 108.37 \pm
398	1.47 mm; LMM: N = 44, χ^2_1 = 4.71, P < 0.0001). As expected, mice tested in summer were younger
399	than those tested in winter (summer: 4.51 ± 0.16 months; winter: 8.60 ± 0.55 months; LMM: N = 99,
400	$\chi^2_1 = 208.07, P < 0.0001).$

401 For the entire striped mouse population at our study site (97 mice sampled in summer and 67 in 402 winter; including the mice tested for cognition), glucose level tended to be influenced by an interaction 403 between season and sex: males had higher blood glucose levels in winter (9.54 ± 0.58 mmol/litre) than 404 females sampled in winter $(7.43 \pm 0.37 \text{ mmol/litre}; \text{LMM}: \text{N} = 164; \chi^2_1 = 3.60, \text{P} = 0.054, \text{Fig 1a})$. There was no effect of body mass or age on the glucose level (LMM: N = 164; $\chi^2_1 = 3.47$, P = 0.062; $\chi^2_1 =$ 405 406 0.55, P = 0.459, respectively). Mice had higher blood ketone levels in summer (0.63 ± 0.04 mmol/litre) than winter (0.41 ± 0.02 mmol/litre; LMM: N = 164; χ^2_1 = 9.86, P = 0.001, Fig 1b). There was no effect 407 of sex or body mass or age on ketone levels (LMM: N = 164; $\chi^2_1 = 0.37$, P = 0.541; $\chi^2_1 = 2.19$, P = 0.139; 408 $\chi^2_1 = 3.09$, P = 0.079, respectively). 409

410

411

Seasonal and physiological influence on problem-solving performance

412

413 Of the 55 mice tested in summer, 38 (69%) were non-solvers and 17 (31%) were solvers (i.e., 414 opened at least 1 lid). Among the solvers, 5 (28%) opened just one lid, 5 (28%) opened 2 lids, 2 (11%) 415 opened 3 lids and 6 (33%) opened all 4 lids (Table 1). There was no significant difference in lid location choice (Fisher exact test: 1^{st} lid: P = 0.232; 2^{nd} lid: P = 0.259; 3^{rd} lid: P = 0.541; 4^{th} lid: 0.410). In winter, 416 of the 44 mice tested, 27 (61%) were non-solvers and 17 (39%) were solvers, of which 3 (18%) opened 417 just one lid, 6 (35%) opened 2 lids, 1 (6%) opened 3 lids and 7 (41%) opened all 4 lids (Table 1). There 418 was no significant difference in lid location choice (Fisher exact test: 1^{st} lid: P = 0.138; 2^{nd} lid: P = 0.240; 419 3rd lid: P= 0.426; 4th lid: 0.1). 420

There was no seasonal difference in the proportion of solvers (GLMM, N = 99; χ^2_1 = 1.30, P = 0.253). The proportion of male solvers was greater than the proportion of female solvers (males: 43.64%; females: 22.73%; GLMM, N = 99; χ^2_1 = 4.05, P = 0.044), but there was no significant interaction between season and sex (GLMM, N = 99; χ^2_1 = 0.17, P = 0.676) (Table 2). There was no influence of physiological state on any measure of problem-solving (Table 2). Mice which were more persistent showed greater problem-solving success (GLMM, N = 99; χ^2_1 = 5.30, P = 0.021), while neophobia and motivation for food did not predict general success (Table 2).

There was an influence of sex (GLMM, N = 99; $\chi^2_1 = 3.99$, P = 0.045) on the total number of 428 successes, but no seasonal difference (0-4 lids; GLMM, N = 99; $\chi^2_1 = 0.89$, P = 0.345) and no significant 429 interaction between season and sex (GLMM, N = 99; χ^2_1 = 0.97, P = 0.325) (Table 2). There was no 430 431 influence of physiological state on the total number of success (Table 2). However, there was a significant influence of the body condition (GLMM, N = 99; χ^2_1 = 5.27, P = 0.021) and a significant 432 interaction between body condition and sex (GLMM, N = 99; $\chi^2_1 = 7.27$, P = 0.007): bigger males opened 433 more lids. Mice which were more persistent opened more lids (GLMM, N = 99; χ^{2}_{1} = 7.94, P = 0.005) 434 435 while neophobia and motivation did not predict the total number of successes (Table 2).

There was an influence of the season on the solving time for the 1st lid opened: mice tested in summer required less time than those tested in winter (LMM, N = 99; χ^2_1 = 20.42, P < 0.001, Fig 2). There was no influence of sex (LMM, N = 99; χ^2_1 = 1.67, P = 0.196) but there was a significant interaction between season and sex (LMM, N = 99; χ^2_1 = 4.85, P = 0.027): females tested in summer required more time to open the 1st lid than males tested in summer (t-test: N_{females} = 26, N_{males} = 29, t₂₀ = 2.93, P = 0.037, Fig 2). There was no influence of physiological state, body condition or non-cognitive traits on the solving time for the 1st lid opened (Table 2).

Latency to open the device was not significantly related to any physiological variables, but mice tested in summer opened the lids quicker compared to those tested in winter (Cox proportional hazard model, N = 99; Fig. 3), with no influence of sex (Table 3). Latency was not affected by persistence, neophobia or motivation for food (Table 3).

447

448 DISCUSSION

449

In this study we tested whether free-ranging African striped mice differed seasonally in their success rate in an innovative problem-solving test, whether problem-solving was related to blood glucose and ketone levels, and whether possible intrinsic factors mediate problem-solving performance. We found no correlation between problem-solving performance and physiological parameters of energy availability. Overall, more males solved the problem than females and more persistent mice were more successful. We found partial support for seasonal differences in problem-solving performance but not success. The number of successful individuals, and the number of lids opened did not differ betweenseasons, but in summer striped mice solved the problem faster than those in winter.

458 In accordance with our first prediction, problem-solving performance varied seasonally with 459 regards to the time it took to solve the problem. The number of successful individuals was low for both 460 seasons (summer: 31%; winter: 37%) suggesting that the task was difficult to solve, not ecologically 461 relevant and/or conditions in a field lab were stressful. Nevertheless, a previous study based on the same 462 protocol, showed that 57% of the tested striped mice were successful (Rochais et al., 2021) suggesting 463 that striped mice are able to perform the task. The success rate itself did not differ seasonally, since the 464 number of successful individuals and the number of lids opened did not differ between season. These 465 results suggest that even when natural food availability was very low, problem-solving success was not 466 affected. This finding supports the cognitive resilience hypothesis, which predicts that cognitive 467 processes such as problem-solving are protected from low energy availability (Buchanan et al., 2013), 468 suggesting that cognition could help to stabilize or improve the physiological state in challenging 469 environments (Maille & Schradin, 2016a)

470 Of the successful solvers, striped mice solved problems significantly faster in summer than in 471 winter. Previous findings on avian species suggested that faster cognitive performance in tasks like 472 problem-solving could help individuals cope with harsh conditions when food supply is limited and 473 unpredictable (Pravosudov & Clayton, 2002). Quicker cognitive performance during periods of food 474 shortage, enabling animals to detect both food and potential dangers more easily, might have a greater 475 net benefit under harsh conditions, decreasing allostatic load and increasing survival probability (Healy 476 et al., 2009). Thus, individuals with faster problem-solving performance in the present study might cope 477 better and increase their survival chances in their changing environment (Maille & Schradin, 2016b).

Currently, it is debated whether the speed of solving a problem is a suitable method to measure cognitive proficiency (Griffin et al., 2015; Rowe & Healy, 2014), because of the influence of noncognitive factors, including persistence, neophobia, motivation and motor diversity (Van Horik & Madden, 2016; Rowell et al., 2021). Thus, we assessed whether possible non cognitive factors, such as persistence, mediate problem-solving performance. In our study, independent of season, more persistent 483 striped mice were more successful and opened more lids which supports previous studies showing that 484 performance in a problem-solving task might depend on the extent of an individual interacting with the 485 problem itself (reviewed in Amici et al., 2019, Rowell et al., 2021). Male striped mice solved problems 486 faster in the food restricted summer than in winter, which could be due to other factors such as 487 motivation to feed rather than cognition (Van Horik & Madden, 2016). We would have expected striped 488 mice tested in summer to show increased motivation to feed, but there was no seasonal difference in 489 persistence, neophobia or motivation for food. Thus, the most parsimonious explanation for the faster 490 problem-solving performance in summer could be enhanced cognitive performance (e.g., Reader et al., 491 2016).

492 Summer in our study site was characterized by hot and dry weather with low food availability 493 for the striped mice. Glucose levels changed seasonally in our entire population but the difference was 494 significant only for males which showed an increased blood glucose level with increased food 495 availability in winter. Increased blood glucose could also be related to increased corticosterone levels, 496 previously found in dispersing male striped mice (Vuarin et al., 2019). However, increased blood 497 glucose was not related to fat storing in winter (Rimbach et al. 2019). Yet, within our subsample of 498 striped mice tested for problem-solving, this difference was not apparent, probably related to a lower 499 sample size leading to lower statistical power. Furthermore, food availability was still very low in the 500 winter months included in the present study. Further, we found significantly higher ketone body levels 501 in summer. This indicates lipid metabolism, *i.e.* the breakdown of stored fat to obtain ketone bodies for 502 energy, a metabolic state that occurs during extended food deprivation or fasting (Mattson 2019). 503 Ketones are an energy source for neurons, and can affect learning and memory, synaptic plasticity, and 504 hippocampal neurogenesis, but can also enhance neuronal stress resistance (Sleiman et al., 2016), which 505 could have influenced problem-solving performance. Higher ketone body levels in summer in striped 506 mice is related to deterioration of health status and decreased survival (Schoepf et al., 2017), particularly 507 because mice do not accumulate fat during winter (Rimbach et al. 2019). Thus, we found considerable 508 variation in energy containing blood metabolites that at least partly were related to environmental 509 differences in food availability and which could affect energy consuming cognitive processes.

510 In a previous study, we showed that attention and spatial memory performance are negatively 511 correlated with basal blood glucose levels (Rochais et al., 2019), and we expected the same relationship 512 between problem-solving and blood glucose levels and an inverse relationship with ketone levels that 513 were significantly higher in summer. Unexpectedly, there were no correlations between physiological 514 state (*i.e.* blood glucose or ketone levels) and problem-solving performance. One explanation could be 515 that the lower blood glucose level in summer did not alter problem-solving performance. Another 516 explanation could be related to the low (though significant) seasonal difference in food availability 517 together with the significantly higher ketone body levels in summer, which might have compensated for 518 the lower environmental energy availability in summer. Finally, some specific physiological 519 mechanisms allowing for the maintenance of high glucose levels within the brain despite a reduced 520 energy intake could have been involved: the brain-centered gluco-regulatory system, with the glucose 521 transporter GLUT3, is able to modulate brain glucose levels via both insulin-dependent and independent 522 mechanisms (Schwartz et al., 2013). These mechanisms can contribute to cognitive resilience and are 523 predicted to have evolved as cognition helps to stabilize or improve the physiological state in 524 challenging environments (Buchanan et al., 2013).

525 Male striped mice often performed better than females in the present problem-solving task. The 526 proportion of solver males was greater than the proportion of solver females, larger males opened more 527 lids than females and solver males solved the problem faster, especially in the summer. These results 528 support previous studies showing that more competitive individuals and individuals of the larger sex (in 529 sexually dimorphic species) innovate more than smaller individuals due to an "excess of energy" 530 availability (Boogert et al., 2006). However, although the competitive ability of striped mice is body 531 mass dependant (Schradin, 2004), they do not have a dominance hierarchy (Schradin & Pillay, 2004; 532 Schubert et al., 2009). Another explanation could be that problem-solving tendencies may be enhanced 533 in the dispersing sex, which is more likely to encounter novel challenges (Thornton & Samson, 2012). 534 In striped mice, dispersal is male biased (Solmsen et al., 2011). Alternatively, male success in problem-535 solving could be related to their large size and better motor ability to open the device. However, a 536 previous study using the same device showed that younger and smaller males striped mice solved the task better than bigger males (Rochais et al., 2021). Finally, male striped mice showed faster attentional
shifts in summer (Maille et al., 2015) which could have been related to faster problem-solving.
Attentional shifting is, like innovative problem-solving, a measure of cognitive flexibility but different
neural circuits are involved in the two cognitive processes (Audet & Lefebvre, 2017). In sum, male
striped mice are larger than females and they are the dispersing sex, which might be an ecological
explanation why they are better problem solvers.

543 In conclusion, our findings support the cognitive resilience hypothesis (Buchanan et al., 2013), 544 as problem-solving success did not change seasonally in our free-ranging population of striped mice 545 despite external environmental challenges that affect metabolism. We suggest that this could represent an adaptation to cope with seasonally changing energy supply. Problem-solving was faster in the drier 546 547 summer, indicating that striped mice are able to respond seasonally to challenges, which could provide 548 a pre-adaptation to cope with rapidly changing ecological needs in harsher climatic conditions 549 (Pravosudov et al., 2015; Rymer et al., 2016). The absence of a relationship between physiological state 550 (glucose and ketone) and problem-solving supports the cognitive resilience hypothesis, potentially 551 involving mechanisms protecting the brain against seasonal variation in energy availability (Maille & 552 Schradin, 2016a). Interestingly, problem-solving resilience is particularly relevant in the Succulent 553 Karoo semi desert, where the frequency and intensity of droughts has increased and is at greatest risk 554 from climate change (Rutherford et al., 2000; Midgley & Thuiller, 2007). Further studies are required to explore whether selection for cognitive resilience is the same for different cognitive traits in relation 555 556 to different physiological predictors (e.g., glucocorticoids) and take into account life history trade-offs.

557

Acknowledgments: This study was made possible by the administrative and technical support of the Succulent Karoo Research Station (registered South African NPO 122-134). We thank Javed Anver, Noor Den hartog, Leon Kotze, Gildas Lemonnier, Jonas Sommer, Richard Weil and Lindy Wolhuter for assistance in the field. We are grateful to Margaux Duparcq and Leon Kotze for the blind video analyses and to Pierre Uhlrich for building the device. We are grateful to the anonymous reviewers for insightful comments that greatly improved the manuscript.

564	Author contribution: All the authors participated to the conception and the design of the experiments.
565	C.R. performed the experiments and analysed the data. All the authors contributed to writing the paper.
566	
567	Funding: This research was supported by a fellowship (to C.R.) by the University of the Witwatersrand,
568	the National Research Foundation (South Africa) and by the CNRS (France).
569	
570	Conflict of Interest: The authors declare no conflict of interest.
571	
572	Ethics approval: Animal ethical clearance was provided by the University of the Witwatersrand,
573	Johannesburg, South Africa (No.2018/09/46B).
574	
575	References
576 577	Amici F, Widdig A, Lehmann J, Majolo B (2019) A meta-analysis of interindividual differences in innovation. Anim Behav 155:. https://doi.org/10.1016/j.anbehav.2019.07.008
578 579	Audet J-N, Lefebvre L (2017) What's flexible in behavioral flexibility? Behav Ecol 28:943–947. https://doi.org/10.1093/beheco/arx007
578	
578 579 580	https://doi.org/10.1093/beheco/arx007 Bates D, Mächler M, Bolker BM, Walker SC (2015) Fitting linear mixed-effects models using lme4. J
578 579 580 581 582 583	 https://doi.org/10.1093/beheco/arx007 Bates D, Mächler M, Bolker BM, Walker SC (2015) Fitting linear mixed-effects models using lme4. J Stat Softw 67:. https://doi.org/10.18637/jss.v067.i01 Berger J, Swenson JE, Persson IL (2001) Recolonizing carnivores and naïve prey: Conservation lessons from pleistocene extinctions. Science (80-) 291:1036–1039.
578 579 580 581 582 583 584 585 586	 https://doi.org/10.1093/beheco/arx007 Bates D, Mächler M, Bolker BM, Walker SC (2015) Fitting linear mixed-effects models using lme4. J Stat Softw 67:. https://doi.org/10.18637/jss.v067.i01 Berger J, Swenson JE, Persson IL (2001) Recolonizing carnivores and naïve prey: Conservation lessons from pleistocene extinctions. Science (80-) 291:1036–1039. https://doi.org/10.1126/science.1056466 Bókony V, Lendvai ÁZ, Vágási CI, et al (2014) Necessity or capacity? Physiological state predicts problem-solving performance in house sparrows. Behav Ecol 25:124–135.

- plasticity, and cognition: implications for ecology and evolution. Trends Ecol Evol 28:290–296.
 https://doi.org/10.1016/j.tree.2013.02.004
- Buchholz R, Banusiewicz JD, Burgess S, et al (2019) Behavioural research priorities for the study of
 animal response to climate change. Anim Behav 150:127–137.
- 596 https://doi.org/10.1016/j.anbehav.2019.02.005
- 597 Camacho-Alpízar A, Griffin AS, Guillette LM (2020) Are cognitive abilities under selection by
- female choice? A comment on Chen et al. (2019). Anim Behav 165:e1–e3.
- 599 https://doi.org/10.1016/j.anbehav.2020.03.017
- 600 Chen J, Zou Y, Sun YH, ten Cate C (2020) On problem solving and the evolution of cognitive abilities
 601 by mate choice: a reply to Camacho-Alpízar et al. (2020). Anim Behav 165:e5–e7.
 602 https://doi.org/10.1016/j.anbehav.2020.05.003
- 603 Fox J, Weisberg S (2019) An R Complanion to Applied Regression (3 ed.). Sage
- 604 Griffin AS, Guez D (2014) Innovation and problem solving: A review of common mechanisms. Behav
 605 Processes 109:121–134. https://doi.org/10.1016/J.BEPROC.2014.08.027
- 606 Griffin AS, Guillette LM, Healy SD (2015) Cognition and personality: an analysis of an emerging
 607 field. Trends Ecol Evol 207–2014. https://doi.org/https://doi.org/10.1016/j.tree.2015.01.012
- Healy SD, Bacon IE, Haggis O, et al (2009) Explanations for variation in cognitive ability:
- 609 Behavioural ecology meets comparative cognition. Behav Processes 80:288–294.
- 610 https://doi.org/10.1016/j.beproc.2008.10.002
- Hervé M (2019) RVAideMemoire: Testing and Plotting Procedures for Biostatistics. R package
 version 0.9-73.
- Hothorn T, Zeileis A, Farebrother RW, et al (2019) Package 'Imtest' (Version 0.9-37). https//CRANRproject.org/ Packag
- 615 Huebner F, Fichtel C, Kappeler PM (2018) Linking cognition with fitness in a wild primate: Fitness
- 616 correlates of problem-solving performance and spatial learning ability. Philos Trans R Soc B
 617 Biol Sci 373:. https://doi.org/10.1098/rstb.2017.0295
- Kozlovsky DY, Branch CL, Pravosudov V V. (2015) Problem-solving ability and response to novelty
 in mountain chickadees (Poecile gambeli) from different elevations. Behav Ecol Sociobiol
 69:635–643. https://doi.org/10.1007/s00265-015-1874-4
- Kozlovsky DY, Weissgerber EA, Pravosudov V V. (2017) What makes specialized food-caching
 mountain chickadees successful city slickers? Proc R Soc B Biol Sci 284:.
- 623 https://doi.org/10.1098/rspb.2016.2613

624 625	Kummer H, Goodall J (1985) Conditions of Innovative Behaviour in Primates. Philos Trans R Soc B 308:203–214. https://doi.org/10.1098/rstb.1985.0020
626 627	Laland KN, Reader SM (1999) Foraging innovation in the guppy. Anim Behav 57:331–340. https://doi.org/10.1006/anbe.1998.0967
628 629	Laughlin SB (2001) Energy as a constraint on the coding and processing of sensory information. Curr Opin Neurobiol 11:475–480. https://doi.org/10.1016/S0959-4388(00)00237-3
630 631	Lenth R (2019) emmeans: Estimated Marginal Means, aka Least-Squares Means. https://cran.r- project.org/package=emmeans
632 633 634	Lonnstedt OM, Mccormick MI, Meekan MG, et al (2012) Learn and live : predator experience and feeding history determines prey behaviour and survival. Proc R Soc B Biol Sci 279:2091–2098. https://doi.org/10.1098/rspb.2011.2516
635 636 637	Maille A, Pillay N, Schradin C (2015) Seasonal variation in attention and spatial performance in a wild population of the African striped mouse (Rhabdomys pumilio). Anim Cogn 18:1231–1242. https://doi.org/10.1007/s10071-015-0892-y
638 639 640	Maille A, Schradin C (2016a) Ecophysiology of cognition: How do environmentally induced changes in physiology affect cognitive performance? Biol Rev 92:1101–1112. https://doi.org/10.1111/brv.12270
641 642	Maille A, Schradin C (2016b) Survival is linked with reaction time and spatial memory in African striped mice. Biol Lett 12:20160346. https://doi.org/10.1098/rsbl.2016.0346
643	Martin P, Bateson P (1993) Measuring behaviour. Cambridge University Press, Cambridge
644 645	Mattson MP (2019) An Evolutionary Perspective on Why Food Overconsumption Impairs Cognition. Trends Cogn. Sci. 23:200–212
646 647 648	Mazza V, Guenther A (2021) City mice and country mice: innovative problem solving in rural and urban noncommensal rodents. Anim Behav 172:197–210. https://doi.org/10.1016/j.anbehav.2020.12.007
649 650	McCue MD (2010) Starvation physiology: Reviewing the different strategies animals use to survive a common challenge. Comp. Biochem. Physiol A Mol. Integr. Physiol. 156:1–18
651 652	McEwen BS, Wingfield JC (2010) What is in a name? Integrating homeostasis, allostasis and stress. Horm Behav 57:105–111. https://doi.org/10.1016/j.yhbeh.2009.09.011
653 654	McNay EC, Fries TM, Gold PE (2000) Decreases in rat extracellular hippocampal glucose concentration associated with cognitive demand during a spatial task. Proc Natl Acad Sci

- 655 97:2881–2885. https://doi.org/10.1073/pnas.050583697
- 656 Midgley GF, Thuiller W (2007) Potential vulnerability of Namaqualand plant diversity to
- anthropogenic climate change. J Arid Environ 70:615–628.
- 658 https://doi.org/10.1016/j.jaridenv.2006.11.020
- Parmesan C (2006) Ecological and evolutionary responses to recent climate change. Annu Rev Ecol
 Evol Syst 37:637–669. https://doi.org/10.1146/annurev.ecolsys.37.091305.110100
- Prasher S, Evans JC, Thompson MJ, Morand-Ferron J (2019) Characterizing innovators: Ecological
 and individual predictors of problem-solving performance. PLoS One 14:.
 https://doi.org/10.1371/journal.pone.0217464
- 665 https://doi.org/10.15/1/journal.pone.021/404
- Pravosudov V V., Clayton NS (2002) A test of the adaptive specialization hypothesis: Population
 differences in caching, memory, and the hippocampus in black-capped chickadees (Poecile
 atricapilla). Behav Neurosci 116:515–522. https://doi.org/https://doi.org/10.1037/07357044.116.4.515
- Pravosudov V V., Roth TCI, LaDage LD, Freas CA (2015) Environmental influences on spatial
 memory and the hippocampus in food-caching chickadees. Comp Cogn Behav Rev 10:25e43
- Ramsey G, Bastian ML, Van schaik C (2007) Animal innovation defined and operationalized. Behav
 Brain Sci 30:. https://doi.org/10.1017/S0140525X07002373
- 672 Reader SM, Laland KN (2003) Animal Innovation. Oxford University Press, New York, NY
- Reader SM, Morand-Ferron J, Flynn E (2016) Animal and human innovation: Novel problems and
 novel solutions. Philos Trans R Soc B Biol Sci 371:. https://doi.org/10.1098/rstb.2015.0182
- Rimbach R, Blanc S, Zahariev A, et al (2018a) Seasonal variation in energy expenditure in a rodent
 inhabiting a winter-rainfall desert. J Comp Physiol B Biochem Syst Environ Physiol 188:877–
 888. https://doi.org/10.1007/s00360-018-1168-z
- Rimbach R, Blanc S, Zahariev A, et al (2019) Fat content of striped mice decreased during the
 breeding season but not during the food-restricted dry season. J Exp Biol jeb.208504.
- 680 https://doi.org/10.1242/jeb.208504
- Rimbach R, Jäger J, Pillay N, Schradin C (2018b) Food availability is the main driver of seasonal
 changes in resting metabolic rate in African striped mice (Rhabdomys pumilio). Physiol
 Biochem Zool 91:826–833. https://doi.org/10.1086/696828
- Rimbach R, Pillay N, Schradin C (2018c) Both thyroid hormone levels and resting metabolic rate
 decrease in African striped mice when food availability decreases. J Exp Biol 220:837–843.
 https://doi.org/10.1242/jeb.185363

687 Rimbach R, Pillay N, Schradin C (2021) Prolonged growth during the food-restricted dry season in a 688 small African mammal. J Mammal 102:296-307. https://doi.org/10.1093/jmammal/gyaa169 689 Rochais C, Maille A, Jäger J, et al (2019) How does cognitive performance change in relation to 690 seasonal and experimental changes in blood glucose levels? Anim Behav 158:149–159. https://doi.org/10.1016/j.anbehav.2019.10.011 691 692 Rochais C, Pillay N, Schradin C (2021) Do alternative reproductive tactics predict problem-solving 693 performance in African striped mice? Anim Cogn. https://doi.org/10.1007/s10071-020-01459-z 694 Roth TC, LaDage LD, Pravosudov V V. (2010) Learning capabilities enhanced in harsh environments: 695 A common garden approach. Proc R Soc B Biol Sci 277:3187-3193. 696 https://doi.org/10.1098/rspb.2010.0630 697 Rowe C, Healy SD (2014) Measuring variation in cognition. Behav Ecol 25:1287–1292. 698 https://doi.org/10.1093/beheco/aru090 699 Rowell MK, Pillay N, Rymer TL (2021) Problem solving in animals: Proposal for an ontogenetic 700 perspective. Animals 11:1-21. https://doi.org/10.3390/ani11030866 701 Rutherford M, Midgley G, Bond W, et al (2000) South African Country Study on Climate Change: 702 Plant Biodiversity Vulnerability and Adaptation Assessment. Clim Chang impacts South Africa 703 Rep to Natl Clim Chang Comm 704 Rymer TL, Pillay N, Schradin C (2016) Resilience to droughts in mammals: a conceptual framework 705 for estimating vulnerability of a single species. Q Rev Biol 91:133-176 706 Schoepf I, Pillay N, Schradin C (2017) Trade-offs between reproduction and health in free-ranging 707 African striped mice. J Comp Physiol B Biochem Syst Environ Physiol 187:625-637. 708 https://doi.org/10.1007/s00360-016-1054-5 709 Schradin C (2006) Whole-day follows of striped mice [Rhabdomys pumilio], a diurnal murid rodent. J 710 Ethol 24:37-43. https://doi.org/10.1007/s10164-005-0158-2 711 Schradin C (2008) Seasonal changes in testosterone and corticosterone levels in four social classes of 712 a desert dwelling sociable rodent. Horm Behav 53:573-579. 713 https://doi.org/10.1016/j.yhbeh.2008.01.003 714 Schradin C (2004) Territorial defense in a group-living solitary forager: Who, where, against whom? 715 Behav Ecol Sociobiol 55:439-446. https://doi.org/10.1007/s00265-003-0733-x 716 Schradin C, Lindholm AK, Johannesen J, et al (2012) Social flexibility and social evolution in 717 mammals: A case study of the African striped mouse (Rhabdomys pumilio). Mol Ecol 21:541-718 553. https://doi.org/10.1111/j.1365-294X.2011.05256.x

- Schradin C, Pillay N (2005a) Demography of the striped mouse (Rhabdomys pumilio) in the succulent
 karoo. Mamm Biol 70:84–92. https://doi.org/10.1039/DT9850000663
- 721 Schradin C, Pillay N (2004) The Striped Mouse (Rhabdomys pumilio) From the Succulent Karoo,
- 722 South Africa: A Territorial Group-Living Solitary Forager With Communal Breeding and
- 723 Helpers at the Nest. J Comp Psychol 118:37–47. https://doi.org/10.1037/0735-7036.118.1.37
- 724 Schradin C, Pillay N (2005b) Intraspecific Variation in the Spatial and Social Organization of the
- African Striped Mouse. J Mammal 86:99–107. https://doi.org/10.1644/1545-

726 1542(2005)086<0099:IVITSA>2.0.CO;2

- Schradin C, Pillay N (2006) Female striped mice (Rhabdomys pumilio) change their home ranges in
 response to seasonal variation in food availability. Behav Ecol 17:452–458.
 https://doi.org/10.1093/beheco/arj047
- Schradin C, Pillay N, Kondratyeva A, et al (2015) Basal blood glucose concentration in freeliving
 striped mice is influenced by food availability, ambient temperature and social tactic. Biol Lett
 11:. https://doi.org/10.1098/rsbl.2015.0208
- Schradin C, Schneider C, Yuen CH (2009) Age at puberty in male African striped mice: the impact of
 food, population density and the presence of the father. Funct Ecol 23:1004–1013.
- 735 https://doi.org/10.1111/j.1365-2435.2009.01569.x
- Schubert M, Pillay N, Schradin C (2009) Parental and Alloparental Care in a Polygynous Mammal. J
 Mammal 90:724–731. https://doi.org/10.1644/08-mamm-a-175r1.1
- Schwartz MW, Seeley RJ, Tschöp MH, et al (2013) Cooperation between brain and islet in glucose
 homeostasisand diabetes. Nature 503:59–66. https://doi.org/10.1038/nature12709
- Sih A, Ferrari MCO, Harris DJ (2011) Evolution and behavioural responses to human-induced rapid
 environmental change. Evol Appl 4:367–387. https://doi.org/10.1111/j.1752-4571.2010.00166.x
- Sleiman SF, Henry J, Al-Haddad R, et al (2016) Exercise promotes the expression of brain derived
 neurotrophic factor (BDNF) through the action of the ketone body β- hydroxybutyrate. Elife 5:.
 https://doi.org/10.7554/eLife.15092
- Sol D, Lefebvre L, Rodríguez-Teijeiro JD (2005) Brain size, innovative propensity and migratory
 behaviour in temperate Palaearctic birds. Proc R Soc B Biol Sci 272:1433–1441.
- 747 https://doi.org/10.1098/rspb.2005.3099
- Sol D, Sayol F, Ducatez S, Lefebvre L (2016) The life-history basis of behavioural innovations. Philos
 Trans R Soc B Biol Sci 371:. https://doi.org/10.1098/rstb.2015.0187
- 750 Solmsen N, Johannesen J, Schradin C (2011) Highly asymmetric fine-scale genetic structure between

- sexes of African striped mice and indication for condition dependent alternative male dispersal
 tactics. Mol Ecol 20:1624–1634. https://doi.org/10.1111/j.1365-294X.2011.05042.x
- Team RC (2019) A language and environment for statistical computing. R Foundation for Statistical
 Computing, Vienna, Austria. https://www.r-project.org/.
- Therneau T, Grambsch P (2000) Modeling Survival Data: Extending the Cox Model, Springer.
 Springer-Verlag New York, New York, NY
- 757 Therneau TM (2020a) Mixed Effects Cox Models [R package coxme version 2.2-16]
- 758 Therneau TM (2020b) Survival Analysis [R package survival version 3.2-7]
- Thornton A, Samson J (2012) Innovative problem solving in wild meerkats. Anim Behav 83:1459–
 1468. https://doi.org/10.1016/j.anbehav.2012.03.018
- 761 Van Horik JO, Madden JR (2016) A problem with problem solving : motivational traits , but not
- cognition, predict success on novel operant foraging tasks. Anim Behav 114:189–198.
- 763 https://doi.org/10.1016/j.anbehav.2016.02.006
- Vuarin P, Pillay N, Schradin C (2019) Elevated basal corticosterone levels increase disappearance risk
 of light but not heavy individuals in a long-term monitored rodent population. Horm Behav
 113:95–102. https://doi.org/10.1016/J.YHBEH.2019.05.001
- Wikum DA, Shanholtzer GF (1978) Application of the Braun-Blanquet cover-abundance scale for
 vegetation analysis in land development studies. Environ Manage 2:323–329.
- 769 https://doi.org/10.1007/BF01866672
- 770
- 771 Figure captions

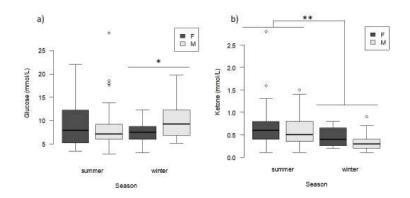


Figure 1: Blood a) glucose and b) ketone levels (mean \pm SEM; mmol/litre) according to season and sex (summer: N_{females} = 37, N_{males} = 60; winter: N_{females} = 32, N_{males} = 35; LMM: *T*: P \leq 0.1; **P \leq 0.01). The box corresponds to the first and third quartiles, the line is the median, the whiskers are 1.5 x the difference between the third and first quartiles and circles are extreme individuals' data.

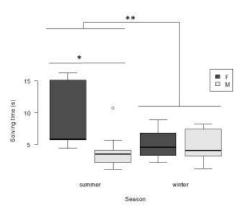




Fig 2. Solving time *i.e.*, time, in seconds, took by a mouse that was manipulating a lid until it opened it for the 1st successful attempt, by season and sex (summer: $N_{females} = 26$, $N_{males} = 29$; winter: $N_{females} = 18$, $N_{males} = 26$; LMM: *P ≤ 0.05 ; **P ≤ 0.01). The box corresponds to the first and third quartiles, the line is the median, the whiskers are 1.5 x the difference between the third and first quartiles and circles are extreme individuals' data.

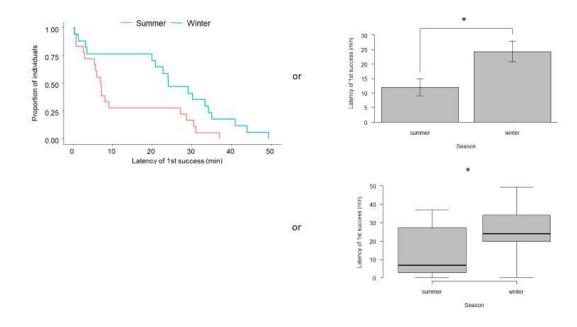


Fig 3. Relationship between season and proportion of individuals that solved the problem-solving task in two trials for the latency of 1^{st} success. Latency of opening was measured from the start of the trial until a successful lid opening. These results suggest that summer conditions had a greater effect on problem-solving performance, with more individuals tested in summer having a higher probability of solving the task faster compared to individuals tested in winter, (Cox's proportional hazards models, * P < 0.05).

796 Tables

			Among solvers			
	% solvers	% non-solvers	% opened 1 lid	% open 2 lids	% opened 3 lids	% opened 4 lids
Winter	38.64	61.36	6.82	13.64	2.27	15.91
Summer	30.91	67.27	9.09	9.09	3.64	10.91

Table 1: Proportion of mice which solved the task (solvers: mice which opened at least 1 lid).

801 **Table 2:** Results from GLMM and LMM analysed for the influence of season, sex, body condition (ratio 802 body mass / length), the physiological state (blood glucose and ketone levels) and "non-cognitive traits" 803 (persistence, neophobia, motivation) on problem-solving performance, group is included as a random 804 factor. The Likelihood Ratio Test statistics (χ^2), the denominator degrees of freedom (Df), and P values 805 are shown (**bold values**: P \leq 0.05); – Reflect untestable data.

806

Variables	χ^2	Df	Р
Success (yes/no)			
Season	0.01	1	0.925
Sex	4.04	1	0.044
Season*sex	0.17	1	0.676
Glucose	0.33	1	0.565
Ketone	1.15	1	0.283
Body condition	2.96	1	0.084
Sex*body condition	0.87	1	0.351
Age	0.69	1	0.406
Persistence	5.30	1	0.021
Neophobia	0.57	1	0.451
Motivation	0.01	1	0.982
Total number of success (0-4			
lids)			
Season	0.89	1	0.345
Sex	3.99	1	0.045
Season*sex	0.97	1	0.325
Glucose	1.46	1	0.227
Ketone	0.07	1	0.784
Body condition	5.27	1	0.021
Sex*body condition	7.27	1	0.007
Age	2.27	1	0.131
Persistence	7.94	1	0.005
Neophobia	0.67	1	0.412
Motivation	0.02	1	0.967
Solving time 1 st success			
Season	20.42	1	<0.001
Sex	1.67	1	0.196
Season*sex	4.85	1	0.027
Glucose	2.05	1	0.151
Ketone	1.73	1	0.187
Body condition	3.91	1	0.058
Sex*body condition	2.73	1	0.098
Age	3.44	1	0.063
Persistence	1.09	1	0.296
Neophobia	0.99	1	0.319
Motivation	-	-	-

807

Table 3: Results from Cox proportional hazard model analysing problem-solving latency differences according to the season, sex, the physiological state (blood glucose and ketone levels) and "noncognitive traits" (persistence, neophobia, motivation) on latency to solve the problem-solving task. The Likelihood Ratio Test statistics (χ^2), the denominator degrees of freedom (Df), and P values are shown (**bold values**: P \leq 0.05).

	χ^2	Df	Р
Variables			
Latency of 1 st success			
Season	4.44	1	0.035
Sex	0.42	1	0.516
Season*sex	0.07	1	0.791
Glucose	0.15	1	0.700
Ketone	0.14	1	0.705
Age	0.01	1	0.950
Persistence	0.82	1	0.365
Neophobia	0.38	1	0.539
Motivation	0.05	1	0.812