### **Review on Intelligent Power Modules**

IWIPP 2021 Webinar



**Cyril BUTTAY** 

Laboratoire Ampère, Lyon, France





#### Introduction

**2** Review of Existing Smart Power Modules

Image: Smart "features"

Packaging Technologies for IPMs

#### **6** Conclusion

# Introduction

### Introduction

#### ECPE report on "smart power modules"

- Accessible to ECPE principal members
- 200 pages, 300 references
- Not included here: discussion on future trends
- https://www.ecpe.org/

This presentation is a literature review, all images and data belong to their respective owners.





### What is a Smart Power Module?



Intelligent Power Module (IPM) ↔ Smart power module

### What is a Smart Power Module?



#### Intelligent Power Module (IPM)↔Smart power module The following are *not* considered IPMs here:

- · A standard power module with just an additional temperature sensor
- · Plug-in features which mount on top of power modules
- Monolithic integrated power circuits
- Integrated power converters (e.g. DC/DC converters)
- Very specific devices such as the IGCT

### What is a Smart Power Module?



# Intelligent Power Module (IPM)↔Smart power module The following are *not* considered IPMs here:

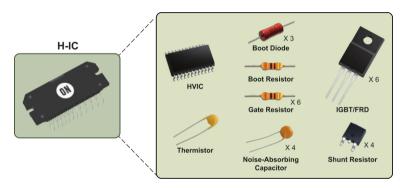
- · A standard power module with just an additional temperature sensor
- · Plug-in features which mount on top of power modules
- Monolithic integrated power circuits
- Integrated power converters (e.g. DC/DC converters)
- Very specific devices such as the IGCT

#### IPMs have at least (in a single package):

- 2 power devices
- Some gate driver circuitry
- Some additional features (temperature/current sensing, protections...)

### **Example of a Smart Power Module**





Source: On Semiconductor [1]

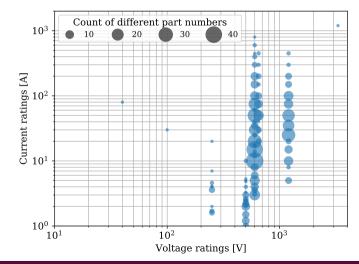
Typical IPM used for motor control (3 phase inverter)

# Review of Existing Smart Power Modules



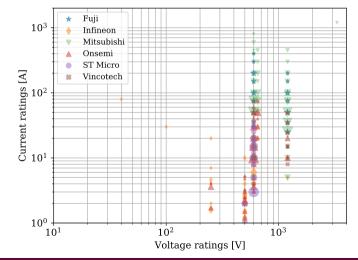


• Voltage/current ratings



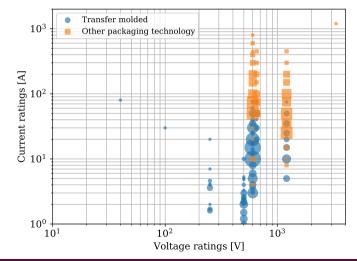


- Voltage/current ratings
- Portfolio per manufacturer



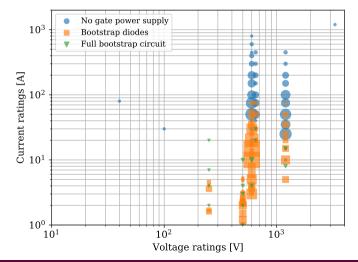


- Voltage/current ratings
- Portfolio per manufacturer
- Packaging technologies



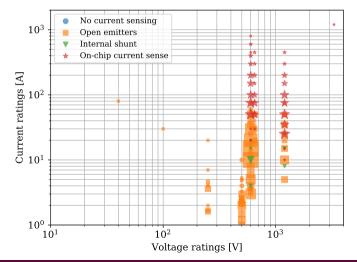


- Voltage/current ratings
- Portfolio per manufacturer
- Packaging technologies
- Gate drive power supply



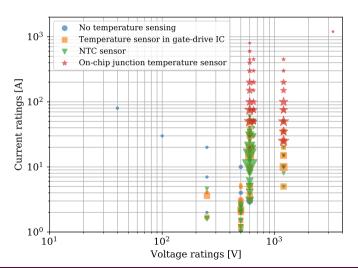



- Voltage/current ratings
- Portfolio per manufacturer
- Packaging technologies
- Gate drive power supply
- Current sense technology



#### Cyril BUTTAY

- Voltage/current ratings
- Portfolio per manufacturer
- Packaging technologies
- Gate drive power supply
- Current sense technology
- Temperature sense technology







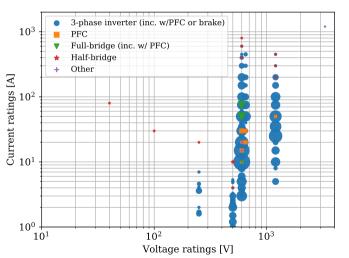
Ampere

- Voltage/current ratings
- Portfolio per manufacturer
- Packaging technologies
- Gate drive power supply
- Current sense technology
- Temperature sense technology
- → two broad categories of IPMs:
  - $\bullet~<$  20 kVA
  - $\bullet$  > 20 kVA

#### Cyril BUTTAY

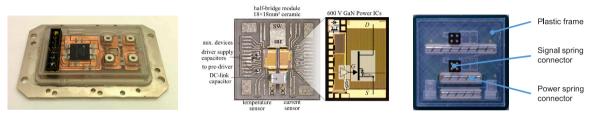
#### Review on Intelligent Power Modules

- Voltage/current ratings
- Portfolio per manufacturer
- Packaging technologies
- Gate drive power supply
- Current sense technology
- Temperature sense technology
- Topologies
- → two broad categories of IPMs:
  - $\bullet$  < 20 kVA
  - $\bullet$  > 20 kVA
- → Mainly 3-phase inverters





# IPMs in the Scientific Literature - High Switching Frequency



Source: Jorgensen et al. [2]; Moench et al. [3]; Marczok et al. [4]


- Integration of gate driver close to the power chips
- Monolithic integration (for GaN power devices)
- Low inductance interconnects; control of parasitic capacitances


### **IPMs in the Scientific Literature** – High Temperature



- Based on SiC power devices (JFETs), for  $T_J = 250$  °C or more
- Single package for power and gate drives
- Ceramic-based + high temperature resin
- Limits: insulation functions (encapsulation, power/signal insulation)







Quadrant 3

Quadrant 4

Source: Mc Pherson et al. [5]; El Falahi et al. [6]; Whitaker et al. [7]

#### Cyril BUTTAY

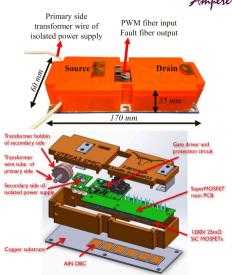
#### Cyril BUTTAY

Source: Zhang et al. [8]

#### 23/08/2021 8 / 30

### IPMs in the Scientific Literature – High Voltage

- Also suited to SiC devices
- · Insulation coordination between power and drive
- Can "mask" unusual device configuration
  - Bipolar transistors
  - Super Cascode...





# "Smart" features

## Current Sensing - Some Sensor Types



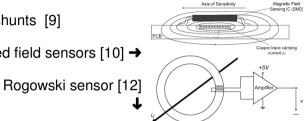


← integrated current shunts [9]

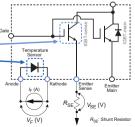
Collector

Open and closed field sensors [10] →

IGBT sensor [11]











### **Current sensing summary**



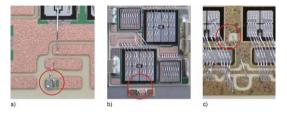
Sensor	Bandwidth		Sensitivity	Integration	Usage		Comment		
	Low	high			Sens.	Prot.			
Ohm's law									
Shunt	DC	10 kHz	Т	Good	++	++	limited by power dissipation		
Interconnect. res.	DC	10 kHz	Т	Excellent	+	++	Low SNR, high TCR		
MOSFET R <sub>DSon</sub>	DC	100 kHz	T, <i>V<sub>GS</sub></i>	Excellent	+	++	1 <sup>st</sup> quad. only, very high TCR		
Faraday's law of induction									
Rogowski	10 kHz	100 MHz		Fair	-	++	No saturation, very fast		
Transformer	10 Hz	10 MHz	I <sub>DC</sub>	Poor	-	+	Saturation, no conditioning		
Interconnect. ind.	1 Mhz	100 MHz	T, EMI	Excellent	-	++	Bias caused by resistance		
Magnetic field sensing									
Hall (open)	DC	10 kHz	T, Ext. Field	Good	+	-	Slow, sensitive to ext. fields		
Hall (closed)	DC	10 kHz	Т	Poor	+	-	Slow, saturation of core		
Fluxgate	DC	10 kHz	T, Ext. Field	Good	+	-	Slow, sensitive to ext. fields		
(X)MR	DC	1 MHz	T, Ext. Field	Good	++	-	sensitive to ext. fields		
Semiconductor-based									
Current Mirror	DC	100 MHz	Т	Good	+	++	1 <sup>st</sup> quad. only, sensitive to T		
Desat. detection	DC	10 MHz	T, V <sub>GE</sub>	Good	-	++	Mainly suited to IGBTs, coarse		

→ Hybrid sensors seem necessary, with Rogowski + field sensors most promising.

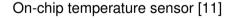
Cyril BUTTAY

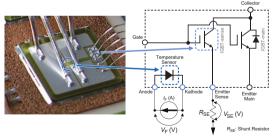
### **Temperature Sensing** – Discrete sensors





# Discrete temperature sensors, with or without electrical isolation [9]





### **Temperature Sensing Summary**



Sensor	Time const.	Senses	Integration	Sig. Cond.	Comment					
Discrete sensors										
RTDs	1-10 s	T <sub>case</sub>	Good	Simple	More expensive than thermistors					
Thermistors	1-10 s	T <sub>case</sub>	Good	Simple	Commonly used in IPMs.					
Semiconductor sensor	1-10 s	T <sub>case</sub>	Good	Integrated	Integrated in gate drive					
Integrated sensors										
PN junctions	10 µs	$T_j$	Excellent	Simple	Used for all current-sensing transistors					
RTDs	10 µs	$T_j$	Excellent	Simple	Can use metal layer of power chip					
Temperature-Sensitive Electrical Parameters										
Miller plateau ampl.	1 ms	$T_j$	Excellent	Complex	Sensitive to ageing or parameter					
Switching timing	Switching timing 1 ms		Excellent	Complex	scattering between chips					
Volt. drop across Le	1 ms	$T_j$	Excellent	Complex	scattering between chips					

- Integrated sensors required for on-chip current measurement
- TSEP do not seem convenient for temperature measurement outside of lab
  - May be used for condition monitoring?

## **IC technologies**

#### 3 voltage levels required for a gate circuit:

LV: typ. 5 V, for logic circuits

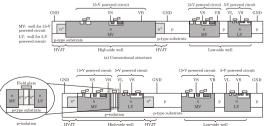
MV: typ. 15-20 V, for gate control

HV: typ. 650 or 1200 V, DC bus voltage

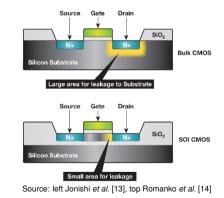
#### 2 technologies

BCD (Bipolar CMOS DMOS), on Si bulk,  ${<}150\ ^{\circ}\!\mathrm{C}$ 

SOI (Silicon On Insulator), can operate >200 °C







#### Cyril BUTTAY

#### **Review on Intelligent Power Modules**

#### 23/08/2021 13 / 30

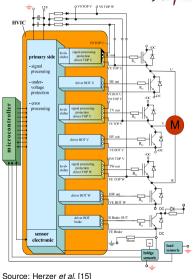
### **Control features**

#### Gate drive standard features

- Signal isolation
  - · level shifter, magnetic isolation, fiber optics
- Power supply
  - only bootstrap, no integrated DC/DC available
- Output buffer
- Protections

#### Gate drive advanced features

- Advanced control
  - Switching speed control; miller clamp; ...
- Condition monitoring (currently not implemented)

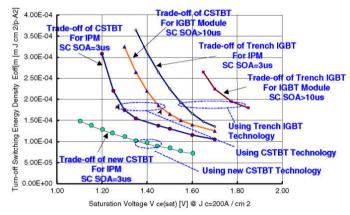


#### Cyril BUTTAY

### Matching power device and gate drive circuit

#### Faster protections thanks to:

- On-chip sensors
- Well defined components
- Known circuit parasitics



Source: Majumdar et al. [16] (2007)

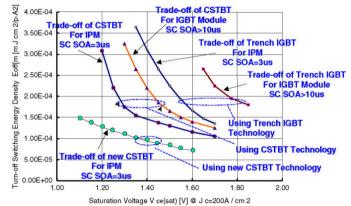


# Matching power device and gate drive circuit



#### Faster protections thanks to:

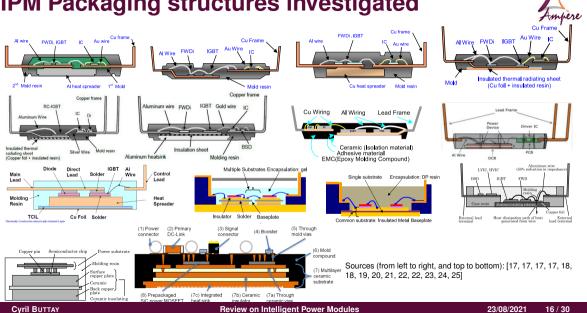
- On-chip sensors
- Well defined components
- Known circuit parasitics
- To use "weaker" devices:
  - Less robust to short-circuit
  - Lower losses
  - Same trade-off for SiC MOSFETs



Source: Majumdar et al. [16] (2007)

# **Packaging Technologies for IPMs**

## IPM Packaging structures investigated



#### **Substrates**

#### Lead frame

- Most common for low power IPM
- Thermal performance limited by moulding compound
- · Ceramic or metal insert for improved thermal performance





Source: SH Precision Japan, https://shpj.co.jp/

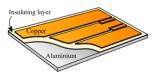
#### **Substrates**

#### Lead frame

- Most common for low power IPM
- Thermal performance limited by moulding compound
- Ceramic or metal insert for improved thermal performance



Source: SH Precision Japan, https://shpj.co.jp/



#### **Insulated Metal Substrates & Variants**

- Usually poor thermal conductivity
- BN-loaded insulating resin up to 20 W  $\cdot$  m^{-1}  $\cdot$  K^{-1}
- Together with thick ( $\approx$ 1 mm or more) copper, strong trend.



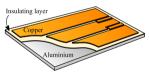
#### **Substrates**

#### Lead frame

- Most common for low power IPM
- Thermal performance limited by moulding compound
- Ceramic or metal insert for improved thermal performance



Source: SH Precision Japan, https://shpj.co.jp/

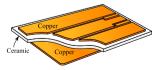


#### **Ceramic Substrates**

- Orientation toward thin (2–300 µm) ceramics, with thick copper
- Zr-Al<sub>2</sub>O<sub>3</sub>, Si<sub>3</sub>N<sub>4</sub>
- More traditional structures for high voltage only (>1700 V)

#### **Insulated Metal Substrates & Variants**

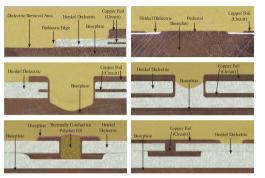
- Usually poor thermal conductivity
- BN-loaded insulating resin up to 20  $W\cdot m^{-1}\cdot K^{-1}$
- Together with thick ( $\approx$ 1 mm or more) copper, strong trend.

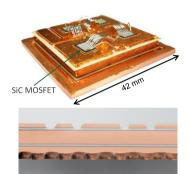


#### Cyril BUTTAY

### Substrates – Trends







Multi-layer and "3D" IMS features for improved thermal management, low inductance or common mode shielding [26].

"thin ceramic/thick copper" DBC structure [27]

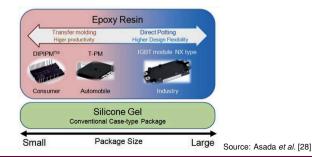
→ overall CTE of organic or inorganic substrates approaches that of copper (16.5 ppm/K).

### **Encapsulation**



### Many possible candidates

- · conformal coatings, volume encapsulants
- Silicone, epoxy, polyimide, parylene, cyanate ester, bismaleimide, inorganic cement...



### **Encapsulation**

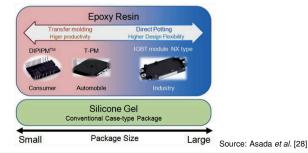


### Many possible candidates

- · conformal coatings, volume encapsulants
- Silicone, epoxy, polyimide, parylene, cyanate ester, bismaleimide, inorganic cement...

### - Epoxy most promising for $\approx$ 200 °C

- · Coefficient of Thermal Expansion (CTE) matching that of copper
- Higher breakdown field than silicone
- Recycling may become an issue

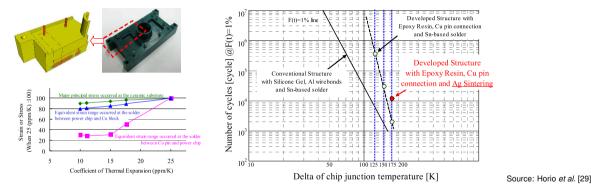


#### Cyril BUTTAY

### CTE of encapsulant approaches that of copper

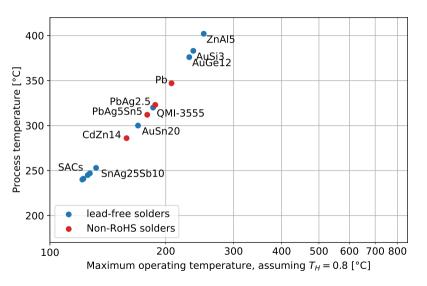
- Better reliability reported by Fuji and Mitsubishi, but no third party analysis
  - Is it true for thin IGBTs only?
  - What about thicker or stiffer (SiC) chips?

### **Encapsulation – trends**





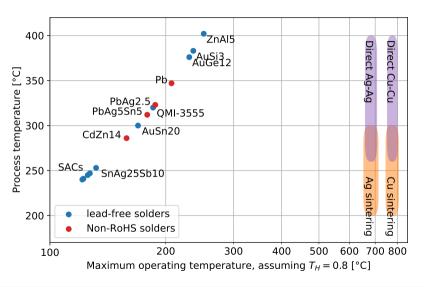
### **Die attach**





Few high temp, Pb-free solders

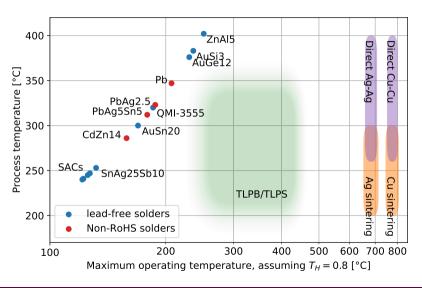
### **Die attach**





- Few high temp, Pb-free solders
- Cu- or Ag-sintering excellent replacements

### **Die attach**





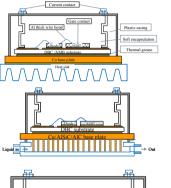
- Few high temp, Pb-free solders
- Cu- or Ag-sintering excellent replacements
- What about Transient Liquid Phase Bonding?

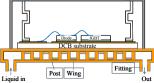
#### Cyril BUTTAY

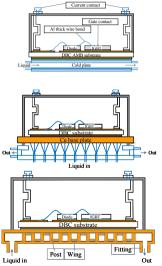
#### **Review on Intelligent Power Modules**

Cooling





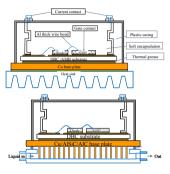




← Source: Schulz et al. [30]

- Many cooling solutions
- IPMs need interface standardisation


## Cooling





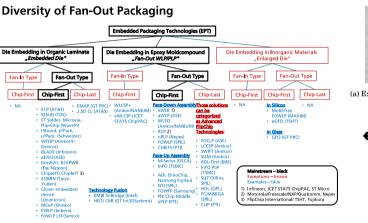
#### ← Source: Schulz et al. [30]

- Many cooling solutions
- IPMs need interface standardisation
- Only two configurations gained acceptance:
  - flat surface for heatsink
  - pin fins for direct water cooling



↑ Source: Majumdar et al. [31]

## **Heterogeneous Integration**



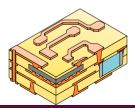


(a) External appearance



<sup>(</sup>b) Internal structure

### ←Fan-out [32], ↑Chip on chip [33], PCB embedding↓



Prof. Klaus-Dieter Lang © Fraunhofer IZM

Source: Steffen Kroehnert NANIUM, June 2017

roehnert Festvage 117 Technologie



T Fraunhofer

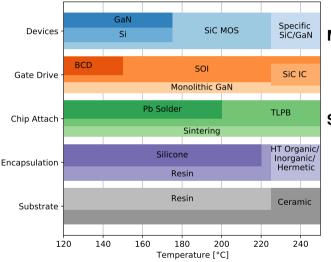
#### Cyril BUTTAY

**Review on Intelligent Power Modules** 

23/08/2021 23 / 30

# Conclusion

## **Summary on Technologies**



### Materials

- Incremental changes to reach  $T_j = 200-225 \ ^{\circ}{
  m C}$
- Very few SiC IPMs on the market

### Structure

- Multi-layer packages
  - Low parasitics
  - Higher integration density
- Thick copper layers
  - Package CTE matching that of Cu.
  - Thin insulation layers



### Conclusion

- Most IPMs target mass markets
  - 3-phase inverters for motor control, new topologies may develop, e.g for automotive
- More advanced features (sensors, supplies, etc.) may be required for high-end IPMs
  - High power/voltage, SiC-based
  - IPMs can "mask" exotic devices/exploit "weaker" devices
- Trend towards "organic" packaging:
  - IMS substrates, epoxy encapsulation, even for higher power/voltages
  - IPM technologies may take advantage of other heterogeneous integration technologies
  - Recycling not addressed



## **Bibliography I**



- [1] O. Semiconductor, "Motor control solutions flr0101/d," tech. rep., On Semiconductor, 2014.
- [2] A. B. Jørgensen, T. S. Aunsborg, S. Bęczkowski, C. Uhrenfeldt, and S. Munk-Nielsen, "High-frequency resonant operation of an integrated medium-voltage sic mosfet power module," *IET Power Electronics*, 2019.
- [3] S. Moench, R. Reiner, P. Waltereit, J. Hueckelheim, D. Meder, R. Quay, O. Ambacher, and I. Kallfass, "A 600v gan-on-si power ic with integrated gate driver, freewheeling diode, temperature and current sensors and auxiliary devices," in *CIPS 2020; 11th International Conference on Integrated Power Electronics Systems*, pp. 1–6, March 2020.
- [4] C. Marczok, E. Hoene, T. Thomas, A. Meyer, and K. Schmidt, "Low inductive sic mold module with direct cooling," in PCIM Europe 2019; International Exhibition and Conference for Power Electronics, Intelligent Motion, Renewable Energy and Energy Management, pp. 1–6, May 2019.
- [5] B. McPherson, J. M. Hornberger, J. Bourne, A. B. Lostetter, R. M. Schupbach, R. Shaw, B. Reese, B. Rowden, H. A. Mantooth, S. Ang, J. C. Balda, K. Okumura, and T. Otsuka, "Packaging of High Temperature 50kW SiC Motor Drive Module for Hybrid-Electric Vehicles," *Advancing Microelectronics*, vol. 37, pp. 20–26, Jan. 2010.
- [6] K. El Falahi, S. Hascoët, C. Buttay, P. Bevilacqua, L. V. Phung, D. Tournier, B. Allard, and D. Planson, "High temperature, Smart Power Module for aircraft actuators," in *Proceedings of the High Temperature Electronics Network* (*HiTEN*), (Oxford, UK), IMAPS, July 2013.

## **Bibliography II**



- [7] B. Whitaker, Z. Cole, B. Passmore, D. Martin, T. McNutt, A. Lostetter, M. N. Ericson, S. S. Frank, C. L. Britton, L. D. Marlino, A. Mantooth, M. Francis, R. Lamichhane, P. Shepherd, and M. Glover, "High-temperature sic power module with integrated sic gate drivers for future high-density power electronics applications," in 2014 IEEE Workshop on Wide Bandgap Power Devices and Applications, pp. 36–40, IEEE, Oct 2014.
- [8] L. Zhang, S. Sen, and A. Q. Huang, "7.2-kv/60-a austin supermos: An intelligent medium-voltage sic power switch," IEEE Journal of Emerging and Selected Topics in Power Electronics, vol. 8, pp. 6–15, March 2020.
- [9] A. Wintrich, U. Nicolai, W. Tursky, and T. Reimann, *Application Manual Power Semiconductors*. ISLE Verlag, 2 ed., 2015.
- [10] S. Ziegler, R. C. Woodward, H. H. Iu, and L. J. Borle, "Current sensing techniques: A review," IEEE Sensors Journal, vol. 9, pp. 354–376, April 2009.
- [11] F. Electric, "Fuji automobile IGBT module M653 series application manual," tech. rep., Fuji Electric, 2016.
- [12] D. Bortis, J. Biela, and J. W. Kolar, "Active gate control for current balancing of parallel-connected igbt modules in solid-state modulators," *IEEE Transactions on Plasma Science*, vol. 36, pp. 2632–2637, Oct 2008.
- [13] A. JONISHI, M. AKAHANE, and M. YAMAJI, "Hvic technologies for ipm," FUJI ELECTRIC REVIEW, vol. 61, no. 4, 2015.
- [14] T. Romanko, "Extreme design: Developing integrated circuits for -55 degc to +250 degc," *EE Times*, 2008.

## **Bibliography III**



- [15] R. Herzer, "Integrated gate driver circuit solutions," in *2010 6th International Conference on Integrated Power Electronics Systems*, pp. 1–10, March 2010.
- [16] G. Majumdar, M. Fukunaga, and T. Ise, "Trends of intelligent power module," *IEEJ Transactions on Electrical and Electronic Engineering*, vol. 2, no. 2, pp. 143–153, 2007.
- [17] E. Motto, J. Donlon, S. Shirakawa, T. Iwagami, H. Kawafuji, M. Seo, and K. Satou, "Latest Progress in Power Modules for Appliance Inverter Applications," in *Industry Applications Conference, 2006.* 41<sup>st</sup> IAS Annual Meeting. Conference Record of the 2006 IEEE, vol. 3, pp. 1222–1228, IEEE, 2006.
- [18] P. Jabs and M. Albayrak, "The intelligent power module concept for motor drive inverters," *Bodo's Power Systems*, 2019.
- [19] F. S. O. Semiconductor), "An-9070 smart power module motion spm products in spm45h packages," tech. rep., Fairchild Semiconductor - (On Semiconductor), 2012.
- [20] J. Lee, T. Lee, J. Lee, and D. Chung, "New pfc-integrated intelligent power module for home appliances," in *PCIM Europe 2019; International Exhibition and Conference for Power Electronics, Intelligent Motion, Renewable Energy and Energy Management*, pp. 1–5, May 2019.
- [21] E. R. Motto and J. F. Donlon, "Igbt module with user accessible on-chip current and temperature sensors," in 2012 Twenty-Seventh Annual IEEE Applied Power Electronics Conference and Exposition (APEC), pp. 176–181, Feb 2012.

## **Bibliography IV**



- [22] M. E. Corporation, "7<sup>th</sup> generation igbt module t/t1-series application note nx type & std type," tech. rep., Mitsubishi Electric Corporation, 2018.
- [23] S. Tezuka, Y. SUZUKI, and T. SHIRAKAWA, "2nd-generation small ipm series," FUJI ELECTRIC REVIEW, vol. 62, no. 4, pp. 246–250, 2016.
- [24] Y. Nakamata, M. Tachioka, and Y. Ichimura, "Enhanced thermal resistance of molding resin used for all-sic modules," *Fuji Electric Review*, vol. 62, no. 4, 2016.
- [25] E. Hoene, "On wide band gap semiconductor packaging," in ECPE Workshop "Power Module 2.0", 2019.
- [26] Bergquist, "Comprehensive selection guide thermal clad," tech. rep., Bergquist Henkel.
- [27] T. Welker, M. Rüppel, R. Herrmann, O. Mathieu, S. Polster, and A. Meyer, "Power system in package based on multilayer ceramic substrates," in ECPE Workshop "Advanced Power Packaging – Power Modules 2.0", 2019.
- [28] S. Asada, S. Kondo, Y. Kaji, and H. Yoshida, "Resin encapsulation combined with insulated metal baseplate for improving power module reliability," in *PCIM Europe 2016; International Exhibition and Conference for Power Electronics, Intelligent Motion, Renewable Energy and Energy Management*, pp. 1–5, May 2016.
- [29] M. Horio, Y. Iizuka, Y. Ikeda, E. Mochizuki, and Y. Takahashi, "Ultra compact and high reliable sic mosfet power module with 200° coperating capability," in 2012 24th International Symposium on Power Semiconductor Devices and ICs, pp. 81–84, June 2012.





- [30] J. Schulz-Harder, "Review on Highly Integrated Solutions for Power Electronic Devices," in *Proceedings of the Conference on Integrated Power electronics Systems (CIPS)*, (Nüremberg), p. 7 p, Mar. 2008.
- [31] G. Majumdar, T. Oi, T. Terashima, S. Idaka, D. Nakajima, and Y. Goto, "Review of integration trends in power electronics systems and devices," in CIPS 2016; 9th International Conference on Integrated Power Electronics Systems, pp. 1–10, March 2016.
- [32] R. Aschenbrenner, "Embedding technologies for planar power electronics module," in *2018 Second International Symposium on 3D Power Electronics Integration and Manufacturing (3D-PEIM)*, 2018.
- [33] Y. Seki, Y. Takahashi, and T. Fujihira, "Fuji electric's semiconductors: Current status and future outlook," *Fuji Electric's Semiconductors: Current Status and Future Outlook 42*, vol. 55, no. 2, p. 42, 2009.

### Thank you for your attention

### This work was funded by the ECPE Joint Research Programme

cyril.buttay@insa-lyon.fr



