

Life cycle assessment of edible insects (Protaetia brevitarsis seulensis larvae) as a future protein and fat source

Amin Nikkhah, Sam van Haute, Vesna Jovanovic, Heejung Jung, Jo Dewulf, Tanja Cirkovic Velickovic, Sami Ghnimi

▶ To cite this version:

Amin Nikkhah, Sam van Haute, Vesna Jovanovic, Heejung Jung, Jo Dewulf, et al.. Life cycle assessment of edible insects (Protaetia brevitarsis seulensis larvae) as a future protein and fat source. Scientific Reports, 2021, 11 (1), pp.14030. 10.1038/s41598-021-93284-8. hal-03360821

HAL Id: hal-03360821

https://hal.science/hal-03360821

Submitted on 2 Feb 2024

HAL is a multi-disciplinary open access archive for the deposit and dissemination of scientific research documents, whether they are published or not. The documents may come from teaching and research institutions in France or abroad, or from public or private research centers. L'archive ouverte pluridisciplinaire **HAL**, est destinée au dépôt et à la diffusion de documents scientifiques de niveau recherche, publiés ou non, émanant des établissements d'enseignement et de recherche français ou étrangers, des laboratoires publics ou privés.

scientific reports



OPEN Life cycle assessment of edible insects (Protaetia brevitarsis seulensis larvae) as a future protein and fat source

Amin Nikkhah^{1,2™}, Sam Van Haute^{1,2™}, Vesna Jovanovic^{2,3}, Heejung Jung², Jo Dewulf⁴, Tanja Cirkovic Velickovic^{1,2,3,5} & Sami Ghnimi^{6,7⊠}

Because it is important to develop new sustainable sources of edible protein, insects have been recommended as a new protein source. This study applied Life Cycle Assessment (LCA) to investigate the environmental impact of small-scale edible insect production unit in South Korea. IMPACT 2002 + was applied as the baseline impact assessment (IA) methodology. The CML-IA baseline, EDIP 2003, EDP 2013, ILCD 2011 Midpoint, and ReCiPe midpoint IA methodologies were also used for LCIA methodology sensitivity analysis. The protein, fat contents, and fatty acid profile of the investigated insect (Protaetia brevitarsis seulensis larvae) were analyzed to determine its potential food application. The results revealed that the studied edible insect production system has beneficial environmental effects on various impact categories (ICs), i.e., land occupation, mineral extraction, aquatic and terrestrial ecotoxicity, due to utilization of bio-waste to feed insects. This food production system can mitigate the negative environmental effects of those ICs, but has negative environmental impact on some other ICs such as global warming potential. By managing the consumption of various inputs, edible insects can become an environmentally efficient food production system for human nutrition.

Abbreviations

CFC Chlorofluorocarbon

 CH_4 Methane

CML Institute of environmental sciences

CO₂ Carbon dioxide Eq Equivalent FA Fatty acids FU Functional units GC Gas chromatography **GHG** Greenhouse gas **GWP** Global warming potential

IA Impact assessment IC Impact category

ILCD International reference life cycle data system

MUFA Monounsaturated fatty acid

NIST Institute of standards and technology

PBS Protaetia brevitarsis seulensis

¹Department of Food Technology, Safety and Health, Faculty of Bioscience Engineering, Ghent University, Coupure Links 653, 9000 Ghent, Belgium. ²Department of Environmental Technology, Food Technology and Molecular Biotechnology, Ghent University Global Campus, Incheon, South Korea. ³Faculty of Chemistry, Centre of Excellence for Molecular Food Sciences, University of Belgrade, Belgrade, Serbia. ⁴Research Group Sustainable Systems Engineering (STEN), Department of Green Chemistry and Technology, Ghent University, Coupure Links 653, 9000 Ghent, Belgium. ⁵Serbian Academy of Sciences and Arts, Belgrade, Serbia. ⁶CNRS, LAGEPP UMR 5007, Université Claude Bernard Lyon 1, 43 Bd 11 Novembre 1918, 69622 Villeurbanne, France. ⁷ISARA Lyon, 23 Rue Jean Baldassini, 69364 Lyon Cedex 07, France. [™]email: Amin.Nikkhah@ugent.be; sam.vanhaute@ghent.ac.kr; sghnimi@isara.fr

PDF Potentially disappeared fraction

SD Standard deviation SFA Saturated fatty acid kWh Kilowatt hour

IPCC Intergovernmental panel on climate change ISO International standardization organization

kg Kilogram

 $\begin{array}{lll} LCA & Life cycle assessment \\ LCI & Life cycle inventory \\ MJ & Mega joule \\ N_2O & Nitrous oxide \\ SO_2 & Sulfur dioxide \\ t & Tonne \\ \end{array}$

Owing to the increasing demand for meat, there is a need for discovering alternative sources of protein¹. Moreover, many studies have shown that most common food production systems, such as beef^{2,3}, chicken⁴⁻⁶, pork^{7,8}, fish^{9,10}, and plant-based products (bean, corn, soybean, and wheat)^{11,12} are not environmentally efficient, and that the existing production systems of protein sources have enormous environmental disadvantages.

Hence, the development of new alternative sustainable food sources is very important. In recent years, insects have been recommended as a novel food source for human consumption and the amount of insect production units has been increasing worldwide. Insect production can be considered as a solution for two problems, namely, the increasing demand for food by the production of edible insects, and waste management by composting food waste¹³. The following sections discuss the current status of edible insect production, small-scale insect production systems, and the literature review on sustainability assessment of edible insect production.

Current status of edible insect production. Approximately 2000 insect species are consumed as food around the world, particularly in tropical countries¹. Based on the European Food Safety Scientific Committee report, nine different insect species are currently recorded as being farmed for feed and food production¹⁴. For instance, there are approximately 20,000 cricket farms in Thailand, which produce 7500 metric tons of insects per year which are used for domestic consumption and the rest for market¹⁵. Currently, two billion people across the world eat insects, and insects are being consumed as food in approximately 80 countries¹⁶.

In South Korea (one of the main consumers), edible insects were previously more widespread in the populations' nutrition. Under the economic development plan implemented in the 1970s, the production and also the consumption of edible insects decreased. In recent years, the consumption is on the rise again, and the value of the edible insect market in south Korea has increased from 143 million in 2011 to 259 million in 2015¹⁷.

There are many small-scale edible insect startups and production units around the world. For example, most insect producers in Thailand are small and medium size enterprises which require relatively low land usage and capital investment ¹⁸. Moreover, environmental issues are a major factor with regard to the sustainable development of food production systems. Thus, this study applied Life Cycle Assessment (LCA) to estimate the environmental impact of small-scale edible insect production in South Korea, as an example of small-scale edible insect production and the nutritional value was assessed with a focus on proteins and fats.

Literature review. Various studies have been conducted with regard to the LCA of the production of insects for use as feed^{19–22}. However, in recent years, researchers have focused on the environmental life cycle impacts of edible insect production systems. Table 1 shows the exemplary studies on the LCA of edible insect production systems to demonstrate variations in the scope, impacts assessments and results of the studies. Oonincx and De Boer²³ compared the protein production from two species of mealworms (*Tenebrio molitor* and *Zophobasmorio*) with conventional sources of protein like beef, milk, chicken, and pork. The results revealed that lower GHG emissions and land use are required for mealworm production, while the required amount of energy is similar to that of conventional and mealworm protein production systems. Thus, they concluded that mealworms are a more sustainable source of edible protein. Halloran et al. ¹⁴ compared the environmental impact of cricket farms to that of chicken farms in Thailand. The results revealed that protein from insects is more environmentally efficient compared with that of chicken. One study reported that the direct CO₂eq emissions from bio-waste conversion using insects (black soldier flies) were 47 times lower compared with the emissions produced by an open windrow composting facility²⁴. Smetana et al. ²⁵ reported that the insect biomass is twice more environmentally efficient compared with that of chicken meat.

As an example, this study investigated the environmental sustainability of small-scale edible insect production in South Korea using LCA methodology. The current study is the first research on the environmental impacts of *Protaetia brevitarsis seulensis* (PBS). In addition, fatty acid (FA) profile, protein and fat contents of PBS were determined to assess the nutritive value of PBS edible insect.

Results and discussion

Protein and fat content of *Protaetia brevitarsis seulensis*. Because one of the objectives of this study was to compare the environmental effects of insect protein with those of protein produced from conventional human nutrition sources, the protein content of larvae was determined and the LCA results are expressed per kg of insect protein. The protein and fat contents of the dried larvae of PBS were determined as 50.5% and 13.5%, respectively. The results are in good agreement with the results of previous studies, and revealed that the dried larvae contained more than 50% protein and between 10 and 25% fat^{29,30}. The insects' protein content is generally

Insect species	The studied region	Functional unit	Impact assessment methodology	Focus of the research	Environmental hotspots	Reference
Hermetia illucens (Black Soldier Fly)	Germany	One kg of dried defatted insect powder and 1 kg of ready for consump- tion fresh product without packaging	ReCiPeV1.08 and IMPACT 2002 +	Compare insect-based food product with other food products	Feed production	Smetana et al. ²⁶
Hermetia illucens (Black Soldier Fly)	Italy	One tonne of food waste, one kg of protein and lipid	CML 2 baseline 2000, IPCC 2007, Cumulative energy demand method, and CML 2001	Food waste bioconversion by insect	Electricity consumption and transportation	Salomone et al. ¹³
Mealworm (Tenebrio molitor and Zophobas morio)	Netherlands/Finland	One kg of mealworms	Not available	GWP of the future potential industrial scale	Feed crop production and direct heating energy	Joensuu and Silvenius ²⁷
Gryllusbimaculatus De Geer (field cricket) and Acheta domesticus (house cricket)	Thailand	One kg of edible mass and one kg of protein	ILCD	Comparing environ- mental impacts of insect with chicken	Feed production	Halloran et al. ¹⁴
Hermetia illucens (Black Soldier Fly)	Indonesia	One tonne of bio-waste	IPCC 2013 100a and ReCiPe Midpoint Hier- archist (H)	Bio-waste conversion using insect	Electricity consumption	Mertenat et al. ²⁴
Hermetia illucens (Black Soldier Fly)	Netherlands	One kg of dried and pel- letized organic fertilizer, one kg of fresh insect used as pet food, one kg of protein, and one kg of insect fat used as feed	IMPACT2002+	Sustainably of insect production as feed and food	Feed production and energy use	Smetana et al. ²⁵
Black soldier fly (Hermetia illucens) and mealworm (Tenebrio molitor)	Germany	One kg	IMPACT2002+	Insect margarine	Raw materials consumption	Smetana et al. ²⁸
Protaetia brevitarsis seulensis	South Korea	One kg of dried insect, protein, and fat	CML-IA baseline, EDIP 2003, EDP 2013, ILCD 2011 Midpoint, ReCiPe midpoint, and IMPACT 2002 +	Protaetia brevitarsis seu- lensis larvae as a future protein and fat source	-	Current Study

Table 1. Exemplary studies on LCA of edible insect-based food.

similar to that of beef, pork, and chicken, and contains more polyunsaturated fatty acid with higher contents of various minerals, such as zinc and iron¹⁵. PBS *larvae* is one of the five types of dried edible insects that are currently available in the Korean market. The larvae stage of PBS is also currently being used in traditional Chinese medicine³¹ because it produces therapeutic effects for the treatment and prevention of various types of diseases (inflammatory disease, liver cirrhosis, and hepatitis) and cancers (hepatic and breast cancer)^{32,33}. Therefore, in the near future, it can be used as a potential source of protein and fat.

The GC–MS (Gas Chromatography Mass Spectrometry) analysis of the fatty acid profile revealed the presence of 18 FAs, whose spectra overlap with the spectra from the NIST base (Table 2) with a probability of more than 93%. Amongst the 18 identified FAs, six of them were saturated FAs (SFA) (two of them has an odd number of C atoms:C15:0 and C17:0); eight were unsaturated FAs (four monounsaturated FAs (MUFA) and four polyunsaturated FAs (PUFA)); four were methyl FAs. The most abundant FA was oleic acid (60.38%), which along with palmitic, palmitoleic, and linoleic acid contributed to 90% of the total FA content. These results are in agreement with the results reported by Yeo et al. ²⁹.

The contribution of MUFA to the total FA content was 71.70%, which resulted in a very high MUFA value in the calculated SFA:MUFA:PUFA ratio of 3.3:12:1.This exhibits a discrepancy with the recommended SFA:MUFA:PUFA ratio for a healthy nutrition (1.25:1.5:1). Therefore, it can be concluded that fats from PBS are a good source of MUFA. Moreover, according to the literature, it is known that MUFAs promote a healthy blood lipid profile and improve blood pressure, insulin sensitivity, and glycemic control 34-36.

The effectiveness of PBS larvae in traditional medicine for the treatment and prevention of various diseases (inflammatory disease, liver cirrhosis, and hepatitis) and cancers (hepatic and breast cancer) can be explained by the presence of various FAs, such as palmitic (16.28%), palmitoleic (8.32%), and oleic acid (60.38%) at a very high concentration in the fats of these larvae. Additionally, palmitoleic acid has been associated with increased insulin sensitivity and decreased lipid accumulation in the liver³⁷. Yoo et al.³² demonstrated that the dichloromethane extract from PBS, which contains FAs (palmitic and olelic acid), has anti-cancerogenic effects. For the first time, our study revealed the presence of four methyl-FAs. Branched-chain FAs are common constituents of bacteria and animal lipids. Amongst them, 13-methyltetradecanoic acid is the most abundant (1.28%), and has been well-known to induce the apoptosis or programmed cell death of certain human cancer cells^{38,39}. According to the total fat, protein content, and FA analysis results, it can be concluded that the PBS larvae fed with banana waste can be used as a potential source of protein and fat.

LCA results. Table 3 presents the characterization indicators of PBS edible insect production in South Korea. The results revealed that the investigated edible insect production system has beneficial environmental effects on

	Retention time (min)	Fatty acid		Content (% of total fatty acids)	
1	9.720	Myristic acid	C14:0	0.58±0.003	
2	10.200	13-Methyltetradecanoic acid	C14:0 13 methyl	1.28 ± 0.001	
3	10.664	Pentadecanoic acid	C15:0	0.11 ± 0.005	
4	11.200	14-Methylpentadecanoic acid	C15:0 14 methyl	0.49 ± 0.034	
5	11.718	Palmitic acid	C16:0	16.28 ± 0.143	
6	12.148	Palmitoleic acid	C16:19c	8.32 ± 0.008	
7	12.250	11-cis-Hexadecenoic acid	C16:111c	1.17 ± 0.052	
8	12.352	15-Methyhexadecanoic acid	C16:0 15 methyl	0.50±0.018	
9	12.550	14-Methylhexadecanoic acid	C16:0 14 methyl	0.27 ± 0.018	
10	12.900	Heptadecanoic acid	C17:0	0.10±0.012	
11	13.300	6-cis-9-cis-12-cis-Hexadecatrienoic acid	C16:36c9c12c	0.31 ± 0.010	
12	14.200	Stearic acid	C18:0	1.69 ± 0.004	
13	14.600	Oleic acid	C18:19c	60.38 ± 0.021	
14	14.725	11-cis-Octadecenic acid	C18:111c	1.83 ± 0.023	
15	15.317	Linoleic acid	C18:29c12c	4.92 ± 0.056	
16	15.800	γ-Linolenic acid	C18:36c9c12c	0.19 ± 0.004	
17	17.000	Arachidic acid	C20:0	0.50 ± 0.003	
18	19.050	Arachidonic acid	C20:45c8c11c14c	0.31 ± 0.007	

Table 2. Fatty acid profile of *Protaetia brevitarsis seulensis* larvae; values are expressed as a mean value \pm SD.

		Quantity		
Impact category	Unit	Per kg biomass	Per kg protein	Per kg fat
Global warming	kg CO ₂ eq	8.05	15.93	59.60
Non-renewable energy	MJ primary	32.46	64.63	241.75
Ozone layer depletion	kg CFC-11 eq	1.58×10^{-7}	3.12×10^{-7}	1.17×10^{-6}
Aquatic eutrophication	kg PO ₄ P-lim	2.76×10^{-4}	5.46×10^{-4}	2.04×10^{-3}
Ionizing radiation	Bq C-14 eq	59.74	118.29	442.49
Carcinogens	kg C ₂ H ₃ Cl eq	0.05	0.09	0.35
Aquatic acidification	kg SO ₂ eq	0.01	0.01	0.04
Respiratory organics	kg C ₂ H ₄ eq	0.001	0.002	0.007
Non-carcinogens	kg C ₂ H ₃ Cl eq	0.02	0.04	0.15
Terrestrial acid/nutri	kg SO ₂ eq	0.03	0.05	0.20
Respiratory inorganics	kg PM _{2.5} eq	1.68×10^{-3}	3.33×10^{-3}	1.25×10^{-2}
Aquatic ecotoxicity	kg TEG water	-312.47	-618.75	-2314.60
Mineral extraction	MJ surplus	-0.04	-0.07	-0.26
Terrestrial ecotoxicity	kg TEG soil	- 136.46	-270.21	-1010.78
Land occupation	m²org.arable	-0.10	-0.20	-0.75

Table 3. Characterization indices of *Protaetia brevitars seulensis* production. Negative values refer to savings and positive values refer to impacts.

certain ICs, such as land occupation, mineral extraction, aquatic and terrestrial ecotoxicity (4 ICs out of 15). In other words, this food production system can mitigate the environmental impacts of the abovementioned ICs, due to utilization of bio-waste (mushroom production waste and banana peels) to feed insects by turning something harmful for environment into compost. Previous studies on the LCA of chicken $^{4-6}$, beef $^{2-3}$, milk $^{40-42}$, and crop production 43 have shown that the production of these protein sources has negative environmental effects on all investigated ICs.

Moreover, negative environmental effects on some ICs, namely, ozone layer depletion, non-renewable energy, aquatic eutrophication, ionizing radiation, carcinogens, aquatic acidification, non-carcinogens, respiratory inorganics, respiratory organics, terrestrial acid/nutria, and global warming, have been observed. The environmental impacts of 1 kg of dried insect production on global warming, ozone layer depletion, and renewable energy were calculated as 8.05 kgCO₂eq, 1.58×10^{-7} kg CFC-11 eq, and 32.46 MJ, respectively. Moreover, the values of the abovementioned ICs for 1 kg of protein produced from insects were 15.93 kgCO₂eq, 3.12×10^{-7} kg CFC-11 eq, and 64.63 MJ, respectively. The same values for 1 kg of fat produced from insects were calculated 59.60 kgCO₂eq, 1.17×10^{-6} kg CFC-11 eq, and 241.75 MJ, respectively (Table 3). The GWP of farming 1 kg of insects and producing 1 kg of protein from insects in Thailand has been reported as 4.0 and 3.9 kgCO₂eq, respectively¹⁴. The

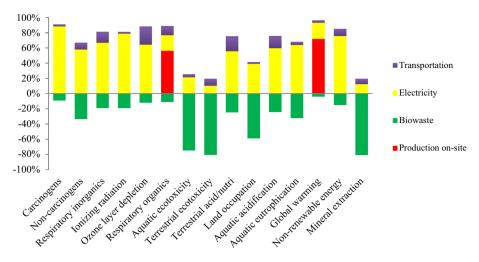


Figure 1. Relative contribution to the environmental impact of *Protaetia brevitars seulensis*.

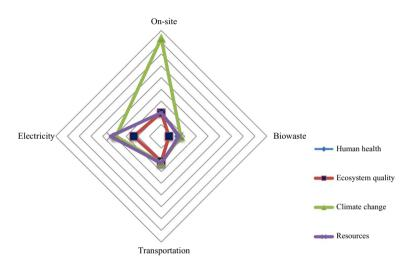


Figure 2. Normalized damage assessment of production system based on different consumption inputs.

GWP of 1 kg of protein and lipids produced from the *Hermetia illucens* insect has been reported as 2.1 and 2.9 kgCO₂eq, respectively¹³. Some insect species (*Hermetia illucens* and *Tenebrio molitor*) have been shown a promising potential to be used as an alternative for animal and plant-based lipids products, such as butter or margarine²⁸.

The global warming potential of 1 kg protein production form PBS insect (15.93 kgCO $_2$ eq) was lower than the conventional meat sources, such as chicken (18–36 kgCO $_2$ eq), pork (21–53 kgCO $_2$ eq), and beef (75–170 kgCO $_2$ eq)⁴⁴. Moreover, as it was mentioned earlier, the studied production system has beneficial environmental impacts in 4 out of the 15 studied impact categories which is an advantage compared to the above-mentioned conventional meat production systems. By managing the consumption of various inputs, the PBS edible insect production system can become an environmentally efficient food production system for human nutrition, given its high level of protein content and its potential benefit for environment.

Figure 1 shows the proportion of inputs in the environmental effects of PBS larvae. The results revealed that the electricity consumption was the environmental point of interest in the production system. The production on-site emissions accounted for the largest proportion of the environmental impact pertaining to global warming and respiratory inorganic ICs. Treatment of bio-waste, which is used to feed insects, exerted beneficial environmental effects on all investigated ICs. In cricket production, the environmental point of interest is related to the feed production¹⁴. Food wastes have some remarkable nutritional properties that can be valorized for feeding edible insects⁴⁵.

Figure 2 shows the normalized damage assessment of the investigated production process in terms of various consumption inputs. The normalized values of damage assessment of the PBS edible insect production are also shown in Fig. 3. The PBS edible insect production system has positive environmental impact within the ecosystem quality damage category; however, it has negative impact on climate change and resource usage, and human health.

The single scores of the damage categories in PBS edible insect production are presented in Table 4. Based on the beneficial environmental impacts of PBS edible insect production in various ICs, edible insects can become

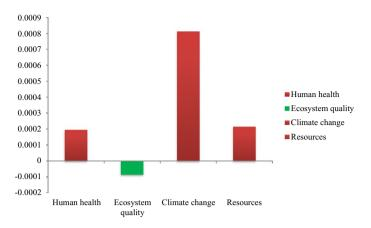


Figure 3. Normalized values of different PBS edible insect damage categories.

	Bio-waste treatment (avoided activity)	Electricity	Production on-site	Transportation	Total
Human health	-0.06	0.21	0.0002	0.04	0.19
Ecosystem quality	-0.13	0.03	0	0.01	-0.09
Climate change	-0.03	0.19	0.63	0.03	0.81
Resources	-0.05	0.23	0	0.03	0.21
Total	-0.27	0.67	0.63	0.11	1.14

Table 4. Single score of damage categories in PBS edible insect production (unit = mPt). Negative values refer to savings and positive values refer to impacts.

Impact assessment	Global warming (kg CO ₂ eq)	Ozone layer depletion (kg CFC-11 eq)
CML-IA baseline	11.49	1.58×10 ⁻⁷
EDIP 2003	11.42	1.58×10 ⁻⁷
EDP 2013	11.49	1.58×10 ⁻⁷
ILCD 2011 Midpoint	11.56	1.57×10 ⁻⁷
IMPACT 2002+	8.05	1.58 × 10 ⁻⁷
ReCiPe midpoint	12.52	-

Table 5. Characterization indices of PBS edible insects determined using various IA methodologies. The base scenario is shown in bold numbers.

an environment efficient food production system for human nutrition by managing certain consumption inputs. In fact, only 40–50% of the produced biomass of cattle, poultry, and pigs are used directly as food. In contrast, the entire body of edible insects can be used as food 46 . Moreover, insects as mini-livestock have many environmental benefits and similar nutritional quality compared with conventional livestock production systems 1 . The primarily studies show that edible insect cell culture also may provide a more cost-efficient platform of cell-based meat system, according to the unique properties of insect cells $^{47-49}$. Edible insects have the potential to be the future food given to their positive nutritional properties and relatively low environmental impacts; however, there are still food safety concerns associated with the consumption of insects, namely, the microbiological and chemical health risk 50,51 . The current study, investigated the environmental impacts (climate change, resource depletion, human health, and ecosystem quality) associated with the PBS production system, and the microbiological and chemical health risk of the final product was not included in the LCA. Further research is needed to look at the microbiological and chemical health risk of this species toward moving to a sustainable edible insect-based production system.

LCIA methodology sensitivity analysis. The total characterization indices of PBS edible insects are presented in Table 5, as determined using various IA methodologies. These results may help in gaining agreement with the findings of relevant LCA studies on edible insects. Moreover, the results revealed that the global warming potential of farming 1 kg of insects ranges from $8.05 \text{ kgCO}_2\text{eq}$ to $12.52 \text{ kgCO}_2\text{eq}$. The amount of ozone layer depletion caused by production of 1 kg of insects ranges from 1.57×10^{-7} to 1.58×10^{-7} kgCFC-11 eq. The results

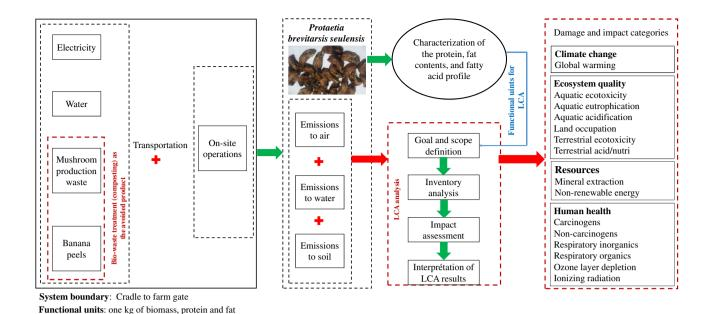


Figure 4. Life cycle assessment procedure of Protaetia brevitarsis seulensis production.

pertaining to global warming potential was obtained using the IMPACT 2002 + midpoint and is remarkably different to the results obtained using other IA methodologies.

Conclusions

The development of sustainable food production systems is highly important for achieving food security. Moreover, environmental efficiency is one of the main pillars of sustainability. However, many conventional food production systems are not sustainable. Thus, this study investigated the life cycle environmental sustainability of small-scale PBS production. The obtained results revealed that PBS edible insect production systems can be considered as a sustainable food production system owing to their positive environmental effects on 4 out of the 15 investigated ICs. Moreover, according to the total protein and fat, content, and FA analysis results, it can be concluded that the PBS larvae fed with banana waste can be used as a potential source of protein and fat source. However, various negative environmental impacts were observed in some categories. For example, the global warming potential in the production of 1 kg of insects ranged from 8.05 kgCO₂eq to 12.52 kgCO₂eq based on the application of different IA methodologies. Finally, the environmental efficiency of the insect production system can be increased by managing certain inputs, such as electricity.

Materials and methods

Figure 4 shows the life cycle assessment procedure of PBS production. Accordingly, the inputs and yield of PBS edible insects in South Korea were determined. Then, the obtained data were used to conduct cradle-to-gate environmental impact evaluation for the production systems. As a strong and standardized methodology, LCA was used to conduct the environmental consequences of edible insect as a future protein and fat source.

Insect production system. This study was conducted at Gwangmyeong-si in South Korea, which is located in the Mid-West region of Gyeonggi-do, and at a metropolitan area in Korea (the central part of the Korean Peninsula). The investigated region consists of 38.8% of mountainous area and 28.9% of arable land, where in rice was predominantly cultivated but as the agricultural population decreased, the agricultural activities shifted to the production of high-value vegetable and fruit crops. Gwangmyeong-silies in an average agro-climatic zone in South Korea with four distinct seasons, and average rainfall of 1556 mm per annum; the temperature ranges from an average low of -1.1 °C to an average high of 25.9 °C.

The investigated insect species is PBS larvae. PBS larvae is one of the five species which are consumed in South Korea⁵². The investigated production unit uses mushroom waste to feed insects, and banana waste to feed immature insects. Temperature is kept around 25 °C throughout the year. However, the relative humidity of the farm was not managed during the process. The volume of the breeding box was 36 L (600 mm × 450 mm × 200 mm). On average, the investigated insects lay eggs every seven to ten days. PBS has four life stages: egg, larva, pupa, and adult. It takes 10 weeks for an egg to become a larva and then it is ready to be collected. The investigated farm was a small insect farm with the capacity of 960 kg larvae (dry basis) production per year. The insects produced in the studied system are available legally for consumption on Korean markets. The investigated insect specious (PBS) is relatively expensive in Korea because of its medicinal properties. Korean food law has limits in PBS larvae on the presence of heavy metals (lead, cadmium and arsenic) and microbial indicators of hygiene/food safety (coliforms, *E. coli*)⁵³.

Inputs-outputs	Unit	Quantity		
Inputs				
Bio-waste (mushroom waste)	kg	3600		
Bio-waste (banana waste)	kg	300		
Water	m³	324		
Electricity	kWh	357		
Transportation of bio-waste to insect farm	kg×km	180,000		
Transportation of final product	kg×km	12,000		
Outputs				
Dried insect	kg	120		
Compost				
CO ₂	kg	475.2		
CH ₄	kg	14.4		
N ₂ O	kg	1.08		

Table 6. Main primary inventory data for small-scale *Protaetia brevitarsis seulensis* production.

Sample preparation. Air dried PBS larvae were collected from the insect farm located in Gwangmyeongsi, South Korea. The dried sample was homogenized using mortar and a pestle, and stored in a plastic box at -20 °C until further analysis.

Determination of protein and fat content. The fat and protein content of PBS larvae was determined using standard methods. The nitrogen (N) and proteins were investigated by the Kjeldahl method⁵⁴. The protein content was determined through multiplying the N content by the coefficient of 6.25.

The fat content was determined after ethyl ether extraction in a Soxhletapparatus for six hours. Subsequently, the ethyl ether was removed through a rotary evaporator. After that, the extracted sample was weighed until a constant sample weight was reached.

Fatty acid methyl esters preparation. The FA composition was calculated by the GC/EI-MS of the fatty acid methyl esters (FAME), which were prepared by transmethylation based on the following procedure. In short, 25 mg of dried PBS larvae powder were measured in a Pyrex test tube with a Teflon lined screw cap. Next, 3.3 mL of methanol/hydrochloric acid (2 M in methanol) mixture were added into the tube. After vigorous vortexing for 5 to 10 s, 0.3 mL of chloroform, which contained an internal standard (13:0) and antioxidant (BHT), were added and the tube was tightly sealed. After vigorous vortexing for 30 s, the tube was heated at 90 °C for 2 h. When it gets cooled off to room temperature, the FAME were extracted by adding 0.9 mL of miliQ water into the tube. The mixture in the tube was vortexed for 5 to 10 s, and then 1.8 mL of n-hexane were added and vortexed again for 20 to 30 s. The n-hexane layer containing the FAME was separated by centrifugation for 5 min at 4000 rpm. The uppern-hexane phase was drawn off and transferred to a sample vial for GC/EI-MS analysis. The preparation of FAME was performed in two duplicates.

Analysis and identification of fatty acids using GC/EI-MS. The analysis of FAME was done according to Ristivojević et al. 55 . In short, an Agilent 6890 gas chromatograph equipped with a DB-23 capillary column (30 m × 0.25 mm id;film thickness of 0.25 µm) was used (Aglient Technologies Inc., Santa Clara, CA, USA). The capillary column was directly joined to an Agilent 5973 mass spectrometer (Agilent Technologies Inc.). The sample (1 µL) was injected into the capillary column with a split ratio of 10:1. Helium (purity of 5.0) was applied as the carrier gas with a flow rate of 0.6 mL/min. The temperatures of the detector and the injector were set to 230 °C and 250 °C, respectively.

The FAME were determined through comparing their retention times with those of the FAME standards (Supelco-37 FAME mix) under the same conditions, and through comparing their mass spectra with those stored in the Mass Spectral Library of the National Institute of Standards and Technology (NIST).

Objective. The objective of this study was to conduct an attributional life cycle environmental impact analysis of the small-scale PBS edible insect production in South Korea and assess the nutritional value of the investigated insect. Different functional units (FUs) for insect production systems have been considered for LCA, which means that all inputs and impact categories (ICs) in the assessment are normalized. As presented in Table 6, the mass-based FU is commonly used in LCA studies on edible insects. Therefore, in this study, 1 kg of dried insects was selected as the FU. Additionally, 1 kg of protein in insects as well as 1 kg fat were considered as the secondary FUs for comparing the environmental consequences of protein production from insects with other conventional protein and fat sources of human nutrition. The system boundary of this research was the cradle to farm gate insect production system, including inputs (electricity, water, mushroom production wastes, banana peels, and transportation) as well as operations of on-site production (see Fig. 4).

Inventory analysis. The cradle-to-gate environmental impact for PBS edible insect production was evaluated using LCA. Table 6 presents the main primary inventory data for small-scale edible insect production. The emitted pollutants were classified as the cradle-to-gate (background) and gate-to-gate (foreground) emissions. The emitted pollutants in the background phase (production of input materials) were adapted from the ecoinvent 3.0⁵⁶ database using the SimaPro9.0.0.49⁵⁷ software. The foreground (production on-site) emissions were the pollutants emitted during the composting process, such CO₂, N₂O, and CH₄. The amounts of emitted pollutants during composting process were calculated based on EPA, 2010⁵⁸. Feed is a major factor with regard to the total environmental impacts of insect production either as a burden or as avoided impacts in case of waste treatment⁵⁹. In this study, the emissions within composting process were included as production on-site emissions (Table 6), and the bio-waste treatment was considered as an avoided product. Accordingly, the inventory of cradle to farm gate emissions for one kg PBS insect production is provided as Supplementary 1.

LCIA methodology sensitivity analysis. The impact assessment (IA) methodologies of previous studies on the LCA of insects are presented in Table 1. The selection of the IA methodology may significantly influence the obtained results of every LCA study on food production systems. In this study, IMPACT 2002 + was employed as the baseline IA methodology owing to its various impact (15 impact categories) and damage categories. IMPACT 2002 + divides the 15 impact categories into four damage categories (endpoints level), i.e., climate change, resource depletion, human health, and ecosystem quality⁶⁰. This IA methodology is the hybrid application of IMPACT 2002, Eco-Indicator 99, CML, and IPCC. Additionally, five other IA methodologies, namely, the ReCiPe midpoint⁶¹, CML-IA baseline⁶², EDIP 2003⁶³, EDP 2013⁶⁴, and ILCD 2011 Midpoint⁶⁵, were also evaluated for comparison with the baseline IA methodology, that is, IMPACT 2002 + . The above-mentioned impact categories were compared in terms of the characterization indices of global warming potential and ozone layer depletion since those are the mutual impact categories considered by the six studied impact assessment methodologies.

Received: 17 May 2020; Accepted: 17 June 2021

Published online: 07 July 2021

References

- 1. Van Huis, A. Edible insects contributing to food security?. Agric. Food Secur. 4(1), 1-9 (2015).
- 2. Biswas, W. K. & Naude, G. A life cycle assessment of processed meat products supplied to Barrow Island: A Western Australian case study. *J. Food Eng.* **180**, 48–59 (2016).
- 3. Perez-Martinez, M. M., Noguerol, R., Casales, B. I., Lois, R. & Soto, B. Evaluation of environmental impact of two ready-to-eat canned meat products using Life Cycle Assessment. *J. Food Eng.* 237, 118–127 (2018).
- 4. Kalhor, T., Rajabipour, A., Akram, A. & Sharifi, M. Environmental impact assessment of chicken meat production using life cycle assessment. *Inf. Process. Agric.* 3(4), 262–271 (2016).
- 5. Skunca, D., Tomasevic, I., Nastasijevic, I., Tomovic, V. & Djekic, I. Life cycle assessment of the chicken meat chain. *J. Clean. Prod.* **184**, 440–450 (2018).
- López-Andrés, J. J. et al. Environmental impact assessment of chicken meat production via an integrated methodology based on LCA, simulation and genetic algorithms. J. Clean. Prod. 174, 477–491 (2018).
- 7. Reckmann, K., Traulsen, I. & Krieter, J. Life Cycle Assessment of pork production: A data inventory for the case of Germany. *Livest. Sci.* 157(2–3), 586–596 (2013).
- 8. Winkler, T., Schopf, K., Aschemann, R. & Winiwarter, W. From farm to fork–A life cycle assessment of fresh Austrian pork. *J. Clean. Prod.* 116, 80–89 (2016).
- 9. Buchspies, B., Tölle, S. J. & Jungbluth, N. Life cycle assessment of high-sea fish and salmon aquaculture. ESU-services Ltd., fair consulting in sustainability, Uster, Switzerland. (2011).
- Dekamin, M. et al. Life cycle assessment for rainbow trout (Oncorhynchus mykiss) production systems: a case study for Iran. J. Clean. Prod. 91, 43-55 (2015).
- 11. Ghasempour, A. & Ahmadi, É. Evaluation of environmental effects in producing three main crops (corn, wheat and soybean) using life cycle assessment. *Agric. Eng. Int. CIGR J.* **20**(2), 126–137 (2018).
- Heusala, H. et al. Carbon footprint and land use of oat and faba bean protein concentrates using a life cycle assessment approach. J. Clean. Prod. 242, 118376 (2020).
- 13. Salomone, R. *et al.* Environmental impact of food waste bioconversion by insects: Application of life cycle assessment to process using Hermetiaillucens. *J. Clean. Prod.* **140**, 890–905 (2017).
- Halloran, A., Hanboonsong, Y., Roos, N. & Bruun, S. Life cycle assessment of cricket farming in north-eastern Thailand. *J. Clean. Prod.* 156, 83–94 (2017).
- 15. Van Huis, A., Dicke, M. & Van Loon, J.J. Insects to feed the world. J. Insects Food Feed, 1(1), 3-5 (2015).
- 16. Lombardi, A., Vecchio, R., Borrello, M., Caracciolo, F. & Cembalo, L. Willingness to pay for insect-based food: The role of information and carrier. Food Qual. Prefer. 72, 177–187 (2019).
- Shin, J. T., Baker, M. A. & Kim, Y. W. Edible insects uses in South Korean gastronomy: "Korean Edible Insect Laboratory" case study. In Edible Insects in Sustainable Food Systems 147–159 (Springer, 2018). https://doi.org/10.1007/978-3-319-74011-9_10.
- Durst, P. B. & Hanboonsong, Y. Small-scale production of edible insects for enhanced food security and rural livelihoods: Experience from Thailand and Lao People's Democratic Republic. J. Insects Food Feed 1(1), 25–31 (2015).
- 19. Van Zanten, H. H., Oonincx, D. G. A. B., Mollenhorst, H., Bikker, P., Meerburg, B. G. & de Boer, I. J. Can the environmental impact of livestock feed be reduced by using waste-fed housefly larvae. In *Proceedings of the 9th International Conference LCA of Food, San Francisco, CA, USA* 8–10 (2014).
- Le Feon, S. et al. Life Cycle Assessment of fish fed with insect meal: Case study of mealworm inclusion in trout feed, in France. Aquaculture 500, 82–91 (2019).
- 21. Thévenot, A. et al. Mealworm meal for animal feed: Environmental assessment and sensitivity analysis to guide future prospects. J. Clean. Prod. 170, 1260–1267 (2018).
- 22. Roffeis, M. et al. Ex-ante life cycle impact assessment of insect based feed production in West Africa. Agric. Syst. 178, 102710 (2020).

- 23. Oonincx, D. G. & De Boer, I. J. Environmental impact of the production of mealworms as a protein source for humans–a life cycle assessment. *PLoS ONE* 7(12), e51145 (2012).
- 24. Mertenat, A., Diener, S. & Zurbrügg, C. Black Soldier Fly biowaste treatment–Assessment of global warming potential. *Waste Manag.* 84, 173–181 (2019).
- 25. Smetana, S., Schmitt, E. & Mathys, A. Sustainable use of Hermetiaillucens insect biomass for feed and food: Attributional and consequential life cycle assessment. *Resour. Conserv. Recycl.* **144**, 285–296 (2019).
- Smetana, S., Palanisamy, M., Mathys, A. & Heinz, V. Sustainability of insect use for feed and food: Life cycle assessment perspective. *J. Clean. Prod.* 137, 741–751 (2016).
- 27. Joensuu, K. & Silvenius, F. Production of mealworms for human consumption in Finland: A preliminary life cycle assessment. *J. Insects Food Feed* 3(3), 211–216 (2017).
- Smetana, S., Leonhardt, L., Kauppi, S. M., Pajic, A. & Heinz, V. Insect margarine: Processing, sustainability and design. J. Clean. Prod. 264, 121670 (2020).
- 29. Yeo, H. et al. Fatty acid composition and volatile constituents of Protaetia brevitarsis larvae. Prev. Nutr. Food Sci. 18(2), 150 (2013).
- 30. Kim, S. K., Weaver, C. M. & Choi, M. K. Proximate composition and mineral content of five edible insects consumed in Korea. *CyTA-I. Food* **15**(1), 143–146 (2017).
- 31. Suh, H. J. & Kang, S. C. Antioxidant activity of aqueous methanol extracts of *Protaetia brevitarsis* Lewis (Coleoptera: Scarabaedia) at different growth stages. *Nat. Prod. Res.* 26, 510–517 (2012).
- 32. Yoo, Y. C. et al. Isolation of fatty acids with anticancer activity from *Protaetia brevitarsis* larva. Arch. Pharmacal. Res. 30, 361–365 (2007).
- 33. Kang, M. et al. Effects of fermented aloe vera mixed diet on larval growth of *Protaetia brevitarsis seulensis* (Kolbe) (Coleopteran: Cetoniidae) and protective effects of its extract against CCl4-induced hepatotoxicity in Sprague-Dawley rats. *Entomol. Res.* 42, 111–121 (2012).
- 34. Garg, A. High-monounsaturated-fat diets for patients with diabetes mellitus: A meta-analysis. Am. J. Clin. Nutr. 67(3, Suppl), 577S-582S (1998).
- 35. Kris-Etherton, P. M. AHA Science Advisory. Monounsaturated fatty acids and risk of cardiovascular disease. American Heart Association. Nutrition Committee. *Circulation* 100, 1253–1258 (1999).
- 36. Ros, E. Dietary cis-monounsaturated fatty acids and metabolic controlin type 2 diabetes. *Am. J. Clin. Nutr.* **78**(3, Suppl), 617S-625S (2003).
- 37. Cao, H. et al. Identification of a lipokine, a lipid hormone linking adipose tissue to systemic metabolism. Cell 134, 933-944 (2008).
- 38. Klein, R. A., Halliday, D. & Pittet, P. G. The use of 13-methyltetradecanoic acid as an indicator of adipose tissue turnover. *Lipids* 15(8), 572–579 (1980).
- 39. Cai, Q. et al. 13-Methyltetradecanoic acid exhibits anti-tumor activity on T-cell lymphomas in vitro and in vivo by down-regulating p-AKT and activating caspase-3. PLoS ONE 8(6), e65308 (2013).
- 40. Soltanali, H., Emadi, B., Rohani, A., Khojastehpour, M. & Nikkhah, A. Life cycle assessment modeling of milk production in Iran. *Inf. Process. Agric.* 2(2), 101–108 (2015).
- 41. Depping, V., Grunow, M., van Middelaar, C. & Dumpler, J. Integrating environmental impact assessment into new product development and processing-technology selection: Milk concentrates as substitutes for milk powders. J. Clean. Prod. 149, 1–10 (2017).
- 42. Uctuğ, F. G. The environmental life cycle assessment of dairy products. Food Eng. Rev. 11, 1-18 (2019).
- 43. Habibi, E., Niknejad, Y., Fallah, H., Dastan, S. & Tari, D. B. Life cycle assessment of rice production systems in different paddy field size levels in north of Iran. *Environ. Monit. Assess.* 191(4), 202 (2019).
- 44. De Vries, M. & De Boer, I. J. Comparing environmental impacts for livestock products: A review of life cycle assessments. *Livest. Sci.* 128(1–3), 1–11 (2010).
- 45. Varelas, V. Food wastes as a potential new source for edible insect mass production for food and feed: A review. *Fermentation* 5(3), 81 (2019).
- 46. Heckmann, L. H., Andersen, J. L., Gianotten, N., Calis, M., Fischer, C. H. & Calis, H., Sustainable mealworm production for feed and food. In *Edible Insects in Sustainable Food Systems* 321–328 (Springer, 2018).
- 47. Rubio, N. R., Fish, K. D., Trimmer, B. A. & Kaplan, D. L. In vitro insect muscle for tissue engineering applications. ACS Biomater. Sci. Eng. 5, 1071–1082 (2019).
- 48. Rubio, N. R., Fish, K. D., Trimmer, B. A. & Kaplan, D. L. Possibilities for engineered insect tissue as a food source. Front. Sustain. Food Syst. 3, 24 (2019).
- 49. Rubio, N. R., Xiang, N. & Kaplan, D. L. Plant-based and cell-based approaches to meat production. *Nat. Commun.* 11(1), 1–11 (2020).
- 50. Garofalo, C. et al. Current knowledge on the microbiota of edible insects intended for human consumption: A state-of-the-art review. Food Res. Int. 125, 108527 (2019).
- 51. Imathiu, S. Benefits and food safety concerns associated with consumption of edible insects. NFS J. 18, 1–11 (2020).
- Ghosh, S., Lee, S. M., Jung, C. & Meyer-Rochow, V. B. Nutritional composition of five commercial edible insects in South Korea. J. Asia-Pac. Entomol. 20(2), 686–694 (2017).
- 53. Ministry of Food and Drug Safety, Korea (2019). Food code No.2019-57, 2019.7.3. Chapter 2.3. Standards and Specifications for General Foods. Available at: https://www.mfds.go.kr/eng/brd/m_15/view.do?seq=69982&srchFr=&srchTo=&srchWord=&srchTp=&itm_seq_1=0&itm_seq_2=0&multi_itm_seq=0&company_cd=&company_nm=&page=3. Accessed 15 March 2021.
- 54. ISO 1871. Food and Feed products-General Guidelines for the Determination of Nitrogen by the Kjeldahl Method, 2nd edn (ISO, 2009).
- 55. Ristivojević, P. et al. Rapid analytical approach for bioprofiling compounds with radical scavenging and antimicrobial activities from seaweeds. Food Chem. 334, 127562 (2021).
- 56. Ecoinvent v.3.4. https://www.ecoinvent.org/database/older-versions/olderversions-of-the-database.html. Accessed 16 March 2021.
- 57. SimaPro Analyst Release 8.5.2.0, PRé Consultants B.V. The Netherlands, https://pre-sustainability.com/solutions/tools/simapro/.
 Accessed 16 March 2021.
- 58. EPA, U. Greenhouse Gas Emissions Estimation Methodologies for Biogenic Emissions from Selected Source Categories: Solid Waste Disposal Wastewater Treatment Ethanol Fermentation (2010).
- Smetana, S., Spykman, R. & Heinz, V. Environmental aspects of insect mass production. J. Insects Food Feed. https://doi.org/10. 3920/JIFF2020.0116 (2021).
- 60. Jolliet, O. et al. IMPACT 2002+: A new life cycle impact assessment methodology. Int. J. Life Cycle Assess. 8(6), 324 (2003).
- 61. Dekker, E., Zijp, M. C., Van de Kamp, M. E., Temme, E. H. & van Zelm, R. A taste of the new ReCiPe for life cycle assessment: Consequences of the updated impact assessment method on food product LCAs. *Int. J. Life Cycle Assess.* 25, 1–10 (2019).
- 62. Guinée, J. B. et al. Handbook on life cycle assessment—Operational guide to the ISO standards. In Handbook on Life Cycle Assessment: Operational Guide to the ISO Standards Series: Eco-Efficiency in Industry and Science (ed. Guinée, J. B.) (Springer, 2002).
- 63. Hauschild, M.Z. & Wenzel, H., Environmental Assessment of Products, Volume 2: Scientific Background. London: Chapman and Hall, 565 p. (1998).
- 64. PRe, 2019. SimaPro Database Manual Methods Library.

 Chomkhamsri, K., Wolf, M. A. & Pant, R. International reference life cycle data system (ILCD) handbook: Review schemes for life cycle assessment. In *Towards Life Cycle Sustainability Management* 107–117. https://doi.org/10.1007/978-94-007-1899-9_11 (2011).

Acknowledgements

The authors would like to gratefully acknowledge the financial support provided by Ghent University Global Campus. The authors also gratefully acknowledge the financial support provided by the Belgian Special Research Fund BOFStGNo.01N01718, and the European Commission, under the Horizon2020, FoodEnTwin Project, GA No.810752.

Author contributions

A.N. developed the initial concept of the research and contributed to the analysis, writing and editing the manuscript. S.V.H. contributed to the fatty acid profile measurement and also the edit of the manuscript. V.J. contributed to the analysis of fatty acid measurement. H.J. contributed to the data collection. J.D. contributed to developing the concept of the paper and also editing it. T.C.V. contributed to protein and fat contents calculation. S.G. developed the initial idea and contributed to the LCA analysis and editing the manuscript.

Competing interests

The authors declare no competing interests.

Additional information

Supplementary Information The online version contains supplementary material available at https://doi.org/10.1038/s41598-021-93284-8.

Correspondence and requests for materials should be addressed to A.N., S.V.H. or S.G.

Reprints and permissions information is available at www.nature.com/reprints.

Publisher's note Springer Nature remains neutral with regard to jurisdictional claims in published maps and institutional affiliations.

Open Access This article is licensed under a Creative Commons Attribution 4.0 International License, which permits use, sharing, adaptation, distribution and reproduction in any medium or format, as long as you give appropriate credit to the original author(s) and the source, provide a link to the Creative Commons licence, and indicate if changes were made. The images or other third party material in this article are included in the article's Creative Commons licence, unless indicated otherwise in a credit line to the material. If material is not included in the article's Creative Commons licence and your intended use is not permitted by statutory regulation or exceeds the permitted use, you will need to obtain permission directly from the copyright holder. To view a copy of this licence, visit https://creativecommons.org/licenses/by/4.0/.

© The Author(s) 2021, corrected publication 2021