

# Earthworm communities and microbial metabolic activity and diversity under conventional, feed and biogas cropping systems as affected by tillage practices

Julia Denier, Michel-Pierre Faucon, Anne-Maïmiti Dulaurent, Julien Guidet,

Léa Kervroëdan, Justine Lamerre, David Houben

### ▶ To cite this version:

Julia Denier, Michel-Pierre Faucon, Anne-Maïmiti Dulaurent, Julien Guidet, Léa Kervroëdan, et al.. Earthworm communities and microbial metabolic activity and diversity under conventional, feed and biogas cropping systems as affected by tillage practices. Applied Soil Ecology, 2022, 169, pp.104232. 10.1016/j.apsoil.2021.104232. hal-03357729

## HAL Id: hal-03357729 https://hal.science/hal-03357729

Submitted on 11 Mar 2022  $\,$ 

**HAL** is a multi-disciplinary open access archive for the deposit and dissemination of scientific research documents, whether they are published or not. The documents may come from teaching and research institutions in France or abroad, or from public or private research centers. L'archive ouverte pluridisciplinaire **HAL**, est destinée au dépôt et à la diffusion de documents scientifiques de niveau recherche, publiés ou non, émanant des établissements d'enseignement et de recherche français ou étrangers, des laboratoires publics ou privés.

1	Applied Soil Ecology 169 (2022) 104232
2 3	https://doi.org/10.1016/j.apsoil.2021.104232
4	Earthworm communities and microbial metabolic activity and diversity
5	under conventional, feed and biogas cropping systems as affected by
6	tillage practices
7 8	Julia Denierª, Michel-Pierre Fauconª, Anne-Maïmiti Dulaurentª, Julien Guidetª, Léa Kervroëdanª, Justine
9	Lamerre <sup>b</sup> , David Houben <sup>a*</sup>
10	
11	Affiliation :
12	<sup>a</sup> UniLaSalle, AGHYLE (SFR Condorcet FR CNRS 3417), 19 rue Pierre Waguet, 60026 Beauvais, France
13	<sup>b</sup> Agro-Transfert Ressources et Territoires, 2, Chaussée de Brunehaut, 80200 Estrées Mons, France
14	
15	* Corresponding author:
16	E-mail: <u>david.houben@unilasalle.fr</u>
17 18	Highlights
19	• Tillage overwrote the effect of cropping systems on microbial metabolic activity and diversity
20	Tillage overwrote the effect of cropping systems on earthworm communities
21	No-tillage was beneficial for both earthworm communities and microbial activity and diversity
22	Biogas cropping systems with high crop diversity promote soil biota
23	
24	
25	
26	
27	
28	
29 30	
30 31	

#### 32 Abstract

33 Understanding management factors driving soil biota is pivotal to improve the sustainability of cropping systems, especially given the emergence of new cropping systems induced by bioeconomy. Here, we 34 35 investigated the combined effects of tillage practices (tillage versus no-tillage) and contrasted cropping 36 systems, including conventional, feed and biogas cropping systems, on earthworm communities and 37 microbial metabolic activity and diversity (using Biolog Ecoplate). After three years, our results revealed that 38 tillage overrode the effect of cropping systems on soil biota while being also detrimental for both earthworm 39 communities and microbial activity and diversity compared with no-tillage. By contrast, no-tillage had generally a beneficial effect on soil microbial activity and earthworm abundance. More importantly, under 40 no-tillage, feed and biogas systems increased microbial activity and diversity which was likely due to the 41 42 higher crop diversity and the use of digestate instead of manure and slurry compared with the conventional 43 system. Taken together, our findings show that both earthworm communities and microbial activity and 44 diversity are very sensitive to tillage. Moreover, microbial activity and diversity are also rapidly affected by 45 the type of cropping system, suggesting that it would be a better indicator to detect short-term changes in 46 soil functioning following change in land use. Our study also indicates that, provided that no-tillage is 47 included, biogas cropping system with high crop diversity can promote soil biota compared with conventional 48 farming practices, leading likely to the improvement of soil functioning and ecosystem service delivery.

#### 49 Keywords

50 Conventional tillage; No-tillage; Soil biodiversity; Soil fauna; Soil microorganisms

51

#### 1. Introduction

52 Soil biota plays a major role in sustaining soil functions (Wagg et al., 2014). It drives a number of 53 ecological processes including organic material decomposition, nutrient turnover and energy transfer (Zhang 54 et al., 2017). Earthworms promote macroporosity by creating underground galleries and improve water 55 access, nutrient availability and soil aeration (Dulaurent et al., 2020). They are also involved in soil organic 56 matter (SOM) degradation at several stages, according to their ecological groups, i.e. epigeic, endogeic and 57 anecic (Huang et al., 2020). Soil microorganisms also mediate many processes that are essential to sustain 58 soil functions and ecosystem services such as SOM and nutrient recycling, maintenance of soil structure, 59 reduction of soil erosion, degradation of organic contaminants and the control of pests and diseases 60 (Kirchman, 2018). Because they respond quickly to change in soil management, both earthworms and 61 microbial activity have been used as short-term indicators of change in soil functioning and quality (Stone et 62 al., 2016; Bünemann et al., 2018) and can therefore help in guiding agricultural practices aiming at restoring 63 soil ecosystem services (Pulleman et al., 2012).

64 It is long known that agricultural practices affect earthworm communities and microbial activity. For 65 example, earthworm population generally declines following tillage due to mechanical injuries, disruption of 66 their habitat and modification of their food resources through the inversion of crop residues and the decrease 67 in available soil water (Ashworth et al., 2017). Tillage practices may also negatively affect microbial activity 68 by destroying aggregates and habitats and changing environmental conditions such as SOM concentration, 69 soil moisture and temperature (Roger-Estrade et al., 2010). Although tillage practice is often considered the 70 main factor affecting soil biota, several studies have shown that cropping systems, rather than tillage 71 practice, might be the main driver explaining the response of soil organisms to change in land management 72 (Lopes and Fernandes, 2020). By depositing a more diverse composition of plant residues and root exudates, 73 crop diversification generally benefits soil organisms diversity and activity (Acosta-Martínez et al., 2007). In 74 addition, pesticides (Pelosi et al., 2021) and input of organic materials including crop residue, cover crop, 75 manure, compost and other organic amendments can strongly mediate earthworm population and 76 communities (Briones and Schmidt, 2017; Leroy et al., 2008).

77 Understanding management factors driving soil biota is needed to improve our capacity to predict 78 the sustainability of cropping systems, especially given the emergence of new cropping systems induced by 79 bioeconomy combining food, feed and bioenergy crops (Sheppard et al., 2011). As a low carbon (C) economy, 80 bioeconomy predominantly relies on biomass which is considered the single source of renewable and natural 81 C present in enough quantity to be substitutable to fossil fuels and capable of providing human needs, while 82 storing C to decline global warming (European Commission., 2018). In this context, growing energy-efficient 83 crops are increasingly integrated to cropping systems in which agro-ecological practices are associated to the 84 production of biomass for, among others, biogas production (Von Cossel et al., 2019). According to the 85 seventh European Environmental Action Program, biodiversity conservation and soil protection should be 86 fully considered in such decisions relating to renewable energy. However, the impact of these innovative 87 systems (e.g. biogas cropping systems) on soil biology and functioning is poorly documented so far. More 88 generally, most studies have focused on either the impact of different tillage practices or the effects of 89 cropping systems on the communities and activities of soil organisms. Whereas it is known that tillage 90 practice combined with cropping system should be considered a complete system applied in the agricultural 91 production, few studies have paid attention on the interaction between tillage and cropping system on soil 92 biota and, ultimately, soil functioning (Zhang et al., 2018). To address this knowledge gap, we investigated 93 the combined effects of tillage practices and contrasted cropping systems, including biogas cropping system, 94 on earthworm communities and microbial metabolic activity and diversity.

95

96

#### 2. Materials and Methods

#### 97

#### 2.1. Study site and experimental design

98 Our study was carried out on a permanent field experiment established in Beauvais (UniLaSalle farm), 99 Northern France (49°28'06.6"N 2°04'19.7"E), after wheat crop in 2015. The soil was classified as a Haplic 100 Luvisol with 14 % sand, 69 % silt and 17 % clay (Gómez-Suárez et al., 2020). Organic C and total N 101 concentrations were 19.2 g kg<sup>-1</sup> and 0.96 g kg<sup>-1</sup> respectively, and pH was 7.8. The oceanic climate is 102 characterized by an average precipitation of 655 mm year <sup>-1</sup>. Average minimum and maximum temperatures 103 vary from 1 to 6.7 °C in winter, 5 to 14.5 °C in spring, 12 to 23 °C in summer and from 7.2 to 15.3 °C in autumn. 104 The field trial started on August 2016 under summer season. Six plots representing two tillage practices and 105 three cropping systems were studied at this site. Each plot was divided to obtain six replicated subplots. The 106 size of individual subplots was 24 m x 14 m. The details of each cropping system are shown in Supplementary 107 Fig S1. Briefly, the conventional cropping system (Conv) was typical of mixed crops and livestock farming in 108 the region of Picardy (Northern France). The crop rotation was rape/wheat/corn/wheat and the combination 109 of manure and slurry from cattle was used as soil organic amendment (see Supplementary Table S1 for more 110 details). The rotation of the transitory system (Feed) was representative of a feed farming system with cover 111 crops implemented for both forage and biogas production. In this system, crop rotation included 10 crop 112 species and biogas raw digestate was used as soil organic amendment. The third cropping system aimed at 113 maximizing the production of biomass for biogas production (Biom). Crop rotation included 12 crop species 114 consisting mainly in fodder and energy cover crops and biogas raw digestate was used as soil organic 115 amendment. Treatment frequency index (TFI), which reflects the intensity of pesticide use (Hossard et al., 116 2017), is shown for each cropping system in Table S2.

- 117
- 118

#### 2.2. Soil sampling and microbial analyses

119 Soil samples were collected in May 2019 and community-level physiological profiles (CLPPs) based 120 on the ability of microorganisms to oxidize various substrates were assessed using BIOLOG Ecoplate (BIOLOG 121 Co., Hayward, CA, USA). In each of the six subplots, five grams of fresh soil from a 2-kg composite soil sample 122 were collected in each plot and shaken with 45 ml of sterile 0.85% NaCl for 30 min at 200 rpm and then 123 diluted to 1:1000. Each plate was inoculated with 150 µL of the dilution and the plates were incubated at 25 124 °C. Color development was obtained in terms of optical density (OD) at 590 nm using an automated plate 125 reader (Varian, Inc., Walnut Creek, CA, USA) (Houben et al., 2020). Average well color development (AWCD) 126 was calculated as: AWCD =  $\Sigma$ (Ci – R)/31, where R is the absorbance of the control well (containing water 127 instead of C source) and Ci is the absorbance of plate well inoculated with C source i. Optimal incubation time 128 was considered at 96h, the most active microbial communities period, as suggested by kinetic curves that 129 reached the asymptote of color development. This point was therefore considered for further statistical 130 analyses for each treatment. Richness (S), as the number of oxidized C substrates and the Shannon-Weaver 131 index (H) were calculated using an OD of 0.25 as threshold for positive response. Shannon-Weaver index was 132 calculated as  $H = -\Sigma pi$  (Inpi) where  $pi = (Ci - R)/\Sigma(Ci-R)$ .

133

#### 134 2.3. Earthworm sampling

Earthworm abundance was assessed in May 2019 using an extraction with formaldehyde solution coupled with a soil excavation on 20 cm (ISO, 2006). Briefly, in each plot, three extractions were implemented on 0.7\*0.7 meters quadrats (0.5 m<sup>2</sup>). A solution of 10ml of formaldehyde solution (37%) for 10L of water was watered 3 times on each quadrat, followed by an observation of 15 minutes. Earthworms were kept in 70% ethanol for further ecological group (i.e. epigeic, endogeic and anecic) determination (ISO, 2018) based on morpho-anatomical traits including body length, skin coloration and skin pigmentation. The number of earthworms was recorded per ecological group for total abundance per plot.

142

#### 143 2.4. Statistical analyses

144 Data were analyzed using the statistical software R (version 3.3.2) (R Core Team, 2017). All recorded 145 data were analyzed using descriptive statistics (mean ± standard error) and normality was determined using 146 the Shapiro-Wilk test. The data were subjected to one-way ANOVA and Tukey's post-hoc test to compare 147 treatments, which had a normal distribution. Data without normal distribution were subjected to the 148 Kruskall-Wallis test and Mann-Whitney post-hoc test. In addition, soil enzymatic activity was evaluated via AWCD, Shannon diversity and Richness indices and considered for two factors: tillage ("Tillage" vs. "No-149 150 tillage") and cropping system ("Conv", "Feed" and "Biom"). Multivariate analyses were based either on two-151 ways ANOVA when the normality (Shapiro-wilk test) and heteroscedasticity (Bartlett test) of the variables 152 was respected, or on Generalized Linear Model (GLM) with the Gamma family using the fistdistrplus package 153 (Delignette-Muller and Dutang, 2015). The same type of tests was performed on earthworm total abundance 154 and abundances per ecological group (i.e. epigeic, anecic and endogeic).

156

### 3. Results and Discussion

157 Our results revealed a strong impact of tillage practices on microbial metabolic activity and diversity and earthworm communities (Fig. 1 and 2). Unlike no-tillage, tillage overrode the effect of cropping systems 158 on microbial metabolic activity and diversity since AWCD, Shannon diversity and richness were not 159 160 significantly different between the cropping system under tillage (Fig. 1a, b and c). In addition, in the Feed 161 and Biom cropping system, AWCD, Shannon diversity and richness were much lower (p<0.05) under tillage 162 than under no-tillage (Fig. 1a, b and c), suggesting that tillage not only overrode the effect of cropping 163 systems but was also detrimental for microbial activity and diversity compared to no-tillage. Our results were 164 in agreement with reports from other agrosystems comparing the effect of tillage practices (ploughing, 165 reduced or no-tillage) on microbial metabolic activity (Sun et al., 2016). In conventional agriculture, tillage has generally the predominant impact on biological properties since physical disturbance changes soil water 166 167 content, temperature, aeration, and the degree of mixing of crop residues within the soil matrix (Lienhard et 168 al., 2013) while it alters aggregate microhabitat and disturbs fungal hyphal growth (Ashworth et al., 2017). 169 As a result, most studies report tillage as an abiotic stress in soil biota environment resulting in a decline of 170 microbial metabolic activity and functional diversity (Govaerts et al., 2007; Houben et al., 2018).

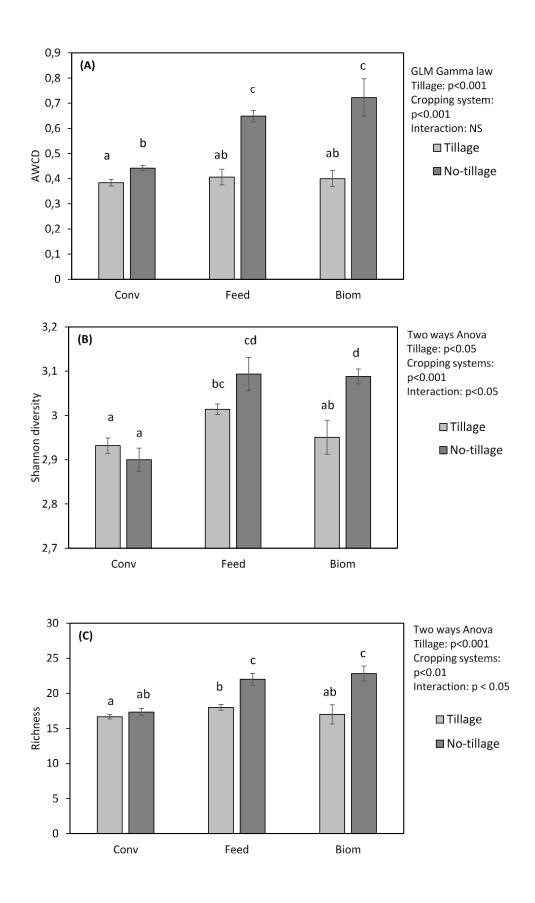
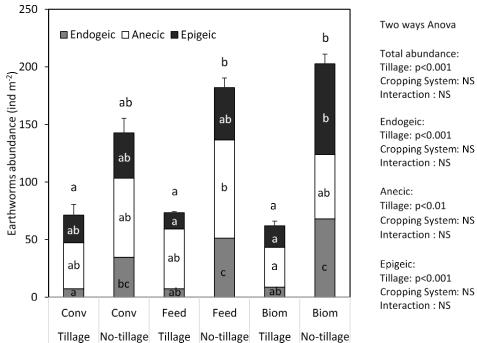


Fig. 1. Average well color development (AWCD) (A), Shannon diversity Index (B) and Richness (C) in each
cropping system. Columns with the same letter do not differ significantly at the 5% level (Mann-Whitney
test for AWCD and Tukey test for Shannon diversity Index and Richness).

177 By contrast to cropping systems under tillage, the type of cropping systems had a marked effect on 178 microbial metabolic activity and diversity under no tillage (Fig. 1a, b and c). The three cropping systems 179 differed by diverse factors including crop diversity in the rotation (Supplementary Fig. S1) and the type of 180 organic fertilization (Supplementary Table S1). The Feed and Biom systems were characterized by higher crop 181 diversity in rotation compared to the Conv one. Under no-tillage, Lienhard et al. (2013) found that crop 182 diversity was the main factor influencing soil microorganisms. Increasing crop diversity generally stimulates 183 above-belowground interactions (Zhang et al., 2021) by creating a more habitable resource niche (Zak et al., 184 2003). It is therefore likely that the significantly (p<0.05) higher microbial metabolic activity and diversity in Feed and Biom was due, at least in part, to the higher number of crops in the rotation of these systems. 185 186 Overall, our results converge with other works reporting that higher temporal crop diversity provides 187 belowground benefits including increases of soil microbial metabolic activity, soil microbial biomass and soil microbial diversity (Acosta-Martínez et al., 2007; McDaniel et al., 2014). High crop diversity was 188 189 demonstrated to be the key of bioenergy cropping systems as it favors C sequestration while reducing 190 agrichemical use (Tilman et al., 2006). Here, our results suggest that implementing crop diversity in biogas 191 cropping system also supports soil microbial activity and, possibly, soil functioning. In addition, applying 192 biogas digestate in Feed and Biom instead of manure and slurry might also have increased microbial activity. 193 Although our understanding of the effects of digestate on soil biota is still incomplete due to their wide 194 variation in chemical composition (Risberg et al., 2017), our results agree with Walsh et al. (2012) showing 195 that, due to its higher level of nutrients compared to manure and, especially, slurry (Supplementary Table 196 S1), digestate might stimulate microbial metabolic activity.





Tillage: p<0.001 Cropping System: NS Interaction : NS

#### 198

199 Fig. 2. Total abundance of earthworms and distribution into ecological groups. Columns with the same 200 letter do not differ significantly at the 5% level (Tukey test). Standard error and letters above the columns 201 account for total abundance.

202

203 Tillage had also a marked effect on earthworms (Fig. 2). Tillage had a detrimental effect on 204 earthworms since cropping systems under tillage had generally a significantly (p<0.05) lower earthworm 205 abundance compared to no-tillage, especially for epigeic and total abundance. These results are in agreement 206 with many studies showing that tillage involves a physical perturbation of the tilled layer which leads to a disruption of aggregates, causing mortalities, injuries and earthworm locking up in soil clods (Briones and 207 Schmidt, 2017). Given the myriad of ecosystem services delivered by earthworms, their decline in tilled 208 209 cropping systems is often associated with undesirable change in the ecological performance of 210 agroecosystems (Chan, 2001). The simultaneous increase of earthworm abundance and microbial activity under no-tillage is similar to the findings of Kuntz et al. (2013) who concluded that reduced tillage provides 211 212 an approach for eco-intensification of agriculture by not only reducing external inputs but also providing 213 additional agroecological services. Although this was not studied in the present study, it must be considered 214 that beyond its direct effect on soil biota, no-tillage may also alter trophic interaction, possibly resulting in 215 positive feedback between microorganisms and soil fauna (Miura et al., 2008). Unlike microbial activity and

216 diversity, the type of cropping systems had no significant (p>0.05) effect neither on total abundance nor on 217 abundance per ecological group (Fig. 2), suggesting that tillage was the predominant factor affecting 218 earthworms on the sort-term. These findings agree with Simonsen et al. (2010) who concluded that, by 219 comparing contrasted cropping systems, tillage was the most important factor impacting earthworm 220 abundance while organic amendment had low effect and crop diversity had no effect. Similarly, Eriksen-221 Hamel et al. (2009) also found that no-tillage favored earthworms while cropping management had no impact, suggesting that physical disturbance, rather than food availability, was the main driver of earthworm 222 223 communities. It must however be noted that we analyzed here the relatively short-term response of 224 earthworms to change in farming practices at only one site. Studies in a longer run and at different places 225 should be performed to better assess the temporal effect of cropping systems on earthworm communities 226 while taking into account their spatial variability. For instance, under similar tillage practice, earthworm 227 abundance is usually positively related to soil organic matter content (Ouellet et al., 2008) even though 228 negative relationship have also been unexpectedly observed (Bartz et al., 2013). Since change in soil organic 229 matter content due to e.g. change in crop residue or organic amendment management takes time (Houben 230 et al., 2018), longer-term studies might possibly reveal different earthworm abundance and communities 231 between the studied cropping systems. In addition, it has been recently reported that pesticides such as 232 glyphosate can be chronically toxic to earthworms (García-Pérez et al., 2020), which can alter biodiversity, 233 hinder recovery, and affect functions (Pelosi et al., 2021). In this study, the relationship between earthworm 234 abundance and the total use of pesticides in cropping systems was unclear. For instance, irrespective of the 235 tillage practice, despite a lower use of pesticides (Supplementary Table S2), Conv did not show a higher 236 earthworm abundance compared to Feed. As demonstrated by García-Pérez et al. (2014), evaluation of the 237 effects of pesticides is difficult in field studies because their short-term effects can very subtle and are mixed 238 with other factors. Therefore, the relative contribution of pesticides on earthworm communities should also 239 be better elucidated in longer studies in order to optimize the design of innovative cropping systems.

Taken together, our findings show that both earthworm communities and microbial metabolic activity and diversity are very sensitive to tillage. Moreover, microbial metabolic activity and diversity are also rapidly affected by the type of cropping system, suggesting that it would be a better indicator to detect

- short-term changes in soil functioning following change in land use. More specifically, our study indicates
- that, provided that no-tillage is included, biogas cropping system with high crop diversity can promote soil
- 245 biota compared with conventional farming practices.
- 246
- 247

### 248 Acknowledgements

This study was a part of the project "Bioeconomy Demonstrator Network" ("Réseau de sites démonstrateurs IAR" in French), which was funded from 2015-2020 by the European Union (FEDER), the

251 French State (Commissariat Général à l'Egalité des Territoires, CGET) and the "Hauts-de-France" Regional

252 Council. We thank the "ASET 158-159-160" students for technical assistance; Charlotte Journel (AGT-RT),

- 253 Benoit Detot (UniLaSalle) and Virginie Metery (Chambre Régionale d'Agriculture des Hauts-de-France) for
- technical assistance and the experimental design; and Lucile Godart and Hélène Zub-Preudhomme for the
- 255 project coordination.
- 256

### 257 References

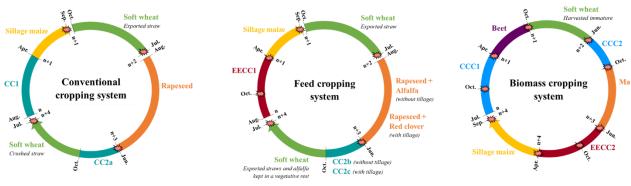
- 258
- Acosta-Martínez, V., Mikha, M.M., Vigil, M.F., 2007. Microbial communities and enzyme activities in soils
   under alternative crop rotations compared to wheat–fallow for the Central Great Plains. Appl. Soil
   Ecol. 37, 41–52. https://doi.org/10.1016/j.apsoil.2007.03.009
- Ashworth, A.J., Allen, F.L., Tyler, D.D., Pote, D.H., Shipitalo, M.J., 2017. Earthworm populations are affected
   from long-term crop sequences and bio-covers under no-tillage. Pedobiologia 60, 27–33.
   https://doi.org/10.1016/j.pedobi.2017.01.001
- Bartz, M.L.C., Pasini, A., Brown, G.G., 2013. Earthworms as soil quality indicators in Brazilian no-tillage
   systems. Appl. Soil Ecol. 69, 39–48. https://doi.org/10.1016/j.apsoil.2013.01.011
- Briones, M.J.I., Schmidt, O., 2017. Conventional tillage decreases the abundance and biomass of
   earthworms and alters their community structure in a global meta-analysis. Glob. Change Biol. 23,
   4396–4419. https://doi.org/10.1111/gcb.13744
- Bünemann, E.K., Bongiorno, G., Bai, Z., Creamer, R.E., De Deyn, G., de Goede, R., Fleskens, L., Geissen, V.,
  Kuyper, T.W., Mäder, P., Pulleman, M., Sukkel, W., van Groenigen, J.W., Brussaard, L., 2018. Soil
  quality A critical review. Soil Biol. Biochem. 120, 105–125.
  https://doi.org/10.1016/j.soilbio.2018.01.030
- Chan, K.Y., 2001. An overview of some tillage impacts on earthworm population abundance and diversity –
   implications for functioning in soils. Soil Tillage Res. 57, 179–191. https://doi.org/10.1016/S0167 1987(00)00173-2
- Delignette-Muller, M.L., Dutang, C., 2015. fitdistrplus: An R Package for Fitting Distributions. J. Stat. Softw.
   64, 1–34. https://doi.org/10.18637/jss.v064.i04
- Dulaurent, A.-M., Daoulas, G., Faucon, M.-P., Houben, D., 2020. Earthworms (Lumbricus terrestris L.)
   mediate the fertilizing effect of frass. Agronomy 10, 783.
- 281 https://doi.org/10.3390/agronomy10060783

- Eriksen-Hamel, N.S., Speratti, A.B., Whalen, J.K., Légère, A., Madramootoo, C.A., 2009. Earthworm
   populations and growth rates related to long-term crop residue and tillage management. Soil
- 284 Tillage Res. 104, 311–316. https://doi.org/10.1016/j.still.2009.04.006
- European Commission., 2018. European Commission's Knowledge Centre for Bioeconomy, Brief on jobs and
   growth of the bioeconomy 2009–2015. 1–8.
- García-Pérez, J.A., Alarcón-Gutiérrez, E., Díaz-Fleischer, F., 2020. Interactive effect of glyphosate-based
   herbicides and organic soil layer thickness on growth and reproduction of the tropical earthworm
   Pontoscolex corethrurus (Müller, 1857). Appl. Soil Ecol. 155, 103648.
- 290 https://doi.org/10.1016/j.apsoil.2020.103648
- García-Pérez, J.A., Alarcón-Gutiérrez, E., Perroni, Y., Barois, I., 2014. Earthworm communities and soil
   properties in shaded coffee plantations with and without application of glyphosate. Appl. Soil Ecol.
   83, 230–237. https://doi.org/10.1016/j.apsoil.2013.09.006
- 294 Gómez-Suárez, A.D., Nobile, C., Faucon, M.-P., Pourret, O., Houben, D., 2020. Fertilizer potential of struvite
   295 as affected by nitrogen form in the rhizosphere. Sustainability 12, 2212.
   296 https://doi.org/10.3390/su12062212
- Govaerts, B., Mezzalama, M., Unno, Y., Sayre, K.D., Luna-Guido, M., Vanherck, K., Dendooven, L., Deckers,
   J., 2007. Influence of tillage, residue management, and crop rotation on soil microbial biomass and
   catabolic diversity. Appl. Soil Ecol. 37, 18–30. https://doi.org/10.1016/j.apsoil.2007.03.006
- Hossard, L., Guichard, L., Pelosi, C., Makowski, D., 2017. Lack of evidence for a decrease in synthetic
   pesticide use on the main arable crops in France. Sci. Total Environ. 575, 152–161.
   https://doi.org/10.1016/j.scitotenv.2016.10.008
- Houben, D., Daoulas, G., Faucon, M.-P., Dulaurent, A.-M., 2020. Potential use of mealworm frass as a
   fertilizer: Impact on crop growth and soil properties. Sci. Rep. 10, 4659.
- 305 https://doi.org/10.1038/s41598-020-61765-x
- Houben, D., Faucon, M.-P., Mercadal, A.-M., 2018. Response of organic matter decomposition to no-tillage
   adoption evaluated by the Tea Bag technique. Soil Syst. 2, 42.
   https://doi.org/10.3390/soilsystems2030042
- Huang, W., González, G., Zou, X., 2020. Earthworm abundance and functional group diversity regulate plant
   litter decay and soil organic carbon level: A global meta-analysis. Appl. Soil Ecol. 150, 103473.
   https://doi.org/10.1016/j.apsoil.2019.103473
- ISO, 2018. ISO 23611-1 Soil Quality Sampling Of Soil Invertebrates Hand-sorting And Extraction Of
   Earthworms. ISO, Geneva.
- ISO, 2006. NF ISO 23611-1 : soil quality Sampling of soil invertebrates, Part 1: Hand-sorting and Formalin
   Extraction of Earthworms. ISO, Geneva.
- 316 Kirchman, D.L., 2018. Processes in Microbial Ecology. Oxford University Press.
- Kuntz, M., Berner, A., Gattinger, A., Scholberg, J.M., Mäder, P., Pfiffner, L., 2013. Influence of reduced
   tillage on earthworm and microbial communities under organic arable farming. Pedobiologia 56,
   251–260. https://doi.org/10.1016/j.pedobi.2013.08.005
- Leroy, B.L.M., Schmidt, O., Van den Bossche, A., Reheul, D., Moens, M., 2008. Earthworm population
   dynamics as influenced by the quality of exogenous organic matter. Pedobiologia 52, 139–150.
   https://doi.org/10.1016/j.pedobi.2008.07.001
- Lienhard, P., Tivet, F., Chabanne, A., Dequiedt, S., Lelièvre, M., Sayphoummie, S., Leudphanane, B., Prévost Bouré, N.C., Séguy, L., Maron, P.-A., Ranjard, L., 2013. No-till and cover crops shift soil microbial
   abundance and diversity in Laos tropical grasslands. Agron. Sustain. Dev. 33, 375–384.
   https://doi.org/10.1007/s13593-012-0099-4
- Lopes, L.D., Fernandes, M.F., 2020. Changes in microbial community structure and physiological profile in a
   kaolinitic tropical soil under different conservation agricultural practices. Appl. Soil Ecol. 152,
   103545. https://doi.org/10.1016/j.apsoil.2020.103545
- McDaniel, M.D., Grandy, A.S., Tiemann, L.K., Weintraub, M.N., 2014. Crop rotation complexity regulates the
   decomposition of high and low quality residues. Soil Biol. Biochem. 78, 243–254.
   https://doi.org/10.1016/j.soilbio.2014.07.027

- 333 Miura, F., Nakamoto, T., Kaneda, S., Okano, S., Nakajima, M., Murakami, T., 2008. Dynamics of soil biota at 334 different depths under two contrasting tillage practices. Soil Biol. Biochem. 40, 406–414. 335 https://doi.org/10.1016/j.soilbio.2007.09.004
- Ouellet, G., Lapen, D.R., Topp, E., Sawada, M., Edwards, M., 2008. A heuristic model to predict earthworm 336 337 biomass in agroecosystems based on selected management and soil properties. Appl. Soil Ecol. 39, 338 35-45. https://doi.org/10.1016/j.apsoil.2007.11.003
- 339 Pelosi, C., Bertrand, C., Daniele, G., Coeurdassier, M., Benoit, P., Nélieu, S., Lafay, F., Bretagnolle, V., Gaba, 340 S., Vulliet, E., Fritsch, C., 2021. Residues of currently used pesticides in soils and earthworms: A silent threat? Agric. Ecosyst. Environ. 305, 107167. https://doi.org/10.1016/j.agee.2020.107167 341
- 342 Pulleman, M., Creamer, R., Hamer, U., Helder, J., Pelosi, C., Pérès, G., Rutgers, M., 2012. Soil biodiversity, 343 biological indicators and soil ecosystem services—an overview of European approaches. Curr. Opin.
- Environ. Sustain., Terrestrial systems 4, 529–538. https://doi.org/10.1016/j.cosust.2012.10.009 344 345 R Core Team, 2017. R: A language and environment for statistical computing. Vienna, Austria: R Foundation for Statistical Computing; 2017. ISBN3-900051-07-0 https://www. R-project. org. 346
- 347 Risberg, K., Cederlund, H., Pell, M., Arthurson, V., Schnürer, A., 2017. Comparative characterization of 348 digestate versus pig slurry and cow manure - Chemical composition and effects on soil microbial 349 activity. Waste Manag. 61, 529–538. https://doi.org/10.1016/j.wasman.2016.12.016
- Roger-Estrade, J., Anger, C., Bertrand, M., Richard, G., 2010. Tillage and soil ecology: Partners for 350 351 sustainable agriculture. Soil Tillage Res. 111, 33–40. https://doi.org/10.1016/j.still.2010.08.010
- 352 Sheppard, A.W., Gillespie, I., Hirsch, M., Begley, C., 2011. Biosecurity and sustainability within the growing 353 global bioeconomy. Curr. Opin. Environ. Sustain. 3, 4–10. 354
  - https://doi.org/10.1016/j.cosust.2010.12.011
- 355 Simonsen, J., Posner, J., Rosemeyer, M., Baldock, J., 2010. Endogeic and anecic earthworm abundance in six Midwestern cropping systems. Appl. Soil Ecol. 44, 147–155. 356 https://doi.org/10.1016/j.apsoil.2009.11.005 357
- 358 Stone, D., Ritz, K., Griffiths, B.G., Orgiazzi, A., Creamer, R.E., 2016. Selection of biological indicators 359 appropriate for European soil monitoring. Appl. Soil Ecol. 97, 12–22. 360 https://doi.org/10.1016/j.apsoil.2015.08.005
- Sun, B., Jia, S., Zhang, S., McLaughlin, N.B., Liang, A., Chen, X., Liu, S., Zhang, X., 2016. No tillage combined 361 362 with crop rotation improves soil microbial community composition and metabolic activity. Environ. Sci. Pollut. Res. 23, 6472-6482. https://doi.org/10.1007/s11356-015-5812-9 363
- 364 Tilman, D., Hill, J., Lehman, C., 2006. Carbon-negative biofuels from low-input high-diversity grassland 365 biomass. Science 314, 1598–1600. https://doi.org/10.1126/science.1133306
- 366 Von Cossel, M., Wagner, M., Lask, J., Magenau, E., Bauerle, A., Von Cossel, V., Warrach-Sagi, K., Elbersen, B., Staritsky, I., Van Eupen, M., Igbal, Y., Jablonowski, N.D., Happe, S., Fernando, A.L., Scordia, D., 367 368 Cosentino, S.L., Wulfmeyer, V., Lewandowski, I., Winkler, B., 2019. Prospects of Bioenergy Cropping 369 Systems for A More Social-Ecologically Sound Bioeconomy. Agronomy 9, 605. 370 https://doi.org/10.3390/agronomy9100605
- 371 Wagg, C., Bender, S.F., Widmer, F., van der Heijden, M.G.A., 2014. Soil biodiversity and soil community 372 composition determine ecosystem multifunctionality. Proc. Natl. Acad. Sci. 111, 5266–5270. 373 https://doi.org/10.1073/pnas.1320054111
- 374 Walsh, J.J., Rousk, J., Edwards-Jones, G., Jones, D.L., Williams, A.P., 2012. Fungal and bacterial growth 375 following the application of slurry and anaerobic digestate of livestock manure to temperate 376 pasture soils. Biol. Fertil. Soils 48, 889-897. https://doi.org/10.1007/s00374-012-0681-6
- Zak, D.R., Holmes, W.E., White, D.C., Peacock, A.D., Tilman, D., 2003. Plant diversity, soil microbial 377 378 communities, and ecosystem function: Are there any links? Ecology 84, 2042–2050.
- 379 Zhang, K., Maltais-Landry, G., Liao, H.-L., 2021. How soil biota regulate C cycling and soil C pools in 380 diversified crop rotations. Soil Biol. Biochem. 108219. 381 https://doi.org/10.1016/j.soilbio.2021.108219
- 382 Zhang, X., Ferris, H., Mitchell, J., Liang, W., 2017. Ecosystem services of the soil food web after long-term application of agricultural management practices. Soil Biol. Biochem. 111, 36–43. 383
- https://doi.org/10.1016/j.soilbio.2017.03.017 384

385 386 387 388	Zhang, Z., Liang, S., Wang, J., Zhang, Xiaoke, Mahamood, M., Yu, J., Zhang, Xiaoping, Liang, A., Liang, W., 2018. Tillage and crop succession effects on soil microbial metabolic activity and carbon utilization in a clay loam soil. Eur. J. Soil Biol. 88, 97–104. https://doi.org/10.1016/j.ejsobi.2018.07.006
389	
390	
391	
392	
393	
394	
395	
396	
397	
398	
399	
400	
401	
402	
403	
404	
405	
406	
407	
408	
409	
410	
411	
412	
413	
414	
415	
416	
417	

418	Supplementary Materials						
419 420 421		communities and microbial metabolic activity and diversity under conventional, feed cropping systems as affected by tillage practices					
422 423	Authors (first	name – last name):					
424	Julia Denierª,	Michel-Pierre Fauconª, Anne-Maïmiti Dulaurentª, Julien Guidetª, Léa Kervroëdanª, Justine					
425	Lamerre <sup>b</sup> , Dav	vid Houbenª*					
426							
427	Affiliation :						
428	<sup>a</sup> UniLaSalle, A	GHYLE (SFR Condorcet FR CNRS 3417), 19 rue Pierre Waguet, 60026 Beauvais, France					
429	<sup>b</sup> Agro-Transfe	ert Ressources et Territoires, 2, Chaussée de Brunehaut, 80200 Estrées Mons, France					
430							
431	* Correspondi	ng author:					
432	David	Houben					
433	•	E-mail: <u>david.houben@unilasalle.fr</u>					
434	•	Phone: 0033 (0)3 44 06 93 45					
435							
436							
437							
438							
439							
440							
441							
442 443							
444							
445							
446							
447							
448							
449							



harvest :

Cover crop 1 (CC1)	Cover crop 2 (CC2)	Energy-efficient cover crop 1 (EECC1)	Energy-efficient cover crop 2 (EECC2)	Catched cover crop 1 (CCC1)	Catched cover crop 2 (CCC2)	Maslin (Ma)	
50% Spring vetch 25% Phacelia 25% Oat	Regrowth of: (a) Rapeseed (b) Rapeseed and alfalfa (c) Rapeseed and red clover	25% Rye 25% Phacelia 20% Italian ray-grass 30% Red clover* 25% Spring vetch* 25% Winter horse bean*	25% Maize 25% Rye 20% Italian ray-grass 25% Winter horse bean* 25% Winter vetch* 30% Red clover*	50% Rye 30% Winter fodder pea 20% Winter horse bean	50% Rapeseed 50% Ryegrass	50% Winter barley 25% Winter fodder pea 25% Winter vetch	
*Harvested in April							

### 451 Fig. S1. Crops rotation in Biom, Feed and Conv with or without tillage.

- . . . .

- -

- ....

			•				•
Cropping system	Tillage practice	Date	Amendment	Rate of application $(m^3 ha^{-1} \text{ or t } ha^{-1*})$	N (g kg⁻¹)	P2O5 (g kg <sup>-1</sup> )	K <sub>2</sub> O (g kg <sup>-1</sup> )
Conv	No tillage	13/08/2016	Manure	35 *	8.17	5.55	5.41
Conv	Tillage	13/08/2016	Manure	35 *	8.17	5.55	5.41
Conv	No tillage	04/05/2017	Slurry	44	1.8	0.26	1.4
Conv	Tillage	04/05/2017	Slurry	44	1.8	0.26	1.4
Conv	No tillage	31/08/2018	Slurry	24	1.27	0.22	1.39
Conv	Tillage	31/08/2018	Slurry	24	1.27	0.22	1.39
Feed	No tillage	05/08/2016	Digestate	26.5	6.08	1.07	6.18
Feed	Tillage	05/08/2016	Digestate	26.5	6.08	1.07	6.18
Feed	No tillage	10/05/2017	Digestate	26.5	5.24	0.82	4.5
Feed	Tillage	10/05/2017	Digestate	26.5	5.24	0.82	4.5
Feed	No tillage	01/03/2018	Digestate	24.5	3.2	0.51	2.2
Feed	Tillage	01/03/2018	Digestate	24.5	3.2	0.51	2.2
Feed	No tillage	27/07/2018	Digestate	20.5	3.9	0.65	2.9
Feed	Tillage	27/07/2018	Digestate	20.5	3.9	0.65	2.9
Feed	No tillage	16/03/2020	Digestate	20	4.07	1.67	3.97
Feed	Tillage	16/03/2020	Digestate	20	4.07	1.67	3.97
Biom	No tillage	05/08/2016	Digestate	26.5	6.08	1.07	6.18
Biom	Tillage	05/08/2016	Digestate	26.5	6.08	1.07	6.18
Biom	No tillage	01/03/2018	Digestate	24.5	3.2	0.51	2.2
Biom	Tillage	01/03/2018	Digestate	24.5	3.2	0.51	2.2
Biom	No tillage	08/06/2018	Digestate	25	3.47	0.6	2.7
Biom	Tillage	08/06/2018	Digestate	25	3.47	0.6	2.7
Biom	No tillage	22/03/2019	Digestate	22	3.8	1.66	3.69
Biom	Tillage	22/03/2019	Digestate	22	3.8	1.66	3.69

#### Table S1: Rate of application and composition of soil amendment applied onto each cropping.

#### 487 Tillage Practice Cropping system Year Total TFI TFI for herbicides TFI for others Tillage Conv 2017 1.63 1.63 0 Conv 2018 5.9 2.58 3.32 Conv 2019 7.1 1.6 5.5 2.94 Average 4.88 1.94 Tillage Feed 2017 1.63 0 1.63 Feed 2018 5.9 2.58 3.32 Feed 2019 14.2 3.2 11 Average 7.24 4.77 2.47 Tillage Biom 2017 2.37 1.37 1 Biom 2018 4.5 2.58 1.92 Biom 2019 1 0 1 2.62 1.32 1.31 Average 2.23 No-tillage 2017 1.8 0.43 Conv Conv 2018 7.26 2.94 4.32 8 5.93 Conv 2019 2.08 Average 5.83 2.27 3.56

2.56

7.26

5.94

3.47

5.5

4.32

4

8

2.13

2.94

2.08

2.38

2.04

2.58

1.87

1

0.43

4.32

5.93

3.56

1.43

2.92

2.45

3

2017

2018

2019

2017

2018

2019

Average

Average

485

486 Table S2: Treatment frequency index (TFI) for each cropping system. Data show total TFI which is the sum 487 of the TFI for herbicides and the TFI for pesticides other than herbicides.

488

No-tillage

No-tillage

Feed

Feed Feed

Biom

Biom

Biom