

Identifying Salient Stressors of Adolescence: A Systematic Review and Content Analysis

Fernando Núñez-Regueiro, Santiago Núñez-Regueiro

▶ To cite this version:

Fernando Núñez-Regueiro, Santiago Núñez-Regueiro. Identifying Salient Stressors of Adolescence: A Systematic Review and Content Analysis. Journal of Youth and Adolescence, 2021, 10.1007/s10964-021-01492-2. hal-03346400

HAL Id: hal-03346400 https://hal.science/hal-03346400v1

Submitted on 16 Sep 2021

HAL is a multi-disciplinary open access archive for the deposit and dissemination of scientific research documents, whether they are published or not. The documents may come from teaching and research institutions in France or abroad, or from public or private research centers.

L'archive ouverte pluridisciplinaire **HAL**, est destinée au dépôt et à la diffusion de documents scientifiques de niveau recherche, publiés ou non, émanant des établissements d'enseignement et de recherche français ou étrangers, des laboratoires publics ou privés.

EMPIRICAL RESEARCH



Identifying Salient Stressors of Adolescence: A Systematic Review and Content Analysis

Fernando Núñez-Requeiro 101 · Santiago Núñez-Requeiro 102

Received: 31 May 2021 / Accepted: 23 August 2021 © The Author(s), under exclusive licence to Springer Science+Business Media, LLC, part of Springer Nature 2021

Abstract

Stressors play a defining role in youth development and, in particular, in adolescent psychological and behavioral adaptation. However, the nature of stressors experienced during adolescence has not been reviewed or investigated comprehensively. To bridge this gap, this investigation conducted a systematic review of adolescent stressors reported in the literature (Study 1, N = 18 studies) and a content analysis of self-reported stressors (Study 2, N = 1,568 adolescents, Mean age = 15.5 years, 41.5% female adolescents). The results converged in the identification of negative stressors (i.e., health issues, parental conflicts, issues with parents, teachers, peers or friends, romantic issues, concerns about the future and school) and positive stressors (i.e., leisure time, finding oneself, school or other accomplishments, social acquisitions, receiving help, romance and friendship, birth and good time in the family), which are highly occurring and highly intense among adolescents. Overall, these findings can guide researchers and practitioners towards developing efficient stressors measures, integrative theories on adolescent stress and development, as well as effective interventions targeting specific stress processes in the domains of education, criminology and psychopathology.

Keywords Stressors · Development · Adolescence · Systematic review · Content analysis

Introduction

Stressors have been defined as life experiences that disrupt the homeostatic fit between an individual and his or her environment, notably by inducing of a state of imbalance in transactions between the characteristics of the environment (e.g., demands, opportunities) and those of the individual (e.g., personal or social resources, psychological needs; Aldwin, 2007). Because they imply responding to environmental stimuli, stress processes play a central role in youth development, in ways that may be deleterious for

Supplementary information The online version contains supplementary material available at https://doi.org/10.1007/s10964-021-01492-2.

Fernando Núñez-Regueiro fernando.nunez-regueiro@univ-grenoble-alpes.fr

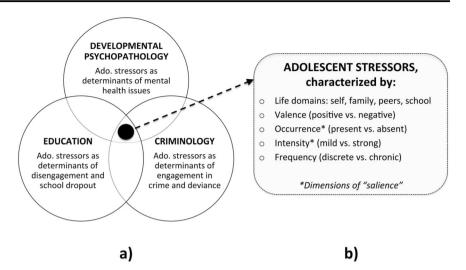
Published online: 13 September 2021

- Université Grenoble Alpes (LARAC), 1251 Avenue centrale, BP 47, 38040 Grenoble Cedex 9, France
- Université de Picardie Jules Verne (CRIISEA)/Institut de Recherche pour le Développement (DIAL), 4 rue d'Enghien, 75010 Paris, France

their adaptation to society. Across disciplines, theories have indeed linked youth stressors with psychopathology, school dropout or engagement in crime and delinquency (Dupéré et al., 2015). Research in this domain has nevertheless been plagued by measurement issues (Grant et al., 2014) and, in particular, little is known about the nature of stressors typically associated with the period of adolescence. As reported hereafter, more than a dozen studies have provided evidence on stressors by conducting interviews with adolescents or by asking them to take open-ended questionnaires, but only one study has described these stressors comprehensively across multiple domains of life (Burnett & Fanshawe, 1997). Moreover, existing studies have used very diverse theoretical dimensions in their analyses (e.g., life domains, timing, occurrence, frequency, intensity, valence of stressors), thus limiting the emergence of a coherent and informative portrait of adolescent stressors. To address these limitations, the present research develops and uses a comprehensive analytical framework to identify the most "salient" stressors of adolescence—i.e., most commonly occurring and most intense stressors-in the empirical literature (Study 1, systematic review, N =18 studies) and in an original study sample (Study 2, content analysis, N = 1,568 high school students).



Fig. 1 Overview of adolescent stressors as a function of (a) developmental research traditions and (b) theoretical dimensions used in the present analytical framework



Stressors and Adolescent Development

Across disciplines, adolescent stressors appear as common denominators of developmental theories. As is illustrated in Fig. 1a, research in the area of developmental psychology has repeatedly shown that events or conditions that pose a threat to adolescents' health or well-being (i.e., negative life experiences) contribute to the development of mental health issues, notably in the form of internalizing (e.g., depression, anxiety) and externalizing symptoms (e.g., aggression, delinquency; Grant et al., 2014). Relatedly, studies in criminology have underscored the importance of undesirable events or conditions (e.g., losing something good, receiving a bad treatment, failing to get something one wants) in explaining youth engagement in crime and social deviance, notably by instilling negative emotional states (Agnew & Brezina, 2019). Likewise in educational research, studies have shown that exposure to severe life events or chronic difficulties facilitated high school dropout, by undermining student engagement (Dupéré et al., 2018). These commonalities between theories have received limited attention in the literature (for an exception, see Dupéré et al., 2015) but can be readily explained by the specific vulnerability of adolescence to stressors. Indeed, this developmental stage is characterized by a multiplicity of challenges -both demands and opportunities-associated with transitioning to new social roles as emerging adults, with emotional and behavioral changes (e.g., mood disruption, conflicts with parents, risky behavior; Arnett, 1999), but also psychophysiological changes in the developing teenage brain (e.g., heightened hormonal responses to stress that affect the psychological functioning; Romeo, 2013). The events and conditions experienced during adolescence are therefore crucial in explaining various developmental changes that have been studied in separate research traditions, but which share a common etiological framework (i.e., stressors as causes of development).

Despite their relevance, little is known about the kinds of stressors typically encountered by adolescents. This can be explained by certain limitations of past research, including a lack of consistency in measurement methods (e.g., no single measure has been used in more than 3% of studies; Grant et al., 2014), a focus on single kinds of stressors (e.g., those most conducive to crime; Agnew & Brezina, 2019) or, on the contrary, on multiple kinds of stressors considered cumulatively in scores of exposure to stress (Dupéré et al., 2018). As a result, studies in the area of stress processes have provided limited evidence on the relative prevalence of adolescent stressors (due to single stressors or cumulative stress scores) or on their characteristics (due to unsystematic dimensional ratings; see hereafter). Moreover, those studies that did provide some evidence on these issues, as presented in Study 1, mainly used it for scale development purposes (e.g., choosing relevant stressor items) and have not been systematically reviewed. To date, only one study has proposed to organize existing studies in a more comprehensive manner, by reviewing 11 stressors scales and by classifying each of their stressors as a function of three life domains: self, relationships and school (Burnett & Fanshawe, 1997). This study thus provided a general overview of stressors commonly measured among adolescents in these specific life domains, but no data was extracted on other dimensions that could have provided a more precise description.

Although overlooked in past research, characterizing adolescent stressors further can provide useful information for research and intervention practices in the field. For example, this information can contribute to the development of more efficient and consistent measurement methods, by shedding light on the most relevant stressors of adolescence (e.g., the most salient stressors, as explained hereafter). Instead, existing methods lack specificity and dwell on exhaustive approaches by asking respondents to answer



very long checklists of potential stressors (e.g., 100-item checklists) or to take hour-long semi-structured interviews, thus strongly limiting research feasibility (e.g., high rates of missing data, satisficing behavior, increased research costs and opacity; Núñez-Regueiro et al., 2021). Complementarily, this information can indicate which of the stressors most conducive to crime and delinquency (e.g., peer abuse, academic failure, negative relations with teachers, perceived excessive supervision from adults; Agnew & Brezina, 2019) are most prevalent during adolescence, which could lead to a better understanding of the contextual sources of adolescent-limited offending—as opposed to psychosocial sources (e.g., social mimicry, maturity gap) and, by implication, of better-targeted interventions by practitioners (Moffitt, 2007). More generally, pinpointing salient adolescent stressors can guide research on youth heterogeneity, which is often associated with specific life experiences that, although common, may be specific to certain developmental profiles. For example, profiles of social attachment have been shown to differ in terms of social conflicts (e.g., parents, peers, romantic partners; Seiffge-Krenke, 2006), whereas profiles of school dropout revealed differences in the sources of stress that precipitated the decision to quit school (e.g., accidents, academic failure, workload, social conflicts; Lessard et al., 2008). In sum, there is a strong research need to describe adolescent stressors based on informative theoretical dimensions.

Dimensions of Adolescent Stressors

Life experiences qualify as stressors when their occurrence produces a state of imbalance in person-environment transactions, that results in negative or positive psychophysiological responses (i.e., "distress" and "eustress" responses, respectively; Branson et al., 2019) aimed at regaining a state of balance (Aldwin, 2007). This general definition applies to a variety of life experiences that may include traumas (e.g., accidents, physical assaults), chronic social roles (e.g., meeting expectations as a student, as a friend, as a romantic partner), major positive or negative life events (e.g., death or birth in the family, loss of job, onset of chronic illness), and daily uplifts and hassles (e.g., receiving a good or bad grade, being subject to critiques or compliments). Previous studies have sought to organize this diversity around theoretical dimensions such as the time and space of stressors (e.g., timing, life domains) and the qualities of exposure to stressors (e.g., occurrence, valence, frequency, intensity; for a review, see Núñez-Regueiro et al., 2021). For the present purpose, these theoretical dimensions offer analytical tools to describe the different kinds of stressors that adolescents may encounter in their lives and, in particular, those that are most often occurring and intense (see Fig. 1b).

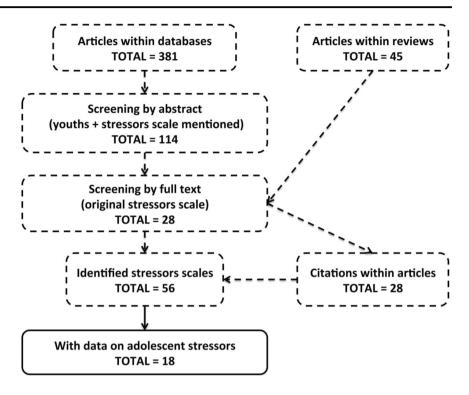
Concerning the time-space dimensions of stressors, "timing" relates to the life stage of occurrence of a stressor (e.g., childhood, adolescence, adulthood), which concerns adolescence in the present case. The "life domains" refer to the spheres of life where a stressor is predominantly situated or relevant to (e.g., self, family, peers, school, society). Current (Núñez-Regueiro et al., 2021) and past research (Wheaton, 1994) has systematically shown that adolescent stressors concern multiple life domains.

Concerning the qualities of exposure to stressors, four dimensions are most relevant. First, "valence" is the dimension that describes whether the stressor was perceived by the individual as positive (or desirable) as opposed to negative (or undesirable), which can be used to differentiate stressors that have an ambivalent status from those that are systematically experienced as positive or negative, both in daily stressors (e.g., hassle vs. uplifts; Wu & Lam, 1993) and in life stressors (positive vs. negative life events; Swearingen & Cohen, 1985). "Occurrence" is a theoretical dimension that has been used to register the existence of a stressor (vs. absence), notably in protocols measuring cumulative stress (e.g., sum scores of total number of stressors encountered). Although this dimension may suffice to quantify the association of stressors with outcomes of interest, notably when combined with the dimension of valence (Núñez-Regueiro et al., 2021), other dimensions are needed to obtain a more qualitative understanding of stressors themselves. For instance, "frequency" describes stressors according to a continuum ranging from chronic situations that characterize a person's ordinary environment and which are usually low in intensity (recurring social roles or situations, such as attending classes, commuting to school, meeting with friends), to discrete events that seldom occur but which are intense enough to be noticeable by the individual (e.g., attending a major social event, being in a car accident, death or birth in the family; Wheaton, 1994). Chronic and discrete stressors appear to be related in reciprocal causalities, with chronic stressors arising from discrete ones (Masten et al., 1994), or conversely (Sandberg et al., 1993). Also, they are hardly differentiable a priori, meaning that their classification as discrete or chronic depends on individual experiences of stress (Turner & Wheaton, 1997).

Finally, the dimension of "intensity" characterizes stressors in terms of their perceived impact or severity for the individual, which aligns with a cognitive-appraisal approach on stressful experiences (Lazarus & Folkman, 1984). Because it focuses more specifically on describing low to high degrees of stressfulness, this dimension is perhaps the most relevant for distinguishing important from less important stressors in the lives of individuals and, in particular, in the lives of adolescents (Cheng, 1997). However, very intense stressors may have a very low



Fig. 2 Search strategy for the systematic review (Study 1). Dotted arrows and boxes are based on a previous scoping review of stressors scales (Núñez-Regueiro et al., 2021)



prevalence in the population (e.g., contracting an incurable and rare disease), which would limit their meaningfulness for most adolescents. In this perspective, the present systematic review and content analysis will focus on salient stressors that can be characterized both as *intense* and commonly *occurring* among adolescents, while also taking into account other dimensions (life domains, valence, frequency) for a more fine-grained depiction of these salient stressors.

Study 1: A Systematic Review of Salient Adolescent Stressors

Despite considerable research on youth stress (cf. Introduction), no study has offered to describe adolescent stressors according to systematic theoretical dimensions. Work by Burnett and Fanshawe (1997) compared the kinds of adolescent stressors reported in measurement methods and organized them by life domains, yet their analysis did not reach a comprehensive framework to synthesize the data on stressors. The present study complements this line of research by conducting a systematic review of adolescent stressors that focuses on the theoretical dimensions constitutive of salient stressors (i.e., occurrence and intensity), while also accounting for other relevant dimensions (i.e., life domains, valence, frequency). Although exploratory in nature, it is expected that the review will identify recurring themes that provide evidence for the existence of salient stressors.



Literature Search Strategy

The systematic review builds on a recent scoping review of children and adolescent stressors scales (Núñez-Regueiro et al., 2021), which was used to extract data on adolescent stressors. Following PRISMA guidelines for identifying and screening relevant studies, the scoping review conducted a systematic literature search strategy (Arksey & O'Malley, 2005; Moher et al., 2009) based on 7 literature reviews on stressors scales (Agurto & Muñoz, 2015; Burnett & Fanshawe, 1997; Compas, 1987; Grant et al., 2004; Matheny et al., 1993; Newcomb et al., 1981; Turner & Wheaton, 1997) and 4 academic databases chosen for their diversity and relevance with the subject matter (i.e., Psychology and Behavioral Sciences Collection, APA PsycInfo, SocINDEX and Education Resources Information Center). Reviews and databases were screened to identify original stressors scales published in peer-reviewed journals between 1956—year of publication of Selye's seminal stress model (as cited in Wheaton, 1994)—and 2020 that included children and adolescent samples. As illustrated in Fig. 2, the literature search for the scoping review screened over 426 publications, which resulted in the identification of 56 studies containing original youth stressors scales. In the present review, the search strategy was carried forward in order to identify, among the 56 studies, those that also reported data on specific adolescent stressors. This filtering led to a total of 18 studies, after excluding studies that did not comprise



adolescents (e.g., focus on children) or that did not report data on specific stressors (e.g., sum scores over all stressors).

The final selection of 18 studies (see Table 1) covers early to late adolescents across 6 countries or nations (i.e., Australia, Canada, Hong Kong, Netherlands, United Kingdom, United States of America). Four of these studies used a stratified or randomized surveying strategy to increase the representativeness of their samples (Alban Metcalfe et al., 1982; Byrne et al., 2007; Cheng, 1997; Lewis et al., 1984), and all but one study (Compas et al., 1987) used a modest (N > 150 adolescents) to large sample (N > 1,000 adoles)cents) to analyze adolescent stressors across relevant dimensions. Taken together, these studies provide information on stressors experienced by 10,017 adolescents or children (i.e., in a minority of cases, children aged 4 to 10 years old; Berden et al., 1990; Ham & Larson, 1990; Masten et al., 1994; Yamamoto, 1979). The methods used to pool adolescent stressors differed across studies, with some privileging an expert-based approach (i.e., literature reviews, preexisting scales, authors' expertise) and others an adolescent-based approach (i.e., collective or individual interviews with adolescents). However, none of the adolescent-based studies (i.e., 10 out of 18 studies) reported their strategy for transforming self-reported experiences into categories of stressors, which might have differed for each author. Moreover, studies used various dimensions for rating stressors (i.e., occurrence, valence, intensity, frequency). These differences in practices thus result in very diverse and rich data on stressors (see columns 2 and 5 of Table 1).

Data Extraction: Synthesizing the Evidence on Adolescent Stressors

The next step in conducting the systematic review consisted in extracting and synthetizing qualitative and quantitative data on adolescent stressors from the selected studies. This required addressing three major difficulties. First, as could be expected from using different stressors scales, the denomination of adolescent stressors differed across studies and therefore required developing overarching categories to combine the data, while still preserving the specificity of each kind of stressors. For example, stressors denoting students' concerns about their career and educational plans or perspectives were grouped under the category of "concerns about the future". In total, 52 exhaustive and mutually exclusive categories were generated that offered a coherent framework to encode the data. As is apparent from Table 2, these categories were classified according to life domains (self, family, peers, school) and valence (positive vs. negative stressors), the classification of valence being based on studies that reported this dimension as well (Ham & Larson, 1990; Kanner et al., 1987; Masten et al., 1994; Newcomb et al., 1981; Swearingen & Cohen, 1985). For transparency, the encoding of each specific denomination (i.e., in a given study) with its corresponding stressor category was registered in Online Resource 1.

Second, for each category of stressors, the goal was to encode the two dimensions of intensity and occurrence, which make up salient stressors (cf. previous section). However, not all studies reported these two dimensions together, and a mixed coding scheme was therefore needed. It was decided that intense and commonly occurring stressors (or, most intense and most prevalent stressors when numerous stressors were reported) would be counted as "occurrences" across studies, while also encoding, in the form of bold or underlined fonts (cf. note in Table 2), those stressors that appeared at least once among the top three intense stressors (i.e., among studies reporting this dimension). Thus, stressors with most occurrences and with intensity fonts can be described as salient adolescent stressors. Note that when both dimensions of intensity and occurrences were reported, the decision was to count as occurrences those stressors that were most intense but relatively common (i.e., ≥5% prevalence), to filter out very intense but non-representative stressors. Also, 3 studies did not report either of these dimensions (i.e., occurrence or intensity) but, for exhaustiveness, their reported stressors were registered on the dimension of occurrence (Byrne et al., 2007; Compas et al., 1987; de Anda et al., 2000).

Third, the studies differed with regards to their methods for pooling adolescent stressors (i.e., expert-based vs. adolescent-based approaches; see Table 1 and section Literature Search Strategy). Although both sources of information can be seen as complementary (i.e., adolescent sources filling in stressors overlooked by experts, and conversely), it is unclear whether these two sources are commensurate enough to be combined. A coding strategy was therefore needed to mark this difference in methods as well. To do so, the coding scheme differentiated the two sources in the registration of categories of stressors, first by providing counts of occurrences based on both sources (plain font) and on the adolescent source only (italics; Table 2); and, second, by registering intense stressors according to expert (bold font) or adolescent sources (underlined font; Table 2). By using this scheme, the review data offer insights on those stressors for which adolescent- and expertbased approaches converge, and those that do not.

In sum, the encoding scheme enabled synthetizing the data while accounting for both qualitative (i.e., life domains, valence) and quantitative theoretical dimensions of stressors (i.e., occurrence, intensity). Although the dimension of frequency is not reported in the final systematic review (only two studies having reported this dimension; de Anda et al., 2000; Heubeck & O'Sullivan, 1998), mean ratings of



Table 1 Selected stud	Selected studies on adolescents stressors			
Study	Sources of reported stressors	Rating sample	Strategy for pooling adolescent-reported stressors	Rating dimension
Yamamoto (1979)	Literature review and interviews with teachers	N = 367 US students from grades 4 to 6	Not applicable	Occurrence (prevalence in the sample), intensity (i.e., 20 stressors rated on a 7-point scale ranging from I = least upsetting to 7 = most upsetting)
Dobson (1980)	Literature review and interviews with adolescents	N = 223 UK students in grade 12	Not reported	Intensity (i.e., stressors rated at least 1 on a 4-point scale of bother ranging from $0 = no$ stress at all to $3 = extreme$ stress)
Newcomb et al. (1981)	Preexisting scales and authors' expertise	N = 1,018 US students in grades 9 through 11	Not applicable	Valence (negative vs. positive), occurrence (i.e., 10 most prevalent positive and negative life events)
Mitman and Packer (1982)	Open-ended responses and interviews with adolescents and educators	N = 208 US students in grade 7	Not reported	Intensity (i.e., 10 highest-ranked concerns; no data on scoring)
Alban Metcalfe et al. (1982)	Semi-structured group interviews (N = 138) and pilot-testing for clarity (N = 60)	N = 661 US students aged 13	Stressors retained when reported by adolescents in two or more interviews; categorization strategy not reported	Intensity (i.e., mean score 1 or above on a 4-point scale not reported)
Lewis et al. (1984)	Group interviews with adolescents	N = 2.480 US students in grades 5 and 6	Stressors reported by adolescents and retained when agreed upon by all; categorization strategy not reported	Intensity (i.e., mean score rated on 5-point scale of "badness")
Swearingen and Cohen (1985)	Preexisting scales, working professionals' expertise	N= 233 US students aged 13	Not applicable	Valence (negative vs. positive), intensity (i.e., 10 most intense positive and negative life events with at least 5% prevalence, expert rated)
Compas et al. (1987)	Up to 10 self-reported major has sles/uplifts and life events ($N=658~\mathrm{US}$ youths ages 12 to 20 years)	Rating not reported	Stressors reported by adolescents; redundancies and stressors reflecting distress were eliminated; categorization strategy not reported	Rating not reported
Kanner et al. (1987)	Semi-structured individual interviews (N = 60)	N = 232 US students in grade 6	Not reported	Valence (negative vs. positive), intensity (i.e., top 10 hassles and uplifts on a 100-point scale of "potency")
Ham and Larson (1990)	Authors' expertise and group interviews with adolescents	N = 243 US students aged 10 to 16 years	Not reported	Valence and intensity (i.e., stressors rated on a 7-point scale of "affective response", ranging from $1 = very \ happy \ to \ 7 = very \ upset)$
Berden et al. (1990)	Preexisting scale and authors' expertise	N = 1,397 Dutch youth aged 4 to 16 years	Not applicable	Occurrence (i.e., most prevalent stressors, among stressors with $\geq 5\%$ prevalence)
Bagley (1992)	Preexisting scale and author's expertise	N = 369 Canadian students aged 14 to 16	Not applicable	Occurrence (i.e., life events producing $\geq 2 = \text{some}$ stress), intensity (i.e., stressors rated on a 4-point scale, ranging from $I = \text{not}$ relevant to $4 = \text{extreme}$ stress)
Masten et al. (1994)	Preexisting scales, APA 1980 Diagnostic and Statistical Manual, self-reported events $(N=205)$	N = 176 US students in grades 3 through 6	Not reported	Valence (negative vs. positive), occurrence (i.e., top 10 most prevalent stressors, %)
Cheng (1997)	Up to 15 self-reported life events ($N = 618$)	N = 618 Hong Kong students in grades 7 through 12	Stressors reported by adolescents; stressors reflecting distress were eliminated; categorization strategy not reported	Occurrence (i.e., stressors prevalent among > 5% students)
Heubeck and O'Sullivan (1998)	Group interviews with adolescents (for daily hassles scale)	N = 210 Australian students aged 11 to 13 years	Stressors reported by more than 10% of adolescents were clustered; stressors reflecting distress were eliminated; categorization strategy not reported	Frequency (i.e., stressors rated at least 1 on a 4-point scale ranging from $0 = never$ to $3 = often$), intensity (i.e., stressors rated at least 1 on a 4-point scale of bother ranging from $0 = not$ at all to $3 = a \ lot$)
Heubeck and O'Sullivan (1998)	Preexisting scales (for life events scale)	N = 210 Australian students aged 11 to 13 years	Not applicable	Occurrence (i.e., prevalence of life events among those with at least 5% prevalence)
de Anda et al. (2000)	Preexisting scale	N=333 US students in grades 10 through 11 aged 15 to 18 years	Not applicable	Frequency (i.e., stressors rated on a 4-point scale of frequency ranging from $l = \text{not very often}$) very often)



idble i (commuca)				
Study	Sources of reported stressors	Rating sample	Strategy for pooling adolescent-reported stressors	Rating dimension
Byme et al. (2007)	Semi-structured group interviews with adolescents and tutors	N=1,039 Australian students in grades 7 through 12 aged 13 to 18 years	Preexisting stressors (scale) or new stressors reported Intensity scale not reported (reported ratings based on by adolescents were retained; categorization strategy sum scores, not stressors) not reported	Intensity scale not reported (reported ratings based on sum scores, not stressors)

Lines in italics identify studies for which the rated stressors were established based on experts' knowledge (i.e., authors' expertise, literature review, preexisting scales), whereas other lines dentify studies for which the rated stressors were established based on adolescents' knowledge (i.e., individual or collective interviews with adolescents) stressors on this dimension—as well as on other dimensions—are reported in Appendix A (Tables 5 and 6).

Results

The systematic review resulted in the identification of 35 negative and 17 positive categories of adolescent stressors (Table 2). Across studies, each category of stressors occurred 5 times on median (Mean = 6.3, SD = 4.8), so that categories occurring 5 times or more can be considered as most common (relative to the sampled studies). Moreover, 18 categories of stressors (or 35% of categories) were identified as most intense (i.e., appearing among the top 3 most intense in at least one study). These descriptive statistics thus allow identifying salient stressors that are most common (\geq 5 occurrences) *and* intense (underlined or bold character in Table 2), as well as stressors that are most common *or* intense across life domains of adolescence.

Adolescent Negative Stressors

Aligning with previous reviews of adolescent stressors (Burnett & Fanshawe, 1997; Compas, 1987; Núñez-Regueiro et al., 2021; Wheaton, 1994), results show that the most salient categories of negative stressors cover all the domains of life, notably-by order of importance-the family (i.e., issues with parents, health issues of a close one, parental separation/conflict), the school (i.e., school pressure, academic difficulties, poor student-teacher relationships), the self (i.e., health issues, concerns about the future) and peers (i.e., bullied or teased by peers, romantic issues; Table 2). Other stressors are also quite commonly reported across studies but do not appear as most intense (e.g., with ≥ 10 occurrences: financial strain and parental work difficulties, feeling left out or rejected by peers, school trouble) or, conversely, appear most intense but are not commonly reported (e.g., loss or lack of material possession, social pressure from peers, lack of school motivation; Table 2).

Finally, some stressors are also identified that, notwithstanding their importance in central research areas (e.g., youth delinquency and trauma, family life during adolescence), appear to be neither common nor intense, at least within the reviewed studies (e.g., confronted with antisocial behavior, victim of violence, issues with siblings, family arguments, household reconfigurations; Table 2).

Adolescent Positive Stressors

By contrast with negative stressors, adolescent positive stressors have received limited attention in the literature, and therefore their occurrence and intensity are more difficult to establish. Nonetheless, some general observations



studies)
18 s
N = N
eview (
stematic re
sy
the
from
tive stressors extracted
stressors
negative
and
positive
olescent [
adol
of
ategories
Cate
Table 2

Self		
	^a Health issues self: physical ailments or harm, hospitalization, wearing glasses or braces, lack	^a Enjoying leisure time: music, sports, cultural events, party, holiday (7 occ.; Z
	of sleep (16 occ.; 7 occ.)	<u>occ.)</u>
	^a Concerns about the future: career and education perspectives, lack of career/study plans or advice	^a Personal accomplishment: award, achievement or compliment (7 occ.; 6
	(10 occ.; 6 occ.)	<i>occ.</i>)
	Feeling lonely, misunderstood or bored (7 occ.; 3 occ.)	"Social acquisition: joining a club or extracurricular activity, acquiring leadership (6 occ.; 3 occ.)
	Appearance problems with self: frustrated with clothes, physical appearance or puberty (6 occ.; 5 occ.)	^a Finding oneself: epiphany, novel experience, making plans for the future (5 occ.; 3 occ.)
	Issues in extracurricular activity: sports defeat, not getting into a group or activity, school/leisure conflict (6 occ.; 4 occ.)	Material acquisition: gift, purchase, money to spend (4 occ.; 2 occ.)
	Struggles becoming an adult: new responsibilities, lack of autonomy, privacy or time, being treated like a child (6 occ.; 4 occ.) Psychological problems with self: shyness, self-consciousness, low self-concept, lack of confidence (5 occ.; 0 occ.)	
	Loss or lack of material possession (4 occ.; 4 occ.)	
	Confronted with antisocial behavior: delinquency, abusing alcohol/drugs, lies (3 occ.; 0 occ.)	
	Victim of violence: assault, abuse, robbery (2 occ.; 0 occ.)	
	Other personal problems not described (2 occ.; 2 occ.)	
Family	^a Issues with parents: conflicts with lifestyle/friends choice or house rules, being punished or	Positive event of close one: relative getting married, parent starting a new job (3
	misuracismon by parents (21 occ.)	
	Health issues close one; serious liness, death (1.3 occ., 4 occ.) Einancial etrain and narantal work difficulties (1.2 occ. 6 occ.)	Spending good time with family: parents, siblings, relatives (2 occ.; 2 occ.) Rirth in the family (2 occ., 0 occ.)
	an and control parties of the control of the contro	A 4-16 :- 4-2 6: 1:
	Farential separation of conflicts (12 occ., 4 occ.) Departal school presenter arguments or disagnatintments over schoolwork (7 occ. 7 occ.)	Adults in the family of parents reconcling (2 occ.; 1 occ.) Reconciling with parents: armina less formivina (2 occ. 1 occ.)
	Therefore serious pressures anguinence of anappointments over serious (1 occ., 1 occ.). (Therefore femilia icenses morning to near home robbers (6 occ. 3 occ.).	Deposited softefaction with sobodium (1 000.)
	Outer faintly issues: moving to new nome, rootely (o oct., 5 oct.) Parental lack of availability (5 occ. 3 occ.)	i alcintal satustaction with schoolworn (1 occ., 1 occ.)
	Issues with sibling: conflicts, sibling moving out (4 occ.; 2 occ.)	
	Family arguments (3 occ.; 3 occ.)	
	Household reconfiguration: stepparent or stepbrother moving in, other family member moving in (2	
	000;, 1 000.)	
Peers	^a Bullied or teased by peers (12 occ.; <i>11 occ.</i>)	Making new friend (5 occ.; 3 occ.)
	Left out or rejected by peers (10 occ.; 6 occ.)	Romance: falling in love, new partner (4 occ.; 2 occ.)
	^a Romantic issues: break up, conflict with or lack of partner (9 occ.; 6 occ.)	Friendship: spending time or playing with friends (3 occ.; 3 occ.)
	Friendship issues: loss of or conflict with friend (8 occ.; 6 occ.)	
	Social pressure from peers: to align with peer normative values or behaviors (3 occ.; 3 occ.)	
	Friend has problems (2 occ.; 2 occ.)	



Table 2 (continued)	

Life domain	Life domain Negative stressors	Positive stressors
School	^a School pressure: taking exams, workload, attendance, oral presentation, meeting deadlines (School achievement: good grades, passing of exam, school award (Socc.; 4 (19 occ.; 14 occ.)	^a School achievement: good grades, passing of exam, school award (5 occ.; $\frac{4}{occ.}$)
	^a Academic difficulties: poor grades, work difficulty, learning difficulties, failure in exam (18 Good relationship with teacher (1 occ.; 1 occ.)	ood relationship with teacher (1 occ.; I occ.)
	^a Poor student-teacher relationship: teacher too strict or humiliating, not getting along with teacher Special event at school (1 occ.; 1 occ.) (12 occ.; 11 occ.)	pecial event at school (1 occ.; I occ.)
	School trouble: punished for breaking school rules, forgetting homework or not meeting deadlines (10 occ; 7 occ.)	
	Lack of information or clarity in grading system or learning expectations (5 occ.; 5 occ.)	
	Changing schools (5 occ.; 2 occ.)	
	Lack of school motivation: difficulty concentrating, courses uninteresting (4 occ.; 4 occ.)	
	Noisy or annoying peers in the classroom (2 occ.; 2 occ.)	

For each category of stressors, the first count in plain font covers all studies (expert- and adolescent-based stressors), whereas the second in italics covers studies focusing on adolescent-based

stressors (see main text). Categories appearing at least once among the three most intense stressors are in bold font (expert-based stressors) and/or underlined (adolescent-based stressors)

frequent across studies (i.e., ≥5 occurrences) 'Salient categories of stressors identified as both intense (bold and/or underlined) and

occ count of occurrences identified in the reviewed studies

can be made. Using the same definitional criteria as before, the most salient positive stressors concern leisure time (e.g., music, sports, cultural events, parties), personal accomplishments (e.g., extracurricular award, achievement, or compliment), social acquisitions (e.g., joining a club or activity, acquiring a leadership position), finding oneself (epiphany, novel experiences, making plans for the future) and school achievement (good grades, passing of an exam. school award). Also, other positive stressors are commonly reported (e.g., making new friends) or particularly intense in terms of experience (e.g., material acquisitions, romance, friendship; Table 2). Notwithstanding these insights, the current evidence appears too meager to conclude on statuses of saliency (or intensity, occurrence) of other positive stressors, notably in the spheres of the family (e.g., positive event of a close one, spending good time with the family) or of school (e.g., good relationship with teacher).

Discussion

The present systematic review has shown that adolescent stressors are multidimensional and can be identified quite unequivocally across studies. In fact, it was found that most common and/or intense negative stressors identified in the systematic review aligned very well with themes of the "storm and stress" hypothesis that has been used to describe the period of adolescence, such as rebellion and resistance to adult authority, mood disruptions and emotional sensitivity, and norm-breaking or antisocial behaviors (Arnett, 1999). More precisely, the identified stressors concerned conflicts with adults and authority (issues with parents, poor student-teacher relationship, school trouble), struggling to fit in (left out or rejected by peers, conflicts with friends, social pressure from peers), not finding oneself (feeling lonely, misunderstood or bored, problems with personal appearance and self-concept, struggles becoming an adult), struggling with love (romantic issues), and harassment by peers (bullied or teased by peers). Moreover, complementary themes emerged that have received less attention in the stress literature, such as concerns about one's success in social evaluative processes at school (e.g., identified stressors of school pressure, academic difficulties; Banks & Smyth, 2015; Låftman et al., 2013) or in the future (e.g., concerns about educational or career prospects; LeCompte & Dworkin, 1991). Finally, the systematic review enabled the identification of salient positive stressors that, in many respects, appear to echo the themes of negative stressors, notably in relation to personal wellbeing (enjoying leisure time, finding oneself, personal accomplishments or acquisitions), peers (friendships, romance) and school (school achievement). More research is warranted in this domain to obtain a more definitive



understanding of positive adolescent stressors. Also, not-withstanding the extensive coverage of the reviewed studies (i.e., more than 10,000 early to late adolescents from 6 different countries or nations), the methods used to extract stressors differed across studies (expert-based vs. adolescent-based, different categorization methods), as well as their scales for quantifying the dimensions of occurrence and intensity, which had to be adapted for the review. This might have introduced some biases in the quantification of saliency for each category of stressors. The above conclusions should therefore be explored more precisely in future research. The following content analysis of self-reported stressors, which explicitly measured these dimensions, can be regarded as a stepping-stone towards this type of explorative research.

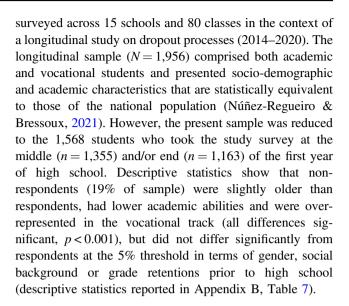
Study 2: A Content Analysis of Salient Adolescent Stressors

The present study analyzes salient categories of adolescent stressors, based on written descriptions provided by a sample of high school students in France (N = 1,568). The first goal is to identify typical stressors reported by these adolescents in a replicable and objective manner using semi-automated, quantitative content analysis (Krippendorff, 2004; Silge & Robinson, 2017). The second goal is to describe these typical stressors along the two dimensions of salience (i.e., intensity and occurrence), while also shedding light on complementary dimensions (i.e., valence, life domains, frequency). Based on previous reviews (Burnett & Fanshawe, 1997; Compas, 1987; Núñez-Regueiro et al., 2021; Wheaton, 1994) and the findings from the first study, it is expected that adolescents will report stressors across multiple domains of life (Hypothesis 1—H1), and that many of the most salient categories of stressors identified in Study 1 (i.e., negative stressors: health issues, concerns about the future, issues with parents, health issues of a close one, parental separation or conflicts, bullied or teased by peers, romantic issues, school pressure, academic difficulties, poor student-teacher relationship; positive stressors: enjoying leisure time, personal accomplishments, social acquisitions, finding oneself, school achievement) will also emerge as salient stressors in the present sample (Hypothesis 2—H2).

Method

Participants

Participants were French students in their first year of high school (N = 1,568 adolescents, Mean age = 15.5 years, 41.5% female adolescents, 54.9% in academic tracks),



Procedure

On a voluntary basis, adolescents completed at school an online questionnaire measuring psychological constructs and socio-demographic or academic characteristics (111 items in total). At the end of the questionnaire, an openended section asked participants to describe in their own words four major events that occurred in the prior 2 months, and to rate them along dimensions of intensity (1 = mild; 2 = rather mild; 3 = rather strong; 4 = strong; 5 = very strong), valence (1 = positive; 2 = negative), frequency (1 = once; 2 = sometimes; 3 = often; 4 = very often; 5 = all the time), and domain of life (1 = your person; 2 = your family; 3 = your friends; 4 = your high school; 5 = your society). In total, participants reported 3,590 events (i.e., 1,754 negative vs. 1,836 positive stressors) for which data on the dimensions was available.

Semi-Automated Quantitative Content Analysis

A semi-automated quantitative content analysis was conducted to reduce the self-reported stressors into coherent units of analysis. Quantitative content analysis can be defined as the numerical analysis of qualitative data using systematic procedures for decomposing the qualitative data (Kuckartz, 2014). The systematic procedures consisted here in reducing the sample of 3,590 texts reported by adolescents into recurring meaningful units of analysis or "tokens", following semi-automated text analysis (Silge & Robinson, 2017). To facilitate the identification of tokens, non-informative words (articles, prepositions, etc.) were automatically removed using the package *quanteda* (Benoit et al., 2018) via R software (R Core Team, 2016). Next, words that were semantically equivalent in the present context were manually recoded to a single expression (e.g.,



nouns "father" or "mother" were recoded as "parent"; adjectives "great", "awesome" were recoded as "good"), as well as words that were equivalent once the plural or gender concordance was removed (e.g., "friends" were recoded as "friend"). The final step consisted in automatically identifying tokens defined by recurring combinations of words or "collocations", also using quanteda. The two latter steps (i.e., manual recoding and identification of collocations) were conducted iteratively until redundancies disappeared in single words or collocations. Using quanteda, the 100 most frequently occurring tokens—either single words or collocations—were extracted, both for those reported as "positive" (100 tokens) and "negative" (100 tokens) in terms of valence. This resulted in a final set of unique tokens classified by their number of occurrences in the sample of texts (for an overview of final tokens, see Appendix B, Tables 8 and 9).

After the semi-automated text analysis, the identified tokens were described by computing their means and standard deviations on the dimensions of frequency and intensity reported by adolescents (cf. Procedure). To enhance the comparison with previous research (cf. Study 1), the tokens were grouped by using the categories from the systematic review or, in a minority of cases, into subcategories (e.g., tokens referring to various sports were grouped into the category of "Sport activity", instead of the previously identified general category of "Enjoying leisure time"). Finally, statistics for each category were computed by summing up the occurrences of its underlying tokens, and by computing weighted means and standard deviations of frequency and intensity (weights were based on the occurrences of each underlying token). A synthetic measure of "salience" was computed by multiplying categories' occurrences and intensity after reduction to a common scale (i.e., SD = 1).

Results

The text analysis and grouping of tokens resulted in 20 categories for negative stressors and 24 categories for positive stressors, which cumulated in 1,093 and 962 occurrences, respectively (cf. Tables 3 and 4). Some tokens consisted in non-words or words that could not be associated with specific categories of stressors out of context (e.g., "parent", "pain", "nothing", "problem"; 7.2% of occurrences overall), which were therefore not classified. Other problematic tokens concerned negative categories appearing among positive events (e.g., "health issues", "family conflict, divorce", "brawl"; 1.6% of occurrences), perhaps due to the omission of relevant contextual words that were not tokenized within collocations, such as words denoting a positive remission from or adjustment to

Table 3 Categories of negative stressors reported by high school students (N = 1,568)

students (1v = 1,500)				
Category	Salience	Occurrences	Intensity	Frequency
Health issues self	3.21	304	3.1 (1.5)	3.0 (1.6)
Family arguments	1.76	172	3.0 (1.6)	3.0 (1.6)
Health issues close	1.45	121	3.5 (1.4)	2.1 (1.3)
one				
Friendship issues ^a	0.96	85	3.3 (1.4)	2.2 (1.5)
Romantic issues	0.82	71	3.4 (1.4)	2.6 (1.4)
Other family issues ^a	0.77	76	3.0 (1.6)	2.9 (1.6)
Feeling stressed out	0.74	63	3.4 (1.4)	3.4 (1.3)
Unclassified	0.50	57	2.6 (1.3)	3.2 (1.4)
Parental separation or conflicts	0.41	35	3.4 (1.5)	2.6 (2.1)
Terrorist attack (Charlie Hebdo)	0.39	29	3.9 (1.1)	1.5 (0.9)
Academic difficulties	0.29	25	3.4 (1.2)	2.9 (1.6)
Issues with sibling	0.15	12	3.8 (1.9)	2.3 (1.8)
School pressure	0.14	13	3.2 (1.1)	3.4 (1.9)
School trouble ^a	0.10	9	3.2 (1.2)	2.3 (1.2)
Poor student- teacher relationship	0.08	7	3.4 (0.7)	3.7 (1.0)
Appearance problems with self ^a	0.07	5	4.0 (1.5)	4.1 (2.1)
Loss or lack of material possession ^a	0.04	3	4.0 (1.4)	3.0 (1.4)
Issues in extracurricular activity ^a	0.03	2	4.0 (1.4)	1.0 (NA)
Confronted with antisocial behavior	0.02	2	3.5 (2.1)	3.5 (2.1)
Victim of violence	0.02	2	2.5 (2.1)	1.0 (NA)

Categories in bold font correspond to salient stressors identified in Study 1. Tokens for each category of stressors (i.e., original single words or collocations) are reported in Appendix B (Table 8). Estimates (means and standard deviations) of intensity and frequency ratings are weighted based on the occurrences of each token, whereas occurrences are sum counts of occurrences of tokens within a category. Salience is computed by multiplying reduced scores of intensity and occurrences *NA* not available

^aCategories also identified as most common or most intense in Study 1

negative stressors. Also, following stress researchers (Grant et al., 2004; Kohn & Milrose, 1993; Masten et al., 1994), categories denoting psychological health ("feeling content", "feeling stressed out"; 3.9% of occurrences) were viewed as revealing distress or eustress, as opposed to actual stressors. After removal of the above problematic or "erroneous" categories, the remaining categories (87.2% of occurrences) provide a reliable pool to identify meaningful or "true" categories of adolescent stressors.

Aligning with H1, results show that adolescents reported negative and positive stressors from all the domains of life



(i.e., self, family, peers, school; Tables 3 and 4). Incidentally, many students also reported a negative stressor from the domain of society at large (not covered in previous studies), namely the Charlie Hebdo attack (i.e., i.e., shooting that took place in Paris in 2015) (29 occurrences; Table 3). Aligning with H2, the meaningful categories of stressors reported by adolescents correspond, to a large extent, to the most salient categories of stressors identified in the systematic review (i.e., 11 out of 15 categories, identified by bold fonts in Tables 3 and 4), notably health issues of the self, health issues of a close one, romantic issues, parental separation or conflicts, academic difficulties, school pressure, poor student-teacher relationship, enjoying leisure time (i.e., subcategories "birthdays, parties, night out", "sport activity", "holidays, travels, outing", "cultural activity", "sports or cultural event"), finding oneself, school achievement, and personal accomplishment. In particular, many of the most salient stressors identified in Study 1 (i.e., 7 out 15) appear among the 50% most salient categories in the present sample, such as health issues of the self or of a close one, romantic issues, parental separation or conflicts, and academic difficulties for negative stressors (Table 3), and enjoying leisure time and finding oneself for positive stressors (Table 4). Also indirectly supporting H2, other highest ranked salient categories in the present sample concerned stressors which were previously identified in the systematic review as highly occurring or highly intense (i.e., the two dimensions of salience; 5 categories), such as friendship issues, other family issues (for negative stressors), romance, making new friends and friendship (for positive stressors). Previously identified positive stressors relative to the family were also found to be most salient in the present sample (i.e., birth in the family, spending good time with the family). Other salient stressors, not identified as such in the systematic review, concerned family arguments, the Charlie Hebdo attack, and receiving help at school (i.e., "help", "help_teacher"; Appendix B, Table 9). One salient stressor appeared ambiguous with regards to valence (e.g., "moving to a new home" appearing both among positive and negative stressors; Appendix B, Tables 8 and 9).

Finally, results from the content analysis also shed light on those stressors experienced "often" to "all the time" by adolescents (i.e., rated 3 or more on frequency, on average). More precisely, the most frequently experienced positive or negative stressors concerned experiences at school (poor student-teacher relationship, school pressure, school achievement), experiences at home (family arguments, having a pet), personal welfare (appearance problems with self, confronted with antisocial behavior, loss or lack of material possession, enjoying free time) and peers (romance, friendship, making new friends).



Table 4 Categories of positive stressors reported by high school students (N = 1,568)

students (1 v = 1,500)				
Category	Salience	Occurrences	Intensity	Frequency
Romance ^a	3.77	273	3.1 (1.6)	3.0 (1.6)
Birthdays, parties, night out ^b	1.50	96	3.5 (1.3)	2.3 (1.4)
Sport activity ^b	1.37	83	3.7 (1.2)	3.4 (1.4)
Unclassified	1.35	91	3.3 (1.5)	3.0 (1.6)
Moving to new home	0.78	58	3.0 (1.6)	2.8 (1.7)
Making new frienda	0.69	48	3.2 (1.5)	3.0 (1.5)
Birth in the family	0.63	44	3.2 (1.5)	2.4 (1.7)
Holidays, travels, outing ^b	0.62	45	3.1 (1.6)	2.5 (1.4)
Friendship ^a	0.54	36	3.3 (1.6)	3.3 (1.2)
Spending good time with family	0.41	26	3.5 (1.3)	2.8 (1.5)
Feeling content	0.31	18	3.9 (1.2)	3.2 (1.7)
Health issues	0.29	22	2.9 (1.3)	2.3 (1.1)
Receiving help at school	0.26	19	3.1 (1.6)	3.2 (1.5)
Cultural activity ^b	0.23	12	4.2 (1.2)	2.9 (2.1)
Sports or cultural event ^b	0.22	11	4.5 (0.9)	2.5 (0.9)
Finding oneself	0.21	13	3.6 (1.3)	1.8 (1.0)
Enjoying simple things	0.20	15	2.9 (1.3)	4.0 (1.1)
School achievement	0.17	11	3.5 (1.3)	3.0 (1.6)
High school (courses, boarding school)	0.15	10	3.5 (1.0)	3.0 (1.6)
Personal accomplishment	0.12	9	3.0 (1.3)	2.6 (2.1)
Family conflict, parental separation	0.11	8	3.0 (1.5)	2.0 (1.1)
Shopping (material acquisition) ^a	0.11	7	3.4 (1.3)	2.0 (1.0)
Having a pet	0.08	4	4.5 (0.7)	3.0 (2.0)
Brawl	0.03	3	2.0 (NA)	2.5 (0.7)

Categories in bold font correspond to salient stressors identified in Study 1. Tokens for each category of stressors (i.e., original single words or collocations) are reported in Appendix B (Table 9). Estimates (means and standard deviations) of intensity and frequency ratings are weighted based on the occurrences of each token, whereas occurrences are sum counts of occurrences of tokens within a category. Salience is computed by multiplying reduced scores of intensity and occurrences *NA* not available

^aCategories also identified as most common or most intense in Study 1 ^bSub-categories corresponding to the category "Enjoying leisure time" in Study 1

Discussion

The present content analysis combined semi-automated text analysis and dimensional ratings to retrieve and characterize the categories of stressors that were typically reported by adolescents (i.e., dimension of occurrence, estimated by frequencies across adolescent writings) as well as experienced as intense (i.e., dimension of intensity, rated by adolescents). Overall, the analytic strategy appeared efficient for 87% of self-reports (vs. 13% unclassified self-reports) and offered coherent results. Aligning with

previous studies (Burnett & Fanshawe, 1997; Compas, 1987; Núñez-Regueiro et al., 2021; Wheaton, 1994) and Study 1, the findings validated the hypotheses that adolescents reported stressors from multiple domains of life (H1) and that most salient stressors identified in the literature i.e., according to the systematic review of Study 1-also appeared as salient stressors in the present sample of high school students (H2). More specifically, this was true for categories of positive or negative stressors concerning the self (negative: health issues of the self; positive: enjoying leisure time, finding oneself, personal accomplishment), the family (negative: health issues of a close one, parental separation or conflicts), peers (negative: romantic issues; positive: romance) and school (negative: academic difficulties, school trouble, poor student-teacher relationship; positive: school achievement). Similarly, many of the most salient stressors in the present sample corresponded to frequently occurring or highly intense stressors in Study 1 (negative stressors: friendship issues, other family issues; positive stressors: making new friends, friendship, birth in the family, spending good time with the family). New salient stressors were also identified for negative stressors (family arguments, terrorist attack) and positive stressors (receiving help at school). Notwithstanding their coherence with the literature, these results need to be confirmed in replication studies using a similar methodology (content analysis and dimensional ratings), notably to test the robustness of the identification strategy and the relative salience of each category of stressors in other national contexts than France.

General Discussion

Stressful life events and conditions model significantly the physical, psychological and social changes that individuals experience during adolescence. As such, adolescent stressors can provide a general framework for unifying theories across disciplines such as education, psychopathology and criminology. However, studies in the field have failed to provide a clear picture of adolescent stressors, due to a lack of consistency in analytical methods (e.g., in terms of scales, dimensional ratings) but also to a lack of focus on this descriptive goal, both in empirical studies and in literature reviews. Describing typical adolescent stressors can nevertheless contribute to identify those events or conditions that are most relevant to include in measurement methods developed for adolescents, as well as those that explain developmental processes (e.g., youth profiles of social attachment or school dropout, offending behavior). In light of this research need, the present studies sought to inform on the nature of stressors that adolescents generally experience in their daily lives. This required elaborating an analytical framework to characterize stressors according to multiple dimensions and gathering evidence from two kinds of data, that is, cumulative data from previous studies (Study 1) and adolescent-reported textual data (Study 2).

Findings on Salient Stressors of Adolescence

This research enabled the identification of salient adolescent stressors relevant to the domains of the self, the family, peers and school, which are commonly encountered by adolescents and which are experienced as intense as well. The systematic review of Study 1 and the content analysis of Study 2 resulted in the identification of 12 salient negative stressors, 9 of which converged across studies. More specifically, these stressors related to challenges with regards to personal or significant other's welfare (i.e., health issues of the self, health issues of a close one, parental separation or conflicts), social relationships (i.e., issues with parents, family issues or arguments, friendship issues, romantic issues, bullied or teased by peers, poor studentteacher relationships), and integrating society as a valued individual (i.e., concerns about the future, school pressure, academic difficulties).

Positive stressors have received less attention in the literature and were more difficult to establish in the systematic review of Study 1. Combining the evidence with the content analysis of Study 2 suggests, nevertheless, the existence of at least 11 salient positive stressors (7 of which converged across studies) that denoted opportunities for personal growth (e.g., enjoying leisure time, finding oneself, personal accomplishments, social acquisitions), academic motivation (school achievement, receiving help at school), social relationships with peers (e.g., romance, friendship, making new friends) and family identity (e.g., birth in the family, spending good time with the family). These demonstrate that, over and above negative experiences of "storm and stress" (Arnett, 1999), adolescence also provides positive experiences of "communion and growth" that may play a compensatory role to obtain more stable patterns of behavior in the long run, so as to reach a formative equilibrium of negative and positive life experiences upon entering adulthood.

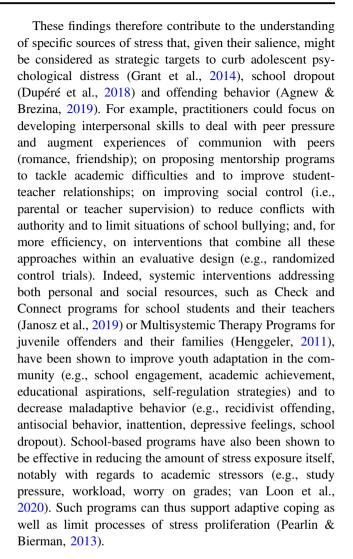
To date, these results provide a comprehensive and theoretically coherent description of specific adolescent stressors. They bridge the gap between previous reviews on adolescent stressors measures, which focused on psychometric qualities (Burnett & Fanshawe, 1997; Compas, 1987; Grant et al., 2004; Matheny et al., 1993; Newcomb et al., 1981; Núñez-Regueiro et al., 2021; Turner & Wheaton, 1997), and preliminary findings that offered general views on the life domains covered by stressors scales (Burnett & Fanshawe, 1997).



Implications for Research and Practice

By establishing which stressors appear most salient during adolescence, the present results offer clear indications on which stressors might be relevant for methodologists seeking to develop more refined stressors scales. At present, measurement methods have privileged an exhaustive approach focused on measuring all potential sources of stress, which is very costly in terms of participant investment (e.g., answering 100-item checklists of stressors, taking hour-long interviews), thus increasing the risk for measurement error (Núñez-Regueiro et al., 2021). Instead, more efficient stressors scales can be envisaged (e.g., with 30 items or less) by focusing on stressors that have been shown to be most salient in the present studies and, possibly, in future research consolidating these findings.

This research can also open new avenues on the comprehension and treatment of adolescent stress processes. The fact that the content analysis of new qualitative data (Study 2, N = 1,568 adolescents) obtained very similar results to the review of past quantitative and qualitative data (Study 1, N = 18 studies) is a strong indication that these salient stressors are robust and can probably be identified in other empirical samples as well. Researchers and practitioners might build on this hypothesis by using the identified categories of stressors as descriptive lenses to analyze, understand and act upon stress processes affecting youth and adolescents in other contexts than the ones covered here (i.e., Australia, Canada, Hong Kong, France, Netherlands, United Kingdom, United States of America). In particular, spin-off projects can be envisaged to establish links between the occurrence of specific categories of stressors and the emergence of specific adolescent profiles of school dropout (Lessard et al., 2008) or social attachment (Seiffge-Krenke, 2006). Likewise, the fact that many salient stressors have been established as most conducive to social deviance (e.g., bullied or teased by peers, poor student-teacher relationships, academic difficulties, issues with parents, family issues or arguments; Agnew & Brezina, 2019) might explain the high incidence of deviant behavior associated with adolescent-limited offending, notably during the period of "maturity gap" as they transition to adult privileges and responsibilities (Moffitt, 2007). More precisely, adolescent-limited social deviance might result from coping with these negative stressors, as these have a strong social nature denoting inadequacy with regards to peers, parents, or society at large. As these stressors also depend on transient social roles (e.g., new forms of bonding or conflicts that contribute to identity-building towards adulthood), it is likely that the social deviance they facilitate resorbs upon stabilizing into more definitive adult roles, as has been observed for this kind of developmental profile (Moffitt, 2007).



Limitations and Future Directions

Of course, the above implications need to be understood in consideration of the limitations of the present studies, notably concerning the data and the analytic strategy. Concerning the data, the systematic review of Study 1 built on studies which were not designed to describe adolescent stressors, but which were used here as convenience data. As a result, the methodology used in the production of the data in these studies was often missing (e.g., no precise description of the method used to obtain exemplary stressors from interviews with adolescents) and based on noncommensurate measures (e.g., multiple dimensional ratings across studies). Future studies should therefore be designed to obtain complementary data using more explicit and systematic procedures for the extraction and quantification of self-reported stressors, as proposed in Study 2. Moreover, notwithstanding its analytical strengths, Study 2 used data that was limited in terms of external validity, being drawn from a sample of French adolescents showing very similar



characteristics to the national population. Stronger results might be obtained in future studies by replicating Study 2 in other national contexts. That being said, these two limitations appear to be minor given the robustness of findings on salient stressors, as many of them appeared to converge across Study 1 and Study 2.

Concerning the limitations of the analytic strategy, the categories of stressors used in Studies 1 and 2 were developed in a view to reflect the state of the art among the reviewed studies, but complementary categories might be needed to provide a more complete picture of adolescent stressors. Moreover, research is needed to assess whether these categories are equally relevant across adolescent age groups (i.e., early, middle and late adolescents), and whether they can also be used among other youth (e.g., children, young adults). It might be hypothesized that the salience of stressors evolves as a function of changes specific to the individual (e.g., psychological need for autonomy, availability of coping resources) and to the context (e.g., social or academic demands), as has been illustrated in relation to school transitions (Crockett et al., 1989) and the person-environment transactions they imply (Kiuru et al., 2020). This, again, supports the need to integrate developmental theories within a common framework, so as to account for all potential stressors identified across separate disciplines.

Conclusion

Despite playing a crucial role in developmental processes, few studies have provided information on the nature of stressors experienced by adolescents, and none has systematically reviewed the evidence using coherent analytical dimensions. By proposing integrative dimensions, and by combining review data from existing studies with self-reported data from a sample of adolescents, the present research offered a comprehensive description of typical adolescent stressors across life domains. Focusing on salient stressors defined by their high rates of occurrence and intensity, the present findings converged in the identification of 12 negative stressors (i.e., health issues of the self, health issues of a close one, parental separation or conflicts, issues with parents, family issues or arguments, friendship issues, romantic issues, bullied or teased by peers, poor student-teacher relationships, concerns about the future, school pressure, academic difficulties) and 11 positive stressors (i.e., enjoying leisure time, finding oneself, personal accomplishments, social acquisitions, school achievement, receiving help at school, romance, friendship, making new friends, birth in the family, spending good time with the family) that can inform

research and intervention programs within an interdisciplinary framework combining theories from developmental psychopathology, education and criminology. More precisely, understanding which stressors are most common and intense during adolescence can guide researchers and practitioners in the development of more efficient measurement tools for analytical or diagnostic purposes (e.g., shorter and more precise stressors scale), of more integrative and specific theoretical models to explain the emergence of youth profiles (attachment profiles, school dropout profiles) or the incidence of risky behavior during adolescence (e.g., social deviance), and of better targeted interventions programs aimed towards specific adolescent stressors. In this perspective, the present research enabled the identification of such stressors and revealed that, besides being a period of storm and stress, adolescence also provides experiences of communion and growth that have the potential to support identity formation towards adulthood. More research is nevertheless needed to consolidate these findings using more diversified samples and systematic analytical procedures to uncover potential etiological mechanisms involved in adolescent stress.

Acknowledgements Thanks are due to the headmasters, school counselors and teachers for their collaboration and help in the surveying process of Study 2.

Authors' Contributions F.N.R. participated in designing the review and content analysis (i.e., conceptualization, methodology, investigation), in collecting the data, and in writing the original draft of the manuscript; S.N.R. participated in designing the content analysis (i.e., conceptualization, methodology), in verifying and validating the review, and in reviewing and editing the draft. All authors read and approved the final manuscript.

Funding This research was supported partly by a doctoral grant to the first author (Appel à projets Grenoble Innovation Recherche "DESCOL").

Compliance with Ethical Standards

 $\begin{tabular}{ll} \textbf{Conflict of Interest} & \textbf{The authors declare no competing interests.} \end{tabular}$

Informed Consent Informed consent was obtained from all participants of the study.

Publisher's note Springer Nature remains neutral with regard to jurisdictional claims in published maps and institutional affiliations.

Appendix A — Notes on the Systematic Review

Tables 5 and 6



Table 5 Identified negative or general (non-rated on valence) adolescent stressors, by domain of life

Study, rating scale	Self	Family	Peers	School
Yamamoto (1979), intensity (77) and occurrence ratings (prevalence)	Going blind (6.9, 4.1%), caught in theft Losing parent (6.9, 20.2%), parental (6.6, 12.3%), suspected of lying (6.5, fights (6.7, 64.0%) 82.3%), having an operation (5.5, 30.5%), losing in game (3.2, 81.2%), going to dentist (2.7, 77.7%)	Losing parent (6.9, 20.2%), parental fights (6.7, 64.0%)	Picked last on a team (3.3, 49.6%)	Academic retainment (6.8, 10.9%), a poor report card (6.2, 46%), sent to principal (5.3, 46.8%), move to a new school (4.6, 42.8%), giving class report (2.6, 68.1%)
Dobson (1980), intensity rating (/3)	Uncertainty about immediate plans on leaving school (1.17), worry about ultimate future career (1.17), monotony of daily routine (1.17), lack of/ insufficient useful career advice and guidance (1.15), personal problems (1.10)	Consequences of letting down parents (1.23)		Examination pressures (1.98), difficulties understanding academic work (1.49), lack of concentration at home when studying (1.48), difficulties keeping up with academic work (1.37), examination syllabuses too demanding in some subjects (1.34), too much homework to do each evening (1.22), understanding the wording of examination questions (1.18), lack of concentration in school (1.17), poor motivation to work in some subjects (1.10), little knowledge of standards of work required by the teacher (1.04)
Newcomb et al. (1981), occurrence rating (prevalence)	Face broke up with pimples (33%), given medication by physician (21%)	Family accident or illness (27%), death in family (21%), parent changed jobs (19%), parents argued or fought (18%), brother or sister moved out (25%)	Broke up with boy/girlfriend (38%)	Got poor grades at school (26%), got in trouble at school (17%)
Mitman and Packer (1982), rank-order of intensity	Concern that personal possessions will be stolen (5)	I	Concern that older students may bully or beat you up (8), concern about dating (not having a girlfriend or boyfriend) (10)	Concern about being able to get work done on time (1), concern about having too much homework to do (2), concern that schoolwork will be difficult (3), concern about the difficulty of homework (4), concern about being able to understand what teachers say in class (6), concern about getting to class on time (7), concern about being bored in class (9)
Alban Metcalfe et al. (1982), intensity rating (/4)	Few suitable jobs for school leavers (2.04), personal problems (1.55), help with choice of career (1.19)	Parents made redundant (2.04), consequences of letting down parents (1.64), progress reports and exam reports to parents (1.58), parents overanxious about school work (1.32), conflicting attitudes to life of pupils and parents (1.20), conflicting attitudes to life of parents and school (1.06), cost of school uniform (1.01)	Losing friends on transfer to upper school (1.48), older children bully younger ones (1.19)	Understanding questions in examinations and tests (1.67), being ridiculed for poor work (1.62), beint treated like young children (1.57), teachers who are too strict (1.49), confidentiality of information given to teachers (1.36), homework deadlines too rigid (1.23), little knowledge of standards required by the teacher (1.22), system of grades for bad work (1.20),



Table 5 (continued)

lable 5 (commuca)				
Study, rating scale	Self	Family	Peers	School
Lewis et al. (1984), intensity rating (/5)	Being overweight or bigger than others your age (2.89), not being able to dress the way you want (2.80), having nothing to do (2.65), not being good enough at sport (2.46), feeling like your body is changing (2.11), being smaller than others your age (1.98)	Having parents separate (4.09), having your parents argue in front of you (3.56), not spending enough time with your mom or dad (3.49), fighting with your parents about house rules (3.18), moving from one place to another (2.95), not having enough money to spend (2.82)	Being pressured to try something new, like a cigarette, that you really don't want to try (3.72), feeling left out of group (2.77)	punishment for lateness (1.13), teachers who talk at pupils rather to them (1.05), too much uninteresting homework (1.02). Not having homework done on time (3.16), not getting along with your teacher (2.90), changing schools (2.88), pressured to get good grades (2.54), being late for school (2.22)
Swearingen and Cohen (1985), intensity (expert rating) and occurrence ratings (prevalence)	Seriously ill/injured (92.9, 10%), assaulted, robbed or victim of other violent crime (76.3, 7%), began drinking alcohol/taking drugs (56.8, 11%), not accepted into important extracurricular activity (45.5, 11%), started wearing braces or glasses (42.8, 13%)	Parents divorced or separated (92.3, 7%), mother/father seriously ill/injured (83.6, 13%), grandparent, aunt, uncle, or cousin died (58.3, 18%), family had serious financial troubles (57.3, 12%), parents argued much more with each other (56.6, 11%), new person joined household (e.g., grandparent, stepbrother) (55.4, 11%), parent lost a job (55.4, 5%), family moved to a new house (50.6, 7%), because of job change or other reason, mother/father spent much more time away from home (49.5, 16%), favorite pet died (48.7, 14%), brother/sister left household (44.2, 7%)	Close friend died (82.8, 7%), broke up with close friend (53.4, 20%), broke up with boyfriend/girlfriend (47.5, 33%)	Close friend died (82.8, 7%), broke up Flunked a grade (68.7, 16%), changed with close friend (53.4, 20%), broke up schools (50.5, 28%) with boyfriend/girlfriend (47.5, 33%)
Compas et al. (1987), no rating	Stopping smoking, sleeping late, minor physical ailments, entering the hospital, failure at sports	Moving away from parent's home, doing household chores, arguments with parents	Friend having emotional problem, problems with boyfriend	Work hassles, flunking a class
Kanner et al. (1987), intensity rating (100)	You didn't like the way you looked and wished you could be different (taller, stronger, better-looking) (69), you lost something (66), you didn't have enough privacy (a time and place to be alone) when you wanted it (66)	Your pet died (89), you were punished for something you didn't do (88), your mother or father were fighting (81), your mother or father was mad at you for getting a bad school report (80), you got punished when you did something wrong (79), your mother or father didn't have enough time to do something with you (68)	1	1
Ham and Larson (1990), intensity rating (77)	Lost something (6.00), was sick or injured (5.95), was alone when didn't	Important other sick/injured (6.01), parent wouldn't let me do what wanted	Got the cold shoulder from friends (5.86), someone let you down (5.86),	Got in trouble at school (5.24)

Study, rating scale Self want to be (5.50), couldn't sleep (5.33), visited a doctor or dentist (5.00) Berden et al. (1990), occurrence rating (prevalence) Bagley (1992), intensity Shyness in social situations (2.64), lack of self-confedence (2.63), problems of self-confedence (2.63), problems of self-confedence (2.63), problems of self-confedence (2.63), problems of self-confedence (2.64), lack of self-confedence (2.64), lack about my problems (2.41), realings of loneliness (2.40), adults who don't listen (2.19), adults who don't listen (2.19), adults who treat me like a child (2.15), worry about entering senior high school (2.02) Masten et al. (1994), I did not get into a group or activity I occurrence rating wanted to get into (music group, sports (prevalence)) Cheng (1997), occurrence Started wearing glasses or rating (prevalence) ^a braces (9.8%)				
	I	Family	Peers	School
	.33),	(5.81), had to do something didn't want (5.46), in trouble with mom/dad (5.42), family argument (4.67) Substantial decrease of the financial status (14.5%), hospitalization or serious disease of a parent for 2 wks or more (12.7%), increased absence of mother for 8 h or more per wk (9.4%), increase of conflicts between parents (9.1%), job-loss of father (4.8%)	people made fun of you (5.67), had a fight with a friend (5.10), more distant to girl/boyfriend (4.56)	
		Unable to really talk to my father (2.43), unable to really talk to my mother (2.33), parents who didn't understand what it's like to be a student (2.28), rows between parents (2.10), shortage of money (2.00)	Difficulties with boy/girl relationship (2.69), ignored by other students (2.56), teased by other students (2.49), poor relations with other students (2.29), rejected by a group I want to belong to (2.34)	Asked to read aloud or talk in class (2.74), picked out by teacher for poor work (2.24), examinations and tests (2.21), disciplined in school for doing things wrong (2.04)
	oup, sports	I had many arguments with my parent (s) (46.0%). I had many arguments with brother(s) and/or sister(s) (43.2%), my parent(s) and I had many arguments over my choice of friends and/or social activities (39.8%), the family financial situation was difficult (35.8%), one of my parents had problems at work (26.1%), there were many arguments between adults living in the house (20.5%)	I had many arguments with my parent I broke up with a girlfriend or boyfriend I did much worse than I expected in an important exam or course (41.5%), I with brother(s) and/or sister(s) with brother(s) and/or sister(s) arguments over my choice of friends arguments over my choice of friends and/or social activities (39.8%), the family financial situation was difficult (35.8%), one of my parents had problems at work (26.1%), there were many arguments between adults living in the house (20.5%)	I did much worse than I expected in an important exam or course (41.5%), I was threatened with suspension or was suspended from school at least once (28.4%)
		More arguments among family members (16.6%), conflict with sister/brother (14.3%), more arguments with parents (13.7%), grandparent/relative died (10.8%), parents separated or divorced (7.2%), parents worked overseas and stayed away from home (6.2%), grandparent/stepparent joined household (5.9%), family will migrate soon (5.7%), parent lost job (5.3%)	Relatives of friends migrated (16.1%), close friend migrated (8.2%), broke up with girlfriend/boyfriend (6.8%)	Poorer academic performance than peers (8.6%), changed to a new school (7.9%)
Heubeck and O'Sullivan Misplacing or losing things (1998), frequency and (38%, 27%)		Parents give me too many jobs (31%, 32%), parents want me to do better	Kids talking behind my back (64%, 36%), being hurt deliberately (35%,	Too much homework or homework too hard (47%, 44%), a teacher is unfair to



Table 5 (continued)

Study, rating scale	Self	Family	Peers	School
intensity ratings (prevalence of scores > 0)		(29%, 45%), parents are critical of my homework (27%, 40%), parents checking on me with the teacher (18%, 17%)	24%), kids teasing and picking on me (34%, 28%), being interrupted or cut off by other kids (33%, 30%), kids taking and breaking things (33%, 14%), being pushed or shoved (31%, 27%), difficulties with friends (27%, 21%), swearing, foul language, or upsetting ideas (26%, 38%), being left out (32%, 20%), problems getting on with kids in the class (18%, 22%), other kids negative comments about my work (30%, 25%), problems with older kids (18%, 17%), kids won't let me join them (14%, 12%), other kids don't want to be my friend (14%, 12%), problems with younger kids (13%, 15%)	me or other kids (43%, 36%), a teacher does not listen to me (42%, 33%), the classroom is too noisy (41%, 56%), forgetting things that need to be done (41%, 37%), sitting next to annoying kids (41%, 35%), sitting for a test (40%, 47%), too many things to do (37%, 50%), teacher's negative comments about my work (36%, 31%), having to speak in front of the class (36%, 43%), detention or other punishment tasks (34%, 28%), a teacher lectures me (32%, 29%), a teacher shout at me (32%, 30%), a teacher does not choose me or ignores me (31%, 30%), trouble with mathematics (28%, 26%), trouble with reading, writing, spelling (17%, 16%)
Heubeck and O'Sullivan (1998), occurrence rating (prevalence)	I have been seriously ill (30%), I have been a victim of crime (assault, abuse, theft) (14%), I have been in a bushfire, earthquake, or cyclone (12%), I have been in a serious car accident (6%)	I have been seriously ill (30%), I have I moved home more than twice (65%), been a victim of crime (assault, abuse, someone very close to me died (53%), theft) (14%), I have been in a bushfire, my parents have separated or divorced earthquake, or cyclone (12%), I have (31%), one of my parents had a serious been in a serious car accident (6%) accident or illness (27%), parents fighting or arguing (19%), my house has been robbed (15%),		I had to change school more often than I would have liked (38%), I had to repeat a grade level at school (25%)
de Anda et al. (2000), frequency rating (/4)	Own expectations about career (2.9), future life plans (2.9), own expectations about school (2.7), not letting feelings out (2.6), not having enough time (2.5)	Pressure from parents/responsibilities (2.6), pressure from parents/social life (2.5)		Tests (2.8), homework (2.7), grades (2.7)
Byrne et al. (2007), no rating	School/leisure conflict, future uncertainty, emerging adult responsibility	Home life, financial pressure	Peer pressure, romantic relationships	School performance, teacher interaction, school attendance

Note. When a rating system exists (e.g., intensity, occurrence, frequency, ranking), stressors are presented by decreasing order of importance; otherwise, the order of stressors is not meant to be meaningful. The naming of stressors is directly drawn from the original studies

^aIn this study, original ratings were divided by gender; we therefore re-computed them by combining estimates weighted by gender prevalence



Table 6 Identified positive adolescents stressors, by domain of life

0.1.	31-0			0.11
Study, rating scale	Self	Family	Peers	School
Yamamoto (1979), intensity (77, reverse coded) and occurrence ratings (%)		New baby sibling (6.7, 25.6%)		
Newcomb et al. (1981), occurrence rating (prevalence)	Started making own money (60%), started driving (57%), decided about college (51%), took vacation without parents (36%), joined a club or group (33%), got own stereo or TV (33%)		Fell in love (52%), started dating regularly (43%), found a new group of friends (38%)	
Swearingen and Cohen (1985), intensity (expert rating) and occurrence ratings (prevalence)	Outstanding personal achievement (46.6, 27%), accepted into important extracurricular activity (34.5, 42%), became a member of church or religious group (34.5, 13%)	Parents argued much less with each other (31.8, 20%), argued less with parents (28.2, 25%)	Made new friend (32.0, 81%)	Received academic honors (31.3, 70%)
Compas et al. (1987), no rating	Getting complimented, listening to music	Sibling getting married	Falling in love, spending time with friends Personal achievement at work, doing well on an assignment or	Personal achievement at work, doing well on an assignment or test
Kanner et al. (1987), intensity rating (/100)	You got a present you really wanted (96), you had a good time at a party (88), there was a school holiday (87)	You did something special with your mother or father (87), your parents were pleased with a good grade that you got (86), your mother or father agreed with you that something wasn't your fault (86)	You had a good time playing with your friends (89), your friends wanted you to be on their team (86), you made a new friend (86)	You got a good mark at school (87)
Ham and Larson (1990), intensity rating (reverse-coded, 77)	Received an award (1.36), went to a party (1.57), bought something you wanted (1.60), made important plans (1.72), special event outside school (1.77), took a trip (1.79), went out to eat (1.92), novel experience (2.12), had an important idea (2.56)	Visited by relative(s) (1.89)	Met someone new (1.97)	Special privilege from teacher (1.54), special event at school (2.01), received a good grade (2.80)
Masten et al. (1994), occurrence rating (prevalence)	I had at least one outstanding personal achievement (66.5%). I was voted or appointed to a leadership position (22.7%). I received a special award for something activity outside of school (22.7%). I received special recognition for athletic competition (14.8%)	I	ı	I received a special award for something done at school (33.0)
Heubeck and O'Sullivan (1998), occurrence rating (prevalence)		Birth of a brother/sister (38%) , one or both parents remarried (20%)		
Cheng (1997), occurrence rating (prevalence) ^a	Accepted into important extracurricular activities (18.5%), started wearing glasses or braces (9.8%), became a member of church (5.9%)	Mother began to work (11.1%), less arguments among family members (5.4%)	Made new friend (8.9%), began to date (7.1%),	

When a rating system exists (e.g., intensity, occurrence, frequency, ranking), stressors are presented by decreasing order of importance; otherwise, the order of stressors is not meant to be meaningful

^aIn this study, original ratings were divided by gender; we therefore re-computed them by combining estimates weighted by gender prevalence



Appendix B — Notes on Content Analysis

Tables 7–9

Table 7 Characteristics of adolescents by survey missingness status^a

	Non-missing	Missing	p value
Age	15.5 (0.71)	15.7*** (0.76)	0.001
% Female adolescents	41.5	45.9	0.134
% Father SES			0.351
Low (ref.)	38.7	42.0	
Intermediate	33.7	34.3	
High	12.1	11.6	
Very High	15.4	12.1	
% Repeated grade (primary school)	14.0	16.5	0.249
% Repeated grade (middle school)	21.2	25.0	0.125
Academic ability (middle school national exam, /20)	11.5*** (2.59)	10.5 (3.13)	0.001
% Academic track (vs. vocational track)	54.9***	38.9	0.001

N = 1,956 high school students (388 missing on the survey). Standard deviations appear in parentheses

Table 8 Tokens of categories of negative stressors reported by high school students

Category	Tokens
Health issues self	soreness, shoulder_pain, phobia, operation, leg_pain, knee_problem, knee_pain, insomnia, illness, health_problem, head_pain, flu, catching a cold, belly_pain, back_problem, back_pain, ankle_pain, allergy
Family arguments	family_argument
Health issues close one	serious_illness_parent, serious_illness_close one, serious_illness, parent_illness, loss_family_member, loss_close one, injury, illness_parent, funeral, death_parent, death_family_member, death_close one, cancer_parent, accident
Friendship issues	loss_friend, loss, friend_argument, friend, death_friend, death, argument_between_friend
Romantic issues	sex, romantic_encounter, romantic_disappointment, romantic_argument, romance_break up, love, break up, boyfriend_argument
Other family issues	robbery, moving to new home, family_problem, family
Feeling stressed out	tiredness, stress, sadness, feel_unhappy, depression, anger
Unclassified	shit, problem, parent, pain, nothing_special, nothing, nonword, argument
Parental separation or conflicts	separation, parent_separation, parent_argument, divorce_parent, divorce
Terrorist attack (Charlie Hebdo)	terrorist attack, charlie_hebdo_attack, charlie_hebdo, charlie
Academic difficulties	poor_grade, grade, drop_grade
Issues with sibling	sibling_argument, sibling, loss_sibling
School pressure	work, school, high school, exam, classes
School trouble	tardiness, brawl, absenteeism
Poor student-teacher relationship	fuck_spanish, argument_teacher
Appearance problems self	ugly, acne
Loss or lack of material possession	loss_phone
Issues in extracurricular activity	rugby
Confronted with antisocial behavior	lies
Victim of violence	aggression

Tokens were extracted automatically as a function of single occurrences or collocations of words reported by adolescents. Collocations of words are represented by the concatenator "_"



^aDifferences are tested for overall significance with t-tests and odds ratios. Significance levels are indicated on the largest number $\dagger p < 0.10; *p < 0.05; **p < 0.01; ***p < 0.001$

Table 9 Tokens of categories of positive stressors reported by high school students

Category	Tokens		
Romance	sex, romantic_relationship, romantic_encounter, relationship, love, in love, girlfriend, falling_in_love, couple		
Birthdays, parties, night out	wedding, party, night out, new_year, christmas, birthday		
Sport activity	training, sport, skying, rugby, parkour, motorcycle, match, football equitation, danse, bodybuilding, bicycle, basketball, athletics		
Unclassified	work, truck, snow, sibling, routine, parent, nothing, nonword, life girl, encounter, argument		
Moving to new home	moving to new home		
Making new friend	new_friend, friendly_encounter		
Birth in the family	birth_cousin, birth, baby		
Holidays, travels, outing	outing, journey, holidays		
Friendship	reconciliation, friendship, friend		
Spending good time with family	reuniting_family, reuniting, family_encounter, family		
Feeling content	positive, joy, good, cool, blossoming		
Health issues	injury, illness, back pain		
Receiving help at school	help_teacher, help		
Cultural activity	tatoo, playstation, music, guitar, games, computer		
Sports or cultural event	show, Lyon_champion, concert, cinema, champion		
Finding oneself	reorientation, internship		
Enjoying simple things	sleep, play, good laugh, eat		
School achievement	good_grade		
High school (courses, boarding school)	high school, classes, boarding school		
Personal accomplishment: award, achievement or compliment	victory, highway code, driver's license		
Family conflict, divorce	family_argument, divorce		
Shopping	shopping, sales		
Having a pet	pet		
Brawl	brawl		

Tokens were extracted automatically as a function of single occurrences or collocations of words reported by adolescents. Collocations of words are represented by the concatenator "_"

References

- Agnew, R., & Brezina, T. (2019). General strain theory. In M. D. Krohn, N. Hendrix, G. Penly Hall, & A. J. Lizotte (Eds.), Handbook on Crime and Deviance (pp. 145–160). Springer International Publishing. https://doi.org/10.1007/978-3-030-20779-3_8.
- Agurto, Y. J. E., & Muñoz, M. V. Á. (2015). Validación de una escala de estrés cotidiano en escolares chilenos. *Revista de Psicología*, 33(2), 364–385.
- Alban Metcalfe, R. J., Dobson, C. B., Cook, A., & Michaud, A. (1982). The construction, reliability and validity of a stress inventory for children. *Educational Psychology*, 2(1), 59–71. https://doi.org/10.1080/0144341820020106.
- Aldwin, C. M. (2007). Stress, coping, and development: an integrative perspective (2nd ed.): Vol. XVI. Guilford Press.
- Arksey, H., & O'Malley, L. (2005). Scoping studies: towards a methodological framework. *International Journal of Social Research Methodology: Theory & Practice*, 8(1), 19–32. https://doi.org/10.1080/1364557032000119616.
- Arnett, J. J. (1999). Adolescent storm and stress, reconsidered. *American Psychologist*, 54(5), 317–326.

- Bagley, C. (1992). Development of an adolescent stress scale for use by school counsellors: construct validity in terms of depression, self-esteem and suicidal ideation. *School Psychology International*, 13(1), 31–49. https://doi.org/10.1177/0143034392131003.
- Banks, J., & Smyth, E. (2015). 'Your whole life depends on it': academic stress and high-stakes testing in Ireland. *Journal of Youth Studies*, 18 (5), 598–616. https://doi.org/10.1080/13676261.2014.992317.
- Benoit, K., Watanabe, K., Wang, H., Nulty, P., Obeng, A., Müller, S., & Matsuo, A. (2018). quanteda: An R package for the quantitative analysis of textual data. *Journal of Open Source Software*, 3 (30), 774 https://doi.org/10.21105/joss.00774.
- Berden, G. F. M. G., Althaus, M., & Verhulst, F. C. (1990). Major life events and changes in the behavioural functioning of children. *Journal of Child Psychology and Psychiatry*, *31*(6), 949–959. https://doi.org/10.1111/j.1469-7610.1990.tb00836.x.
- Branson, V., Dry, M. J., Palmer, E., & Turnbull, D. (2019). The Adolescent Distress-Eustress Scale: development and validation. SAGE Open, 9(3), 2158244019865802 https://doi.org/10.1177/2158244019865802.
- Burnett, P. C., & Fanshawe, J. P. (1997). Measuring school-related stressors in adolescents. *Journal of Youth and Adolescence*, 26 (4), 415–428. https://doi.org/10.1023/A:1024529321194.



- Byrne, D. G., Davenport, S. C., & Mazanov, J. (2007). Profiles of adolescent stress: the development of the adolescent stress questionnaire (ASQ). *Journal of Adolescence*, 30(3), 393–416. https://doi.org/10.1016/j.adolescence.2006.04.004.
- Cheng, C. (1997). Assessment of major life events for Hong Kong adolescents: the Chinese adolescent life event scale. *American Journal of Community Psychology*, 25(1), 17–33. https://doi.org/ 10.1023/A:1024641723920.
- Compas, B. E. (1987). Stress and life events during childhood and adolescence. Clinical Psychology Review, 7(3), 275–302. https:// doi.org/10.1016/0272-7358(87)90037-7.
- Compas, B. E., Davis, G. E., Forsythe, C. J., & Wagner, B. M. (1987).
 Assessment of major and daily stressful events during adolescence: the Adolescent Perceived Events Scale. *Journal of Consulting and Clinical Psychology*, 55(4), 534 https://doi.org/10.1037/0022-006X.55.4.534.
- Crockett, L. J., Petersen, A. C., Graber, J. A., Schulenberg, J. E., & Ebata, A. (1989). School transitions and adjustment during early adolescence. *The Journal of Early Adolescence*, 9(3), 181–210.
- de Anda, D., Baroni, S., Boskin, L., Buchwald, L., Morgan, J., Ow, J., Gold, J. S., & Weiss, R. (2000). Stress, stressors and coping among high school students. *Children and Youth Services Review*, 22(6), 441–463. https://doi.org/10.1016/S0190-7409(00) 00096-7.
- Dobson, C. B. (1980). Sources of sixth form stress. *Journal of Adolescence*, 3(1), 65–75. https://doi.org/10.1016/S0140-1971(80) 80013-3.
- Dupéré, V., Dion, E., Leventhal, T., Archambault, I., Crosnoe, R., & Janosz, M. (2018). High school dropout in proximal context: the triggering role of stressful life events. *Child Development*, 89(2), e107–e122. https://doi.org/10.1111/cdev.12792.
- Dupéré, V., Leventhal, T., Dion, E., Crosnoe, R., Archambault, I., & Janosz, M. (2015). Stressors and turning points in high school and dropout: a stress process, life course framework. Review of Educational Research, 85(4), 591–629. https://doi.org/10.3102/0034654314559845.
- Grant, K. E., Compas, B. E., Thurm, A. E., McMahon, S. D., & Gipson, P. Y. (2004). Stressors and child and adolescent psychopathology: measurement issues and prospective effects. *Journal of Clinical Child and Adolescent Psychology*, 33(2), 412–425. https://doi.org/10.1207/s15374424jccp3302 23.
- Grant, K. E., McMahon, S. D., Carter, J. S., Carleton, R. A., Adam, E. K., & Chen, E. (2014). The influence of stressors on the development of psychopathology. In M. Lewis & K. D. Rudolph (Eds.), Handbook of Developmental Psychopathology (pp. 205–223). Springer US. https://doi.org/10.1007/978-1-4614-9608-3_11.
- Ham, M., & Larson, R. (1990). The cognitive moderation of daily stress in early adolescence. *American Journal of Commu*nity Psychology, 18(4), 567–585. https://doi.org/10.1007/ BF00938060.
- Henggeler, S. W. (2011). Efficacy studies to large-scale transport: the development and validation of multisystemic therapy programs. *Annual Review of Clinical Psychology*, 7(1), 351–381. https://doi. org/10.1146/annurev-clinpsy-032210-104615.
- Heubeck, B., & O'Sullivan, C. (1998). An exploration into the nature, frequency and impact of school hassles in the middle school years. *Australian Psychologist*, 33(2), 130–137. https://doi.org/10.1080/00050069808257394.
- Janosz, M., Pascal, S., Archambault, I., Goulet, M., Galand, B., Blanchard, C., Hospel, V., Nault-Brière, F., & Christenson, S. L. (2019). Implementing Check & Connect: Lessons from two international effectiveness experiments. In J. A. Fredricks, A. L. Reschly, & S. L. Christenson (Eds.), *Handbook of Student Engagement Interventions* (pp. 263–277). Academic Press. https://doi.org/10.1016/B978-0-12-813413-9.00018-8.

- Kanner, A. D., Feldman, S. S., Weinberger, D. A., & Ford, M. E. (1987). Uplifts, hassles, and adaptational outcomes in early adolescents. *The Journal of Early Adolescence*, 7(4), 371–394. https://doi.org/10.1177/0272431687074002.
- Kiuru, N., Wang, M.-T., Salmela-Aro, K., Kannas, L., Ahonen, T., & Hirvonen, R. (2020). Associations between adolescents' interpersonal relationships, school well-being, and academic achievement during educational transitions. *Journal of Youth and Adolescence*, 49(5), 1057–1072. https://doi.org/10.1007/s10964-019-01184-y.
- Kohn, P. M., & Milrose, J. A. (1993). The inventory of high-school students' recent life experiences: a decontaminated measure of adolescents' hassles. *Journal of Youth and Adolescence*, 22(1), 43–55. https://doi.org/10.1007/BF01537903.
- Krippendorff, K. (2004). Content analysis: an introduction to its methodology (2nd ed.). Sage Publications, Inc.
- Kuckartz, U. (2014). Qualitative text analysis: a guide to methods, practice and using software. Sage Publications, Inc.
- Låftman, S. B., Almquist, Y. B., & Östberg, V. (2013). Students' accounts of school-performance stress: a qualitative analysis of a high-achieving setting in Stockholm, Sweden. *Journal of Youth Studies*, 16(7), 932–949. https://doi.org/10.1080/13676261.2013. 780126.
- Lazarus, R. S., & Folkman, S. (1984). Stress, appraisal, and coping. Springer Publishing Company.
- LeCompte, M. D., & Dworkin, A. G. (1991). Giving up on school: Student dropouts and teacher burnouts. ERIC. http://eric.ed.gov/?id=ED340809.
- Lessard, A., Butler-Kisber, L., Fortin, L., Marcotte, D., Potvin, P., & Royer, É. (2008). Shades of disengagement: high school dropouts speak out. *Social Psychology of Education*, 11(1), 25–42. https:// doi.org/10.1007/s11218-007-9033-z.
- Lewis, C. E., Siegel, J. M., & Lewis, M. A. (1984). Feeling bad: exploring sources of distress among pre-adolescent children. *American Journal of Public Health*, 74(2), 117–122. https://doi. org/10.2105/AJPH.74.2.117.
- Masten, A. S., Neemann, J., & Andenas, S. (1994). Life events and adjustment in adolescents: the significance of event independence, desirability, and chronicity. *Journal of Research on Adolescence*, 4(1), 71–97. https://doi.org/10.1207/s15327795jra 0401 5.
- Matheny, K. B., Aycock, D. W., & McCarthy, C. J. (1993). Stress in school-aged children and youth. *Educational Psychology Review*, 5(2), 109–134. https://doi.org/10.1007/BF01323156.
- Mitman, A. L., & Packer, M. J. (1982). Concerns of seventh-graders about their transition to junior high school. *The Journal of Early Adolescence*, 2(4), 319–338. https://doi.org/10.1177/027243168200200403.
- Moffitt, T. E. (2007). A review of research on the taxonomy of life-course persistent versus adolescence-limited antisocial behavior. In A. T. Vazsonyi, D. J. Flannery, & I. D. Waldman (Eds.), *The Cambridge handbook of violent behavior and aggression* (pp. 49–74). Cambridge University Press. https://doi.org/10.1017/CBO9780511816840.004.
- Moher, D., Liberati, A., Tetzlaff, J., Altman, D. G., & Group, P. (2009). Preferred reporting items for systematic reviews and meta-analyses: the PRISMA statement. *PLoS Med*, 6(7), e1000097 https://doi.org/10.1371/journal.pmed.1000097.
- Newcomb, M. D., Huba, G. J., & Bentler, P. M. (1981). A multi-dimensional assessment of stressful life events among adolescents: derivation and correlates. *Journal of Health and Social Behavior*, 22(4), 400–415. https://doi.org/10.2307/2136681.
- Núñez-Regueiro, F., Archambault, I., Bressoux, P., & Nurra, C. (2021). Measuring stressors among children and adolescents: a scoping review 1956–2020. Adolescent Res Rev. https://doi.org/10.1007/s40894-021-00168-z.



- Núñez-Regueiro, F., & Bressoux, P. (2021). Vocational education as an institutional factor of school dropout: a multidimensional approach. Manuscript Submitted for Publication.
- Pearlin, L. I., & Bierman, A. (2013). Current issues and future directions in research into the stress process. In C. S. Aneshensel, J. C. Phelan, & A. Bierman (Eds.), *Handbook of the sociology of mental health* (pp. 325–340). Springer Netherlands.
- R. Core Team. (2016). *R: a language and environment for statistical computing (3.6)*. R Foundations for Statistical Computing. https://www.R-project.org.
- Romeo, R. D. (2013). The teenage brain: the stress response and the adolescent brain. Current Directions in Psychological Science, 22 (2), 140–145.
- Sandberg, S., Rutter, M., Giles, S., Owen, A., Champion, L., Nicholls, J., Prior, V., McGuinness, D., & Drinnan, D. (1993). Assessment of psychosocial experiences in childhood: methodological issues and some illustrative findings. *Journal of Child Psychology and Psychiatry*, 34(6), 879–897. https://doi.org/10.1111/j.1469-7610.1993. tb01096.x.
- Seiffge-Krenke, I. (2006). Coping with relationship stressors: the impact of different working models of attachment and links to adaptation. *Journal of Youth and Adolescence*, 35(1), 24 https:// doi.org/10.1007/s10964-005-9015-4.
- Silge, J., & Robinson, D. (2017). *Text mining with R: a tidy approach*. O'Reilly Media, Inc.
- Swearingen, E. M., & Cohen, L. H. (1985). Measurement of adolescents' life events: the junior high life experiences survey. *American Journal of Community Psychology*, 13(1), 69–85. https://doi.org/10.1007/BF00923260.
- Turner, R. J., & Wheaton, B. (1997). Checklist measurement of stressful life events. In S. Cohen, R. C.. Kessler, & Gordon, Lynn U. (Eds.), Measuring stress: a guide for health and social scientists (pp. 29–58). Oxford University Press.

- van Loon, A. W. G., Creemers, H. E., Beumer, W. Y., Okorn, A., Vogelaar, S., Saab, N., Miers, A. C., Westenberg, P. M., & Asscher, J. J. (2020). Can schools reduce adolescent psychological stress? A multilevel meta-analysis of the effectiveness of school-based intervention programs. *Journal of Youth and Adolescence*, 49(6), 1127–1145. https://doi.org/10.1007/s10964-020-01201-5.
- Wheaton, B. (1994). Sampling the stress universe. In W. R. Avison & I. H. Gotlib (Eds.), *Stress and mental health* (pp. 77–114). Springer US. https://doi.org/10.1007/978-1-4899-1106-3_4.
- Wu, K. K., & Lam, D. J. (1993). The relationship between daily stress and health: replicating and extending previous findings. *Psychology* & *Health*, 8(5), 329–344. https://doi.org/10.1080/08870449308401926.
- Yamamoto, K. (1979). Children's ratings of the stressfulness of experiences. *Developmental Psychology*, 15(5), 581–582. https://doi.org/10.1037/h0078090.

Fernando Núñez-Regueiro is a postdoctoral researcher in educational sciences at the Université Grenoble Alpes. His research investigates the effects of individual development and training structures on youth adaptation and inclusion in the educational and labor markets, notably structures developed for vocational education, teacher education and inclusive education.

Santiago Núñez-Regueiro is a research consultant in social sciences and a PhD candidate at the Université de Picardie. His research combines mixed methods to study institutions, policies and regulations in Development studies and socioeconomics.

