

An introduction to optimization for machine learning

Rodolphe Le Riche, Dédji Brian Whannou, Espéran Padonou

▶ To cite this version:

Rodolphe Le Riche, Dédji Brian Whannou, Espéran Padonou. An introduction to optimization for machine learning. DEUG. Cotonou, Benin. 2021. hal-03345681v2

HAL Id: hal-03345681 https://hal.science/hal-03345681v2

Submitted on 18 Nov 2021

HAL is a multi-disciplinary open access archive for the deposit and dissemination of scientific research documents, whether they are published or not. The documents may come from teaching and research institutions in France or abroad, or from public or private research centers. L'archive ouverte pluridisciplinaire **HAL**, est destinée au dépôt et à la diffusion de documents scientifiques de niveau recherche, publiés ou non, émanant des établissements d'enseignement et de recherche français ou étrangers, des laboratoires publics ou privés.

An introduction to optimization for machine learning

Rodolphe Le Riche¹, Dédji Brian Whannou², Espéran Padonou³

¹ CNRS LIMOS at Mines Saint-Etienne, France ² KPMG France ³ Fondation Vallet

July 2021 Ecole d'Eté en Intelligence Artificielle fondation Vallet Cotonou, Bénin

Le Riche et al. (CNRS/fondat. Vallet)

Optimization for machine learning

July 2021 1 / 62

Foreword

This course was first given during a summer school on AI in Cotonou, Benin, July-Aug. 2021. The school was organized by the Benin Excellence NGO and the Vallet Foundation (cf.

https://www.fondationdefrance.org/fr/

au-benin-une-universite-dete-impulsee-par-la-fondation-vallet).

- The course provides basic concepts for numerical optimization
- for an audience interested in machine learning
- with a background corresponding to 1 year after high school
- through examples coded in R from scratch.
- Limitation: the algorithms are not exactly those used in state-of-the-art deep learning, but the main concepts will be presented.

The code, the slides and the project statement are available at https://github.com/rleriche/Optimisation_AI_Cotonou2021

Course outline

An introduction to optimization for machine learning

- Introduction
 - Objectives, acknolewdgements
 - Optimization problem formulation
 - Examples of optimization usages
 - Basic mathematical concepts for optimization
 - Steepest descent algorithm

- Fixed step steepest descent algorithm
- Line search
- Improved gradient based
 - Search directions for acceleration
 - A word about constraints
 - Towards ML: regularized quadratic function
 - Making it more global: restarts

< ロ > < 同 > < 回 > < 回 >



Bibliographical references for the class

This course is based on

- [Ravikumar and Singh, 2017] : a detailed up-to-date presentation of the main convex optimization algorithms for machine learning (level end of undergraduate, bac +3)
- [Minoux, 2008] : a classic textbook for optimization, written before the ML trend but still useful (level end of undergraduate / bac+3)
- [Bishop, 2006] : a reference book for machine learning with some pages on optimization (level end of undergraduate / bac+3)
- [Schmidt et al., 2007] : L1 regularization techniques (research article)
- [Sun, 2019] : review of optimization methods and good practices for tuning neural nets.

The content of these references will be simplified for this class.

Optimization = a quantitative formulation of decision

Optimization is a¹ way of mathematically modeling decision.

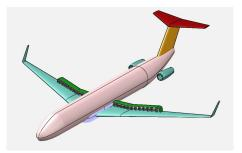


 $\min_{x\in\mathcal{S}}f(x)$

- x vector of decision parameters (variables) : dimensions, investment, tuning of a machine / program, ...
- f(x) : decision cost x
- S : set of possible values for x, search space

¹non unique, incomplete when considering human beings<u>or lifes are source</u>

Optimization example: design

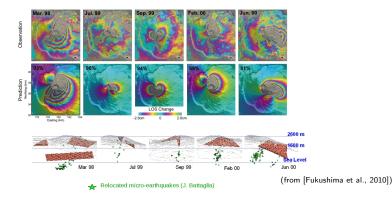


(from [Sgueglia et al., 2018])

x = aircraft parameters (here distributed electrical propulsion) $f() = -1 \times$ performance metric (aggregation of $-1 \times$ range, cost, take-off length, ...) At the minimum, the design is "optimal".

< □ > < □ > < □ > < □ > < □ > < □ >

Optimization example: model identification



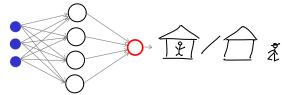
x = dike position, geometry, internal pressure f() = distance between measures (from RADARSAT-1 satellite) and model (boundary elements, non trivial computation) At the minimum, the model best matches measurements and should correspond to the underground phenomenon.

Le Riche et al. (CNRS/fondat. Vallet)

July 2021 7 / 62

Optimization example: neural net classification

Predict if a person stays at home or goes out based on longitude, latitude and temperature = a 2 classes classification problem.



- x = neural network (NN) weights and biases
- f() = an error of the NN predictions (a cross-entropy error):
 - e entries: e1 longitude, e2 latitude, e3 temperature
 - t = 1 if person stays, t = 0 otherwise
 - Observed data set: $(e^i, t^i), i = 1, \dots, N$
 - y(e; x): output of the NN, the probability that t(e) = 1
 - $f(x) = -\sum_{i=1}^{N} \{t^i \log(y(e^i; x)) + (1 t^i) \log(1 y(e^i; x))\}$

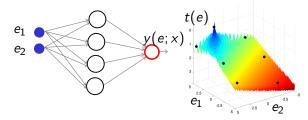
(a word on the classification cross-entropy error)

- View the relationship between the entry e and the class t as probabilistic (generalizes deterministic functions): t(e) is a Bernoulli variable with a given probability that t(e) = 1
- The NN models this probability: y(e; x) is the probability that t(e) = 1, 1 − y(e; x) is the proba that t(e) = 0, 0 ≤ y(e; x) ≤ 1.
- The probability of t knowing e can be written $y(e; x)^t \times (1 y(e; x))^{1-t}$
- The likelihood of the N i.i.d observations is $\prod_{i=1}^{N} \left[y(e^{i}; x)^{t^{i}} \times (1 y(e^{i}; x))^{1 t^{i}} \right], \text{ to be maximized}$
- The likelihood is turned into an error, to be minimized, by taking - log(likelihood),

$$f(x) = -\sum_{i=1}^{N} \{t^{i} \log(y(e^{i}; x)) + (1 - t^{i}) \log(1 - y(e^{i}; x))\}$$

Optimization example: neural net regression

learn a function from a discrete limited set of observations



x = neural network (NN) weights and biases f() = an error of the NN predictions (sum-of-squares error):

- e entries, t(e) target function to learn
- observed data set, " \cdot " : $(e^i, t^i), i = 1, \dots, N$
- y(e; x): output of the NN, the expected value of t(e)

•
$$f(x) = 1/2 \sum_{i=1}^{N} (t^i - y(e^i; x))^2$$

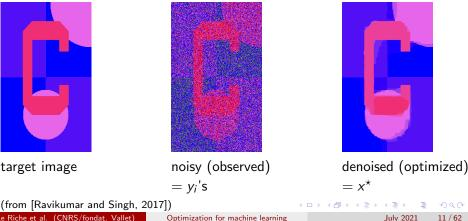
Optimization example: image denoising

$$\min_{x} f(x) \quad , \quad f(x) = \frac{1}{2} \sum_{i=1}^{N_{\text{pixels}}} (y_i - x_i)^2 + \lambda \sum_{i=1}^{N_{\text{pixels}}} \sum_{j \text{ near } i} |x_i - x_j|$$

regularization constant $\lambda > 0$



target image



Le Riche et al. (CNRS/fondat. Vallet)

Optimization for machine learning

Basic mathematical concepts for optimization

Introduction

- Objectives, acknolewdgements
- Optimization problem formulation
- Examples of optimization usages
- Basic mathematical concepts for optimization
- Steepest descent algorithm
 - Fixed step steepest descent algorithm

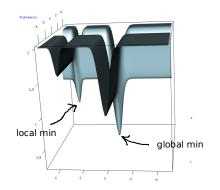
- Line search
- Improved gradient based searches
 - Search directions for acceleration
 - A word about constraints
 - Towards ML: regularized quadratic function
 - Making it more global: restarts
 - Application to neural network

▲ □ ▶ ▲ □ ▶ ▲ □

5 Bibliography

Local versus global optimum





R code to generate such a 3D plot given in the project folder, 3Dplots.R

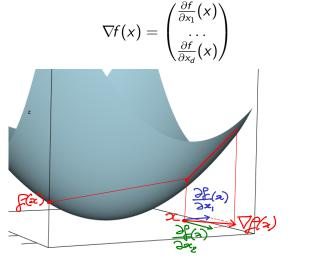
Le Riche et al. (CNRS/fondat. Vallet)

Optimization for machine learning

July 2021 13 / 62

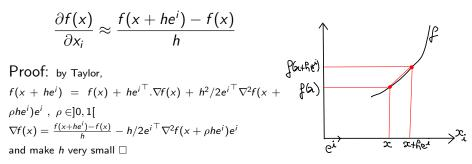
Gradient of a function

Gradient of a function = direction of steepest ascent = vector of partial derivatives



Numerical approximation of the gradient

By forward finite differences



Other (better but more difficult to implement) schemes: central differences, automatic differentiation (e.g., in TensorFlow or PyTorch), (semi-)analytic differentiation (e.g., backpropagation in NN).

▲ □ ▶ ▲ □ ▶ ▲ □ ▶

A search direction d which makes an acute angle with $-\nabla f(x)$ is a descent direction, i.e., for a small enough step f is guaranteed to de-

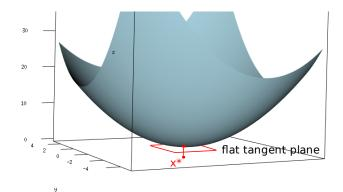
Proof: by Taylor, $\forall \alpha \leq 0$, $\exists \epsilon \in [0, 1]$ such that $f(x + \alpha d) = f(x) + \alpha d^{\top} \cdot \nabla f(x) + \frac{\alpha^2}{2} d^{\top} \nabla^2 f(x + \alpha \epsilon d) d$ $\lim_{\alpha \to 0^+} \frac{f(x + \alpha d) - f(x)}{\alpha} = d^{\top} \cdot \nabla f(x) = -1 \times ||\nabla f(x)|| \cos(d, -\nabla f(x))$ is negative if the cosine is positive \Box

(人間) トイヨト イヨト ニヨ

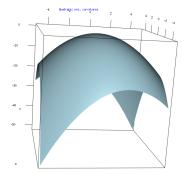
Necessary optimality condition (1)

A necessary condition for a differentiable function to have a minimum at x^* is that it is flat at this point, i.e., its gradient is null

$$x^{\star} \in rg\min_{x \in \mathcal{S}} f(x) \Rightarrow
abla f(x^{\star}) = 0$$



Necessary optimality condition (2)



necessary is not sufficient (works with a max)

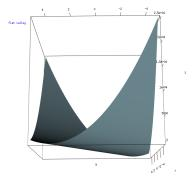
Le Riche et al. (CNRS/fondat. Vallet)

Optimization for machine learning

▲ ■ シ へ C
 July 2021 18 / 62

< □ > < 同 > < 回 > < 回 > < 回 >

Necessary optimality condition (3)




$\nabla f(x^*) = 0$ does not make x^* unique (flat valley)

Le Riche et al. (CNRS/fondat. Vallet)

Optimization for machine learning

July 2021 19 / 62

Necessary optimality condition (4)



 $\nabla f()$ not defined everywhere, example with L1 norm $=\sum_{i}^{d} |x_i|$

Le Riche et al. (CNRS/fondat. Vallet)

Optimization for machine learning

July 2021 20 / 62

A B A B A
 B
 A
 B
 A
 B
 A
 B
 A
 B
 A
 B
 A
 B
 A
 B
 A
 B
 A
 B
 A
 B
 A
 B
 A
 B
 A
 B
 A
 B
 A
 B
 A
 B
 A
 B
 A
 B
 A
 B
 A
 B
 A
 B
 A
 B
 A
 B
 A
 B
 A
 B
 A
 B
 A
 B
 A
 B
 A
 B
 A
 B
 A
 B
 A
 B
 A
 B
 A
 B
 A
 B
 A
 B
 A
 B
 A
 B
 A
 B
 A
 B
 A
 B
 A
 B
 A
 B
 A
 B
 A
 B
 A
 B
 A
 B
 A
 B
 A
 B
 A
 B
 A
 B
 A
 B
 A
 B
 A
 B
 A
 B
 A
 B
 A
 B
 A
 B
 A
 B
 A
 B
 A
 B
 A
 B
 A
 B
 A
 B
 A
 B
 A
 B
 A
 B
 A
 B
 A
 B
 A
 B
 A
 B
 A
 B
 A
 B
 A
 B
 A
 B
 A
 B
 A
 B
 A
 B
 A
 B
 A
 B
 A
 B
 A
 B
 A
 B
 A
 B
 A
 B
 A
 B
 A
 B
 A
 B
 A
 B
 A
 B
 A
 B
 A
 B
 A
 B
 A
 B
 A
 B
 A
 B
 A
 B
 A
 B
 A
 B
 A
 B
 A
 B
 A
 B
 A
 B
 A
 B
 A
 B
 A
 B
 A
 B
 A
 B
 A
 B
 A
 B
 A
 B
 A
 B
 A
 B
 A
 B
 A
 B
 A
 B
 A
 B
 A
 B
 A
 B
 A
 B
 A
 B
 A
 B
 A
 B
 A
 B
 A
 B
 A
 B
 A
 B
 A
 B
 A
 B
 A
 B
 A
 B
 A
 B
 A
 B
 A
 B
 A
 B
 A
 B
 A
 B
 A
 B
 A
 B
 A
 B
 A
 B
 A
 B
 A
 B
 A
 B
 A
 B
 A
 B
 A
 B
 A
 B
 A
 B
 A
 B
 A
 B
 A
 B
 A
 B
 A
 B
 A
 B
 A
 B
 A
 B
 A
 B
 A
 B
 A
 B
 A
 B
 A
 B
 A
 B
 A
 B
 A
 B
 A
 B
 A
 A
 A
 A
 A

Course outline

An introduction to optimization for machine learning

- Introduction
 - Objectives, acknolewdgements
 - Optimization problem formulation
 - Examples of optimization usages
 - Basic mathematical concepts for optimization
 - Steepest descent algorithm

- Fixed step steepest descent algorithm
- Line search
- Improved gradient based searches
 - Search directions for acceleration
 - A word about constraints
 - Towards ML: regularized quadratic function
 - Making it more global: restarts



Application to neural network Bibliography

< □ > < □ > < □ > < □ > < □ > < □ >

Optimizers as iterative algorithms

We look for
$$x^{\star} \in \arg\min_{x \in \mathcal{S}} f(x)$$
 , $\mathcal{S} = \mathbb{R}^d$

- Except for special cases (e.g., convex quadratic problems), the solution is not obtained analytically through the optimality conditions (∇f(x*) = 0 + higher order conditions).
- We typically use iterative algorithms: x^{i+1} depends on previous iterates, x^1, \ldots, x^i and their f's.
- Often calculating $f(x^i)$ takes more computation than the optimization algorithm itself.
- Qualities of an optimizer: robustness, speed of convergence. Often have to strike a compromise between them.

A B A B A B A B A B A
 B
 A
 B
 A
 B
 A
 B
 A
 B
 A
 B
 A
 B
 A
 B
 A
 B
 A
 B
 A
 B
 A
 B
 A
 B
 A
 B
 A
 B
 A
 B
 A
 B
 A
 B
 A
 B
 A
 B
 A
 B
 A
 B
 A
 B
 A
 B
 A
 B
 A
 B
 A
 B
 A
 B
 A
 B
 A
 B
 A
 B
 A
 B
 A
 B
 A
 B
 A
 B
 A
 B
 A
 B
 A
 B
 A
 B
 A
 B
 A
 B
 A
 B
 A
 B
 A
 B
 A
 B
 A
 B
 A
 B
 A
 B
 A
 B
 A
 B
 A
 B
 A
 B
 A
 B
 A
 B
 A
 B
 A
 B
 A
 B
 A
 B
 A
 B
 A
 B
 A
 B
 A
 B
 A
 B
 A
 B
 A
 B
 A
 B
 A
 B
 A
 B
 A
 B
 A
 B
 A
 B
 A
 B
 A
 B
 A
 B
 A
 B
 A
 B
 A
 B
 A
 B
 A
 B
 A
 B
 A
 B
 A
 B
 A
 B
 A
 B
 A
 B
 A
 B
 A
 B
 A
 B
 A
 B
 A
 B
 A
 B
 A
 B
 A
 B
 A
 B
 A
 B
 A
 B
 A
 B
 A
 B
 A
 B
 A
 B
 A
 B
 A
 B
 A
 B
 A
 B
 A
 B
 A
 B
 A
 B
 A
 B
 A
 B
 A
 B
 A
 B
 A
 B
 A
 B
 A
 B
 A
 B
 A
 B
 A
 B
 A
 B
 A
 B
 A
 B
 A
 B
 A
 B
 A
 B
 A
 B
 A
 B
 A
 B
 A
 B
 A
 B
 A
 B
 A
 B
 A
 B
 A
 B
 A
 B
 A
 B
 A
 B
 A
 B
 A
 B
 A
 B
 A
 B
 A
 B
 A
 B
 A
 B
 A
 B
 A
 B
 A
 B
 A
 B
 A
 B
 A
 B
 A
 B
 A
 B
 A
 B
 A
 B
 A
 B
 A
 B
 A
 B
 A
 B
 A
 B
 A
 B
 A
 B
 A
 B
 A
 B
 A
 B
 A
 B
 A
 B
 A
 B
 A
 B
 A
 B
 A
 B
 A

Fixed step steepest descent algorithm (1)

Repeat steps along the steepest descent direction, $-\nabla f(x^t)$ [Cauchy et al., 1847].

The size of the steps is proportional to the gradient norm.

```
Require: f(), \alpha \in [0, 1], x^1, \epsilon^{\text{step}}, \epsilon^{\text{grad}}, i^{\text{max}}
     i \leftarrow 0, f^{\text{best so far}} \leftarrow \text{max\_double}
     repeat
         i \leftarrow i + 1
        calculate f(x^i) and \nabla f(x^i)
        if f(x^i) < f^{\text{best so far}} then
             update x^{\text{best so far}} and f^{\text{best so far}} with current iterate
         end if
         direction: d^i = -\nabla f(x^i) / \|\nabla f(x^i)\|
         step: x^{i+1} = x^i + \alpha \|\nabla f(x^i)\| d^i
     until i > i^{\max} or ||x^i - x^{i-1}|| \le \epsilon^{\text{step}} or ||\nabla f(x^i)|| \le \epsilon^{\text{grad}}
     return x^{\text{best so far}} and f^{\text{best so far}}
Le Riche et al. (CNRS/fondat. Vallet)
                                            Optimization for machine learning
```

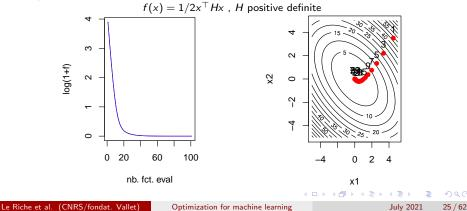
(code organization)

- mainOptim.R: main script for starting the descent algorithms.
- gradient_descent.R: gradient-based descent algorithms; the current gradient fixed-step version, and the ones coming up.
- line_searches.R: line search routine.
- test_functions.R: a collection of test functions.
- 3Dplots.R: plots a 2 dimensional function in a 3D dynamic plot + contour plot.
- utilities_optim.R: additional routines.
- restarted_descent.R: program to restart the descent search + associated vizualizations.
- neural_net.R: a feedforward network coded from scratch.
- main_neural_net.R: main script for learning a neural network with the optimization functions.

- 4 回 ト 4 ヨ ト 4 ヨ ト

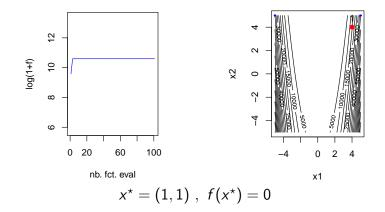
Fixed step steepest descent algorithm (2)

- The choice of the step size factor α is critical : the steeper the function, the smaller α . Default value = 0.1
- The true code (cf. gradient_descent.R) is much longer and filled with instructions for reporting the points visited and doing plots afterwards.



Fixed step steepest descent algorithm (3)

 $\alpha = 0.1$ on f(x) = Rosenbrock (banana shaped) function in d = 2 dimensions, example of divergence:



July 2021

26 / 62

Descent with line search

At each iteration, search for the best step size in the descent² direction d^i (which for now is $-\nabla f(x^i)/\|\nabla f(x^i)\|$ but it is general). Same algorithm as before, just change the **step** instruction:

```
Require: ...
  initializations but no \alpha now ...
  repeat
     increment i, calculate f(x^i) and \nabla f(x^i) ...
     direction: d^i = -\nabla f(x^i) / \|\nabla f(x^i)\| or any other descent
     direction
     step: \alpha^i = \arg \min_{\alpha > 0} f(x^i + \alpha d^i)
                x^{i+1} = x^i + \alpha^i d^i
  until stopping criteria
  return best so far
```

² if d^i is not a descent direction, $-d^i$ is. Proof left as exercise. Le Riche et al. (CNRS/fondat. Vallet) Optimization for machine learning July 2021 27/62

Approximate line search (1)

Notation: during line search i,

$$\begin{aligned} x &= x^{i} + \alpha d^{i} \\ f(\alpha) &= f(x^{i} + \alpha d^{i}) \\ \frac{df(0)}{d\alpha} &= \sum_{j=1}^{d} \frac{\partial f(x^{i})}{\partial x_{j}} \frac{\partial x_{j}}{\partial \alpha} = \sum_{j=1}^{d} \frac{\partial f(x^{i})}{\partial x_{j}} d^{i}_{j} = \nabla f(x^{i})^{\top} d^{i}_{j} \end{aligned}$$

In practice, perfectly optimizing for α^i is too expensive and not useful \Rightarrow approximate the line search by a sufficient decrease condition:

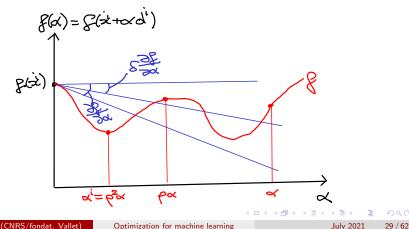
find
$$lpha^i$$
 such that $f(x^i + lpha^i d^i) < f(x^i) + \delta lpha^i
abla f(x^i)^ op . d^i$

where $\delta \in [0, 1]$, i.e., achieve a δ proportion of the progress promised by order 1 Taylor expansion.

Approximate line search (2)

Sufficient decrease condition rewritten with line search notation:

find
$$lpha^i$$
 such that $f(lpha^i) < f(x^i) + \delta lpha^i rac{df(0)}{dlpha}$



Le Riche et al. (CNRS/fondat. Vallet)

Optimization for machine learning

Approximate line search (3)

At iteration *i*:

Backtracking line search (Armijo)

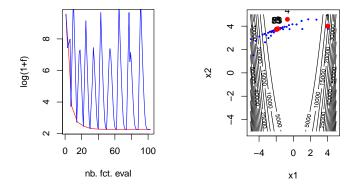
Require: *d* a descent direction, x^i , $\delta \in [0, 1]$, $\rho \in]0, 1[, C > 0$ (defaults: $\delta = 0.1$, $\rho = 0.5$, C = 1) initialize step size: $\alpha = \max(C \times ||\nabla f(x^i)||, \sqrt{d}/100)$ while $f(x^i + \alpha d^i) \ge f(x) + \delta \alpha \nabla f(x^i)^\top d$ do decrease step size: $\alpha \leftarrow \rho \times \alpha$ end while return $\alpha^i \leftarrow \alpha$

From now on, use line search, and the number of calls to f is no longer equal to the iteration number since many function calls can be done during a line search within a single iteration.

イロト 不得下 イヨト イヨト 二日

Approximate line search (4)

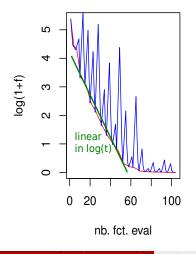
Look at what line search does to f(x) = Rosenbrock where fixed step size diverged



Better, but not perfect: oscillations make progress very slow.

Gradient convergence speed

 $f(x) = \frac{1}{2}x^{\top}Hx$ in d = 10 dimensions, H > 0, not aligned with the axes, condition number = 10.



Empirically (for proofs and more info cf. [Ravikumar and Singh, 2017]): on convex and differentiable functions, gradient search with line search progresses at a speed such that $f(x^t) \propto \xi \gamma^t$ where $\gamma \in [0, 1[$. Equivalently, to achieve $f(x^t) < \varepsilon, t > \mathcal{O}(\log(1/\varepsilon))$

 $\log f(x^t) \propto t \log(\gamma) + \log(\xi) \implies \log(\gamma) < 0$ slope of the green curve.

$$\begin{split} &\xi\gamma^t < \varepsilon \Leftrightarrow t > \frac{\log(\varepsilon) - \log(\xi)}{\log(\gamma)} = \frac{-1}{\log(\gamma)}\log(\xi/\varepsilon) \\ &\Rightarrow t > \mathcal{O}(\log(1/\varepsilon)) \;. \end{split}$$

Le Riche et al. (CNRS/fondat. Vallet)

Optimization for machine learning

July 2021 32 / 62

Gradient descent oscillations

Perfect line search solves

$$\alpha^{i} = \arg\min_{\alpha>0} f(\alpha)$$
 where $f(\alpha) = f(x^{i} + \alpha d^{i})$

Necessary conditions of optimal step size:

$$\frac{df(\alpha^{i})}{d\alpha} = \sum_{j=1}^{d} \frac{\partial f(x^{i} + \alpha^{i}d^{i})}{\partial x_{j}} \frac{\partial x_{j}}{\partial \alpha} = \nabla f(x^{i+1})^{\top} d^{i} = 0$$

If the direction is the gradient,

$$-d^{i+1^{\top}} \cdot d^{i} = 0$$
 i.e. d^{i+1} and d^{i} perpendicular
gradient
does d^{i+1} diverse disconsistent disco

Course outline

An introduction to optimization for machine learning

- - Objectives, acknolewdgements
 - Optimization problem
 - Examples of optimization
 - Basic mathematical
 - Steepest descent algorithm

- Fixed step steepest descent
- Line search
- Improved gradient based searches
 - Search directions for acceleration
 - A word about constraints
 - Towards ML: regularized quadratic function
 - Making it more global: restarts



Application to neural network

< □ > < □ > < □ > < □ > < □ > < □ >

Gradient with momentum (1)

Recall fixed step gradient descent,

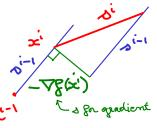
$$x^{i+1} = x^i + \alpha s^i$$
 where $s^i = -\nabla f(x^i)$

 s^{i} , the step, corrected by a fixed or optimized (line search) α . Introduce a momentum (i.e., a memory) in the search step [Polyak, 1964],

$$s^i = -
abla f(x^i) + eta s^{i-1}$$

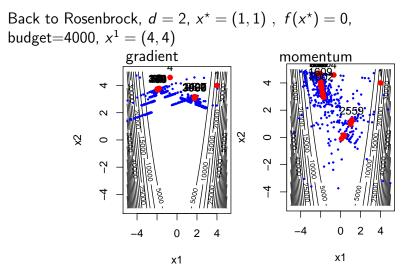
where³ $\beta = 0.9$. This should contribute to avoid the oscillations occuring at the botton of valleys.

 s^i still a descent direction.



³alternatively, for iteration varying momentum, $\beta^{i} = (i - 2)/(i + 1)$ Le Riche et al. (CNRS/fondat. Vallet) Optimization for machine learning July 2021 35/62

Gradient with momentum (2)



The momentum acceleration allows to find the solution.

July 2021 36 / 62

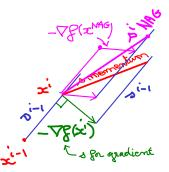
Nesterov accelerated gradient (NAG)

Same idea as the momentum direction, but anticipate the position of the next point in the gradient calculation [Nesterov, 1983]:

$$s^i = -
abla f(x^i + eta(x^i - x^{i-1})) + eta s^{i-1}$$

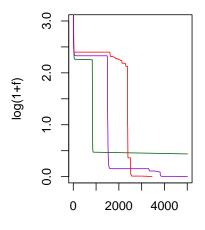
On the sketch, ∇f turns upwards and the step is adjusted accordingly.

 s^i is no longer necessarily a descent direction.



Comparison of methods (1)

Rosenbrock, d = 2: ability to handle curved ravines





green=gradient, red=momentum, violet=NAG

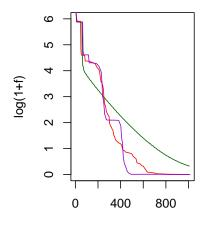
Le Riche et al. (CNRS/fondat. Vallet)

Optimization for machine learning

July 2021 38 / 62

Comparison of methods (2)

Test convergence speed on quadratic function, d = 10, cond. nb. = 100. green=gradient, red=momentum, violet=NAG





In accordance with theory, convergence speed of NAG is better than momentum which is better than gradient.

Note however the plateaus (or "ripples") typical of NAG and likely magnified by the finite difference approximation to the gradient.

Course outline

An introduction to optimization for machine learning

- - Objectives, acknolewdgements
 - Optimization problem
 - Examples of optimization
 - Basic mathematical
 - Steepest descent algorithm

- Fixed step steepest descent
- Line search
- Improved gradient based searches
 - Search directions for acceleration
 - A word about constraints
 - Towards ML: regularized quadratic function
 - Making it more global: restarts



Application to neural network

< □ > < □ > < □ > < □ > < □ > < □ >

A word about constraints

$$\left\{ egin{array}{ll} \min_{x\in\mathcal{S}}f(x) &, & \mathcal{S}=\mathbb{R}^d \ ext{such that }g_i(x)\leq 0 &, & i=1,m \end{array}
ight.$$

Le Riche et al. (CNRS/fondat. Vallet)

Optimization for machine learning

▶ ◀ Ē ▶ Ē ∽ ९ ୯ July 2021 41 / 62

メロト メポト メヨト メヨト

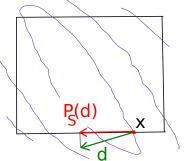
Bound constraints

 \mathcal{S} is an hypercube of \mathbb{R}^d , $\mathcal{S} = [LB, UB] \subset \mathbb{R}^d$.

It could be described by constraints, $g_{2i-1}(x) \coloneqq LB_i - x_i \leq 0$, $g_{2i}(x) \coloneqq x_i - UB_i \leq 0$, i = 1, ..., d but these constraints are so simple that they can be directly handled by projection.

If x^i is at a bound and the search direction d^i takes it outside^a S = [LB, UB], project the search direction vector onto the active bound.

Exercise: how to code this?



^aThis can even happen for a convex function in a convex S, as the drawing shows.

Le Riche et al. (CNRS/fondat. Vallet)

Constraints handling by penalizations (1)

 $\left\{\begin{array}{l} \min_{x\in\mathcal{S}\in\mathbb{R}^d}f(x)\\ \text{ such that }g(x)\leq 0\end{array}\right.$

(vector notation for the constraints)

We give two techniques to aggregate f and the g_i 's into a new objective function (to minimize).

External penalty function: penalize points that do not satisfy the constraints

 $f_r(x) = f(x) + r \left[\max(0, g(x)) \right]^2 \quad , \quad r > 0$

- Pros: simple, ∇f_r() continuous accross the constraint boundary (if f and g are)
- Cons: Convergence by the infeasible domain (hence external), need to find r large enough to reduce infeasibility, but not too large because of numerical issue (high curvature accross constraint)

Le Riche et al. (CNRS/fondat. Vallet)

Constraints handling by penalizations (2)

Lagrangian: for problems without duality gap⁴, e.g., convex problems, there exists Lagrange multipliers λ^* such that

$$x^{\star} \in \arg \min_{x \in S} L(x; \lambda^{\star})$$

where $L(x; \lambda^{\star}) \coloneqq f(x) + \lambda^{\star}g(x)$

The Lagrangian $L(; \lambda^*)$ is (when no duality gap) a valid penalty function.

- Pros: duality provides a way to calculate $\lambda^\star,$ yields a feasible solution.
- Cons: estimating λ^{*} has a numerical cost. For most problems with local optima there is a duality gap ⇒ rely on augmented Lagrangians⁴.

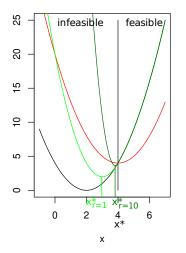
 ⁴cf. duality, out of scope for this course
 <□><</td>
 ><</td>
 ≥
 <</td>
 ><</td>
 <</td>
 ><</td>
 <</td>
 ><</td>
 <</td>
 ><</td>
 <</td>
 <</td>

 <</td>

 <</td>
 <</td>
 <</td>
 <</td>
 <</td>

Constraints handling by penalizations (3)

Example: $f(x) = (x-2)^2$, $g(x) = 4 - x \le 0$, $x^* = 4$, convex problem



f and *g* in black, $L(x; \lambda^* = 4)$ in red, exterior penalty $f_r()$ with r = 1 and 10 in light and dark green, respectively.

The Lagrangian is a valid penalty here.

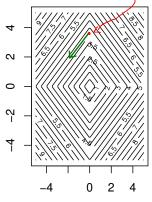
As r grows, $x_r^* \to x^*$ but the curvature of $f_r()$ increases.

▲ □ ▶ ▲ □ ▶ ▲ □ ▶

Comments on gradient based descent algorithms

Use on nondifferentiable functions: theoretically may converge at a point which is not a minimum even on convex functions (e.g., if an it- $\sum_{i=1}^{d} |x_i|$ ("L1norm") with the code.

forward finite difference estimation to the gradient: no progress, stops at



x1

Main flaw: gets trapped in local minima.

Towards ML: regularized quadratic function

Let's consider a function with a relationship to ML:

$$f(x) = \sum_{i=1}^{d} (x_i - c_i)^2 + \lambda \sum_{i=1}^{d} |x_i| , \quad \lambda \ge 0$$
 (1)

First term: sphere function centered at c, $c_i = i$, i = 1, ..., d. A simplistic model to the mean square error of a NN where c minimizes the training error.

Second term: L1 norm times λ . The x_i 's would be the weights of a NN. This term helps in improving the test error. Let's see why.

- Program the regularized sphere function (1).
- Minimize it with any version of the previous descent algorithm with a line search in dimension d = 10 with $S = [-5, 5]^d$. Try several values of $\lambda \ge 0$. What do you notice on the solution x^* found? Why, if the x's were a NN weights, would it improve the generalization ability of the NN?

< □ > < □ > < □ > < □ > < □ > < □ >

Solution I

2

Of. function sphereL1 at the end of file test_functions.

 $\lambda = 0.01$ 0.99 1.992.99 3 99 4 99 5 5 5 5 5 9 4.49 5 5 5 5 3.49 5 5 5 5 3.51 4.50 2.49 5 $\lambda = 10$ 0.90 2. 3.23 3.92 As λ increases, more x_i 's tend to 0. Because $c_i = i$, the components of lower rank are closer to 0, they are thus the first ones to be set to 0.

This phenomenon can be better understood by interpreting Problem (1) as a constrained optimization problem.

$$\left\{\begin{array}{ll} \min_x f(x) = \|x - c\|^2\\ \text{tel que} \quad g(x) = \|x\|_1 - \tau \leq 0 \quad , \quad \tau > 0 \end{array}\right.$$

< 同 > < 三 > < 三

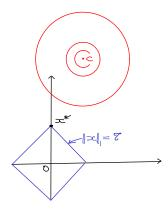
has the following Lagrangian, to be minimized on x

$$\min_{x} f(x) + \lambda^* g(x) = \|x - c\|^2 + \lambda^* \|x\|_1 - \lambda^* \tau$$

The first 2 terms are the regularized function (1), the last term doesn't depend on x. Let's draw the sphere function and the constraint boundary $||x||_1$:

(日) (四) (日) (日) (日)

Solution III



Le Riche et al. (CNRS/fondat. Vallet)

July 2021 51 / 62

イロト イ部ト イヨト イヨト 二日

It is seen that the solution tends to be at a vertex of the feasible domain, where some of the x components cancel out. This phenomenon occurs more often when d is large and is less obvious for d = 2.

If the x's were a NN weights, setting x_i to 0 is equivalent to cutting the corresponding link, thus reducing the NN capacity, thus making it less prone to overfitting. Finding the best value for λ is something of an art.

イロト イポト イヨト イヨト

Restarted local searches

Simple principle: restart descent searches from initial points chosen at random.

Use randomness to make deterministic descent searches more robust. A mix between 2 extremes: local vs global, line search vs volume search, specific (to unimodal differentiable functions) vs without assumption, efficient vs very slow.

Simplistic implementation (cf. code provided)

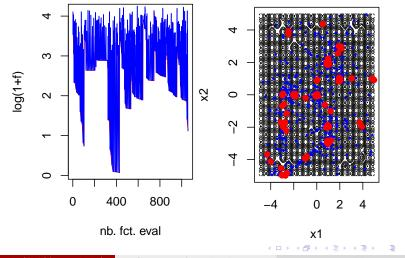
at a cost \times nb_restarts:

```
Require: budget, nb_restarts
for i in 1 to nb_restarts do
    xinit <- runif(n=d,min=LB,max=UB)
    res<-gradient_descent(xinit,budget=budget/nb_restarts)
    update global search results
end for</pre>
```

< 回 > < 回 > < 回 >

Restarted local searches: example

Execution of the restarted_descent file. fun <-rastrigin, d<-2, budget<-1000, nb_restart<-10:



Le Riche et al. (CNRS/fondat. Vallet)

Optimization for machine learning

July 2021 54 / 62

Application to neural network

$$\min_{x \in [LB, UB] \subset \mathbb{R}^d} f_{\lambda}(x) = f(x) + \lambda ||x||_1$$
where, for classification,
$$f(x) = -\sum_{i=1}^{N} \{t^i \log(y(e^i; x)) + (1 - t^i) \log(1 - y)\}$$

$$f(x) = -\sum_{i=1} \{t^i \log(y(e^i; x)) + (1 - t^i) \log(1 - y(e^i; x))\}$$

and for regression,

$$f(x) = 1/2 \sum_{i=1}^{N} (t^{i} - y(e^{i}; x))^{2}$$

< □ > < □ > < □ > < □ > < □ > < □ > < □ > < □ > < □ > < □ > < □ > < □ > < □ > < □ > < □ > < □ > < □ > < □ > < □ > < □ > < □ > < □ > < □ > < □ > < □ > < □ > < □ > < □ > < □ > < □ > < □ > < □ > < □ > < □ > < □ > < □ > < □ > < □ > < □ > < □ > < □ > < □ > < □ > < □ > < □ > < □ > < □ > < □ > < □ > < □ > < □ > < □ > < □ > < □ > < □ > < □ > < □ > < □ > < □ > < □ > < □ > < □ > < □ > < □ > < □ > < □ > < □ > < □ > < □ > < □ > < □ > < □ > < □ > < □ > < □ > < □ > < □ > < □ > < □ > < □ > < □ > < □ > < □ > < □ > < □ > < □ > < □ > < □ > < □ > < □ > < □ > < □ > < □ > < □ > < □ > < □ > < □ > < □ > < □ > < □ > < □ > < □ > < □ > < □ > < □ > < □ > < □ > < □ > < □ > < □ > < □ > < □ > < □ > < □ > < □ > < □ > < □ > < □ > < □ > < □ > < □ > < □ > < □ > < □ > < □ > < □ > < □ > < □ > < □ > < □ > < □ > < □ > < □ > < □ > < □ > < □ > < □ > < □ > < □ > < □ > < □ > < □ > < □ > < □ > < □ > < □ > < □ > < □ > < □ > < □ > < □ > < □ > < □ > < □ > < □ > < □ > < □ > < □ > < □ > < □ > < □ > < □ > < □ > < □ > < □ > < □ > < □ > < □ > < □ > < □ > < □ > < □ > < □ > < □ > < □ > < □ > < □ > < □ > < □ > < □ > < □ > < □ > < □ > < □ > < □ > < □ > < □ > < □ > < □ > < □ > < □ > < □ > < □ > < □ > < □ > < □ > < □ > < □ > < □ > < □ > < □ > < □ > < □ > < □ > < □ > < □ > < □ > < □ > < □ > < □ > < □ > < □ > < □ > < □ > < □ > < □ > < □ > < □ > < □ > < □ > < □ > < □ > < □ > < □ > < □ > < □ > < □ > < □ > < □ > < □ > < □ > < □ > < □ > < □ > < □ > < □ > < □ > < □ > < □ > < □ > < □ > < □ > < □ > < □ > < □ > < □ > < □ > < □ > < □ > < □ > < □ > < □ > < □ > < □ > < □ > < □ > < □ > < □ > < □ > < □ > < □ > < □ > < □ > < □ > < □ > < □ > < □ > < □ > < □ > < □ > < □ > < □ > < □ > < □ > < □ > < □ > < □ > < □ > < □ > < □ > < □ > < □ > < □ > < □ > < □ > < □ > < □ > < □ > < □ > < □ > < □ > < □ > < □ > < □ > < □ > < □ > < □ > < □ > < □ > < □ > < □ > < □ > < □ > < □ > < □ > < □ > < □ > < □ > < □ > < □ > < □ > < □ > < □ > < □ > < □ > < □ > < □ > < □ > < □ > < □ > < □ > < □ > < □ > < □ > < □ > < □ > < □ > < □ > < □ > < □ > < □ > < □ > < □ > < □ > < □ > < □ > < □ > < □ > < □ > < □ > < □ >

Exercise: regularization vs. training data size

Study the relationship between the number of training points and the best choice of the regularization parameter.

To do this, use the file main_neural_net from https: //github.com/rleriche/Optimisation_AI_Cotonou2021. It contains the code for a 2 inputs NN in regression, ntrain is the number of training points, lambda the regularization parameter. Try all the combinations between ntrain=5, 10 et 50, and $\lambda = 0.01$, 0.1 et 1.

What do you notice on the test error (rmsetest)? How do you explain it? How does the training error evolve (rmsetrain)? Same question with the calculated solutions x^* ?

イロト 不得 トイラト イラト 一日

Regularization vs. training size: the experiments yield:

| | $\lambda = 0.01$ | $\lambda = 0.1$ | $\lambda = 1$ |
|-----------|------------------|-----------------|---------------|
| ntrain=5 | 0.62266703 | 0.53166419 | 0.5217468 |
| ntrain=10 | 0.66836290 | 0.21722179 | 0.4202079 |
| ntrain=50 | 0.05191297 | 0.06292801 | 0.4229770 |

Table: Root Mean Square Error on the test set, ntest=100. In red: smallest error per row (i.e., per training data set size).

(日) (四) (日) (日) (日)

Solution II

When ntrain is small, it is best to regularize a lot: $\lambda = 1$ is the best setting with 5 training points. Vice versa, a large training set (50 points) does not need much regularization. There is a trade-off between the NN flexibility (that increases when λ decreases) and the number of training points that constraint the NN: a flexible NN with little constraints may be wrong away from the data points.

rmsetrain increases with λ since the emphasis is put on the minimization of $||x||_1$ at the expense of data fitting.

When λ is large, some weights of the NN cancel out. The number of null weights grows when the size of the training set diminishes.

イロト 不得 トイヨト イヨト 二日

Conclusions

- Numerical optimization is a fundamental technique for quantitative decision making, statistical modeling, machine learning, . . .
- The enthousiasm for machine learning has led to very many optimization algorithms which we did not discuss in this introductory course: see for example [Sun et al., 2019, Sra et al., 2012].
- Also not covered yet emerging: Bayesian optimization for hyper-parameters tuning (regularization constants, number of NN layers, types of neurons, parameters of the gradient based algorithms) [Snoek et al., 2012].

References I



Bishop, C. M. (2006).

Pattern recognition and machine learning.



Cauchy, A. et al. (1847).

Méthode générale pour la résolution des systèmes d'équations simultanées. *Comp. Rend. Sci. Paris*, 25(1847):536–538.



Fukushima, Y., Cayol, V., Durand, P., and Massonnet, D. (2010).

Evolution of magma conduits during the 1998–2000 eruptions of piton de la fournaise volcano, réunion island.

Journal of Geophysical Research: Solid Earth, 115(B10).



Minoux, M. (2008).

Programmation mathématique. Théorie et algorithmes. Lavoisier.



Nesterov, Y. (1983).

A method for unconstrained convex minimization problem with the rate of convergence $O(1/k^2)$.

In Doklady an USSR, volume 269, pages 543-547.



Polyak, B. T. (1964).

Some methods of speeding up the convergence of iteration methods. USSR computational mathematics and mathematical physics, 4(5):1–17.

July 2021 60 / 62

A B A B A B A B A B A
 B
 A
 B
 A
 B
 A
 B
 A
 B
 A
 B
 A
 B
 A
 B
 A
 B
 A
 B
 A
 B
 A
 B
 A
 B
 A
 B
 A
 B
 A
 B
 A
 B
 A
 B
 A
 B
 A
 B
 A
 B
 A
 B
 A
 B
 A
 B
 A
 B
 A
 B
 A
 B
 A
 B
 A
 B
 A
 B
 A
 B
 A
 B
 A
 B
 A
 B
 A
 B
 A
 B
 A
 B
 A
 B
 A
 B
 A
 B
 A
 B
 A
 B
 A
 B
 A
 B
 A
 B
 A
 B
 A
 B
 A
 B
 A
 B
 A
 B
 A
 B
 A
 B
 A
 B
 A
 B
 A
 B
 A
 B
 A
 B
 A
 B
 A
 B
 A
 B
 A
 B
 A
 B
 A
 B
 A
 B
 A
 B
 A
 B
 A
 B
 A
 B
 A
 B
 A
 B
 A
 B
 A
 B
 A
 B
 A
 B
 A
 B
 A
 B
 A
 B
 A
 B
 A
 B
 A
 B
 A
 B
 A
 B
 A
 B
 A
 B
 A
 B
 A
 B
 A
 B
 A
 B
 A
 B
 A
 B
 A
 B
 A
 B
 A
 B
 A
 B
 A
 B
 A
 B
 A
 B
 A
 B
 A
 B
 A
 B
 A
 B
 A
 B
 A
 B
 A
 B
 A
 B
 A
 B
 A
 B
 A
 B
 A
 B
 A
 B
 A
 B
 A
 B
 A
 B
 A
 B
 A
 B
 A
 B
 A
 B
 A
 B
 A
 B
 A
 B
 A
 B
 A
 B
 A
 B
 A
 B
 A
 B
 A
 B
 A
 B
 A
 B
 A
 B
 A
 B
 A
 B
 A
 B
 A
 B
 A
 B
 A
 B
 A
 B
 A
 B
 A
 B
 A
 B
 A
 B
 A
 B
 A
 B
 A
 B
 A
 B
 A
 B
 A
 B
 A
 B
 A
 B
 A
 B
 A
 B
 A
 B
 A
 B
 A
 B
 A
 B
 A
 B
 A
 B
 A
 B
 A
 B
 A
 B
 A
 B
 A
 B
 A
 B
 A
 B
 A
 B
 A
 B
 A
 B
 A
 B
 A
 B
 A

References II



Ravikumar, P. and Singh, A. (2017). Convex optimization. http://www.cs.cmu.edu/~pradeepr/convexopt/.



Schmidt, M., Fung, G., and Rosales, R. (2007). Fast optimization methods for I1 regularization: A comparative study and two new

approaches.

In European Conference on Machine Learning, pages 286-297. Springer.



Snoek, J., Larochelle, H., and Adams, R. P. (2012). Practical bayesian optimization of machine learning algorithms. *Advances in neural information processing systems*, 25.

Sra, S., Nowozin, S., and Wright, S. J. (2012). *Optimization for machine learning*. Mit Press.

A D N A B N A B N A B N

References III



Sun, R. (2019).

Optimization for deep learning: theory and algorithms. arXiv preprint arXiv:1912.08957.

Sun, S., Cao, Z., Zhu, H., and Zhao, J. (2019). A survey of optimization methods from a machine learning perspective. *IEEE transactions on cybernetics*, 50(8):3668–3681.

Le Riche et al. (CNRS/fondat. Vallet)

July 2021 62 / 62

< □ > < □ > < □ > < □ > < □ > < □ > < □ > < □ > < □ > < □ > < □ > < □ > < □ > < □ > < □ > < □ > < □ > < □ > < □ > < □ > < □ > < □ > < □ > < □ > < □ > < □ > < □ > < □ > < □ > < □ > < □ > < □ > < □ > < □ > < □ > < □ > < □ > < □ > < □ > < □ > < □ > < □ > < □ > < □ > < □ > < □ > < □ > < □ > < □ > < □ > < □ > < □ > < □ > < □ > < □ > < □ > < □ > < □ > < □ > < □ > < □ > < □ > < □ > < □ > < □ > < □ > < □ > < □ > < □ > < □ > < □ > < □ > < □ > < □ > < □ > < □ > < □ > < □ > < □ > < □ > < □ > < □ > < □ > < □ > < □ > < □ > < □ > < □ > < □ > < □ > < □ > < □ > < □ > < □ > < □ > < □ > < □ > < □ > < □ > < □ > < □ > < □ > < □ > < □ > < □ > < □ > < □ > < □ > < □ > < □ > < □ > < □ > < □ > < □ > < □ > < □ > < □ > < □ > < □ > < □ > < □ > < □ > < □ > < □ > < □ > < □ > < □ > < □ > < □ > < □ > < □ > < □ > < □ > < □ > < □ > < □ > < □ > < □ > < □ > < □ > < □ > < □ > < □ > < □ > < □ > < □ > < □ > < □ > < □ > < □ > < □ > < □ > < □ > < □ > < □ > < □ > < □ > < □ > < □ > < □ > < □ > < □ > < □ > < □ > < □ > < □ > < □ > < □ > < □ > < □ > < □ > < □ > < □ > < □ > < □ > < □ > < □ > < □ > < □ > < □ > < □ > < □ > < □ > < □ > < □ > < □ > < □ > < □ > < □ > < □ > < □ > < □ > < □ > < □ > < □ > < □ > < □ > < □ > < □ > < □ > < □ > < □ > < □ > < □ > < □ > < □ > < □ > < □ > < □ > < □ > < □ > < □ > < □ > < □ > < □ > < □ > < □ > < □ > < □ > < □ > < □ > < □ > < □ > < □ > < □ > < □ > < □ > < □ > < □ > < □ > < □ > < □ > < □ > < □ > < □ > < □ > < □ > < □ > < □ > < □ > < □ > < □ > < □ > < □ > < □ > < □ > < □ > < □ > < □ > < □ > < □ > < □ > < □ > < □ > < □ > < □ > < □ > < □ > < □ > < □ > < □ > < □ > < □ > < □ > < □ > < □ > < □ > < □ > < □ > < □ > < □ > < □ > < □ > < □ > < □ > < □ > < □ > < □ > < □ > < □ > < □ > < □ > < □ > < □ > < □ > < □ > < □ > < □ > < □ > < □ > < □ > < □ > < □ > < □ > < □ > < □ > < □ > < □ > < □ > < □ > < □ > < □ > < □ > < □ > < □ > < □ > < □ > < □ > < □ > < □ > < □ > < □ > < □ > < □ > < □ > < □ > < □ > < □ > < □ > < □ > < □ > < □ > < □ > < □ > < □ > < □ > < □ > < □ > < □ > < □ > < □ > < □ > < □ > < □ > < □ > < □ > < □ > < □ > < □ > < □ > < □ >