

## Theory of microbial coexistence in promoting soil—plant ecosystem health

Na Zhang, Naoise Nunan, Penny Hirsch, Bo Sun, Jizhong Zhou, Yuting Liang

## ▶ To cite this version:

Na Zhang, Naoise Nunan, Penny Hirsch, Bo Sun, Jizhong Zhou, et al.. Theory of microbial coexistence in promoting soil–plant ecosystem health. Biology and Fertility of Soils, 2021, 57, pp.897-911. 10.1007/s00374-021-01586-w. hal-03336516

HAL Id: hal-03336516

https://hal.science/hal-03336516

Submitted on 5 Oct 2021

**HAL** is a multi-disciplinary open access archive for the deposit and dissemination of scientific research documents, whether they are published or not. The documents may come from teaching and research institutions in France or abroad, or from public or private research centers. L'archive ouverte pluridisciplinaire **HAL**, est destinée au dépôt et à la diffusion de documents scientifiques de niveau recherche, publiés ou non, émanant des établissements d'enseignement et de recherche français ou étrangers, des laboratoires publics ou privés.

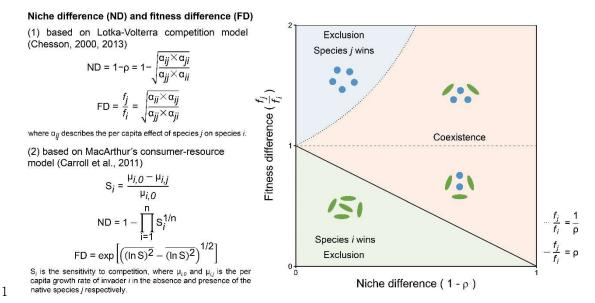


Figure 1 The conceptual diagram of modern coexistence theory. The competitive outcome is determined by the balance between niche difference (ND) and fitness difference (FD), which can be calculated based on the Lotka-Volterra competition model (Chesson, 2000, 2013) or MacArthur's consumer-resource model (Carroll et al., 2011). The dotted and solid lines represent the boundaries where  $f_j/f_i$  equals  $1/\rho$  or  $\rho$ , respectively. The right area indicates the region where coexistence occurs; the top and bottom areas indicate where species j or i is dominant, respectively. Figure modified from Ke and Letten (Ke and Letten, 2018).

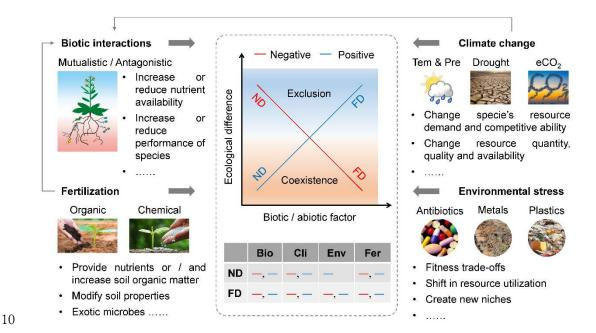


Figure 2 Graphical presentation of possible effects of biotic and abiotic factors on niche and fitness differences. ND: niche difference; FD: fitness difference. Bio: biotic interactions; Cli: climate change; Env: environmental stress; Fer: fertilization. Red and blue lines indicate negative and positive relationships, respectively. Gray thin arrows indicate indirect impact pathways.

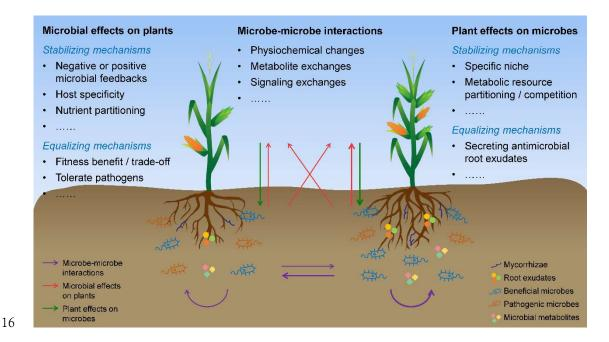


Figure 3 Schematic illustrating soil microbe-microbe interactions and plant-microbe interactions through modern coexistence theory. The conceptual model of microbe-microbe interactions and plant-microbe interactions is modified after Bever's model of pairwise plant-soil feedback and its derived framework (Bever et al., 1997; Bever, 2003; Kandlikar et al., 2019; Ke and Wan, 2019). The interactions among microbes can be mutualistic or antagonistic. Microbial effects on plants and plant effects on microbes can be positive or negative.