

Cross metathesis of (-)-beta-pinene, (-)-limonene and terpenoids derived from limonene with internal olefins

Luciana Sarmento Fernandes, Dalmo Mandelli, Wagner A. Carvalho, Elsa Caytan, Cedric Fischmeister, Christian Bruneau

► To cite this version:

Luciana Sarmento Fernandes, Dalmo Mandelli, Wagner A. Carvalho, Elsa Caytan, Cedric Fischmeister, et al.. Cross metathesis of (-)-beta-pinene, (-)-limonene and terpenoids derived from limonene with internal olefins. Applied Catalysis A: General, 2021, 623, pp.118284. 10.1016/j.apcata.2021.118284. hal-03331355

HAL Id: hal-03331355 https://hal.science/hal-03331355

Submitted on 15 Sep 2021

HAL is a multi-disciplinary open access archive for the deposit and dissemination of scientific research documents, whether they are published or not. The documents may come from teaching and research institutions in France or abroad, or from public or private research centers. L'archive ouverte pluridisciplinaire **HAL**, est destinée au dépôt et à la diffusion de documents scientifiques de niveau recherche, publiés ou non, émanant des établissements d'enseignement et de recherche français ou étrangers, des laboratoires publics ou privés.

Cross metathesis of (-)- β -pinene, (-)-limonene and terpenoids derived from limonene with internal olefins

Luciana Sarmento Fernandes,^{a,b} Dalmo Mandelli,^b Wagner A. Carvalho,^b Elsa Caytan,^a Cédric Fischmeister,^a Christian Bruneau^a*

^a Univ Rennes, CNRS, ISCR (Institut des Sciences Chimiques de Rennes) - UMR6226, 35000 Rennes, France ^b Centro de Ciências Naturais e Humanas, Universidade Federal do ABC, Santo André, Brazil

ABSTRACT

The straightforward functionalization of sterically demanding α,α -disubstituted double bonds of β -pinene, (-)-limonene and (-)-limonene terpenoids has been achieved *via* cross metathesis with internal olefins. The reactions are catalyzed by second generation ruthenium catalysts in dimethyl carbonate as green solvent or under neat conditions. This transformation provides a clean process for the access to functionalized bulky cyclic terpenes where the terminal double bond generates a trisubstituted olefin.

Keywords: Cyclic terpenes, Olefin metathesis, Ruthenium catalyst, Sustainable chemistry

1. Introduction

Terpenes and terpenoids represent a wide class of natural products including linear molecules, cyclic structures and even polymers, derived from the isoprene unit [1]. Some of them are very abundant in nature, others are produced in huge amount in agrochemical industry. For instance the world production of turpentine containing mainly cyclic terpenes is estimated at 350.000 tons/year [2] and the production of limonene from the fruit juice industry could reach 65.000 tons/year [3]. Beside the current applications of these natural and renewable products in the fields of fragrances and flavors in cosmetic and food industry [1], their transformation into value-added products *via* sustainable processes is of highest economical interest. Oxidation, epoxidation, hydroformylation, hydrogenation, isomerization, rearrangement of terpenes, most of these catalytic transformations taking advantage of the presence of at least one carbon-carbon double bond in the initial molecule have been successfully achieved [4-8]. Olefin metathesis is also a clean catalytic transformation with high potential for direct modification of unsaturated natural products that has been applied to fatty acid derivatives [9,10], phenylpropanoids [11]

1

and terpenes [12] mainly in the presence of ruthenium catalysts. Cross metathesis is especially well adapted for the incorporation of a functional group into acyclic monoterpenes equipped with a terminal or prenyl double bond with cross metathesis partners featuring a terminal double bond such as acrylic [13-15] and allylic substrates [16]. On the other hand, to our knowledge, only one example of cross metathesis of a cyclic terpene (limonene) with a terminal olefin (hex-1-ene) in the presence of the second generation Grubbs catalyst Ru1 [17], has been reported [18]. However, cross metathesis of bulky cyclic terpenes such as β -pinene and camphene has been performed in satisfactory yields with an internal olefin, namely a N,O-protected prenylglycine, in the presence of the second generation Hoveyda catalyst Ru2 [19,20]. It must be noted that the favorable behavior of internal with respect to terminal olefins was also observed during cross metathesis of the same prenylglycine substrate with exomethylenecyclohexane derivatives substituted in α -position of the methylene double bond [21]. Another seminal result revealed that the non-functionalized internal 3-methylpent-2-ene was an effective partner for the cross metathesis with β -pinene under neat conditions in the presence of the second generation Grubbs catalyst [22]. Degradation of natural rubber via cross-metathesis with pure limonene or mandarin oil (mainly containing limonene) using Grubbs catalysts represent an interesting application in polymer chemistry [23]. Recently, we have shown that the utilization of the internal double bond of a symmetrical cross metathesis partner such as dimethyl fumarate, dimethyl maleate, fumaronitrile and 1,4-diacetoxybut-2-ene was very efficient and selective for the functionalization of β -pinene and limonene in the presence of ruthenium catalysts [24]. We now report that the cross metathesis with β -pinene and limonene can be applied to other internal olefins including 2-methylbut-2-ene and 1,4-dichlorobut-2-ene. The influence of oxygenated functional groups in the terpene partner has also been evaluated with terpenoids derived from limonene bearing a ketone and an epoxide group.

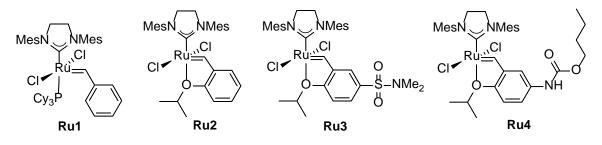
2. Experimental

All metathesis reactions were carried out with exclusion of air using Schlenk tube techniques. Dimethyl carbonate (DMC) was distillated and stored over activated 3 Å molecular sieves. NMR spectra were recorded at 400 MHz for ¹H and 100 MHz for ¹³C on a Bruker Ascend - Av III spectrometer. Chemical shifts are given in ppm *vs* TMS using the residual solvent (CDCl₃) signal as reference. Reactions were monitored using a Shimadzu 2014 gas

chromatograph equipped with a 30 m x 0.25 mm x 0.25 μ m Equity TM – 1 Fused Silica capillary column. Pure products were obtained by column chromatography on silica gel (Merck Silica Gel 60) or alumina using mixtures of heptane and ethyl acetate as the eluent. Products were further analyzed by GC-MS on a Shimadzu QP2010S apparatus.

The indexations of signals in ¹H and ¹³C NMR were based on COSY, HSQC and HMBC sequences and NOESY (800 ms mixing time) for structure determination.

The commercially available substrates were used as received. (-)- β -Pinene (98 %) was purchased from Acros Organics. The other terpene derivatives (-)-limonene (96%), (+)-carvone (98%), (+)-*trans*-limonene epoxide (97%) were supplied by Aldrich. The cross metathesis partners 2-methylbut-2-ene (>95%), dimethyl maleate (97%) and *cis*-1,4-dichlorobut-2-ene (97%) were purchased from Aldrich. The cross metathesis reactions were investigated with the commercially available second generation Hoveyda-Grubbs ruthenium catalyst **Ru2**, the Zhan catalyst **Ru3** and **Ru4** (Scheme 1). **Ru2** CAS 301224-40-8, **Ru4** CAS 1025728-57-7 were offered by Umicore and **Ru3** CAS 918870-76-5 was supplied by Strem.



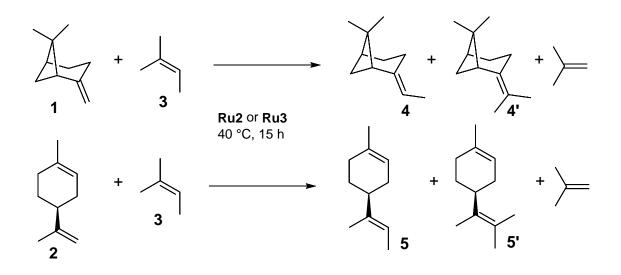
Mes: 2,4,6-trimethylphenyl (mesityl)

Scheme 1. Various ruthenium catalysts used in this study

3. Results and discussion

3.1. Cross metathesis of β -pinene and (-)-limonene with 2-methylbut-2-ene

After demonstrating the efficient cross metathesis of sterically hindered cyclic terpenes with symmetrical maleate and fumarate bearing an electron-deficient carbon-carbon double bond [24], we attempted the cross metathesis of (-)- β -pinene **1** and (-)-limonene **2** with the purely aliphatic 2-methylbut-2-ene **3** with various ruthenium catalysts (Scheme 2).



Scheme 2. Cross metathesis of (-)-β-pinene 1 and (-)-limonene 2 with 2-methylbut-2-ene 3

In addition to the expected *E*- and *Z*-stereoisomers, the utilization of a non-symmetrical internal olefin might generate two families of products (4, 4' and 5, 5'). The reactions were investigated with the two second generation ruthenium catalysts **Ru2** and **Ru3**. They were performed in dimethyl carbonate (DMC) as a green solvent [25] or without solvent at 40 °C with various concentrations of reagents and catalyst loadings. When the reaction was carried out in DMC, a fourfold excess of **3** with respect to the terpene was introduced and hexadecane was used as internal standard to evaluate the conversion of the terpene and yield of product by gas chromatography. When the reaction was performed under neat conditions, an excess of 13 equivalents of **3** with respect to the terpene was used. The first experiments were carried out at 40 °C in DMC with 2.5 and 5 mol% of catalysts **Ru2** and **Ru3** during 15 h (Table 1).

Under these conditions, good conversions were obtained but they were still limited to 78% with β -pinene **1** and 70% with limonene **2** and. Because the final products differ from the starting terpene by only one methyl group, it was anticipated that their separation would be difficult and that reaching very high conversion was compulsory to isolate the pure cross metathesis products **4** and **5**. The utilization of 2-methylbut-2-ene **3** both as reagent and solvent led to higher conversions and the addition of the catalyst in two portions allowed to reach 93% conversion of limonene (entry 14) and full conversion of β -pinene (entry 5).

In these metathesis reactions, the Hoveyda catalyst **Ru2** was slightly more efficient than the Zhan catalyst **Ru3**. In both cases, the GC analysis of the crude reaction mixture revealed the presence of a major peak (more than 93 area%), and the proton NMR spectra showed the presence of an ethylenic proton centered at 5.05 ppm for the pinene derivative **4** and 5.25 ppm

for the limonene product **5**. In agreement with this result the GC/MS analysis gave a molecular weight of 150 corresponding to $C_{11}H_{18}$.

		-		-	
Entry	Catalyst	3/1 or 3/2	Solvent	Conversion	Yield ^b
	(mol%)	molar ratio		(%)	(%)
β-pinen	ne 1				
1	Ru2 (2.5)	4	DMC	78	4 72
2	Ru3 (2.5)	4	DMC	78	4 73
3	Ru2 (2.5)	13	Neat	97	4 92
4	Ru3 (2.5)	13	Neat	87	4 81
5	Ru2 $(2.5 + 1)^{c}$	13	Neat	100	4 97 (56) ^d
6	Ru3 $(2.5 + 1)^{c}$	13	Neat	86	4 82
(-)-limo	onene 2				
7	Ru2 (2.5)	4	DMC	65	5 60
8	Ru2 (5.0)	4	DMC	70	5 66
9	Ru3 (2.5)	4	DMC	62	5 58
10	Ru3 (5.0)	4	DMC	65	5 61
11	Ru3 (5.0)	13	Neat	71	5 67
12	Ru2 (5.0)	13	Neat	82	5 76
13	Ru3 (2x2.5) ^c	13	Neat	76	5 72
14	Ru2 (2x2.5) ^c	13	Neat	93	5 87 (60) ^d

Table 1. Cross metathesis of terpenes 1 and 2 with 2-methylbut-2-ene 3^a

^a General conditions: terpene (100 mg, 0.7 mmol), 2-methylbut-2-ene (2.8 mmol in DMC, 9.1 mmol for neat), DMC (2 mL), 40 °C, 15 h, conversion and yield were determined by GC using hexadecane as internal standard. ^b GC Yield in **4** and **5**. ^c first portion (15 h), second portion (8 h). ^d Isolated yield in parenthesis.

The cross metathesis of the bulky terpenes 1 and 2 with 2-methylbut-2-ene 3 appeared to be regioselective leading to the sole formation of 4 and 5 featuring a trisubstituted double bond with elimination of isobutene. Products 4' and 5' were not observed (Scheme 2). This regioselectivity is opposite to what was usually observed in cross metathesis with 2-methylbut-2-ene. Indeed, this simple trisubstituted olefin has been used efficiently for the introduction of a *gem*-dimethyl terminal end to monosubstituted double bonds of model compounds [26], and in particular the transformation of allyl into prenyl groups for preparation or modification of

natural products such as amino acid derivatives [27], flavonoids, coumarines, chromanones, quinolinones [28], in most cases in the presence of the Grubbs second generation catalyst Ru1 under mild conditions. However, in some cases, the reverse regioselectivity was observed during these prenylation reactions [29] leading to up to 15% of disubstituted double bond starting from a sterically demanding o, o'-diacetoxy allylphenyl structure [29a]. The cleavage of methyl oleate containing an internal double bond via cross metathesis with 2-methylbut-2ene revealed that both regioselectivities could be obtained depending on the nature of the catalyst [30]. The cross-metathesis of a sterically hindered vinylheterocyclic substrate with 2-methylbut-2-ene in the presence of the catalyst **Ru2** yielded a mixture of the two regioisomers in a disubstituted/trisubstituted double bond ratio of 2.4/1.0 [31]. The regioselectivity leading to the formation of a 1,2-disubstituted double bond is also exemplified by the cross metathesis of 2-methylbut-2-ene with *n*-butyl acrylate in which the *trans-n*-butyl crotonate was formed in 83% yield [26] due to the higher reactivity of the alkene than the acrylate to generate a ruthenium ethylidene species, as also observed under stoichiometric conditions from the first generation cyclohexyl ester ruthenium carbene RuCl₂(PCy₃)₂(=CHCO₂Cy) and 2-methyl-1pentene [32]. The above examples reveal that the formation of gem-dimethyl olefins is favoured starting from terminal olefins without bulky neighbouring groups, typically allylic fragments, whereas the introduction of steric hindrance, which result in very constrained ruthenacyclobutane intermediates, or electron deficiency at the cross metathesis partner, make the other regioselectivity possible and sometimes preponderant.

Our results are also in line with the calculations of Tlenkopatchev, who predicted that in olefin cross metathesis of β -pinene with trisubstituted olefins the less substituted ruthenium carbene ([Ru=CHMe as compared to [Ru=CMe₂ in this case) was the most reactive [22]. The reverse regioselectivity would lead to the formation of a tetrasubstituted double bond with a bulky environment, which is also less favorable. It can be noted that the selectivity in the cross metathesis of β -pinene with **3** was much higher with the Hoveyda catalyst **Ru2** than in the reaction of β -pinene with (*Z*)-3-methyl-2-pentene in the presence of the Grubbs catalyst **Ru1**, which led to a mixture of the two regioisomers in a trisubstituted/tetrasubstituted ratio of 58:16 [22]. The stereochemistry of the created double bonds was determined by NMR and it was found that the *E*-isomers **4** and **5** were the major products. The stereochemistry was determined using 1D gradient selective NOESY and NOESY, respectively (Figure 1) (see ESI). The very high selectivity in favor of the *E*-isomers was probably due to the presence of a large excess of **3** and high conversion, which promoted secondary cross metathesis of **4** and **5** with **3** in the presence of the second generation ruthenium catalyst leading to isomerization into the thermodynamically favored *E*-isomers and therefore to an increased *E*-stereoselectivity, as observed in other cases of cross metathesis [33].

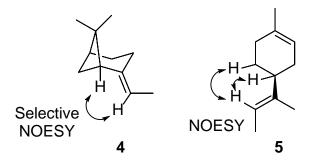
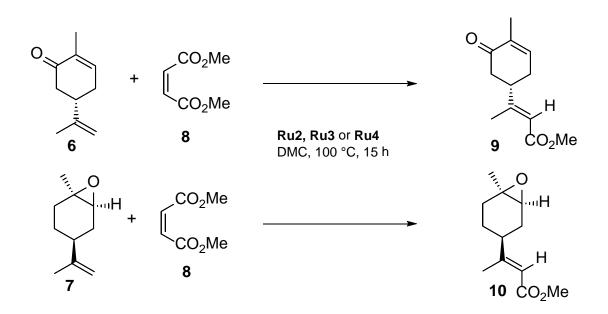


Figure 1. Determination of structures of 4 and 5 by NOESY experiments

3.2. Cross metathesis of limonene-derived terpenoids with dimethyl maleate

The cross metathesis of (+)-carvone **6** and (+)-*trans*-limonene epoxide **7** with dimethyl maleate was attempted with the reaction conditions previously established with β -pinene **1** and (-)-limonene **2** [24]. It must be noted that in this case the reactions carried out without solvent were also productive but did not improve the results. The reactions were thus carried out in DMC with a concentration of terpenoid of 0.74 mol/L at 100 °C for 15 h with a fourfold excess of dimethyl maleate (Scheme 3).



Scheme 3. Cross metathesis of (+)-carvone 6 and (+)-*trans*-limonene epoxide 7 with dimethyl maleate 8

From (+)-carvone **6**, conversions of about 50% were obtained with **Ru2** and **Ru4** [34] with a catalyst loading of 5 mol% (Table 2). The addition of the catalyst in two equal portions of 2.5 mol% did not improve the result obtained directly with 5 mol% of catalyst (entries 2, 3 and 4, 5). **Ru3** provided low conversions (entries 6, 7). GC analysis of the crude reaction mixture indicated that the two stereoisomers of **9** were formed in a ratio of 66:34, which was confirmed by ¹H NMR analysis from the integrations of the two signals of the C(4)-H protons at centered at 2.8 and 4.4 ppm. The ethylenic protons C(9)-H of the newly created ethylenic double bond in the two stereoisomers presented the same chemical shift centered at 5.70 ppm but the NOESY spectrum of the mixture showed a correlation between the ethylenic proton in the major isomer with the C(4)-H of the carvone ring centered at 2.80 ppm, whereas the C(4)-H of the minor stereoisomer centered at 4.40 ppm did not show any interaction with the C(9)-H proton. The interaction of the C(9)-H with the C(10)H₃ group was observed only in the minor stereoisomer at 1.87 ppm. These two observations clearly indicated that the *E*-stereoisomer was the major product.

Entr	Catalyst	Conversion	Yield	E/Z
	(mol%)	(%)	(%)	ratio
(+)-car	vone 6			
1	Ru2 (2.5)	40	34	67/33
2	Ru2 (5.0)	52	49 (37) ^c	66/34
3	Ru2 (2x2.5) ^b	49	45	65/35
4	Ru4 (5.0)	48	43	68/32
5	Ru4 (2x2.5) ^b	48	42 (37) ^c	67/33
6	Ru3 (2.5)	38	32	67/33
7	Ru3 (5)	37	31	67/33
(+)- <i>t</i> epoxi	<i>trans</i> -limonene de 7			
8	Ru2 (5)	82	nd	65/35
9	Ru4 (5)	74	nd (13) ^c	65/35

 Table 2. Cross metathesis of (+)-carvone 6 and (+)-trans-limonene epoxide 7 with dimethyl

 maleate 8^a

^a General conditions: terpenoid (0.7 mmol), dimethyl maleate (2.8 mmol, 4 equiv.), DMC (1 ml), 100 °C, 15 h, conversion and yield were determined by GC using tetradecane as internal standard, nd: not determined. ^b first portion (15 h), second portion (8 h). ^c Isolated yield in parenthesis.

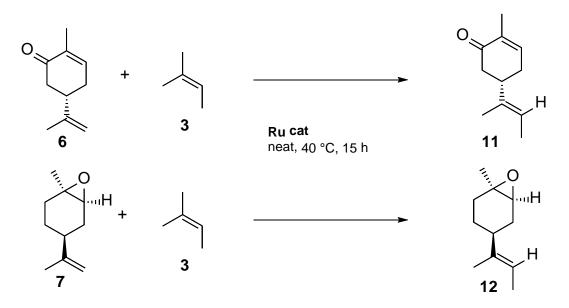
From (+)-*trans*-limonene epoxide **7**, **Ru2** and **Ru4** led to conversions of 82 and 75%, respectively, into **10**. The two cross metathesis stereoisomers were produced in a ratio of 65:35 as shown by GC analysis of the crude mixture. Similarly, NOESY experiments showed that in the major *E*-isomer, the acrylic C(9)-H proton (at 5.65 ppm) was correlated with protons at C(3), C(4) and C(5), whereas in the minor *Z*-isomer, the ethylenic proton at C(9) (5.61 ppm) was correlated with the methyl protons at C(10) (1.77 ppm) only.

3.3. Cross metathesis of limonene-derived terpenoids with 2-methylbut-2-ene 3

As was observed with the terpenes **1** and **2**, the cross metathesis of the terpenoids **6** and **7** with 2-methylbut-2-ene **3** (Scheme 4) were most efficiently achieved under neat conditions with the Hoveyda catalyst **Ru2** at 40 °C (Table 3). The addition of the catalyst in two portions was beneficial with both substrates to reach full conversion. It can be noted that **Ru3** showed similar catalytic activity as **Ru2** (entry 5), but **Ru4** appeared to be less efficient (entry 7). The *E*/*Z* ratio for **11** and **12** were about 93:7 as determined by GC of the crude reaction mixture. In the ¹H NMR of the mixture of inseparable *Z*- and *E*-stereoisomers of **11**, only C(4) exhibited a well separated distinct chemical shift. The major isomer signal was in the range 2.55-2.68, whereas the minor isomer was in the range 3.15-3.38, both of them as multiplets with the same shape. The NOESY experiments showed no interaction between the ethylenic C(9)-H proton (quadruplet at 5.26 ppm) and the C(4)-H centered at 3.25 ppm, whereas it was observed with the other isomer with a signal centered at 2.60 ppm, confirming the *E*-stereochemistry of the major product.

For the (+)-*trans*-limonene epoxide **7**, the best result was obtained at 40 °C under neat conditions with **Ru2** added in two portions corresponding to 2.5 mol% each (Table 3, entry 6). A conversion of 99% was obtained and product **12** was isolated in 34% yield as a mixture of stereoisomers. The GC analysis of the crude mixture of the reaction performed with **Ru2** gave an E/Z ratio of 93:7, which is comparable to the results obtained with limonene. **Ru4** in this case was much less active leading to only 49% conversion under the same conditions (Table 3, entry 7). The proton NMR showed the presence of only one major product and it was not possible to identify specific signals of the minor stereoisomer. However, the NOESY spectrum

indicated an interaction of the ethylenic C(9)-H proton (quadruplet at 5.19 ppm) with the C(11)H₃ methyl group (doublet at 1.54 ppm) but none with the C(10)-H₃ methyl group appearing as a singlet at 1.52 ppm, revealing that the major product was the *E*-isomer.



Scheme 4. Cross metathesis of (+)-carvone 6 and (+)-*trans*-limonene epoxide 7 with 2-methylbut-2-ene 3

Table 3. Cross metathesis of (D)-carvone 6 and (+)-*trans*-limonene epoxide 7 with2-methylbut-2-ene 3^a

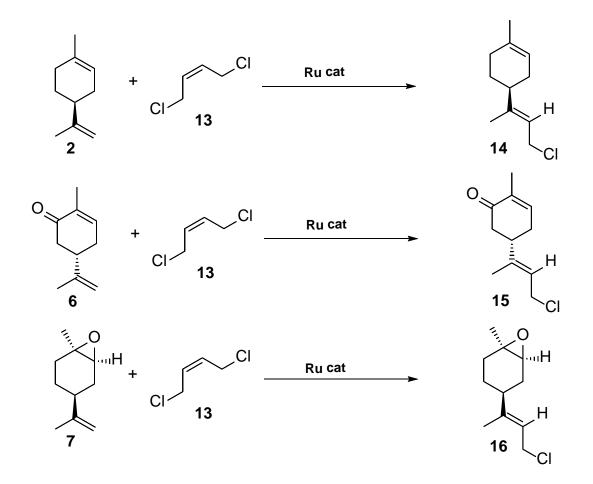
Entry	Catalyst	Solvent	Conversion	Yield		
	(mol%)		(%)	(%)		
(+)-carvone 6						
1	Ru2 (2.5)	DMC	82	75		
2	Ru3 (2.5)	DMC	68	61		
3	Ru2 (5)	Neat	92	86		
4	Ru2 $(2.5 + 1)^{b}$	Neat	98	95 (73) ^c		
5	Ru3 (2x2.5) ^b	Neat	96	91 (58) ^c		
(+)- <i>trans</i> -limonene epoxide 7						
6	Ru2 (2x2.5) ^b	Neat	99	89 (34) ^c		
7	Ru4 (2x2.5) ^b	Neat	49	40		

^a General conditions: terpenoid (100 mg, 0.7 mmol), 2-methylbut-2-ene (2.8 mmol in DMC, 9.1 mmol for neat), DMC (1 mL), 40 °C, 15 h, conversion and yield were determined by GC using tetradecane as internal standard. ^b first portion (15 h), second portion (8 h). ^c Isolated yield in parenthesis.

3.4. Cross metathesis of limonene-derived terpenoids with cis-1,4-dichlorobut-2-ene

We initially attempted the cross metathesis of the bulky terpenes 1 and 2 with allyl chloride featuring a terminal double bond but these attempts were unsuccessful. Following the success obtained with the electron deficient dimethyl maleate and the neutral 2-methylbut-2ene, we investigated the behavior of the electronically intermediate *cis*-1,4-dichlorobut-2-ene (Scheme 5). We attempted the cross metathesis of (-)-limonene 2 with the symmetrical internal olefin cis-1,4-dichlorobut-2-ene at 100 °C with catalysts Ru2 and Ru3. In DMC or under neat conditions, the conversions of the terpene were very high, reaching 86 and 95%, respectively. However the GC analysis revealed the presence of numerous products and non-selective transformations. The temperature was thus reduced to 50 °C and the reactions were performed with catalysts Ru2, Ru3 and Ru4 at 2.5 mol% catalyst loading in DMC with a twofold amount of 13 or without solvent in the presence of 13 equivalents of 13. With these cross metathesis partners, the best conditions were obtained in DMC and the conversion after 15 h reached 68-73% (Table 4, entries 1-3). The conversion was not improved when a second portion of catalyst was added. Under neat conditions, the conversion were located in the range 36-47% and no beneficial effect was obtained with a higher catalyst loading of 5 mol% (Table 4, entries 4-6). The GC analyses of the crude mixture revealed incomplete but clean reactions with only one peak for the new product 14. Similarly the NMR analyses showed the presence of a major stereoisomer with only trace amount of the minor isomer. The new terpene derivative 14 was difficult to purify by usual chromatography on silica, which led to very low isolated yield, but acceptable results were obtained with elution over alumina. The NOESY spectrum of the isolated product showed that the $C(11)H_2$ protons with a chemical shift of 4.12 ppm were in strong interaction with the protons of the $C(10)H_3$ group at 1.72 ppm, confirming again in this case the *E*-stereoselectivity of the cross metathesis.

For (+)-carvone **6** and (+)-*trans* limonene epoxide **7**, the same tendency was observed and it was possible to reach 52 and 68% conversion, respectively, in DMC at 50 °C in the presence of 2.5 mol% of **Ru2** (Table 4, entries 7 and 9). Here again, the isolation of the final products proved to be difficult by column chromatography, where partial decomposition was anticipated, may be due to the presence of a chloro group in allylic position. Despite these difficulties, samples of the new terpenoids derivatives **15** and **16** were isolated in 12 and 15% yield, respectively.



Scheme 5. Cross metathesis of (-)-limonene 2, (+)-carvone 6, and (+)-*trans*-limonene epoxide 7 with *cis*-1,4-dichlorobut-2-ene 13

In both cases, the GC analysis of the crude reaction mixture displayed only one peak for the formed products. Proton NMR did not allow to identify stereoisomers, only in the ¹³C NMR very small signals could be attributed to a minor isomer. Finally, NOESY experiments suggested that the *E*-isomers were the major products (see SI). These results are in line with our previous observations with *cis*-1,4-diacetoxybut-2-ene [24].

Entry	Catalyst	13/2, 13/6	Solvent	Conversion	Yield
	(mol%)	or 13/7		(%)	(%)
		molar ratio			
(-)-limon	ene 2				
1	Ru2 (2.5)	2	DMC	73	35 (28)
2	Ru2 (2x2.5) ^b	2	DMC	69	-
3	Ru4 (2.5)	2	DMC	68	30 (23)
4	Ru2 (2.5)	13	Neat	36	-
5	Ru2 (5)	13	Neat	37	-
6	Ru3 (2.5)	13	Neat	47	-
(+)-carvo	one 6				
7	Ru2 (2.5)	4	DMC	52	37 (12) ^c
8	Ru2 (5.0)	13	Neat	39	-
(+)-trans	-limonene epoxid	e 7			
9	Ru2 (2.5)	4	DMC	68	(15) ^c
10	Ru4 (2.5)	4	DMC	64	-

Table 4. Cross metathesis of limonene derivatives with *cis*-1,4-dichlorobut-2-ene 13^a

^a General conditions: terpenoid (100 mg, 0.7 mmol), 1,4-dichlorobut-2-ene (1.4 mmol in DMC, 9.1 mmol for neat), DMC (1 mL), 50 °C, 15 h, conversion and yield were determined by GC using tetradecane or hexadecane as internal standard. ^b first portion (15 h), second portion (8 h). ^c Isolated yield in parenthesis.

4. Conclusion

The strategy developed for cross metathesis of the sterically hindered β -pinene and (-)-limonene with symmetrical internal olefins such as fumarate, maleate or malonitrile has been extended to the non-symmetrical 2-methylbut-2-ene. With this non-functional trisubstituted alkene, the cross metathesis with second generation ruthenium catalysts provided selectively a new trisubstituted double bond at 40 °C with high efficacy. The reaction operated better under neat conditions and led to the *E*-products with very high stereoselectivity. The introduction of oxygenated functionalities such as a ketone or an epoxide in (+)-carvone and

(+)-*trans*-limonene epoxide did not inhibit the cross metathesis with any of the cross metathesis partners and the reactivities followed the general rule found for terpenes. For all the metathesis reactions that were investigated, the second generation Hoveyda type catalysts **Ru2**, **Ru3** and **Ru4** that are robust and commercially available, exhibited relatively similar reactivities demonstrating the feasibility of these difficult cross metathesis with bulky substrates. For an optimization study, the search for the best catalyst would be necessary. The utilization of internal olefins instead of terminal olefins as cross metathesis partners with bulky cyclic terpenes and terpenoids constitutes an elegant route for the straightforward functionalization of their α , α -disubstituted terminal double bond. All cross metathesis products are new compounds and should be evaluated for valuable properties.

Acknowledgements

The authors acknowledge CAPES-COFECUB for support to the project no. PHC 884-17 (France) and 883/2017 (Brazil); D. M. and W. A. C. thank CNPq (project 312288/2019-0 and 404843/2018-2); FAPESP (2018/01258-5, 2017/24931-4 and 2016/05006-5), CAPES (Finance Code 001) and the Multi-User Central Facilities (CEM/UFABC) for the experimental support. Finally, L. S. F. thanks the CAPES-COFECUB grant 88887.144564/2017-00, FAPESP BEPE 2019/18981-4 and FAPESP 2015/26787-2 for scholarships. Umicore is thanked for supplying the ruthenium catalysts M72 (**Ru2**) and M73 (**Ru4**).

References

- S. Zwenger, C. Basu, Biotechnol. Mol. Biol. Rev. 3 (2008) 1-7, https://doi.org/10.5897/BMBR2008.0001.
- [2] M.H. Alma, T. Salan, Proc. Petrochem. Oil Ref. 18 (2017) 1-12, http://www.ppor.az/jpdf/MehmetHakkiAlma-1(2017).PDF
- [3] Industry Report Summary of Limonene Market Size, Price, 2016-2023
 <u>https://foreverest.cn/news-list/industry-report-summary-of-limonene-market-size-price-2016-2023</u>, *Posted on 2017/04/19*.
- [4] W. Schwab, C. Fuchs, F.C. Huang, Eur. J. Lipid Sci. Technol. 115 (2013) 3-8, https://doi.org/10.1002/ejlt.201200157.
- [5] K.A.D. Swift, *Top. Catal.* **2004**, *27*, 143-155, https://doi.org/10.1023/B:TOCA.0000013549.60930.da

- [6] J.L.F. Monteiro, C.O. Veloso, *Top. Catal.* 2004, 27, 169-180, https://doi.org/10.1023/B:TOCA.0000013551.99872.8d
- [7] N. Ravasio, F. Zaccheria, M. Guidotti, R. Psaro, *Top. Catal.* 2004, 27, 157-168, https://doi.org/10.1023/B:TOCA.0000013550.28170.6a
- [8] M. Malko, A.K. Antosik, A. Wroblewska, Z. Czech, K. Wilpiszewska, P. Miadlicki, B. Michalkiewicz, Pol. J. Chem. Technol. 19 (2017) 50-58, https://doi.org/10.1515/pjct-2017-0067.
- [9] T. Jacobs, A. Rybak, M.A.R. Meier, Appl. Catal. A: Gen. 353 (2009) 32-35, https://doi.org/10.1016/j.apcata.2008.10.026.
- [10] a) X. Miao, P.H. Dixneuf, C. Fischmeister, C. Bruneau, Green Chem. 13 (2011) 2258-2271, https://doi.org/10.1039/c1gc15377c; b) R. Malacea, C. Fischmeister, C. Bruneau, J.-L. Dubois, J.-L. Couturier, P.H. Dixneuf, *Green Chem.* 2009, *11*, 152-155, https://doi.org/10.1039/b816917a; c) A. Dupé, M. Achard, C. Fischmeister, C. Bruneau, ChemSusChem 5 (2012) 2249-2254, https://doi.org/10.1002/cssc.201200320.
- [11] H. Bilel, N. Hamdi, C. Fischmeister, C. Bruneau, ChemCatChem 12 (2020) 5000-5021, https://doi.org/10.1002/cctc.202000959.
- [12] C. Bruneau, C. Fischmeister, D. Mandelli, W.A. Carvalho, E.N. dos Santos, P.H. Dixneuf, L. Sarmento Fernandes, Catal. Sci. Technol. 8 (2018) 3989-4004, https://doi.org/10.1039/c8cy01152d.
- [13] E. Borré, T.H. Dinh, F. Caijo, C. Crévisy, M. Mauduit, Synthesis 13 (2011) 2125-2130, https://doi.org/10.1055/s-0030-1260605.
- [14] H. Bilel, N. Hamdi, F. Zagrouba, C. Fischmeister, C. Bruneau, Green Chem. 13 (2011)
 1448-1452, https://doi.org/10.1039/c1gc15024c.
- [15] J. Xu, E.J.E. Caro-Diaz, L. Trzoss, E.A. Theodorakis, J. Am. Chem. Soc. 134 (2012) 5072-5075, https://dx.doi.org/10.1021/ja300807e.
- [16] H. Bilel, N. Hamdi, F. Zagrouba, C. Fischmeister, C. Bruneau, Catal. Sci. Technol. 4 (2014) 2064-2071, https://doi.org/10.1039/c4cy00315b.
- [17] M. Scholl, S. Ding, C.W. Lee, R.H. Grubbs, Org. Lett. 1999, 1, 953-956, https://doi.org/10.1021/ol990909q.
- [18] R.T. Mathers, K.C. McMahon, K. Damodaran, C.J. Retarides, D.J. Kelley, Macromolecules 39 (2006) 8982-8986, https://doi.org/10.1021/ma061699h.
- [19] Z.I. Wang, W.R. Jackson, A.J. Robinson, Org. Lett. 15 (2013) 3006-3009, https://doi.org/10.1021/ol401194h.

- [20] S.B. Garber, J.S. Kingsbury, B.L. Gray, A.H. Hoveyda, J. Am. Chem. Soc. 122 (2000) 8168-8179, https://doi.org/10.1021/ja001179g.
- [21] I.C. Stewart, C.J. Douglas, R.H. Grubbs, Org. Lett. 10 (2008) 441-444, https://doi.org /10.1021/ol702624n.
- [22] S. Gutiérrez, M.A. Tlenkopatchev, Polym. Bull. 66 (2011) 1029-1038, https://doi.org/10.1007/s00289-010-0330-x.
- [23] A. Martínez, S. Gutiérrez, M.A. Tlenkopatchev, Molecules 17 (2012) 6001-6010, https://doi.org/10.3390/molecules17056001.
- [24] L. Sarmento Fernandes, D. Mandelli, W.A. Carvalho, C. Fischmeister, C. Bruneau, Catal. Commun. 135 (2020) 105893, https://doi.org/10.1016/j.catcom.2019.105893.
- [25] X. Miao, C. Fischmeister, C. Bruneau, P.H. Dixneuf, ChemSusChem 1 (2008) 813-816, https://doi.org/10.1002/cssc.200800074.
- [26] A.K. Chatterjee, D.P. Sanders, R.H. Grubbs, Org. Lett. 4 (2002) 1939-1942, https://doi: 10.1021/ol0259793.
- [27] a) J. Elaridi, W.R. Jackson, A.J. Robinson, Tetrahedron: Asymmetry 16 (2005) 2025-2029, https://doi:10.1016/j.tetasy.2005.05.003; b) B.J. van Lierop, W.R. Jackson, A.J. Robinson, Tetrahedron 66 (2010) 5357-5366, https://doi:10.1016/j.tet.2010.05.068.
- [28] a) S.O. Simonetti, E.L. Larghi, T.S. Kaufman, Org. Biomol. Chem., 14 (2016) 2625-2636, https://doi: 10.1039/c5ob02680f; b) C. Schultze, S. Foß, B. Schmidt, Eur. J. Org. Chem. (2020) 7373-7384, https://doi.org/10.1002/ejoc.202001378; c) G. Kwesiga, A. Kelling, S. Kersting, E. Sperlich, M. von Nickisch-Rosenegk, B. Schmidt, J. Nat. Prod. 83 (2020) 3445-3453, https://dx.doi.org/10.1021/acs.jnatprod.0c00932; d) C. Schultze, B. Schmidt J. Org. Chem. 83 (2018) 5210-5224, https://doi: 10.1021/acs.joc.8b00667; e) J. Magolan, M.J. Coster, J. Org. Chem. 74 (2009) 5083-5086, https://doi: 10.1021/jo900613u.
- [29] a) S. Tischer, P. Metz, Adv. Synth. Catal. 349 (2007) 147-151, https://doi: 10.1002/adsc.200600454; b) P. Pahari, J. Rohr, J. Org. Chem. 74 (2009) 2750-2754, https://doi: 10.1021/jo8025884.
- [30] A. Sytniczuk, A. Kajetanowicz, K. Grela, Catal. Sci. Technol. 7 (2017) 1284–1296, https://doi: 10.1039/c6cy02623k.
- [31] R.R. Sapkota, J.M. Jarvis, T.M. Schaub, M.R. Talipov, J.B. Arterburn, ChemistryOpen 8 (2019) 201-205, https://doi: 10.1002/open.201800296.
- [32] M. Ulman, T.R. Belderrain, R.H. Grubbs, Tetrahedron Letters 41 (2000) 4689-4693, https://doi.org/10.1016/S0040-4039(00)00696-1.

- [33] a) T. Ritter, A. Hejl, A.G. Wenzel, T.W. Funk, R.H. Grubbs, Organometallics 25 (2006) 5740-5745, https://doi.org/10.1021/om0605200; b) D.R. Anderson, T. Ung, G. Mkrtumyan, G. Bertrand, R.H. Grubbs, Y. Schrodi, Organometallics 27 (2008)563-566, https://doi.org/10.1021/om7008028.
- [34] D. Rix, F. Caijo, I. Laurent, F. Boeda, H. Clavier, S.P. Nolan, M. Mauduit, J. Org. Chem. 73 (2008) 4225-4228, https://doi.org/10.1021/jo800203d.