

Guiding the Honeybee Navigation System Using the Second-Harmonic Line Width of 456 nm Nd:GdVO4 Laser to Prevent CCD Phenomenon

Fatemeh Mohammadi, Mohammad Amin Bozorgmanesh

► To cite this version:

Fatemeh Mohammadi, Mohammad Amin Bozorgmanesh. Guiding the Honeybee Navigation System Using the Second-Harmonic Line Width of 456 nm Nd:GdVO4 Laser to Prevent CCD Phenomenon. Fifth International Conference on Science and Technology of Electrical, Computer and Mechanical Engineering of Iran, May 2021, Téhéran, Iran. hal-03278156v1

HAL Id: hal-03278156 https://hal.science/hal-03278156v1

Submitted on 5 Jul 2021 (v1), last revised 5 May 2023 (v2)

HAL is a multi-disciplinary open access archive for the deposit and dissemination of scientific research documents, whether they are published or not. The documents may come from teaching and research institutions in France or abroad, or from public or private research centers. L'archive ouverte pluridisciplinaire **HAL**, est destinée au dépôt et à la diffusion de documents scientifiques de niveau recherche, publiés ou non, émanant des établissements d'enseignement et de recherche français ou étrangers, des laboratoires publics ou privés.



Guiding the Honeybee Navigation System Using the Second-Harmonic Line Width of 456 nm Nd:GdVO₄ Laser to Prevent CCD Phenomenon

Fatemeh Mohammadi¹, Mohammad Amin Bozorgmanesh^{2,*}

1- Department of Physics, University of Kurdistan, Sanandaj, Iran 2^* - Department of Electrical Engineering, Shiraz Branch, Islamic Azad University, Shiraz, Iran

Corresponding Author's E-mail: mohammadamin.bozorgmanesh@gmail.com

Abstract

Today, one of the biological problems is electromagnetic pollution in the environment. The intensity of electromagnetic radiation is so pervasive that it is now known as a form of latent and silent pollution. The study of the biological effects of these waves on the growth and development of living insects - such as bees - are considered by many scientific communities around the world. However, the response of honey/wild bees to traps designed to selectively stimulate bee light receptors by fluorescent light indicated that selective arousal of the blue light receptor type was highly attractive. In this paper, to selectively stimulate the blue light receiver in bee species in order to guide the bee navigation system to return to its hive and prevent the colony collapse disorder (CCD) phenomenon, high-efficiency continuous laser emission by second-harmonic line width of 456 nm Nd:GdVO4 laser is proposed.

Keywords: Electromagnetic Waves, Colony Collapse Disorder (CCD) Phenomenon, Bee Navigation System, Nd:GdVO4 Laser, Fluorescent Blue Light.

1. INTRODUCTION

Increasing use of radio, television, radar and telecommunication towers and high pressure stations has increased the amount of electromagnetic radiation in the environment [1].

Large amounts of magnetic radiation in the environment are generated by mobile telecommunication towers. Insects and small creatures are the first living organisms to be affected by this radiation. Some bee species are, however, becoming extinct due to not returning to their hive, which is called colony collapse disorder (CCD). Studies show that radio frequencies and electromagnetic waves have deceptive biological effects and in turn, disrupt the functioning of biological systems of living organisms and lead to their destruction [2].

If the number of masts and cell phones increases, honey bees may become extinct in the coming decades. Studies have shown that radiation at 900 MHz is very bioactive and changes the physiological function of living organisms [3]. Bees, in general, are arthropods that are key species in the ecosystem that pollinate more than 90 commercial products around the world [4]. The increase in deaths in bee colonies around the world has led to a phenomenon in which the number of bees in the hive decreases rapidly without leaving any signs of disease [5].

According to literatures, it is reported that radio frequency and electromagnetic radiation have misleading biological effects that disrupt the functioning of biological systems of living organisms [6].

However, to selectively stimulate the blue light receiver in honey bee in order to guide the bee navigation system to return to its hive and prevent the colony collapse disorder (CCD) phenomenon, high-efficiency continuous laser emission by second-harmonic line width of 456 nm Nd:GdVO₄ laser is proposed. The beam is conducted By SHG process with a nonlinear crystal BiB₃O₆ (*BiBO*) under laser diode 880 nm pumping with emission level of ${}^{4}F_{2}$.



2. The Effect of Electromagnetic Waves on Honey Bees

EMF electromagnetic fields, also known as electric fog pollution, are known as a form of latent and silent pollution. Electromagnetic waves are widely used in modern technology and communication [7]. Due to various mobile phone sources, however, radio and microwave frequency pollution is considered an important factor in reducing the population of insects such as honey bees [9, 8]. The CCD phenomenon occurs when worker bees leave the hive to collect food and never return to the hive; this occurs when the hive population suddenly disappears [10]. Some scientists believe that the new CCD phenomenon occurs due to electromagnetic radiation. Recent studies show that the mortality of many animals and insects, such as bees, birds and bivalves, is due to exposure to the EMR field [11, 12, 13]. In his study on the effect of pollution caused by electromagnetic waves of mobile phone antennas on honeybee, Balmori (2009) found that microwave and radio frequency contamination creates a weird potential to reduce the population of animals and plants near mobile towers [14].

3. Magnetic Navigation System in Honey Bees

Honey bees sometimes fly more than 12 km from the hive to collect food [15]. Using the sense of sight and smell, they mark the environment around the hive and use them to find and track the way back to the hive [16]. In addition to being signaled by sight and smell, the bees are able to detect the earth's electromagnetic fields and waves and use them as navigation means [18, 17]. However, there are two types of magnetic navigation systems in honey bees:

A) Magnetic navigation system based on magnetic structure [19]: due to the presence of a type of bacterium with magnetic properties called Fe_3O_4 that is the bee's abdomen and reacts to the magnetic field [21,20]. This property gives the bees the ability to sense even minor changes in the field lines. If these delicate structures are exposed to the least amount of magnetic pollution, they will disrupt the bee's navigation system [22].

B) Chemical magnetic navigation system [23]: also known as light-dependent magnetic sense, it conducted by cryptochrome (a receiver of blue ultraviolet rays in plants and animals [24]).

Honey/wild bees benefit from a composite imaging system consisting of ultraviolet, blue, and green light receptors. Color space models show details of how the visual signal received by these light receptors is processed at the neural surface by the bee's brains [25]. Ostroverkhova et al. studied the response of bees to traps with different spectral characteristics under certain outdoor conditions. Extraordinary absorption of a wide range of honey bee species is reported in a highly unrefined blue fluorescent trap in the 480-420 nm spectral range of UV rays. Analyzing the spectral characteristics of fluorescent and non-fluorescent traps and their relationship with the number of honey bees absorbed in each trap, they found that fluorescent blue light in the range of 480-430 nm is particularly attractive to bees. Figure 1 below shows the average number of bees adsorbed to each trap per day within the range of light receptor sensitivity. The properties of the traps used by Ostroverkhova et al., are summarizes in Table 1.

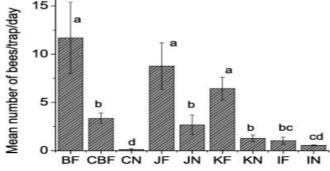



Fig. 1. Average number of honey bees absorbed per trap per day (bars) in the range of light receptor sensitivity [26]



BF (Blue fluorescent)	None	Blue	430 nm
CN (Clear non-fluorescent)	None	Clear	None
CBF (Clear blue	CN+paint 1 ^a	Clear	435 nm
fluorescent)	$CN+paint 2^{a}$	Green	512 nm
GF (Green fluorescent)	CN+R3895 ^b	Green ("Chroma Key	None
GN (Green non-	CN+R685 [°] +paint 1 [°]	Green") ^c	435 nm
fluorescent)	CN+R68 S ^D	Blue ("parry Sky Blue") ^c	None
JF (Blue fluorescent)	CN+R3825 ^b +paint 1 ^a	Blue ("parry Sky Blue")	435 nm
JN (Blue non-fluorescent)	CN+R3825 [®]	Blue ("Congo Blue") ^c	None
KF (Blue fluorescent)		Blue ("Congo Blue")	435 nm
KN (Blue non-fluorescent)	CN+R3495 ^b +paint 1 ^a	Purple ("Fuchsia") ^c	None
IF (Purple fluorescent)	CN+R3495	Purple ("fuchsia")	
IN (Purple non-fluorescent)		Turple (Tuensia)	

3. Guiding Honeybee Navigation System Using the Second-Harmonic Line Width of 456 nm Nd:GdVO4 Laser

High efficiency continuous wave emission in the second harmonic line width of 456 nm Nd:GdVO4 laser is generated by direct pumping of a diode with a wavelength of 808 nm to the level of ${}^{4}F_{\frac{5}{2}}$ and 880 nm to the level of ${}^{4}F_{\frac{3}{2}}$. By modifying the water performance under pumping 880 nm, it was observed that approximately 3.8 watt is generated at a wavelength of 456 nm from Nd:GdVO4 laser with $M^{2} = 1.4$ and $\eta_{0a} = 0.274$ at laser medium with %0.4 thickness and a BiBO crystal with dimensions of $3 \times 3 \times 12$ mm³ is produced as a frequency doubler in a Z-type cavistrap; which is totally unique source of excitation of the blue light receiver type.

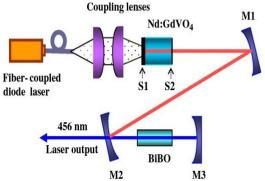


Fig. 2. Schematic diagram of experimental settings for the doubled frequency of the 456 nm blue laser; the distance from S1 to M1, from M1 to M2 and from M2 to M3 mirrors are 110, 400 and 56 mm, respectively [27].

Citing studies on the inherent superiority of color in honey bees - which showed that targets with higher spectral purity and visual stimuli at 480-430 nm are stronger absorbers than other wavelengths [26] - the Second-Harmonic line width of 456 nm Nd:GdVO4 laser is proposed to use the blue laser light to guide the bees track back to the hive and prevent the CCD phenomenon since the beam is a more efficient source than fluorescent traps.



In order to collect, analyze and study a subject, there are different methods such as finite element method, finite volume method (numerical methods for approximate solution of differential equations), field research, statistical methods, case study, review paper [28-32]. Review paper, however, is used in the current paper.

4. CONCLUSIONS

The suggestion for controlling the honey bee colony population is to use laser light at the bee colony site. These findings could be a powerful tool for beekeepers and farmers. For example, if farmers need to pollinate their crops, they can use laser blue light to attract the bees for pollination. The technique is also used by beekeepers to guide bees to track the path back to the hive and prevent CCD.

Honey bees have shown a stronger response to fluorescent traps in the range of 430 to 480 nm. The paper aimed to stimulate blue light receptors in honey bees by high efficiency continuous wave emission in the second harmonic line width of 456 nm Nd:GdVO4 laser which is generated by direct pumping of a diode with a wavelength of 808 nm to the level of ${}^{4}F_{\Xi}$ and 880 nm to the level of ${}^{4}F_{\Xi}$.

5. References

- 1. Vargas-Chaves, I., Gómez-Rey, A., & Ibáñez-Elam, A. (2020). Contaminación electromagnética y principio de precaución de norma crepuscular a criterio jurídico vinculante. *Revista Guillermo de Ockham*, 18(1), 55-67.
- Halašová, E., Tóthová, B., Sivoňová, M. K., Okajčeková, T., Škovierová, H., Špánik, P., ... & Frivaldský, M. (2020, May). Effect of acute intermediate frequency electromagnetic field exposure on human neural cells. In 2020 ELEKTRO (pp. 1-6). IEEE.
- 3. Erdoğan, Y., & Cengiz, M. M. (2019). Effect of Electromagnetic Field (EMF) and Electric Field (EF) on Some Behavior of Honeybees (Apis mellifera L.). *bioRxiv*, 608182.
- 4. Sivani, S., & Sudarsanam, D. (2012). Impacts of radio-frequency electromagnetic field (RF-EMF) from cell phone towers and wireless devices on biosystem and ecosystem-a review. *Biology and Medicine*, 4(4), 202.
- Gallai, N., Salles, J. M., Settele, J., & Vaissière, B. E. (2009). Economic valuation of the vulnerability of world agriculture confronted with pollinator decline. *Ecological economics*, 68(3), 810-821.
- 6. Gultekin, D. H., & Siegel, P. H. (2020). Absorption of 5G radiation in brain tissue as a function of frequency, power and time. *IEEE Access*, 8, 115593-115612.
- Sutherland, W. J., Butchart, S. H., Connor, B., Culshaw, C., Dicks, L. V., Dinsdale, J., ... & Gleave, R. A. (2018). A 2018 horizon scan of emerging issues for global conservation and biological diversity. *Trends in Ecology & Evolution*, 33(1), 47-58.
- 8. Hou, Y., Cheng, L., Zhang, Y., Yang, Y., Deng, C., Yang, Z., ... & Zheng, L. (2018). Enhanced flexibility and microwave absorption properties of HfC/SiC nanofiber mats. *ACS applied materials & interfaces*, *10*(35), 29876-29883.
- Kalayci, G., Cagirgan, A. A., Kaplan, M., Pekmez, K., Beyazit, A., Ozkan, B., ... & Arslan, F. (2020). The Role of Viral and Parasitic Pathogens Affected By Colony Losses in Turkish Apiaries. *Kafkas Üniversitesi Veteriner Fakültesi Dergisi*, 26(5).
- 10. Tesovnik, T., Zorc, M., Ristanić, M., Glavinić, U., Stevanović, J., Narat, M., & Stanimirović, Z. (2020). Exposure of honey bee larvae to thiamethoxam and its interaction with Nosema ceranae infection in adult honey bees. *Environmental Pollution*, 256, 113443.
- 11. Hayes, M. A., Hooton, L. A., Gilland, K. L., Grandgent, C., Smith, R. L., Lindsay, S. R., ... & Goodrich-Mahoney, J. (2019). A smart curtailment approach for reducing bat fatalities and curtailment time at wind energy facilities. *Ecological Applications*, 29(4), e01881.



- 12. Sainudeen Sahib, S. (2011). Impact of mobile phones on the density ofhoneybees. Journal of public adm inistration and policy research, 3, 131-117
- 13. Sharma, V. P., & Kumar, N. R. (2010). Changes in honeybee behaviour and biology under the influence of cellphone radiations. *Current* Science(Bangalore), 98(10), 1376-1378.
- 14. Balmori, A. (2009). Electromagnetic pollution from phone masts. Effects on honeylife. *Pathophysiology*, *16*(2-3), 191-199.
- 15. Ratnieks, F. L., Balfour, N. J., & Carreck, N. L. (2018). Have suitable experimental designs been used to determine the effects of neonicotinoid insecticides on bee colony performance in the field?. *Journal of Apicultural Research*, *57*(4), 586-592.
- 16. Collett, T. S., & Collett, M. (2002). Memory use in insect visual navigation. *Nature Reviews Neuroscience*, 3(7), 542-552.
- 17. Parke, W. C. (2020). Electric and Magnetic Fields in Life. In *Biophysics* (pp. 183-204). Springer, Cham.
- 18. Pall, M. L. (2018). Wi-Fi is an important threat to human health. *Environmental research*, *164*, 405-416.
- 19. Natan, E., Fitak, R. R., Werber, Y., & Vortman, Y. (2020). Symbiotic magnetic sensing: raising evidence and beyond. *Philosophical Transactions of the Royal Society B*, 375(1808), 20190595.
- Wajnberg, E., Rossi, A. L., & Esquivel, D. M. S. (2017). Titanium and iron titanium oxide nanoparticles in antennae of the migratory ant Pachycondyla marginata: an alternative magnetic sensor for magnetoreception?. *Biometals*, 30(4), 541-548.
- 21. Natan, E., Fitak, R. R., Werber, Y., & Vortman, Y. (2020). Symbiotic magnetic sensing: raising evidence and beyond. *Philosophical Transactions of the Royal Society B*, *375*(1808), 20190595.
- Stanimirović, Z., Glavinić, U., Ristanić, M., Aleksić, N., Jovanović, N., Vejnović, B., & Stevanović, J. (2019). Looking for the causes of and solutions to the issue of honey bee colony losses. *Acta Veterinaria*, 69(1), 1-31.
- Shao, Y., Tian, H. Y., Zhang, J. J., Kharrati-Koopaee, H., Guo, X., Zhuang, X. L., ... & Wu, D. D. (2020). Genomic and phenotypic analyses reveal mechanisms underlying homing ability in pigeon. *Molecular Biology and Evolution*, 37(1), 134-148.
- Mao, Z., He, S., Xu, F., Wei, X., Jiang, L., Liu, Y., ... & Yang, H. Q. (2020). Photoexcited CRY1 and phyB interact directly with ARF6 and ARF8 to regulate their DNA-binding activity and auxin-induced hypocotyl elongation in Arabidopsis. *New Phytologist*, 225(2), 848-865.
- Heath, S. L., Christenson, M. P., Oriol, E., Saavedra-Weisenhaus, M., Kohn, J. R., & Behnia, R. (2020). Circuit mechanisms underlying chromatic encoding in Drosophila photoreceptors. *Current Biology*, 30(2), 264-275.
- Ostroverkhova, O., Galindo, G., Lande, C., Kirby, J., Scherr, M., Hoffman, G., & Rao, S. (2018). Understanding innate preferences of honey bee species: responses to wavelength-dependent selective excitation of blue and green photoreceptor types. *Journal of Comparative Physiology A*, 204(7), 667-675.
- 27. Zhang, J., Xia, J., Fu, X., & Zhai, P. (2016). Diode-Pumped Yb: S-FAP Thin-Disk Laser Operating at 985 nm and the Second-Harmonic Generation at 492.5 nm. *Journal of Russian Laser Research*, 37(4), 411-415.
- 28. Mobasseri, S., & Soltani, H. (2013). Impact of driving style on fuel consumption. *Nature and Science*, *11*, 87.
- 29. Mobasseri, S., & Soltani, H. (2014). Traffic noise and it's measurement methods. Advances in *Environmental Biology*, 1277-1285.
- 30. Mobasseri, S., & Mobasseri, M. (2017). A Comparative Study Between ABS and Disc Brake System Using Finite Element Method.
- Mobasseri, S. (2017). Investigation of the effect of hemolymph circulation in veins on the biomechanical behavior of insect wings. MS Thesis, Department of Mechanical Engineering, Marvdasht Branch, Islamic Azad University, Marvdasht, Iran.
- 32. Mobasseri, S., Sadeghi, M., Janghorban, M., & Tounsi, A. (2020). Approximated 3D nonhomogeneous model for the buckling and vibration analysis of femur bone with femoral defects. *Biomaterials and Biomechanics in Bioengineering*, 5(1), 25-35.