

# A Scalable MapReduce Similarity Join Algorithm Using LSH

Sébastien Rivault, Mostafa Bamha, Sébastien Limet, Sophie Robert

# ▶ To cite this version:

Sébastien Rivault, Mostafa Bamha, Sébastien Limet, Sophie Robert. A Scalable MapReduce Similarity Join Algorithm Using LSH. [Research Report] LIFO, Université d'Orléans, INSA Centre Val de Loire. 2021. hal-03276756v2

# HAL Id: hal-03276756 https://hal.science/hal-03276756v2

Submitted on 2 Sep 2021

**HAL** is a multi-disciplinary open access archive for the deposit and dissemination of scientific research documents, whether they are published or not. The documents may come from teaching and research institutions in France or abroad, or from public or private research centers. L'archive ouverte pluridisciplinaire **HAL**, est destinée au dépôt et à la diffusion de documents scientifiques de niveau recherche, publiés ou non, émanant des établissements d'enseignement et de recherche français ou étrangers, des laboratoires publics ou privés.

## A Scalable MapReduce Similarity Join Algorithm Using LSH

Sébastien RIVAULT · Mostafa BAMHA · Sébastien LIMET · Sophie ROBERT

Abstract. Similarity Joins are recognized to be among the most useful data processing and analysis operations. A similarity join is used to retrieve all data pairs whose distances are smaller than a predefined threshold  $\lambda$ . In this paper, we introduce the *MRS-join* algorithm to perform similarity joins on large trajectories datasets.

The MapReduce model and a randomized LSH (Local Sensitive Hashing) keys redistribution approach are used to balance load among processing nodes while reducing communications and computations to almost all relevant data by using distributed histograms.

A cost analysis of *MRS-join* algorithm shows that our approach is insensitive to data skew and guarantees perfect balancing properties, in large scale systems, during all stages of similarity join computations. These performances have been confirmed by a series of experiments using the Fréchet distance on large datasets of trajectories from real world and synthetic data benchmarks.

**Keywords:** Similarity-Join operations, Local Sensitive Hashing (LSH), MapReduce model, Data Skew, Hadoop framework.

#### 1 Introduction

Parallel joins have been widely studied and efficiently implemented on distributed architectures [3-5, 15, 16]. However, all the existing parallel join approaches cannot be used in the case of similarity-joins because no hashing or sorting technique makes it possible to find all potentially similar data pairs. So, all the data pairs must be compared which requires a Cartesian product computation. This can have a disastrous effect on performance and limit the scalability for large datasets processing [21]. Therefore, it is of utmost importance to efficiently implement scalable similarity join algorithms on large scale systems.

The aim of this paper is to focus on similarity joins on trajectories or time series. Trajectories or time series are seen as polygonal lines where each point belongs to  $\mathbb{R}^d$  with d the dimension of the trajectory. A similarity join consists in finding all the pairs of trajectories having a similarity distance smaller than a given threshold. Given two collections of trajectories R and S, the goal is to compute

$$R \bowtie_{\lambda} S = \{(U, V) \in R \times S \mid \operatorname{sim}(U, V) \leq \lambda\}$$

where sim(U, V) is a distance between two trajectories U and V and  $\lambda$  is the threshold parameter.

To compute a similarity score between two trajectories, several distances can be used depending on the use cases. We focus on the study of similarity join using the Fréchet distance. In the literature, this distance was used for the recognition of handwriting [22], the prediction of protein structures [22] as well as the study of moving objects [20].

The Fréchet distance is often explained by the following metaphor: a man holds his dog on a leash, both are walking on finite trajectories. Man and dog can vary their speeds but cannot turn back. The Fréchet continuous distance is the minimum length of the leash to connect man to his dog during the entire journey.

Although the Fréchet distance has been studied in detail in the literature, three challenging aspects related to modern systems have not yet been addressed for large scale similarity join computation:

- Scalability: The algorithm must be scalable and efficient on very large datasets processing,

Université Orléans, INSA Centre Val de Loire, LIFO EA 4022, France

E-mail: {Sebastien.Rivault,Mostafa.Bamha,Sebastien.Limet,Sophie.Robert}@univ-orleans.fr

- **Completeness**: The algorithm must be able to generate all the pairs of trajectories having a strong similarity,
- Insensitive to data skew: The algorithm must be insensitive to data skew while guaranteeing perfect balancing properties during all the stages of similarity join computations.

The motivation for these criteria comes from the huge amount of data collected by different applications. For example, a taxi or an Uber generates a sequence of locations throughout its taxi ride. This sequence of points in the space forms a trajectory. This leads to massive amounts of location data. For instance, the dataset ECML/PKDD (Porto)<sup>1</sup> contains 1.7 million trajectories from the rides of 442 taxis during one year. Uber is likely to generate trajectory dataset orders of magnitude larger than those generated from only 442 taxis. The amount easily exceeds the storage capacity and the processing capability of a single machine. Accordingly, a cluster of machines and scalable distributed algorithms are needed to process such large scale trajectory data. There are multiple and useful query operations on trajectory dataset like finding all taxis which share a route similar to a given trajectory. The trajectory similar search could help decision-making when building new roads, recommending faster taxi rides or more efficient customer care. It is also useful in domains like sports analytics or weather forecast. It also allows to build many advanced mining and learning tasks such as clustering and classification.

In this paper, we present an algorithm called *MRS-Join* (MapReduce Similarity Join) with provable guarantees that Scalability, Completeness and Insensitivity to data skew are met. We guarantee perfect balancing properties, among cluster processing nodes, during all MapReduce computation steps by using distributed histograms and randomized communication templates. To guarantee the scalability of the algorithm, it is not necessary to compute the distance between all the pairs of trajectories. Recently, a Locale sensitive hashing (LSH) family has been introduced for trajectories [13] for the Dynamic Time Warping (DTW) and the Fréchet distance. LSH is a hashing technique where near points are more likely to have a common partition than distant points. In the literature, the standard use of LSH to find strongly similar objects, is very efficient if the number of required iterations of LSH is low. We will, therefore, use this LSH family to reduce the search space and show results in terms of performance and quality.

The quality of the results is measured in terms of *recall* and *precision*. The *recall* is the fraction of the number of pairs of close trajectories correctly generated by the algorithm over the exact number of close trajectories, whereas *precision* corresponds to the fraction of the number of pairs of close trajectories correctly generated over the number of pairs of trajectories predicted as close.

In the literature, there is no distributed and scalable similarity join algorithm for trajectories using LSH. Many in-memory filtering-based similarity join algorithms provide exact algorithms [25,26] however, these results do not apply on very large datasets.

In the massively-parallel computation model, [17] presents an algorithm relying on LSH to approximate similarity joins to achieve output-optimal guarantees on the maximum load. However, this algorithm assumes that the dataset is not skewed. We primarily review that work and adapt it to our settings.

The remaining of this paper is organized as follows: Section 2 presents requirements for the understanding of the MRS-join algorithm. Section 3 describes the MRS-join algorithm with its complexity analysis. Experimental results presented in Section 4 confirm the efficiency of our approach. We then conclude in Section 5.

#### 2 Preliminaries

This section is organized as follows: Section 2.1 describes the MapReduce programming model; Section 2.2 explains the Fréchet distance and its computation; Section 2.3 introduces LSH and its associated algorithm for trajectories processing; Section 2.4 presents an algorithm called "Standard" which is the best approach to perform similarity join in high dimension using LSH; Section 2.5 explains distributed histograms and randomized communication templates.

#### 2.1 MapReduce programming model

MapReduce [11] is a simple yet powerful framework for implementing distributed applications without having extensive prior knowledge of issues related to data redistribution, task allocation or fault tolerance in large scale distributed systems.

<sup>&</sup>lt;sup>1</sup> Ecml/pkdd porto taxi data.

https://www.kaggle.com/c/pkdd-15-predict-taxi-service-trajectory-i

Google's MapReduce programming model presented in [11] is based on two functions: **map** and **reduce**, that the programmer is supposed to provide to the framework. These two functions should have the following parameters:

map:  $(k_1, v_1) \longrightarrow list(k_2, v_2)$ , reduce:  $(k_2, list(v_2)) \longrightarrow list(k_3, v_3)$ .

The user must write the **map** function that has two input parameters, a key  $k_1$  and an associated value  $v_1$ . Its output is a list of intermediate key/value pairs  $(k_2, v_2)$ . This list is partitioned by the MapReduce framework depending on the values of  $k_2$ , where all pairs having the same value of  $k_2$  belong to the same group.

The **reduce** function, that must also be written by the user, has two parameters as input: an intermediate key  $k_2$  and a list of intermediate values  $list(v_2)$  associated with  $k_2$ . It applies the user defined merge logic on  $list(v_2)$  and outputs a list of key/values  $list(k_3, v_3)$ .

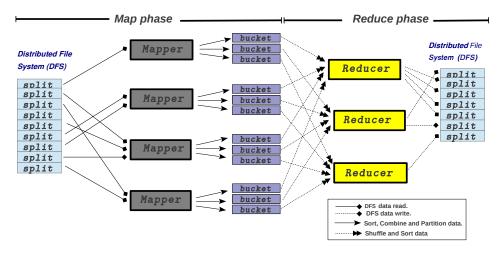


Fig. 1: MapReduce processing workflow.

In this paper, we used an open source version of MapReduce called Hadoop developed by "The Apache Software Foundation". The Hadoop framework includes a distributed file system called HDFS<sup>2</sup> designed to store very large files with streaming data access patterns.

For efficiency reasons, in Hadoop MapReduce framework, users may also specify a "Combine function", to reduce the amount of data transmitted from *Mappers* to *Reducers* during *shuffle* phase (see Fig 1). The "Combine function" is like a local reduce applied (at map worker) before storing or sending intermediate results to the *Reducers*. The parameters of **combine** function is:

**combine:** 
$$(k_2, list(v_2)) \longrightarrow (k_2, list(v_3))$$

To cover a large range of application needs in terms of computation and data redistribution, in Hadoop framework, the user can optionally implement two additional functions: **init**() and **close**() called before and after each **map** or **reduce** task. The user can also specify a "partition function" to send each key  $k_2$  generated in **map** phase to a specific *Reducer* destination. The *Reducer* destination may be computed using only a part of the input key  $k_2$ . The **partition** function is defined as:

```
partition: k_2 \longrightarrow Integer,
```

where the output of **partition** should be a positive number strictly smaller than the number of *Reducers* task. Hadoop's default **partition** function is based on "hashing" the whole input key  $k_2$ .

#### 2.2 Fréchet distance

Let U, V be two trajectories defined by theirs vertices  $U_0, ..., U_n$  and  $V_0, ..., V_m$ . We denote by  $U_{i,j}$  the subcurve  $(U_i, U_{i+1}, ..., U_j)$  from U. The continuous Fréchet distance is defined by viewing a trajectory as a continuous function  $U, V : [1, n] \to \mathbb{R}^d$  and interpolating between vertices with  $U_{i+\tau} = (1-\tau) * U_i + \tau * U_{i+1}$  with  $\tau \in [0, 1]$ .

<sup>&</sup>lt;sup>2</sup> HDFS: Hadoop Distributed File System.

Let  $\Phi_n$  be the set of all continuous and non-decreasing functions  $\phi$  from [0, 1] to [1, n]. Then the continuous distance of Fréchet is defined as follows:

$$d_F(U,V) = \inf_{\substack{\phi_1 \in \Phi_{|U|} \\ \phi_2 \in \Phi_{|V|}}} \max_{t \in [0,1]} \|U_{\phi_1(t)} - V_{\phi_2(t)}\|$$

Alt and Godau were the first in 1995 [1] to introduce a polynomial algorithm computing Fréchet distance in a discrete manner. The discrete distance of Fréchet is an approximation of the continuous distance that considers only the leash length when the man and his dog are located on the vertices of their respective trajectory. In the literature, it is proven that the discrete distance of Fréchet between two trajectories cannot be decided in strictly subquadratic time in the number of vertices of the trajectories unless the Strong Exponential Time Hypothesis is false [6]. Accordingly, the most efficient algorithms are quadratic [7]. By taking some realistic assumptions on the shape of the input curves, it is possible to approximate the distance in near-linear time [12]. More recently, during the ACM SIGSPATIAL GIS Cup 2017, the challenge was to develop an exact and efficient algorithm to select close trajectories and test quickly if two trajectories have a distance less than a threshold distance. Winner of the ACM SIGSPATIAL GIS Cup 2017 presented an algorithm using several heuristics [24]. The following filters are applied in the order where  $\lambda$  denotes a threshold distance.

- 1. For two trajectories, if the distance between two points with the same index on each trajectory is always less than  $\lambda$  then the Fréchet distance is necessarily smaller than  $\lambda$  [8];
- 2. This heuristic seeks to construct a traversal of U and V by minimizing the distance between the component of the traversal. The distance between  $U_0$  and  $V_0$  is computed; then for  $U_i$  and  $V_j$ , we match  $U_{i'}$  and  $V_{j'}$  for  $(i', j') \in \{(i+1, j), (i, j+1), (i+1, j+1)\}$  minimizing  $||U_{i'} - V_{j'}||_2$ . We exclude options that make i > nor j > m. If the two indexes arrive at the last points of each trajectory and the minimum distance at each iteration is less than the threshold distance, then the overall distance is less than the threshold distance [2];
- 3. For all the points of a trajectory, if there does not exist at least one point in the other trajectory having a distance less than  $\lambda$ , then the global distance is necessarily greater than  $\lambda$ . The heuristic [2] uses this idea to filter out trajectories that are at a distance greater than  $\lambda$ ;
- 4. If none of the previous filters returns a result, the discrete Fréchet distance is computed using the recursive implementation of the Alt and Godau algorithm [1] described in [2].

In the literature, improvements have been made, and a procedure using the concept of simplification is shown in [10]. We use this procedure in order to speed up the Fréchet distance computation.

#### 2.3 Local Sensitive Hashing (LSH)

Indyk and Motwani introduced an approximate search method [19] to simplify the search for the nearest neighbor in a high dimensional Euclidean space by using a hash function ensuring that close points are more likely collide than distant points. This strategy was subsequently extended to several distances and types of objects; it is characterized by the following definition.

Let two trajectories U and V, a distance measure d and the threshold distance  $\lambda$ . Given an approximation factor c > 1 and two probabilities  $p_1$  and  $p_2$  such that  $0 \le p_2 \le p_1 \le 1$ ,  $\mathcal{H}$  is a family of LSH functions, if it satisfies the following conditions for any hash function chosen uniformly  $g \in \mathcal{H}$ :

- 1. If  $d(U, V) \leq \lambda$  then  $P(g(U) = g(V)) \geq p_1$
- 2. If  $d(U, V) \ge c * \lambda$  then  $P(g(U) = g(V)) \le p_2$

Several LSH families have been introduced in the literature for the Fréchet distance. The oldest one was described by Indyk [18]. However, this strategy has exponential space complexity, which makes it impractical for our application.

Recently a LSH family, called  $\mathcal{G}_{\sigma}$ , was introduced by Driemel, Silvestri and Ceccarello [10,13]. It uses grids and transforms a trajectory into a sequence of grid points.

A grid  $G_{\sigma}^{t}$  of dimension d is defined by its origin t and its resolution  $\sigma$ . More formally, the canonical definition of a grid is as follows:

$$G_{\sigma}^{t} = \left\{ (x_1, \dots, x_d) \in \mathbb{R}^d \mid \forall i \in [1..d] \; \exists j \in \mathbb{N} : x_i = j * \sigma + t_i \right\}$$

The origin of the grid is chosen randomly in the half-open hypercube  $[0, \sigma]^d$  whereas the grid resolution parameter  $\sigma$  is fixed to  $\sigma = 4 * d * \lambda$  as in the experiments of LSH strategy in the paper [10]. The value  $\sigma = 4 * d * \lambda$ is not proven to be optimal, but produces good results in practice as our experiments will show.

For a given grid  $G_{\sigma}^{t}$ , the hash function associated to  $G_{\sigma}^{t}$  takes a trajectory U and produce a sequence of grid nodes as follows:

2. Add the node to the result sequence if it is different from the last added node.

The LSH family  $\mathcal{G}_{\sigma}$  is defined by  $\mathcal{G}_{\sigma} = \{G_{\sigma}^t \mid \forall t \in [0, \sigma[^d]\}$ . In the context of LSH, an element of this family is called a hash function (in other words  $G_{\sigma}^t$  denotes both the grid and its associated hash function). A LSH strategy consists in choosing an element of  $\mathcal{G}_{\sigma}$ . To generate a good proportion of all similar pairs of trajectories, several hash functions are used. We denote by  $L_K$  the number of iterations of the LSH strategy. For each iteration  $i, 1 \leq i \leq L_K$ , a hash function  $g_i$  is uniformly and independently selected from  $\mathcal{G}_{\sigma}$ . Since, the LSH family may report trajectories with distance in  $(\lambda, \sigma], R \Join_{\sigma} S$  will denote the similarity join output predicted by LSH.

#### 2.4 Standard algorithm to perform a similarity join using LSH

In order to compute a similarity join using LSH, an output optimal algorithm was described by [17]. By setting  $L_K = \frac{1}{n_1}$ , the algorithm is defined in three steps:

- 1. Randomly and independently select  $L_K$  hash functions  $g_1, ..., g_{L_K} \in \mathcal{G}_{\sigma}$ , and broadcast them to all servers.
- 2. For each trajectory t, emit a key/value pair  $\langle (i, g_i(t)), t \rangle$  for all  $i \in 1, ..., L_K$
- 3. Perform an equi-join on all copies of the pairs by treating  $(i, g_i(t))$  as the join attribute value, i.e., two trajectories U, V join if  $g_i(U) = g_i(V)$  for all i. For a pair of trajectories U, V, output them if  $dist(U, V) \leq \lambda$ .

As  $p_1$  is not defined according to the grid resolution  $\sigma$ , we present in the experiments several values of the iteration's number  $L_K$  and their results in terms of *recall* and *precision* parameters. During the third step (*Reducer* phase), the distance of Fréchet between all trajectories having a common key (join attribute value) will be computed.

Since the node sequences resulting from the LSH may require a lot of memory, a hashing function using the multiply-shift [23] is used to associate an integer to each sequence. i.e., if h a hashing function using the multiply-shift, a **key**  $(i, g_i(t))$  will be hashed by  $(i, h(g_i(t)))$ . To simplify notation of **keys** from each LSH iteration,  $H_i^j$  will denote the tuple  $(i, H^j)$  with  $H^j$  the sequence of hashed nodes of a given trajectory for  $i \in 1, ..., L_K$ .

#### 2.5 Distributed histograms

To reduce communication costs while guaranteeing perfect balancing properties among all processing nodes, a distributed histogram of the relation is constructed in the same manner as in [16]. This histogram is the association between a **key** and its frequency in both datasets R and S. Distributed histograms are used to generate communication templates, allowing to distribute only relevant data fairly during the join phase. Distributed histograms avoid the effects of data skew, due to the fact that data will be partitioned into buckets fitting in memory. For a set R, let us denote L(R) the set of **keys** of R and  $f_R^x$  the number of elements of R which have x as **key** (when it is clear from context x will be omitted).

**Definition 1** For a dataset R, a histogram is defined as a function  $\operatorname{Hist}_R$  that maps each element x of L(R) to its frequency  $f_R^x$ .

In order to distribute only relevant data, only **keys** which might be present in join result are present in the histogram. A **key** producing a result implies that none of its frequencies in R and S are zero. The set of **keys** which produce a result are in  $L(R) \cap L(S)$ . Thus, we can define a histogram for the similarity join  $R \Join_{\sigma} S$  which contains only relevant data.

## **Definition 2** Let Hist $(R \Join_{\sigma} S)$ be the function: $x \in L(R) \cap L(S) \to (f_R^x, f_S^x)$ .

Communication templates require a parameter which is denoted by  $f_{max}$ . This parameter defines the number of trajectories from a relation that a *Reducer* will have to store and process during the join. Owing to this parameter, the trajectories having a common **key** will be divided into several buckets (blocks), so that, each bucket can be loaded in memory.  $f_{max}$  is chosen in a manner that each bucket will fit in *Reducer*'s memory. This makes the *MRS-join* algorithm insensitive to the effects of data skew. Partitioning data into buckets guarantees that, all join tasks are generated in a manner that the input data for each join task will fit in the memory of processing nodes and never exceed a user defined size, even for highly skewed datasets.

For a key x belonging to the histogram  $\text{Hist}(R \Join_{\sigma} S)$  during the join, the communication templates will distribute all buckets according to one of the following three cases:

- If  $f_R^x < f_{max}$  and  $f_S^x < f_{max}$ (i.e. the key corresponds to low frequencies in both datasets R and S and holds in memory on a single *Reducer*),
- If  $f_R^x > f_{max}$  and  $f_R^x > f_S^x$ (i.e. the frequency in relation R is very high and is greater than in S), - If  $f_S^x > f_{max}$  and  $f_S^x > f_R^x$
- (i.e. conversely, the frequency in dataset S is higher than in R).

In the first case, the trajectories corresponding to the **key** x are sent to a single *Reducer*, without special processing, using hashing whereas in the following two cases, a preprocessing is performed to balance the join computation on several *Reducers*. Thus, for a given **key** x, the relation corresponding to the lowest frequency is replicated on several nodes while the relation having the highest frequency is distributed over these same nodes. An example of the second case where a **key** x is more frequent in the dataset R than S is shown in Figure 2.

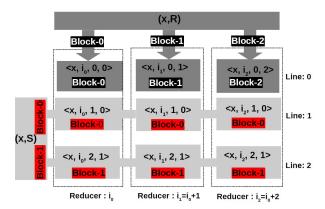


Fig. 2: Distribution of trajectories from R and replication of trajectories from S for a given key x.

In this example, each column corresponds to the data sent to a **reduce** task. All trajectories having the **key** x from the dataset R are divided into 3 buckets (blocks) and sent over 3 different *Reducer* tasks, whereas all trajectories corresponding to the **key** x from the dataset S are replicated on these tasks. To balance the load among processing nodes, the first **reduce** task identified by  $i_0$  is computed using a random integer which can be derived from the **key** x.

Appropriate MapReduce (Key,Value) pairs are used to ensure that the buckets are sorted in the correct order. To this end, each emitted tuple is of the form  $\langle \mathbf{key}, \mathrm{reducerId}, \mathrm{line}, \mathrm{bucketId} \rangle$ . The line value is used to ensure the order in the *Reducer* side. It is represented in Figure 2. The pairs are redirected by the **partition** function by means of the reducerId value. For a given *Reducer* task, the join is computed by using the following algorithm for each key corresponding to a high frequency:

- Store in memory the distributed buckets (i.e. the line is at zero);
- Compute the join with replicated buckets (i.e. line is greater than zero).

To use this communication template, the histogram must hold in memory. We present a new way to distribute it for multiple join attribute values. Distribution is based on the appearance of the **keys** in the different splits. When building the histogram, the identifiers of splits where the **key** appears are saved. This set of identifiers holds in memory even for very large datasets since a HDFS split corresponds by default to 128Mb. Since entries are compressed, the splits are consistent during all steps. To work, the job distribution must have as many **reduce** tasks as the number of splits. Let  $<\mathbf{x}$ ,  $((f_R^x, f_S^x), \text{splitId}^*)>$  be an entry of the distribution job of a **key**  $x \in L(R) \cap L(S)$ ,  $(f_R^x, f_S^x)$  its entry in the histogram and splitId\* the set of identifiers of split where the **key** xwas found. The algorithm is as follows for each entry of the histogram:

Mapper: Emit a pair  $\langle id, (x, (f_R^x, f_S^x)) \rangle$  for all  $id \in splitId*$ . Reducer: Write to HDFS all received values

During the next *Mapper* task requiring the distributed histogram, only retrieving their split identifier is needed to fetch and store in memory the *Reducer* corresponding output. Due to the fact that the size of distributed histogram does not depend on the global size of the entries, it fits in memory.

#### 3 MRS-Join: A scalable Similarity-join Algorithm using LSH

To compute similarity join,  $R \Join_{\lambda} S$ , of two datasets R and S for a threshold distance  $\lambda$ , we assume that input datasets are divided into splits (blocks) of data. These splits are stored in Hadoop Distributed File System (HDFS) and are also replicated on several nodes for reliability issues. Throughout this paper, for a dataset  $\Gamma \in \{R, S\}$ , we will use the following notations:

$\ \Gamma\ $	Number of entries or records in dataset $\Gamma$ ,
	Number of pages (or blocks of data) of $\Gamma$ ,
$\frac{ \Gamma }{\Gamma_i^{\rm map}}$	Fragment (set of $split(s)$ ) of $\Gamma$ affected to Mapper <i>i</i> ,
$\{\Gamma\}$	Set of identifiers of $split(s)$ of $\Gamma$ ,
$\ \{\hat{T}\}\ $	Number of identifiers of splits of $\Gamma$ . This number, is in general, very small since only the
	identifiers of <i>splits</i> are stored. We recall that HDFS default split size is 128Mb.
$\Gamma_j^{\text{split}}, j \in \{\Gamma\}$	Split identified by the integer $j$ belonging to $\Gamma$
$\Gamma_i^{\mathrm{red}}$ $L(\Gamma)$	Fragment of $\Gamma$ affected to Reducer $i$ ,
$L(\Gamma)$	Set of LSH keys of $\Gamma$ ,
$\Gamma(x), x \in L(\Gamma)$	Returns the <b>partition</b> (a subset) of $\Gamma$ corresponding to the LSH key $x$ ,
$\operatorname{Hist}(\Gamma_i^{\operatorname{map}})$	Histogram of fragment $\Gamma_i^{\text{map}}$ ; i.e., each <b>key</b> of $L(\Gamma_i^{\text{map}})$ have an entry in the histogram,
$\operatorname{Hist}(R \Join_{\sigma} S)$	Global histogram reduced to contain only the <b>keys</b> of $L(R) \cap L(S)$ .
$\operatorname{Hist}_{i}^{\operatorname{map}}(R \Join_{\sigma} S)$	Fragment of Hist $(R \Join_{\sigma} S)$ affected to Mapper <i>i</i> ,
$\operatorname{Hist}_{i}^{\operatorname{red}}(R \Join_{\sigma} S)$	Fragment of Hist $(R \Join_{\sigma} S)$ affected to Reducer <i>i</i> ,
$\operatorname{Hist}_{j}(R \Join_{\sigma} S)$	Part of Hist $(R \Join_{\sigma} S)$ needed by split $\Gamma_i^{\text{split}}$ ; all the <b>keys</b> of $L(R) \cap L(S) \cap L(\Gamma_i^{\text{split}})$ have
	an entry in the histogram. Note that the size of this histogram depends of the number of
	trajectories in a <i>split</i> ,
$\operatorname{Hist}(\Gamma)(x)$	Returns the frequencies associated to the <b>key</b> $x \in L(\Gamma)$ ,
$\overline{\mathrm{Hist}}(R \Join_{\sigma} S)$	Global histogram reduced of <b>partitions</b> contained in another <b>partition</b> . With $y \in L(R) \cap$
	$L(S)$ , all key $x \in L(R) \cap L(S) \setminus y$ such that $\Gamma(x) \subset \Gamma(y)$ are deleted. In addition, if
	$\Gamma(x) = \Gamma(y)$ , only one key among $x \cup y$ is saved. This histogram is smaller compared to
	$\operatorname{Hist}(R \Join_{\sigma} S),$
$\overline{\mathrm{Hist}}_j(R \bowtie_{\sigma} S)$	Part of $\overline{\text{Hist}}(R \Join_{\sigma} S)$ required to compute the <i>split</i> $\Gamma_j^{\text{split}}$ ,
$\overline{\Gamma}$	Subset of $\Gamma$ corresponding to keys that are present in the reduced histogram $\overline{\text{Hist}}(R \Join_{\sigma} S)$ ,
$L_K$	Number of iterations of the LSH strategy (it also corresponds to the number of LSH keys
	per trajectory),
$N_M$	Number of Mappers,
$N_R$	Number of Reducers,
$c_{r/w}$	Read/write cost of a page of data from Distributed File System (DFS),
$c_c$	Communication cost per page of data.
-	

We will describe the MRS-join algorithm while giving a cost analysis for each computation step. The O(...) notation only hides small constant factors: they only depend on the program's implementation, but neither on input datasets nor on processing machine parameters. MRS-join proceeds in 4 steps, including one or more MapReduce jobs. The Figure 3 represents the interactions between these different steps of the algorithm:

- **1** Compute LSH keys of each trajectory,
- A histogram of the join is computed to guarantee balanced communication patterns regardless the data distribution [16],
- The histogram computed previously is reduced to optimize the communication costs to only relevant data. All **keys** which have their **partitions** included in another **partition** are deleted,
- By using histogram, an efficient and scalable communication template scheme is generated and the distance between pairs of trajectories identified as similar is computed using the most efficient algorithm in the literature [2, 10] to generate similarity-join output.

#### 3.1 LSH keys computation

LSH keys of trajectories are computed using a MapReduce job where only a **map** phase is performed as shown in Figure 3.1.

In the input data, each trajectory is defined by a unique identifier, the tag of its data source (R or S) and its sequence of points. This step computes the  $L_K$  keys of each trajectory using the map function defined in the

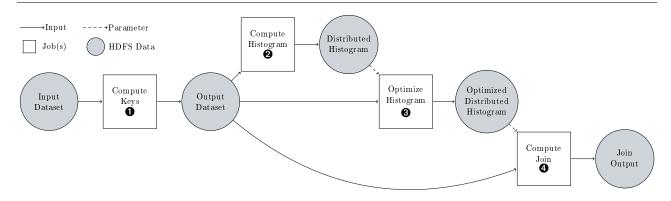


Fig. 3: MapReduce Similarity-join computation steps.

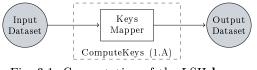


Fig. 3.1: Computation of the LSH keys.

algorithm 1.A. Before the start of this **map** phase, the  $L_K$  hash functions are randomly and uniformly selected from  $\mathcal{G}_{\sigma}$  and then stored in the HDFS.

Algor	Algorithm 1.A: ComputeKeys - MapReduce job <b>0</b>		
Map	$\mathbf{p}:$ <id, tag,="" trajectory=""> <math> ightarrow</math> <id, lsh_keys="" tag,="" trajectory,=""></id,></id,>		
i	nit:		
	Read from HDFS the $L_K$ hash function.		
	Compute lsh keys: the $L_K$ LSH <b>keys</b> of trajectory.		
E	Emit a key-value: <(id, tag, trajectory, lsh_keys)>.		

By noting  $N_p$ , the average number of points in input trajectories, the cost of this step is at most:  $Time(1.A) = O(\max_{i=0}^{N_M} c_{r/w} * |\Gamma_i^{map}| + L_K * N_p * ||\Gamma_i^{map}||).$ 

The first term  $c_{r/w} * |\Gamma_i^{\text{map}}|$  is the time to read trajectories from HDFS on *Mapper i*. The second term  $L_K * N_p * ||\Gamma_i^{\text{map}}||$  is the time needed to compute LSH **keys** of all the trajectories of the fragments affected to *Mapper i*. In order to reduce the number of *jobs*, it is possible to include this algorithm at the beginning of the following steps.

#### 3.2 Creation and distribution of the histogram

Once the **keys** have been computed for each trajectory, a histogram of the relation is computed. A histogram is the association between a key and its frequency both in R and S datasets. The aim of histograms is to identify the **keys** associated to high frequencies (these **keys** are generally those having a large effect on load imbalance among processing nodes). Identifying these **keys** will allow us to generate appropriate communication templates to avoid the effects of data skew while guaranteeing perfect balancing of load, among processing nodes, during all the steps of MapReduce similarity-join computations.

To distribute the trajectories equitably and efficiently using histograms, it is necessary to load the histogram in memory. The size of the global histogram depends on the size of the entry to be processed. Therefore, it is impossible to guarantee that it can hold in memory. However, when joining, a **map** function only processes its *split* data, it will not need the entire histogram. Therefore, a second *job* DistributeHistogram is needed to distribute the histogram entries according to their appearance in the different *splits*. These two *jobs* are represented by Figure 3.2 and will be described in the next two subsections.



Fig. 3.2: Distributed histogram computation steps.

#### 3.2.A Creation of the histogram step

The MapReduce job of histogram creation is described in Algorithm 2.A and a working example is shown in Figure 2.A. In order to compute frequencies of each **key**, the **map** phase emits for each trajectory and for all  $x \in lsh_keys$  a tuple of the form  $(0 \mid 1, 0 \mid 1, splitId)$ . The first two values depend on the data source of the trajectory. For a trajectory belonging to the dataset R, the tuple will be of the form (1, 0, splitId).

The *Combiner* computes the local frequencies of the current split  $\mathbb{H}_R$  and  $\mathbb{H}_S$  for each **key** by summing each column separately. *Reducers* sum up the frequencies received and filter out **keys** with zero frequency for a data source. The set of *splitId* where the **key** was found is saved in order to be able to distribute the global histogram during the *job* DistributeHistogram. For the sake of clarity, in the following examples the sequence of points forming a trajectory is never represented.

# Algorithm 2.A: CreateHistogram – Step A of MapReduce job O Map: $id, tag, trajectory, lsh_keys > \to <x, (0 | 1, 0 | 1, splitId) >$ $splitId \leftarrow$ getCurrentSplitId (); Emit a pair according to its data source for any $x \in lsh_keys$ : - <x, (1, 0, splitId) > when the trajectory belongs to R - <x, (0, 1, splitId) > when the trajectory belongs to S Combine: $<x, (token_R, token_S, splitId)^* > \to <x, (lf_R, lf_S, splitId) >$ Emit a pair $<x, (If_R, If_S, splitId) >$ . Reduce: $<x, (lf_R, lf_S, splitId) > \to <x, (f_R^x, f_S^x, splitId^*) >$ Compute the global frequencies in R and S. Compute the union of splitIds. Emit the pair $<x, (f_R, f_S, splitId^*) >$ if the key is present in R and S.

Example 2.A: Execution example of the CreateHistogram job.

Analysis of CreateHistogram job: The cost of the **map** phase is as follows. The term  $c_{r/w} * |\Gamma_i^{\text{map}}|$  is the time, for the Mapper *i*, to read its associated  $\Gamma_i^{\text{map}}$  fragment from HDFS. The term  $L_K * ||\Gamma_i^{\text{map}}||$  is the number of pairs emitted by Mapper *i*. The last term  $L_K * ||\Gamma_i^{\text{map}}|| * \log(L_K * ||\Gamma_i^{\text{map}}||)$  is the time required to sort the emitted pairs by the **map** function.

$$Time(2.A.Mapper) = O\left(\max_{i=0}^{N_M} c_{r/w} * |\Gamma_i^{\text{map}}| + L_K * \|\Gamma_i^{\text{map}}\| + L_K * \|\Gamma_i^{\text{map}}\| * \log(L_K * \|\Gamma_i^{\text{map}}\|)\right)$$

Emitted pairs are then combined, partitioned and sent to the different *Reducers*. The term  $L_K * \|\Gamma_i^{\text{map}}\|$  is the cost to compute the local frequencies. The term  $c_c * |\text{Hist}(\Gamma_i^{\text{map}})|$  is the required time for communication phase

between Mappers and Reducers.

$$Time(2.A. Combiner) = O\left(\max_{i=0}^{N_M} L_K * \|\Gamma_i^{\mathrm{map}}\| + c_c * |\mathrm{Hist}(\Gamma_i^{\mathrm{map}})|\right).$$

The different partitions are finally retrieved from the *Mappers*, the term

 $\|\operatorname{Hist}_{i}^{\operatorname{red}}(\Gamma)\|$  is the necessary time to compute the sum of the local frequencies and the union of *splitId* on the *Reducer i*. The term  $c_{r/w} * |\operatorname{Hist}_{i}^{\operatorname{red}}(R \Join_{\sigma} S)|$  is the cost for *Reducer i* to write the histogram to the HDFS. Therefore,

$$Time(2.A.Reducer) = O\left(\max_{i=0}^{N_R} \|\operatorname{Hist}_i^{\operatorname{red}}(\Gamma)\| + c_{r/w} * |\operatorname{Hist}_i^{\operatorname{red}}(R \Join_{\sigma} S)|\right).$$

This *job* will have the following cost:

Time(2.A) = Time(2.A.Mapper) + Time(2.A.Combiner) + Time(2.A.Reducer).

#### 3.2.B Histogram distribution

The global histogram is then distributed using DistributeHistogram *job* described in the 2.B algorithm. By setting the number of **reduce** tasks to be equal to the number,  $\|\{\Gamma\}\|$ , of splits of  $\Gamma$ , the output of a **reduce** task *j* corresponds to the histogram needed for the split  $\Gamma_j^{\text{split}}$ . For the following tasks requiring the histogram, it will therefore suffice to retrieve their splitId and read the output of this *job* associated with their splitId. An example of the output of the CreateHistogram *job* is shown in the Figure 2.B.

Algorithm 2.B: DistributeHistogram - Step B of MapReduce job 2
<b>Map:</b> $\langle x, (f_R, f_S, splitId^*) \rangle \rightarrow \langle splitId, (x, (f_R, f_S)) \rangle$   Emit a pair $\langle splitId, (x, f_R, f_S) \rangle$ for any splitId of the union computed previously.

**Reduce:**  $\langle splitId, (x, (f_R, f_S)) \rangle \to \langle x, (f_R, f_S) \rangle$ | Emit a pair  $\langle x, (f_R, f_S) \rangle$  for all the received values.

$$\begin{array}{c} (H_0^0, (2, \ 2, \ \{1, \ 2\})) \\ (H_1^3, (1, \ 1, \ \{2\})) \end{array} \qquad \overbrace{\begin{subarray}{c} \mbox{subarray}}^{(I)} \\ <2, \ (H_0^0, (2, \ 2)) > \\ <2, \ (H_1^3, (1, \ 1)) > \end{array} \end{array} \begin{array}{c} <1, \ (H_0^0, (2, \ 2)) > \\ <2, \ (H_1^3, (1, \ 1)) > \end{array} \begin{array}{c} \mbox{subarray} \\ <2, \ (H_1^3, (1, \ 1)) > \end{array} \end{array} \begin{array}{c} \mbox{subarray} \\ <2, \ (H_0^0, (2, \ 2)) > \\ <2, \ (H_1^3, (1, \ 1)) > \end{array} \end{array} \begin{array}{c} \mbox{subarray} \\ <2, \ (H_1^3, (1, \ 1)) > \end{array} \end{array} \begin{array}{c} \mbox{subarray} \\ \mbox{subarray} \\ <2, \ (H_1^3, (1, \ 1)) > \end{array} \end{array} \begin{array}{c} \mbox{subarray} \\ \mbox{subarray} \\ \mbox{subarray} \\ <2, \ (H_1^3, (1, \ 1)) > \end{array} \begin{array}{c} \mbox{subarray} \\ \mb$$

Example 2.B: Execution example of DistributeHistogram job.

Analysis of DistributeHistogram job: Each Mapper reads its fragment of the histogram, thus the cost is  $c_{r/w} * |\text{Hist}_i^{\text{map}}(R \Join_{\sigma} S)|$ . For each entry in the histogram, there is a maximum of  $||\{\Gamma\}||$  pairs sent. The cost of this step corresponds to the term  $||\{\Gamma\}|| * ||\text{Hist}_i^{\text{map}}(R \Join_{\sigma} S)||$ . The term  $||\{\Gamma\}|| * ||\text{Hist}_i^{\text{map}}(R \Join_{\sigma} S)|| * \log(||\{\Gamma\}|| * ||\text{Hist}_i^{\text{map}}(R \Join_{\sigma} S)||)$  corresponds to the time required to sort the intermediate results on the Mapper *i*. The intermediate results are then sent; at the cost of  $c_c * ||\text{Hist}_i^{\text{map}}(R \Join_{\sigma} S)|| * ||\{\Gamma\}||$ . Therefore, this mapper's step requires at most:

$$Time(2.B.Mapper) = O\left(\max_{i=0}^{N_M} c_{r/w} * |\operatorname{Hist}_i^{\operatorname{map}}(R \Join_{\sigma} S)| + ||\{\Gamma\}|| * ||\operatorname{Hist}_i^{\operatorname{map}}(R \bowtie_{\sigma} S)|| + ||\{\Gamma\}|| * ||\operatorname{Hist}_i^{\operatorname{map}}(R \bowtie_{\sigma} S)|| + ||\{\Gamma\}|| * ||\operatorname{Hist}_i^{\operatorname{map}}(R \bowtie_{\sigma} S)|| * \log(||\{\Gamma\}|| * ||\operatorname{Hist}_i^{\operatorname{map}}(R \bowtie_{\sigma} S)||) + c_c * |\operatorname{Hist}_i^{\operatorname{map}}(R \bowtie_{\sigma} S)| * ||\{\Gamma\}||\right).$$

Each fragment processed by a **reduce** function corresponds to a necessary histogram of a *split*. There are several **reduce** tasks executed on the *Reducer i*. Each of these tasks has an identifier *j* such as  $j \in 0..||\{\Gamma\}||$ , since the number of **reduce** tasks is set to be equal to the number of *split*. By noting  $\{F_i\}$ , the set of **reduce** tasks executed on the *Reducer i*, the cost of this step is as follows.

$$Time(2.B.Reducer) = O\Big(\max_{i=0}^{N_R} \sum_{j}^{\{F_i\}} \|\operatorname{Hist}_j(R \Join_{\sigma} S)\| + c_{r/w} * |\operatorname{Hist}_j(R \bowtie_{\sigma} S)|\Big).$$

The first term  $\|\text{Hist}_j(R \Join_{\sigma} S)\|$  corresponds to the cost of executing a **reduce** task on *Reducer i*. The second term  $c_{r/w} * |\text{Hist}_j(R \Join_{\sigma} S)|$  is required time to write output of a **reduce** task.

Thus, this job will have the following cost: Time(2.B) = Time(2.B.Mapper) + Time(2.B.Reducer).

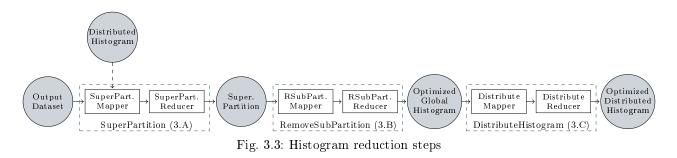
 $3.3~{\rm Reduction}$  of the global histogram step

In order to reduce the intermediate results of the next Similarity join step O and therefore decrease the number of trajectories comparisons, it is possible to reduce the overall histogram. Indeed, by reducing the histogram, the trajectories will be less replicated on the *Reducers*.

The aim of this step is therefore to delete all the **partitions** which are contained in another. All these **partitions** are not necessary for the computation since the similarity of these trajectories can be ensured by another **partition**.

To remove these **partitions**, the algorithm represented by the Figure 3.3 is composed of two MapReduce jobs followed by a *job* to distribute the histogram. This last *job* is equivalent to the one described in the previous subsection 3.2.B. By noting the set of trajectories having the **key**  $x \in L(R) \cap L(S)$  by  $\Gamma(x)$ , the purpose of the *job* SuperPartition is to compute the set of **keys**  $y \in L(R) \cap L(S) \setminus x$  such as  $\Gamma(x) \subseteq \Gamma(y)$ . We will denote by I(x), the set of **keys** verifying this property.

The aim of the second *job* is to check for any  $y \in I(x)$  whether the inclusion is strict. The three scenarios are as follows. If  $\Gamma(x) \subset \Gamma(y)$  for at least one **key** y then the **key** x can be removed from the histogram since the join will be provided by the **key** y. The second case is the following, if for all  $y \in I(x)$ ,  $\Gamma(x) = \Gamma(y)$  then only one of the **key** of  $x \cup I(x)$  is necessary and should be present in the reduced histogram. Finally, if  $I(x) = \emptyset$  then no other **key** produces the join of this set of trajectories and the **key** x has to be present in the reduced histogram.



#### 3.3.A Preparation for histogram reduction

This *job* is described by the algorithm 3.A. Each **map** function takes a *split* as input. The identifier of *split* is retrieved and the distributed histogram of step 2 associated is fetched and stored. The example of step 2 is used for the example of this *job*. The distributed histogram is represented in the Table 3 and a working example in 3.A.

Using the histogram, the  $\mathbf{map}_1$  function will send only two pairs. These pairs are then combined using intersections on the sets of emitted **keys** in order to compute  $I(H_0^0)$ . The **key**  $H_0^0$  is then sent to the *Reducer* to complete the intersection between all sets of **keys**. For the **key**  $H_0^0$ , the set is empty, so there is no other **key** whose **partition** contains the **partition** of  $H_0^0$ . For the **key**  $H_1^3$ , the **partition** is as follows  $\{T_2, T_3\}$ , this **partition** is contained by the **partition** of the **key**  $H_0^0$ . Therefore,  $I(H_1^3)$  has for only one element  $H_0^0$ .

Analysis of job ComputeSuperPartititon: Each fragment is made up of a set of split. The cost of the **init** function is as follows. The term  $c_{r/w} * |\text{Hist}_j(R \Join_{\sigma} S)|$  corresponds to the time, for a **map** function, to read the necessary histogram for its corresponding split of data.

$$Time(3.A. Mapper. \mathbf{init}) = O\left(\max_{i=0}^{N_{max}} \sum_{j}^{\{\Gamma_i^{map}\}} c_{r/w} * |\mathrm{Hist}_j(R \bowtie_{\sigma} S)|\right).$$

### Algorithm 3.A: SuperPartition — Step A of MapReduce job 3

 $\begin{tabular}{|c|c|c|c|} \hline splitId & Distributed histogram \\ \hline 1 & < H^0_0, \, (2, \, 2) > \\ \hline 2 & < H^0_0, \, (2, \, 2) > \\ 2 & < H^3_1, \, (1, \, 1) > \\ \hline \end{tabular}$ 

Table 3: Distributed histogram using the output of step **2**.

Example 3.A: ComputeSuperPartition job example.

The cost of the Mappers is as follows. The term  $c_{r/w} * |\Gamma_i^{\text{map}}|$  is the time for the Mapper *i* to read its fragment from HDFS. At most, a pair is sent for each **key** of each trajectory, which corresponds to the term  $L_K^2 * \|\Gamma_i^{\text{map}}\|$ . These intermediate results are then sorted at a cost of  $L_K^2 * \|\Gamma_i^{\text{map}}\| * \log(L_K^2 * \|\Gamma_i^{\text{map}}\|)$ .

$$Time(3.A.Mapper) = Time(3.A.Mapper.init) + O\left(\max_{i=0}^{N_M} c_{r/w} * |\Gamma_i^{\text{map}}| + L_K^2 * \|\Gamma_i^{\text{map}}\| + L_K^2 * \|\Gamma_i^{\text{map}}\| * \log(L_K^2 * \|\Gamma_i^{\text{map}}\|)\right).$$

Using the **combine** function, intermediate results can be reduced and the communication phase optimized. The cost is as follows.

$$Time(3.A.\text{Combiner}) = O\left(\max_{i=0}^{N_M} L_K^2 * \|\Gamma_i^{\text{map}}\| + \sum_{j}^{\{\Gamma_i^{\text{map}}\}} (c_c * |\text{Hist}_j(R \Join_{\sigma} S)|)\right)$$

The term  $L_{K^{*}}^{2} \| \Gamma_{i}^{\text{map}} \|$  corresponds to the size of the input of the function **combine** on the *Mapper i*. The second term  $\sum_{j}^{\{\Gamma_{i}^{\text{map}}\}} (c_{c} * |\text{Hist}_{j}(R \Join_{\sigma} S)|$  corresponds to the communication cost for the *Mapper i*.

$$Time(3.A.Reducer) = O\Big(\max_{i=0}^{N_R} N_M * \|\operatorname{Hist}_i^{\operatorname{red}}(R \Join_{\sigma} S)\| + c_{r/w} * |\operatorname{Hist}_i^{\operatorname{red}}(R \bowtie_{\sigma} S)|\Big).$$

The *job* ComputeSuperPartition will have the following global cost: Time(3.A) = Time(3.A.Mapper) + Time(3.A.Combiner) + Time(3.A.Reducer).

#### 3.3.B Histogram reduction step

For each input of its *split*, the RemoveSubMapper, presented by the 3.B algorithm, emits a primary pair  $\langle (\mathbf{x}, 0), (\varepsilon, I(x), \text{Hist}(\Gamma)(x), \text{splitId}^* \rangle \rangle$  for each input **key**. For some element y of its set I(x) a secondary pair  $\langle (\mathbf{y}, 1), (\mathbf{x}, \emptyset, \text{Hist}(\Gamma)(x), \emptyset \rangle \rangle$  is emitted. When sorting, adding this integer to the sent key allows the primary pairs to arrive before the secondary pairs. The primary pair  $\langle (\mathbf{x}, 0 \rangle \rangle$  is saved by the *Reducer* and the emitters of the secondary pairs are deleted from I(x). At the end of the execution of a **key**, if its set I(x) is empty then it has to be present in the reduced histogram. Indeed, if I(x) is empty then the **partition** x is not included in another **partition**. Moreover, due to the added relation order in the **map** function at the line 4, the case where one **partition** is equal to all the others is solved.

To optimize the size of the intermediate results, a *Combiner* is implemented using the following two observations. For a given  $\mathbf{key} \ x \in L(R) \cap L(S)$ , all the elements y of I(x) have frequencies greater than or equal to the frequencies of x since  $\Gamma(x) \subseteq \Gamma(y)$ . Moreover, I(x) has at most a size equal to  $L_K - 1$  by its construction. As the purpose of the *Reducer* is to remove emitters from I(x), i.e **partitions** containing the **partition** of x, the *Combiner* can search and send only the secondary pairs with the maximum frequency if the number of pairs is less than  $L_K - 1$ . The following example 3.B continues from the previous example. The  $\mathbf{key} \ H_0^0$  will only send

# Algorithm 3.B: RemoveSubPartition — Step B of MapReduce job 3

**Map:**  $\langle x, (I(x), Hist(\Gamma)(x), splitId^*) \rangle \rightarrow \langle x \mid y, 0 \mid 1, (\varepsilon \mid x, I(x) \mid, Hist(\Gamma)(x), splitId^*) \rangle$ Emits a pair  $\langle (\mathbf{x}, 0), (\varepsilon, \text{Hist}(\Gamma)(x), I(x), \text{splitId}^*) \rangle$ . for each  $y \in I(x)$  do if y < x then 4 Emit a pair  $\langle (\mathbf{y}, 1), (\mathbf{x}, \operatorname{Hist}(\Gamma)(x), \emptyset, \emptyset) \rangle$ end  $\mathbf{end}$ **Combine:**  $\langle (x, label), (\varepsilon \mid emitter, I(x) \mid, Hist(\Gamma)(x)|Hist(\Gamma)(emitter), splitId*) \rangle$  $<(x, label), (\varepsilon \mid emitter, I(x)), Hist(\Gamma)(x)|Hist(\Gamma)(emitter), splitId*/)>$ Emits the primary pairs (x, 0) without any processing. The secondary pairs (x, 1) are discarded if: - the frequency of the pair is not maximum, - the number of pair with the maximum frequency is greater than  $L_K - 1$ . **Reduce:**  $\langle x, label, (\varepsilon \mid emitter, I(x) \mid, Hist(\Gamma)(key)|Hist(\Gamma)(emitter), splitId*|) >$  $< x, (Hist(\Gamma)(x), splitId^*) >$ Save the primary pair  $\langle (\mathbf{x}, 0), (I(\mathbf{x}), \operatorname{Hist}(\Gamma)(\mathbf{x}), \operatorname{split} Id^*) \rangle$ . For each secondary pair received, the *emitter* is deleted from the saved set  $I(\mathbf{x})$ . Emits a  $\langle x, (Hist(\Gamma)(x), splitId^*) \rangle$  pair if the saved set I(x) is empty after this processing.

a primary pair since its set  $I(H_0^0)$  is empty. The **key**  $H_1^3$  emits two pairs. A primary containing its set  $I(H_1^3)$ , its associated histogram values, and the identifier of its *split*. A secondary  $(H_0^0, 1)$  containing only the emitting **key** and its associated histogram values. The *Combiner* in this example is not shown since it does not filter any pair. The *Reducer* computing the **key**  $H_1^3$  does not receive any other secondary pair. As its set  $I(H_1^3)$  is not empty, the **key**  $H_1^3$  is removed.

Example 3.B: RemoveSubPartition job example.

Analysis of job RemoveSubPartition: The cost of the Mapper phase is as follows. The term  $c_{r/w} * |\operatorname{Hist}_{i}^{\operatorname{map}}(R \Join_{\sigma} S)|$  corresponds to the time for the Mapper *i* to read the histogram resulting from the previous step from the HDFS. The term  $L_K * ||\operatorname{Hist}_{i}^{\operatorname{map}}(R \Join_{\sigma} S)||$  refers to the maximum number of the emitted pairs by Mapper *i*. The last term

 $L_K * \|\operatorname{Hist}_i^{\operatorname{map}}(R \Join_{\sigma} S)\| * \log(L_K * \|\operatorname{Hist}_i^{\operatorname{map}}(R \Join_{\sigma} S)\|)$  represents the maximum time to sort the emitted pairs by the *Mapper i*.

$$Time(3.B.Mapper) = O\Big(\max_{i=0}^{N_M} c_{r/w} * |\operatorname{Hist}_i^{\operatorname{map}}(R \Join_{\sigma} S)| + L_K * ||\operatorname{Hist}_i^{\operatorname{map}}(R \bowtie_{\sigma} S)|| + L_K * ||\operatorname{Hist}_i^{\operatorname{map}}(R \bowtie_{\sigma} S)|| * \log(L_K * ||\operatorname{Hist}_i^{\operatorname{map}}(R \bowtie_{\sigma} S)||)\Big).$$

Owing to the Combine phase, only  $L_K$  secondary pairs are sent for each key. The cost of this phase corresponds to the term  $L_K * ||\operatorname{Hist}_i^{\operatorname{map}}(R \Join_{\sigma} S)||$ .

$$Time(3.B.\text{Combiner}) = O\Big(\max_{i=0}^{N_M} L_K * \|\text{Hist}_i^{\text{map}}(R \Join_{\sigma} S)\|\Big)$$

The communication cost is represented by the term  $c_c * |\operatorname{Hist}_i^{\operatorname{red}}(R \Join_{\sigma} S)|$ . Thanks to the Combine phase, the time required for the execution of the *Reducer i* can be increased by the term  $N_M * L_K * ||\operatorname{Hist}_i^{\operatorname{red}}(R \Join_{\sigma} S)||$ . The last term  $c_{r/w} * |\operatorname{Hist}_i^{\operatorname{red}}(R \bowtie_{\sigma} S)|$  corresponds to the cost to write the results.

$$Time(3.B.Reducer) = O\left(\max_{i=0}^{N_R} c_c * |\operatorname{Hist}_i^{\operatorname{red}}(R \Join_{\sigma} S)| + N_M * L_K * ||\operatorname{Hist}_i^{\operatorname{red}}(R \bowtie_{\sigma} S)|| + c_{r/w} * |\overline{\operatorname{Hist}}_i^{\operatorname{red}}(R \bowtie_{\sigma} S)|\right)$$

And the overall cost of this *job* is:

Time(3.B) = Time(3.B.Mapper) + Time(3.B.Combiner) + Time(3.B.Reducer).

#### 3.3. C Histogram distribution step

This *job* is similar to the Algorithm 2.B described in the previous section 3.2.B. The goal is always to distribute the global histogram according to the appearance of the **keys** in the *splits*. Each *split* will be associated to a histogram containing only the necessary **keys**. This histogram holds in memory since its size depends only on the number of trajectories in the *split*. The associated algorithms are equivalent but the cost is different since the histogram has been reduced. The time required for the *Mapper* phase is as follows.

$$Time(3.C.Mapper) = O\left(\max_{i=0}^{N_M} c_{r/w} * |\overline{\operatorname{Hist}}_i^{\operatorname{map}}(R \Join_{\sigma} S)| + \|\{\Gamma\}\| * \overline{\operatorname{Hist}}_i^{\operatorname{map}}(R \Join_{\sigma} S) + \|\{\Gamma\}\| * \|\overline{\operatorname{Hist}}_i^{\operatorname{map}}(R \bowtie_{\sigma} S)\| * \log(\|\{\Gamma\}\| * \|\overline{\operatorname{Hist}}_i^{\operatorname{map}}(R \bowtie_{\sigma} S)\|) + c_c * |\overline{\operatorname{Hist}}_i^{\operatorname{map}}(R \bowtie_{\sigma} S)| * \|\{\Gamma\}\|\right)$$

The term  $c_{r/w} * |\overline{\operatorname{Hist}}_i^{\operatorname{map}}(R \Join_{\sigma} S)|$  corresponds to the time to read the fragments of the reduced histogram on the *Mapper i* from the HDFS. The *Mapper i* emits a maximum of  $||\{\Gamma\}|| * |\overline{\operatorname{Hist}}_i^{\operatorname{map}}(R \Join_{\sigma} S)$  couples. These pairs are sorted at a cost of  $||\{\Gamma\}|| * ||\overline{\operatorname{Hist}}_i^{\operatorname{map}}(R \Join_{\sigma} S)|| * \log(||\{\Gamma\}|| * ||\overline{\operatorname{Hist}}_i^{\operatorname{map}}(R \Join_{\sigma} S)||)$ . The intermediate results are then communicated to the *Reducers* at a time corresponding to the term  $\underline{c_c} * |\overline{\operatorname{Hist}}_i^{\operatorname{map}}(R \Join_{\sigma} S)| * ||\{\Gamma\}||$ . The **reduce** phase will have the following complexity. The term  $||\overline{\operatorname{Hist}}_j(R \Join_{\sigma} S)||$  corresponds to the execution

The **reduce** phase will have the following complexity. The term  $\|\overline{\text{Hist}}_j(R \Join_{\sigma} S)\|$  corresponds to the execution time of a **reduce** function on the *Reducer i*. Each *Reducer j* emits the necessary histogram of the split  $\Gamma_j^{\text{split}}$ , this cost corresponds to the term  $c_{r/w} * |\overline{\text{Hist}}_j(R \Join_{\sigma} S)|$ .

$$Time(3.C.Reducer) = O\Big(\max_{i=0}^{N_R} \sum_{j}^{\{F_i\}} \|\overline{\operatorname{Hist}}_j(R \Join_{\sigma} S)\| + c_{r/w} * |\overline{\operatorname{Hist}}_j(R \bowtie_{\sigma} S)|\Big).$$

And, this job will have the following cost: Time(3.C) = Time(3.C.Mapper) + Time(3.C.Reducer).

#### 3.4 Similarity-Join computation step

This *job* is composed of a **map** phase and a **reduce** phase as shown in the Figure 3.4. The goal of this algorithm is to compute the similarity-join by using distributed histogram allowing us to generate efficient communication templates to redistribute only relevant data while guaranteeing perfect balancing properties even for highly skewed input datasets. The similarity-join computation steps are described in the Algorithm 4.A. The phase of **map** corresponds to the communication templates presented in the subsection 2.5. The *Reducer* computes the join between buckets by filtering out false positive trajectories. Some pairs of trajectories are present in several **keys**. To avoid duplicate computation of the Fréchet distance, the minimal **key** is computed dynamically.

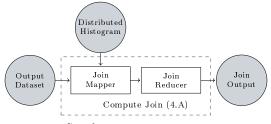


Fig. 3.4: Similarity join computation step.

#### Algorithm 4.A: Similarity join computation step – MapReduce job

init:  $splitId \leftarrow getCurrentSplitId$  (); Read and store the distributed histogram. Compute for each trajectory the set of **keys** present in the histogram, noted *lsh keys*. Generate for each  $\overline{lsh}$  keys the communication templates according to the frequencies saved in the histogram. Only the relevant data is sent using the communication templates defined previously (2.5).Emit pairs according to communication templates (subsection 2.5). **Partition:**  $\langle (x, reducerId, line, bucket), (trajectory, <math>\overline{lsh \ keys}) \rangle \rightarrow Integer$ Redirect each pair to the computed reducerId. **Reduce:**  $\langle (x, reducerId, line, bucket), (trajectory, <math>\overline{lsh \ keys}) \rangle \rightarrow (id_B, id_S) \rangle$ Compute the join of the trajectories using to the communication templates. For each pair of trajectories coming from R and S: - Check if this pair of trajectories is computed by another key using emitted sets  $\overline{lsh}$  keys. - Compute the intersection of the sets  $\overline{lsh\ keys}$ . - A key is dynamically computed to know which *Reducer* filters this pair of trajectories. 0.A - If the current **key** correspond to computed the **key**, compute the Fréchet distance (subsection

2.2) and output the pair  $(id_R, id_S)$  if the distance is lower than  $\lambda$ .

Analysis of similarity join computation job: The cost of the Mapper phase is as follows. The term  $c_{r/w} * |\Gamma_i^{\text{map}}|$  is the cost for the Mapper *i* to read its fragment from HDFS. For each split identified by  $j \in \{\Gamma_i^{\text{map}}\}$ , in its fragment, the Mapper *i* reads its associated distributed histograms at a cost corresponding to the term  $c_{r/w} * |\text{Hist}_j(R \Join_{\sigma} S)|$ . The term  $L_K * ||R_i^{\text{map}}|| + L_K * ||S_i^{\text{map}}||$  corresponds to the cost to perform search operations in the distributed histogram for a given key. The term  $L_K * ||\overline{R}_i^{\text{map}}|| * \log(L_K * ||\overline{R}_i^{\text{map}}||) + L_K * ||\overline{S}_i^{\text{map}}|| * \log(L_K * ||\overline{S}_i^{\text{map}}||)$  is time to sort relevant data on Mapper *i*. The term  $L_K * c_c * (|\overline{R}_i^{\text{map}}|| + |\overline{S}_i^{\text{map}}||)$  is time to send data using our communication templates.

$$Time(4.A.Mapper) = O\left(\max_{i=0}^{N_M} c_{r/w} * |\Gamma_i^{\text{map}}| + \sum_{j}^{\{\Gamma_i^{\text{map}}\}} (c_{r/w} * |\text{Hist}_j(R \Join_{\sigma} S)|) + L_K * ||R_i^{\text{map}}|| + L_K * ||S_i^{\text{map}}|| + L_K * ||\overline{R}_i^{\text{map}}|| + |\overline{S}_i^{\text{map}}||) + L_K * ||\overline{S}_i^{\text{map}}|| + L_K * ||\overline{S}_i^{\text{map}}|| + |\overline{S}_i^{\text{map}}||) + L_K * ||\overline{S}_i^{\text{map}}|| + L_K * ||\overline{S}_i^{\text{map}}|| + |\overline{S}_i^{\text{map}}||) + L_K * ||\overline{S}_i^{\text{map}}|| + L_K * ||\overline{S}_i^{\text{map}}|| + |\overline{S}_i^{\text{map}}||) + L_K * ||\overline{S}_i^{\text{map}}|| + L_K * ||\overline{S}_i^{\text{map}}|| + |\overline{S}_i^{\text{map}}||) + L_K * ||\overline{S}_i^{\text{map}}|| + L_K * ||\overline{S}_i^{\text{map}}|| + |\overline{S}_i^{\text{map}}||) + L_K * ||\overline{S}_i^{\text{map}}|| + L_K * ||\overline{S}_i^{\text{map}}|| + |\overline{S}_i^{\text{map}}|| + |\overline{S}_i^{\text{map}}||)$$

We recall that, in this step, only relevant data is sent by *Mappers* because of the distributed histogram. Records associated to a highly frequent  $\mathbf{key}$  are redistributed according to our efficient dynamic partition/replicate schema to balance load among reducers and to avoid the effect of data skew. Records associated with low frequency  $\mathbf{key}$  are redistributed using default hashing functions.

The cost of the *Reducer* phase is as follows. By noting  $t_f$  the complexity of computing the Fréchet distance, the term  $t_f * \|\overline{R}_i^{\text{red}} \rtimes_{\sigma} \overline{S}_i^{\text{red}}\|$  corresponds to the cost to filter out false positive emitted by the LSH strategy on the *Reducer i*. The term  $c_{r/w} * |\overline{R}_i^{\text{red}} \rtimes_{\lambda} \overline{S}_i^{\text{red}}|$  refers to the required time for the *Reducer i* to write results in HDFS.

$$Time(4.A.\operatorname{Reducer}) = O\Big(\max_{i=0}^{N_R} t_f * \|\overline{R}_i^{\operatorname{red}} \bowtie_{\sigma} \overline{S}_i^{\operatorname{red}}\| + c_{r/w} * |\overline{R}_i^{\operatorname{red}} \bowtie_{\lambda} \overline{S}_i^{\operatorname{red}}|\Big).$$

Therefore, the overall cost of this *job* is:

Time(4.A) = Time(4.A.Mapper) + Time(4.A.Reducer).

Analysis of MRS-join algorithm: The global cost of MRS-join algorithm is therefore the sum of all previous steps.

Using LSH, the MapReduce similarity join computation of two relations R and S requires at least the following lower bound:

$$\begin{aligned} \mathbf{bound_{inf}} &= \Omega \Big( \max_{i=0}^{N_M} \left( (c_{r/w} + c_{comm}) * (|R_i^{map}| + |S_i^{map}|) + ||R_i^{map}|| * \log ||R_i^{map}|| + ||S_i^{map}|| * \log ||S_i^{map}|| \right) \\ &+ \max_{i=0}^{N_R} \left( t_f * ||R_i^{red} \bowtie_{\sigma} S_i^{red}|| + c_{r/w} * |R_i^{red} \bowtie_{\lambda} S_i^{red}| \right) \Big), \end{aligned}$$

where  $c_{r/w} * (|R_i^{map}| + |S_i^{map}|)$  is the cost of reading input relations from HDFS on node *i*. The term  $||R_i^{map}|| * \log ||R_i^{map}|| + ||S_i^{map}|| * \log ||S_i^{map}||$  represents the cost to sort input relations records on map phase. The term  $c_{comm} * (|R_i^{map}| + |S_i^{map}|)$  represents the cost to communicate data from *Mappers* to *Reducers*, the term  $t_f * ||R_i^{red} \bowtie_{\sigma} S_i^{red}||$  is time to compute Fréchet distance on *Reducer i* and  $c_{r/w} * |R_i^{red} \bowtie_{\lambda} S_i^{red}|$  represents the cost to store *Reducer's i* join output on the HDFS.

*MRS-join* algorithm has asymptotic optimal complexity when:

$$\max \Big( \max_{i=0}^{N_M} (\sum_{j}^{\{\Gamma_i^{\max}\}} c_{r/w} * |\text{Hist}_j(R \Join_{\sigma} S)|), L_K^2 * \|\Gamma_i^{\max}\| * \log(L_K^2 * \|\Gamma_i^{\max}\|) \Big) \\ \leq \max \Big( \max_{i=0}^{N_M} (||R_i^{map}|| * \log ||R_i^{map}||, |S_i^{map}|| * \log ||S_i^{map}||), \max_{i=0}^{N_R} t_f * \|R_i^{red} \bowtie_{\sigma} S_i^{red}\|) \Big),$$

where the term  $\sum_{j}^{\{\Gamma_{i}^{\mathrm{map}}\}} c_{r/w} * |\operatorname{Hist}_{j}(R \Join_{\sigma} S)|$  is the cost to read distributed histograms and the term  $L_{K}^{2} * \|\Gamma_{i}^{\mathrm{map}}\| * \log(L_{K}^{2} * \|\Gamma_{i}^{\mathrm{map}}\|)$  is the optional cost to optimize the global histogram. This is due to the fact that, all other terms in Time(MRS-join) are bounded by those of **bound**<sub>inf</sub>. We recall that the sizes of distributed histograms are very small compared to input datasets sizes and all the terms of Time(MRS-join) remains very small when compared against naive algorithms requiring pairwise comparison of all trajectories.

**Remark:** In practice, data imbalance related to the use of hashing functions can be due to:

- a bad choice of used hash function. This imbalance can be avoided by using the hashing techniques presented in the literature which have the property of distributing uniformly with a very high probability [9],
- an intrinsic data imbalance which appears when some values of the join attribute appears more frequently than others. There is no way for a clever hash function to avoid load imbalance that results from these repeated values. However, <u>this case cannot arise here</u> since we applied hashing functions to histograms which contain only distinct values or to randomized keys.

#### 4 Experiments

In this section, we discuss the efficiency and the strength of our theoretical analysis by experimenting *MRS-Join* algorithm on real world and synthetic datasets by measuring recall, precision and efficiency. This analysis was performed on a cluster of 11 machines. Each machine has the following characteristics: Intel(R) Xeon(R) CPU E5-2650 @2.60GHz, 16Gb of memory and 300Gb of HDD disk. Experiments are performed on the top of Hadoop 3.2.1 framework using 6Gb of Heap memory for Map/Reduce tasks.

#### 4.1 The Taxis dataset

The first ECML / PKDD (Porto)<sup>1</sup> dataset used describes the mobility of 442 taxis during a year. The dataset contains 1.7 million trajectories. Each trajectory corresponds to travel of a passenger with one of the taxis. The GPS locations of the taxi during a trip were recorded every 15 seconds in the WGS84 format. The length of the trajectory varies between 1km and 15km. To simulate a R-S join, a random label (R or S) has been assigned to each trajectory. The Table 4.1 shows that most of similar pairs were found by LSH. In the following Table, *True positive* denotes the number of close trajectories correctly generated and *False positive* denotes the number of distances computed by the algorithm on far trajectories. We notice that *False positive* number remains very small compared to naive algorithms which require pairwise comparisons of all trajectories of input datasets.

$L_K$	True positive	Exact	False positive $\cdot 10^8$	Recall	Precision
16	18086086	18827613	6,3	0.961	0.028
32	18557037	18827613	9,9	0.985	0.018
64	18734572	18827613	10,5	0.995	0.017

Table 4.1: Similarity-Join results using the Porto taxi database benchmark.

Execution time for the taxi dataset, for both standard and *MRS-Join* algorithm, are similar to those observed for synthetic datasets of the same size.

#### 4.2 Similarity-Join processing using synthetic datasets

Synthetic datasets were generated to study the scalability of the algorithm. Between 1 and 10 million trajectories were generated. Each million represents approximately 1GB on the HDFS. The dataset generator was designed such that each trajectory represents a car on a very long highway. All cars start randomly at one point on the highway. Each car has its own speed. On average, each trajectory is made up of 20 points. In the Figure 4.1, the execution times of the *MRS-join* algorithm are compared to the Standard version (subsection 2.4). For the experiment, the number of iterations of the LSH strategy was set at 32.

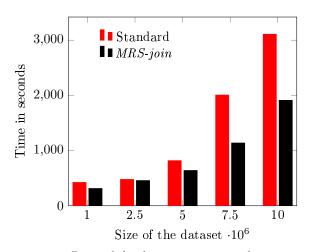


Fig. 4.1: Effects of the dataset size on Hadoop join processing time.

Fig. 4.2: Size of the dataset effect on the communication cost.

We recall that the *MRS-join* algorithm requires three reads of the inputs to compute the similarity join. The first one is used to compute the histogram, the second to optimize the histogram and finally the last one to compute similarity join. Although these multiple steps seem to have a significant cost, the gain induced by sending only relevant data makes it possible to drastically reduce the data transmitted by the Mappers during the communication phase of the joining step. The Figure 4.2 presents the comparison of the data transmitted during the communication phase between the Standard algorithm and the *MRS-join* algorithm. The Figure 4.1 presents the comparison of the processing time between the Standard and the *MRS-join* algorithm. To show when the LSH strategy needs more iterations, we compute the similarity join on trajectories of 20 and

50 points on average, the results are shown in the Tables 4.2 and 4.3.

#### 4.3 Data skew effects on Similarity-join processing using synthetic datasets

To show when the Standard version fails, we present results on a dataset with an imbalance in the data distribution. To create this dataset, we took the previous dataset and added trajectory copies. The number of added copies follows a Zipf distribution [14]. The Zipf factor varies from 0 (for a uniform distribution) to 1.6 (for a highly skewed distribution). The Figure 4.3 shows the data skew effect on the execution time for the

<sup>1</sup> Ecml/pkdd porto taxi data.

https://www.kaggle.com/c/pkdd-15-predict-taxi-service-trajectory-i

$L_K$	True positive	Exact	False positive $\cdot 10^8$	Recall	Precision
8	361362	365824	3	0.9878	0.0011
16	365725	365824	5,7	0.999	0.0006
32	365808	365824	9,2	0.999	0.0004
64	365812	365824	12,7	0.999	0.0003

Table 4.2: Results using  $10^6$  trajectories composed of 20 points on average.

$L_K$	True positive	Exact	False positive $\cdot 10^6$	Recall	Precision
8	7095	9605	$^{3,2}$	0.739	0.002
16	8611	9605	8	0.897	0.001
32	9235	9605	14,7	0.961	0.0006
64	9473	9605	24	0.986	0.0003

Table 4.3: Results using  $10^6$  trajectories composed of 50 points on average.

standard and MRS-join algorithms. We see that, for a Zipf parameter varying from 1.0 to 1.6, the Standard algorithm jobs fail due to lack of memory. Since all the trajectories having the same join **key** are forwarded to the same Reducer, Standard algorithm is very sensitive to data skew which limits its scalability. This cannot happen in MRS-join because the join computations for a highly frequent **key**, are partitioned into buckets and transmitted to distinct *Reducers* in a random manner. This makes MRS-join algorithm insensitive to the imbalance of data. Figure 4.4 shows that the number of distances computed by each **reduce** tasks following a highly skewed distribution, remains well distributed on the different nodes of the cluster.

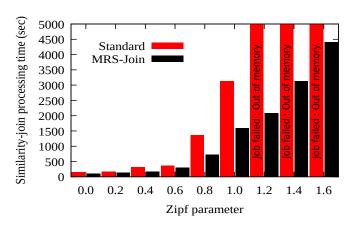


Fig. 4.3: Data skew effect on the Hadoop join processing time using  $10^6$  of trajectories.

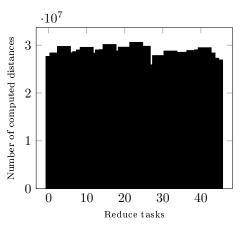


Fig. 4.4: Data skew effect on the distribution of the distance computation using the *MRSjoin* for Zipf factor 1.0.

## 5 Conclusion

In this article, we have introduced *MRS-join* an efficient and scalable MapReduce Similarity-join, for trajectories, using LSH and randomized communication templates to avoid the effects of data skew even for highly skewed large datasets. The *MRS-Join* cost analysis and experiments, using real world and synthetic benchmarks datasets, show that the overhead related to the use of distributed histograms remains very small compared to the gain in performance by reducing communication and data processing to only relevant data (this avoids pairwise comparison of all trajectories) while guaranteeing perfect balancing properties during all the stages of similarity join computation. We recall that in the MRS-join, all MapReduce generated buckets never exceed a user defined size. This makes the algorithm scalable and insensitive to data skew. It also solves the limitations of existing approaches to handle large datasets whenever data associated to a MapReduce key cannot fit in the available reducer's local memory. Future work will be devoted to MapReduce sequences similarity processing in large datasets using prefix filtering and/or similar techniques based on randomized MapReduce data redistribution to balance load among processing nodes while guaranteeing the scalability of the proposed solutions in large scale systems.

#### References

- H. Alt and M. Godau. Computing the fréchet distance between two polygonal curves. International Journal of Computational Geometry & Applications, 05(1):75-91, 1995.
- J. Baldus and K. Bringmann. A fast implementation of near neighbors queries for fréchet distance (GIS cup). In Proceedings of the 25th ACM SIGSPATIAL International Conference on Advances in Geographic Information Systems, SIGSPATIAL '17, pages 1–4. Association for Computing Machinery, 2017.
- M. Bamha. An optimal and skew-insensitive join and multi-join algorithm for distributed architectures. In Proceedings of the International Conference on Database and Expert Systems Applications (DEXA'2005). 22-26 August, Copenhagen, Danemark, volume 3588 of LNCS, pages 616-625. Springer, 2005.
- M. Bamha and M. Exbrayat. Pipelining a skew-insensitive parallel join algorithm. Parallel Processing Letters, 13(3):317-328, 2003.
- S. Blanas, J. M. Patel, V. Ercegovac, J. Rao, E. J. Shekita, and Y. Tian. A comparison of join algorithms for log processing in mapreduce. In *Proceedings of the 2010 ACM SIGMOD International Conference on Management of data*, SIGMOD '10, pages 975–986, New York, NY, USA, 2010. ACM.
- 6. K. Bringmann. Why walking the dog takes time: Frechet distance has no strongly subquadratic algorithms unless seth fails. In Proceedings of the 2014 IEEE 55th Annual Symposium on Foundations of Computer Science, FOCS '14, page 661–670, USA, 2014. IEEE Computer Society.
- K. Buchin, M. Buchin, W. Meulemans, and W. Mulzer. Four soviets walk the dog: Improved bounds for computing the fréchet distance. Discrete and Computation Geometry, 58(1):180-216, July 2017.
- K. Buchin, Y. Diez, T. van Diggelen, and W. Meulemans. Efficient trajectory queries under the fréchet distance (GIS cup). In Proceedings of the 25th ACM SIGSPATIAL International Conference on Advances in Geographic Information Systems, pages 1–4. ACM, 2017.
- J. L. Carter and M. N. Wegman. Universal classes of hash functions. Journal of Computer and System Sciences, 18(2):143-154, 1979.
- M. Ceccarello, A. Driemel, and F. Silvestri. Fresh: Fréchet similarity with hashing. In Z. Friggstad, J.-R. Sack, and M. R. Salavatipour, editors, *Algorithms and Data Structures*, pages 254–268, Cham, 2019. Springer International Publishing.
- 11. J. Dean and S. Ghemawat. MapReduce: simplified data processing on large clusters. Communications of the ACM, 51(1):107–113, 2008.
- A. Driemel, S. Har-Peled, and C. Wenk. Approximating the fréchet distance for realistic curves in near linear time. *Discrete and Computation Geometry*, 48(1):94–127, 2012.
- A. Driemel and F. Silvestri. Locality-Sensitive Hashing of Curves. In B. Aronov and M. J. Katz, editors, 33rd International Symposium on Computational Geometry (SoCG 2017), volume 77 of Leibniz International Proceedings in Informatics (LIPIcs), pages 37:1–37:16, Dagstuhl, Germany, 2017. Schloss Dagstuhl-Leibniz-Zentrum fuer Informatik.
- P. S. Florence. Human Behaviour and the Principle of Least Effort. The Economic Journal, 60(240):808– 810, 12 1950.
- M. A. H. Hassan and M. Bamha. Towards scalability and data skew handling in groupby-joins using mapreduce model. *Procedia Computer Science*, 51:70–79, 2015. International Conference On Computational Science, ICCS 2015.
- M. A. H. Hassan, M. Bamha, and F. Loulergue. Handling data-skew effects in join operations using mapreduce. *Procedia Computer Science*, 29:145–158, 2014. 2014 International Conference on Computational Science.
- X. Hu, Y. Tao, and K. Yi. Output-optimal parallel algorithms for similarity joins. In Proceedings of the 36th ACM SIGMOD-SIGACT-SIGAI Symposium on Principles of Database Systems, pages 79–90. ACM, 2017.
- P. Indyk. Approximate nearest neighbor algorithms for frechet distance via product metrics. In Proceedings of the eighteenth annual symposium on Computational geometry - SCG '02, pages 102–106. ACM Press, 2002.
- P. Indyk and R. Motwani. Approximate nearest neighbors: Towards removing the curse of dimensionality. In Proceedings of the Thirtieth Annual ACM Symposium on Theory of Computing, STOC '98, page 604–613, New York, NY, USA, 1998. Association for Computing Machinery.

- M. Konzack, T. J. Mcketterick, T. Ophelders, M. Buchin, L. Giuggioli, J. Long, T. Nelson, M. A. Westenberg, and K. Buchin. Visual analytics of delays and interaction in movement data. *International Journal of Geographical Information Science*, 31(2):320–345, 2017.
- A. Metwally and C. Faloutsos. V-smart-join: A scalable mapreduce framework for all-pair similarity joins of multisets and vectors. *Proc. VLDB Endow.*, 5(8):704–715, Apr. 2012.
- E. Sriraghavendra, K. K, and C. Bhattacharyya. Fréchet distance based approach for searching online handwritten documents. In Ninth International Conference on Document Analysis and Recognition (ICDAR 2007), pages 461-465. IEEE Computer Society, 2007.
- 23. M. Thorup. High speed hashing for integers and strings. CoRR, abs/1504.06804, 2015.
- M. Werner and D. Oliver. ACM SIGSPATIAL GIS cup 2017: range queries under fréchet distance. SIGSPA-TIAL Special, 10(1):24–27, 2018.
- D. Xie, F. Li, and J. M. Phillips. Distributed trajectory similarity search. Proc. VLDB Endowment, 10(11):1478-1489, Aug. 2017.
- 26. H. Yuan and G. Li. Distributed In-memory Trajectory Similarity Search and Join on Road Network. In 2019 IEEE 35th International Conference on Data Engineering (ICDE), pages 1262–1273. IEEE, 2019.

#### 6 Annexe

Algorithm 0.A: getKey – Dynamic key generation of the reduce step in the Algorithm 4.A of Job 4.
$getKey: (\overline{lsh\_keys}_R, \overline{lsh\_keys}_S) \to x \in L(R) \cap L(S)$
$\mathbf{E} \leftarrow \overline{lsh\_keys}_R \cap \overline{lsh\_keys}_S$
$\operatorname{sum} \leftarrow \sum_{e \in E} e$
$\operatorname{index} \leftarrow \operatorname{sum}  \%   E $
return E[index]