

Coherent nonlinear optics of quantum emitters in nanophotonic waveguides

Pierre Türschmann, Hanna Le Jeannic, Signe F Simonsen, Harald R Haakh, Stephan Götzinger, Vahid Sandoghdar, Peter Lodahl, Nir Rotenberg

▶ To cite this version:

Pierre Türschmann, Hanna Le Jeannic, Signe F Simonsen, Harald R Haakh, Stephan Götzinger, et al.. Coherent nonlinear optics of quantum emitters in nanophotonic waveguides. Nanophotonics, 2019, 8, pp.1641 - 1657. 10.1515/nanoph-2019-0126. hal-03271381

HAL Id: hal-03271381 https://hal.science/hal-03271381v1

Submitted on 25 Jun 2021

HAL is a multi-disciplinary open access archive for the deposit and dissemination of scientific research documents, whether they are published or not. The documents may come from teaching and research institutions in France or abroad, or from public or private research centers.

L'archive ouverte pluridisciplinaire **HAL**, est destinée au dépôt et à la diffusion de documents scientifiques de niveau recherche, publiés ou non, émanant des établissements d'enseignement et de recherche français ou étrangers, des laboratoires publics ou privés.

9

Review article

Pierre Türschmann, Hanna Le Jeannic, Signe F. Simonsen, Harald R. Haakha, Stephan Götzinger, Vahid Sandoghdar, Peter Lodahl and Nir Rotenberg*

Coherent nonlinear optics of quantum emitters in nanophotonic waveguides

https://doi.org/10.1515/nanoph-2019-0126 Received April 26, 2019; revised July 30, 2019; accepted July 31, 2019

Abstract: Coherent quantum optics, where the phase of a photon is not scrambled as it interacts with an emitter, lies at the heart of many quantum optical effects and emerging technologies. Solid-state emitters coupled to nanophotonic waveguides are a promising platform for quantum devices, as this element can be integrated into complex photonic chips. Yet, preserving the full coherence properties of the coupled emitter-waveguide system is challenging because of the complex and dynamic electromagnetic landscape found in the solid state. Here, we review progress toward coherent light-matter interactions with solid-state quantum emitters coupled to nanophotonic waveguides. We first lay down the theoretical foundation for coherent and nonlinear light-matter interactions of a two-level system in a quasi-one-dimensional

system, and then benchmark experimental realizations. We discuss higher order nonlinearities that arise as a result of the addition of photons of different frequencies, more complex energy level schemes of the emitters, and the coupling of multiple emitters via a shared photonic mode. Throughout, we highlight protocols for applications and novel effects that are based on these coherent interactions, the steps taken toward their realization, and the challenges that remain to be overcome.

Keywords: quantum photonics; nonlinear optics; waveguides; solid-state emitters.

1 Introduction

Quantum optical research no longer focuses solely on fundamental demonstrations of the quantum nature of atoms, photons, or their interactions, but rather integrates these constituents into increasingly complex systems. These provide an ever-growing view of the rich realm of many-body quantum physics [1] and bring us closer to functional quantum technologies such as quantum networks [2–4] and, ultimately, quantum computers [5, 6].

One basic element that has the potential to fulfill many of the functionalities required in complex, active quantum architectures is a quantum emitter coupled to a photonic waveguide, as sketched in Figure 1. Nanophotonic waveguides confine and guide light and reshape the emission from dipole sources to match their fundamental mode [7–9], and can be engineered to strongly suppress emission into free space [10], resulting in efficient emitterphoton coupling [11]. An emitter efficiently coupled to a waveguide can therefore act as a source of high-quality single photons [12], for example, for quantum information processing with linear optical systems [13, 14]. The strong confinement of light in waveguides also leads to the presence of a large longitudinal component of the electric field, and the interaction of this vector field with circular dipoles can result in unidirectional emission [15–19].

Pierre Türschmann: Linnowave GmbH, Henkestr. 91, D-91052 Erlangen, Germany; and Max Planck Institute for the Science of Light, Staudtstr. 2, D-91058 Erlangen, Germany

Hanna Le Jeannic, Signe F. Simonsen and Peter Lodahl: Niels Bohr Institute and Center for Hybrid Quantum Networks, University of Copenhagen, Blegdamsvej 17, DK-2100 Copenhagen, Denmark Harald R. Haakh: Max Planck Institute for the Science of Light, Staudtstr. 2, D-91058 Erlangen, Germany

Stephan Götzinger: Max Planck Institute for the Science of Light, Staudtstr. 2, D-91058 Erlangen, Germany; Department of Physics, Friedrich Alexander University Erlangen-Nürnberg (FAU), D-91058 Erlangen, Germany; and Graduate School in Advanced Optical Technologies (SAOT), FAU, D-91052 Erlangen, Germany Vahid Sandoghdar: Max Planck Institute for the Science of Light, Staudtstr. 2, D-91058 Erlangen, Germany; and Department

of Physics, Friedrich Alexander University Erlangen-Nürnberg (FAU),

D-91058 Erlangen, Germany

^aCurrent address: Federal Ministry of Education and Research, D-53170 Bonn, Germany

^{*}Corresponding author: Nir Rotenberg, Niels Bohr Institute and Center for Hybrid Quantum Networks, University of Copenhagen, Blegdamsvej 17, DK-2100 Copenhagen, Denmark, e-mail: nir.rotenberg@nbi.ku.dk. https://orcid.org/0000-0002-8172-7222

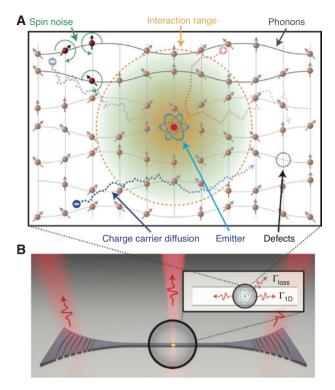


Figure 1: The basic system considered in this review: a quantum emitter coupled to a quasi-one-dimensional photonic waveguide. The coherence of this quantum system is degraded by the interaction of the emitter with the solid-state environment, as discussed in the text. (A) Here, sources of noise such as charge, spin, phonons, and nearby defects are schematically depicted. (B) Emission, in this system, occurs either into the guided modes, with a rate Γ_{1D} , or is lost into other modes with a rate Γ_{loss} .

These directional light-matter interactions enable the creation of chiral quantum optical elements such as optical isolators, single-photon routers, quantum logic gates, and even networks [20, 21].

Spurred by this potential, researchers have, in the past few years, worked to couple a variety of quantum emitters to waveguides, including single organic molecules [22–25], a variety of color centers in diamond [26–29], atoms [30-33], quantum dots (QDs) [9], and superconducting qubits [34]. These systems, with the exception of superconducting qubits and free-space Rydberg-atom quantum optics that are covered by the latter review, have, over the last decade, been brought to the nanoscale.

The challenge to interfacing solid-state emitters with nanophotonic waveguides is in keeping the ensuing lightmatter interactions coherent. As sketched in Figure 1A, there are many possible sources of noise in solid-state systems, from ballistic or trapped charges near the emitter, to spin noise in the surrounding nuclear bath, to the coupling to phonons or to vibration in the vicinity of the emitter [35–46]. The methods implemented to overcome these processes depend on the type of quantum emitter and include, for example, the careful crystallization of the host matrix of single organic molecules [22, 45], embedding epitaxially grown QDs in a diode to shield them from electronic fluctuations [47, 48], using Purcell enhancement to overcome dephasing [26, 49, 50], and searching for better shielded defects within diamond [51].

Here, we review the current state of the art in coherent quantum optics in nanophotonic waveguides, focusing on quantum optical nonlinearities. We begin with the theoretical background that describes coherent quantum optics of two-level systems in one dimension, highlighting the important parameters and figures of merits associated with these interactions, and the corresponding experimental demonstrations. We then review higher order quantum optical nonlinearities, touching on effects that require multiple photons and extending beyond two-level systems, before concluding with a discussion of coherent quantum optics in multi-emitter systems.

2 Nonlinear response of a two-level system coupled to a waveguide

2.1 Transmission and reflection

Of the many theories developed to describe quantum light-matter interactions [52], the Green's function formalism is particularly well suited to describe the coherent interaction of guided photons with two-level systems (TLSs) [53]. This formalism allows for a full quantum treatment of dispersive and absorbing open systems and therefore spans both plasmonic and dielectric waveguides and, importantly, can be extended to multi-emitter systems (Section 4). In this section, we briefly outline this formalism, focusing on measurable signatures of coherent light-matter interactions with TLSs embedded in one-dimensional waveguides.

The Hamiltonian describing the interaction of a TLS with light in a single photonic mode, in a reference frame rotating at the angular frequency of the light field $\omega_{\rm p}$, is

$$\hat{\mathcal{H}} = -\hbar \Delta_{p} \hat{\sigma}_{\rho\rho} \hat{\sigma}_{\rho\rho} + \hbar \omega_{p} \hat{\mathbf{f}}^{\dagger}(\mathbf{r}) \hat{\mathbf{f}}(\mathbf{r}) - \hat{\mathbf{d}} \cdot \hat{\mathbf{E}}(\mathbf{r}), \tag{1}$$

where $\Delta_{\rm p} = \omega_{\rm p} - \omega_{\rm A}$. The first term describes the TLS, whose transition energy is $\hbar\omega_{_{\mathrm{A}}}$ and whose coherences between the i and j levels are given by $\hat{\sigma}_{ii} = |i\rangle\langle j|$. Likewise, the second term relates to the excitation of the light field, here taken to have energy $\hbar\omega_{\rm p}$, described by the creation and annihilation bosonic operators $\hat{\mathbf{f}}$ and $\hat{\mathbf{f}}^{\dagger}$.

The last term of Eq. (1) describes the light-matter interaction, which is mediated by the transition dipole of the emitter. Here, the dipole operator can be written in terms of the dipole matrix elements $\mathbf{d} = \langle g | \hat{\mathbf{d}} | e \rangle$ as $\hat{\mathbf{d}} = \mathbf{d}^* \hat{\sigma}_{\rho\sigma} + \mathbf{d} \hat{\sigma}_{\sigma\rho}$ and $\hat{\mathbf{E}}(\mathbf{r})$ is the electric field operator, to which we will return shortly.

First, however, it is instructive to consider solely the state of the emitter, using the reduced density matrix for the TLS $\hat{\rho}$, which is related to the expectation values of the atomic operators through $\langle \hat{\sigma}_{ii} \rangle = \rho_{ii}$. The emitter density matrix operator evolves according to [54]

$$\frac{\mathrm{d}\hat{\rho}}{\mathrm{d}t} = -\frac{i}{\hbar} [\hat{\mathcal{H}}, \hat{\rho}] + \mathcal{L}[\hat{\rho}],\tag{2}$$

where the Lindblad operator for the single emitter system [55, 56]

$$\mathcal{L}[\hat{\rho}] = \sum_{ij} \frac{\Gamma_{ij}}{2} (2\hat{\sigma}_{ji}\hat{\rho}\hat{\sigma}_{ij} - \hat{\sigma}_{ii}\hat{\rho} - \hat{\rho}\hat{\sigma}_{ii})$$
(3)

accounts for both the decay and decoherence of the emitter. For the emitter-waveguide system, this operator has three nonzero terms: $\Gamma_{\rho\sigma} \equiv \Gamma$, which is the spontaneous emission rate associated with the transition from $|e\rangle$ to $|g\rangle$, and $\Gamma_{ee} = \Gamma_{gg} \equiv \Gamma_{\text{deph}}$, which is the pure dephasing of the system through which it decoheres without undergoing a transition.

Equation (2) can be solved using the rotating wave approximation and by assuming Markovian dephasing processes to yield the steady-state $\left(\frac{d}{dt}\hat{\rho}=0\right)$ elements of the reduced density matrix

$$\rho_{ee} = \frac{2\Gamma_2 \Omega_p^2}{\Gamma(\Gamma_2^2 + \Delta_p^2 + 4(\Gamma_2 / \Gamma)\Omega_p^2)},$$
 (4)

$$\rho_{ge} = -\frac{\Omega_{p}(i\Gamma_{2} + \Delta_{p})}{\Gamma_{2}^{2} + \Delta_{p}^{2} + 4(\Gamma_{2}/\Gamma)\Omega_{p}^{2}},$$
(5)

where $\Gamma_{\!_{2}}\!=\!\Gamma/2\!+\!\Gamma_{\!_{\mathrm{deph}}}$ and we have defined the Rabi frequency to be $\Omega_{\rm p} = \mathbf{d} \cdot \mathbf{E}/\hbar$ for the driving field amplitude at the position of the emitter $\mathbf{E} = \langle \hat{\mathbf{E}} \rangle$. Note that the other two elements of the reduced density matrix are simply $\rho_{\rm gg}$ =1- $\rho_{\rm ee}$ and $\rho_{\rm eg}$ = $\rho_{\rm ge}^*$. Interestingly, Eq. (4) describes the spontaneous emission of the emitter, showing both the amplitude saturation and linewidth broadening as a function of $\Omega_{\rm p}$

To understand how the emitter interacts with photons propagating through the waveguide, we return to Eq. (1), now writing the electric field operator as $\hat{\mathbf{E}}(\mathbf{r}, \omega) = \hat{\mathbf{E}}^{+}(\mathbf{r}, \omega) + \hat{\mathbf{E}}^{-}(\mathbf{r}, \omega)$, where, in general [57]

$$\hat{\mathbf{E}}^{+}(\mathbf{r},\omega) = i\mu_{0}\sqrt{\frac{\hbar}{\pi\varepsilon_{0}}}\frac{\omega^{2}}{c^{2}}\int d\mathbf{r}'\sqrt{\varepsilon_{1}(\mathbf{r}',\omega)} \mathbf{G}(\mathbf{r},\mathbf{r}',\omega)\cdot\hat{\mathbf{f}}(\mathbf{r}',\omega),$$
(6)

and the negative frequency component of the field operator, $\hat{\mathbf{E}}^{-}(\mathbf{r}, \omega)$, is the Hermitian conjugate of Eq. (6). Here, we explicitly note the frequency dependence of the different quantities (which, henceforth, will be removed for clarity and understood to be evaluated at ω_n). The presence of the imaginary component of the dielectric function ε_1 along side $\hat{\mathbf{f}}$, as required by the fluctuation dissipation theorem [58], ensures that this formalism is valid for dispersive and absorbing systems. Intuitively, this equation states that the field at any position \mathbf{r} is comprised of photons emitted at all positions r', which then propagate back to r. This process is described by the Green's tensor $\mathbf{G}(\mathbf{r}, \mathbf{r}', \omega)$, meaning that photons propagate through the system in the same manner as classical electromagnetic waves.

The dipole-projected Green's function for a onedimensional waveguide, where light propagates in the zdirection, is [59, 60]

$$\mathbf{g}(\mathbf{r}_{i}, \mathbf{r}_{j}) = \frac{\mu_{0} \omega_{A}^{2}}{\hbar} \mathbf{d}^{*}(\mathbf{r}_{i}) \cdot \mathbf{G}(\mathbf{r}_{i}, \mathbf{r}_{j}) \cdot \mathbf{d}(\mathbf{r}_{j}),$$

$$\approx i \frac{\beta \Gamma}{2} e^{ik_{p} \left| z_{i} - z_{j} \right|},$$
(7)

where $k_{\rm p}$ is the wavenumber of the photonic mode. Here, we define the emitter-waveguide coupling efficiency $\beta \equiv \Gamma_{1D}/\Gamma$ as the emission rate into the guided mode Γ_{1D} normalized by the total emission rate $\Gamma = \Gamma_{1D} + \Gamma_{loss}$ (c.f. inset to Figure 1B). Following some algebra, this equation for $\mathbf{g}(\mathbf{r}, \mathbf{r})$ allows us to rewrite Eq. (6) in terms of the incident field $\hat{\mathbf{E}}_{\scriptscriptstyle \mathrm{D}}^{\scriptscriptstyle +}$ and scattered field

$$\hat{\mathbf{E}}^{+}(\mathbf{r}) = \hat{\mathbf{E}}_{p}^{+}(\mathbf{r}) + i \frac{\beta \Gamma}{2\Omega_{p}} \hat{\mathbf{E}}_{p}^{+}(\mathbf{r}) \hat{\sigma}_{ge}.$$
 (8)

Equations (4), (5), and (8) allow us to quantify the light-matter interaction of the TLS with guided photons. The transmission through the waveguide, for example, is $T = \langle \hat{\mathbf{E}}^{-} \hat{\mathbf{E}}^{+} \rangle / \langle \hat{\mathbf{E}}_{p}^{-} \hat{\mathbf{E}}_{p}^{+} \rangle$, which can be written using Eq. (8) as

$$T = 1 + \left(\frac{\beta \Gamma}{2\Omega_{\rm p}}\right)^2 \rho_{ee} + i \frac{\beta \Gamma}{2\Omega_{\rm p}} (\rho_{eg} - \rho_{ge}). \tag{9}$$

The first term of this equation, which depends on the population of the excited state of the emitter, is typically thought to govern the incoherent interactions, while the second term depends on the atomic coherences and is therefore viewed as the source of the coherent interactions. This view is particularly attractive since $\langle \hat{\sigma}_{\alpha \alpha} \rangle$ dominates over $\langle \hat{\sigma}_{gg} \rangle$ at high energies [c.f. Eqs. (4) and (5)]. In light of these equations and the prefactors of Eq. (9), however, it is clear that both terms have the same power dependence, and it is not so simple to separate the coherent and incoherent contributions to the transmitted field.

Such a separation is, however, relatively straightforward in the low-power and no-detuning limit, where we can use Eqs. (4) and (5) to rewrite the transmission as

$$T \approx 1 - \frac{\Gamma}{\Gamma_2} \beta + \frac{\Gamma}{2\Gamma_2} \beta^2, \tag{10}$$

where it is clear that, in the limit of no pure dephasing, all terms contribute. If we then define the fraction of coherent interactions to be $\beta_{co} \equiv \Gamma_{1D}/2\Gamma_2$, we can rewrite the lowpower transmittance as

$$T \approx (1 - \beta_{co})^2 + \beta_{co}(\beta - \beta_{co}), \tag{11}$$

where the first and second terms are the coherent and incoherent contributions.

More generally, the transmission expressed in terms of the system parameters is

$$T = 1 - \frac{\beta \Gamma \Gamma_2 (2 - \beta)}{2(\Gamma_2^2 + \Delta_p^2 + 4(\Gamma_2 / \Gamma)\Omega_p^2)}.$$
 (12)

Similarly, the reflection from the TLS is

$$R = \frac{\beta^2 \Gamma \Gamma_2}{2(\Gamma_2^2 + \Delta_p^2 + 4(\Gamma_2 / \Gamma)\Omega_p^2)},$$
 (13)

and, in the absence of absorption, the losses due to the scattering of light out of the waveguide mode is simply S=1-T-R. Note that these equations have been derived for excitation by a weak, continuous wave beam, but they also hold for spectrally narrow single photons (in the limit of $\Omega_p \ll 1$) [61].

A clear signature of the coherent interaction between a TLS and an emitter can be found in the transmission (and reflection) signals [62]. For a perfect system ($\beta \rightarrow$ 1, $\Gamma_{deph} \rightarrow$ 0) in the low-power limit ($\Omega_{p} \rightarrow$ 0), all single photons are reflected, leading to a perfect extinction of the transmission $\Delta T = T(\Delta_p = \pm \infty) - T(\Delta_p = 0) = 1$. As is evident from Eq. (12), this extinction depends nonlinearly on the power, coupling efficiency, and dephasing rate of the emitter. Perfect extinction is not possible with tightly

focused plane waves, where a theoretical maximum of $\Delta T = 0.85$ has been calculated [63]. Rather, perfect extinction in free space requires perfectly matching the dipole mode with the excitation beam, a notoriously difficult proposition that motivates the importance of nanophotonic platforms. Waveguides, as we noted earlier, both reshape the radiation pattern of dipoles to match their fundamental modes [7, 8] and are non-diffracting, meaning that these structures are particularly well suited to ideally interface with quantum emitters.

Coherent extinction has recently been observed in a variety of systems, as summarized in Figure 2 and Table 1. Multiple organic molecules have been coupled coherently to a single nanoguide, each of which has a near-lifetimelimited transition that can be addressed individually through spectral-spatial selection [22] (Figure 2A). Extinction up to $\Delta T \approx 0.09$ has been reported for this system [23]. Likewise, $\Delta T \approx 0.18$ has been measured for Ge vacancies, deterministically implanted in a diamond waveguide (Figure 2B) [28], and $\Delta T \approx 0.67$ for InAs QDs embedded in a gated nanobeam waveguide [64] (Figure 2C). In all cases, the limiting factor has been the β of the systems [c.f. Eq. (12)]. For nanoguides, such as those used in the aforementioned experiments, the maximum achievable β depends on the confinement of the guided mode, which, in turn, is a function of the refractive index ratio between the waveguiding medium and its surrounding, and the geometrical size of the waveguide. These dependencies are plotted in Figure 2D, where β is semianalytically calculated for nanoguides with circular cross-sections, showing the largest possible β for the different quantum emitters.

Alternatively, β could be increased through the use of photonic resonators, or highly structured systems such as photonic crystals. The generalization of Eqs. (12) and (13) to account for cavity Purcell enhancement is relatively straightforward and leads to the observation of Fano-like lineshapes in the transmission, as the phase of the photons that do not interact with the emitter is now dependent on their spectral detuning from the resonance [75]. Coherent and deterministic light-matter interactions have, in fact, recently been demonstrated with a single molecule [74], defect centers [68], and QDs [72] in microcavities, where a $\Delta T \approx 0.99$ has been observed, albeit at the cost of operational bandwidth. Here, the emission into the photonic mode was Purcell enhanced, increasing the emission rate in the desired channel relative to other radiative channels and the dephasing rate. The nonlinear dependence of ΔT has been observed for both molecules [23] and QDs [64, 69, 70], where a critical flux of ≈1 photon per lifetime was found to saturate the emitter, as shown in Figure 3A, since it can only scatter a single photon at

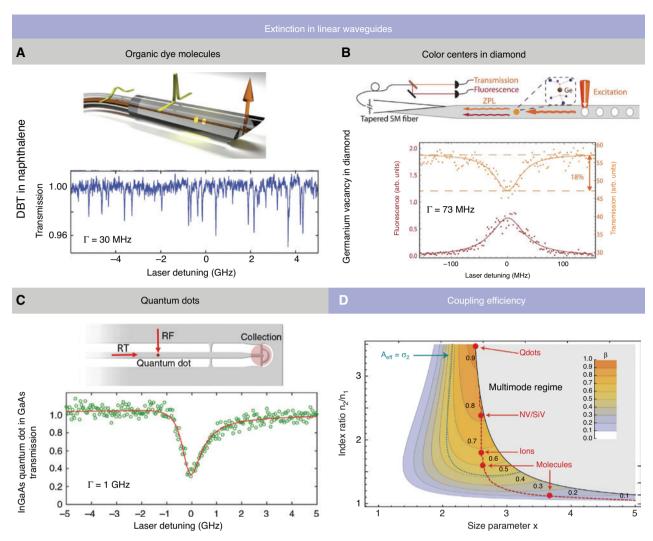


Figure 2: State-of-the-art coherent extinction with a variety of solid-state quantum emitters in differing nanoguide geometries, including (A) single organic molecules, (B) Ge defects in diamond, and (C) InAs quantum dots. Adapted from [22], [28], and [64], respectively. (D) Maximum achievable coupling coefficient β for cylindrical nanoguides of different core sizes and the refractive index contrast surrounding the core. The core size is parameterized by the unitless variable x=k,r, where k, is the wavenumber of light in the bulk material of the core and r is the radius of the nanoguide. Achievable β -factors for the different solid-state quantum emitters are marked in red symbols (dashed red line denotes the optimal achievable β for a given refractive index contrast), as is the geometry for which the effective mode area is equal to the scattering cross-section of an emitter (dashed blue line).

a time. In a complementary fashion, the phase of a scattered photon can be tuned, as the presence of a TLS fundamentally changes the response of a nanophotonic system, as shown in Figure 3B [67]. Altogether, these results hint at the power of coherent quantum optics in integrated photonic systems.

2.2 Nonlinearity and photon statistics

A more profound signature of the coherent nonlinearity of the TLS can be found in the ensuing photon statistics,

which explicitly demonstrates the different response of the TLS to single and multiple incident photons. This is seen in the normalized second-order correlation function

$$g^{(2)}(\tau) = \frac{G^{(2)}(t,\tau)}{[G^{(1)}(t)]^2},\tag{14}$$

where $G^{(1)}(t) = \langle \hat{\mathbf{E}}^{-}(t)\hat{\mathbf{E}}^{+}(t)\rangle$, and $G^{(2)}(t, \tau) = \langle \hat{\mathbf{E}}^{-}(t)\hat{\mathbf{E}}^{-}(t+\tau)\rangle$ $\hat{\mathbf{E}}^+(t+\tau)\hat{\mathbf{E}}^+(t)$. The field operator used in these correlation functions is given in Eq. (8), but here $\hat{\sigma}_{m}(t)$ evolves in time. For continuous wave excitation, the first-order correlation function can be simply derived by noting that in the steady-state $\rho_{ii} = \langle \hat{\sigma}_{ii}(0) \rangle$ and by using Eqs. (4) and (5).

Table 1: State-of-the-art coherent light-matter interactions with solid-state quantum emitters coupled to nanophotonic waveguides.

System	Extinction	Linewidth	g² (0)b	Details	Reference
Atoms coupled to p	hotonic wave	guides			
Cs-nanoguide	0.01	5.8 (5.8) MHz	_	More than 2000 resonantly coupled emitters	[30, 65]
Cs-PhCW	0.25	15 (4.6) MHz	-	Mean number of coupled atoms is 3; observation of superradiance	[33]
Rb-nanoguide	0.20	6.1 (6.1) MHz	-	1-6, mean number of coupled atoms; observation of superradiance	[66]
Rb-PhCC	-	53 MHz	0.12(4.1)	Nanophotonic control of photon phase	[67]
Defect centers in di	iamond				
GeV-PhCW	0.18	73(26) MHz	< 0.08(1.1)	Coherent nonlinearity at the single-photon level	[28]
SiV-PhCW	0.38	590(90) MHz	< 0.15(1.5)	Two emitters remotely entangled by Raman transitions	[26]
SiV-PhCC	>0.95	4.6 GHz	0.23	Two Si vacancies, near-field-coupled inside a single cavity	[68]
InAs QDs					
QD-nanobeam	0.66	1.2(0.9) GHz	< 0.01	Charge-stabilized and tunable by a diode	[12, 64]
QD-PhCW	0.07-0.35	1.1-4(0.9) GHz	<0.01(1.15)	Coherent nonlinearity at the single photon level	[69, 70]
QD-PhCW	0.85	1.36(1.22) GHz	(6)	Charge-stabilized and tunable by a diode	[71]
QD-microcavity	-	0.28(0.28) GHz	(25-80)	Charge-stabilized in a μ -pillar or μ -cavity diode	[72, 73]
Organic molecules					
DBT-nanoguide	0.07-0.09	30(30) MHz	<0.01	Observation of up to 5000 single molecules coupled to the waveguide	[22, 23]
DBT-microcavity	0.99	40(40) MHz	0.1(21)	Measured $g^2(0)$ limited by timing-resolution of the detectors	[74]

Atoms are included for completeness.

Similarly, the quantum regression theorem [54] allows us to express the two-time correlations found in $G^{(2)}(\tau)$ in terms of the steady-state elements of the density matrix. In this manner, and in the low-excitation limit $(\Omega_p \rightarrow 0)$, we can write

$$g^{(2)}(\tau) = 1 + \frac{\Gamma^2 \Gamma_2 \beta^4 e^{-\Gamma \tau} - \Gamma \beta^2 [2\Gamma_2 + \Gamma(\beta - 2)]^2 e^{-\Gamma_2 \tau}}{(\Gamma - \Gamma_2) [2\Gamma_2 + \Gamma \beta(\beta - 2)]^2}.$$
 (15)

In the limit of no pure dephasing $(\Gamma_2 \rightarrow \Gamma/2)$, this equation converges to that of Chang et al. [76].

The highly nonlinear response of a TLS is encoded into the photon statistics of the transmitted light. A signature of this nonlinearity is the photon bunching observed in $g^{(2)}(0)$, which we plot in Figure 4A as a function of both β and the relative dephasing rate $\Gamma_{\text{deph}}/\Gamma$. The strong photon bunching is observed when $\beta \rightarrow 1$ and $\Gamma_{\text{denh}} \rightarrow 0$. Here, $g^{(2)}(0) \rightarrow \infty$, as $T \rightarrow 0$ (c.f. Section 2.1), meaning that all single-photon components of the incident coherent state are reflected. Conversely, in transmission, the coherent superposition of the zero and multi-photon components results in photon bunching. This photon bunching has been observed with both QDs [69–71] and Ge vacancy centers [28] coupled to waveguides, with peak values of

 $g^{(2)}(0)$ ranging from 1.1 to 6. Higher values have recently been reported using a variety of emitters coupled to resonators, as summarized in Table 1. The photon statistics can be actively manipulated, for example, to alternate between bunching and antibunching, using the higher order nonlinearity of the emitter [77] or by modulating the local phase of the quantum interference [78, 79].

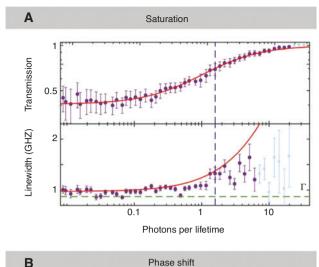
This multi-photon transmission is comprised of two components: one in which the two photons are uncorrelated and therefore scatter independently, and one where the photons are correlated and cannot be considered independently [63, 80–82]. Shen and Fan derived analytic formulas for both components using a scattering matrix approach, and later using the input-output formalism [83]. Subsequently, Ramos and Garcia-Ripoll proposed an experimental method to measure the single- and two-photon scattering matrices using weak coherent beams [84].

A part of the correlated component of the two-photon wavepacket whose shape does not change as a result of scattering from the TLS exists. This component acts like a "quantum soliton" and is known as a photon-photon bound state. This is much like photon-emitter bound states, which are characterized by the entanglement between the light and matter degrees of freedom [85, 86], a hallmark

PhCW, Photonic crystal waveguide; PhCC, photonic crystal cavity.

^aNatural linewidth, which may be Purcell-enhanced, is given in brackets.

^bBunching value observed in coherent transmission experiments is given in brackets.



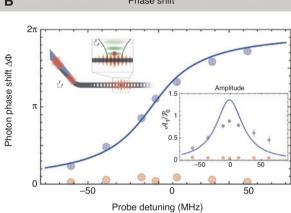
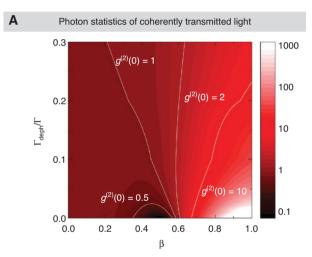


Figure 3: Nonlinear dependence of ΔT and the presence of a TLS fundamentally changes the response of a nanophotonic system. (A) The coherent nonlinear response of a TLS is seen in the powerdependent extinction of the transmitted light, which vanishes as the photon flux increases beyond one photon per lifetime (top panel). As the same time, the bandwidth of the transition begins to power-broaden (bottom panel), signifying the loss of coherence in the light-matter interactions. Adapted from [64]. (B) An efficiently coupled TLS, here an atom evanescently coupled to a photonic crystal cavity (top inset), can also modulate the phase of the scattered photons. In fact, markedly different responses are seen in the presence of the emitter (blue symbols) and in its absence (yellow symbols). The bottom inset shows the corresponding normalized count rate in one arm of an interferometer, relative to the expected cavity response (blue curve). Adapted from [67].

of polaritonics [87]. The work on photonic bound states was generalized to higher number multi-photon bound states [88] and to their spectral and temporal signatures in structured photonic environments [89]. Experimental signatures of the correlated components of two [90] and three [91, 92] photon scattering events were recently reported with Rydberg atoms, but an unambiguous observation of a photonic bound state is, to date, missing.

The highly nonlinear coherent scattering of guided photons from single emitters, and the ensuing strong correlations of photon-photon bound states, constitute a valuable quantum resource and have played a central role in recent proposals. The large disparity between the response of the emitter to single- and two-photon inputs can form the basis for a photon sorter, allowing for the realization of quantum nondemolition measurements [93] and for the creation of a Bell-State analyzer and controlled-sign gate [94]. This latter proposal may benefit from chiral coupling, meaning that all photons scatter in a single (forward) direction [21]. Interestingly, if this coupling could be made asymmetric but not perfectly directional, then this passive two-level nonlinearity has been predicted to act as a few-photon diode [95].



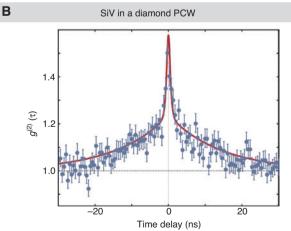


Figure 4: Two-photon correlations for a weak coherent-state scattering from a TLS embedded in a waveguide. (A) $g^2(0)$ as a function of both eta and $\Gamma_{ ext{deph}}$ [Eq. (15)], showing a strong photon bunching for well-coupled emitters with small pure dephasing. (B) Using an integrated nanophotonic waveguide cavity coupled to a Si vacancy in diamond, researchers were able to observe a $g^2(0) \approx 1.5$. Adapted from [26].

3 Nonlinearities of multilevel systems

In analogy to classical optics, there are a host of quantum optical nonlinearities beyond the interaction of photons with a TLS described above. These higher order quantum nonlinearities result from (i) the presence of multiple photons of different frequencies or (ii) a richer energy level structure of the emitter, and cannot be described by a perturbative susceptibility tensor like classical nonlinearities. In this section we describe these effects and highlight recent efforts to observe them in nanophotonic waveguides.

3.1 Dressed two-level systems

TLSs can coherently mediate the interaction between two different photons that, unlike the scenario described in Section 2, can be frequency-detuned. The resulting multi-photon nonlinear effects were first explored by Wu, Ezekiel, Duckloy, and Mollow in 1977, who measured the transmission of a weak probe beam through a large ensemble of sodium atoms in the presence of a strong excitation laser [96]. Because of the weak light-matter interactions in these initial experiments, they were conducted using large ensembles of atoms and with intense control beams. In fact, 30 years would pass before technological progress enabled the observation of these nonlinearities at the single-photon single-emitter level, as we discuss below, when spectra such as those shown in the right panel of Figure 5A were recorded using a single molecule [23, 97].

The physics underlying these spectra can be understood in terms of the three available transitions of the dressed state picture [98], where the bare states of the emitter hybridize with the manifold of light states, as shown in the left panel of Figure 5A. First, the emitter resonance, which is observed as an extinction of the transmission as in Section 2.1, is AC-Stark shifted by the presence of pump photons (red arrows). Second, when the pump and signal are only slightly detuned, the emitter can mediate the transfer of photons between the two beams, which appears as a kink in the transmission spectra (corresponding to the green transition). Finally, a stimulated process that requires two pump photons can coherently amplify the signal beam without the need for population inversion, resulting in the bump of the transmission signal (corresponding to the blue transition). A theoretical model, based on the optical Bloch equations, accurately reproduces these complex spectra [99, 100].

Initially, observing these multicolor nonlinear effects with single emitters proved challenging, because of the low probability of each photon interacting with an emitter in bulk. These constraints were first overcome using a combination of sensitive lock-in techniques and ultra-strong pump fields, to observe the signatures of these nonlinearities at the 10⁻⁵ level, first in the absorption [101] and then in the transmission [102] of a single QD in a bulk medium. Maser et al. improved this signal by three orders of magnitude by focusing tightly on a single organic molecule with a transform-limited transition, embedded in a thin organic matrix. Using this same platform, researchers were then able to observe these multicolor nonlinearities mediated by a single organic molecule coupled to a waveguide on a photonic chip [23], as shown in Figure 5B. Here, a clear nonlinear dependence of both the extinction and coherent amplification signals on the detuned pump photons is seen. Note, however, that even in this most recent experiment the extinction peaks at $\Delta T \approx 0.1$ because of a weak molecule-waveguide coupling of only $\beta = 0.08$. Regardless, this increased sensitivity both drastically reduced the amount of pump photons needed to observe these effects and allowed for the observation of additional nonlinear effects such as the four-wave mixing shown in Figure 5C [97]. Additional nonlinear frequency conversion processes have been predicted, but not yet observed, for strong driving fields and sufficiently strong coupling [103].

Experimentally, the current challenge is to reach the regime where these multicolor nonlinearities can be deterministically observed, and perhaps exploited to control light-matter interactions at the single-photon level. This requires that the light-matter coupling efficiency approaches unity while maintaining a fully coherent interaction (i.e. $\Gamma_{deph} = 0$), further motivating the use of structured nanophotonic waveguides and resonators.

3.2 Three- and four-level emitters

Although we often approximate quantum emitters as TLSs, they may actually have a much richer energy level structure that gives rise to new coherent and nonlinear quantum optical effects. In recent years, there have been many theoretical studies on the use of waveguides to enhance and exploit these effects, laying out the framework for future experiments.

A prototypical example of such a coherent, multilevel quantum optical nonlinearity is electromagnetically induced transparency (EIT). EIT occurs when, in the presence of a control field, destructive quantum interference between two transitions of a three-level system

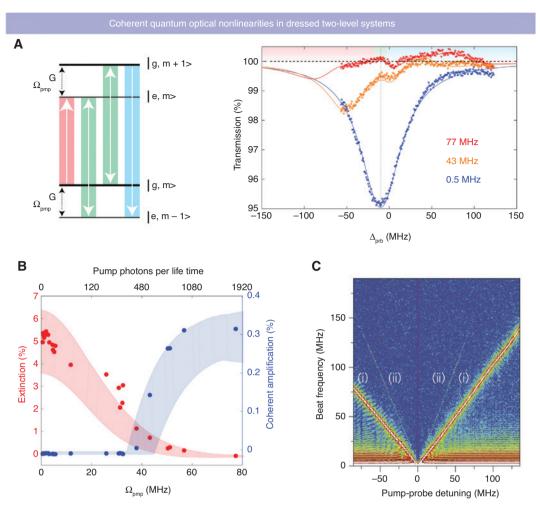


Figure 5: Coherent quantum optical nonlinearities in dressed two-level systems. (A) The transmission spectra of photons scattering from a single organic molecule embedded in a nanoguide evolves nonlinearly as a function of the strength of a control beam with Rabi frequency $\Omega_{_{pmp}}$ [23]. The features of the red and orange curves can be understood in terms of the three available transitions between the states of the system, as shown to the left; each manifold of states is described by the state of the TLS and the photon number, here $|e\rangle$ or $|g\rangle$ and $|m\rangle$, respectively, and the level splitting is given by the generalized Rabi frequency $\Omega_{pmp}^{6} = \sqrt{\Delta_{pmp}^{2} + \Omega_{pmp}^{2}}$. Here, a Stark shift of the resonance (red), a coherent energy transfer between the signal and control photons (green), and a coherent amplification of the signal photons (blue) are observed. (B) The nonlinear dependence of the coherent extinction and amplification as a function of control beam strength. Adapted from [23], (C) Four-wave mixing observed using a single organic molecule as the nonlinear medium. This nonlinear signal manifests at twice the beat frequency (ii) of the scattered signal (i). Adapted from [97].

(c.f. Figure 6A) prevents absorption of a weak signal field [104]. The coherent control of quantum absorption enables, for example, the storage and retrieval of quantum states, a crucial requirement for emergent quantum technologies [107]. In this and other similar demonstrations, the low emitter-photon interaction probabilities necessitated the use of dense atomic ensembles, as was also the case when the atoms were weakly coupled to a waveguide [108–110]. Using waveguides to enhance the emitter-photon interaction can bring EIT to the single-photon and single-emitter level [106, 111], and such a system could form the basis for a single-photon all-optical switch [112].

Other coherent effects in three-level systems can be used to control the transport of photons. Population inversion of a single molecule, for example, allowed it to act as a quantum optical transistor [113, 114], coherently attenuating or amplifying a stream of photons. Interestingly, it is possible to form an optical transistor using a three-level Λ system without the need for population inversion. Rather, the coherent reflection and transmission outlined in Section 2.1 can be used, in conjunction with a gate pulse that effectively couples or decouples the emitter from the waveguide, bringing the transistor to the single-photon level if the emitter is efficiently coupled to the photonic

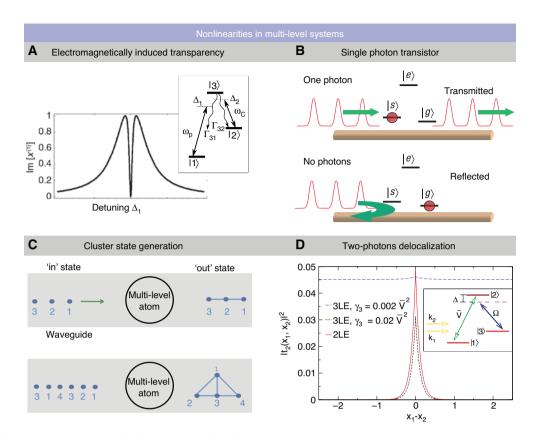


Figure 6: (A) Generic Λ -type scheme (left) and spectrum (right) for EIT where a probe field of frequency ω_p and control field of frequency ω_c interact with a quantum emitter. In the presence of the control beam transition $|1\rangle \rightarrow |3\rangle$ is inaccessible and hence the absorption spectrum sharply falls to 0 on resonance. Adapted from [104]. (B) Schematic diagram of a single-photon transistor based on a three-level emitter. The storage of a gate pulse containing zero or one photon conditionally spin-flips the state of the emitter, depending on the photon number. A subsequent incident signal field is then either transmitted or reflected depending on the state of the emitter. Adapted from [76]. (C) Example of photonic cluster state generation by sequential scattering from a multilevel emitter. In the top panel, three un-entangled photons sequentially scatter from an emitter, creating a three-photon matrix product state. In the bottom panel, four photons scatter from the emitter. After the fourth photon scatters, the first and third photons are re-scattered, creating a two-dimensional projected entangled pair state. Adapted from [105]. (D) Calculated two-photon spatial probability distribution after the scattering of two photons off a driven three-level emitter (energy-level scheme shown in inset). In the low-loss limit (i.e. $\gamma_3 \approx 0$), the two-photon state is delocalized. As γ_3 increases, the behavior of the driven system begins to resemble that of a two-level emitter. Adapted from [106].

mode [76, 111] (c.f. Figure 6B). Similarly, control over the state of a ladder-type emitter coupled to a waveguide can switch, or even impart a π phase shift, to a guided photon [115]. Theories of the interaction of a few photons with three (or higher) level emitters predict the generation, or even engineering, of entangled photonic states. For example, two distinguishable photons can be entangled as they scatter from a ladder-type emitter, with the degree of entanglement depending on the spectral content of the photons [116]. The subsequent scattering of additional photons could thus be used to create large photonic entangled states, as shown in Figure 6C. The controlled rescattering of selected photon pairs from the entangled chain would create a photonic cluster state [105], which is a required resource in one-way quantum computating architectures [117].

Photonic bound states (c.f. Section 2.2) are also created when few-photon coherent states scatter from multilevel emitters [118]. In contrast to the scattering from two-level emitters, the presence of additional levels provides a route to the controlled shaping of the bound state. Driving a resonance of a Λ -type emitter, for example, can delocalize the two-photon wavepacket formed as the pair of photons scatter from the second transition (Figure 6D), paving a route toward control of the temporal properties of two-photon wavepackets [106]. Similarly, in an N-level emitter, multi-photon bound states can be made to destructively interfere with the standard multi-photon transmission, effectively suppressing multi-photon transmission and leading to a photonic blockade without the need for a cavity [88].

4 Nonlinear response of coupled multi-emitter systems

One of the most difficult and potentially most rewarding challenges in modern quantum optics is the scaling of individual elements into more complex quantum systems. This section covers recent works on multi-emitter waveguide quantum electrodynamics (QED), the vast majority of which are theoretical in nature, and which reflect both the difficulty and the reward of this undertaking.

Practically, the task is that the emitters of such a system simultaneously fulfill the following requirements: (i) They must all couple to the same guided mode, and in general this coupling should be efficient. (ii) The emitters should all interact coherently with passing photons (i.e. $\Gamma_{\text{deph}} \approx 0$, c.f. Section 2.1). (iii) The emitters should emit at a similar transition frequency and have similar linewidths. (iv) Ideally, the emitters could be individually addressed such that their relative coupling can be controlled (e.g. by local electrical gating).

As we outlined in Section 2, conditions (i) and (ii) have been met for a single emitter coupled to a waveguide, and the current experimental challenges lie in meeting criteria (iii) and (iv). First efforts in this direction involved the entanglement of two implanted Si-vacancy defects coupled to a single waveguide, first using a remote Raman control scheme [26] and then directly via strain tuning [119]. A signature of the entanglement between the two emitters was observed in their photon correlations. Similarly, superradiance has been observed using ensembles with a mean number of atoms ≤6 coupled to waveguide [33, 66], although here the emitters could not be individually addressed. In contrast, microelectrodes were shown to Stark-shift the resonance of many individual molecules coupled to a nanoguide [120, 121] (see Figure 7A). These experiments demonstrate that an efficient and controllable coupling of multiple solid-state emitters on a photonic chip is within reach [123].

Coupling quantum emitters with waveguides has been the focus of intense theoretical studies in recent years, resulting in prediction of both emergent many-body phenomena and new protocols for quantum information technology. This is already exemplified in two-emitter systems, which, even when coupled to a lossy waveguide, can result in sub- and super-radiant states and allow for two-qubit gates [124] and entanglement generation [125, 126]. Conversely, the high efficiency with which individual solid-state emitters can couple to a waveguide allows for the generation of Bell states [127], the entanglement and coupling of qubits that operate at vastly different

frequencies, such as superconducting qubits with single molecules [128] or QDs [129]. Similarly, the input-output formalism was used to study quantum interference and photon statistics in a two-qubit system, demonstrating the complex dynamics that result from the quantum jumps of the emitters [130].

Concurrently, frameworks describing photonic transport through waveguides coupled to many emitters have been developed. Models focusing on specific aspects of this transport have quantified both the photon-photon [131] and emitter-emitter [132] entanglement that is generated as photons interact with the emitters, showing that this entanglement is more robust and efficient in chiral geometries. Interestingly, researchers have predicted that both chiral geometries [133] and stronger photonic correlations [134] lead to lower propagation losses, even if the emitters are weakly coupled to the waveguide or in the presence of disorder. Scattering from multiple emitters can also give rise to complex Fano shapes in the transmission and reflection spectra [135], providing a new route toward the control of photon statistics [79]. At the same time, efficient multiple scattering events between the emitters have been predicted to allow for normal mode-splitting without the need for cavities, and for the emergence of localized excitations [59] (c.f. Figure 7A) and "fermionic" subradiant modes that repel one another [136].

Many different effects and geometries one-dimensional multi-emitter systems have been modeled. These include the addition of evanescent emitter-emitter coupling for closely spaced emitters [59, 137] and the inclusion of different decoherence mechanisms and inhomogeneous broadening [110]. Likewise, Pivovarov et al. developed a general microscopic model to describe single-photon scattering from a chain of multilevel emitters that describes both ordered and disordered geometries, and including both elastic and inelastic scattering channels [138]. Das et al., meanwhile, modeled the dynamics and amplitudes of the scattering of photons from multilevel emitters in the low excitation limit, working in the Heisenberg picture [139]. In this same low-excitation regime $(\langle \hat{\sigma}_{aa} \rangle = 0)$, the Green's tensor approach outlined in Section 2 was generalized to N emitters. For two-level emitters, in this Green's function formalism, the generalized equation of motion for the emitter coherences is

$$\dot{\hat{\sigma}}_{ge}^{i} = i \left(\Delta_{A} + i \frac{\Gamma'}{2} \right) \hat{\sigma}_{ge}^{i} + i \Omega^{i} + i \sum_{i} g_{ij} \hat{\sigma}_{ge}^{j}, \tag{16}$$

where zero dephasing is also assumed. Here, the superscripts i and j refer to specific emitters, Γ' is the rate of emission into the non-guided modes, and g_{ii} is the

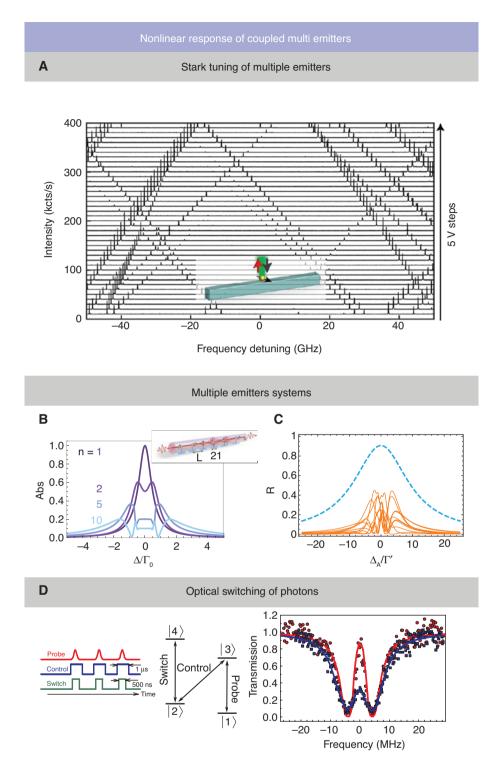


Figure 7: (A) Stark tuning of many organic molecules found within a single confocal excitation spot, as shown in the inset. Spectra taken at different Stark voltages demonstrate that it is possible to tune multiple emitters into resonance with one another on a photonic chip. Adapted from [120]. (B) Absorption spectrum calculated for a chain of well-coupled N emitters ($\beta = 0.99$) arranged at arbitrary positions about a regular lattice spaceing L = 2.75 in a nanoguide (see inset). As the number of emitters increases (dark to light hues), normal-mode splitting is observed, while for N=10 narrow peaks near zero detuning $\Delta=0$ emerge because of the presence of subradiant modes. Adapted from [59]. (C) Reflection spectra for 20 atoms interacting through the guided modes of an unstructured waveguide. The dashed blue line represents a regular separation between the atoms of $\lambda/2$. The orange curves show 10 different spectra obtained by randomly placing the atoms along the nanostructure. Adapted from [60]. (D) Nonlinear optical switch based on four-level emitters coupled to a fiber. The timing sequence for the probe, control, and switch fields (right) and the corresponding level scheme of the emitters (center). Left: In the absence of the switch field, the probe field is largely transmitted through the fiber (red data). A strong suppression of the transmission is observed when the switch field is on (blue data). Adapted from [122].

dipole-projected Green's function as defined in Eq. (7). Note, however, that in this case g_{ii} controls the interactions between the emitters, which can be either dispersive or dissipative, depending on whether the real or imaginary component of $G(\mathbf{r}, \mathbf{r})$ dominates. The general nature of this approach means that it can be applied to a variety of nanophotonic structures, including emitter chains in unstructured waveguides, cavities, and photonic crystals, as was done in [60] (Figure 7B). Protocols, based on these theories, have begun to emerge, including schemes for quantum computation [6] and the efficient generation of multi-photon states [140].

The large nonlinearity inherent to quantum emitters manifests in novel fashion when many multilevel emitters are coupled via waveguides. Emitters in the EIT configuration [141], for example, can exhibit a giant Kerr nonlinearity [142]. Using a hollow-core photonic crystal fiber as a waveguide, to which they coupled a large ensemble of Rydberg atoms, researchers were able to exploit this Kerr nonlinearity for few-photon switching [122] (Figure 7C). A recent theoretical treatment of this system predicts that, in the ideal case, single-photon switching is possible, and studies the nonlinear evolution of two-photon wavepacket (c.f. Section 2.2) [143]. Photons traveling through such a multi-emitter system have also been predicted to crystalize, forming fermionic excitations that repel one another and providing an additional route to the creation of a pure single-photon source and enabling the study of complex quantum phase transitions [144]. Interestingly, the longrange interactions in such multi-emitter-waveguide systems are expected to give rise to nonlocal optical nonlinearities [145], providing yet another route to the creation of photonic bound states [146].

5 Conclusions and outlook

Advances in the growth and preparation of solid-state emitters and nanofabrication protocols have, in recent years, brought coherent light-matter interactions to quantum photonic chips. For single-emitter systems, these advances have allowed for the observation of a variety of nonlinear optical effects at, or near, the singlephoton level, bringing a host of classical and quantum functionalities tantalizingly within reach. At the same time, increasingly complex theories have been developed that model the coupling of multiple emitters via longrange, waveguide-mediated interactions. Such multiemitter systems have been predicted to support exotic new quantum phases of light and may enable efficient new quantum information technologies. Experimentally, we stand at the cusp of this exciting field, with multi-emitter photonic architectures just around the corner.

Acknowledgments: P.L., H.J., S.F.S, and N.R. gratefully acknowledge financial support from the Danish National Research Foundation (Center of Excellence Hy-Q) and the Europe Research Council (ERC Advanced Grant SCALE). S.G. and V.S. acknowledge financial support from the German Federal Ministry of Education and Research, cofunded by the European Commission (project RouTe), project number 13N14839 within the research program "Photonik Forschung Deutschland".

References

- [1] Noh C, Angelakis DG. Quantum simulations and many-body physics with light. Rep Prog Phys 2017;80:016401.
- [2] Kimble HJ. The quantum internet. Nature 2008;453:1023-30.
- [3] Ritter S, Nölleke C, Hahn C, et al. An elementary quantum network of single atoms in optical cavities. Nature 2012;484: 195-200.
- [4] Lodahl P. Quantum-dot based photonic quantum networks. Quant Sci Tech 2018;3:013001.
- DiVincenzo DP, Bacon D, Kempe J, Burkard G, Whaley KB. Universal quantum computation with the exchange interaction. Nature 2000;408:339-42.
- [6] Paulisch V, Kimble HJ, González-Tudela A. Universal guantum computation in waveguide QED using decoherence free subspaces. New J Phys 2016;18:043041.
- [7] Chang DE, Sørensen AS, Hemmer PR, Lukin MD. Quantum optics with surface plasmons. Phys Rev Lett 2006;97: 053002.
- [8] Friedler I, Sauvan C, Hugonin JP, Lalanne P, Claudon J, Gèrard JM. Solid-state single photon sources: the nanowire antenna. Opt Express 2009;17:2095-110.
- [9] Lodahl P, Mahmoodian S, Stobbe S. Interfacing single photons and single quantum dots with photonic nanostructures. Rev Mod Phys 2015;87:347-400.
- [10] Wang Q, Stobbe S, Lodahl P. Mapping the local density of optical states of a photonic crystal with single quantum dots. Phys Rev Lett 2011;107:167404.
- [11] Arcari M, Söllner I, Javadi A, et al. Near-unity coupling efficiency of a quantum emitter to a photonic crystal waveguide. Phys Rev Lett 2014;113:093603.
- Kiršanskė G, Thyrrestrup H, Daveau RS, et al. Indistinguishable and efficient single photons from a quantum dot in a planar nanobeam waveguide. Phys Rev B 2017;96:165306.
- [13] Carolan J, Harrold C, Sparrow C, et al. Universal linear optics. Science 2015;349:711-6.
- [14] Wang J, Paesani S, Ding Y, et al. Multidimensional quantum entanglement with large-scale integrated optics. Science 2018;360:285-91.
- [15] Luxmoore IJ, Wasley NA, Ramsay AJ, et al. Interfacing spins in an InGaAs quantum dot to a semiconductor waveguide circuit using emitted photons. Phys Rev Lett 2013;110:037402.

- [16] Petersen J, Volz J, Rauschenbeutel A. Chiral nanophotonic waveguide interface based on spin-orbit interaction of light. Science 2014;346:67-71.
- [17] le Feber B, Rotenberg N, Kuipers L. Nanophotonic control of circular dipole emission. Nat Commun 2015;6:6695.
- [18] Söllner I, Mahmoodian S, Hansen SL, et al. Nanophotonic control of circular dipole emission. Nat Nanotech 2015;10:775-8.
- [19] Coles RJ, Price DM, Dixon JE, et al. Chirality of nanophotonic waveguide with embedded quantum emitter for unidirectional spin transfer. Nat Commun 2016;7:11183.
- [20] Gonzalez-Ballestero C, Moreno E, Garcia-Vidal FJ, Gonzalez-Tudela A. Nonreciprocal few-photon routing schemes based on chiral waveguide-emitter couplings. Phys Rev A 2016:94:063817.
- [21] Lodahl P, Mahmoodian S, Stobbe S, et al. Chiral quantum optics. Nature 2017;541:473-80.
- [22] Faez S, Türschmann P, Haakh HR, Götzinger S, Sandoghdar V. Coherent interaction of light and single molecules in a dielectric nanoguide. Phys Rev Lett 2014;113:213601.
- [23] Türschmann P, Rotenberg N, Renger J, et al. Chip-based alloptical control of single molecules coherently coupled to a nanoguide. Nano Lett 2017;17:4941.
- [24] Lombardi P, Ovvyan AP, Pazzagli S, et al. Photostable molecules on chip: integrated sources of nonclassical light. ACS Photon 2017:5:126.
- [25] Skoff SM, Papencordt D, Schauffert H, Bayer BC, Rauschenbeutel A. Optical-nanofiber-based interface for single molecules. Phys Rev A 2018;97:043839.
- [26] Sipahigil A, Evans RE, Sukachev DD, et al. An integrated diamond nanophotonics platform for quantum optical networks. Science 2016;354:847-50.
- [27] Schukraft M, Zheng J, Schröder T, et al. Invited article: precision nanoimplantation of nitrogen vacancy centers into diamond photonic crystal cavities and waveguides. APL Photon 2016:1:020801.
- [28] Bhaskar MK, Sukachev D, Sipahigil A, et al. Quantum nonlinear optics with a Germanium-vacancy color center in a nanoscale diamond waveguide. Phys Rev Lett 2017;118:223603.
- [29] Burek MJ, Meuwly C, Evans RE, et al. Fiber-coupled diamond quantum nanophotonic interface. Phys Rev Appl 2017;8:024026.
- [30] Vetsch E, Reitz D, Saguè G, Schmidt R, Dawkins ST, Rauschenbeutel A. Optical interface created by laser-cooled atoms trapped in the evanescent field surrounding an optical nanofiber. Phys Rev Lett 2010;104:203603.
- [31] Goban A, Choi KS, Alton DJ, et al. Demonstration of a stateinsensitive, compensated nanofiber trap. Phys Rev Lett 2012;109:033603.
- [32] Mitsch R, Sayrin C, Albrecht B, Schneeweiss P, Rauschenbeutel A. Quantum state-controlled directional spontaneous emission of photons into a nanophotonic waveguide. Nat Commun 2014;5:5713.
- [33] Hood JD, Goban A, Asenjo-Garcia A, et al. Atom-atom interactions around the band edge of a photonic crystal waveguide. Proc Nat Acad Sci 2016;113:10507-12.
- [34] Roy D, Wilson CM, Firstenberg O. Colloquium: strongly interacting photons in one-dimensional continuum. Rev Mod Phys 2017;89:021001.
- [35] Ambrose WP, Moerner WE. Fluorescence spectroscopy and spectral diffusion of single impurity molecules in a crystal. Nature 1991;349:225-7.

- [36] Tamarat P, Maali A, Lounis B, Orrit M. Ten years of single-molecule spectroscopy. J Phys Chem A 2000;104:1-16.
- [37] Batalov A, Jacques V, Kaiser F, et al. Low temperature studies of the excited-state structure of negatively charged nitrogen-vacancy color centers in diamond. Phys Rev Lett 2009;102:195506.
- [38] Ramsay AJ, Gopal AV, Gauger EM, et al. Damping of exciton rabi rotations by acoustic phonons in optically excited InGaAs/GaAs quantum dots. Phys Rev Lett 2010;104:017402.
- [39] Acosta VM, Santori C, Faraon A, et al. Dynamic stabilization of the optical resonances of single nitrogen-vacancy centers in diamond. Phys Rev Lett 2012;108:206401.
- [40] Kuhlmann AV, Houel J, Ludwig A, et al. Charge noise and spin noise in a semiconductor quantum device. Nat Phys 2013;9:570-5.
- [41] Yamamoto T, Umeda T, Watanabe K, et al. Extending spin coherence times of diamond qubits by high-temperature annealing. Phys Rev B 2013;88:075206.
- [42] Chu Y, de Leon N, Shields B, et al. Coherent optical transitions in implanted nitrogen vacancy centers. Nano Lett 2014;14:1982-6.
- [43] Thoma A, Schnauber P, Gschrey M, et al. Exploring dephasing of a solid-state quantum emitter via time- and temperaturedependent hong-ou-mandel experiments. Phys Rev Lett 2016:116:033601.
- [44] Grandi S, Major KD, Polisseni C, Boissier S, Clark AS, Hinds EA. Quantum dynamics of a driven two-level molecule with variable dephasing. Phys Rev A 2016;94:063839.
- [45] Gmeiner B, Maser A, Utikal T, Götzinger S, Sandoghdar V. Spectroscopy and microscopy of single molecules in nanoscopic channels: spectral behavior vs. confinement depth. Phys Chem Chem Phys 2016;18:19588-94.
- [46] Tighineanu P, Dreeßen CL, Flindt C, Lodahl P, Sørensen AS. Phonon decoherence of quantum dots in photonic structures: broadening of the zero-phonon line and the role of dimensionality. Phys Rev Lett 2018;120:257401.
- [47] Somaschi N, Giesz V, De Santis L, et al. Near-optimal single-photon sources in the solid state. Nat Photon 2016;10:340-5.
- [48] Löbl MC, Söllner I, Javadi A, et al. Narrow optical linewidths and spin pumping on charge-tunable close-to-surface selfassembled quantum dots in an ultrathin diode. Phys Rev B 2017;96:165440.
- [49] Ding X, He Y, Duan Z-C, et al. On-demand single photons with high extraction efficiency and near-unity indistinguishability from a resonantly driven quantum dot in a micropillar. Phys Rev Lett 2016;116:020401.
- [50] Rattenbacher D, Shkarin A, Renger J, Utikal T, Götzinger S, Sandoghdar V. Coherent coupling of single molecules to on-chip ring resonators. New J Phys 2019;21:062002.
- [51] Rose BC, Huang D, Zhang Z-H, et al. Observation of an environmentally insensitive solid-state spin defect in diamond. Science 2018;361:60-3.
- [52] Liao Z, Zeng X, Nha H, Zubairy MS. Photon transport in a onedimensional nanophotonic waveguide QED system. Phys Scr 2016;91:063004.
- [53] Vogel W, Welsch D-G. Quantum optics. 3rd ed, Berlin, Wiley-VCH, 2006.
- [54] Meystre P, Sargent M. Elements of quantum optics. Berlin, Springer, 2007.

- [55] Dung HT, Knöll L, Welsch D-G. Resonant dipole-dipole interaction in the presence of dispersing and absorbing surroundings. Phys Rev A 2002;66:063810.
- [56] Ficek Z, Tanas R. Entangled states and collective nonclassical effects in two-atom systems. Phys Rep 2002;372:369-443.
- [57] Gruner T, Welsch D-G. Green-function approach to the radiation-field quantization for homogeneous and inhomogeneous Kramers-Kronig dielectrics. Phys Rev A 1996;53:1818-29.
- [58] Buhmann SY. Dispersion forces I. Berlin, Springer, 2012.
- [59] Haakh HR, Faez S, Sandoghdar V. Polaritonic normal-mode splitting and light localization in a one-dimensional nanoguide. Phys Rev A 2016;94:053840.
- [60] Asenjo-Garcia A, Hood JD, Chang DE, Kimble HJ. Atom-light interactions in quasi-one-dimensional nanostructures: a Green's-function perspective. Phys Rev A 2017:95:033818.
- [61] Ramos T, García-Ripoll JJ. Correlated dephasing noise in singlephoton scattering. New J Phys 2018;20:105007.
- [62] Gerhardt I, Wrigge G, Bushev P, et al. Exploring dephasing of a solid-state quantum emitter via time- and temperaturedependent hong-ou-mandel experiments. Phys Rev Lett 2007;98:033601.
- [63] Zumofen G, Mojarad NM, Sandoghdar V, Agio M. Perfect reflection of light by an oscillating dipole. Phys Rev Lett 2008;101:180404.
- [64] Thyrrestrup H, Kiršanske G, Le Jeannic H, et al. Quantum optics with near-lifetime-limited quantum-dot transitions in a nanophotonic waveguide. Nano Lett 2018;18:1801-6.
- [65] Corzo NV, Raskp J, Chandra A, Sheremet AS, Gouraud B, Laurat J. Waveguide-coupled single collective excitation of atomic arrays. Nature 2019;566:359-62.
- [66] Solano P, Barberis-Blostein P, Fatemi FK, Orozco LA, Rolston SL. Super-radiance reveals infinite-range dipole interactions through a nanofiber. Nat Commun 2017;8:1857.
- [67] Tiecke TG, Thompson JD, de Leon NP, Liu LR, Vuletić V, Lukin MD. Nanophotonic quantum phase switch with a single atom. Nature 2014;508:241-4.
- [68] Evans RE, Bhaskar MK, Sukachev DD, et al. Photon-mediated interactions between quantum emitters in a diamond nanocavity. Science 2018;362:662-5.
- [69] Javadi A, Söllner I, Arcari M, et al. Single-photon non-linear optics with a quantum dot in a waveguide. Nat Commun 2015:6:8655.
- [70] Hallett D, Foster AP, Hurst DL, et al. Electrical control of nonlinear quantum optics in a nano-photonic waveguide. Optica 2018;5:644-50.
- [71] Le Jeannic H, et al. In preparation.
- [72] Najer D, Söllner I, Sekatski P, et al. A gated quantum dot far in the strong-coupling regime of cavity-QED at optical frequencies. 2018; arXiv:1812.08662v1.
- [73] Snijders H, Frey JA, Norman J, et al. Purification of a singlephoton nonlinearity. Nat Commun 2016;7:12578.
- [74] Wang D, Kelkar H, Martin-Cano D, et al. Turning a molecule into a coherent two-level quantum system. Nat Phys 2019;15:483-9.
- [75] Auffèves-Garnier A, Simon C, Gèrard J-M, Poizat J-P. Giant optical nonlinearity induced by a single two-level system interacting with a cavity in the Purcell regime. Phys Rev A 2007;75:053823.
- [76] Chang D, Sørensen A, Demler E, Lukin M. A single-photon transistor using nanoscale surface plasmons. Nat Phys 2007;3:807-12.

- [77] Roy D, Bondyopadhaya N. Statistics of scattered photons from a driven three-level emitter in a one-dimensional open space. Phys Rev A 2014;89:043806.
- [78] Schulte CHH, Hansom J, Jones AE, Matthiesen C, Le Gall C, Atatür M. Quadrature squeezed photons from a two-level system. Nature 2015;525:222-5.
- [79] Foster AP, Hallett D, Iorsh IV, et al. Tunable photon statistics exploiting the Fano effect in a waveguide. Phys Rev Lett 2019:122:173603.
- [80] Rupasov VI, Iudson VI. A rigorous theory of Dicke superradiation - Bethe wave functions in a model with discrete atoms. Eksp Zh. Teor Fiz 1984;86:819-25.
- [81] Shen J-T, Fan S. Strongly correlated two-photon transport in a one-dimensional waveguide coupled to a two-level system. Phys Rev Lett 2007;98:153003.
- [82] Shen J-T, Fan S. Strongly correlated multiparticle transport in one dimension through a quantum impurity. Phys Rev A 2007;76:062709.
- [83] Fan S, Kocabaş SE, Shen J-T. Input-output formalism for fewphoton transport in one-dimensional nanophotonic waveguides coupled to a qubit. Phys Rev A 2010;82:063821.
- [84] Ramos T, García-Ripoll JJ. Multiphoton scattering tomography with coherent states. Phys Rev Lett 2017;119:153601.
- [85] Longo P, Schmitteckert P, Busch K. Few-photon transport in low-dimensional systems: interaction-induced radiation trapping. Phys Rev Lett 2010;104:023602.
- [86] Longo P, Schmitteckert P, Busch K. Few-photon transport in low-dimensional systems. Phys Rev A 2011;83:063828.
- [87] Törmä P, Barnes WL. Strong coupling between surface plasmon polaritons and emitters: a review. Rep Prog Phys 2014;78:013901.
- [88] Zheng H, Gauthier DJ, Baranger HU. Waveguide QED: manybody bound-state effects in coherent and fock-state scattering from a two-level system. Phys Rev A 2010;82:063816.
- [89] Sánchez-Burillo E, Zueco D, Martín-Moreno L, García-Ripoll JJ. Dynamical signatures of bound states in waveguide QED. Phys Rev A 2017;96:023831.
- [90] Firstenberg O, Peyronel T, Liang Q-Y, Gorshkov AV, Lukin MD, Vuletić V. Attractive photons in a quantum nonlinear medium. Nature 2013;502:71-5.
- [91] Liang Q-Y, Venkatramani AV, Cantu SH, et al. Attractive photons in a quantum nonlinear medium. Science 2018;359:783.
- [92] Stiesdal N, Kumlin J, Kleinbeck K, et al. Observation of threebody correlations for photons coupled to a rydberg superatom. Phys Rev Lett 2018;121:103601.
- [93] Witthaut D, Lukin MD, Sørensen AS. Photon sorters and QND detectors using single photon emitters. EPL (Europhys Lett) 2012;97:50007.
- [94] Ralph TC, Söllner I, Mahmoodian S, White A, Lodahl P. Tunable photon statistics exploiting the fano effect in a waveguide. Phys Rev Lett 2015;114:173603.
- [95] Roy D. Few-photon optical diode. Phys Rev B 2010;81:155117.
- [96] Wu FY, Ezekiel S, Ducloy M, Mollow BR. Observation of amplification in a strongly driven two-level atomic system at optical frequencies. Phys Rev Lett 1977;38:1077-80.
- [97] Maser A, Gmeiner B, Utikal T, Götzinger S, Sandoghdar V. Fewphoton coherent nonlinear optics with a single molecule. Nat Photon 2016;10:450-3.
- [98] Lezama A, Zhu Y, Kanskar M, Mossberg TW. Radiative emission of driven two-level atoms into the modes of an enclosing

- optical cavity: the transition from fluorescence to lasing. Phys Rev A 1990;41:1576-81.
- [99] Papademetriou S, Chakmakjian S, Stroud CR. Optical subharmonic Rabi resonances. J Opt Soc Am B 1992;9:1182-8.
- [100] Jelezko F, Lounis B, Orrit M. Pump-probe spectroscopy and photophysical properties of single di-benzanthanthrene molecules in a naphthalene crystal. J Chem Phys 1997;107:
- [101] Xu X, Sun B, Berman PR, et al. Coherent optical spectroscopy of a strongly driven quantum dot. Science 2007;317: 929-32
- [102] Xu X, Sun B, Kim ED, et al. Single charged quantum dot in a strong optical field: absorption, gain, and the ac-stark effect. Phys Rev Lett 2008;101:227401.
- [103] Gheeraert N, Zhang XHH, Sèpulcre T, et al. Particle production in ultrastrong-coupling waveguide QED. Phys Rev A 2018;98:043816.
- [104] Fleischhauer M, Imamoglu A, Marangos JP. Electromagnetically induced transparency: optics in coherent media. Rev Mod Phys 2005;77:633-73.
- [105] Xu S, Fan S. Generate tensor network state by sequential single-photon scattering in waveguide QED systems. APL Photon 2018;3:116102.
- [106] Roy D. Two-photon scattering by a driven three-level emitter in a one-dimensional waveguide and electromagnetically induced transparency. Phys Rev Lett 2011;106:053601.
- [107] Chanelièr T, Matsukevich DN, Jenkins SD, Lan S-Y, Kennedy TAB, Kuzmich A. Storage and retrieval of single photons transmitted between remote quantum memories. Nature 2005;483:833-6.
- [108] Sayrin C, Clausen C, Albrecht B, Schneeweiss P, Rauschenbeutel A. Storage of fiber-guided light in a nanofiber-trapped ensemble of cold atoms. Optica 2015;2:353-6.
- [109] Le Kien F, Rauschenbeutel A. Electromagnetically induced transparency for guided light in an atomic array outside an optical nanofiber. Phys Rev A 2015;91:053847.
- [110] Song G-Z, Munro E, Nie W, Deng F-G, Yang G-J, Kwek L-C. Photon scattering by an atomic ensemble coupled to a one-dimensional nanophotonic waveguide. Phys Rev A 2017;96:043872.
- [111] Witthaut D, Sørensen AS. Photon scattering by a threelevel emitter in a one-dimensional waveguide. New J Phys 2010;12:043052.
- [112] Bermel P, Rodriguez A, Johnson SG, Joannopoulos JD, Soljačić M. Single-photon all-optical switching using waveguide-cavity quantum electrodynamics. Phys Rev A 2006;74:043818.
- [113] Hwang J, Pototschnig M, Lettow R, et al. A single-molecule optical transistor. Nature 2009;460:76-80.
- [114] Kewes G, Schoengen M, Neitzke O, et al. A realistic fabrication and design concept for quantum gates based on single emitters integrated in plasmonic-dielectric waveguide structures. Sci Rep 2016;6:28877.
- [115] Kolchin P, Oulton RF, Zhang X. Nonlinear quantum optics in a waveguide: distinct single photons strongly interacting at the single atom level. Phys Rev Lett 2011;106:113601.
- [116] Li TY, Huang JF, Law CK. Scattering of two distinguishable photons by a \(\pi\)-type three-level atom in a one-dimensional waveguide. Phys Rev A 2015;91:043834.
- [117] Raussendorf R, Briegel HJ. A one-way quantum computer. Phys Rev Lett 2001;86:5188-91.

- [118] Zheng H, Gauthier DJ, Baranger HU. Strongly correlated photons generated by coupling a three- or four-level system to a waveguide. Phys Rev A 2012;85:043832.
- [119] Machielse B, Bogdanovic S, Meesala S, et al. Quantum interference of electromechanically stabilized emitters in nanophotonic devices. Phys Rev X 2019;9:031022.
- [120] Türschmann P, Rotenberg N, Renger J, et al. On-chip linear and nonlinear control of single molecules coupled to a nanoguide. 2017: arXiv:1702.05923.
- [121] Türschmann P. Coherent coupling of organic dye molecules to optical nanoguides. Boca Raton, FL: FAU University Press, 2018.
- [122] Bajcsy M, Hofferberth S, Balic V, et al. Efficient all-optical switching using slow light within a hollow fiber. Phys Rev Lett 2009;102:203902.
- [123] Lodahl P. Scaling up solid-state quantum photonics. Science 2018:362:646.
- [124] Dzsotjan D, Sørensen AS, Fleischhauer M. Quantum emitters coupled to surface plasmons of a nanowire: a Green's function approach. Phys Rev B 2010;82:075427.
- [125] Gonzalez-Tudela A, Martin-Cano D, Moreno E, Martin-Moreno L, Tejedor C, Garcia-Vidal FJ. Entanglement of two qubits mediated by one-dimensional plasmonic waveguides. Phys Rev Lett 2011;106:020501.
- [126] Martín-Cano D, González-Tudela A, Martín-Moreno L, García-Vidal FJ, Tejedor C, Moreno E. Dissipation-driven generation of two-qubit entanglement mediated by plasmonic waveguides. Phys Rev B 2011;84:235306.
- [127] Zhang XHH, Baranger HU. Heralded bell state of dissipative qubits using classical light in a waveguide. Phys Rev Lett 2019;122:140502.
- [128] Das S, Elfving VE, Faez S, Sørensen AS. Interfacing superconducting qubits and single optical photons using molecules in waveguides. Phys Rev Lett 2017;118:140501.
- [129] Elfving VE, Das S, Sørensen AS. Enhancing quantum transduction via long-range waveguide mediated interactions between quantum emitters. 2018; arXiv:1810.01381.
- [130] Zhang XHH, Baranger HU. Quantum interference and complex photon statistics in waveguide QED. Phys Rev A 2018;97:023813.
- [131] Fang Y-LL, Baranger HU. Waveguide QED: power spectra and correlations of two photons scattered off multiple distant qubits and a mirror. Phys Rev A 2015;91:053845.
- [132] Mirza IM, Schotland JC. Multiqubit entanglement in bidirectional-chiral-waveguide QED. Phys Rev A 2016;94:012302.
- [133] Mirza IM, Hoskins JG, Schotland JC. Chirality, band structure, and localization in waveguide quantum electrodynamics. Phys Rev A 2017;96:053804.
- [134] Mahmoodian S, Čepulkovskis M, Das S, Lodahl P, Hammerer K, Sørensen AS. Strongly correlated photon transport in waveguide quantum electrodynamics with weakly coupled emitters. Phys Rev Lett 2018;121:143601.
- [135] Mukhopadhyay D, Agarwal GS. Multiple Fano interferences due to waveguide-mediated phase-coupling between atoms. 2019; arXiv:1902.10855.
- [136] Albrecht A, Henriet L, Asenjo-Garcia A, Dieterle PB, Painter O, Chang DE. Subradiant states of quantum bits coupled to a one-dimensional waveguide. New J Phys 2019;21:025003.
- [137] Cheng M-T, Xu J, Agarwal GS. Waveguide transport mediated by strong coupling with atoms. Phys Rev A 2017;95:053807.

- [138] Pivovarov VA, Sheremet AS, Gerasimov LV, et al. Light scattering from an atomic array trapped near a one-dimensional nanoscale waveguide: a microscopic approach. Phys Rev A 2018;97:023827.
- [139] Das S, Elfving VE, Reiter F, Sørensen AS. Photon scattering from a system of multilevel quantum emitters. II. Application to emitters coupled to a one-dimensional waveguide. Phys Rev A 2018;97:043838.
- [140] González-Tudela A, Paulisch V, Kimble HJ, Cirac JI. Coherent interaction of light and single molecules in a dielectric nanoguide. Phys Rev Lett 2017;118:213601.
- [141] Mirza IM, Schotland JC. Influence of disorder on electromagnetically induced transparency in chiral waveguide quantum electrodynamics. J Opt Soc Am B 2018;35:1149-58.

- [142] Schmidt H, Imamoglu A. Giant Kerr nonlinearities obtained by electromagnetically induced transparency. Opt Lett 1996;21:1936-8.
- [143] Hafezi M, Chang DE, Gritsev V, Demler E, Lukin MD. Quantum transport of strongly interacting photons in a one-dimensional nonlinear waveguide. Phys Rev A 2012;85:013822.
- [144] Chang DE, Gritsev V, Morigi G, Vuletić V, Lukin MD, Demler EA. Crystallization of strongly interacting photons in a nonlinear optical fibre. Nat Phys 2008;4:884-9.
- [145] Shahmoon E, Grišins P, Stimming HP, Mazets I, Kurizki G. Highly nonlocal optical nonlinearities in atoms trapped near a waveguide. Optica 2016;3:725-33.
- [146] Douglas JS, Caneva T, Chang DE. Photon molecules in atomic gases trapped near photonic crystal waveguides. Phys Rev X 2016:6:031017.