

Impact of astrophysical binary coalescence time-scales on the rate of lensed gravitational wave events

Suvodip Mukherjee, Tom Broadhurst, Jose M. Diego, Joseph Silk, George F.

Smoot

▶ To cite this version:

Suvodip Mukherjee, Tom Broadhurst, Jose M. Diego, Joseph Silk, George F. Smoot. Impact of astrophysical binary coalescence time-scales on the rate of lensed gravitational wave events. Monthly Notices of the Royal Astronomical Society, 2021, 506 (3), pp.3751-3759. 10.1093/mnras/stab1980. hal-03262884

HAL Id: hal-03262884 https://hal.science/hal-03262884

Submitted on 12 Aug2022

HAL is a multi-disciplinary open access archive for the deposit and dissemination of scientific research documents, whether they are published or not. The documents may come from teaching and research institutions in France or abroad, or from public or private research centers. L'archive ouverte pluridisciplinaire **HAL**, est destinée au dépôt et à la diffusion de documents scientifiques de niveau recherche, publiés ou non, émanant des établissements d'enseignement et de recherche français ou étrangers, des laboratoires publics ou privés.

Impact of astrophysical binary coalescence time-scales on the rate of lensed gravitational wave events

Suvodip Mukherjee⁽¹⁾,^{1,2,3}* Tom Broadhurst,^{4,5,6} Jose M. Diego,⁷ Joseph Silk⁽²⁾,^{8,9,10} and George F. Smoot^{5,11,12,13}

¹Gravitation Astroparticle Physics Amsterdam (GRAPPA), Anton Pannekoek Institute for Astronomy and Institute for Physics, University of Amsterdam, Science Park 904, NL-1090 GL Amsterdam, the Netherlands

³Delta Institute for Theoretical Physics, Science Park 904, NL-1090 GL Amsterdam, the Netherlands

⁴Department of Theoretical Physics, University of the Basque Country UPV-EHU, E-48040 Bilbao, Spain

⁵Donostia International Physics Center (DIPC), E-20018 Donostia, The Basque Country, Spain

⁶IKERBASQUE, Basque Foundation for Science, Alameda Urquijo, 36-5, E-48008 Bilbao, Spain

⁷Instituto de Física de Cantabria, CSIC-Universidad de Cantabria, E-39005 Santander, Spain

⁸Institut d'Astrophysique de Paris (IAP), UMR 7095, CNRS/UPMC Université Paris 6, Sorbonne Universités, 98 bis boulevard Arago, F-75014 Paris, France ⁹The Johns Hopkins University, Department of Physics and Astronomy, 3400 N. Charles Street, Baltimore, MD 21218, USA

¹⁰Beecroft Institute for Cosmology and Particle Astrophysics, University of Oxford, Keble Road, Oxford OX1 3RH, UK

¹¹IAS TT & WF Chao Foundation Professor, IAS, Hong Kong University of Science and Technology, Clear Water Bay, Kowloon, 999077 Hong Kong, China

¹²Paris Centre for Cosmological Physics, Université de Paris, emeritus, CNRS, Astroparticule et Cosmologie, F-75013 Paris, France A, 10 rue Alice Domon et Leonie Duauet, F-75205 Paris CEDEX 13, France

¹³Physics Department and Lawrence Berkeley National Laboratory, emeritus, University of California, Berkeley, 94720 CA, USA

Accepted 2021 July 8. Received 2021 July 8; in original form 2021 June 3

ABSTRACT

The expected event rate of lensed gravitational wave sources scales with the merger rate at redshift $z \ge 1$, where the optical depth for lensing is high. It is commonly assumed that the merger rate of the astrophysical compact objects is closely connected with the star formation rate, which peaks around redshift $z \sim 2$. However, a major source of uncertainty is the delay time between the formation and merger of compact objects. We explore the impact of delay time on the lensing event rate. We show that as the delay time increases, the peak of the merger rate of gravitational wave sources gets deferred to a lower redshift. This leads to a reduction in the event rate of the lensed events which are detectable by the gravitational wave detectors. We show that for a delay time of around 10 Gyr or larger, the lensed event rate can be less than one per year for the design sensitivity of LIGO/Virgo. We also estimate the merger rate for lensed sub-threshold for different delay time models they are significantly more frequent. This analysis shows for the first time that lensing is a complementary probe to explore different formation channels of binary systems by exploiting the lensing event rate from the well-detected events and sub-threshold events which are measurable using the network of gravitational wave detectors.

Key words: gravitational waves - large-scale structure of Universe.

1 INTRODUCTION

Gravitational lensing of gravitational waves (GW) is an inevitable consequence due to the intervening matter distribution between the GW source and observer (Schneider, Ehlers & Falco 1992; Wang, Stebbins & Turner 1996; Nakamura 1998; Takahashi & Nakamura 2003; Bartelmann 2010; Dai, Venumadhav & Sigurdson 2017; Broadhurst, Diego & Smoot 2018; Diego 2019; Mukherjee, Wandelt & Silk 2019; Oguri 2019; Mukherjee, Wandelt & Silk 2020; Mukherjee et al. 2021). The lensing of the GWs can lead to the magnification of the strain of the GW signal which can be described by strong or weak lensing depending on strength of the magnification factor. Though there is no confirmed detection of lensed GW sources from O1 + O2 (Hannuksela et al. 2019) and O3a observations of the LIGO/Virgo collaboration (Abbott et al. 2021), detection of lensed systems is likely in the future (Dai et al. 2017; Broadhurst et al. 2018; Ng et al. 2018; Broadhurst, Diego & Smoot 2019; Broadhurst, Diego & Smoot 2020; Diego 2020; Mukherjee et al. 2021). In the future, GW detectors such as Einstein Telescope and Cosmic Explorer will be able to detect a large number of lensed events (Piórkowska, Biesiada & Zhu 2013; Biesiada et al. 2014; Ding, Biesiada & Zhu 2015).

The number of lensed GW events with magnification factor μ which are detectable is going to depend on the instrument sensitivity, lensing optical depth, and the merger rate of GW sources at high

²Institute Lorentz, Leiden University, PO Box 9506, NL-2300 RA Leiden, the Netherlands

^{*} E-mail: s.mukherjee@uva.nl

redshift. While the estimation of the instrument sensitivity and lensing optical depth is possible, the largest uncertainty is associated with the merger rate of the GW sources at high redshift. An upper bound on the lensing event rate is possible to impose from the detection (or in the absence of detection) of the amplitude of the stochastic gravitational-wave background as shown by Mukherjee et al. (2021). Using the data from O1 + O2, Buscicchio et al. (2020b,a) imposes an upper bound on the lensing event rate for binary black holes and binary neutron star events.

One of the ways forward to understand the lensing event rate is to motivate the expected event rate for the astrophysical black holes (ABHs) by the star formation rate. However, one of the key aspects to relating the time of the formation of the stars to the time of the black hole merger is the unknown delay time between formation and merger of the black holes (Banerjee, Baumgardt & Kroupa 2010; O'Shaughnessy, Kalogera & Belczynski 2010; Dominik et al. 2012; Dominik et al. 2015; Lamberts et al. 2016; Mandel & de Mink 2016; Cao, Lu & Zhao 2018; Elbert, Bullock & Kaplinghat 2018; Eldridge, Stanway & Tang 2019; Vitale et al. 2019; du Buisson et al. 2020; Santoliquido et al. 2021). In this paper, we investigate the impact of different delay time models between the formation and merger of the ABHs, and their impact on the lensing event rate. For different models of the astrophysical delay time between the formation and merger, we show how the expected lensing rate for different magnifications can be affected. This analysis provides us a more realistic understanding of the expected event rate of the lensed systems.

By using the strongly lensed events, we can infer the high redshift merger rate of the GW sources using both well-detected events as well as using the sub-threshold events. As a result, with the detection of lensed GW events (or even in the absence of detection of lensed GW events), it is possible to infer (or constrain) different delay time scenarios using the lensing statistics. Measurement of different delay times is a direct probe of different formation scenarios of the binary systems. We show in this work for the first time that lensing is a complementary probe to infer the delay time distribution and explore different formation channels of binary systems. This is particularly informative for learning about the high redshift merger rates, which are not accessible from the unlensed low-redshift welldetected events.

2 ASTROPHYSICAL DELAY TIME BETWEEN THE FORMATION AND MERGER OF BBHS

The probability distribution of the delay time between the formation of the progenitor star and the merger of the black holes is not well known. From population synthesis, it is expected that the delay time can range between a few 100 Myr to about the age of the Universe. The probability distribution on the delay time is not trivially derived and depends on the stellar metallicity Z_{\odot} of the host galaxy and also on the mass of the BBHs. However, if we are interested in the lensing event rate, marginalized over the mass distribution and stellar metallicity of the host galaxy, then we can define a probability distribution of an effective delay time parameter t_d^{eff} as

$$P\left(t_{d}^{\text{eff}}\right) = \int d\mathcal{M}dZ_{\odot}f_{\text{eff}}(\mathcal{M}, Z_{\odot})P(t_{d}(\mathcal{M}, Z_{\odot})),$$
(1)

where $f_{\text{eff}}(\mathcal{M}, Z_{\odot})$ is the efficiency with which black holes form and merge of chrip mass \mathcal{M} . The probability distribution of the effectivedelay time parameter is not yet known from observations and needs to be modelled. The total merger rate of GW sources of astrophysical origin can then be modelled as

$$\mathcal{R}_{GW}(z_m) = \mathcal{N} \int_{z_m}^{\infty} \mathrm{d}z \, \frac{\mathrm{d}t_f}{\mathrm{d}z} \, P\left(t_d^{\mathrm{eff}}\right) R_{\mathrm{SFR}}(z), \tag{2}$$

where \mathcal{N} is the normalization such that the merger rate today (z = 0) agrees with the observations from GWTC-2 $r_{GW}(0) = 23.9^{+14.3}_{-8.6} \text{ Gpc}^{-3} \text{ yr}^{-1}$ (Abbott et al. 2020). $R_{\text{SFR}}(z)$ is the star-formation rate which is well described by the (Madau & Dickinson 2014) relation

$$R_{\rm SFR}(z) = 0.015 \frac{(1+z)^{2.7}}{1 + \left(\frac{(1+z)}{2.9}\right)^{5.6}} \,\rm M_{\odot} Mpc^{-3} yr^{-1}. \tag{3}$$

The model of the merger rate of BBHs in equation (2) depends only on the model of the probability distribution for the delay time. The total volume averaged merger rate of the BBHs can be written as

$$R_{\rm GW}(z) = \int \mathrm{d}z_m \frac{\mathcal{R}_{GW}(z_m)}{1 + z_m} \frac{\mathrm{d}V}{\mathrm{d}z}.$$
(4)

We consider two models for the delay time probability distribution $P(t_d^{\text{eff}})$ in our analysis, with the values of the delay time which are motivated by stellar population synthesis namely,

$$P\left(t_{d}^{\text{eff}}\right) = \frac{1}{\sqrt{2\pi\sigma_{t_{d}^{\text{eff}}}}} \exp\left[\frac{-\left(t_{f} - t_{m} - t_{d}^{\text{eff}}\right)^{2}}{2\sigma_{t_{d}^{\text{eff}}}^{2}}\right] \quad \text{Model-I,}$$

$$P\left(t_{d}^{\text{eff}}\right) = \left(1/t_{d}^{\text{eff}}\right)^{\alpha}, \ t_{d}^{\text{eff}} > t_{d}^{\text{min}}, \alpha \in \{0.5, 1\} \quad \text{Model-II,} \quad (5)$$

where, t_f is the time of formation of the star and t_m is the time of merger, the value of $\sigma_{t^{eff}}$ is considered as 20 per cent of the mean value in this analysis. We consider a minimum delay time of 10 Myr in this paper and a maximum delay time of the age of the Universe, to make sure that the BBHs are going to merge within the Hubble time. The models with a longer delay time lead to a greater shift in the peak of the BBH distribution value to a lower redshift from the SFR peak (which is around redshift $z_p \approx 2$). In contrast, for smaller delay time, the BBH merger rate follows the Madau-Dickinson redshift dependence in the lower redshift and the peak shifts to a lower value than $z_p = 2$. We show the variation of the BBH merger rate for different scenarios in Fig. 1. The delay time distribution between formation and merger depends on the formation channel (Banerjee et al. 2010; O'Shaughnessy et al. 2010; Dominik et al. 2012; Dominik et al. 2015; Lamberts et al. 2016; Mandel & de Mink 2016; Cao et al. 2018; Elbert et al. 2018; Eldridge et al. 2019; Vitale et al. 2019; du Buisson et al. 2020; Santoliquido et al. 2021), and its imprint on the GW merger rate for different form of the probability distribution is shown in Fig. 1. The scenarios with a delay time distribution $1/t_d^{\text{eff}}$ is expected for the formation scenarios if the distribution of the initial binary separation is flat in log-space (O'Shaughnessy et al. 2010; Dominik et al. 2012). However, there is a significant variation in the delay time distribution possible for other distributions of the initial separation, stellar metallicity, and property of the host galaxy (Lamberts et al. 2016; Cao et al. 2018; Elbert et al. 2018; Eldridge et al. 2019; Vitale et al. 2019; du Buisson et al. 2020; Santoliquido et al. 2021). The scenario with $1/t_d^{\text{eff}}$ and a minimum delay time of 0.5 Gyr is usually assumed as a standard scenario from stellar population synthesis (Banerjee et al. 2010; O'Shaughnessy et al. 2010; Dominik et al. 2012). In Fig. 2, we show the peak position of the GW merger rates for the Gaussian model (Model-I) as a function of the mean value of the delay time. For the power-law model (Model-II) with a fixed minimum value of the delay time of 0.5 Gyr, the GW merger rate peaks around redshift $z \sim 1.1$ for $\alpha =$ 0.5 and $z \sim 1.2$ for $\alpha = 1$, respectively.

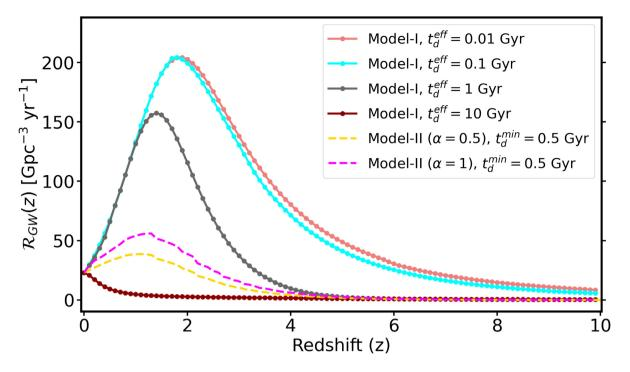


Figure 1. We show the merger rate of the GW sources for different astrophysical delay time models. For sources with small delay time values, the merger rate is higher at a higher redshift, whereas for larger delay time the merger rate at high redshift is significantly reduced. We have chosen the local merger rate of the GW sources according to the estimation from GWTC-2.

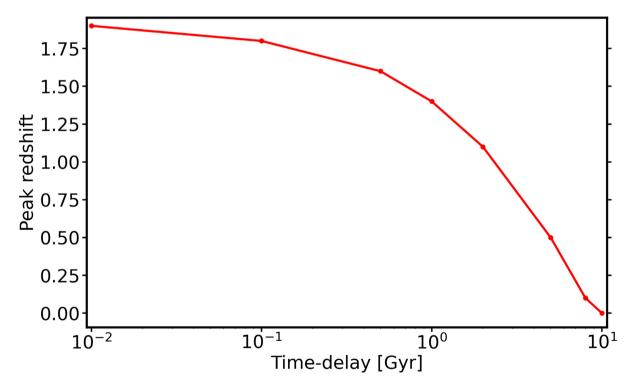


Figure 2. We show the position of the peak redshift of the GW merger rate for different delay time values for the Gaussian model (Model-I).

3 IMPACT OF ASTROPHYSICAL DELAY TIME ON THE LENSING EVENT RATE OF GW SOURCES

GW 1994; Poisson & Will 1995; Maggiore 2008)

Gravitational lensing of GWs due to the intervening structure leads to lensed GW sources. Lensing of GWs leads to magnification of the GW strain which can be written in the inspiral phase of the h_{\pm}

$$h_{\pm}(f)(\hat{n}) = \sqrt{\mu} \sqrt{\frac{5}{96}} \frac{G^{5/6} \mathcal{M}_z^2 (f_z \mathcal{M}_z)^{-7/6}}{c^{3/2} \pi^{2/3} d_L} \mathcal{I}_{\pm}(\hat{L}.\hat{n}), \tag{6}$$

coalescing binaries as (Hawking & Israel 1987; Cutler & Flanagan

where μ is the magnification factor, $f_z = f/(1 + z)$ is the redshifted frequency, d_L is the luminosity distance to the gravitational wave source, $\mathcal{M}_z = (1 + z)\mathcal{M}$ is the redshifted chirp mass, and $\mathcal{I}_{\pm}(\hat{L}.\hat{n})$ captures the projection of the angular momentum vector \hat{L} on the line of sight \hat{n} . After the inspiral phase of the coalescing binaries, it goes through the merger and ringdown phase, which we model according to the IMRPhenomA model (Ajith et al. 2008). The observed GW signal for all the three phases (inspiral, merger, and ringdown), after including the detector response function $F_{\pm}(\theta, \phi, \psi)$ can be written as $h_{obs} = \sum_{+,-} F_{\pm(\theta, \phi, \psi)}h_{\pm}$. The detection of a GW signal depends on the matched-filtering signal-to-noise ratio ρ which can be obtained by taking an inner product with the GW waveform W(f)as (Sathyaprakash & Dhurandhar 1991; Cutler & Flanagan 1994; Balasubramanian, Sathyaprakash & Dhurandhar 1996)

$$\rho^2 \equiv 4Re \left[\int_0^{f_{\text{max}}} df \, \frac{h^{\text{obs}}(f)W^*(f)}{S_n(f)} \right],\tag{7}$$

where $S_n(f)$ is the noise power spectrum. A GW signal with $\rho > \rho_{th}$ is considered to be a detected signal, so, we can define the detector response function $S(\theta, z_s, \mu) \equiv H(\rho(\mu, d_L, \mathcal{M}_c) - \rho_{th})^1$ which ensures that only the gravitational wave sources for which $\rho(\mu, d_L, \mathcal{M}_c) \geq \rho_{th}$, can be detected as individual events.² In this analysis, we model the strain of the GW signal following (Ajith et al. 2008) (which is known as the IMRPhenomA model) and include all the three phases inspiral, merger, and ringdown of the waveform.³ The value of f_{max} in equation (7) is chosen as $f_{\text{max}} = f_{\text{cut}} \equiv c^3(a_1\eta^2 + a_2\eta + a_3)/(G\pi M)$ in this analysis (Ajith et al. 2008), where $\eta = m_1 m_2/M^2$ is the symmetric mass ratio and $M = m_1 + m_2$ is the total mass of the GW system.

The expected number of lensed GW sources which can be detected depends on the lensing optical depth denoted by τ , the merger rate of GW sources $\mathcal{R}_{GW}(z)$, and the detector response function. $\mathcal{S}(\theta, z_s, \mu)$. It can be estimated as

$$\dot{N}_{l}(\geq \mu) \equiv \frac{\mathrm{d}N}{\mathrm{d}t}(\geq \mu, z_{s}) = \int_{0}^{z_{s}} \mathrm{d}z \int \mathrm{d}\theta \underbrace{\frac{\mathrm{d}V}{\mathrm{d}z}\tau_{l}(\geq \mu, z)}_{\mathrm{Astrophysics}} \xrightarrow{\mathrm{Astrophysics}}_{\mathrm{P}(\theta)} \underbrace{\frac{\mathcal{R}_{GW}(z)}{(1+z)}}_{\mathcal{S}(\theta, z, \mu)} \underbrace{\mathcal{S}(\theta, z, \mu)}_{\mathrm{S}(\theta, z, \mu)}, \quad (8)$$

where the redshift of the GW source is denoted by z_s , differential volume factor at a comoving distance is denoted by dV/dz, the probability distribution of the GW source parameters is denoted by $p(\theta)$. The lensing optical depth is defined as

$$\tau_l(\geq \mu, z) = \int_0^z \mathrm{d}z_l \frac{\mathrm{d}\tau(\geq \mu, z, z_l)}{\mathrm{d}z_l},\tag{9}$$

where $d\tau (\geq \mu, z, z_l)/dz_l$ is the differential lensing optical depth which can be written as (Turner, Ostriker & Gott 1984)

$$\frac{\mathrm{d}\tau(\geq\mu,z,z_l)}{\mathrm{d}z_l} = \frac{1}{A_T(z_s)} \frac{\mathrm{d}V(z_l)}{\mathrm{d}z_l} \int \mathrm{d}M \frac{\mathrm{d}N}{\mathrm{d}M\mathrm{d}z} A_N(\mu,M,z_l,z_s),$$
(10)

¹Heaviside step function H(x) = 1, only when the argument satisfies the criterion $x \ge 1$.

²We have considered the value of $\rho_{\rm th} = 8$.

³We assume here that the IMRPhenomA waveform can reliably model the inspiral, merger and the ringdown phase for LVK detectors, and we can extract the GW source properties using this waveform. Effect of waveform systematic on the lensing event rate will be explored in a future work.

where $A_T(z_s)$ is the area of the spherical shell at redshift z_s in physical units, $\frac{dV(z_l)}{dz_l}$ is the differential volume fraction at the redshift of the lens z_l , $\frac{dN}{dMdz}$ is the halo mass function per unit halo mass and redshift, and $A_N(\mu, M, z_l, z_s)$ is the area for magnification higher than μ computed in the image plane, but divided by the factor μ to account for the equivalent area in the source plane. The estimation of the lensing optical depth as a function of the magnification factor and cosmological redshift is shown in Fig. 3. More details on the estimation of the lensing optical depth can be found in these (Watson et al. 2014; Diego 2019, 2020).

Equation (8) indicates that the total number of lensed events detectable depends on the interplay between the lensing optical depth, the merger rate of the BBHs, and the detector response function. The main part which decides the number of the detectable lensed event is the overlap in the redshift distribution of the GW merger rate and the lensing optical depth when the detector response function (i.e. $S(\theta, z_s, \mu)$) is one.

In the presence of delay time between the formation of a star and the merger of BBHs, the redshift distribution of the merger shifts towards a low redshift. For a delay time greater than 1 Gyr, the merger rate decreases for redshift $z \sim 1$. Whereas, the lensing optical depth is an increasing function of redshift (as shown in Fig. 3). So, the product between the lensing optical depth and merger rate reduces if the delay time between the formation and the merger is large, whereas when the delay time between formation and merger is small the product between them increases. We have shown the product between the merger rate and the lensing optical depth in Figs 4(a)and (b) respectively for $\mu = 2$ and $\mu = 30$, as two representative cases. The value of magnification factor $\mu = 2$ is representative of lower redshift events (typically z = 1 or less), while $\mu = 30$ is more representative of higher redshift events (z = 2 or larger). The nature of the plot will remain the same also for the higher magnification factor. The only change for higher magnification factors will be reflected in the overall amplitude of the product of the signal, which will be governed by the value of τ . If the product between the lensing optical depth and GW merger rate is less (or more), then the total number of detectable lensing events reduces (or increases). We examine in the next section the event rate of lensed GW sources for the LIGOdesign sensitivity⁴ (Aasi et al. 2015; Acernese et al. 2015; Abbott et al. 2018)

4 LENSING EVENT RATE FOR LIGO-DESIGN SENSITIVITY

We calculate the total number of lensed GW events for LIGOdesign sensitivity (Aasi et al. 2015; Abbott et al. 2018). We consider simulated GW signals using the analytical GW waveform from Ajith et al. (2008) for sources in the mass range $m_i \in \{5, 50\}$ M_{\odot} with a power-law distribution on both the masses $m_i \propto 1/m_i^{2.35}$. The GW sources are considered to be non-spinning and the inclination angle is random. Using the probability distribution of the effective angle parameter $\Theta = 2[F_+^2(1 + \cos^2 i)^2 + 4F_{\times}^2 \cos^2 i]^{1/2}$ (Finn & Chernoff 1993; Finn 1996) as $P(\Theta) = 5\Theta(4 - \Theta)^3/256$ for $\Theta \in [0, 4]$ (Finn & Chernoff 1993; Finn 1996), we integrate over the distribution of Θ to estimate the number of lensed events. The corresponding plot as a function of the lensing magnification factor for different models of delay time is shown in Fig. 5 for both the models. For models with a small delay time, the number of detectable lensed events is large in comparison to the models with a larger delay time. For the

⁴https://dcc.ligo.org/LIGO-T1800044/public

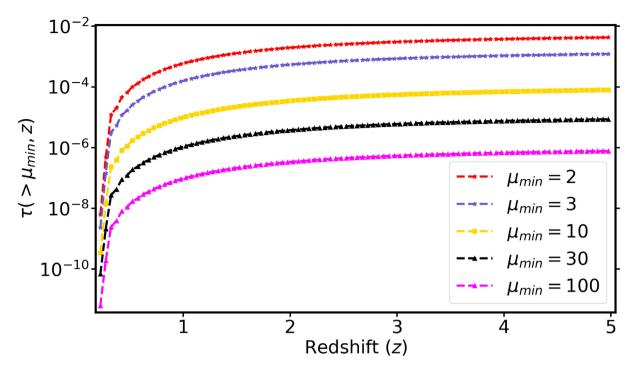


Figure 3. The lensing optical depth τ as a function of redshift for different magnification factors is shown. The lensing optical depth is an increasing function of redshift and saturates above redshift z = 2.

models with variation in the delay time, the event rate of lensing can vary by order of magnitude even for the same detector configuration. This variation in the lensing event rate is directly related to the high redshift merger rate (see Fig. 1).

The estimation of the lensing event rate due to delay time is modelled in this analysis as an effective parameter after integrating the mass dependence and the metallicity dependence. However, this is going to be an additional variation in the delay time parameter depending on the GW source properties and the environment of its formation.

5 LENSING EVENT RATE FOR SUB-THRESHOLD EVENTS AT LIGO-DESIGN SENSITIVITY

The shift in the peak of the GW merger rate to a lower redshift leads to a reduction in the lensed event rate and hence one may need to wait longer to detect a lensed GW source. However, one of the promising avenues to search for the lensed events is to look for the sub-threshold lensed signals. The sub-threshold lensed signal is the lensing events for which the matched-filtering signal-to-noise ratio of the detection of the signal is $4 \le \rho < 8$. For the sub-threshold events with a lower detection threshold and the same magnification, lensed events from high redshifts can be detected. The change in the number of lensed GW events with change in the detection threshold depends on the product of the GW merger rate $R_{GW}(z)$ and the lensing optical depth, which are shown in Fig. 6 for $\mu = 2$ and $\mu = 30$ for Model-I. We have chosen the maximum magnification factor $\mu =$ 30 as a representative value for showing the variation of the signal with different detection thresholds. For $\mu = 30$, the sub-threshold detection is $\mathcal{O}(10^0)$ per year, for the small values of the time-delay parameter. For the higher magnification factors, the sub-threshold lensing rates will be even smaller. So, by using the sub-threshold

lensing event rate, we can directly probe the redshift evolution of the GW merger rate and hence the formation channel of the binary systems.

Using equation (8), we estimate the number of expected lensed events for different sub-threshold cutoffs ρ_{th} . In Fig. 6, we show the expected lensing event rate for the sub-threshold events for different delay time models for the magnification factors $\mu = 2$ and $\mu = 30$, respectively. For a fixed value of the magnification factor μ , if the GW merger rate increases with redshift, then the number of subthreshold lensed events also increases with redshift. Whereas if the number of lensing events decreases at high redshift (like for the case with delay time $t_d = 10$ Gyr), then the event rate of sub-threshold lensed sources is also less, even for the same magnification factor, as shown in Fig. 6. As a result, the population of the sub-threshold lensing events for different magnification factors can provide direct access to the high redshift merger of the GW sources. In a future analysis, we will show how one can use sub-threshold events to reconstruct the merger of GW sources at higher redshift. Several data analysis methods are developed to search for sub-threshold lensed events from the GW data (Li et al. 2019; McIsaac et al. 2020). By applying these techniques to the future data of LIGO/Virgo, we can search for the sub-threshold lensed events and can explore the high redshift of the merger rate of GW sources.

6 CONCLUSIONS

We have shown that predictions for the number of lensed gravitational wave events are sensitive to the delay time between binary formation and coalescence controlling the redshift evolution of detectable events. If the delay time between formation and merger of the GW sources is large, then the peak merger rate shifts to lower redshift which in turn means fewer lensed GW events are predicted as magnification by lensing. This accesses higher redshifts, z > 1,

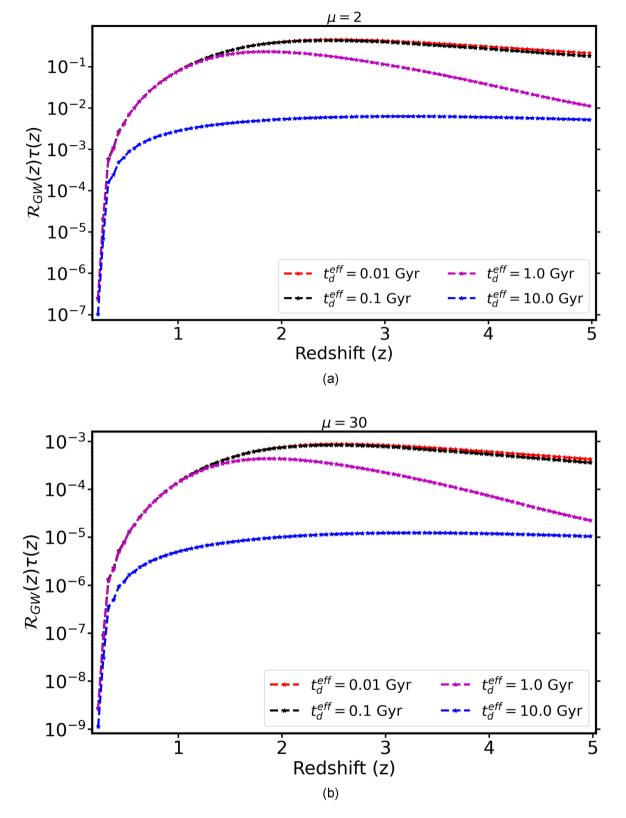


Figure 4. We show the product between the GW merger rate for Model-I and the lensing optical depth for the magnification factor (a) $\mu = 2$ and (b) $\mu = 30$ for different values of the delay time parameter.

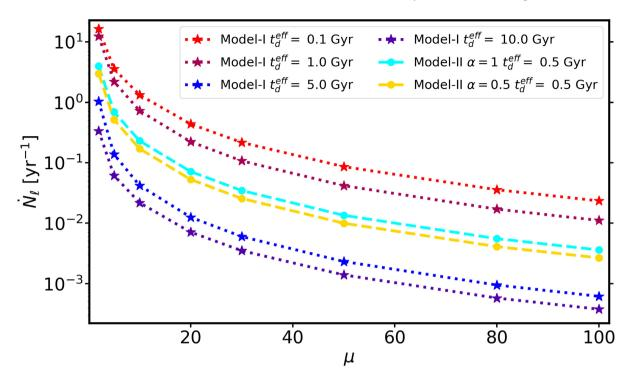


Figure 5. We plot the expected lensing event rate as a function of magnification for different values of the delay time parameters, which can be detected with the matched-filtering SNR $\rho_{\rm th} \ge 8$ with the LIGO-design sensitivity.

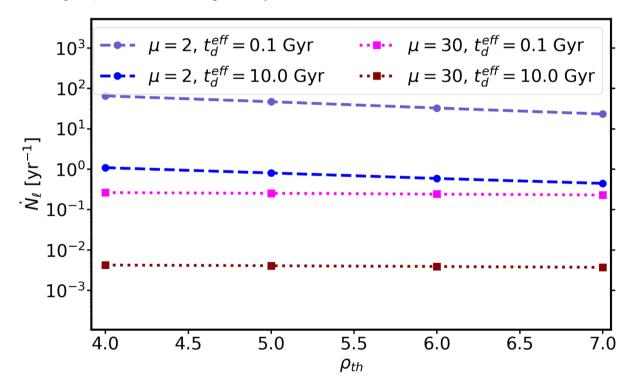


Figure 6. We show the lensing event rate as a function of matched-filtering SNR ρ_{th} , for different values of the magnification factor $\mu = 2$ and $\mu = 30$ and for different values of the delay time parameter $t_d^{\text{eff}} = 0.1$ Gyr and $t_d^{\text{eff}} = 10$ Gyr.

where the optical depth for lensing peaks. Hence, if lensing is to be significant, then a relatively short delay time-scale will be implied for BBH merger events.

We have estimated the impact of the delay time on the lensing event rate for the LIGO design sensitivity for different models of delay time ranging from 10 Myr to 10 Gyr encompassed by stellar population synthesis (Banerjee et al. 2010; O'Shaughnessy et al. 2010; Dominik et al. 2012; Dominik et al. 2015; Lamberts et al. 2016; Elbert et al. 2018; Eldridge et al. 2019; du Buisson et al. 2020; Santoliquido et al. 2021). We show that the expected event rate of lensed events can vary by order of magnitude depending on the delay time between the formation and merger of compact objects. If the delay time is more than a few Gyr, then most of the binary mergers happen at redshift below $z \approx 1$, and for which the probability of lensing is suppressed by the low optical depth. Whereas, if the delay time is less, then the peak of the merger rate of the GW sources is going to be close to the star formation peak. As a result, the event rate of lensed sources can be high. Along with the well-detected lensed events, there can also be sub-threshold lensed GW sources. We estimate the sub-threshold lensed events detectable from the LIGO-design sensitivity for different delay time models. With the sub-threshold events, we can detect the merger rates from the sources which are at higher redshift. If the GW merger rates increase at high redshift (or for the short delay time scenarios), then the event rate of the lensed sub-threshold events is going to be large. In the opposite limit, when the delay time is large, then the expected sub-threshold lensed events are going to be small.

The analysis presented in this paper makes it possible to estimate the lensed events for future GW observations which are motivated by the astrophysical merger rate including the delay time. By measuring the lensed events (or in the absence of a detection), we can infer the high redshift merger rate of the GW sources. By using both well detected and sub-threshold events, we can make a reconstruction of the high redshift merger rate of the GW sources. By combining the number of GW sources with a different magnification factor, we can estimate the typical delay time values. A detailed method for estimating the high redshift merger rate from the population of lensed sources will be studied in future work.

One of the key aspects which the study of the detected lensed events and the sub-threshold lensed events can bring to us is the information of the merger rate of high redshift sources. As shown in Figs 5 and 6, the lensing event rate varies very strongly with the value of delay time. So assuming the formation of BHs traces the star formation rate, and given the local GW merger rate, we can infer the delay time parameter from the observed (and sub-threshold) lensed events, which can be detected with different magnification factors by the LIGO/Virgo detectors in its design sensitivity (Aasi et al. 2015; Acernese et al. 2015; Abbott et al. 2018). Vice versa, if the delay time is known from local observations, and assuming this is maintained over time, one could use the observed rate of lensed events to infer the intrinsic rate of BH formation at redshifts beyond the reach of the detector sensitivity (thanks to magnification).

Our calculations are in the context of evolution set by the empirical Madau Dickinson relation fitted to the measured evolution of the integrated star formation rate with redshift (Madau & Dickinson 2014). More steeply evolving evolution may be expected in the context of BBH origin in star clusters that preferentially form early (globular clusters in particular, or nuclear star clusters), for which the formation of binaries may favour large delay times for early ejected binaries (Sigurdsson & Hernquist 1993) and small delays for those retained (Banerjee et al. 2010). More recent N-body simulations favour shorter BBH coalescence time-scales for the most massive star clusters, $>10^6 M_{\odot}$ due to the high escape velocity, so that BBH binaries are typically retained (Morscher et al. 2013; Rodriguez et al. 2018), allowing the perturbing effects of stellar encounters in dense cores, leading to earlier BBH coalescence. This star cluster channel may deserve more exploration in the context of lensing, and with the growing interest in hierarchical BH growth for understanding the most massive BBH events (Di Carlo et al. 2019; Rodriguez et al. 2020).

While our paper was in preparation, a new study (Fishbach & Kalogera 2021) has explored the delay time from individual GW

events, including the released O3a data, which imposes a bound on the delay time parameter of $t_d^{\text{eff}} < 4.5 \,\text{Gyr}$ at 90 per cent CL, under the assumption that lensed events are not present, in agreement with recent results (Abbott et al. 2021). Similar constraints $t_d^{\text{eff}} =$ $6.7^{+4.22}_{-4.74}$ Gyr on the delay time parameter are also obtained from the upper limit of the O3 stochastic GW background data (Mukherjee & Silk 2021). This limit and subsequent tighter constraints using the full GW data will translate into a lower bound on the lensing event rate for GW sources, given the assumed star formation rate evolution. Future studies that include both the unlensed and lensing detections will provide a self-consistent estimate of the delay time parameter with implications for the formation route of GW binary events, which are likely to have dependence also on the host environment (Banerjee et al. 2010; O'Shaughnessy et al. 2010; Dominik et al. 2012; Dominik et al. 2015; Lamberts et al. 2016; Elbert et al. 2018; Eldridge et al. 2019; du Buisson et al. 2020; Santoliquido et al. 2021).

ACKNOWLEDGEMENTS

The authors would like to thank the referee for very useful suggestions on the paper. The authors are very thankful to Martin Hendry for carefully reviewing the manuscript and providing very useful comments which helped in improving the paper. SM also acknowledges fruitful discussion with Salvatore Vitale during a presentation in the LVK CBC telecon. SM is thankful to Benjamin D. Wandelt for his fruitful comments on the manuscript. This work is part of the Delta ITP consortium, a program of the Netherlands Organisation for Scientific Research (NWO) that is funded by the Dutch Ministry of Education, Culture, and Science (OCW). JMD acknowledges the support of project PGC2018-101814-B-100 (MCIU/AEI/MINECO/FEDER, UE) Ministerio de Ciencia, Investigación y Universidades. This project was funded by the Agencia Estatal de Investigación, Unidad de Excelencia María de Maeztu, ref. MDM-2017-0765. This analysis was carried out at the Horizon cluster hosted by Institut d'Astrophysique de Paris. We thank Stephane Rouberol for smoothly running the Horizon cluster. We acknowledge the use of following packages in this work: ASTROPY (Astropy Collaboration 2013, 2018), IPYTHON (Pérez & Granger 2007), MATPLOTLIB (Hunter 2007), NUMPY (van der Walt, Colbert & Varoquaux 2011), and SCIPY (Jones et al. 2001). The authors would like to thank the LIGO/Virgo scientific collaboration for providing the noise curves. LIGO is funded by the U.S. National Science Foundation. Virgo is funded by the French Centre National de Recherche Scientifique (CNRS), the Italian Istituto Nazionale della Fisica Nucleare (INFN), and the Dutch Nikhef, with contributions by Polish and Hungarian institutes. This material is based upon work supported by NSF's LIGO Laboratory which is a major facility fully funded by the National Science Foundation.

DATA AVAILABILITY

The data underlying this article will be shared at a reasonable request to the corresponding author.

REFERENCES

Aasi J. et al., 2015, Class. Quantum Gravity, 32, 074001 Abbott B. P. et al., 2018, Living Rev. Rel., 21, 3 Abbott B. P. et al., 2020, ApJ, 892, L3 Abbott R. et al., 2021, preprint (arXiv:2105.06384) Acernese F. et al., 2015, Class. Quantum Gravity, 32, 024001 Ajith P. et al., 2008, Phys. Rev. D, 77, 104017

- Astropy Collaboration 2013, A&A, 558, A33
- Astropy Collaboration 2018, AJ, 156, 123
- Balasubramanian R., Sathyaprakash B., Dhurandhar S., 1996, Phys. Rev. D, 53, 3033
- Banerjee S., Baumgardt H., Kroupa P., 2010, MNRAS, 402, 371
- Bartelmann M., 2010, Class. Quantum Gravity, 27, 233001
- Biesiada M., Ding X., Piórkowska A., Zhu Z.-H., 2014, J. Cosmol. Astropart. Phys., 2014, 080
- Broadhurst T., Diego J. M., Smoot G., 2018, preprint (arXiv:1802.05273)
- Broadhurst T., Diego J. M., Smoot G. F., 2019, preprint (arXiv:1901.03190)
- Broadhurst T., Diego J. M., Smoot G. F., 2020, preprint (arXiv:2002.08821)
- Buscicchio R., Moore C. J., Pratten G., Schmidt P., Vecchio A., 2020a, Phys. Rev. D, 102, 081501
- Buscicchio R., Moore C. J., Pratten G., Schmidt P., Bianconi M., Vecchio A., 2020b, Phys. Rev. Lett., 125, 141102
- Cao L., Lu Y., Zhao Y., 2018, MNRAS, 474, 4997
- Cutler C., Flanagan E. E., 1994, Phys. Rev. D, 49, 2658
- Dai L., Venumadhav T., Sigurdson K., 2017, Phys. Rev. D, 95, 044011
- Di Carlo U. N., Giacobbo N., Mapelli M., Pasquato M., Spera M., Wang L., Haardt F., 2019, MNRAS, 487, 2947
- Diego J. M., 2019, A&A, 625, A84
- Diego J. M., 2020, Phys. Rev. D, 101, 123512
- Ding X., Biesiada M., Zhu Z.-H., 2015, J. Cosmol. Astropart. Phys., 2015, 006
- Dominik M., Belczynski K., Fryer C., Holz D. E., Berti E., Bulik T., Mandel I., O'Shaughnessy R., 2012, ApJ, 759, 52
- Dominik M. et al., 2015, ApJ, 806, 263
- du Buisson L. et al., 2020, MNRAS, 499, 5941
- Elbert O. D., Bullock J. S., Kaplinghat M., 2018, MNRAS, 473, 1186
- Eldridge J. J., Stanway E. R., Tang P. N., 2019, MNRAS, 482, 870
- Finn L. S., 1996, Phys. Rev. D, 53, 2878
- Finn L. S., Chernoff D. F., 1993, Phys. Rev. D, 47, 2198
- Fishbach M., Kalogera V., 2021, ApJ, 914, L30
- Hannuksela O. A., Haris K., Ng K. K. Y., Kumar S., Mehta A. K., Keitel D., Li T. G. F., Ajith P., 2019, ApJ, 874, L2
- Hawking S. W., Israel W., 1987, Three Hundred Years of Gravitation. Cambridge Univ. Press, Cambridge
- Hunter J. D., 2007, Comput. Sci. Eng., 9, 90
- Jones E., Oliphant T., Peterson P. et al., 2001, SciPy: Open Source Scientific Tools for Python. Available at: http://www.scipy.org/
- Lamberts A., Garrison-Kimmel S., Clausen D. R., Hopkins P. F., 2016, MNRAS, 463, L31
- Li A. K. Y., Lo R. K. L., Sachdev S., Chan C. L., Lin E. T., Li T. G. F., Weinstein A. J., 2019, preprint (arXiv:1904.06020)

- Madau P., Dickinson M., 2014, ARA&A, 52, 415
- Maggiore M., 2008, Gravitational Waves: Volume 1: Theory and Experiments. OUP, Oxford, Available at: https://books.google.com/books?i d = AqVpQgAACAAJ
- Mandel I., de Mink S. E., 2016, MNRAS, 458, 2634
- McIsaac C., Keitel D., Collett T., Harry I., Mozzon S., Edy O., Bacon D., 2020, Phys. Rev. D, 102, 084031
- Morscher M., Umbreit S., Farr W. M., Rasio F. A., 2013, ApJ, 763, L15
- Mukherjee S., Silk J., 2021, preprint (arXiv:2105.11139)
- Mukherjee S., Wandelt B. D., Silk J., 2019, MNRAS, 494, 1956
- Mukherjee S., Wandelt B. D., Silk J., 2020, Phys. Rev. D, 101, 103509
- Mukherjee S., Broadhurst T., Diego J. M., Silk J., Smoot G. F., 2021, MNRAS, 501, 2451
- Nakamura T. T., 1998, Phys. Rev. Lett., 80, 1138
- Ng K. K., Wong K. W., Broadhurst T., Li T. G., 2018, Phys. Rev. D, 97, 023012
- O'Shaughnessy R., Kalogera V., Belczynski K., 2010, ApJ, 716, 615
- Oguri M., 2019, Rep. Prog. Phys., 82, 126901
- Pérez F., Granger B. E., 2007, Comput. Sci. Eng., 9, 21
- Piórkowska A., Biesiada M., Zhu Z.-H., 2013, J. Cosmol. Astropart. Phys., 2013, 022
- Poisson E., Will C. M., 1995, Phys. Rev. D, 52, 848
- Rodriguez C. L., Amaro-Seoane P., Chatterjee S., Kremer K., Rasio F. A., Samsing J., Ye C. S., Zevin M., 2018, Phys. Rev. D, 98, 123005
- Rodriguez C. L. et al., 2020, ApJ, 896, L10
- Santoliquido F., Mapelli M., Giacobbo N., Bouffanais Y., Artale M. C., 2021, MNRAS, 502, 4877
- Sathyaprakash B., Dhurandhar S., 1991, Phys. Rev. D, 44, 3819
- Schneider P., Ehlers J., Falco E. E., 1992, Gravitational Lenses. Springer, Berlin
- Sigurdsson S., Hernquist L., 1993, Nature, 364, 423
- Takahashi R., Nakamura T., 2003, ApJ, 595, 1039
- Turner E. L., Ostriker J. P., Gott J. Richard I., 1984, ApJ, 284, 1
- van der Walt S., Colbert S. C., Varoquaux G., 2011, Comput. Sci. Eng., 13, 22
- Vitale S., Farr W. M., Ng K., Rodriguez C. L., 2019, ApJ, 886, L1
- Wang Y., Stebbins A., Turner E. L., 1996, Phys. Rev. Lett., 77, 2875
- Watson W., Iliev I., Diego J., Gottlober S., Knebe A., Martinez-Gozalez E., Yepes G., 2014, MNRAS, 437, 3776

This paper has been typeset from a TEX/LATEX file prepared by the author.