

Hybrid high-order methods. A primer with application to solid mechanics.

Matteo Cicuttin, Alexandre Ern, Nicolas Pignet

▶ To cite this version:

Matteo Cicuttin, Alexandre Ern, Nicolas Pignet. Hybrid high-order methods. A primer with application to solid mechanics. 2021, 10.1007/978-3-030-81477-9. hal-03262027v2

HAL Id: hal-03262027 https://hal.science/hal-03262027v2

Submitted on 10 Nov 2021

HAL is a multi-disciplinary open access archive for the deposit and dissemination of scientific research documents, whether they are published or not. The documents may come from teaching and research institutions in France or abroad, or from public or private research centers. L'archive ouverte pluridisciplinaire **HAL**, est destinée au dépôt et à la diffusion de documents scientifiques de niveau recherche, publiés ou non, émanant des établissements d'enseignement et de recherche français ou étrangers, des laboratoires publics ou privés.

Hybrid high-order methods. A primer with applications to solid mechanics*

Matteo Cicuttin[†], Alexandre Ern^{\ddagger} , Nicolas Pignet[§]

November 10, 2021

^{*}This is a preprint of the following work: M. Cicuttin, A. Ern, N. Pignet, *Hybrid high-order methods. A primer with applications to solid mechanics*, Springer, (in press) 2021, reproduced with the permission of the publisher.

[†]University of Liège (Montefiore Institute), Allée de la découverte 10, B-4000 Liège, Belgium

[‡]CERMICS, École des Ponts, 6 & 8 avenue Blaise Pascal, F-77455 Marne-la-vallée cedex 2, France and INRIA Paris, F-75589 France

[§]EDF R&D, 7 Boulevard Gaspard Monge, F-91120 Palaiseau, France

Preface

Hybrid high-order (HHO) methods attach discrete unknowns to the cells and to the faces of the mesh. At the heart of their devising lie two intuitive ideas: (i) a local operator reconstructing in every mesh cell a gradient (and possibly a potential for the gradient) from the local cell and face unknowns and (ii) a local stabilization operator weakly enforcing in every mesh cell the matching of the trace of the cell unknowns with the face unknowns. These two local operators are then combined into a local discrete bilinear form, and the global problem is assembled cellwise as in standard finite element methods. HHO methods offer many attractive features: support of polyhedral meshes, optimal convergence rates, local conservation principles, a dimension-independent formulation, and robustness in various regimes (e.g., no volume-locking in linear elasticity). Moreover, their computational efficiency hinges on the possibility of locally eliminating the cell unknowns by static condensation, leading to a global transmission problem coupling only the face unknowns.

HHO methods were introduced in [79, 77] for linear diffusion and quasi-incompressible linear elasticity. A high-order method in mixed form sharing the same devising principles was introduced in [78], and shown in [6] to lead after hybridization to a HHO method with a slightly different, yet equivalent, writing of the stabilization. The realm of applications of HHO methods has been substantially expanded over the last few years. Developments in solid mechanics include nonlinear elasticity [26], hyperelasticity [1], plasticity [2, 3], poroelasticity [16, 27], Kirchhoff–Love plates [19], the Signorini [44], obstacle [59] and two-membrane contact [69] problems, Tresca friction [53], and acoustic and elastic wave propagation [33, 34]. Those related to fluid mechanics include convection-diffusion in various regimes [74], Stokes [6, 81], Navier–Stokes [82, 23, 45], Bingham [43], creeping non-Newtonian [24], and Brinkman [22] flows, flows in fractured porous media [47, 106], single-phase miscible flows [7], and elliptic [35] and Stokes [32] interface problems. Other interesting applications include the Cahn–Hilliard problem [49], Leray–Lions equations [72], elliptic multiscale problems [60], H^{-1} loads [95], spectral problems [38, 41], domains with curved boundary [21, 35, 36], and magnetostatics [48].

Bridges and unifying viewpoints emerged progressively between HHO methods and several other discretization methods which also attach unknowns to the mesh cells and faces. Already in the seminal work [79], a connection was established between the lowest-order HHO method and the hybrid finite volume method from [97] (and, thus, to the broader setting of hybrid mimetic mixed methods in [85]). Perhaps the most salient connection was made in [62] where HHO methods were embedded into the broad setting of hybridizable discontinuous Galerkin (HDG) methods [64]. One originality of equal-order HHO methods is the use of the (potential) reconstruction operator in the stabilization. Moreover, the analyses of HHO and HDG methods follow somewhat different paths, since the former relies on orthogonal projections, whereas the latter often invokes a more specific approximation operator [65]. We believe that the links between HHO and HDG methods are mutually beneficial, as, for instance, recent HHO developments can be transposed to the HDG setting. Weak Galerkin (WG) methods [148, 149], which were embedded into the HDG setting in [61, Sect. 6.6], are, thus, also closely related to HHO. WG and HHO were developed independently and share a common devising viewpoint combining reconstruction (called weak gradient in WG) and stabilization. Yet, the WG stabilization often relies on plain least-squares penalties, whereas the more sophisticated HHO stabilization is key to a higher-order consistency property. Furthermore, the work [62] also bridged HHO methods to the nonconforming virtual element method [119, 10]. Finally, the connection to the multiscale hybrid mixed method from [105] was uncovered in [46].

A detailed monograph on HHO methods appeared this year [73]. The present text is shorter and does not cover as many aspects of the analysis and applications of HHO methods. Its originality lies in targetting the material to computational mechanics without sacrificing mathematical rigor, while including on the one hand some mathematical results with their own specific twist and on the other hand numerical illustrations drawn from industrial examples. Moreover, several topics not covered in [73] are treated here: domains with curved boundary, hyperelasticity, plasticity, contact, friction, and wave propagation. The present material is organized into eight chapters: the first three gently introduce the basic principles of HHO methods on a linear diffusion problem, the following four present various challenging applications to solid mechanics, and the last one reviews implementation aspects.

This book is primarily intended for graduate students, researchers (in applied mathematics, numerical analysis, and computational mechanics), and engineers working in related fields of application. Basic knowledge of the devising and analysis of finite element methods is assumed. Special effort was made to streamline the presentation so as to pinpoint the essential ideas, address key mathematical aspects, present examples, and provide bibliographic pointers. This book can also be used as a support for lectures. As a matter of fact, its idea originated from a series of lectures given by one of the authors during the Workshop on Computational Modeling and Numerical Analysis (Petrópolis, Brasil, 2019).

We are thankful to many colleagues for stimulating discussions at various occasions. Special thanks go to G. Delay (Sorbonne University) and S. Lemaire (INRIA) for their careful reading of parts of this manuscript.

Namur and Paris, December 2020

Matteo Cicuttin, Alexandre Ern and Nicolas Pignet

Contents

1.1 Model problem 1 1.2 Discrete setting 2 1.3 Local reconstruction and stabilization 4 1.4 Assembly and static condensation 7 1.5 Flux recovery and embedding into HDG methods 10 1.6 One-dimensional setting 13 2 Mathematical aspects 15 2.1 Mesh regularity and basic analysis tools 15 2.2 Stability 18	Pr	Preface i						
1.2Discrete setting21.3Local reconstruction and stabilization41.4Assembly and static condensation71.5Flux recovery and embedding into HDG methods101.6One-dimensional setting132Mathematical aspects152.1Mesh regularity and basic analysis tools152.2Stability182.3Consistency192.4 H^1 -error estimate212.5Improved L^2 -error estimate223Some variants253.1Variants on gradient reconstruction253.2Mixed-order variant and application to curved boundaries273.3Finite element and virtual element viewpoints334Linear elasticity and hyperelasticity374.1Continuum mechanics354.2HHO methods for linear elasticity354.3HHO methods for hyperelasticity354.4Numerical examples455Elastodynamics515.1Second-order formulation in time51	1		6	1				
1.3Local reconstruction and stabilization41.4Assembly and static condensation71.5Flux recovery and embedding into HDG methods101.6One-dimensional setting132Mathematical aspects152.1Mesh regularity and basic analysis tools152.2Stability182.3Consistency192.4 H^1 -error estimate212.5Improved L^2 -error estimate223Some variants253.1Variants on gradient reconstruction253.2Mixed-order variant and application to curved boundaries273.3Finite element and virtual element viewpoints334Linear elasticity and hyperelasticity374.1Continuum mechanics374.2HHO methods for linear elasticity354.3HHO methods for hyperelasticity454.4Numerical examples455Elastodynamics515.1Second-order formulation in time51			1	1				
1.4Assembly and static condensation71.5Flux recovery and embedding into HDG methods101.6One-dimensional setting132Mathematical aspects152.1Mesh regularity and basic analysis tools152.2Stability182.3Consistency192.4 H^1 -error estimate212.5Improved L^2 -error estimate223Some variants253.1Variants on gradient reconstruction253.2Mixed-order variant and application to curved boundaries273.3Finite element and virtual element viewpoints334Linear elasticity and hyperelasticity374.1Continuum mechanics374.2HHO methods for linear elasticity394.3HHO methods for hyperelasticity454.4Numerical examples455Elastodynamics515.1Second-order formulation in time51			e	2				
1.5Flux recovery and embedding into HDG methods101.6One-dimensional setting132Mathematical aspects152.1Mesh regularity and basic analysis tools152.2Stability182.3Consistency192.4 H^1 -error estimate212.5Improved L^2 -error estimate223Some variants253.1Variants on gradient reconstruction253.2Mixed-order variant and application to curved boundaries273.3Finite element and virtual element viewpoints334Linear elasticity and hyperelasticity374.1Continuum mechanics374.2HHO methods for linear elasticity394.3HHO methods for hyperelasticity454.4Numerical examples455Elastodynamics515.1Second-order formulation in time51				4				
1.6One-dimensional setting132Mathematical aspects152.1Mesh regularity and basic analysis tools152.2Stability152.2Stability182.3Consistency192.4 H^1 -error estimate212.5Improved L^2 -error estimate223Some variants253.1Variants on gradient reconstruction253.2Mixed-order variant and application to curved boundaries273.3Finite element and virtual element viewpoints334Linear elasticity and hyperelasticity374.1Continuum mechanics374.2HHO methods for linear elasticity364.3HHO methods for hyperelasticity454.4Numerical examples455.1Second-order formulation in time51				7				
2Mathematical aspects152.1Mesh regularity and basic analysis tools152.2Stability182.3Consistency192.4 H^1 -error estimate212.5Improved L^2 -error estimate223Some variants253.1Variants on gradient reconstruction253.2Mixed-order variant and application to curved boundaries273.3Finite element and virtual element viewpoints334Linear elasticity and hyperelasticity374.1Continuum mechanics374.2HHO methods for linear elasticity354.3HHO methods for hyperelasticity454.4Numerical examples455Elastodynamics515.1Second-order formulation in time51								
2.1Mesh regularity and basic analysis tools152.2Stability182.3Consistency192.4 H^1 -error estimate212.5Improved L^2 -error estimate223Some variants253.1Variants on gradient reconstruction253.2Mixed-order variant and application to curved boundaries273.3Finite element and virtual element viewpoints334Linear elasticity and hyperelasticity374.1Continuum mechanics374.2HHO methods for linear elasticity394.3HHO methods for hyperelasticity454.4Numerical examples495Elastodynamics515.1Second-order formulation in time51		1.6	One-dimensional setting	13				
2.2Stability182.3Consistency192.4 H^1 -error estimate212.5Improved L^2 -error estimate223Some variants253.1Variants on gradient reconstruction253.2Mixed-order variant and application to curved boundaries273.3Finite element and virtual element viewpoints334Linear elasticity and hyperelasticity374.1Continuum mechanics374.2HHO methods for linear elasticity394.3HHO methods for hyperelasticity454.4Numerical examples495Elastodynamics515.1Second-order formulation in time51	2	Mathematical aspects 1						
2.3 Consistency192.4 H^1 -error estimate212.5 Improved L^2 -error estimate212.5 Improved L^2 -error estimate223 Some variants253.1 Variants on gradient reconstruction253.2 Mixed-order variant and application to curved boundaries273.3 Finite element and virtual element viewpoints334 Linear elasticity and hyperelasticity374.1 Continuum mechanics374.2 HHO methods for linear elasticity394.3 HHO methods for hyperelasticity454.4 Numerical examples495 Elastodynamics515.1 Second-order formulation in time51		2.1	Mesh regularity and basic analysis tools	15				
2.4 H^1 -error estimate212.5Improved L^2 -error estimate223Some variants253.1Variants on gradient reconstruction253.2Mixed-order variant and application to curved boundaries273.3Finite element and virtual element viewpoints334Linear elasticity and hyperelasticity374.1Continuum mechanics374.2HHO methods for linear elasticity374.3HHO methods for hyperelasticity364.4Numerical examples495Elastodynamics515.1Second-order formulation in time51		2.2	Stability	18				
2.5 Improved L ² -error estimate 22 3 Some variants 25 3.1 Variants on gradient reconstruction 25 3.2 Mixed-order variant and application to curved boundaries 27 3.3 Finite element and virtual element viewpoints 33 4 Linear elasticity and hyperelasticity 37 4.1 Continuum mechanics 37 4.2 HHO methods for linear elasticity 39 4.3 HHO methods for hyperelasticity 45 4.4 Numerical examples 49 5 Elastodynamics 51 5.1 Second-order formulation in time 51		2.3	Consistency	19				
3 Some variants 25 3.1 Variants on gradient reconstruction		2.4	H^1 -error estimate	21				
3.1 Variants on gradient reconstruction 25 3.2 Mixed-order variant and application to curved boundaries 27 3.3 Finite element and virtual element viewpoints 33 4 Linear elasticity and hyperelasticity 37 4.1 Continuum mechanics 37 4.2 HHO methods for linear elasticity 39 4.3 HHO methods for hyperelasticity 39 4.4 Numerical examples 45 5 Elastodynamics 51 5.1 Second-order formulation in time 51		2.5	Improved L^2 -error estimate	22				
3.2Mixed-order variant and application to curved boundaries273.3Finite element and virtual element viewpoints334Linear elasticity and hyperelasticity374.1Continuum mechanics374.2HHO methods for linear elasticity394.3HHO methods for hyperelasticity454.4Numerical examples455Elastodynamics515.1Second-order formulation in time51	3	Som	e variants	25				
3.2Mixed-order variant and application to curved boundaries273.3Finite element and virtual element viewpoints334Linear elasticity and hyperelasticity374.1Continuum mechanics374.2HHO methods for linear elasticity394.3HHO methods for hyperelasticity454.4Numerical examples455Elastodynamics515.1Second-order formulation in time51		3.1	Variants on gradient reconstruction	25				
3.3 Finite element and virtual element viewpoints 33 4 Linear elasticity and hyperelasticity 37 4.1 Continuum mechanics 37 4.2 HHO methods for linear elasticity 39 4.3 HHO methods for hyperelasticity 39 4.4 Numerical examples 45 5 Elastodynamics 51 5.1 Second-order formulation in time 51		3.2		27				
4.1 Continuum mechanics 37 4.2 HHO methods for linear elasticity 39 4.3 HHO methods for hyperelasticity 45 4.4 Numerical examples 45 5 Elastodynamics 51 5.1 Second-order formulation in time 51		3.3	**	33				
4.1 Continuum mechanics 37 4.2 HHO methods for linear elasticity 39 4.3 HHO methods for hyperelasticity 45 4.4 Numerical examples 45 5 Elastodynamics 51 5.1 Second-order formulation in time 51	4	Line	ear elasticity and hyperelasticity	37				
4.2 HHO methods for linear elasticity 39 4.3 HHO methods for hyperelasticity 45 4.4 Numerical examples 45 5 Elastodynamics 51 5.1 Second-order formulation in time 51								
4.3 HHO methods for hyperelasticity 45 4.4 Numerical examples 45 5 Elastodynamics 51 5.1 Second-order formulation in time 51		4.2		39				
4.4 Numerical examples 49 5 Elastodynamics 51 5.1 Second-order formulation in time 51		4.3		15				
5.1 Second-order formulation in time				19				
5.1 Second-order formulation in time	5	Elas	todynamics	51				
				51				
		5.2						
5.3 Numerical example								
6 Contact and friction 61	6	Con	tact and friction	51				
6.1 Model problem	v							
6.2 HHO-Nitsche method								
6.3 Numerical example 67								

7	Plasticity					
	7.1	Plasticity model	69			
	7.2	HHO discretizations	72			
	7.3	Numerical examples	74			
8	Implementation aspects					
	8.1	Polynomial spaces	77			
	8.2	Algebraic representation of the HHO space	79			
	8.3	L^2 -orthogonal projections	79			
	8.4	Algebraic realization of the local HHO operators	82			
	8.5	Assembly and boundary conditions	88			
	8.6	Remarks on the computational cost of HHO methods	91			
Bibliography						

Chapter 1

Getting started: Linear diffusion

The objective of this chapter is to gently introduce the hybrid high-order (HHO) method on one of the simplest model problems: the Poisson problem with homogeneous Dirichlet boundary conditions. Our goal is to present the key ideas underlying the devising of the method and state its main properties (most of them without proof). The keywords of this chapter are cell and face unknowns, local reconstruction and stabilization operators, elementwise assembly, static condensation, energy minimization, and equilibrated fluxes.

1.1 Model problem

Let Ω be an open, bounded, connected, Lipschitz subset of \mathbb{R}^d in space dimension $d \ge 2$. The onedimensional case d = 1 can also be covered, and we refer the reader to Sect. 1.6 for an outline of HHO methods in this setting. Vectors in \mathbb{R}^d and vector-valued functions are denoted in bold font, $\mathbf{a} \cdot \mathbf{b}$ denotes the Euclidean inner product between two vectors $\mathbf{a}, \mathbf{b} \in \mathbb{R}^d$ and $\|\cdot\|_{\ell^2}$ the Euclidean norm in \mathbb{R}^d . Moreover, #*S* denotes the cardinality of a finite set *S*.

We use standard notation for the Lebesgue and Sobolev spaces; see, e.g., [30, Chap. 4 & 8], [92, Chap. 1-4], and [5, 96]. In particular, $L^2(\Omega)$ is the Lebesgue space composed of square-integrable functions over Ω , and $H^1(\Omega)$ is the Sobolev space composed of those functions in $L^2(\Omega)$ whose (weak) partial derivatives are square-integrable functions over Ω . Moreover, $H_0^1(\Omega)$ is the subspace of $H^1(\Omega)$ composed of functions with zero trace on the boundary $\partial \Omega$. Inner products and norms in these spaces are denoted by $(\cdot, \cdot)_{L^2(\Omega)}$, $\|\cdot\|_{L^2(\Omega)}$, $(\cdot, \cdot)_{H^1(\Omega)}$, and $\|\cdot\|_{H^1(\Omega)}$. Recall that for a real-valued function v:

$$\|v\|_{L^{2}(\Omega)}^{2} := \int_{\Omega} v^{2} \, \mathrm{d}\boldsymbol{x}, \qquad \|v\|_{H^{1}(\Omega)}^{2} := \|v\|_{L^{2}(\Omega)}^{2} + \ell_{\Omega}^{2} \|\boldsymbol{\nabla}v\|_{\boldsymbol{L}^{2}(\Omega)}^{2}, \tag{1.1}$$

where the length scale $\ell_{\Omega} := \operatorname{diam}(\Omega)$ (the diameter of Ω) is introduced to be dimensionally consistent. Owing to the Poincaré–Steklov inequality (a.k.a. Poincaré inequality; see [92, Rem. 3.32] for a discussion on the terminology), there is $C_{\text{PS}} > 0$ such that $C_{\text{PS}} \|v\|_{L^2(\Omega)} \le \ell_{\Omega} \|\nabla v\|_{L^2(\Omega)}$ for all $v \in H_0^1(\Omega)$.

The model problem we want to approximate in this chapter is the Poisson problem with source term $f \in L^2(\Omega)$ and homogeneous Dirichlet boundary conditions, i.e., $-\Delta u = f$ in Ω and u = 0 on $\partial \Omega$. The weak formulation of this problem reads as follows: Seek $u \in V := H_0^1(\Omega)$ such that

$$a(u,w) = \ell(w), \quad \forall w \in V, \tag{1.2}$$

with the following bounded bilinear and linear forms:

$$a(v,w) := (\nabla v, \nabla w)_{L^2(\Omega)}, \qquad \ell(w) := (f,w)_{L^2(\Omega)}, \tag{1.3}$$

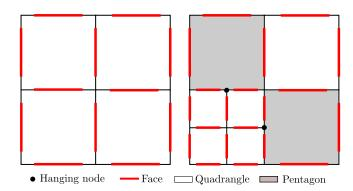


Figure 1.1: Local refinement of a quadrilateral mesh; the mesh cells containing hanging nodes are treated as polygons (here, pentagons).

for all $v, w \in V$. Since we have $a(v, v) = \|\nabla v\|_{L^2(\Omega)}^2$, the Poincaré–Steklov inequality implies that the bilinear form *a* is coercive on *V*. Hence, the model problem (1.2) is well-posed owing to the Lax–Milgram lemma.

1.2 Discrete setting

In this section, we present the setting to formulate the HHO discretization of the model problem (1.2).

1.2.1 The mesh

For simplicity, we assume in what follows that the domain Ω is a polyhedron in \mathbb{R}^d , so that its boundary is composed of a finite union of portions of affine hyperplanes with mutually disjoint interiors. The case of domains with a curved boundary is discussed in Sect. 3.2.2.

Since Ω is a polyhedron, it can be covered exactly by a mesh \mathcal{T} composed of a finite collection of (open) polyhedral mesh cells T, all mutually disjoint, i.e., we have $\overline{\Omega} = \bigcup_{T \in \mathcal{T}} \overline{T}$. Notice that by definition of a polyhedron, the mesh cells have straight edges if d = 2 and planar faces if d = 3. For a generic mesh cell $T \in \mathcal{T}$, its boundary is denoted by ∂T , its unit outward normal by \mathbf{n}_T , and its diameter by h_T . The mesh size is defined as the largest cell diameter in the mesh and is denoted by $h_{\mathcal{T}}$, and more simply by h when there is no ambiguity. When establishing error estimates, one is interested in the process $h \to 0$ corresponding to a sequence of successively refined meshes. In this case, one needs to introduce a notion of shape-regularity for the mesh sequence. This notion is detailed in Sect. 2.1.

The possibility of handling meshes composed of polyhedral mesh cells is an attractive feature of HHO methods. For instance, it allows one to treat quite naturally the presence of hanging nodes arising from local mesh refinement; see Figure 1.1 for an illustration. However, the reader can assume for simplicity that the mesh is composed of cells with a single shape, such as simplices (triangles in 2D, tetrahedra in 3D) or (rectangular) cuboids, without loosing anything essential in the understanding of the devising and analysis of HHO methods.

Besides the mesh cells, the mesh faces also play an important role in HHO methods. We say that the (d-1)-dimensional subset $F \subset \overline{\Omega}$ is a mesh face if F is a subset of an affine hyperplane, say H_F , such that the following holds: (i) either there are two distinct mesh cells $T_-, T_+ \in \mathcal{T}$ such that

$$F = \partial T_{-} \cap \partial T_{+} \cap H_{F}, \tag{1.4}$$

and *F* is called a (mesh) interface; (ii) or there is one mesh cell $T_{-} \in \mathcal{T}$ such that

$$F = \partial T_{-} \cap \partial \Omega \cap H_{F}, \tag{1.5}$$

and *F* is called a (mesh) boundary face. The interfaces are collected in the set \mathcal{F}° , the boundary faces in the set \mathcal{F}^{∂} , so that the set

$$\mathcal{F} := \mathcal{F}^{\circ} \cup \mathcal{F}^{\partial} \tag{1.6}$$

collects all the mesh faces. For a mesh cell $T \in \mathcal{T}$, \mathcal{F}_T denotes the collection of the mesh faces composing its boundary ∂T . Notice that the above definition of the mesh faces implies that each mesh face is straight in 2D and planar in 3D. Hence, for every mesh cell $T \in \mathcal{T}$, $n_{T|F}$ is a constant vector on every face $F \in \mathcal{F}_T$. Notice also that the definitions (1.4) and (1.5) do not allow for the case of several coplanar faces that could be shared by two cells or a cell and the boundary, respectively; this choice is only made for simplicity.

1.2.2 Discrete unknowns

The discrete unknowns in HHO methods are polynomials attached to the mesh cells and to the mesh faces. The idea is that the cell polynomials approximate the exact solution in the mesh cells, and that the face polynomials approximate the trace of the exact solution on the mesh faces (although they are not the trace of the cell polynomials). To ease the exposition, we consider here the equal-order HHO method where the cell and face polynomials have the same degree. Variants are considered in Sect. 3.2.1.

Let $k \ge 0$ be the polynomial degree. Let \mathbb{P}_d^k be the space composed of *d*-variate (real-valued) polynomials of total degree at most *k*. For every mesh cell $T \in \mathcal{T}$, $\mathbb{P}_d^k(T)$ denotes the space composed of the restriction to *T* of the polynomials in \mathbb{P}_d^k . To define the (d-1)-variate polynomial space attached to a mesh face $F \in \mathcal{F}$ (which is a subset of \mathbb{R}^d), we consider an affine geometric mapping $T_F : \mathbb{R}^{d-1} \to H_F$ (recall that H_F is the affine hyperplane in \mathbb{R}^d supporting *F*). Then we set

$$\mathbb{P}^{k}_{d-1}(F) := \mathbb{P}^{k}_{d-1} \circ (T_{F}^{-1})_{|F}.$$
(1.7)

It is easy to see that the definition of $\mathbb{P}_{d-1}^{k}(F)$ is independent of the choice of the affine geometric mapping T_{F} . (Notice that defining polynomials on the mesh faces is meaningful since we are assuming $d \ge 2$.)

Let us first consider a local viewpoint. For every mesh cell $T \in \mathcal{T}$, we set

$$\hat{V}_T^k := \mathbb{P}_d^k(T) \times \mathbb{P}_{d-1}^k(\mathcal{F}_T), \qquad \mathbb{P}_{d-1}^k(\mathcal{F}_T) := \bigotimes_{F \in \mathcal{F}_T} \mathbb{P}_{d-1}^k(F).$$
(1.8)

A generic element in \hat{V}_T^k is denoted by $\hat{v}_T := (v_T, v_{\partial T})$. We shall systematically employ the hat notation to indicate a pair of (piecewise) functions, one attached to the mesh cell(s) and one to the mesh face(s). Notice that the trace of v_T on ∂T differs from $v_{\partial T}$; in particular, the former is a smooth function over ∂T , whereas the latter generally exhibits jumps from one face in \mathcal{F}_T to an adjacent one. To define the global discrete HHO unknowns, we follow a similar paradigm; see Figure 1.2.

Definition 1.1 (HHO space). The equal-order HHO space is defined as follows:

$$\hat{V}_{h}^{k} := V_{\mathcal{T}}^{k} \times V_{\mathcal{F}}^{k}, \qquad V_{\mathcal{T}}^{k} := \sum_{T \in \mathcal{T}} \mathbb{P}_{d}^{k}(T), \qquad V_{\mathcal{F}}^{k} := \sum_{F \in \mathcal{F}} \mathbb{P}_{d-1}^{k}(F).$$
(1.9)

We have $\dim(\hat{V}_h^k) = \binom{k+d}{d} \#\mathcal{T} + \binom{k+d-1}{d-1} \#\mathcal{F}.$

A generic element in \hat{V}_h^k is denoted by $\hat{v}_h := (v_T, v_F)$ with $v_T := (v_T)_{T \in T}$ and $v_F := (v_F)_{F \in F}$. Notice that in general v_T is only piecewise smooth, i.e., it can jump across the mesh interfaces, and similarly v_F can jump from one mesh face to an adjacent one. Moreover, for all $\hat{v}_h \in \hat{V}_h^k$ and all $T \in T$, it is convenient to localize the components of \hat{v}_h associated with T and its faces by using the notation

$$\hat{v}_T := \left(v_T, v_{\partial T} := (v_F)_{F \in \mathcal{F}_T} \right) \in \hat{V}_T^k.$$
(1.10)

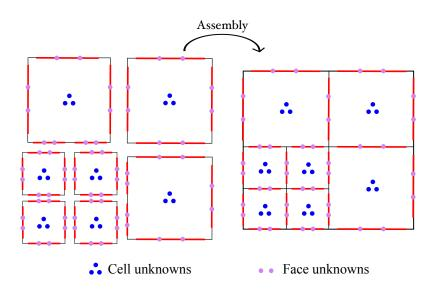


Figure 1.2: Local (left) and global (right) unknowns for the HHO method (d = 2, k = 1). Each bullet on the faces and in the cells conventionally represents one basis function.

At this stage, a natural question that arises is how to reduce a generic function $v \in H^1(\Omega)$ (think of the weak solution to (1.2)) to some member of the discrete space \hat{V}_h^k . In the context of finite elements, this task is usually realized by means of the interpolation operator associated with the finite element. In the context of HHO methods, this task is realized in a simple way by considering L^2 -orthogonal projections. Let $T \in \mathcal{T}$. Let $\Pi_T^k : L^2(T) \to \mathbb{P}_d^k(T)$ and $\Pi_{\partial T}^k : L^2(\partial T) \to \mathbb{P}_{d-1}^k(\mathcal{F}_T)$ be the L^2 -orthogonal projections defined such that for all $v \in L^2(T)$ and all $w \in L^2(\partial T)$,

$$(\Pi_T^k(v) - v, p)_{L^2(T)} = 0 \qquad \forall p \in \mathbb{P}_d^k(T),$$
(1.11)

$$(\Pi_{\partial T}^{k}(w) - w, q)_{L^{2}(\partial T)} = 0 \quad \forall q \in \mathbb{P}_{d-1}^{k}(\mathcal{F}_{T}).$$

$$(1.12)$$

Notice that for all $F \in \mathcal{F}_T$, $(\Pi_{\partial T}^k(w))_{|F} = \Pi_F^k(w_{|F})$, with the L^2 -orthogonal projection $\Pi_F^k : L^2(F) \to \mathbb{P}_{d-1}^k(F)$. The global L^2 -orthogonal projections $\Pi_{\mathcal{T}}^k : L^2(\Omega) \to V_{\mathcal{T}}^k$ and $\Pi_{\mathcal{F}}^k : L^2(\bigcup_{F \in \mathcal{F}} F) \to V_{\mathcal{F}}^k$ are defined similarly to (1.11)-(1.12).

Definition 1.2 (HHO reduction operator). For all $T \in \mathcal{T}$, the local HHO reduction operator $\hat{l}_T^k : H^1(T) \to \hat{V}_T^k$ is defined such that for all $v \in H^1(T)$,

$$\hat{I}_T^k(v) := (\Pi_T^k(v), \Pi_{\partial T}^k(v_{|\partial T})) \in \hat{V}_T^k.$$
(1.13)

Similarly, the global HHO reduction operator $\hat{I}_h^k : H^1(\Omega) \to \hat{V}_h^k$ is defined such that for all $v \in H^1(\Omega)$,

$$\hat{I}_h^k(v) := (\Pi_{\mathcal{T}}^k(v), \Pi_{\mathcal{F}}^k(v_{|\mathcal{F}})) \in \hat{V}_h^k.$$
(1.14)

Since $v \in H^1(\Omega)$, $v_{|\mathcal{F}}$ is well-defined on all the mesh faces composing \mathcal{F} .

1.3 Local reconstruction and stabilization

Local reconstruction and stabilization operators associated with each mesh cell lie at the heart of HHO methods. The goal of this section is to present these two operators and their main properties. In the whole section, $T \in \mathcal{T}$ denotes a generic mesh cell.

1.3.1 Local reconstruction

The main purpose of the reconstruction operator is to compute a gradient in the mesh cell $T \in \mathcal{T}$ given a pair of discrete unknowns $\hat{v}_T := (v_T, v_{\partial T}) \in \hat{V}_T^k$. Obviously, a simple possibility is to take the gradient of the cell unknown. However, as we shall now see, taking also into account the face unknowns leads to a reconstruction operator with better approximation properties.

To stay simple, we consider for the time being a local reconstruction operator $R_T : \hat{V}_T^k \to \mathbb{P}_d^{k+1}(T)$, so that the gradient is reconstructed locally as $\nabla R_T(\hat{v}_T) \in \nabla \mathbb{P}_d^{k+1}(T) \subset \mathbb{P}_d^k(T; \mathbb{R}^d)$ (see Sect. 3.1 for some variants).

Definition 1.3 (Reconstruction). The local reconstruction operator $R_T : \hat{V}_T^k \to \mathbb{P}_d^{k+1}(T)$ is such that for all $\hat{v}_T := (v_T, v_{\partial T}) \in \hat{V}_T^k$, the function $R_T(\hat{v}_T) \in \mathbb{P}_d^{k+1}(T)$ is uniquely defined by the following equations:

$$(\nabla R_T(\hat{v}_T), \nabla q)_{L^2(T)} = -(v_T, \Delta q)_{L^2(T)} + (v_{\partial T}, \boldsymbol{n}_T \cdot \nabla q)_{L^2(\partial T)},$$
(1.15)

$$(R_T(\hat{v}_T), 1)_{L^2(T)} = (v_T, 1)_{L^2(T)}, \tag{1.16}$$

where (1.15) holds for all $q \in \mathbb{P}_d^{k+1}(T)^{\perp} := \{q \in \mathbb{P}_d^{k+1}(T) \mid (q, 1)_{L^2(T)} = 0\}.$

Integrating by parts in (1.15) readily yields for all $q \in \mathbb{P}_d^{k+1}(T)^{\perp}$,

$$(\nabla R_T(\hat{v}_T), \nabla q)_{L^2(T)} = (\nabla v_T, \nabla q)_{L^2(T)} - (v_T - v_{\partial T}, \mathbf{n}_T \cdot \nabla q)_{L^2(\partial T)}.$$
(1.17)

Moreover, we notice that $R_T(\hat{v}_T) = v_T$ if $v_{\partial T} = v_{T|\partial T}$, i.e., $R_T(\hat{v}_T)$ is in $\mathbb{P}_d^{k+1}(T)$ and not just in $\mathbb{P}_d^k(T)$ only if $v_{\partial T} \neq v_{T|\partial T}$. In practice, computing $R_T(\hat{v}_T)$ requires choosing a basis of $\mathbb{P}_d^{k+1}(T)^{\perp}$, inverting the corresponding local stiffness matrix of size $\binom{k+d+1}{d} - 1$, and adjusting the mean-value of $R_T(\hat{v}_T)$ in T using (1.16).

To motivate the above definition of R_T , we show that the composed operator $R_T \circ \hat{I}_T^k$ enjoys a higher-order approximation property.

Lemma 1.4 (Elliptic projection). We have $\mathcal{E}_T^{k+1} = R_T \circ \hat{I}_T^k$ where $\mathcal{E}_T^{k+1} : H^1(T) \to \mathbb{P}_d^{k+1}(T)$ is the elliptic projection uniquely defined such that for all $v \in H^1(T)$,

$$(\nabla \mathcal{E}_T^{k+1}(v), \nabla q)_{L^2(T)} = (\nabla v, \nabla q)_{L^2(T)}, \quad \forall q \in \mathbb{P}_d^{k+1}(T)^{\perp},$$
(1.18)

$$(\mathcal{E}_T^{k+1}(v), 1)_{L^2(T)} = (v, 1)_{L^2(T)}.$$
(1.19)

Proof. Consider an arbitrary function $v \in H^1(T)$ and to alleviate the notation, let us set $\phi := R_T(\hat{l}_T^k(v)) = R_T(\Pi_T^k(v), \Pi_{\partial T}^k(v_{|\partial T}))$. Using the definition (1.15) of R_T , we infer that

$$(\nabla\phi, \nabla q)_{L^2(T)} = -(\Pi_T^k(v), \Delta q)_{L^2(T)} + (\Pi_{\partial T}^k(v_{|\partial T}), \mathbf{n}_T \cdot \nabla q)_{L^2(\partial T)}$$

= $-(v, \Delta q)_{L^2(T)} + (v, \mathbf{n}_T \cdot \nabla q)_{L^2(\partial T)} = (\nabla v, \nabla q)_{L^2(T)},$

for all $q \in \mathbb{P}_d^{k+1}(T)^{\perp}$, since $\Delta q \in \mathbb{P}_d^{k-1}(T) \subset \mathbb{P}_d^k(T)$ and $\mathbf{n}_T \cdot \nabla q \in \mathbb{P}_{d-1}^k(\mathcal{F}_T)$ (here, we use that all the faces are planar so that \mathbf{n}_T is piecewise constant; projectors were removed owing to (1.11) and (1.12)). Moreover, we have

$$(\phi, 1)_{L^2(T)} = (R_T(\hat{I}_T^k(v)), 1)_{L^2(T)} = (\Pi_T^k(v), 1)_{L^2(T)} = (v, 1)_{L^2(T)}$$

owing to the definition of R_T and \hat{I}_T^k . These two identities prove that ϕ satisfies (1.18)-(1.19), so that $\phi = \mathcal{E}_T^{k+1}(v)$ for all $v \in H^1(T)$. Hence, $\mathcal{E}_T^{k+1} = R_T \circ \hat{I}_T^k$.

1.3.2 Local stabilization

The main issue with the reconstruction operator is that $\nabla R_T(\hat{v}_T) = \mathbf{0}$ does not imply that v_T and $v_{\partial T}$ are constant functions taking the same value. Indeed, since $\#\mathcal{F}_T \ge d+1$, we have $\dim(\hat{V}_T^k) = \dim(\mathbb{P}_d^k) + \dim(\mathbb{P}_{d-1}^k) \#\mathcal{F}_T \ge \dim(\mathbb{P}_d^k) + \dim(\mathbb{P}_{d-1}^k)(d+1)$, and the rank theorem together with Lemma 1.4 give $\dim(\ker(R_T)) = \dim(\hat{V}_T^k) - \dim(\operatorname{im}(R_T)) = \dim(\hat{V}_T^k) - \dim(\mathbb{P}_d^{k+1})$. Combining these two inequalities and since $\dim(\mathbb{P}_d^l) = \binom{l+d'}{d'}$, this shows that $\dim(\ker(R_T)) \ge 1$.

To fix this issue, a local stabilization operator is introduced. Among various possibilities, we focus on an operator that maps \hat{V}_T^k to face-based functions $S_{\partial T} : \hat{V}_T^k \to \mathbb{P}_{d-1}^k(\mathcal{F}_T)$ such that for all $\hat{v}_T \in \hat{V}_T^k$,

$$S_{\partial T}(\hat{v}_T) := \Pi_{\partial T}^k \Big(v_T|_{\partial T} - v_{\partial T} + \big((I - \Pi_T^k) R_T(\hat{v}_T) \big)_{|\partial T} \Big), \tag{1.20}$$

where *I* is the identity operator. Letting $\delta_{\partial T} := v_{T|\partial T} - v_{\partial T}$ be the difference between the trace of the cell component and the face component on ∂T , we observe that

$$R_T(\hat{v}_T) = R_T(v_T, v_T|_{\partial T}) - R_T(0, \delta_{\partial T}) = v_T - R_T(0, \delta_{\partial T}).$$
(1.21)

Since $v_T \in \mathbb{P}^k_d(T)$, the operator $S_{\partial T}$ in (1.20) can be rewritten as follows:

$$S_{\partial T}(\hat{v}_T) = \Pi_{\partial T}^k \left(\delta_{\partial T} - \left((I - \Pi_T^k) R_T(0, \delta_{\partial T}) \right)_{|\partial T} \right).$$
(1.22)

This shows that $S_{\partial T}(\hat{v}_T)$ only depends (linearly) on the difference $(v_T|_{\partial T} - v_{\partial T})$. The role of $S_{\partial T}$ is to help enforce the matching between the trace of the cell component and the face component. In the discrete problem, this matching is enforced in a least-squares manner (see Sect.1.4.1). In practice, computing $S_{\partial T}(\hat{v}_T)$ requires to evaluate L^2 -orthogonal projections in the cell and on its faces, which entails inverting the mass matrix in T, which is of size $\binom{k+d}{d}$, and inverting the mass matrix in each face $F \in \mathcal{F}_T$, which is of size $\binom{k+d-1}{d-1}$.

Let us finally state an important stability result motivating the introduction of the operator $S_{\partial T}$. To this purpose, we equip the space \hat{V}_T^k with the following H^1 -like seminorm: For all $\hat{v}_T \in \hat{V}_T^k$,

$$|\hat{v}_{T}|_{\hat{V}_{T}}^{2} \coloneqq \|\nabla v_{T}\|_{L^{2}(T)}^{2} + h_{T}^{-1}\|v_{T} - v_{\partial T}\|_{L^{2}(\partial T)}^{2}.$$
(1.23)

Notice that $|\hat{v}_T|_{\hat{V}_T^k} = 0$ implies that v_T and $v_{\partial T}$ are constant functions taking the same value. Then, as shown in Sect. 2.2, there are $0 < \alpha \le \omega < +\infty$, independent of the mesh size *h*, such that for all $T \in \mathcal{T}$ and all $\hat{v}_T \in \hat{V}_T^k$,

$$\alpha |\hat{v}_T|_{\hat{V}_T^k}^2 \le \|\nabla R_T(\hat{v}_T)\|_{L^2(T)}^2 + h_T^{-1} \|S_{\partial T}(\hat{v}_T)\|_{L^2(\partial T)}^2 \le \omega |\hat{v}_T|_{\hat{V}_T^k}^2.$$
(1.24)

1.3.3 Example: lowest-order case

Let us briefly illustrate the above reconstruction and stabilization operators in the lowest-order case where k = 0. Then, for all $\hat{v}_T := (v_T, v_{\partial T}) \in \hat{V}_T^0$, v_T is constant on T and $v_{\partial T}$ is piecewise constant on ∂T . Moreover, $\nabla R_T(\hat{v}_T)$ is a constant vector in T, $R_T(\hat{v}_T) \in \mathbb{P}^1_d(T)$, and $S_{\partial T}(\hat{v}_T)$ is piecewise constant on ∂T .

Proposition 1.5 (Lowest-order realization). Assume k = 0. Let $T \in \mathcal{T}$. Let \mathbf{x}_T be the barycenter of T and \mathbf{x}_F that of the face $F \in \mathcal{F}_T$. For all $\hat{v}_T := (v_T, v_{\partial T}) \in \hat{V}_T^0$, setting $v_F := v_{\partial T}|_F$ for all $F \in \mathcal{F}_T$, we have

$$\boldsymbol{\nabla} R_T(\hat{\boldsymbol{v}}_T) = \sum_{F \in \mathcal{F}_T} \frac{|F|}{|T|} (\boldsymbol{v}_F - \boldsymbol{v}_T) \boldsymbol{n}_{T|F}, \qquad (1.25)$$

$$R_T(\hat{v}_T)(\boldsymbol{x}) = v_T + \boldsymbol{\nabla} R_T(\hat{v}_T) \cdot (\boldsymbol{x} - \boldsymbol{x}_T), \qquad \forall \boldsymbol{x} \in T,$$
(1.26)

$$S_{\partial T}(\hat{v}_T)|_F = v_T - v_F - \nabla R_T(\hat{v}_T) \cdot (\mathbf{x}_T - \mathbf{x}_F), \quad \forall F \in \mathcal{F}_T.$$
(1.27)

Proof. The proof revolves around the fact that any polynomial $q \in \mathbb{P}^1_d(T)$ is such that $q(\mathbf{x}) = \bar{q}_T + \mathbf{G}_q \cdot (\mathbf{x} - \mathbf{x}_T)$ for all $\mathbf{x} \in T$, where \bar{q}_T is the mean-value of q in T and $\mathbf{G}_q := \nabla q$ is a constant vector in T. Using (1.17) and $\nabla v_T = \mathbf{0}$ gives for all $q \in \mathbb{P}^1_d(T)$,

$$\begin{aligned} |T| \nabla R_T(\hat{v}_T) \cdot \boldsymbol{G}_q &= (\nabla R_T(\hat{v}_T), \nabla q)_{\boldsymbol{L}^2(T)} = (\nabla v_T, \nabla q)_{\boldsymbol{L}^2(T)} - (v_T - v_{\partial T}, \boldsymbol{n}_T \cdot \nabla q)_{\boldsymbol{L}^2(\partial T)} \\ &= \sum_{F \in \mathcal{F}_T} |F| (v_F - v_T) \boldsymbol{n}_{T|F} \cdot \boldsymbol{G}_q. \end{aligned}$$

Since G_q can be chosen arbitrarily in \mathbb{R}^d , this proves (1.25). The expression (1.26) then follows from the above characterization of polynomials in $\mathbb{P}^1_d(T)$ and (1.16). Finally, since $\Pi^0_T(R_T(\hat{v}_T)) = v_T$ and $\Pi^0_F(R_T(\hat{v}_T)) = v_T + \nabla R_T(\hat{v}_T) \cdot (\mathbf{x}_F - \mathbf{x}_T)$ for all $F \in \mathcal{F}_T$, inserting these expressions into (1.20) yields (1.27).

The idea of reconstructing a gradient in each mesh cell by means of (1.25) and adding a stabilization proportional to (1.27) has been considered in the hybrid finite volume (HFV) method from [97].

1.4 Assembly and static condensation

In this section, we present the discrete problem resulting from the HHO approximation of the weak problem (1.2). We then highlight the algebraic realization of the discrete problem and show that the cell unknowns can be eliminated locally by a Schur complement technique often called static condensation.

1.4.1 The discrete problem

The discrete problem is formulated by means of a discrete bilinear form $a_h : \hat{V}_h^k \times \hat{V}_h^k \to \mathbb{R}$ which is assembled cellwise in the same spirit as in the finite element method. Thus, for all $\hat{v}_h, \hat{w}_h \in \hat{V}_h^k$, we set

$$a_h(\hat{v}_h, \hat{w}_h) \coloneqq \sum_{T \in \mathcal{T}} a_T(\hat{v}_T, \hat{w}_T), \tag{1.28}$$

where we recall that $\hat{v}_T \in \hat{V}_T^k$ (resp., $\hat{w}_T \in \hat{V}_T^k$) collects the components of \hat{v}_h (resp., \hat{w}_h) associated with the cell $T \in \mathcal{T}$ and the faces $F \in \mathcal{F}_T$ composing its boundary. The local bilinear form $a_T : \hat{V}_T^k \times \hat{V}_T^k \to \mathbb{R}$ is devised by using the local reconstruction and stabilization operators introduced in the previous section by setting

$$a_T(\hat{v}_T, \hat{w}_T) := (\nabla R_T(\hat{v}_T), \nabla R_T(\hat{w}_T))_{L^2(T)} + h_T^{-1}(S_{\partial T}(\hat{v}_T), S_{\partial T}(\hat{w}_T))_{L^2(\partial T)}.$$
(1.29)

The first term on the right-hand side is the counterpart of the local term $(\nabla v, \nabla w)_{L^2(T)}$ in the exact bilinear form *a*, whereas the second term acts as a stabilization that weakly enforces the matching between the trace of the cell unknowns and the face unknowns. Notice that the scaling by h_T^{-1} makes both terms in (1.29) dimensionally consistent and, at the same time, ensures optimally-decaying error estimates (see Chapter 2). Defining the piecewise polynomial space $\mathbb{P}_d^{k+1}(\mathcal{T}) := \{v \in L^2(\Omega) \mid v|_T \in \mathbb{P}_d^{k+1}(T), \forall T \in \mathcal{T}\}$, the global reconstruction operator $R_{\mathcal{T}} : \hat{V}_h^k \to \mathbb{P}_d^{k+1}(\mathcal{T})$ is such that

$$R_{\mathcal{T}}(\hat{v}_h)_{|T} := R_T(\hat{v}_T), \quad \forall \hat{v}_h \in \hat{V}_h^k, \quad \forall T \in \mathcal{T}.$$
(1.30)

We also define the global stabilization bilinear form $s_h : \hat{V}_h^k \times \hat{V}_h^k \to \mathbb{R}$ such that

$$s_h(\hat{v}_h, \hat{w}_h) := \sum_{T \in \mathcal{T}} h_T^{-1}(S_{\partial T}(\hat{v}_T), S_{\partial T}(\hat{w}_T))_{L^2(\partial T)}.$$
(1.31)

The discrete bilinear form a_h can then be rewritten as follows:

$$a_h(\hat{v}_h, \hat{w}_h) = (\nabla_{\mathcal{T}} R_{\mathcal{T}}(\hat{v}_h), \nabla_{\mathcal{T}} R_{\mathcal{T}}(\hat{w}_h))_{L^2(\Omega)} + s_h(\hat{v}_h, \hat{w}_h), \tag{1.32}$$

with the broken gradient operator $\nabla_{\mathcal{T}}$ acting locally in every mesh cell.

We enforce strongly the homogeneous Dirichlet boundary condition by zeroing out the discrete unknowns associated with the boundary faces, i.e., we consider the subspace

$$\hat{V}_{h,0}^k := V_{\mathcal{T}}^k \times V_{\mathcal{F},0}^k, \quad V_{\mathcal{F},0}^k := \{ v_{\mathcal{F}} \in V_{\mathcal{F}}^k \mid v_F = 0, \ \forall F \in \mathcal{F}^\partial \}.$$
(1.33)

The discrete problem is as follows:

$$\begin{cases} \text{Find } \hat{u}_h \in \hat{V}_{h,0}^k \text{ such that} \\ a_h(\hat{u}_h, \hat{w}_h) = \ell(w_{\mathcal{T}}), \quad \forall \hat{w}_h := (w_{\mathcal{T}}, w_{\mathcal{F}}) \in \hat{V}_{h,0}^k. \end{cases}$$
(1.34)

Notice that only the cell component of the test function \hat{w}_h is used to evaluate the load term since $\ell(w_T) := (f, w_T)_{L^2(\Omega)} = \sum_{T \in \mathcal{T}} (f, w_T)_{L^2(T)}$ (we keep the same symbol ℓ for simplicity). A more subtle treatment of the load term is needed if one works with loads in the dual Sobolev space $H^{-1}(\Omega)$ (see [95] for further insight).

To establish the well-posedness of (1.34), we prove that the bilinear form a_h is coercive on $\hat{V}_{h,0}^k$. To this purpose, we equip this space with a suitable norm. Recall the H^1 -like seminorm $|\cdot|_{\hat{V}_T^k}$ defined in (1.23).

Lemma 1.6 (Norm). The following map defines a norm on $\hat{V}_{h,0}^k$:

$$\hat{V}_{h,0}^{k} \ni \hat{v}_{h} \longmapsto \|\hat{v}_{h}\|_{\hat{V}_{h,0}^{k}} := \left(\sum_{T \in \mathcal{T}} |\hat{v}_{T}|_{\hat{V}_{T}^{k}}^{2}\right)^{\frac{1}{2}} \in [0, +\infty).$$
(1.35)

Proof. The only nontrivial property to verify is the definiteness of the map. Let $\hat{v}_h \in \hat{V}_{h,0}^k$ be such that $\|\hat{v}_h\|_{\hat{V}_{h,0}^k} = 0$, i.e., $|\hat{v}_T|_{\hat{V}_T^k} = 0$ for all $T \in \mathcal{T}$. Owing to (1.23), we infer that v_T and $v_{\partial T}$ are constant functions taking the same value in each mesh cell. On cells having a boundary face, this value must be zero since $v_{\mathcal{F}}$ vanishes on the boundary faces. We can repeat the argument for the cells sharing an interface with those cells, and we can move inward and reach all the cells in \mathcal{T} by repeating this process a finite number of times. Thus, $\hat{v}_h = (0, 0) \in \hat{V}_{h,0}^k$.

Lemma 1.7 (Coercivity and well-posedness). The bilinear form a_h is coercive on $\hat{V}_{h,0}^k$, and the discrete problem (1.34) is well-posed.

Proof. The coercivity of a_h follows by summing the lower bound in (1.24) over the mesh cells, which yields

$$a_{h}(\hat{v}_{h}, \hat{v}_{h}) \ge \alpha \|\hat{v}_{h}\|_{\hat{V}_{h,0}^{k}}^{2}, \quad \forall \hat{v}_{h} \in \hat{V}_{h,0}^{k}.$$
(1.36)

Well-posedness is a consequence of the Lax-Milgram lemma.

Standard convexity arguments show that the weak solution $u \in V = H_0^1(\Omega)$ to (1.2) is the unique minimizer in V of the energy functional

$$\mathfrak{E}: V \ni v \longmapsto \frac{1}{2} \| \boldsymbol{\nabla} v \|_{\boldsymbol{L}^{2}(\Omega)}^{2} - \ell(v) \in \mathbb{R}.$$
(1.37)

The HHO solution $\hat{u}_h \in \hat{V}_{h,0}^k$ of (1.34) can also be characterized as the unique minimizer in $\hat{V}_{h,0}^k$ of a suitable energy functional, namely

$$\mathfrak{E}_{h}: \hat{V}_{h,0}^{k} \ni \hat{v}_{h} \longmapsto \frac{1}{2} \| \boldsymbol{\nabla}_{\mathcal{T}} R_{\mathcal{T}}(\hat{v}_{h}) \|_{L^{2}(\Omega)}^{2} + \frac{1}{2} s_{h}(\hat{v}_{h}, \hat{v}_{h}) - \ell(v_{\mathcal{T}}) \in \mathbb{R}.$$

$$(1.38)$$

Proposition 1.8 (HHO energy minimization). Let $\mathfrak{E}_h : \hat{V}_{h,0}^k \to \mathbb{R}$ be defined in (1.38). Then $\hat{u}_h \in \hat{V}_{h,0}^k$ solves (1.34) if and only if \hat{u}_h minimizes \mathfrak{E}_h in $\hat{V}_{h,0}^k$.

Proof. Owing to the coercivity of the discrete bilinear form a_h established in Lemma 1.7, the discrete energy functional \mathfrak{E}_h is strongly convex in $\hat{V}_{h,0}^k$. Moreover, this functional is Fréchet-differentiable at any $\hat{v}_h \in \hat{V}_{h,0}^k$, and a straightforward calculation shows that for all $\hat{w}_h \in \hat{V}_{h,0}^k$, $D\mathfrak{E}_h(\hat{v}_h)[\hat{w}_h] = a_h(\hat{v}_h, \hat{w}_h) - \ell(w_T)$. This proves the claimed equivalence.

To streamline the presentation, we postpone the statement and proof of the main error estimates regarding the HHO method to the next chapter. At this stage, we merely announce that, under reasonable assumptions, the (broken) H^1 -seminorm of the error decays as $O(h^{k+1})$ and the L^2 -norm of the error decays as $O(h^{k+2})$ where *h* denotes the mesh size. More precise statements can be found in Sect. 2.4-2.5. A residual-based a posteriori error analysis can be found in [83].

Remark 1.9 (Face unknowns). Consider the energy functional $\mathfrak{E}_{\mathcal{F},0}(v_{\mathcal{T}}, \cdot) : V_{\mathcal{F},0}^k \to \mathbb{R}$ such that $\mathfrak{E}_{\mathcal{F},0}(v_{\mathcal{T}}, \cdot) = \frac{1}{2} \| \nabla R_{\mathcal{T}}(v_{\mathcal{T}}, \cdot) \|_{L^2(\Omega)}^2 + \frac{1}{2} s_h((v_{\mathcal{T}}, \cdot), (v_{\mathcal{T}}, \cdot))$ for all $v_{\mathcal{T}} \in V_{\mathcal{T}}^k$. Elementary arguments show that $\mathfrak{E}_{\mathcal{F},0}(v_{\mathcal{T}}, \cdot)$ admits a unique minimizer in $V_{\mathcal{F},0}^k$ which we denote $v_{\mathcal{F}}^*(v_{\mathcal{T}}) \in V_{\mathcal{F},0}^k$ for all $v_{\mathcal{T}} \in V_{\mathcal{T}}^k$. Let $\mathfrak{E}_{\mathcal{T}} : V_{\mathcal{T}}^k \to \mathbb{R}$ be the energy functional such that $\mathfrak{E}_{\mathcal{T}}(v_{\mathcal{T}}) := \mathfrak{E}_h(v_{\mathcal{T}}, v_{\mathcal{F}}^*(v_{\mathcal{T}}))$. Then, $\hat{u}_h = (u_{\mathcal{T}}, u_{\mathcal{F}}) \in \hat{V}_{h,0}^k$ solves (1.34) if and only if $u_{\mathcal{F}} = v_{\mathcal{F}}^*(u_{\mathcal{T}})$ and $u_{\mathcal{T}}$ is the unique minimizer of $\mathfrak{E}_{\mathcal{T}}$ in $V_{\mathcal{T}}^k$.

1.4.2 Algebraic realization

Let $N_{\mathcal{T}}^k := \dim(V_{\mathcal{T}}^k) = \binom{k+d}{d} \#\mathcal{T}$ and let $N_{\mathcal{F},0}^k := \dim(V_{\mathcal{F},0}^k) = \binom{k+d-1}{d-1} \#\mathcal{F}^\circ$. Let $(U_{\mathcal{T}}, U_{\mathcal{F}}) \in \mathbb{R}^{N_{\mathcal{T}}^k \times N_{\mathcal{F},0}^k}$ be the component vectors of the discrete solution $\hat{u}_h := (u_{\mathcal{T}}, u_{\mathcal{F}}) \in \hat{V}_{h,0}^k$ once bases $\{\varphi_i\}_{1 \le i \le N_{\mathcal{T}}^k}$ and $\{\psi_j\}_{1 \le j \le N_{\mathcal{F},0}^k}$ for $V_{\mathcal{T}}^k$ and $V_{\mathcal{F},0}^k$, respectively, have been chosen. (Notice that the components of $U_{\mathcal{F}}$ are attached only to the mesh interfaces.) Let $F_{\mathcal{T}} \in \mathbb{R}^{N_{\mathcal{T}}^k}$ have components given by $F_i := (f, \varphi_i)_{L^2(\Omega)}$ for all $1 \le i \le N_{\mathcal{T}}^k$. The algebraic realization of (1.34) is

$$\begin{bmatrix} \mathsf{A}_{\mathcal{T}\mathcal{T}} & \mathsf{A}_{\mathcal{T}\mathcal{F}} \\ \mathsf{A}_{\mathcal{F}\mathcal{T}} & \mathsf{A}_{\mathcal{F}\mathcal{F}} \end{bmatrix} \begin{bmatrix} \mathsf{U}_{\mathcal{T}} \\ \mathsf{U}_{\mathcal{F}} \end{bmatrix} = \begin{bmatrix} \mathsf{F}_{\mathcal{T}} \\ 0 \end{bmatrix}, \tag{1.39}$$

where the symmetric positive-definite stiffness matrix A is of size $N_{T}^{k} + N_{\mathcal{F},0}^{k}$ and is composed of the blocks $A_{T\mathcal{T}}, A_{\mathcal{T}\mathcal{F}}, A_{\mathcal{F}\mathcal{T}}, A_{\mathcal{F}\mathcal{F}}$ associated with the bilinear form a_h and the cell and face basis functions. Assume that the basis functions associated with a given cell or face are ordered consecutively. Then the submatrix $A_{\mathcal{T}\mathcal{T}}$ is block-diagonal, whereas this is not the case for the submatrix $A_{\mathcal{F}\mathcal{F}}$ since the entries attached to faces belonging to the same cell are coupled together. A computationally effective way to solve the linear system (1.39) is to eliminate locally the cell unknowns and solve first for the face unknowns. Defining the Schur complement matrix

$$\mathsf{A}^{\mathsf{s}}_{\mathcal{FF}} := \mathsf{A}_{\mathcal{FF}} - \mathsf{A}_{\mathcal{FT}} \mathsf{A}^{-1}_{\mathcal{TT}} \mathsf{A}_{\mathcal{TF}}, \tag{1.40}$$

the global transmission problem coupling all the face unknowns is

$$\mathsf{A}^{\mathsf{s}}_{\mathcal{F}\mathcal{F}}\mathsf{U}_{\mathcal{F}} = -\mathsf{A}_{\mathcal{F}\mathcal{T}}\mathsf{A}_{\mathcal{T}\mathcal{T}}^{-1}\mathsf{F}_{\mathcal{T}}.$$
(1.41)

This linear system is only of size $N_{\mathcal{F},0}^k$. Once it is solved, one recovers locally the cell unknowns by using that $U_{\mathcal{T}} = A_{\mathcal{T}\mathcal{T}}^{-1}(F_{\mathcal{T}} - A_{\mathcal{T}\mathcal{F}}U_{\mathcal{F}})$. This procedure is called static condensation.

It can be instructive to reformulate the above manipulations by working directly on the discrete bilinear forms a_T and the discrete HHO unknowns. To this purpose, for every mesh cell $T \in \mathcal{T}$, we define $U_{\mu} \in \mathbb{P}^k_d(T)$

for all $\mu \in \mathbb{P}_{d-1}^k(\mathcal{F}_T)$, and we define $U_r \in \mathbb{P}_d^k(T)$ for all $r \in L^2(T)$ as follows:

$$a_T((U_\mu, 0), (q, 0)) := -a_T((0, \mu), (q, 0)), \quad \forall q \in \mathbb{P}^k_d(T),$$
(1.42)

$$a_T((U_r, 0), (q, 0)) := (r, q)_{L^2(T)}, \qquad \forall q \in \mathbb{P}^k_d(T).$$
(1.43)

These problems are well-posed since a_T is coercive on $\mathbb{P}^k_d(T) \times \{0\}$ owing to (1.24).

Proposition 1.10 (Transmission problem). The pair $\hat{u}_h := (u_T, u_F) \in \hat{V}_{h,0}^k$ solves the HHO problem (1.34) if and only if the cell component satisfies $u_T = U_{u_{\partial T}} + U_{f_{|T}}$ for all $T \in \mathcal{T}$, and the face component $u_F \in V_{\mathcal{F},0}^k$ solves the following global transmission problem:

$$\sum_{T \in \mathcal{T}} a_T((U_{u_{\partial T}}, u_{\partial T}), (U_{w_{\partial T}}, w_{\partial T})) = \sum_{T \in \mathcal{T}} (f, U_{w_{\partial T}})_{L^2(T)}, \quad \forall w_{\mathcal{F}} \in V_{\mathcal{F}, 0}^k.$$
(1.44)

Proof. (i) Assume that \hat{u}_h solves (1.34). Let $T \in \mathcal{T}$ and $w_T \in \mathbb{P}^k_d(T)$. Since $a_T((u_T, u_{\partial T}), (w_T, 0)) = (f, w_T)_{L^2(T)} = a_T((U_{f_T}, 0), (w_T, 0))$, we infer that

$$a_T((u_T - U_{f_T}, u_{\partial T}), (w_T, 0)) = 0 = a_T((U_{u_{\partial T}}, u_{\partial T}), (w_T, 0)),$$

showing that $u_T - U_{f_{|T|}} = U_{u_{\partial T}}$. This implies that for all $w_{\partial T} \in \mathbb{P}^k_{d-1}(\mathcal{F}_T)$,

$$a_T((U_{u_{\partial T}}, u_{\partial T}), (U_{w_{\partial T}}, w_{\partial T})) = a_T((u_T, u_{\partial T}), (U_{w_{\partial T}}, w_{\partial T})) - a_T((U_{f_{|T|}}, 0), (U_{w_{\partial T}}, w_{\partial T})))$$
$$= a_T((u_T, u_{\partial T}), (U_{w_{\partial T}}, w_{\partial T})),$$

where we used the symmetry of a_T and $a_T(U_{w_{\partial T}}, w_{\partial T}), (q, 0)) = 0$ for all $q \in \mathbb{P}^k_d(T)$. Summing over $T \in \mathcal{T}$ and using (1.34) shows that $u_{\mathcal{T}}$ solves (1.44).

(ii) Assume that $u_{\mathcal{T}}$ solves (1.44). Let $\hat{w}_h \in \hat{V}_{h,0}^k$. Setting $\hat{u}_T := (u_T, u_{\partial T}) := (U_{f|_T}, 0) + (U_{u_{\partial T}}, u_{\partial T})$ for all $T \in \mathcal{T}$, we infer that

$$\begin{aligned} a_T(\hat{u}_T, \hat{w}_T) &= a_T((U_{f|_T}, 0) + (U_{u_{\partial T}}, u_{\partial T}), (w_T - U_{w_{\partial T}}, 0)) \\ &+ a_T((U_{f|_T}, 0) + (U_{u_{\partial T}}, u_{\partial T}), (U_{w_{\partial T}}, w_{\partial T})) \\ &= a_T((U_{f|_T}, 0), (w_T - U_{w_{\partial T}}, 0)) + (f, U_{w_{\partial T}})_{L^2(T)} \\ &+ a_T((U_{u_{\partial T}}, u_{\partial T}), (U_{w_{\partial T}}, w_{\partial T})) - (f, U_{w_{\partial T}})_{L^2(T)} \\ &= (f, w_T)_{L^2(T)} + a_T((U_{u_{\partial T}}, u_{\partial T}), (U_{w_{\partial T}}, w_{\partial T})) - (f, U_{w_{\partial T}})_{L^2(T)}, \end{aligned}$$

using that $a_T((U_{u_{\partial T}}, u_{\partial T}), (y_T, 0)) = 0$ for all $y_T \in \mathbb{P}^k_d(T)$, a similar argument for $(U_{w_{\partial T}}, w_{\partial T})$ together with the symmetry of a_T , and the definition of $U_{f|_T}$. Summing over $T \in \mathcal{T}$ and using (1.44) shows that \hat{u}_h solves (1.34).

1.5 Flux recovery and embedding into HDG methods

In this section, following [62], we uncover equilibrated fluxes in the HHO method. These fluxes, which are associated with all the faces of every mesh cell, are in equilibrium at every mesh interface and are balanced in every mesh cell with the source term. With these fluxes in hand, we embed HHO methods into the broad class of hybridizable discontinuous Galerkin (HDG) methods.

1.5.1 Flux recovery

Let $\tilde{S}_{\partial T} : \mathbb{P}^k_{d-1}(\mathcal{F}_T) \to \mathbb{P}^k_{d-1}(\mathcal{F}_T)$ for all $T \in \mathcal{T}$ be defined such that

$$\tilde{S}_{\partial T}(\mu) := \Pi_{\partial T}^{k} \Big(\mu - \big((I - \Pi_{T}^{k}) R_{T}(0, \mu) \big)_{|\partial T} \Big), \tag{1.45}$$

so that the stabilization operator satisfies $S_{\partial T}(\hat{v}_T) = \tilde{S}_{\partial T}(v_T|_{\partial T} - v_{\partial T})$ (see (1.22)). By definition, the adjoint of $\tilde{S}_{\partial T}$, say $\tilde{S}^*_{\partial T} : \mathbb{P}^k_{d-1}(\mathcal{F}_T) \to \mathbb{P}^k_{d-1}(\mathcal{F}_T)$, is such that $(\tilde{S}^*_{\partial T}(\lambda), \mu)_{L^2(\partial T)} = (\lambda, \tilde{S}_{\partial T}(\mu))_{L^2(\partial T)}$ for all $\lambda, \mu \in \mathbb{P}^k_{d-1}(\mathcal{F}_T)$. The numerical fluxes of a pair $\hat{v}_h \in \hat{V}^k_h$ at the boundary of every mesh cell $T \in \mathcal{T}$ are defined as

$$\phi_{\partial T}(\hat{v}_T) := -\boldsymbol{n}_T \cdot \boldsymbol{\nabla} R_T(\hat{v}_T)|_{\partial T} + h_T^{-1}(\tilde{S}^*_{\partial T} \circ \tilde{S}_{\partial T})(v_T|_{\partial T} - v_{\partial T}) \in \mathbb{P}^k_{d-1}(\mathcal{F}_T).$$
(1.46)

Proposition 1.11 (HHO rewriting with fluxes). Let $\hat{u}_h \in \hat{V}_{h,0}^k$ solve (1.34) and let the numerical fluxes $\phi_{\partial T}(\hat{u}_T) \in \mathbb{P}_{d-1}^k(\mathcal{F}_T)$ be defined as in (1.46) for all $T \in \mathcal{T}$. The following holds: (i) Equilibrium at every mesh interface $F = \partial T_- \cap \partial T_+ \cap H_F \in \mathcal{F}^\circ$:

$$\phi_{\partial T_{-}}(\hat{u}_{T_{-}})|_{F} + \phi_{\partial T_{+}}(\hat{u}_{T_{+}})|_{F} = 0.$$
(1.47)

(ii) Balance with the source term in every mesh cell $T \in \mathcal{T}$:

$$(\nabla R_T(\hat{u}_T), \nabla q)_{L^2(T)} + (\phi_{\partial T}(\hat{u}_T), q)_{L^2(\partial T)} = (f, q)_{L^2(T)}, \quad \forall q \in \mathbb{P}_d^k(T).$$
(1.48)

(iii) (1.47)-(1.48) are an equivalent rewriting of (1.34) that fully characterizes the HHO solution $\hat{u}_h \in \hat{V}_{h,0}^k$. *Proof.* (i) Let $F \in \mathcal{F}^\circ$. The identity (1.47) is proved by taking a test function \hat{w}_h in (1.34) whose only nonzero component is attached to the interface F. Let $w_F \in \mathbb{P}_{d-1}^k(F)$ and take $\hat{w}_h := (0, w_\mathcal{F})$ with $w_\mathcal{F} := (\delta_{F,F'}w_F)_{F'\in\mathcal{F}}$, where $\delta_{F,F'}$ is the Kronecker delta. This is a legitimate test function, i.e., $\hat{w}_h \in \hat{V}_{h,0}^k$. Letting $\mathcal{T}_F := \{T_-, T_+\}$, and using the definitions of a_h and a_T , we infer that

$$0 = \sum_{T \in \mathcal{T}_F} a_T(\hat{u}_T, (0, w_{\partial T}))$$

=
$$\sum_{T \in \mathcal{T}_F} (\nabla R_T(\hat{u}_T), \nabla R_T(0, w_{\partial T}))_{L^2(T)} - h_T^{-1}(\tilde{S}_{\partial T}(u_T|_{\partial T} - u_{\partial T}), \tilde{S}_{\partial T}(w_{\partial T}))_{L^2(\partial T)}.$$

Using that $(\nabla R_T(\hat{u}_T), \nabla R_T(0, w_{\partial T}))_{L^2(T)} = (n_T \cdot \nabla R_T(\hat{u}_T), w_F)_{L^2(F)}$ and the definition of the adjoint operator $\tilde{S}^*_{\partial T}$ then gives

$$0 = \sum_{T \in \mathcal{T}_F} (\boldsymbol{n}_T \cdot \boldsymbol{\nabla} R_T(\hat{\boldsymbol{u}}_T), \boldsymbol{w}_F)_{L^2(F)} - h_T^{-1}((\tilde{S}^*_{\partial T} \circ \tilde{S}_{\partial T})(\boldsymbol{u}_T|_{\partial T} - \boldsymbol{u}_{\partial T}), \boldsymbol{w}_F)_{L^2(F)}$$
$$= \sum_{T \in \mathcal{T}_F} (\phi_{\partial T}(\hat{\boldsymbol{u}}_T), \boldsymbol{w}_F)_{L^2(F)}.$$

Since $\phi_{\partial T}(\hat{u}_T)|_F \in \mathbb{P}^k_{d-1}(F)$ for all $T \in \mathcal{T}_F$ and w_F is arbitrary in $\mathbb{P}^k_{d-1}(F)$, we conclude that (1.47) holds true.

(ii) Let $T \in \mathcal{T}$. The identity (1.48) is proved by taking a test function \hat{w}_h in (1.34) whose only nonzero component is attached to the mesh cell T. Let $q \in \mathbb{P}^k_d(T)$ and take $\hat{w}_h := (w_{\mathcal{T}}, 0)$ with $w_{\mathcal{T}} := (\delta_{T,T'}q)_{T'\in\mathcal{T}}$, so that $w_T = q$. This is a legitimate test function, i.e., $\hat{w}_h \in \hat{V}_{h,0}^k$. Since (1.15) implies that $(\nabla R_T(\hat{u}_T), \nabla R_T(\hat{w}_T))_{L^2(T)} = (\nabla R_T(\hat{u}_T), \nabla q)_{L^2(T)} - (\mathbf{n}_T \cdot \nabla R_T(\hat{u}_T), q)_{L^2(\partial T)}$, we have

$$\begin{split} (f,q)_{L^2(T)} &= a_T(\hat{u}_T, \hat{w}_T) \\ &= (\boldsymbol{\nabla} R_T(\hat{u}_T), \boldsymbol{\nabla} R_T(\hat{w}_T))_{L^2(T)} + h_T^{-1}(\tilde{S}_{\partial T}(u_T|_{\partial T} - u_{\partial T}), \tilde{S}_{\partial T}(q))_{L^2(\partial T)} \\ &= (\boldsymbol{\nabla} R_T(\hat{u}_T), \boldsymbol{\nabla} q)_{L^2(T)} + (-\boldsymbol{n}_T \cdot \boldsymbol{\nabla} R_T(\hat{u}_T) + h_T^{-1}(\tilde{S}_{\partial T}^* \circ \tilde{S}_{\partial T})(u_T|_{\partial T} - u_{\partial T}), q)_{L^2(\partial T)} \\ &= (\boldsymbol{\nabla} R_T(\hat{u}_T), \boldsymbol{\nabla} q)_{L^2(T)} + (\phi_{\partial T}(\hat{u}_T), q)_{L^2(\partial T)}. \end{split}$$

(iii) The last assertion is a direct consequence of the above two proofs since the considered test functions span $\hat{V}_{h\,0}^k$.

1.5.2 Embedding into HDG methods

HDG methods were introduced in [64] (see also [61] for an overview). In such methods, one approximates a triple, whereas one approximates a pair in HHO methods. Let us consider the dual variable $\sigma := -\nabla u$ (sometimes called flux), the primal variable u, and its trace $\lambda := u_{|\mathcal{F}}$ on the mesh faces. HDG methods approximate the triple (σ, u, λ) by introducing some local spaces S_T , V_T , and V_F for all $T \in \mathcal{T}$ and all $F \in \mathcal{F}$, and by defining a numerical flux trace that includes a stabilization operator. Defining the global spaces

$$S_{\mathcal{T}} := \{ \boldsymbol{\tau}_{\mathcal{T}} := (\boldsymbol{\tau}_T)_{T \in \mathcal{T}} \in \boldsymbol{L}^2(\Omega) \mid \boldsymbol{\tau}_T \in \boldsymbol{S}_T, \, \forall T \in \mathcal{T} \},$$
(1.49)

$$V_{\mathcal{T}} := \{ v_{\mathcal{T}} := (v_T)_{T \in \mathcal{T}} \in L^2(\Omega) \mid v_T \in V_T, \, \forall T \in \mathcal{T} \},$$
(1.50)

$$V_{\mathcal{F}} := \{\mu_{\mathcal{F}} := (\mu_F)_{F \in \mathcal{F}} \in L^2(\mathcal{F}) \mid \mu_F \in V_F, \, \forall F \in \mathcal{F}\},\tag{1.51}$$

as well as $V_{\mathcal{F},0} := \{\mu_{\mathcal{F}} \in V_{\mathcal{F}} \mid \mu_F = 0, \forall F \in \mathcal{F}^{\partial}\}$, the HDG method consists in seeking the triple $(\sigma_{\mathcal{T}}, u_{\mathcal{T}}, \lambda_{\mathcal{F}}) \in S_{\mathcal{T}} \times V_{\mathcal{T}} \times V_{\mathcal{F},0}$ such that the following holds true:

$$(\boldsymbol{\sigma}_T, \boldsymbol{\tau}_T)_{\boldsymbol{L}^2(T)} - (\boldsymbol{u}_T, \boldsymbol{\nabla} \cdot \boldsymbol{\tau}_T)_{\boldsymbol{L}^2(T)} + (\lambda_{\partial T}, \boldsymbol{\tau}_T \cdot \boldsymbol{n}_T)_{\boldsymbol{L}^2(\partial T)} = 0,$$
(1.52)

$$-(\boldsymbol{\sigma}_T, \boldsymbol{\nabla}_{w_T})_{L^2(T)} + (\boldsymbol{\phi}_{\partial T} \cdot \boldsymbol{n}_T, w_T)_{L^2(\partial T)} = (f, w_T)_{L^2(T)},$$
(1.53)

$$(\llbracket \boldsymbol{\phi}_{\partial \mathcal{T}} \rrbracket \cdot \boldsymbol{n}_F, \mu_F)_{L^2(F)} = 0, \tag{1.54}$$

for all $(\tau_T, w_T, \mu_F) \in S_T \times V_T \times V_F$, all $T \in \mathcal{T}$, and all $F \in \mathcal{F}^\circ$, with $\lambda_{\partial T} := (\lambda_F)_{F \in \mathcal{F}_T}$, the HDG numerical flux trace $\phi_{\partial T} := (\phi_{\partial T})_{T \in \mathcal{T}}$ such that

$$\boldsymbol{\phi}_{\partial T} := \boldsymbol{\sigma}_{T \mid \partial T} + s_{\partial T}^{\text{HDG}} (\boldsymbol{u}_{T \mid \partial T} - \lambda_{\partial T}) \boldsymbol{n}_{T}, \quad \forall T \in \mathcal{T},$$
(1.55)

the normal jump across the interface $F = \partial T_- \cap \partial T_+ \cap H_F \in \mathcal{F}^\circ$ defined by

$$\llbracket \boldsymbol{\phi}_{\partial \mathcal{T}} \rrbracket \cdot \boldsymbol{n}_{F} := \left(\boldsymbol{\phi}_{\partial T_{-}|F} - \boldsymbol{\phi}_{\partial T_{+}|F} \right) \cdot \boldsymbol{n}_{F} = \left(\boldsymbol{\phi}_{\partial T_{-}} \cdot \boldsymbol{n}_{T_{-}} \right)_{|F} + \left(\boldsymbol{\phi}_{\partial T_{+}} \cdot \boldsymbol{n}_{T_{+}} \right)_{|F}, \tag{1.56}$$

(i.e., $\mathbf{n}_F := \mathbf{n}_{T_-|F} = -\mathbf{n}_{T_+|F}$), and finally, $s_{\partial T}^{\text{HDG}}$ is a linear stabilization operator (to be specified). The equation (1.52) is the discrete counterpart of $\boldsymbol{\sigma} = -\nabla u$, the equation (1.53) that of $\nabla \cdot \boldsymbol{\sigma} = f$, and the equation (1.54) weakly enforces the continuity of the normal component of the numerical flux trace across the mesh interfaces.

Within the above setting, HDG methods are realized by choosing the local spaces S_T , V_T , V_F , and the HDG stabilization operator $s_{\partial T}$. Following [62], let us apply this paradigm to the HHO method.

Proposition 1.12 (HHO as HDG method). *The HHO method studied above is rewritten as an HDG method by taking*

$$S_T := \mathbf{\nabla} \mathbb{P}_d^{k+1}(T), \qquad V_T := \mathbb{P}_d^k(T), \qquad V_F := \mathbb{P}_{d-1}^k(F), \tag{1.57}$$

and the HDG stabilization operator

$$s_{\partial T}^{\scriptscriptstyle HDG}(v) := h_T^{-1}(\tilde{S}_{\partial T}^* \circ \tilde{S}_{\partial T})(v), \quad \forall v \in V_{\partial T} := \sum_{F \in \mathcal{F}_T} V_F.$$
(1.58)

The HDG dual variable is then $\sigma_T = -\nabla R_T(\hat{u}_T)$, the HDG trace variable is $\lambda_{\partial T} = u_{\partial T}$, and the HDG numerical flux trace satisfies $\phi_{\partial T} \cdot \mathbf{n}_T = \phi_{\partial T}(\hat{u}_T)$ for all $T \in \mathcal{T}$.

Proof. Owing to the choice (1.57) for the local spaces and the definition of the reconstruction operator, (1.52) can be rewritten $(\sigma_T + \nabla R_T(u_T, \lambda_{\partial T}), \tau_T)_{L^2(T)} = 0$ for all $\tau_T \in S_T$. Since $\sigma_T + \nabla R_T(u_T, \lambda_{\partial T}) \in S_T$, this implies that $\sigma_T = -\nabla R_T(u_T, \lambda_{\partial T})$. The rest of the proof is a direct consequence of the identities derived in Proposition 1.11.

HHO methods were devised independently of HDG methods by adopting the primal viewpoint outlined in Sect. 1.3-1.4, i.e., without introducing a dual variable explicitly. The analysis of HHO methods (see the next chapter) relies on the approximation properties of L^2 -orthogonal and elliptic projections, whereas the analysis of HDG methods generally invokes a specific projection operator using Raviart–Thomas finite elements [65] (see also [87]). Furthermore, the HHO stabilization operator from [77, 79] did not have, at the time of its introduction, a counterpart in the setting of HDG methods. Indeed, this operator uses the reconstruction operator, so that at any point $\mathbf{x} \in \partial T$, $s_{\partial T}(v)(\mathbf{x})$ depends on the values taken by v over the whole boundary ∂T . Instead, the HDG stabilization operator often acts pointwise, that is, $s_{\partial T}(v)(\mathbf{x})$ only depends on the value taken by v at \mathbf{x} . The HHO stabilization operator delivers optimal error estimates for all $k \ge 0$ even on polyhedral meshes. Achieving this result for HDG methods with a stabilization operator acting pointwise requires a subtle design of the local spaces, as explored for instance in [66]. The Lehrenfeld–Schöberl stabilization [115, 116] for HDG+ methods (where the cell unknowns are one degree higher than the face unknowns) is of different nature since $s_{\partial T}(v)(\mathbf{x})$ depends on the values taken by v on the face containing \mathbf{x} . This operator is considered in the context of HHO methods in Sect. 3.2.1.

Remark 1.13 (Weak Galerkin). The weak Galerkin (WG) method introduced in [148, 149] can also be embedded into the setting of HDG methods, as shown in [61, Sect. 6.6]. The gradient of the HHO reconstruction operator is called weak gradient in the WG method (not to be confused with the weak gradient in functional analysis). HHO and WG methods were developed independently. In WG methods, the stabilization operator is often based on plain least-squares penalties. A WG method with Lehrenfeld–Schöberl stabilization was considered in [125].

1.6 One-dimensional setting

This section briefly outlines the HHO method in 1D. The model problem is then -u'' = f in $\Omega := (a, b)$ with the boundary conditions u(a) = u(b) = 0. We enumerate the mesh vertices as $(x_i)_{0 \le i \le N+1}$ with $x_0 := a$, $x_{N+1} := b$. Let $T_i := (x_i, x_{i+1})$ be a generic mesh cell of size h_i for all $0 \le i \le N$. In 1D, the HHO method simplifies since the face unknowns reduce to one real number attached to every mesh vertex. Thus, the choice of the polynomial degree is only relevant to the cell unknowns which are denoted by $u_T := (u_i := u_{T_i})_{0 \le i \le N}$ with $u_i \in \mathbb{P}_1^k(T_i)$ for all $0 \le i \le N$. The face unknowns are denoted by $u_T := \lambda := (\lambda_i)_{0 \le i \le N+1}$ with $\lambda_i \in \mathbb{R}$ for all $0 \le i \le N + 1$, and $\lambda_0 = \lambda_{N+1} = 0$ owing to the homogeneous Dirichlet boundary condition. We use the (obvious) notation $\lambda \in \mathbb{R}_{0,0}^{N+2}$ for the face unknowns. It is convenient to define the piecewise affine polynomial $\pi_A^1 : \Omega \to \mathbb{R}$ such that $\pi_A^1(x_i) = \lambda_i$ for all $0 \le i \le N + 1$.

Let us first consider the case k = 0. Then, on the cell T_i , the discrete unknowns are the real number u_i attached to the cell and the two real numbers $(\lambda_i, \lambda_{i+1})$ attached to the two endpoints of the cell. A direct computation shows that $R'_{T_i}(u_i, (\lambda_i, \lambda_{i+1})) = h_i^{-1}(\lambda_{i+1} - \lambda_i)$ and $S_{\partial T_i}(u_i, (\lambda_i, \lambda_{i+1})) = u_i - \frac{1}{2}(\lambda_i + \lambda_{i+1})$ at both endpoints of T_i . The local discrete equations are for all $(v_i)_{0 \le i \le N}$ and all $(\mu_i)_{0 \le i \le N+1}$,

$$\sum_{0 \le i \le N} \left(h_i^{-1} (\lambda_{i+1} - \lambda_i) (\mu_{i+1} - \mu_i) + 2h_i^{-1} (u_i - \frac{1}{2} (\lambda_i + \lambda_{i+1})) (v_i - \frac{1}{2} (\mu_i + \mu_{i+1})) \right) = \sum_{0 \le i \le N} h_i \bar{f_i} v_i, \quad (1.59)$$

where \bar{f}_i denotes the mean-value of f over T_i . Taking first $v_i = \frac{1}{2}(\mu_i + \mu_{i+1})$ for all $0 \le i \le N$ leads to

$$\sum_{0 \le i \le N} h_i^{-1} (\lambda_{i+1} - \lambda_i) (\mu_{i+1} - \mu_i) = \sum_{0 \le i \le N} h_i \bar{f}_i \frac{1}{2} (\mu_i + \mu_{i+1}),$$
(1.60)

which is nothing but the transmission problem identified in Proposition 1.10. Using the piecewise affine polynomials π_{λ}^{1} and π_{μ}^{1} , (1.60) can be rewritten as

$$\int_{\Omega} (\pi_{\lambda}^{1})'(\pi_{\mu}^{1})' \,\mathrm{d}x = \int_{\Omega} \Pi_{\mathcal{T}}^{0}(f) \pi_{\mu}^{1} \,\mathrm{d}x, \quad \forall \mu \in \mathbb{R}_{0,0}^{N+2},$$
(1.61)

where we recall that $\Pi^0_{\mathcal{T}}$ is the L^2 -orthogonal projection onto piecewise constant functions. We recognize in (1.61) the usual finite element discretization of the 1D model problem, up to the projection of the source term. The algebraic realization of (1.61) is AA = F, where A is the tridiagonal matrix of size N with entries $(-h_{i-1}^{-1}, h_{i-1}^{-1} + h_i^{-1}, -h_i^{-1}), A \in \mathbb{R}^N$ is the vector formed by the λ_i 's at the interior vertices, and $F \in \mathbb{R}^N$ has components given by $F_i := \frac{1}{2}(h_{i-1}\bar{f}_{i-1} + h_i\bar{f}_i)$ for all $1 \le i \le N$. Once the λ_i 's have been computed, the cell unknowns are recovered from (1.59) by taking arbitrary cell test functions and zero face test functions. This gives $u_i = \frac{1}{2}h_i^2\bar{f}_i + \frac{1}{2}(\lambda_i + \lambda_{i+1})$ for all $0 \le i \le N$.

A remarkable fact for the HHO method in 1D is that the global transmission problem is the same for all $k \ge 1$. Thus, only the way to post-process locally the face unknowns in order to compute the cell unknowns changes if one modifies the polynomial degree.

Proposition 1.14 (Transmission problem in 1D, $k \ge 1$). For all $k \ge 1$, the global transmission problem is: Find $\lambda \in \mathbb{R}_{0,0}^{N+2}$ such that

$$\int_{\Omega} (\pi_{\lambda}^{1})'(\pi_{\mu}^{1})' \,\mathrm{d}x = \int_{\Omega} f \pi_{\mu}^{1} \,\mathrm{d}x, \quad \forall \mu \in \mathbb{R}_{0,0}^{N+2}.$$
(1.62)

Proof. Since $k \ge 1$, we can consider the pair (π_{μ}^{1}, μ) as a test function in the HHO method for all $\mu \in \mathbb{R}_{0,0}^{N+2}$. Since the trace of the cell component equals the face component at every mesh vertex, we infer that $R_{T_{i}}(\pi_{\mu|T_{i}}^{1}, (\mu_{i}, \mu_{i+1})) = \pi_{\mu|T_{i}}^{1} \in \mathbb{P}_{1}^{1}(T_{i})$, and hence (recall that $k \ge 1$), $S_{\partial T_{i}}(\pi_{\mu|T_{i}}^{1}, (\mu_{i}, \mu_{i+1})) = 0$ for all $0 \le i \le N$. Using these identities in the HHO method and letting $r_{i} := R_{T_{i}}(u_{i}, (\lambda_{i}, \lambda_{i+1})) \in \mathbb{P}_{1}^{k+1}(T_{i})$ gives

$$\sum_{0 \le i \le N} (r'_i, (\pi^1_{\mu|T_i})')_{L^2(T_i)} = \int_{\Omega} f \pi^1_{\mu} \, \mathrm{d}x.$$

Since $(\pi_{\mu|T_i}^1)'$ is constant, it only remains to show that $r_i(x_i) = \lambda_i$ and $r_i(x_{i+1}) = \lambda_{i+1}$. This is a remarkable property of the reconstruction in 1D for $k \ge 1$. To prove this fact, we observe that the definition of the reconstruction implies that for all $q \in \mathbb{P}_1^{k+1}(T_i)^{\perp}$,

$$(r_i(x_{i+1}) - \lambda_{i+1})q'(x_{i+1}) - (r_i(x_i) - \lambda_i)q'(x_i) = \int_{T_i} (r_i - u_i)q'' \,\mathrm{d}x$$

Since $k \ge 1$, we can take any polynomial $q \in \mathbb{P}_1^2(T_i)^{\perp}$. Recalling that $\int_{T_i} (r_i - u_i) dx = 0$ by definition, the claim follows by taking $q \in \mathbb{P}_1^2(T_i)^{\perp}$ such that $q'(x) = h_i^{-1}(x - x_i)$ and then such that $q'(x) = h_i^{-1}(x_{i+1} - x)$ for all $x \in T_i$.

Remark 1.15 (Comparison with FEM). The HHO method with cell unknowns of degree at most k has as many discrete unknowns as the finite element method based on continuous, piecewise polynomials of degree at most (k + 2). This latter method is more efficient to use since it delivers error estimates with one-order higher convergence rate while it is also amenable to static condensation.

Chapter 2

Mathematical aspects

The objective of this chapter is to put the HHO method presented in the previous chapter on a firm mathematical ground. In particular, we prove the key stability and convergence results announced in the previous chapter.

2.1 Mesh regularity and basic analysis tools

In this section, we give an overview of the basic mathematical notions underlying the analysis of HHO methods: mesh regularity, functional and discrete inverse inequalities, and polynomial approximation properties in Sobolev spaces.

2.1.1 Mesh regularity

Recall that a mesh \mathcal{T} is composed of polyhedral mesh cells, and $h_{\mathcal{T}}$ denotes the mesh size, i.e., the largest diameter of the cells in \mathcal{T} . For simplicity, we assume that Ω is a polyhedron in \mathbb{R}^d , $d \ge 2$, so that any mesh covers Ω exactly, i.e., there is no error in the geometric representation of the computational domain. We address the case of a domain with a curved boundary in Sect. 3.2.2. We recall that, by assumption, the mesh faces are planar. This property is used to assert that the normal derivative of a *d*-variate polynomial at a cell boundary is a piecewise (d - 1)-variate polynomial.

Since we are interested in a convergence process where the meshes are successively refined, we consider a mesh sequence \mathfrak{T} , that is, a countable family of meshes such that 0 is the unique accumulation point of $\{h_{\mathcal{T}}\}_{\mathcal{T}\in\mathfrak{T}}$. The notion of shape-regularity of a mesh sequence is crucial when performing the convergence analysis of any discretization method, since it is instrumental to derive fundamental results on polynomial approximation in the mesh cells, as well as various discrete inverse and functional inequalities. In the simple case where every mesh $\mathcal{T} \in \mathfrak{T}$ is composed of simplices (without hanging nodes), the notion of regularity goes back to Ciarlet [57]: the mesh sequence is said to be shape-regular if there exists a shape-regularity parameter $\rho > 0$ such that for all $\mathcal{T} \in \mathfrak{T}$ and all $T \in \mathcal{T}$ with diameter h_T , $\rho h_T \leq r_T$, where r_T denotes the inradius of the simplex T. In the more general case of meshes composed of polyhedral cells, the mesh sequence is said to be shape-regular if (i) any mesh $\mathcal{T} \in \mathfrak{T}$ admits a matching simplicial submesh $S_{\mathcal{T}}$ such that any cell (or face) of $S_{\mathcal{T}}$ is a subset of a cell (or at most one face) of \mathcal{T} and (ii) there exists a shape-regularity parameter $\rho > 0$ such that for all $\mathcal{T} \in \mathfrak{T}$ and all $T \in \mathcal{T}$ and all $S \in S_{\mathcal{T}}$ such that $S \subset T$, we have $\rho h_S \leq r_S$ and $\rho h_T \leq h_S$. The idea of considering a simplicial submesh to define the regularity of a polyhedral mesh sequence is rather natural. It was considered, e.g., in [28] and in [76] in the context of discontinuous Galerkin methods. This is also the approach followed in the seminal works on HHO methods [79, 77]. We notice that more general approaches are available, for instance to handle meshes with cells having some very small faces [40, 39].

In what follows, it is implicitly understood that any mesh belongs to a shape-regular mesh sequence, and we do not mention explicitly the mesh sequence. For simplicity, the mesh size is then denoted by h. Moreover, we use the symbol C to denote a generic constant whose value can change at each occurrence as long as it is uniform in the mesh sequence, so that it is, in particular, independent of the mesh size h. The value of C can depend on the domain Ω and the regularity assumptions on the exact solution, the underlying polynomial degree (e.g., the one used in the HHO method), and the shape-regularity parameter ρ of the mesh sequence.

2.1.2 Functional and discrete inverse inequalities

Let *S* be a subset of Ω (typically, *S* is composed of a collection of mesh cells). For any locally integrable function $v: S \to \mathbb{R}$, $\partial^{\alpha} v$ denotes the weak partial derivative of *v* with multi-index $\alpha := (\alpha_1, \ldots, \alpha_d) \in \mathbb{N}^d$ of length $|\alpha| := \alpha_1 + \ldots + \alpha_d$. Let $m \in \mathbb{N}$ and recall the Sobolev space $H^m(S) := \{v \in L^2(S) \mid \partial^{\alpha} v \in L^2(S), \forall \alpha \in \mathbb{N}^d, |\alpha| \le m\}$ equipped with the following norm and seminorm:

$$\|v\|_{H^{m}(S)} := \left(\sum_{|\alpha| \le m} \ell_{S}^{2|\alpha|} \|\partial^{\alpha}v\|_{L^{2}(S)}^{2}\right)^{\frac{1}{2}}, \quad |v|_{H^{m}(S)} := \left(\sum_{|\alpha| = m} \|\partial^{\alpha}v\|_{L^{2}(S)}^{2}\right)^{\frac{1}{2}}, \tag{2.1}$$

where the length scale $\ell_S := \operatorname{diam}(S)$ is introduced to be dimensionally consistent (notice that the norm and seminorm have different scalings). In some cases, we shall also consider Sobolev spaces of fractional order. Let $s = m + \sigma \in (0, +\infty) \setminus \mathbb{N}$ with $m := \lfloor s \rfloor \in \mathbb{N}$ and $\sigma := s - m \in (0, 1)$. We define $H^s(S) := \{v \in$ $H^m(S) \mid |\partial^{\alpha}v|_{H^{\sigma}(S)} < +\infty, \forall \alpha \in \mathbb{N}^d, |\alpha| = m\}$ with the Sobolev–Slobodeckij seminorm

$$|w|_{H^{\sigma}(S)} := \left(\int_{S} \int_{S} \frac{|w(\mathbf{x}) - w(\mathbf{y})|^{2}}{\|\mathbf{x} - \mathbf{y}\|_{\ell^{2}}^{2\sigma + d}} \, \mathrm{d}\mathbf{x} \, \mathrm{d}\mathbf{y} \right)^{\frac{1}{2}}.$$
 (2.2)

We equip $H^{s}(S)$ with the seminorm $|v|_{H^{s}(S)} := \left(\sum_{|\alpha|=m} |\partial^{\alpha}v|_{H^{\sigma}(S)}^{2}\right)^{\frac{1}{2}}$ and the norm $||v||_{H^{s}(\Omega)} := \left(||v||_{H^{m}(S)}^{2} + \ell_{S}^{2s}|v|_{H^{s}(S)}^{2}\right)^{\frac{1}{2}}$.

Let us now state two important functional inequalities valid on every mesh cell $T \in \mathcal{T}$: the Poincaré– Steklov inequality (a.k.a. Poincaré inequality; see [92, Rem. 3.32] for a discussion on the terminology) and the multiplicative trace inequality.

Lemma 2.1 (Poincaré–Steklov inequality). There is C_{PS} such that for all $T \in \mathcal{T}$ and all $v \in H^1(T)$,

$$\|v - \Pi_T^0(v)\|_{L^2(T)} \le C_{PS} h_T \|\nabla v\|_{L^2(T)},$$
(2.3)

where $\Pi^0_T(v)$ is the mean-value of v over T, i.e., the L^2 -orthogonal projection of v onto $\mathbb{P}^0_d(T)$. Moreover, there is C such that for all $s \in (0, 1)$, all $T \in \mathcal{T}$ and all $v \in H^s(T)$,

$$\|v - \Pi_T^0(v)\|_{L^2(T)} \le Ch_T^s |v|_{H^s(T)}.$$
(2.4)

Lemma 2.2 (Multiplicative trace inequality). There is C such that for all $T \in \mathcal{T}$ and all $v \in H^1(T)$,

$$\|v\|_{L^{2}(\partial T)} \leq C\left(h_{T}^{-\frac{1}{2}}\|v\|_{L^{2}(T)} + \|v\|_{L^{2}(T)}^{\frac{1}{2}}\|\nabla v\|_{L^{2}(T)}^{\frac{1}{2}}\right).$$
(2.5)

Moreover, for all $s \in (\frac{1}{2}, 1)$, there is C such that for all $T \in \mathcal{T}$ and all $v \in H^{s}(T)$,

$$\|v\|_{L^{2}(\partial T)} \leq C \left(h_{T}^{-\frac{1}{2}} \|v\|_{L^{2}(T)} + h_{T}^{s-\frac{1}{2}} |v|_{H^{s}(T)} \right).$$

$$(2.6)$$

The constant C is uniform with respect to s as long as s is bounded away from $\frac{1}{2}$.

Remark 2.3 (Literature). If the mesh cell *T* is a convex set, the Poincaré–Steklov inequality (2.3) holds true with constant $C_{PS} = \frac{1}{\pi}$ [132, 13]. In the general case, one decomposes *T* into the subsimplices resulting from the shape-regularity assumption on the mesh. We refer the reader to [145, Sect. 2.3] and [91, Lem. 5.7] for proofs of Poincaré–Steklov inequalities on composite elements and to [91, Lem. 7.1] for the fractional Poincaré–Steklov inequality (2.4). The idea behind the proof of the multiplicative trace inequality (2.5) in a simplex is to lift the trace using the lowest-order Raviart–Thomas polynomial associated with the face in question (see [124, App. B] and [42, Thm. 4.1]). In a polyhedral cell, for each subface composing ∂T , one carves a subsimplex inside *T* having equivalent height (see, e.g., [76, Lem. 1.49]). For the fractional multiplicative trace inequality, one considers a pullback to the reference simplex if *T* is a simplex [91, Lem. 7.2], and one considers a subsimplex as above if *T* is polyhedral.

In contrast to functional inequalities, discrete inverse inequalities are only valid in polynomial spaces, and their proof hinges on norm equivalence in a finite-dimensional space. For this reason, discrete inverse inequalities are proven first on a reference simplex and then a geometric mapping is invoked to pass to a generic mesh simplex. In the case of a polyhedral mesh cell, one exploits its decomposition into a finite number of subsimplices; we refer the reader, e.g., to [76, Lem. 1.44 & 1.46] for more details.

Lemma 2.4 (Discrete inverse inequalities). Let $l \in \mathbb{N}$ be the polynomial degree. There is C such that for all $T \in \mathcal{T}$ and all $q \in \mathbb{P}^{l}_{d}(T)$,

$$\|\nabla q\|_{L^2(T)} \le Ch_T^{-1} \|q\|_{L^2(T)},\tag{2.7}$$

$$\|q\|_{L^{2}(\partial T)} \leq Ch_{T}^{-\frac{1}{2}} \|q\|_{L^{2}(T)}.$$
(2.8)

2.1.3 Polynomial approximation

The last question we need to address is how well it is possible to approximate a given function in some Sobolev space by a polynomial. In the context of HHO methods, it is sufficient to consider the approximation by the L^2 -orthogonal projection.

Lemma 2.5 (Approximation by L^2 -**projection).** Let $l \in \mathbb{N}$ be the polynomial degree. Let Π^l_T be the L^2 -orthogonal projection onto $\mathbb{P}^l_d(T)$. There is C such that for all $r \in [0, l+1]$, all $m \in \{0, \ldots, \lfloor r \rfloor\}$, all $T \in \mathcal{T}$, and all $v \in H^r(T)$,

$$|v - \Pi_T^l(v)|_{H^m(T)} \le Ch_T^{r-m}|v|_{H^r(T)}.$$
(2.9)

Moreover, if $r \in (\frac{1}{2}, l+1]$ and $r \in (\frac{3}{2}, l+1]$, $l \ge 1$, respectively, we have

$$\|v - \Pi_T^l(v)\|_{L^2(\partial T)} \le Ch_T^{r-\frac{1}{2}} |v|_{H^r(T)}, \quad \|\nabla(v - \Pi_T^l(v))\|_{L^2(\partial T)} \le Ch_T^{r-\frac{3}{2}} |v|_{H^r(T)}.$$
(2.10)

Proof. The estimate (2.9) can be proved by standard arguments in a simplicial cell and by using the arguments from the proof of [91, Lem. 5.6] in a polyhedral cell (the proof combines the Poincaré–Steklov inequalities from Lemma 2.1 with a polynomial built using mean-values of the derivatives of v in T). Let us prove the first bound in (2.10). If $r \in [1, l + 1]$, we invoke the multiplicative trace inequality (2.5) which yields

$$\|v - \Pi_T^l(v)\|_{L^2(\partial T)} \le C \left(h_T^{-\frac{1}{2}} \|v - \Pi_T^l(v)\|_{L^2(T)} + h_T^{\frac{1}{2}} \|v - \Pi_T^l(v)\|_{H^1(T)}\right).$$

The first term is bounded using (2.9) with m := 0 and the second term using (2.9) with m := 1 (this is possible since $\lfloor r \rfloor \ge 1$). If instead $r \in (\frac{1}{2}, 1)$, the triangle inequality, the discrete trace inequality (2.8), and the bound $\|\Pi_T^l(v) - \Pi_T^0(v)\|_{L^2(T)} \le 2\|v - \Pi_T^0(v)\|_{L^2(T)}$ imply that

$$\begin{aligned} \|v - \Pi_T^l(v)\|_{L^2(\partial T)} &\leq \|v - \Pi_T^0(v)\|_{L^2(\partial T)} + \|\Pi_T^l(v) - \Pi_T^0(v)\|_{L^2(\partial T)} \\ &\leq \|v - \Pi_T^0(v)\|_{L^2(\partial T)} + Ch_T^{-\frac{1}{2}}\|v - \Pi_T^0(v)\|_{L^2(T)}. \end{aligned}$$

Invoking the fractional multiplicative trace inequality (2.6) to bound the first term on the right-hand side, the bound (2.10) follows from (2.9) with l = m := 0 and $|v - \Pi_T^0(v)|_{H^r(T)} = |v|_{H^r(T)}$. Finally, the proof of the second bound in (2.10) is similar, up to the use of the discrete inverse inequality (2.7) together with (2.8).

2.2 Stability

Recall that for all $T \in \mathcal{T}$, \hat{V}_T^k is equipped with the H^1 -like seminorm $|\hat{v}_T|_{\hat{V}_T^k}^2 := \|\nabla v_T\|_{L^2(T)}^2 + h_T^{-1}\|v_T - v_{\partial T}\|_{L^2(\partial T)}^2$ for all $\hat{v}_T := (v_T, v_{\partial T}) \in \hat{V}_T^k$ (see (1.23)).

Lemma 2.6 (Stability). There are $0 < \alpha \le \omega < +\infty$ such that for all $T \in \mathcal{T}$ and all $\hat{v}_T \in \hat{V}_T^k$,

$$\alpha |\hat{v}_T|_{\hat{V}_T^k}^2 \le a_T(\hat{v}_T, \hat{v}_T) \le \omega |\hat{v}_T|_{\hat{V}_T^k}^2, \tag{2.11}$$

recalling that $a_T(\hat{v}_T, \hat{v}_T) = \|\nabla R_T(\hat{v}_T)\|_{L^2(T)}^2 + h_T^{-1} \|S_{\partial T}(\hat{v}_T)\|_{L^2(\partial T)}^2$.

Proof. Let $\hat{v}_T \in \hat{V}_T^k$ and set $r_T := R_T(\hat{v}_T)$.

(i) Lower bound. Let us first bound $\|\nabla v_T\|_{L^2(T)}$. Taking $q := v_T - \Pi_T^0(v_T)$ in the definition (1.17) of r_T and using the Cauchy–Schwarz inequality leads to

$$\begin{aligned} \|\boldsymbol{\nabla} v_T\|_{\boldsymbol{L}^2(T)}^2 &= (\boldsymbol{\nabla} r_T, \boldsymbol{\nabla} v_T)_{\boldsymbol{L}^2(T)} + (v_T - v_{\partial T}, \boldsymbol{n}_T \cdot \boldsymbol{\nabla} v_T)_{\boldsymbol{L}^2(\partial T)} \\ &\leq \|\boldsymbol{\nabla} r_T\|_{\boldsymbol{L}^2(T)} \|\boldsymbol{\nabla} v_T\|_{\boldsymbol{L}^2(T)} + h_T^{-\frac{1}{2}} \|v_T - v_{\partial T}\|_{\boldsymbol{L}^2(\partial T)} h_T^{\frac{1}{2}} \|\boldsymbol{n}_T \cdot \boldsymbol{\nabla} v_T\|_{\boldsymbol{L}^2(\partial T)}. \end{aligned}$$

Invoking the discrete trace inequality (2.8) to bound $\|\boldsymbol{n}_T \cdot \boldsymbol{\nabla} v_T\|_{L^2(\partial T)}$ gives

$$\|\nabla v_T\|_{L^2(T)} \le C \left(\|\nabla r_T\|_{L^2(T)} + h_T^{-\frac{1}{2}} \|v_T - v_{\partial T}\|_{L^2(\partial T)} \right).$$
(2.12)

Let us now bound $h_T^{-1} || v_T - v_{\partial T} ||_{L^2(\partial T)}$. We have

$$\begin{aligned} \|\Pi_{\partial T}^{k}(((I - \Pi_{T}^{k})r_{T})|_{\partial T})\|_{L^{2}(\partial T)} &\leq \|(I - \Pi_{T}^{k})r_{T}\|_{L^{2}(\partial T)} \\ &\leq Ch_{T}^{-\frac{1}{2}}\|(I - \Pi_{T}^{k})r_{T}\|_{L^{2}(T)} \leq Ch_{T}^{-\frac{1}{2}}\|(I - \Pi_{T}^{0})r_{T}\|_{L^{2}(T)} \leq Ch_{T}^{\frac{1}{2}}\|\boldsymbol{\nabla} r_{T}\|_{L^{2}(T)}, \end{aligned}$$

$$(2.13)$$

owing to the L^2 -stability of $\Pi_{\partial T}^k$, the discrete trace inequality (2.8), and the Poincaré–Steklov inequality (2.3) (recall that the value of *C* can change at each occurrence). Using the definition (1.20) of $S_{\partial T}$ and the fact that $v_{T|\partial T} - v_{\partial T}$ is in $\mathbb{P}_{d-1}^k(\mathcal{F}_T)$, we infer that $v_{T|\partial T} - v_{\partial T} = S_{\partial T}(\hat{v}_T) - \Pi_{\partial T}^k(((I - \Pi_T^k)r_T)_{|\partial T}))$. The triangle inequality and (2.13) imply that

$$h_{T}^{-\frac{1}{2}} \|v_{T} - v_{\partial T}\|_{L^{2}(\partial T)} \leq h_{T}^{-\frac{1}{2}} \|S_{\partial T}(\hat{v}_{T})\|_{L^{2}(\partial T)} + C \|\nabla r_{T}\|_{L^{2}(T)}.$$

Combining this estimate with (2.12) proves the lower bound in (2.11).

(ii) Upper bound. Using the definition (1.17) of r_T with $q := r_T - \prod_T^0 (r_T)$ leads to $\|\nabla r_T\|_{L^2(T)}^2 = (\nabla v_T, \nabla r_T)_{L^2(T)} - (v_T - v_{\partial T}, \mathbf{n}_T \cdot \nabla r_T)_{L^2(\partial T)}$. Invoking the Cauchy–Schwarz inequality and the discrete trace inequality (2.8) gives

 $\|\nabla r_T\|_{L^2(T)} \le \|\nabla v_T\|_{L^2(T)} + Ch_T^{-\frac{1}{2}}\|v_T - v_{\partial T}\|_{L^2(\partial T)}.$

Moreover, the triangle inequality and the bound (2.13) imply that

$$\begin{split} h_T^{-\frac{1}{2}} \|S_{\partial T}(\hat{v}_T)\|_{L^2(\partial T)} &\leq h_T^{-\frac{1}{2}} \|v_T - v_{\partial T}\|_{L^2(\partial T)} + h_T^{-\frac{1}{2}} \|\Pi_{\partial T}^k(((I - \Pi_T^k)r_T)|_{\partial T})\|_{L^2(\partial T)} \\ &\leq h_T^{-\frac{1}{2}} \|v_T - v_{\partial T}\|_{L^2(\partial T)} + C \|\boldsymbol{\nabla} r_T\|_{L^2(T)}. \end{split}$$

Combining the above bounds proves the upper bound in (2.11).

2.3 Consistency

Let us first prove that the stabilization operator leads to optimal approximation properties when combined with the reduction operator \hat{l}_T^k defined in (1.13). Recall that \mathcal{E}_T^{k+1} denotes the elliptic projection operator onto $\mathbb{P}_{\mathcal{A}}^{k+1}(T)$ (see Lemma 1.4).

Lemma 2.7 (Approximation property of $S_{\partial T} \circ \hat{I}_T^k$). There is C such that for all $T \in \mathcal{T}$ and all $v \in H^1(T)$,

$$h_T^{-\frac{1}{2}} \|S_{\partial T}(\hat{l}_T^k(v))\|_{L^2(\partial T)} \le C \|\nabla(v - \mathcal{E}_T^{k+1}(v))\|_{L^2(T)},$$
(2.14)

i.e., we have $h_T^{-\frac{1}{2}} \|S_{\partial T}(\hat{I}_T^k(v))\|_{L^2(\partial T)} \le C \min_{q \in \mathbb{P}_d^{k+1}(T)} \|\nabla(v-q)\|_{L^2(T)}.$

Proof. Let $v \in H^1(T)$ and set $\eta := v - \mathcal{E}_T^{k+1}(v)$. Owing to the definition (1.20) of $S_{\partial T}$, the definition (1.13) of \hat{I}_T^k , and since $R_T \circ \hat{I}_T^k = \mathcal{E}_T^{k+1}$ (see Lemma 1.4), we have

$$\begin{split} S_{\partial T}(\hat{I}_{T}^{k}(v)) &= \Pi_{\partial T}^{k} \left(\Pi_{T}^{k}(v)_{|\partial T} - \Pi_{\partial T}^{k}(v_{|\partial T}) + ((I - \Pi_{T}^{k})\mathcal{E}_{T}^{k+1}(v))_{|\partial T} \right) \\ &= \Pi_{T}^{k}(\eta)_{|\partial T} - \Pi_{\partial T}^{k}(\eta_{|\partial T}), \end{split}$$

since $\Pi_{\partial T}^k(\Pi_T^k(\eta)|_{\partial T}) = \Pi_T^k(\eta)|_{\partial T}$ and $\Pi_{\partial T}^k \circ \Pi_{\partial T}^k = \Pi_{\partial T}^k$. Invoking the triangle inequality, the L^2 -stability of $\Pi_{\partial T}^k$, the discrete trace inequality (2.8), and the L^2 -stability of Π_T^k leads to (recall that the value of *C* can change at each occurrence)

$$\begin{split} \|S_{\partial T}(f_{T}^{k}(v))\|_{L^{2}(\partial T)} &\leq \|\Pi_{T}^{k}(\eta)\|_{L^{2}(\partial T)} + \|\Pi_{\partial T}^{k}(\eta_{|\partial T})\|_{L^{2}(\partial T)} \leq \|\Pi_{T}^{k}(\eta)\|_{L^{2}(\partial T)} + \|\eta\|_{L^{2}(\partial T)} \\ &\leq Ch_{T}^{-\frac{1}{2}}\|\Pi_{T}^{k}(\eta)\|_{L^{2}(T)} + \|\eta\|_{L^{2}(\partial T)} \leq Ch_{T}^{-\frac{1}{2}}\|\eta\|_{L^{2}(T)} + \|\eta\|_{L^{2}(\partial T)} \leq Ch_{T}^{\frac{1}{2}}\|\nabla\eta\|_{L^{2}(T)}, \end{split}$$

where the last bound follows from the multiplicative trace inequality (2.5) and the Poincaré–Steklov inequality (2.3) (since $(\eta, 1)_{L^2(T)} = 0$). This proves the bound (2.14), and the bound using the minimum over $q \in \mathbb{P}_d^{k+1}(T)$ readily follows from the definition of the elliptic projection.

Loosely speaking, the consistency error is measured by inserting the exact solution into the discrete equations and bounding the resulting truncation error. To realize this operation within HHO methods, the idea is to insert $\hat{I}_{h}^{k}(u)$ into the discrete equations, where \hat{I}_{h}^{k} is the global reduction operator defined in (1.14). Notice that $\hat{I}_{h}^{k}(u) \in \hat{V}_{h,0}^{k}$ since $u \in H_{0}^{1}(\Omega)$. With this tool in hand, we define the consistency error $\delta_{h} \in (\hat{V}_{h,0}^{k})'$ as the linear form such that for all $\hat{w}_{h} \in \hat{V}_{h,0}^{k}$,

$$\langle \delta_h, \hat{w}_h \rangle := \ell(w_{\mathcal{T}}) - a_h(\hat{I}_h^k(u), \hat{w}_h). \tag{2.15}$$

Bounding the consistency error then amounts to bounding the dual norm

$$\|\delta_{h}\|_{*} := \sup_{\hat{w}_{h} \in \hat{V}_{h,0}^{k}} \frac{|\langle \delta_{h}, \hat{w}_{h} \rangle|}{\|\hat{w}_{h}\|_{\hat{V}_{h,0}^{k}}},$$
(2.16)

where the norm $\|\cdot\|_{\dot{V}_{h,0}^k}$ is defined in (1.35). It is implicitly understood here and in what follows that the argument is nonzero when evaluating the dual norm by means of the supremum. To avoid distracting technicalities, we henceforth assume that the exact solution satisfies $u \in H^{1+r}(\Omega)$, $r > \frac{1}{2}$. This assumption actually follows from elliptic regularity theory (see, e.g., [71, p. 158]). It implies that ∇u can be localized as a single-valued function at every mesh face (see [92, Rmk. 18.4] and also [93, Sect. 41.5] on how to go

beyond this assumption for heterogeneous diffusion problems). For all $T \in \mathcal{T}$ and all $v \in H^{1+r}(T)$, $r > \frac{1}{2}$, we define the local seminorm

$$|v|_{\sharp,T} := \|\nabla v\|_{L^2(T)} + h_T^{\frac{1}{2}} \|\nabla v\|_{L^2(\partial T)},$$
(2.17)

as well as the global counterpart

$$|v|_{\sharp,\mathcal{T}} := \left(\sum_{T \in \mathcal{T}} |v|_{\sharp,T}^2\right)^{\frac{1}{2}},\tag{2.18}$$

for all $v \in H^{1+r}(\mathcal{T}) := \{v \in L^2(\Omega) \mid v_{|T} \in H^{1+r}(T), \forall T \in \mathcal{T}\}$. Let $\mathcal{E}_{\mathcal{T}}^{k+1} : H^1(\Omega) \to \mathbb{P}_d^{k+1}(\mathcal{T})$ be the global elliptic projection operator such that for all $v \in H^1(\Omega)$,

$$\mathcal{E}_{\mathcal{T}}^{k+1}(v)|_{T} := \mathcal{E}_{T}^{k+1}(v|_{T}), \quad \forall T \in \mathcal{T}.$$
(2.19)

Lemma 2.8 (Bound on consistency error). Assume that the exact solution satisfies $u \in H^{1+r}(\Omega)$, $r > \frac{1}{2}$. There is C such that

$$\|\delta_h\|_* \le C|u - \mathcal{E}_{\mathcal{T}}^{k+1}(u)|_{\sharp,\mathcal{T}}.$$
(2.20)

Proof. Let $\hat{w}_h \in \hat{V}_{h,0}^k$. Integrating by parts in every mesh cell $T \in \mathcal{T}$, recalling that $f = -\Delta u$, and since $\mathbf{n}_T \cdot \nabla u$ is meaningful on every face $F \in \mathcal{F}_T$, we obtain

$$\ell(w_{\mathcal{T}}) = \sum_{T \in \mathcal{T}} (f, w_T)_{L^2(T)} = \sum_{T \in \mathcal{T}} -(\Delta u, w_T)_{L^2(T)}$$
$$= \sum_{T \in \mathcal{T}} \left((\nabla u, \nabla w_T)_{L^2(T)} - (n_T \cdot \nabla u, w_T)_{L^2(\partial T)} \right)$$
$$= \sum_{T \in \mathcal{T}} \left((\nabla u, \nabla w_T)_{L^2(T)} - (n_T \cdot \nabla u, w_T - w_{\partial T})_{L^2(\partial T)} \right)$$

where we used that $\sum_{T \in \mathcal{T}} (\mathbf{n}_T \cdot \nabla u, w_{\partial T})_{L^2(\partial T)} = 0$ since ∇u and $w_{\mathcal{F}}$ are single-valued on the mesh interfaces and $w_{\mathcal{F}}$ vanishes on the boundary faces. Moreover, since $\mathcal{E}_T^{k+1} = R_T \circ \hat{I}_T^k$, using the definition of $R_T(\hat{w}_T)$ (with $q := \mathcal{E}_T^{k+1}(u)$) leads to

$$(\nabla R_T(\hat{I}_T^k(u)), \nabla R_T(\hat{w}_T))_{L^2(T)} = (\nabla \mathcal{E}_T^{k+1}(u), \nabla R_T(\hat{w}_T))_{L^2(T)}$$
$$= (\nabla \mathcal{E}_T^{k+1}(u), \nabla w_T)_{L^2(T)} - (\boldsymbol{n}_T \cdot \nabla \mathcal{E}_T^{k+1}(u), w_T - w_{\partial T})_{L^2(\partial T)}.$$

Let us set $\eta_T := u_{|T} - \mathcal{E}_T^{k+1}(u)$. Using the definition of a_T and since $(\nabla \eta_T, \nabla w_T)_{L^2(T)} = 0$ owing to (1.18), we have $\langle \delta_h, \hat{w}_h \rangle = -\sum_{T \in \mathcal{T}} (\mathfrak{T}_{1,T} + \mathfrak{T}_{2,T})$ with

$$\begin{aligned} \mathfrak{T}_{1,T} &:= (\boldsymbol{n}_T \cdot \boldsymbol{\nabla} \eta_T, w_T - w_{\partial T})_{L^2(\partial T)}, \\ \mathfrak{T}_{2,T} &:= h_T^{-1}(S_{\partial T}(\hat{I}_T^k(u)), S_{\partial T}(\hat{w}_T))_{L^2(\partial T)}. \end{aligned}$$

The Cauchy–Schwarz inequality and the definition of $|\hat{w}_T|_{\hat{V}_T^k}$ imply that

$$|\mathfrak{T}_{1,T}| \leq \|\nabla \eta_T\|_{L^2(\partial T)} \|w_T - w_{\partial T}\|_{L^2(\partial T)} \leq h_T^{\frac{1}{2}} \|\nabla \eta_T\|_{L^2(\partial T)} |\hat{w}_T|_{\hat{V}_T^k}.$$

Moreover, we have

$$|\mathfrak{T}_{2,T}| \le h_T^{-\frac{1}{2}} \|S_{\partial T}(\hat{l}_T^k(u))\|_{L^2(\partial T)} h_T^{-\frac{1}{2}} \|S_{\partial T}(\hat{w}_T)\|_{L^2(\partial T)}.$$

The first factor is bounded in Lemma 2.7, and the second one in Lemma 2.6. This implies that $|\mathfrak{T}_{2,T}| \leq C \|\nabla \eta_T\|_{L^2(T)} |\hat{w}_T|_{\hat{V}_x^k}$. Collecting these bounds and summing over the mesh cells proves (2.20).

2.4 H^1 -error estimate

To allow for a more compact notation, we consider the broken gradient operator $\nabla_{\mathcal{T}}$ and the global reconstruction operator $R_{\mathcal{T}}: \hat{V}_{h,0}^k \to \mathbb{P}_d^{k+1}(\mathcal{T})$ (see (1.30)). For nonnegative real numbers θ, β and a function $\phi \in H^{\beta}(\mathcal{T}) := \{\phi \in L^2(\Omega) \mid \phi|_T \in H^{\beta}(T), \forall T \in \mathcal{T}\}$, we use the shorthand notation

$$|h^{\theta}\phi|_{H^{\beta}(\mathcal{T})} := \left(\sum_{T\in\mathcal{T}} h_T^{2\theta} |\phi|_{H^{\beta}(T)}^2\right)^{\frac{1}{2}}.$$
(2.21)

Let us introduce the discrete error

$$\hat{e}_h := (e_{\mathcal{T}}, e_{\mathcal{F}}) := \hat{u}_h - \hat{I}_h^k(u) \in \hat{V}_{h,0}^k,$$
(2.22)

so that $e_{\mathcal{T}} = u_{\mathcal{T}} - \prod_{\mathcal{T}}^{k}(u)$ and $e_{\mathcal{F}} = u_{\mathcal{F}} - \prod_{\mathcal{F}}^{k}(u_{|\mathcal{F}})$.

Lemma 2.9 (Discrete H^1 -error estimate). Let $u \in H_0^1(\Omega)$ be the exact solution and let $\hat{u}_h \in \hat{V}_{h,0}^k$ be the *HHO* solution solving (1.34). Assume that $u \in H^{1+r}(\Omega)$, $r > \frac{1}{2}$. There is C such that

$$\|\hat{e}_{h}\|_{\hat{V}_{h,0}^{k}} + \|\nabla_{\mathcal{T}}R_{\mathcal{T}}(\hat{e}_{h})\|_{L^{2}(\Omega)} + s_{h}(\hat{e}_{h},\hat{e}_{h})^{\frac{1}{2}} \leq C|u - \mathcal{E}_{\mathcal{T}}^{k+1}(u)|_{\sharp,\mathcal{T}}.$$
(2.23)

Proof. We have $a_h(\hat{e}_h, \hat{e}_h) = \langle \delta_h, \hat{e}_h \rangle$, where δ_h is the consistency error defined in (2.15). Summing the lower bound in Lemma 2.6 over all the mesh cells yields

$$\alpha \|\hat{e}_{h}\|_{\hat{V}_{h,0}^{k}}^{2} \leq a_{h}(\hat{e}_{h},\hat{e}_{h}) = \langle \delta_{h},\hat{e}_{h} \rangle \leq \|\delta_{h}\|_{*} \|\hat{e}_{h}\|_{\hat{V}_{h,0}^{k}}^{2}.$$

Hence, $\|\hat{e}_h\|_{\hat{V}_{h,0}^k} \leq \frac{1}{\alpha} \|\delta_h\|_*$, and Lemma 2.8 yields $\|\hat{e}_h\|_{\hat{V}_{h,0}^k} \leq C |u - \mathcal{E}_{\mathcal{T}}^{k+1}(u)|_{\sharp,\mathcal{T}}$. Finally, (2.23) follows from $a_h(\hat{e}_h, \hat{e}_h) = \|\nabla_{\mathcal{T}} R_{\mathcal{T}}(\hat{e}_h)\|_{L^2(\Omega)}^2 + s_h(\hat{e}_h, \hat{e}_h)$ and the above bounds on $a_h(\hat{e}_h, \hat{e}_h)$, $\|\delta_h\|_*$, and $\|\hat{e}_h\|_{\hat{V}_{h,0}^k}$. \Box

Theorem 2.10 (H^1 -error estimate). Under the assumptions of Lemma 2.9, there is C such that

$$\|\nabla_{\mathcal{T}}(u - R_{\mathcal{T}}(\hat{u}_h))\|_{L^2(\Omega)} + s_h(\hat{u}_h, \hat{u}_h)^{\frac{1}{2}} \le C|u - \mathcal{E}_{\mathcal{T}}^{k+1}(u)|_{\sharp,\mathcal{T}}.$$
(2.24)

Moreover, if $u \in H^{t+1}(\mathcal{T})$ for some $t \in (\frac{1}{2}, k+1]$, we have

$$\|\nabla_{\mathcal{T}}(u - R_{\mathcal{T}}(\hat{u}_h))\|_{L^2(\Omega)} + s_h(\hat{u}_h, \hat{u}_h)^{\frac{1}{2}} \le C|h^t u|_{H^{t+1}(\mathcal{T})}.$$
(2.25)

This estimate is optimal when t = k + 1 and converges at rate $O(h^{k+1})$.

Proof. (i) The estimate (2.24) follows from (2.23) and the triangle inequality. Indeed, since $R_T \circ \hat{I}_h^k = \mathcal{E}_T^{k+1}$, we have

$$\begin{aligned} \|\nabla_{\mathcal{T}}(u - R_{\mathcal{T}}(\hat{u}_h))\|_{L^2(\Omega)} &\leq \|\nabla_{\mathcal{T}}(u - \mathcal{E}_{\mathcal{T}}^{k+1}(u))\|_{L^2(\Omega)} + \|\nabla_{\mathcal{T}}R_{\mathcal{T}}(\hat{e}_h)\|_{L^2(\Omega)} \\ s_h(\hat{u}_h, \hat{u}_h)^{\frac{1}{2}} &\leq s_h(\hat{l}_h^k(u), \hat{l}_h^k(u))^{\frac{1}{2}} + s_h(\hat{e}_h, \hat{e}_h)^{\frac{1}{2}}, \end{aligned}$$

 $\|\nabla_{\mathcal{T}} R_{\mathcal{T}}(\hat{e}_h)\|_{L^2(\Omega)}$ and $s_h(\hat{e}_h, \hat{e}_h)^{\frac{1}{2}}$ are bounded in Lemma 2.9, and $s_h(\hat{I}_h^k(u), \hat{I}_h^k(u))^{\frac{1}{2}}$ is bounded in Lemma 2.7. (ii) The estimate (2.25) results from (2.24) and the approximation properties of the local elliptic projection. Indeed, let us set $\eta := u - \mathcal{E}_{\mathcal{T}}^{k+1}(u)$. Owing to the optimality property of the local elliptic projection in the H^1 -seminorm and to the approximation property (2.9) of Π_T^{k+1} (with l := k + 1, r := 1 + t, m := 1, so that $r \le l + 1$ since $t \le k + 1$), we have for all $T \in \mathcal{T}$,

$$\|\nabla \eta\|_{L^{2}(T)} \leq \|\nabla (u - \Pi_{T}^{k+1}(u))\|_{L^{2}(T)} \leq Ch_{T}^{t} |u|_{H^{t+1}(T)}.$$

Using the same arguments together with the triangle inequality, the approximation property (2.10), and the discrete trace inequality (2.8), we infer that

$$\begin{split} h_T^{\frac{1}{2}} \| \nabla \eta \|_{L^2(\partial T)} &\leq h_T^{\frac{1}{2}} \| \nabla (u - \Pi_T^{k+1}(u)) \|_{L^2(\partial T)} + h_T^{\frac{1}{2}} \| \nabla (\mathcal{E}_T^{k+1}(u) - \Pi_T^{k+1}(u)) \|_{L^2(\partial T)} \\ &\leq C \left(h_T^t | u |_{H^{t+1}(T)} + \| \nabla (\mathcal{E}_T(u) - \Pi_T^{k+1}(u)) \|_{L^2(T)} \right) \\ &\leq C \left(h_T^t | u |_{H^{t+1}(T)} + 2 \| \nabla (u - \Pi_T^{k+1}(u)) \|_{L^2(T)} \right) \leq C h_T^t | u |_{H^{t+1}(T)}. \end{split}$$

We conclude by squaring and summing over the mesh cells.

2.5 Improved L^2 -error estimate

As is classical with elliptic problems, an error estimate with a higher-order convergence rate can be established on the L^2 -norm of the error. To this purpose, one uses that there are a constant C_{ell} and a regularity pickup index $s \in (\frac{1}{2}, 1]$ such that for all $g \in L^2(\Omega)$, the unique function $\zeta_g \in H_0^1(\Omega)$ such that $a(v, \zeta_g) = (v, g)_{L^2(\Omega)}$ for all $v \in H_0^1(\Omega)$ satisfies the regularity estimate

$$\|\zeta_g\|_{H^{1+s}(\Omega)} \le C_{\text{ell}}\ell_{\Omega}^2 \|g\|_{L^2(\Omega)},$$
(2.26)

where the scaling factor $\ell_{\Omega} := \operatorname{diam}(\Omega)$ is introduced to make the constant C_{ell} dimensionless (recall that $\|\cdot\|_{H^{1+s}(\Omega)}$ and $\|\cdot\|_{L^2(\Omega)}$ have the same scaling and that $-\Delta\zeta_g = g$). The elliptic regularity property (2.26) holds true for the Poisson model problem posed in a polyhedron (see [99, Chap. 4], [71, p. 158]).

Lemma 2.11 (Discrete L^2 -error estimate). Let $u \in H_0^1(\Omega)$ be the exact solution and let $\hat{u}_h \in \hat{V}_{h,0}^k$ be the *HHO* solution. Assume that $u \in H^{1+r}(\Omega)$, $r > \frac{1}{2}$. Let $s \in (\frac{1}{2}, 1]$ be the pickup index in the elliptic regularity property. Let $\delta := s$ if k = 0 and $\delta := 0$ if $k \ge 1$. There is C such that

$$\|e_{\mathcal{T}}\|_{L^{2}(\Omega)} \leq C\ell_{\Omega}^{1-s}h^{s}\Big(|u - \mathcal{E}_{\mathcal{T}}^{k+1}(u)|_{\sharp,\mathcal{T}} + \ell_{\Omega}^{\delta}\|h^{1-\delta}(f - \Pi_{\mathcal{T}}^{k}(f))\|_{L^{2}(\Omega)}\Big).$$
(2.27)

Proof. Let $\zeta_e \in H_0^1(\Omega)$ be such that $a(v, \zeta_e) = (v, e_T)_{L^2(\Omega)}$ for all $v \in H_0^1(\Omega)$. Since $-\Delta \zeta_e = e_T$, we have

$$\|e_{\mathcal{T}}\|_{L^{2}(\Omega)}^{2} = -(e_{\mathcal{T}}, \Delta\zeta_{e})_{L^{2}(\Omega)} = \sum_{T \in \mathcal{T}} \left((\nabla e_{T}, \nabla\zeta_{e})_{L^{2}(T)} + (e_{\partial T} - e_{T}, \mathbf{n}_{T} \cdot \nabla\zeta_{e})_{L^{2}(\partial T)} \right),$$

where we used that $\zeta_e \in H^{1+s}(\Omega)$, $s > \frac{1}{2}$, and $e_F = 0$ for all $F \in \mathcal{F}^{\partial}$ to infer that $\sum_{T \in \mathcal{T}} (e_{\partial T}, \mathbf{n}_T \cdot \nabla \zeta_e)_{L^2(\partial T)} = 0$. Let us set $\xi := \zeta_e - \mathcal{E}_{\mathcal{T}}^{k+1}(\zeta_e)$. Adding and subtracting $R_T(\hat{I}_T^k(\zeta_e)) = \mathcal{E}_T^{k+1}(\zeta_e)$ for all $T \in \mathcal{T}$ in the above expression, using the definition of $R_T(\hat{e}_T)$ and since $(\nabla e_T, \nabla \xi)_{L^2(T)} = 0$, we infer that

$$\|e_{\mathcal{T}}\|_{L^{2}(\Omega)}^{2} = \sum_{T \in \mathcal{T}} (e_{\partial T} - e_{T}, \boldsymbol{n}_{T} \cdot \boldsymbol{\nabla} \xi)_{L^{2}(\partial T)} + \mathfrak{T}_{1},$$

with

$$\begin{aligned} \mathfrak{T}_1 &:= \sum_{T \in \mathcal{T}} (\boldsymbol{\nabla} R_T(\hat{e}_T), \boldsymbol{\nabla} R_T(\hat{I}_T^k(\zeta_e)))_{L^2(T)} = -s_h(\hat{e}_h, \hat{I}_h^k(\zeta_e)) + a_h(\hat{e}_h, \hat{I}_h^k(\zeta_e)) \\ &= -s_h(\hat{e}_h, \hat{I}_h^k(\zeta_e)) + (f, \Pi_{\mathcal{T}}^k(\zeta_e))_{L^2(\Omega)} - a_h(\hat{I}_h^k(u), \hat{I}_h^k(\zeta_e)), \end{aligned}$$

where we used the definition of \hat{e}_h and the fact that \hat{u}_h solves the HHO problem. Since $(f, \zeta_e)_{L^2(\Omega)} = (\nabla u, \nabla \zeta_e)_{L^2(\Omega)}$, re-arranging the terms leads to $||e_{\mathcal{T}}||^2_{L^2(\Omega)} = \mathfrak{T}_2 + \mathfrak{T}_3 - \mathfrak{T}_4$ with

$$\begin{split} \mathfrak{T}_{2} &:= \sum_{T \in \mathcal{T}} (e_{\partial T} - e_{T}, \boldsymbol{n}_{T} \cdot \boldsymbol{\nabla} \boldsymbol{\xi})_{L^{2}(\partial T)} - s_{h}(\hat{e}_{h}, \hat{I}_{h}^{k}(\zeta_{e})), \\ \mathfrak{T}_{3} &:= (\boldsymbol{\nabla} u, \boldsymbol{\nabla} \zeta_{e})_{L^{2}(\Omega)} - a_{h}(\hat{I}_{h}^{k}(u), \hat{I}_{h}^{k}(\zeta_{e})), \\ \mathfrak{T}_{4} &:= (f, \zeta_{e} - \Pi_{\mathcal{T}}^{k}(\zeta_{e}))_{L^{2}(\Omega)} = (f - \Pi_{\mathcal{T}}^{k}(f), \zeta_{e} - \Pi_{\mathcal{T}}^{k}(\zeta_{e}))_{L^{2}(\Omega)}. \end{split}$$

It remains to bound these three terms. The Cauchy–Schwarz inequality, Lemma 2.6 (to bound $s_h(\hat{e}_h, \hat{e}_h)^{\frac{1}{2}}$), and Lemma 2.7 (to bound $s_h(\hat{I}_h^k(\zeta_e), \hat{I}_h^k(\zeta_e))^{\frac{1}{2}}$) give

$$|\mathfrak{T}_2| \le C \|\hat{e}_h\|_{\hat{V}_{h,0}^k} |\zeta_e - \mathcal{E}_{\mathcal{T}}^{k+1}(\zeta_e)|_{\sharp,\mathcal{T}}.$$

The approximation property of the elliptic projection gives $|\zeta_e - \mathcal{E}_{\mathcal{T}}^{k+1}(\zeta_e)|_{\sharp,\mathcal{T}} \leq Ch^s |\zeta_e|_{H^{1+s}(\Omega)}$, and $\ell_{\Omega}^{1+s}|\zeta_e|_{H^{1+s}(\Omega)} \leq \|\zeta_e\|_{H^{1+s}(\Omega)} \leq C_{\text{ell}}\ell_{\Omega}^2 \|e_{\mathcal{T}}\|_{L^2(\Omega)}$ by the elliptic regularity property. Using (2.23) to bound $\|\hat{e}_h\|_{\hat{V}_{h,0}^k}^k$, we infer that

$$|\mathfrak{T}_2| \leq C|u - \mathcal{E}_{\mathcal{T}}^{k+1}(u)|_{\sharp,\mathcal{T}}\ell_{\Omega}^{1-s}h^s \|e_{\mathcal{T}}\|_{L^2(\Omega)}.$$

Furthermore, using the definition of a_h , the identity $R_T \circ \hat{I}_h^k = \mathcal{E}_T^{k+1}$, and the orthogonality property of the elliptic projection yields

$$\begin{split} \mathfrak{T}_3 &= (\boldsymbol{\nabla} u, \boldsymbol{\nabla} \zeta_e)_{\boldsymbol{L}^2(\Omega)} - (\boldsymbol{\nabla}_{\mathcal{T}} \mathcal{E}_{\mathcal{T}}^{k+1}(u), \boldsymbol{\nabla}_{\mathcal{T}} \mathcal{E}_{\mathcal{T}}^{k+1}(\zeta_e))_{\boldsymbol{L}^2(\Omega)} - s_h(\hat{l}_h^k(u), \hat{l}_h^k(\zeta_e)) \\ &= (\boldsymbol{\nabla}_{\mathcal{T}}(u - \mathcal{E}_{\mathcal{T}}^{k+1}(u)), \boldsymbol{\nabla}_{\mathcal{T}}(\zeta_e - \mathcal{E}_{\mathcal{T}}^{k+1}(\zeta_e)))_{\boldsymbol{L}^2(\Omega)} - s_h(\hat{l}_h^k(u), \hat{l}_h^k(\zeta_e)). \end{split}$$

Hence, $|\mathfrak{T}_3| \leq C \| \nabla_{\mathcal{T}}(u - \mathcal{E}_{\mathcal{T}}^{k+1}(u)) \|_{L^2(\Omega)} \| \nabla_{\mathcal{T}}(\zeta_e - \mathcal{E}_{\mathcal{T}}^{k+1}(\zeta_e)) \|_{L^2(\Omega)}$ by the Cauchy–Schwarz inequality and Lemma 2.7. Invoking again the approximation property of the elliptic projection and the elliptic regularity property yields

$$|\mathfrak{T}_3| \leq C \| \boldsymbol{\nabla}_{\mathcal{T}}(u - \mathcal{E}_{\mathcal{T}}^{k+1}(u)) \|_{\boldsymbol{L}^2(\Omega)} \ell_{\Omega}^{1-s} h^s \| e_{\mathcal{T}} \|_{L^2(\Omega)}.$$

Finally, we have $\|\zeta_e - \Pi_T^k(\zeta_e)\|_{L^2(T)} \leq Ch_T^{1+\gamma}|\zeta_e|_{H^{1+\gamma}(T)}$ with $\gamma := s - \delta$ (i.e., $\gamma = 0$ if k = 0 and $\gamma = s$ if $k \geq 1$). The Cauchy–Schwarz inequality implies that $|\mathfrak{T}_4| \leq C \|h^{1+\gamma}(f - \Pi_{\mathcal{T}}^k(f))\|_{L^2(\Omega)} |\zeta_e|_{H^{1+\gamma}(\Omega)}$. Invoking the elliptic regularity property yields $|\mathfrak{T}_4| \leq C\ell_{\Omega}^{1-\gamma} \|h^{1+\gamma}(f - \Pi_{\mathcal{T}}^k(f))\|_{L^2(\Omega)} \|e_{\mathcal{T}}\|_{L^2(\Omega)}$, so that

$$|\mathfrak{T}_4| \le C\ell_{\Omega}^{\delta} \|h^{1-\delta}(f - \Pi_{\mathcal{T}}^k(f))\|_{L^2(\Omega)} \ell_{\Omega}^{1-s} h^s \|e_{\mathcal{T}}\|_{L^2(\Omega)}$$

Putting together the bounds on \mathfrak{T}_2 , \mathfrak{T}_3 , and \mathfrak{T}_4 completes the proof.

Theorem 2.12 (L^2 -error estimate). Under the assumptions of Lemma 2.11, there is C such that

$$\|u - R_{\mathcal{T}}(\hat{u}_h)\|_{L^2(\Omega)} \le Ch \|u - \mathcal{E}_{\mathcal{T}}^{k+1}(u)\|_{\sharp,\mathcal{T}} + \|e_{\mathcal{T}}\|_{L^2(\Omega)}.$$
(2.28)

Moreover, if $u \in H^{t+1}(\mathcal{T})$ and $f \in H^{\tau}(\mathcal{T})$ for some $t \in (\frac{1}{2}, k+1]$, we have

$$\|e_{\mathcal{T}}\|_{L^{2}(\Omega)} + \|u - R_{\mathcal{T}}(\hat{u}_{h})\|_{L^{2}(\Omega)} \le C\ell_{\Omega}^{1-s}h^{s}\big(\|h^{t}u\|_{H^{t+1}(\mathcal{T})} + \ell_{\Omega}^{\delta}\|h^{1-\delta+\tau}f|_{H^{\tau}(\mathcal{T})}\big),$$
(2.29)

with $\tau := \max(t - 1 + \delta, 0)$ (recall that $\delta := s$ if k = 0 and $\delta := 0$ if $k \ge 1$). This estimate is optimal when t = k + 1 and s = 1 and converges at rate $O(h^{k+2})$.

Proof. (i) The triangle inequality and the Poincaré–Steklov inequality (2.3) give

$$\begin{aligned} \|u - R_{\mathcal{T}}(\hat{u}_h)\|_{L^2(\Omega)} &\leq \|u - \mathcal{E}_{\mathcal{T}}^{k+1}(u)\|_{L^2(\Omega)} + \|R_{\mathcal{T}}(\hat{u}_h) - \mathcal{E}_{\mathcal{T}}^{k+1}(u)\|_{L^2(\Omega)} \\ &\leq Ch \|\nabla_{\mathcal{T}}(u - \mathcal{E}_{\mathcal{T}}^{k+1}(u))\|_{L^2(\Omega)} + \|R_{\mathcal{T}}(\hat{u}_h) - \mathcal{E}_{\mathcal{T}}^{k+1}(u)\|_{L^2(\Omega)}. \end{aligned}$$

Moreover, we have $\|v\|_{L^2(\Omega)} \leq Ch \|\nabla_{\mathcal{T}}v\|_{L^2(\Omega)} + \|\Pi^0_{\mathcal{T}}(v)\|_{L^2(\Omega)}$ for all $v \in H^1(\mathcal{T})$, owing to the triangle inequality and the Poincaré–Steklov inequality (2.3). Applying this bound to $v := R_{\mathcal{T}}(\hat{u}_h) - \mathcal{E}_{\mathcal{T}}^{k+1}(u) = R_{\mathcal{T}}(\hat{e}_h)$ and using that $\Pi^0_{\mathcal{T}}(v) = \Pi^0_{\mathcal{T}}(u_{\mathcal{T}} - u)$, we infer that

$$\|R_{\mathcal{T}}(\hat{u}_h) - \mathcal{E}_{\mathcal{T}}^{k+1}(u)\|_{L^2(\Omega)} \le Ch \|\nabla_{\mathcal{T}} R_{\mathcal{T}}(\hat{e}_h)\|_{L^2(\Omega)} + \|e_{\mathcal{T}}\|_{L^2(\Omega)},$$

since $\|\Pi^0_{\mathcal{T}}(u_{\mathcal{T}}-u)\|_{L^2(\Omega)} \leq \|\Pi^k_{\mathcal{T}}(u_{\mathcal{T}}-u)\|_{L^2(\Omega)}$ and $\Pi^k_{\mathcal{T}}(u_{\mathcal{T}}-u) = e_{\mathcal{T}}$. Finally, the estimate (2.28) follows by combining the above inequalities, using (2.23) to bound $\|\nabla_{\mathcal{T}}R_{\mathcal{T}}(\hat{e}_h)\|_{L^2(\Omega)}$, and since $\|\nabla_{\mathcal{T}}(u-\mathcal{E}^{k+1}_{\mathcal{T}}(u))\|_{L^2(\Omega)} \leq |u-\mathcal{E}^{k+1}_{\mathcal{T}}(u)|_{\sharp,\mathcal{T}}$. (ii) (2.29) follows from (2.27)-(2.28) and the approximation properties of the elliptic projection and the

(ii) (2.29) follows from (2.27)-(2.28) and the approximation properties of the elliptic projection and the L^2 -orthogonal projection (notice that in all cases, $\tau \in [0, k + 1]$).

Remark 2.13 (Regularity assumption). If $k \ge 1$, the regularity assumption on f in Theorem 2.12 is $f \in H^{t-1}(\mathcal{T})$ which is consistent with the assumption $u \in H^{t+1}(\mathcal{T})$ and the fact that $-\Delta u = f$. If k = 0 and, say, t = 1, the assumptions become $u \in H^2(\mathcal{T})$ and $f \in H^s(\mathcal{T})$, so that some extra regularity on f is required.

Chapter 3

Some variants

The goal of this chapter is to explore some variants of the HHO method devised in Chapter 1 and analyzed in Chapter 2. We first study two variants of the gradient reconstruction operator that will turn useful, for instance, when dealing with nonlinear problems in Chapters 4 and 7. Then, we explore a mixed-order variant of the HHO method that is useful, for instance, to treat domains with a curved boundary. Finally, we bridge the HHO method to the finite element and virtual element viewpoints.

3.1 Variants on gradient reconstruction

In this section, we discuss two variants of the gradient reconstruction operator defined in Sect. 1.3.1. Let $k \ge 0$ be the polynomial degree. Recall that for every mesh cell $T \in \mathcal{T}$, letting $\hat{V}_T^k := \mathbb{P}_d^k(T) \times \mathbb{P}_{d-1}^k(\mathcal{F}_T)$, the local reconstruction operator $R_T : \hat{V}_T^k \to \mathbb{P}_d^{k+1}(T)$ is defined such that for all $\hat{v}_T \in \hat{V}_T^k$,

$$(\nabla R_T(\hat{v}_T), \nabla q)_{L^2(T)} = -(v_T, \Delta q)_{L^2(T)} + (v_{\partial T}, \boldsymbol{n}_T \cdot \nabla q)_{L^2(\partial T)},$$
(3.1)

$$(R_T(\hat{v}_T), 1)_{L^2(T)} = (v_T, 1)_{L^2(T)}, \tag{3.2}$$

where (3.1) holds for all $q \in \mathbb{P}_d^{k+1}(T)^{\perp} := \{q \in \mathbb{P}_d^{k+1}(T) \mid (q, 1)_{L^2(T)} = 0\}$. The gradient is then reconstructed locally as $\nabla R_T(\hat{v}_T) \in \nabla \mathbb{P}_d^{k+1}(T)$.

A first variant is to reconstruct the gradient in the larger space $\mathbb{P}_d^k(T) := \mathbb{P}_d^k(T; \mathbb{R}^d)$. Notice that $\nabla \mathbb{P}_d^{k+1}(T) \subseteq \mathbb{P}_d^k(T)$ for all $k \ge 1$, whereas $\nabla \mathbb{P}_d^1(T) = \mathbb{P}_d^0(T)$. Although it may be surprising at first sight to reconstruct a gradient in a space that is not composed of curl-free fields, this choice is relevant in the context of nonlinear problems, as highlighted in [72] for Leray–Lions problems and in [26, 1] for nonlinear elasticity. Indeed, looking at the consistency proof in Lemma 2.8, one sees that one exploits locally the definition of the reconstructed gradient of the test function, $\nabla R_T(\hat{w}_T)$, acting against the reconstructed gradient of some interpolate of the exact solution, $\nabla R_T(\hat{l}_T^k(u))$. However, in the nonlinear case, $\nabla R_T(\hat{w}_T)$ acts against some nonlinear transformation of $\nabla R_T(\hat{l}_T^k(u))$, and there is no reason that this transformation preserves curl-free fields. For further mathematical insight using the notion of limit-conformity, we refer the reader to [72, Sect. 4.1].

The devising of the gradient reconstruction operator $G_T : \hat{V}_T^k \to \mathbb{P}_d^k(T)$ follows the same principle as the one for R_T : it is based on integration by parts. Here, $G_T(\hat{v}_T) \in \mathbb{P}_d^k(T)$ is defined such that for all $\hat{v}_T \in \hat{V}_T^k$,

$$(\boldsymbol{G}_T(\hat{\boldsymbol{v}}_T), \boldsymbol{q})_{\boldsymbol{L}^2(T)} = -(\boldsymbol{v}_T, \boldsymbol{\nabla} \cdot \boldsymbol{q})_{\boldsymbol{L}^2(T)} + (\boldsymbol{v}_{\partial T}, \boldsymbol{n}_T \cdot \boldsymbol{q})_{\boldsymbol{L}^2(\partial T)}, \quad \forall \boldsymbol{q} \in \boldsymbol{\mathbb{P}}_d^k(T).$$
(3.3)

To compute $G_T(\hat{v}_T)$, it suffices to invert the mass matrix associated with the scalar-valued polynomial space $\mathbb{P}^k_d(T)$ since only the right-hand side changes when computing each Cartesian component of $G_T(\hat{v}_T)$.

Lemma 3.1 (Gradient reconstruction). (i) $\Pi_{\nabla \mathbb{P}_d^{k+1}}(G_T(\hat{v}_T)) = \nabla R_T(\hat{v}_T)$ for all $\hat{v}_T \in \hat{V}_T^k$, where $\Pi_{\nabla \mathbb{P}_d^{k+1}}$ is the L^2 -orthogonal projection onto $\nabla \mathbb{P}_d^{k+1}(T)$. (ii) $G_T(\hat{I}_T^k(v)) = \Pi_T^k(\nabla v)$ for all $v \in H^1(T)$, where Π_T^k is the L^2 -orthogonal projection onto $\mathbb{P}_d^k(T)$.

Proof. (i) Let $\hat{v}_T \in \hat{V}_T^k$. For all $q \in \mathbb{P}_d^{k+1}(T)^{\perp}$, since $\nabla q \in \mathbb{P}_d^k(T)$, (3.3) yields

$$(\boldsymbol{G}_T(\hat{\boldsymbol{v}}_T), \boldsymbol{\nabla} q)_{\boldsymbol{L}^2(T)} = -(\boldsymbol{v}_T, \Delta q)_{\boldsymbol{L}^2(T)} + (\boldsymbol{v}_{\partial T}, \boldsymbol{n}_T \cdot \boldsymbol{\nabla} q)_{\boldsymbol{L}^2(\partial T)} = (\boldsymbol{\nabla} R_T(\hat{\boldsymbol{v}}_T), \boldsymbol{\nabla} q)_{\boldsymbol{L}^2(T)}$$

where the second equality follows from (3.1). Since ∇q is arbitrary in $\nabla \mathbb{P}_d^{k+1}(T)$ and $\nabla R_T(\hat{v}_T) \in \nabla \mathbb{P}_d^{k+1}(T)$, this proves that $\prod_{\nabla \mathbb{P}_d^{k+1}} (G_T(\hat{v}_T)) = \nabla R_T(\hat{v}_T)$.

(ii) Let $v \in H^1(T)$. Since $\hat{l}_T^k(v) = (\Pi_T^k(v), \Pi_{\partial T}^k(v_{|\partial T}))$, (3.3) yields for all $q \in \mathbb{P}_d^k(T)$,

$$(\boldsymbol{G}_T(\hat{l}_T^k(\boldsymbol{v})), \boldsymbol{q})_{\boldsymbol{L}^2(T)} = -(\Pi_T^k(\boldsymbol{v}), \boldsymbol{\nabla} \cdot \boldsymbol{q})_{L^2(T)} + (\Pi_{\partial T}^k(\boldsymbol{v}|_{\partial T}), \boldsymbol{n}_T \cdot \boldsymbol{q})_{L^2(\partial T)}$$
$$= -(\boldsymbol{v}, \boldsymbol{\nabla} \cdot \boldsymbol{q})_{L^2(T)} + (\boldsymbol{v}, \boldsymbol{n}_T \cdot \boldsymbol{q})_{L^2(\partial T)} = (\boldsymbol{\nabla} \boldsymbol{v}, \boldsymbol{q})_{L^2(T)},$$

where we used $\nabla \cdot \boldsymbol{q} \in \mathbb{P}_d^{k-1}(T) \subset \mathbb{P}_d^k(T)$, $\boldsymbol{n}_T \cdot \boldsymbol{q}_{\mid \partial T} \in \mathbb{P}_{d-1}^k(\mathcal{F}_T)$, and integration by parts. Since \boldsymbol{q} is arbitrary in $\mathbb{P}_d^k(T)$, this proves that $\boldsymbol{G}_T(\hat{l}_T^k(v)) = \Pi_T^k(\nabla v)$.

The property (ii) from Lemma 3.1 is the counterpart of the identity $R_T \circ \hat{I}_T^k = \mathcal{E}_T^{k+1}$ (see Lemma 1.4). By inspecting the proofs of Lemma 2.8 and Theorem 2.10, one readily sees that devising the HHO method with the local bilinear form

$$a_T(\hat{v}_T, \hat{w}_T) := (G_T(\hat{v}_T), G_T(\hat{w}_T))_{L^2(T)} + h_T^{-1}(S_{\partial T}(\hat{v}_T), S_{\partial T}(\hat{w}_T))_{L^2(\partial T)},$$
(3.4)

again leads to optimal H^1 - and L^2 -error estimates.

Another interesting variant on simplicial meshes is to reconstruct the gradient in the even larger Raviart– Thomas space $\mathbb{RT}_d^k(T) := \mathbb{P}_d^k(T) \oplus \mathbf{x} \tilde{\mathbb{P}}_d^k(T)$, where $\tilde{\mathbb{P}}_d^k(T)$ is composed of the restriction to T of the homogeneous d-variate polynomials of degree k. Notice that $\mathbb{P}_d^k(T) \subseteq \mathbb{RT}_d^k(T) \subseteq \mathbb{P}_d^{k+1}(T)$. Similarly to (3.3), $G_T^{RT} : \hat{V}_T^k \to \mathbb{RT}_d^k(T)$ is defined such that for all $\hat{v}_T \in \hat{V}_T^k$, $G_T^{RT}(\hat{v}_T) \in \mathbb{RT}_d^k(T)$ satisfies

$$(\boldsymbol{G}_{T}^{\text{RT}}(\hat{v}_{T}), \boldsymbol{q})_{\boldsymbol{L}^{2}(T)} = -(v_{T}, \boldsymbol{\nabla} \cdot \boldsymbol{q})_{L^{2}(T)} + (v_{\partial T}, \boldsymbol{n}_{T} \cdot \boldsymbol{q})_{L^{2}(\partial T)}, \quad \forall \boldsymbol{q} \in \mathbb{RT}_{d}^{k}(T).$$
(3.5)

In practice, $G_T^{\text{RT}}(\hat{v}_T)$ is computed by inverting the mass matrix associated with the space $\mathbb{RT}_d^k(T)$ (it is not possible here to compute the Cartesian components of $G_T^{\text{RT}}(\hat{v}_T)$ separately). Following the seminal idea from [110] in the context of penalty-free discontinuous Galerkin methods, the motivation for reconstructing a gradient using Raviart–Thomas polynomials is that it allows one to discard the stabilization operator in the HHO method on simplicial meshes [75, 1]. Recall the H^1 -like seminorm such that $|\hat{v}_T|_{\hat{V}_{T}}^2 :=$

$$\|\boldsymbol{\nabla} v_T\|_{\boldsymbol{L}^2(T)}^2 + h_T^{-1} \|v_T - v_{\partial T}\|_{\boldsymbol{L}^2(\partial T)}^2 \text{ for all } \hat{v}_T \in \hat{V}_T^k.$$

Lemma 3.2 (Raviart–Thomas gradient reconstruction). (i) $\Pi_T^k(G_T^{RT}(\hat{v}_T)) = G_T(\hat{v}_T)$ for all $\hat{v}_T \in \hat{V}_T^k$. (ii) $G_T^{RT}(\hat{I}_T^k(v)) = \Pi_T^k(\nabla v)$ for all $v \in H^1(T)$. (iii) Assuming that the mesh belongs to a shape-regular sequence of simplicial meshes, there is C > 0 such that $\|G_T^{RT}(\hat{v}_T)\|_{L^2(T)} \ge C|\hat{v}_T|_{\hat{V}_T^k}$ for all $T \in \mathcal{T}$ and all $\hat{v}_T \in \hat{V}_T^k$.

Proof. (i) follows from $\mathbf{P}_d^k(T) \subset \mathbf{RT}_d^k(T)$, and (ii) is proved by proceeding as in the proof of Lemma 3.1 and observing that $\nabla \cdot \boldsymbol{q} \in \mathbb{P}_d^k(T)$ and $\boldsymbol{n}_T \cdot \boldsymbol{q}_{|\partial T} \in \mathbb{P}_{d-1}^k(\mathcal{F}_T)$ for all $\boldsymbol{q} \in \mathbf{RT}_d^k(T)$ (even if T is not a simplex). Finally, on a simplex, using classical properties of Raviart–Thomas polynomials (see, e.g., [17, 92]), one can show that for all $\hat{v}_T \in \hat{V}_T^k$, there is $\boldsymbol{q}_v \in \mathbf{RT}_d^k(T)$ such that

$$\Pi_{\partial T}^k(\boldsymbol{n}_T \cdot \boldsymbol{q}_{\nu \mid \partial T}) = h_T^{-1}(\nu_{\partial T} - \nu_T|_{\partial T}), \quad \Pi_T^{k-1}(\boldsymbol{q}_{\nu}) = \boldsymbol{\nabla}\nu_T, \quad \|\boldsymbol{q}_{\nu}\|_{\boldsymbol{L}^2(T)} \le C |\hat{\nu}_T|_{\hat{V}_T^k}.$$

Using the test function q_v in (3.5) and integrating by parts gives

$$(\boldsymbol{G}_{T}^{\text{RT}}(\hat{v}_{T}), \boldsymbol{q}_{v})_{\boldsymbol{L}^{2}(T)} = -(v_{T}, \boldsymbol{\nabla} \cdot \boldsymbol{q}_{v})_{\boldsymbol{L}^{2}(T)} + (v_{\partial T}, \boldsymbol{n}_{T} \cdot \boldsymbol{q}_{v})_{\boldsymbol{L}^{2}(\partial T)}$$
$$= (\boldsymbol{\nabla} v_{T}, \boldsymbol{q}_{v})_{\boldsymbol{L}^{2}(T)} - (v_{T} - v_{\partial T}, \boldsymbol{n}_{T} \cdot \boldsymbol{q}_{v})_{\boldsymbol{L}^{2}(\partial T)}$$
$$= \|\boldsymbol{\nabla} v_{T}\|_{\boldsymbol{L}^{2}(T)}^{2} + h_{T}^{-1}\|v_{T} - v_{\partial T}\|_{\boldsymbol{L}^{2}(\partial T)}^{2} = |\hat{v}_{T}|_{\hat{v}_{T}}^{2},$$

since $\nabla v_T \in \mathbb{P}_d^{k-1}(T)$ and $v_{T|\partial T} - v_{\partial T} \in \mathbb{P}_{d-1}^k(\mathcal{F}_T)$. The Cauchy–Schwarz inequality and the above bound on $\|\boldsymbol{q}_v\|_{\boldsymbol{L}^2(T)}$ finally imply that

$$\|\hat{v}_{T}\|_{\hat{V}_{T}^{k}}^{2} = (\boldsymbol{G}_{T}^{\text{RT}}(\hat{v}_{T}), \boldsymbol{q}_{\nu})_{\boldsymbol{L}^{2}(T)} \leq \|\boldsymbol{G}_{T}^{\text{RT}}(\hat{v}_{T})\|_{\boldsymbol{L}^{2}(T)} \|\boldsymbol{q}_{\nu}\|_{\boldsymbol{L}^{2}(T)} \leq C \|\boldsymbol{G}_{T}^{\text{RT}}(\hat{v}_{T})\|_{\boldsymbol{L}^{2}(T)} |\hat{v}_{T}|_{\hat{V}_{T}^{k}}^{k},$$

which proves the assertion (iii).

The property (iii) from Lemma 3.2 is the cornerstone ensuring the stability of the HHO method on simplicial meshes using the unstabilized bilinear form

$$a_T(\hat{v}_T, \hat{w}_T) := (\boldsymbol{G}_T^{\text{RT}}(\hat{v}_T), \boldsymbol{G}_T^{\text{RT}}(\hat{w}_T))_{\boldsymbol{L}^2(T)},$$
(3.6)

and the property (ii) is key to deliver optimal error estimates. Notice that the property (ii) fails if the gradient is reconstructed locally in the even larger space $\mathbb{P}_{d}^{k+1}(T)$ since the normal component on ∂T of polynomials in this space does not necessarily belong to $\mathbb{P}_{d-1}^{k}(\mathcal{F}_{T})$. Notice also that the property (iii) can be achieved on polyhedral meshes by considering Raviart–Thomas polynomials on the simplicial submesh of each mesh cell (see [75]). Another possibility pursued in the context of weak Galerkin methods is to reconstruct the gradient in $\mathbb{P}_{d}^{k+n-1}(T)$ where *n* is the number of faces of *T* [154]; however, the energy-error estimate only decays as $O(h^k)$.

3.2 Mixed-order variant and application to curved boundaries

In this section, we briefly discuss the possibility of considering cell and face unknowns that are polynomials of different degrees. As an example of application, we show how a mixed-order variant of the HHO method lends itself to the approximation of problems posed on a domain with a curved boundary.

3.2.1 Mixed-order variant with higher cell degree

Let $k \ge 0$ be the polynomial degree for the face unknowns. The degree of the cell unknowns is now set to k' := k + 1, leading to a mixed-order HHO method (a mixed-order variant with lower cell degree is briefly addressed below). The mixed-order HHO space is then defined as follows:

$$\hat{V}_{h}^{k+} := V_{\mathcal{T}}^{k'} \times V_{\mathcal{F}}^{k}, \qquad V_{\mathcal{T}}^{k'} := \sum_{T \in \mathcal{T}} \mathbb{P}_{d}^{k'}(T), \qquad V_{\mathcal{F}}^{k} := \sum_{F \in \mathcal{F}} \mathbb{P}_{d-1}^{k}(F), \tag{3.7}$$

and the local components of a generic member $\hat{v}_h \in \hat{V}_h^{k+}$ associated with a mesh cell $T \in \mathcal{T}$ and its faces are denoted by $\hat{v}_T := (v_T, v_{\partial T}) \in \hat{V}_T^{k+} := \mathbb{P}_d^{k'}(T) \times \mathbb{P}_{d-1}^k(\mathcal{F}_T)$ with $\mathbb{P}_{d-1}^k(\mathcal{F}_T) := \bigotimes_{F \in \mathcal{F}_T} \mathbb{P}_{d-1}^k(F)$. The HHO reduction operators $\hat{I}_T^{k+} : H^1(T) \to \hat{V}_T^{k+}$ and $\hat{I}_h^{k+} : H^1(\Omega) \to \hat{V}_h^{k+}$ are defined such that

$$\hat{I}_{T}^{k+}(v) := (\Pi_{T}^{k'}(v), \Pi_{\partial T}^{k}(v_{|\partial T})), \qquad \hat{I}_{h}^{k+}(v) := (\Pi_{\mathcal{T}}^{k'}(v), \Pi_{\mathcal{F}}^{k}(v_{|\mathcal{F}})).$$
(3.8)

The local reconstruction operator $R_T^+: \hat{V}_T^{k+} \to \mathbb{P}_d^{k+1}(T)$ is defined exactly as in (1.15)-(1.16), and one readily verifies that the identity from Lemma 1.4 can be extended to the mixed-order case, i.e., we have $\mathcal{E}_T^{k+1} = R_T^+ \circ \hat{I}_T^{k+}$ on $H^1(T)$.

The main difference between the equal-order and mixed-order versions of the HHO method lies in the stabilization operator. Indeed, its expression is simpler in the mixed-order case and reads for all $T \in \mathcal{T}$ (compare with (1.20)),

$$S^{+}_{\partial T}(\hat{v}_{T}) := \Pi^{k}_{\partial T}(v_{T|\partial T} - v_{\partial T}) = \Pi^{k}_{\partial T}(v_{T|\partial T}) - v_{\partial T}.$$
(3.9)

The local bilinear form $a_T^+: \hat{V}_T^{k+} \times \hat{V}_T^{k+} \to \mathbb{R}$ is defined as

$$a_{T}^{+}(\hat{v}_{T}, \hat{w}_{T}) := (\nabla R_{T}^{+}(\hat{v}_{T}), \nabla R_{T}^{+}(\hat{w}_{T}))_{L^{2}(T)} + h_{T}^{-1}(S_{\partial T}^{+}(\hat{v}_{T}), S_{\partial T}^{+}(\hat{w}_{T}))_{L^{2}(\partial T)},$$
(3.10)

and the global bilinear form $a_h^+: \hat{V}_h^{k+} \times \hat{V}_h^{k+} \to \mathbb{R}$ is still assembled by summing the local contributions cellwise. The discrete problem takes a similar form to (1.34):

$$\begin{cases} \text{Find } \hat{u}_h \in \hat{V}_{h,0}^{k+} \coloneqq V_{\mathcal{T}}^{k'} \times V_{\mathcal{F},0}^k \text{ such that} \\ a_h^+(\hat{u}_h, \hat{w}_h) \equiv \ell(w_{\mathcal{T}}), \quad \forall \hat{w}_h \in \hat{V}_{h,0}^{k+}. \end{cases}$$
(3.11)

The cell unknowns can be eliminated locally by static condensation (see Sect. 1.4.2), and by proceeding as in Sect. 1.5.1, one can recover equilibrated fluxes. Recalling Sect. 1.5.2, we observe that the HDG rewriting of the above mixed-order HHO method has been considered by Lehrenfeld and Schöberl [115, 116] (see also [131]) and is often called HDG+ method.

The analysis of the mixed-order HHO method is quite similar to that of the equal-order version, and we only outline the few changes in the analysis.

Lemma 3.3 (Stability). Let $|\cdot|_{\hat{V}_T^{k+}}$ denote the extension to \hat{V}_T^{k+} of the H^1 -like seminorm defined in (1.23). There are $0 < \alpha \le \omega < +\infty$ such that for all $T \in \mathcal{T}$ and all $\hat{v}_T \in \hat{V}_T^{k+}$,

$$\alpha |\hat{v}_T|^2_{\hat{V}_T^{k+}} \le a_T^+(\hat{v}_T, \hat{v}_T) \le \omega |\hat{v}_T|^2_{\hat{V}_T^{k+}}.$$
(3.12)

Proof. Only a few adaptations are needed from the proof of Lemma 2.6. For the lower bound, setting $r_T := R_T^+(\hat{v}_T)$, a slightly sharper version of (2.12) is

$$\|\nabla v_T\|_{L^2(T)} \le C \left(\|\nabla r_T\|_{L^2(T)} + h_T^{-\frac{1}{2}} \|\Pi_{\partial T}^k(v_T|_{\partial T}) - v_{\partial T}\|_{L^2(\partial T)} \right) \le C a_T^+(\hat{v}_T, \hat{v}_T)^{\frac{1}{2}}.$$

(Recall that the value of *C* can change at each occurrence.) Moreover, the triangle inequality, the L^2 -optimality of $\Pi^k_{\partial T}$, the discrete trace inequality (2.8), and the Poincaré–Steklov inequality (2.3) imply that

$$\begin{split} h_{T}^{-\frac{1}{2}} \| v_{T} - v_{\partial T} \|_{L^{2}(\partial T)} &\leq h_{T}^{-\frac{1}{2}} \| v_{T} - \Pi_{\partial T}^{k} (v_{T}|_{\partial T}) \|_{L^{2}(\partial T)} + h_{T}^{-\frac{1}{2}} \| S_{\partial T}^{+}(\hat{v}_{T}) \|_{L^{2}(\partial T)} \\ &\leq h_{T}^{-\frac{1}{2}} \| v_{T}' - \Pi_{\partial T}^{k} (v_{T}'|_{\partial T}) \|_{L^{2}(\partial T)} + h_{T}^{-\frac{1}{2}} \| S_{\partial T}^{+}(\hat{v}_{T}) \|_{L^{2}(\partial T)} \\ &\leq h_{T}^{-\frac{1}{2}} \| v_{T}' \|_{L^{2}(\partial T)} + h_{T}^{-\frac{1}{2}} \| S_{\partial T}^{+}(\hat{v}_{T}) \|_{L^{2}(\partial T)} \\ &\leq C \| \nabla v_{T} \|_{L^{2}(T)} + h_{T}^{-\frac{1}{2}} \| S_{\partial T}^{+}(\hat{v}_{T}) \|_{L^{2}(\partial T)}, \end{split}$$

where $v'_T := v_T - \Pi^0_T(v_T)$. Combining these estimates proves the lower bound in (3.12). The proof of the upper bound is similar to the one of Step (ii) in Lemma 2.6, i.e., it combines the bounds $\|\nabla r_T\|_{L^2(T)} \le \|\nabla v_T\|_{L^2(T)} + Ch_T^{-\frac{1}{2}}\|v_T - v_{\partial T}\|_{L^2(\partial T)}$ and $h_T^{-\frac{1}{2}}\|S^+_{\partial T}(\hat{v}_T)\|_{L^2(\partial T)} \le C\|\nabla v_T\|_{L^2(T)} + h_T^{-\frac{1}{2}}\|v_T - v_{\partial T}\|_{L^2(\partial T)}$. \Box

Lemma 3.4 (Consistency). There is C such that for all $T \in \mathcal{T}$ and all $v \in H^1(T)$,

$$h_T^{-\frac{1}{2}} \|S_{\partial T}^+(\hat{I}_T^{k+}(v))\|_{L^2(\partial T)} \le C \|\nabla(v - \Pi_T^{k+1}(v))\|_{L^2(T)}.$$
(3.13)

Moreover, defining the consistency error as $\langle \delta_h^+, \hat{w}_h \rangle := \ell(w_T) - a_h(\hat{I}_h^{k+}(u), \hat{w}_h)$ for all $\hat{w}_h \in \hat{V}_{h,0}^{k+}$, with the dual norm $\|\delta_h^+\|_* := \sup_{\hat{w}_h \in \hat{V}_{h,0}^{k+}} \frac{|\langle \delta_h^+, \hat{w}_h \rangle|}{\|\hat{w}_h\|_{\hat{V}_{h,0}^{k+}}}$ and the norm $\|\hat{w}_h\|_{\hat{V}_{h,0}^{k+}} := (\sum_{T \in \mathcal{T}} |\hat{w}_T|_{\hat{V}_T^{k+}}^2)^{\frac{1}{2}}$, letting the seminorm $|\cdot|_{\sharp,\mathcal{T}}$ be defined as in (2.17)-(2.18), and assuming that the exact solution satisfies $u \in H^{1+r}(\Omega)$, $r > \frac{1}{2}$, we have

$$\|\delta_{h}^{+}\|_{*} \leq C(|u - \mathcal{E}_{\mathcal{T}}^{k+1}(u)|_{\sharp,\mathcal{T}} + \|\nabla_{\mathcal{T}}(u - \Pi_{\mathcal{T}}^{k+1}(u))\|_{L^{2}(\Omega)}).$$
(3.14)

Proof. By definition, we have $S_{\partial T}^+(\hat{I}_T^{k+}(v)) = \prod_{\partial T}^k(\prod_T^{k+1}(v)_{|\partial T}) - \prod_{\partial T}^k(v_{|\partial T}) = \prod_{\partial T}^k((\prod_T^{k+1}(v)-v)_{|\partial T})$. Using the L^2 -stability of $\prod_{\partial T}^k$, the multiplicative trace inequality (2.5), and the Poincaré–Steklov inequality (2.3), we infer that

$$\begin{split} h_T^{-\frac{1}{2}} \| S_{\partial T}^+(\hat{I}_T^{k+}(v)) \|_{L^2(\partial T)} &= h_T^{-\frac{1}{2}} \| \Pi_{\partial T}^k((\Pi_T^{k+1}(v) - v)_{|\partial T}) \|_{L^2(\partial T)} \\ &\leq h_T^{-\frac{1}{2}} \| \Pi_T^{k+1}(v) - v \|_{L^2(\partial T)} \leq C \| \nabla (v - \Pi_T^{k+1}(v)) \|_{L^2(T)} \end{split}$$

This proves (3.13). Finally, the proof of (3.14) is identical to that of Lemma 2.8 except that we now invoke (3.13) instead of Lemma 2.7. \Box

Using the above stability and consistency results and reasoning as in the proofs of Lemmas 2.9 and 2.11 and of Theorems 2.10 and 2.12 leads to optimally converging H^1 - and L^2 -error estimates. The statements and proofs are omitted for brevity (the L^2 -error estimate does not require a further regularity assumption on f when k = 0 if k' = k + 1).

Remark 3.5 (Mixed-order variant with lower cell degree). As observed in [62], if the face polynomial degree satisfies $k \ge 1$, the cell polynomial degree can also be set to k' := k - 1. One advantage is that there are less cell unknowns to eliminate locally by static condensation. However, the stabilization operator must include a correction depending on the local reconstruction operator as in (1.20) (as in the equal-order case). The stability, consistency, and convergence analysis presented in Chapter 2 can be adapted to the mixed-order HHO method with k' = k - 1 as well. The only salient difference is that the improved L^2 -norm error estimate requires $k \ge 2$ (this fact was not stated in [62]). Interestingly, as shown in [62], the mixed-order HHO method with k' = k - 1 can be bridged to the nonconforming virtual element method introduced in [119] and analyzed in [10].

3.2.2 Domains with a curved boundary

The main idea to treat domains with a curved boundary is to consider the mixed-order HHO method with a higher cell degree and to avoid placing unknowns on the boundary faces. Instead, all the terms involving the boundary are evaluated locally by means of the trace of the corresponding cell unknown. Moreover, the boundary condition is enforced weakly by means of a consistent penalty technique inspired by the seminal work of Nitsche [128]. One novelty is that here the consistency term is directly incorporated into the reconstruction operator, thereby avoiding the need for a penalty parameter that has to be large enough. The main ideas behind the HHO method presented in this section were introduced in [35, 36] with a different reconstruction operator and later simplified in [31], where the presentation dealt with the more general case of an elliptic interface problem.

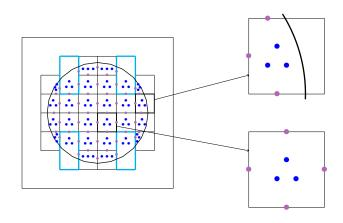


Figure 3.1: Circular domain embedded into a square domain that is meshed by a quadrangular mesh; HHO unknowns associated with the interior and the boundary cells are shown for k = 0; four agglomerated cells have been created

to avoid bad cuts.

One way to mesh a domain Ω with a curved boundary consists in embedding it into a larger polyhedral domain Ω' and considering a shape-regular sequence of meshes of Ω' . Notice that these meshes are built without bothering about the location of $\partial\Omega$ inside Ω' . Then, from every mesh \mathcal{T}' of Ω' , one generates a mesh \mathcal{T} of Ω by dropping the cells in \mathcal{T}' outside Ω , keeping those inside Ω (called the interior cells), and keeping only the part inside Ω of those cells that are cut by the boundary $\partial\Omega$ (producing the so-called boundary cells). With this process, the cells composing \mathcal{T} cover Ω exactly, the interior cells have planar faces, whereas the boundary cells have one curved face lying on $\partial\Omega$ and planar faces lying inside Ω ; see Figure 3.1.

Some adjustments are still necessary to ensure that the basic analysis tools outlined in Sect. 2.1 are available on the mesh \mathcal{T} that has been constructed this way. The difficulty lies in the fact that the original mesh \mathcal{T}' was deployed without taking into account the position of the boundary $\partial\Omega$ which can therefore cut the cells in an arbitrary way. In particular, some boundary cells of \mathcal{T} can be very small, very flat or have an irregular shape. One possible remedy inspired from the work [109] on discontinuous Galerkin methods is to use a local cell-agglomeration procedure for badly cut cells. This procedure essentially ensures that each mesh cell, possibly after local agglomeration, contains a ball with diameter equivalent to its own diameter. It is shown in [35, Lem. 6.4], [31, Sect. 4.3] that this is indeed possible if the mesh is fine enough, and [35, Lem. 3.4], [31, Lem. 3.4] establish that the discrete inverse inequalities (2.7) and (2.8) then hold true, together with a Poincaré–Steklov inequality on discrete functions. Moreover, it is shown in [35, Lem. 6.1] that if the mesh size is small enough with respect to the curvature of the boundary, every boundary cell $T \in \mathcal{T}$ can be embedded into a ball T^{\dagger} with equivalent diameter such that the following multiplicative trace inequality holds true: There is *C* such that for all $T \in \mathcal{T}$ and all $v \in H^1(T^{\dagger})$ (setting $T^{\dagger} := T$ for interior cells),

$$\|v\|_{L^{2}(\partial T)} \leq C \left(h_{T}^{-\frac{1}{2}} \|v\|_{L^{2}(T^{\dagger})} + \|v\|_{L^{2}(T^{\dagger})}^{\frac{1}{2}} \|\nabla v\|_{L^{2}(T^{\dagger})}^{\frac{1}{2}} \right).$$
(3.15)

Notice that part of the ball T^{\dagger} may lie outside Ω . Assuming that the exact solution is in $H^{t+1}(\Omega)$ with $t \in [1, k + 1]$, polynomial approximation is realized by considering the L^2 -orthogonal projection on T^{\dagger} composed with the stable Calderón–Stein extension operator $E : H^{t+1}(\Omega) \to H^{t+1}(\mathbb{R}^d)$. Thus we set

$$J_T^{k+1}(v) := \left(\prod_{T^{\dagger}}^{k+1} (E(v)_{|T^{\dagger}}) \right)_{|T} \in \mathbb{P}_d^{k+1}(T),$$
(3.16)

for all $T \in \mathcal{T}$ and all $v \in H^{t+1}(\Omega)$. Notice that $J_T^{k+1}(v) = \prod_T^{k+1}(v)$ if *T* is an interior cell. Reasoning as in [35, Lem. 5.6] (i.e., using the approximation properties of $\prod_{T^{\dagger}}^{k+1}$ and the multiplicative trace inequality (3.15)), one can show that there is *C* such that for all $T \in \mathcal{T}$ and all $v \in H^{t+1}(\Omega)$, setting $\eta := v - J_T^{k+1}(v)$,

$$\|\eta\|_{L^{2}(T)} + h_{T}^{\frac{1}{2}} \|\eta\|_{L^{2}(\partial T)} + h_{T} \|\nabla\eta\|_{L^{2}(T)} + h_{T}^{\frac{3}{2}} \|\nabla\eta\|_{L^{2}(\partial T)} \le Ch_{T}^{t+1} |E(v)|_{H^{t+1}(T^{\dagger})}.$$
(3.17)

With these tools in hand, we can devise the mixed-order HHO method for domains with curved boundary. For all $T \in \mathcal{T}$, we consider the partition $\partial T = \partial T^{\circ} \cup \partial T^{\partial}$ with $\partial T^{\circ} := \partial T \cap \Omega$, $\partial T^{\partial} := \partial T \cap \partial \Omega$, and the partition $\mathcal{F}_T = \mathcal{F}_T^{\circ} \cup \mathcal{F}_T^{\partial}$ with $\mathcal{F}_T^{\circ} := \mathcal{F}_T \cap \mathcal{F}^{\circ}$, $\mathcal{F}_T^{\partial} := \mathcal{F}_T \cap \mathcal{F}^{\partial}$ (the sets \mathcal{F}° , \mathcal{F}^{∂} refer to the faces of \mathcal{T} and recall that $T \subset \Omega$). Referring to Figure 3.1, the mixed-order HHO space is redefined as follows (we keep the same notation for simplicity):

$$\hat{V}_{h}^{k+} := V_{\mathcal{T}}^{k'} \times V_{\mathcal{F}^{\circ}}^{k}, \qquad V_{\mathcal{T}}^{k'} := \sum_{T \in \mathcal{T}} \mathbb{P}_{d}^{k'}(T), \qquad V_{\mathcal{F}}^{k} := \sum_{F \in \mathcal{F}^{\circ}} \mathbb{P}_{d-1}^{k}(F), \tag{3.18}$$

i.e., \mathcal{F}° is now used in place of \mathcal{F} (no unknowns are attached to the mesh boundary faces in \mathcal{F}^{∂}). The local components of $\hat{v}_h \in \hat{V}_h^{k+}$ associated with a mesh cell $T \in \mathcal{T}$ and its interior faces are denoted by $\hat{v}_T := (v_T, v_{\partial T}) \in \hat{V}_T^{k+} := \mathbb{P}_d^{k'}(T) \times \mathbb{P}_{d-1}^k(\mathcal{F}_T^{\circ})$ with $\mathbb{P}_{d-1}^k(\mathcal{F}_T^{\circ}) := \bigotimes_{F \in \mathcal{F}_T^{\circ}} \mathbb{P}_{d-1}^k(F)$. Adapting (1.15), the reconstruction operator $R_T^+ : \hat{V}_T^{k+} \to \mathbb{P}_d^{k+1}(T)$ is such that for all $\hat{v}_T \in \hat{V}_T^{k+}$,

$$(\boldsymbol{\nabla} R_T^+(\hat{v}_T), \boldsymbol{\nabla} q)_{\boldsymbol{L}^2(T)} = -(v_T, \Delta q)_{\boldsymbol{L}^2(T)} + (v_{\partial T}, \boldsymbol{n}_T \cdot \boldsymbol{\nabla} q)_{\boldsymbol{L}^2(\partial T^\circ)},$$
(3.19)

$$(R_T^+(\hat{\nu}_T), 1)_{L^2(T)} = (\nu_T, 1)_{L^2(T)}, \tag{3.20}$$

where (3.19) holds for all $q \in \mathbb{P}_d^{k+1}(T)^{\perp}$. Notice that (3.19) is equivalent to

$$(\nabla R_T^+(\hat{v}_T), \nabla q)_{L^2(T)} = (\nabla v_T, \nabla q)_{L^2(T)} - (v_T - v_{\partial T}, \mathbf{n}_T \cdot \nabla q)_{L^2(\partial T^\circ)} - (v_T, \mathbf{n}_T \cdot \nabla q)_{L^2(\partial T^\partial)}.$$
(3.21)

Furthermore, the stabilization operator $S^+_{\partial T^\circ}: \hat{V}^{k+}_T \to \mathbb{P}^k_{d-1}(\mathcal{F}^\circ_T)$ is such that

$$S^{+}_{\partial T^{\circ}}(\hat{v}_{T}) := \Pi^{k}_{\partial T^{\circ}}(v_{T|\partial T^{\circ}} - v_{\partial T}) = \Pi^{k}_{\partial T^{\circ}}(v_{T|\partial T^{\circ}}) - v_{\partial T}.$$
(3.22)

The local bilinear form $a_T^+: \hat{V}_T^{k+} \times \hat{V}_T^{k+} \to \mathbb{R}$ is defined as

$$a_{T}^{+}(\hat{v}_{T}, \hat{w}_{T}) := (\nabla R_{T}^{+}(\hat{v}_{T}), \nabla R_{T}^{+}(\hat{w}_{T}))_{L^{2}(T)} + h_{T}^{-1}(S_{\partial T^{\circ}}^{+}(\hat{v}_{T}), S_{\partial T^{\circ}}^{+}(\hat{w}_{T}))_{L^{2}(\partial T^{\circ})} + h_{T}^{-1}(v_{T}, w_{T})_{L^{2}(\partial T^{\partial})},$$
(3.23)

where the last term results from the Nitsche's boundary penalty technique. The global bilinear form $a_h^+: \hat{V}_h^{k+} \times \hat{V}_h^{k+} \to \mathbb{R}$ is still assembled by summing the local contributions cellwise, and the discrete problem seeks $\hat{u}_h \in \hat{V}_h^{k+}$ such that

$$a_h^+(\hat{u}_h, \hat{w}_h) = \ell(w_{\mathcal{T}}), \quad \forall \hat{w}_h \in \hat{V}_h^{k+}.$$
(3.24)

The cell unknowns can still be eliminated locally by means of static condensation, and one can again recover equilibrated numerical fluxes. If the Dirichlet condition is non-homogeneous, the right-hand side (3.24) has to be modified to preserve consistency (see [36, 31]).

The error analysis hinges, as usual, on stability and consistency properties. Adapting (1.23), let us equip \hat{V}_T^{k+} with the H^1 -like seminorm

$$|\hat{v}_{T}|_{\hat{V}_{T}^{k+}}^{2} := \|\nabla v_{T}\|_{L^{2}(T)}^{2} + h_{T}^{-1}\|v_{T} - v_{\partial T}\|_{L^{2}(\partial T^{\circ})}^{2} + h_{T}^{-1}\|v_{T}\|_{L^{2}(\partial T^{\partial})}^{2},$$
(3.25)

for all $\hat{v}_T \in \hat{V}_T^{k+}$. Proceeding as in the proof of Lemma 3.3, one readily establishes the following stability result.

Lemma 3.6 (Stability). There are $0 < \alpha \le \omega < +\infty$ such that $\alpha |\hat{v}_T|^2_{\hat{V}_T^{k+}} \le a_T^+(\hat{v}_T, \hat{v}_T) \le \omega |\hat{v}_T|^2_{\hat{V}_T^{k+}}$ for all $T \in \mathcal{T}$ and all $\hat{v}_T \in \hat{V}_T^{k+}$.

To measure the consistency error, we need to adapt the HHO reduction operator. We now define $\hat{I}_{h}^{k+}(u) \in \hat{V}_{h}^{k+}$ such that its local components associated with a mesh cell $T \in \mathcal{T}$ are

$$\hat{I}_{T}^{k+}(u) := (J_{T}^{k+1}(u), \Pi_{\partial T^{\circ}}^{k}(u_{|\partial T^{\circ}})) \in \hat{V}_{T}^{k+}.$$
(3.26)

Notice that the cell component of $\hat{I}_{T}^{k+}(u)$ is now defined using the operator J_{T}^{k+1} (see (3.16)), whereas the face component (which is now restricted to interior faces) is still defined using an L^2 -orthogonal projection on each face. The use of J_{T}^{k+1} is motivated by the approximation property (3.17), whereas the use of $\Pi_{\partial T^{\circ}}^{k}$ is instrumental in the following proofs. Before bounding the consistency error, we need to study the approximation properties of the interpolation operator $\mathcal{J}_{T}^{k+1} := R_{T}^{+} \circ \hat{I}_{T}^{k+1}$. This operator no longer coincides with the elliptic projection on T because the boundary term in (3.19) is integrated only over ∂T° and because the operator \mathcal{J}_{T}^{k+1} differs from Π_{T}^{k+1} . Nonetheless, the operator \mathcal{J}_{T}^{k+1} still enjoys an optimal approximation property.

Lemma 3.7 (Approximation property for $\mathcal{J}_T^{k+1} := R_T^+ \circ \hat{I}_T^{k+1}$). Assume $u \in H^{t+1}(\Omega)$ with $t \in [1, k+1]$. There is C such that for all $T \in \mathcal{T}$,

$$|u - \mathcal{J}_T^{k+1}(u)|_{\sharp,T} \le Ch_T^t |E(u)|_{H^{t+1}(T^{\dagger})}, \tag{3.27}$$

recalling that $|v|_{\sharp,T} := \|\nabla v\|_{L^2(T)} + h_T^{\frac{1}{2}} \|\nabla v\|_{L^2(\partial T)}$.

Proof. Owing to the triangle inequality and the approximation property (3.17), it suffices to bound $|q|_{\sharp,T}$ with $q := J_T^{k+1}(u) - R_T^+(\hat{I}_T^{k+}(u)) \in \mathbb{P}_d^{k+1}(T)$. Owing to (3.21) and the definition (3.26) of \hat{I}_T^{k+} , we infer that

$$\begin{split} \|\nabla q\|_{L^{2}(T)}^{2} &= (\nabla (J_{T}^{k+1}(u) - R_{T}^{+}(\hat{I}_{T}^{k+}(u))), \nabla q)_{L^{2}(T)} \\ &= -(\Pi_{\partial T^{\circ}}^{k}(u) - J_{T}^{k+1}(u), n_{T} \cdot \nabla q)_{L^{2}(\partial T^{\circ})} + (J_{T}^{k+1}(u), n_{T} \cdot \nabla q)_{L^{2}(\partial T^{\partial})} \\ &= -(u - J_{T}^{k+1}(u), n_{T} \cdot \nabla q)_{L^{2}(\partial T^{\circ})} - (u - J_{T}^{k+1}(u), n_{T} \cdot \nabla q)_{L^{2}(\partial T^{\partial})}, \end{split}$$

where we used the L^2 -orthogonality property of $\Pi^k_{\partial T^\circ}$ and the fact that the exact solution vanishes on $\partial \Omega$. Invoking the Cauchy–Schwarz inequality, the discrete trace inequality (2.8), and the approximation property (3.17) shows that $\|\nabla q\|_{L^2(T)} \leq Ch_T^t |E(u)|_{H^{t+1}(T^{\dagger})}$. Finally, we bound $h_T^{\frac{1}{2}} \|\nabla q\|_{L^2(\partial T)}$ by using the discrete trace inequality (2.8).

As above, we define the consistency error $\delta_h^+ \in (\hat{V}_h^{k+})'$ as the linear form such that $\langle \delta_h^+, \hat{w}_h \rangle := \ell(w_{\mathcal{T}}) - a_h^+(\hat{I}_h^{k+}(u), \hat{w}_h)$ for all $\hat{w}_h \in \hat{V}_h^{k+}$. We set $\|\delta_h^+\|_* := \sup_{\hat{w}_h \in \hat{V}_h^{k+}} \frac{|\langle \delta_h^+, \hat{w}_h \rangle|}{\|\hat{w}_h\|_{\hat{V}_h^{k+}}}$ with $\|\hat{w}_h\|_{\hat{V}_h^{k+}} := \left(\sum_{T \in \mathcal{T}} |\hat{w}_T|_{\hat{V}_T^{k+}}^2\right)^{\frac{1}{2}}$.

Lemma 3.8 (Consistency). Assume $u \in H^{t+1}(\Omega)$ with $t \in [1, k + 1]$. There is C such that

$$\|\delta_{h}^{+}\|_{*} \leq C \Big(\sum_{T \in \mathcal{T}} \left(|u - \mathcal{J}_{T}^{k+1}(u)|_{\sharp,T}^{2} + h_{T}^{-1} ||u - J_{T}^{k+1}(u)|_{L^{2}(\partial T)}^{2} \right) \Big)^{\frac{1}{2}}.$$
(3.28)

Proof. We have $\langle \delta_h^+, \hat{w}_h \rangle = \mathfrak{T}_1 - \mathfrak{T}_2$ with

$$\begin{aligned} \mathfrak{T}_{1} &:= \sum_{T \in \mathcal{T}} \left((f, w_{T})_{L^{2}(T)} - (\nabla \mathcal{J}_{T}^{k+1}(u), \nabla R_{T}^{+}(\hat{w}_{T}))_{L^{2}(T)} \right), \\ \mathfrak{T}_{2} &:= \sum_{T \in \mathcal{T}} \left(h_{T}^{-1}(S_{\partial T^{\circ}}^{+}(\hat{I}_{T}^{k+}(u)), S_{\partial T^{\circ}}^{+}(\hat{w}_{T}))_{L^{2}(\partial T^{\circ})} + h_{T}^{-1}(J_{T}^{k+1}(u), w_{T})_{L^{2}(\partial T^{\partial})} \right). \end{aligned}$$

Since $f = -\Delta u$, integration by parts and the definition (3.21) of $R_T^+(\hat{w}_T)$ give

$$\begin{aligned} \mathfrak{T}_{1} &= \sum_{T \in \mathcal{T}} \left((\nabla u, \nabla w_{T})_{L^{2}(T)} - (\boldsymbol{n}_{T} \cdot \nabla u, w_{T} - w_{\partial T})_{L^{2}(\partial T^{\circ})} - (\boldsymbol{n}_{T} \cdot \nabla u, w_{T})_{L^{2}(\partial T^{\partial})} \right) \\ &- \sum_{T \in \mathcal{T}} \left((\nabla \mathcal{J}_{T}^{k+1}(u), \nabla w_{T})_{L^{2}(T)} - (\boldsymbol{n}_{T} \cdot \nabla \mathcal{J}_{T}^{k+1}(u), w_{T} - w_{\partial T})_{L^{2}(\partial T^{\circ})} - (\boldsymbol{n}_{T} \cdot \nabla \mathcal{J}_{T}^{k+1}(u), w_{T})_{L^{2}(\partial T^{\partial})} \right) \\ &= \sum_{T \in \mathcal{T}} \left((\nabla \xi, \nabla w_{T})_{L^{2}(T)} - (\boldsymbol{n}_{T} \cdot \nabla \xi, w_{T} - w_{\partial T})_{L^{2}(\partial T^{\circ})} - (\boldsymbol{n}_{T} \cdot \nabla \xi, w_{T})_{L^{2}(\partial T^{\partial})} \right), \end{aligned}$$

with $\xi := u - \mathcal{J}_T^{k+1}(u)$, where we used that $\sum_{T \in \mathcal{T}} (\boldsymbol{n}_T \cdot \boldsymbol{\nabla} u, w_{\partial T})_{L^2(\partial T^\circ)} = 0$. The term \mathfrak{T}_1 is now bounded by using the Cauchy–Schwarz inequality. To bound \mathfrak{T}_2 , we proceed as in the proof of (3.13) for the interior faces (here, we use again that the face component of $\hat{I}_T^{k+1}(u)$ is defined using $\Pi_{\partial T^\circ}^k$), and we use $u_{|\partial T^\partial} = 0$ and the Cauchy–Schwarz inequality for the boundary faces.

Using the above stability, approximation, and consistency results and reasoning as in the proofs of Lemma 2.9 and Theorem 2.10 leads to optimally converging H^1 -error estimates; see [31, Thm. 3.10].

3.3 Finite element and virtual element viewpoints

Our goal here is to bridge the HHO method with the finite element and virtual element viewpoints. For simplicity, we focus on the equal-order HHO method. Recall that a finite element is defined on a mesh cell $T \in \mathcal{T}$ as a triple (T, P_T, Σ_T) , where P_T is a finite-dimensional space composed of functions defined on T and Σ_T are the degrees of freedom, i.e., a collection of linear forms on P_T forming a basis of $\mathcal{L}(P_T; \mathbb{R})$. The material of this section originates from ideas in [62, 60]; see also [117].

Let $k \ge 0$ be the polynomial degree. Consider the finite-dimensional functional space

$$\mathcal{W}_T^k := \left\{ v \in H^1(T) \mid \Delta v \in \mathbb{P}_d^k(T), \ \boldsymbol{n}_T \cdot \boldsymbol{\nabla} v_{\mid \partial T} \in \mathbb{P}_{d-1}^k(\mathcal{F}_T) \right\}.$$
(3.29)

We observe that $\mathbb{P}_d^{k+1}(T) \subset \mathcal{W}_T^k$, but there are other functions in \mathcal{V}_T^k , and these functions are in general not accessible to direct computation. For this reason, the members of \mathcal{V}_T^k are called virtual functions.

Lemma 3.9 $(\mathcal{V}_T^k \leftrightarrow \hat{V}_T^k)$. The linear spaces \mathcal{V}_T^k and \hat{V}_T^k are isomorphic. Consequently, $\dim(\mathcal{V}_T^k) = \dim(\hat{V}_T^k) = \binom{k+d}{d} + \binom{k+d-1}{d-1} \# \mathcal{F}_T$.

Proof. Let us set

$$\begin{split} (\hat{V}_T^k)^{\perp} &:= \{ \hat{v}_T \in \hat{V}_T^k \mid (v_T, 1)_{L^2(T)} + (v_{\partial T}, 1)_{L^2(\partial T)} = 0 \}, \\ (\mathcal{V}_T^k)^{\perp} &:= \{ v \in \mathcal{V}_T^k \mid (v, 1)_{L^2(T)} = 0 \}. \end{split}$$

To prove the assertion, it suffices to build an isomorphism $\Phi_T : (\hat{V}_T^k)^{\perp} \to (\mathcal{V}_T^k)^{\perp}$. For all $\hat{v}_T \in (\hat{V}_T^k)^{\perp}$, $\varphi := \Phi_T(\hat{v}_T)$ is the unique function in $(\mathcal{V}_T^k)^{\perp}$ such that $-\Delta \varphi = v_T$ in T and $\mathbf{n}_T \cdot \nabla \varphi = v_{\partial T}$ on ∂T . This Neumann problem is well-posed since $(v_T, 1)_{L^2(T)} + (v_{\partial T}, 1)_{L^2(\partial T)} = 0$ and $(\varphi, 1)_{L^2(T)} = 0$. This directly implies that the map Φ_T is bijective.

We define the virtual reconstruction operator $\mathcal{R}_T : \hat{V}_T^k \to \mathcal{V}_T^k$ such that for all $\hat{v}_T \in \hat{V}_T^k$, the function $\mathcal{R}_T(\hat{v}_T) \in \mathcal{V}_T^k$ is uniquely defined by the following equations:

$$(\boldsymbol{\nabla}\mathcal{R}_T(\hat{v}_T), \boldsymbol{\nabla}w)_{L^2(T)} = -(v_T, \Delta w)_{L^2(T)} + (v_{\partial T}, \boldsymbol{n}_T \cdot \boldsymbol{\nabla}w)_{L^2(\partial T)},$$
(3.30)

$$(\mathcal{R}_T(\hat{v}_T), 1)_{L^2(T)} = (v_T, 1)_{L^2(T)},\tag{3.31}$$

where (3.30) holds for all $w \in (\mathcal{V}_T^k)^{\perp}$. Notice that $\mathcal{R}_T(\hat{v}_T)$ is well-defined, but it is not explicitly computable (it can be approximated to a desired accuracy by using, say, a finite element method on a subgrid of T). Let $\hat{\mathcal{J}}_T^k : \mathcal{V}_T^k \to \hat{\mathcal{V}}_T^k$ denote the restriction of the reduction operator \hat{I}_T^k to \mathcal{V}_T^k . We slightly abuse the terminology by calling the operator $\hat{\mathcal{J}}_T^k$ the degrees of freedom on \mathcal{V}_T^k (one could define more rigorously the degrees of freedom by choosing bases of $\mathbb{P}_d^k(T)$ and $\mathbb{P}_{d-1}^k(F)$ for all $F \in \mathcal{F}_T$). Let I_V denote the identity operator on a generic space V.

Lemma 3.10 (Finite element). We have $\hat{\mathcal{J}}_T^k \circ \mathcal{R}_T = I_{\hat{\mathcal{V}}_T^k}$ and $\mathcal{R}_T \circ \hat{\mathcal{J}}_T^k = I_{\mathcal{V}_T^k}$. Consequently, the triple $(T, \mathcal{V}_T^k, \hat{\mathcal{J}}_T^k)$ is a finite element with interpolation operator $\mathcal{R}_T \circ \hat{I}_T^k$.

Proof. We only need to prove the two identities regarding $\hat{\mathcal{J}}_T^k$ and \mathcal{R}_T . (Actually, proving just one identity is sufficient since dim $(\mathcal{V}_T^k) = \dim(\hat{V}_T^k)$, but we provide two proofs for completeness.) (i) Let $\hat{v}_T \in \hat{V}_T^k$. To prove that $\hat{\mathcal{J}}_T^k \circ \mathcal{R}_T = I_{\hat{V}_T^k}$, we need to show that

$$\Theta := (\mathcal{R}_T(\hat{v}_T) - v_T, q)_{L^2(T)} + (\mathcal{R}_T(\hat{v}_T) - v_{\partial T}, r)_{L^2(\partial T)} = 0, \quad \forall (q, r) \in \hat{V}_T^k.$$

Let us write (q, r) = (q', r) + (c, 0) with $c := \frac{1}{|T|} ((q, 1)_{L^2(T)} + (r, 1)_{L^2(\partial T)})$ so that $(q', r) \in (\hat{V}_T^k)^{\perp}$. Using the isomorphism from Lemma 3.9, we set $\psi := \Phi_T(q', r) \in (\mathcal{V}_T^k)^{\perp}$ and observe that

$$\begin{split} \Theta &= (\mathcal{R}_T(\hat{v}_T) - v_T, q')_{L^2(T)} + (\mathcal{R}_T(\hat{v}_T) - v_{\partial T}, r)_{L^2(\partial T)} \\ &= -(\mathcal{R}_T(\hat{v}_T) - v_T, \Delta \psi)_{L^2(T)} + (\mathcal{R}_T(\hat{v}_T) - v_{\partial T}, \boldsymbol{n}_T \cdot \nabla \psi)_{L^2(\partial T)} \\ &= (\nabla \mathcal{R}_T(\hat{v}_T), \nabla \psi)_{\boldsymbol{L}^2(T)} + (v_T, \Delta \psi)_{L^2(T)} - (v_{\partial T}, \boldsymbol{n}_T \cdot \nabla \psi)_{L^2(\partial T)} = 0, \end{split}$$

where we used (3.31) in the first line, the definition of Φ_T on the second line, and integration by parts and (3.30) on the third line.

(ii) Let $v \in \mathcal{V}_T^k$. The definition (3.30) of \mathcal{R}_T implies that for all $w \in (\mathcal{V}_T^k)^{\perp}$, we have

$$\begin{aligned} (\boldsymbol{\nabla}\mathcal{R}_{T}(\hat{\mathcal{J}}_{T}^{k}(v)), \boldsymbol{\nabla}w)_{\boldsymbol{L}^{2}(T)} &= -(\Pi_{T}^{k}(v), \Delta w)_{L^{2}(T)} + (\Pi_{\partial T}^{k}(v), \boldsymbol{n}_{T} \cdot \boldsymbol{\nabla}w)_{L^{2}(\partial T)} \\ &= -(v, \Delta w)_{L^{2}(T)} + (v, \boldsymbol{n}_{T} \cdot \boldsymbol{\nabla}w)_{L^{2}(\partial T)} = (\boldsymbol{\nabla}v, \boldsymbol{\nabla}w)_{\boldsymbol{L}^{2}(T)}, \end{aligned}$$

since $\Delta w \in \mathbb{P}_d^k(T)$ and $\mathbf{n}_T \cdot \nabla w_{|\partial T} \in \mathbb{P}_{d-1}^k(\mathcal{F}_T)$. Since $\mathcal{R}_T(\hat{\mathcal{J}}_T^k(v)) - v \in (\mathcal{V}_T^k)^{\perp}$ owing to (3.31), and w is arbitrary in $(\mathcal{V}_T^k)^{\perp}$, $\mathcal{R}_T(\hat{\mathcal{J}}_T^k(v)) = v$.

Remark 3.11 (Right inverse). Lemma 3.10 implies that $\mathcal{R}_T : \hat{V}_T^k \to \mathcal{V}_T^k$ is a right inverse of \hat{l}_T^k . Right inverses with other codomains can be devised. For instance, the right inverse devised in [95] using bubble functions maps onto $\mathbb{P}_d^{k+d+1}(T)$ on simplicial meshes and allows one to build a globally H^1 -conforming function. The construction can be extended to general meshes.

Let us define the high-order Crouzeix-Raviart-type finite element space

$$\mathcal{V}_{h}^{k} := \{ v_{h} \in L^{2}(\Omega) \mid v_{h|T} \in \mathcal{V}_{T}^{k}, \ \forall T \in \mathcal{T}, \ \Pi_{F}^{k}(\llbracket v_{h} \rrbracket) = 0, \ \forall F \in \mathcal{F}^{\circ} \},$$
(3.32)

where $[v_h]$ denotes the jump of v_h across the mesh interface $F \in \mathcal{F}^\circ$, and let us set $\mathcal{V}_{h,0}^k := \{v_h \in \mathcal{V}_h^k \mid \Pi_F^k(v_h) = 0, \forall F \in \mathcal{F}^\partial\}$. The global degrees of freedom of a function $v_h \in \mathcal{V}_{h,0}^k$ are $\hat{\mathcal{J}}_h^k(v_h) := (\Pi_{\mathcal{T}}^k(v_h), \Pi_{\mathcal{F}}^k(v_h|\mathcal{F})) \in \hat{\mathcal{V}}_{h,0}^k$, which is meaningful owing to jump condition in (3.32). A natural way to use the finite element identified in Lemma 3.10 to approximate the model problem (1.2) is to seek $u_h \in \mathcal{V}_{h,0}^k$ such that

$$a_h^{\mathsf{v}}(u_h, w_h) = \ell(\Pi_{\mathcal{T}}^k(w_h)), \quad \forall w_h \in \mathcal{V}_{h,0}^k, \tag{3.33}$$

with $a_h^{\mathsf{v}} : \mathcal{V}_{h,0}^k \times \mathcal{V}_{h,0}^k \to \mathbb{R}$ such that $a_h^{\mathsf{v}}(v_h, w_h) := (\nabla_{\mathcal{T}} v_h, \nabla_{\mathcal{T}} w_h)_{L^2(\Omega)}$ (notice that $v_h \mapsto \|\nabla_{\mathcal{T}} v_h\|_{L^2(\Omega)}$ defines a norm on $\mathcal{V}_{h,0}^k$). The use of the L^2 -orthogonal projection to evaluate the right-hand side of (3.33) is to stick to the multiscale HHO method proposed in [60]. Using the above reduction and reconstruction operators, an equivalent reformulation of (3.33) is to seek $\hat{u}_h \in \hat{V}_{h,0}^k$ such that $\hat{a}_h^{\mathsf{v}}(\hat{u}_h, \hat{w}_h) = \ell(w_{\mathcal{T}})$ for all $\hat{w}_h \in \hat{V}_{h,0}^k$, with $\hat{a}_h^{\mathsf{v}}(\hat{v}_h, \hat{w}_h) := (\nabla_{\mathcal{T}} \mathcal{R}_{\mathcal{T}}(\hat{v}_h), \nabla_{\mathcal{T}} \mathcal{R}_{\mathcal{T}}(\hat{w}_h))_{L^2(\Omega)}$ and $\mathcal{R}_{\mathcal{T}}(\hat{v}_h)|_T := \mathcal{R}_T(\hat{v}_T)$ for all $T \in \mathcal{T}$.

The discrete problem (3.33) is not easily tractable since the computation of the basis functions in $\mathcal{V}_{h,0}^k$ is possible only by using some subgrid discretization method in each mesh cell. This approach is reasonable when dealing with a diffusion problem characterized by subgrid scales that are not captured by the mesh \mathcal{T} . Instead, in the absence of multiscale features, it is more efficient to use the original HHO method presented in Chapter 1. To bridge the two methods, we first notice that an equivalent formulation of the original HHO method is to seek $u_h \in \mathcal{V}_{h,0}^k$ such that $a_h^{\text{HHO}}(u_h, w_h) = \ell(\Pi_{\mathcal{T}}^k(w_h))$ for all $w_h \in \mathcal{V}_{h,0}^k$, with $a_h^{\text{HHO}} : \mathcal{V}_{h,0}^k \times \mathcal{V}_{h,0}^k \to \mathbb{R}$ such that

$$a_h^{\text{HHO}}(v_h, w_h) \coloneqq (\boldsymbol{\nabla}_{\mathcal{T}} \mathcal{E}_{\mathcal{T}}^{k+1}(v_h), \boldsymbol{\nabla}_{\mathcal{T}} \mathcal{E}_{\mathcal{T}}^{k+1}(w_h))_{\boldsymbol{L}^2(\Omega)} + s_h(\hat{\mathcal{J}}_h^k(v_h), \hat{\mathcal{J}}_h^k(w_h)).$$
(3.34)

The quantity $a_h^{\text{HHO}}(v_h, w_h)$ is computable even if one only knows the global degrees of freedom $\hat{\mathcal{J}}_h^k(v_h)$ and $\hat{\mathcal{J}}_h^k(w_h)$ of v_h and w_h , without the need to explicitly knowing these functions (notice that $\mathcal{E}_T^{k+1} = R_T \circ \hat{\mathcal{J}}_T^k$ for all $T \in \mathcal{T}$, where R_T is the computable reconstruction operator defined in (1.15)-(1.16)). The role of the stabilization in the original HHO method can then be understood as a computable way of ensuring that a_h^{HHO} remains H^1 -coercive on $\mathcal{V}_{h,0}^k$, in the spirit of the seminal ideas developed for the virtual element method (see, e.g., [15]).

Lemma 3.12 (Coercivity on
$$\mathcal{V}_{h,0}^k$$
). There is $\eta > 0$ such that $a_h^{HHO}(v_h, v_h) \ge \eta \|\nabla_{\mathcal{T}} v_h\|_{L^2(\Omega)}^2$ for all $v_h \in \mathcal{V}_{h,0}^k$.

Proof. (i) Let us first prove the following inverse inequalities: There is C such that for all $T \in \mathcal{T}$ and all $v \in \mathcal{V}_T^k$,

$$\|\boldsymbol{n}_{T} \cdot \boldsymbol{\nabla} v\|_{L^{2}(\partial T)} + h_{T}^{\frac{1}{2}} \|\Delta v\|_{L^{2}(T)} \le C h_{T}^{-\frac{1}{2}} \|\boldsymbol{\nabla} v\|_{\boldsymbol{L}^{2}(T)}.$$
(3.35)

Let $F \in \mathcal{F}_T$ and set $q := (\mathbf{n}_T \cdot \nabla v)_{|F} \in \mathbb{P}_{d-1}^k(F)$. For simplicity, we assume that *T* is a simplex (otherwise, for every simplicial subface of *F*, one carves a simplex inside *T* of diameter uniformly equivalent to h_T). It results from [94, Lem. A.3] that there is C_{DIV} such that for all $q \in \mathbb{P}_{d-1}^k(F)$, there is $\theta_q \in \mathbb{RT}_d^k(T)$ (the Raviart–Thomas finite element space of order *k* in *T*) satisfying $\mathbf{n}_T \cdot \theta_q = q$ on *F*, $\nabla \cdot \theta_q = \Delta v \in \mathbb{P}_d^k(T)$, and

$$\|\boldsymbol{\theta}_q\|_{\boldsymbol{L}^2(T)} \leq C_{\text{DIV}} \min_{\boldsymbol{a} \in \boldsymbol{V}} \|\boldsymbol{a}\|_{\boldsymbol{L}^2(T)}$$

with $V_q := \{ a \in H(\text{div}; T) \mid (n_T \cdot a)_{|F} = q, \nabla \cdot a = \Delta v \}$. Since $\nabla v \in V_q$, invoking the discrete trace inequality (2.8) for the polynomial θ_q , we infer that

$$\|\boldsymbol{n}_{T}\cdot\boldsymbol{\nabla}\boldsymbol{v}\|_{L^{2}(F)} = \|\boldsymbol{n}_{T}\cdot\boldsymbol{\theta}_{q}\|_{L^{2}(F)} \le Ch_{T}^{-\frac{1}{2}}\|\boldsymbol{\theta}_{q}\|_{\boldsymbol{L}^{2}(T)} \le CC_{\text{div}}h_{T}^{-\frac{1}{2}}\|\boldsymbol{\nabla}\boldsymbol{v}\|_{\boldsymbol{L}^{2}(T)}.$$
(3.36)

Moreover, setting $r := \Delta v \in \mathbb{P}_d^k(T)$, an integration by parts gives $\|\Delta v\|_{L^2(T)}^2 = -(\nabla v, \nabla r)_{L^2(T)} + (n_T \cdot \nabla v, r)_{L^2(\partial T)}$. Invoking the Cauchy–Schwarz inequality, the discrete inverse inequalities (2.7)-(2.8), and the bound (3.36) readily gives $\|\Delta v\|_{L^2(T)} \le Ch_T^{-1} \|\nabla v\|_{L^2(T)}$. This completes the proof of (3.35).

(ii) Let $v_h \in \mathcal{V}_{h,0}^k$. Integrating by parts in (3.30), invoking the Cauchy–Schwarz inequality, and using (3.35) shows that $\|\nabla \mathcal{R}_T(\hat{v}_T)\|_{L^2(T)} \leq C |\hat{v}_T|_{\hat{V}_T^k}$ for all $\hat{v}_T \in \hat{V}_T^k$ and all $T \in \mathcal{T}$ (we only use the bound on the normal derivative in (3.35)). Owing to Lemma 3.10, we infer that $\|\nabla v_{h|T}\|_{L^2(T)} \leq C |\hat{\mathcal{I}}_T^k(v_{h|T})|_{\hat{V}_T^k}$. The assertion now follows by invoking the lower bound in Lemma 2.6 and summing cellwise since $a_h^{\text{HHO}}(v_h, v_h) = \sum_{T \in \mathcal{T}} a_T(\hat{\mathcal{I}}_T^k(v_{h|T}), \hat{\mathcal{I}}_T^k(v_{h|T}))$.

Chapter 3. Some variants

Chapter 4

Linear elasticity and hyperelasticity

In this chapter, we show how to discretize using HHO methods linear elasticity and nonlinear hyperelasticity problems. In particular, we pay particular attention to the robustness of the discretization in the quasi-incompressible limit. For linear elasticity, we reconstruct the strain tensor in the space composed of symmetric gradients of vector-valued polynomials. For nonlinear hyperelasticity, we reconstruct the deformation gradient in a full tensor-valued polynomial space, and not just in a space composed of polynomial gradients. We also consider a second gradient reconstruction in an even larger space built using Raviart–Thomas polynomials, for which no additional stabilization is necessary. Finally, we present some numerical examples.

4.1 Continuum mechanics

We are interested in finding the static equilibrium configuration of an elastic continuum body that occupies the domain Ω in the reference configuration. Here, $\Omega \subset \mathbb{R}^d$, $d \in \{2, 3\}$, is a bounded Lipschitz domain with unit outward normal \boldsymbol{u} and boundary partitioned as $\partial \Omega = \partial \Omega_N \cup \partial \Omega_D$ with two relatively open and disjoint subsets $\partial \Omega_N$ and $\partial \Omega_D$. The body undergoes deformations under the action of a body force $\boldsymbol{f} : \Omega \to \mathbb{R}^d$, a traction force $\boldsymbol{g}_N : \partial \Omega_N \to \mathbb{R}^d$, and a prescribed displacement $\boldsymbol{u}_D : \partial \Omega_D \to \mathbb{R}^d$. We assume that $\partial \Omega_D$ has positive measure so as to prevent rigid-body motions. Due to the deformation, a point $\boldsymbol{x} \in \Omega$ in the reference configuration is mapped to a point $\boldsymbol{x}' = \boldsymbol{x} + \boldsymbol{u}(\boldsymbol{x})$ in the equilibrium configuration, where $\boldsymbol{u} : \Omega \to \mathbb{R}^d$ is the displacement field.

4.1.1 Infinitesimal deformations and linear elasticity

Since we are concerned here with infinitesimal deformations, a relevant measure of the deformations of the body is the linearized strain tensor such that

$$\boldsymbol{\varepsilon}(\boldsymbol{u}) \coloneqq \frac{1}{2} (\boldsymbol{\nabla} \boldsymbol{u} + \boldsymbol{\nabla} \boldsymbol{u}^{\mathsf{T}}). \tag{4.1}$$

Notice that $\varepsilon(u)$ takes values in the space $\mathbb{R}^{d \times d}_{sym}$ composed of symmetric tensors of order *d*. Moreover, in the framework of linear isotropic elasticity, the internal stresses in the body are described at any point in Ω by the stress tensor σ which depends on the linearized strain tensor ε at that point. The constitutive stress-strain relation is linear and takes the form

$$\boldsymbol{\sigma}(\boldsymbol{\varepsilon}) \coloneqq 2\mu\boldsymbol{\varepsilon} + \lambda \operatorname{tr}(\boldsymbol{\varepsilon})\boldsymbol{I}_d, \tag{4.2}$$

where λ and μ are material parameters called Lamé coefficients, and I_d is the identity tensor in $\mathbb{R}^{d \times d}$. Notice that $\sigma(\varepsilon)$ also takes values in $\mathbb{R}^{d \times d}_{sym}$ (the symmetry of $\sigma(\varepsilon)$ is actually a consequence of the balance of angular momentum in infinitesimal deformations). For simplicity, we assume that λ and μ are constant in Ω . Owing to thermodynamic stability, we have $\mu > 0$ and $\lambda + \frac{2}{3}\mu > 0$. The coefficient $\kappa := \lambda + \frac{2}{3}\mu$, called bulk modulus, describes the compressibility of the material. Very large values relative to μ , i.e., $\lambda \gg \mu$, correspond to almost incompressible materials.

In the above setting, the displacement field $u : \Omega \to \mathbb{R}^d$ satisfies the following equations:

$$-\nabla \cdot \boldsymbol{\sigma}(\boldsymbol{\varepsilon}(\boldsymbol{u})) = \boldsymbol{f} \quad \text{in } \Omega, \tag{4.3}$$

$$\boldsymbol{u} = \boldsymbol{u}_{\mathrm{D}} \quad \text{on } \partial \Omega_{\mathrm{D}}, \tag{4.4}$$

$$\boldsymbol{\sigma}(\boldsymbol{\varepsilon}(\boldsymbol{u}))\boldsymbol{n} = \boldsymbol{g}_{\mathrm{N}} \quad \text{on } \partial \Omega_{\mathrm{N}}, \tag{4.5}$$

together with (4.1) and (4.2). Setting $H^1(\Omega) := H^1(\Omega; \mathbb{R}^d)$, the functional space composed of the kinematically admissible displacements and its tangent space are

$$V_{\mathrm{D}} := \{ \boldsymbol{v} \in \boldsymbol{H}^{1}(\Omega) \mid \boldsymbol{v}_{\mid \partial \Omega_{\mathrm{D}}} = \boldsymbol{u}_{\mathrm{D}} \}, \tag{4.6}$$

$$\boldsymbol{V}_0 := \{ \boldsymbol{v} \in \boldsymbol{H}^1(\Omega) \mid \boldsymbol{v}_{\mid \partial \Omega_{\mathrm{D}}} = \boldsymbol{0} \}.$$

$$(4.7)$$

Recall that the H^1 -norm is defined as $\|v\|_{H^1(\Omega)} := (\|v\|_{L^2(\Omega)}^2 + \ell_{\Omega}^2 \|\nabla v\|_{L^2(\Omega)}^2)^{\frac{1}{2}}$, where the length scale $\ell_{\Omega} := \operatorname{diam}(\Omega)$ is introduced to be dimensionally consistent. Since $|\partial \Omega_{\mathrm{D}}| > 0$, Korn's inequality implies that there is $C_{\mathrm{K}} > 0$ such that $C_{\mathrm{K}} \|\nabla v\|_{L^2(\Omega)} \le \|\varepsilon(v)\|_{L^2(\Omega)}$ for all $v \in V_0$ (see, e.g., [108], [122, Thm. 10.2]). Moreover, the Poincaré–Steklov inequality applied componentwise shows that there is $C_{\mathrm{PS}} > 0$ such that $C_{\mathrm{PS}} \|v\|_{L^2(\Omega)} \le \ell_{\Omega} \|\nabla v\|_{L^2(\Omega)}$ for all $v \in V_0$. Assuming $f \in L^2(\Omega)$ and $g_{\mathrm{N}} \in L^2(\partial \Omega_{\mathrm{N}})$, the weak formulation of the linear elasticity problem is as follows: Seek $u \in V_{\mathrm{D}}$ such that

$$a(\boldsymbol{u},\boldsymbol{w}) = \ell(\boldsymbol{w}) := (\boldsymbol{f},\boldsymbol{w})_{\boldsymbol{L}^2(\Omega)} + (\boldsymbol{g}_{\mathrm{N}},\boldsymbol{w})_{\boldsymbol{L}^2(\partial\Omega_{\mathrm{N}})}, \quad \forall \boldsymbol{w} \in \boldsymbol{V}_0,$$
(4.8)

with the bilinear form $a: H^1(\Omega) \times H^1(\Omega) \to \mathbb{R}$ such that

$$a(\mathbf{v},\mathbf{w}) := (\boldsymbol{\sigma}(\boldsymbol{\varepsilon}(\mathbf{v})), \boldsymbol{\varepsilon}(\mathbf{w}))_{\boldsymbol{L}^{2}(\Omega)} = 2\mu(\boldsymbol{\varepsilon}(\mathbf{v}), \boldsymbol{\varepsilon}(\mathbf{w}))_{\boldsymbol{L}^{2}(\Omega)} + \lambda(\nabla \cdot \mathbf{v}, \nabla \cdot \mathbf{w})_{\boldsymbol{L}^{2}(\Omega)}, \tag{4.9}$$

where we used that $tr(\boldsymbol{\varepsilon}(\boldsymbol{v})) = \nabla \cdot \boldsymbol{v}$. Simple manipulations show that

$$2\mu \|\boldsymbol{\varepsilon}\|_{\ell^2}^2 + \lambda |\operatorname{tr}(\boldsymbol{\varepsilon})|^2 \ge \min(2\mu, 3\kappa) \|\boldsymbol{\varepsilon}\|_{\ell^2}^2, \tag{4.10}$$

where $\|\varepsilon\|_{\ell^2}^2 := \varepsilon : \varepsilon = \sum_{1 \le i,j \le d} |\varepsilon_{ij}|^2$. Combining this bound with the Korn and Poincaré–Steklov inequalities shows that the bilinear form *a* is coercive on *V*₀. Hence, after lifting the Dirichlet datum, one can show that the model problem (4.8) is well-posed by invoking the Lax–Milgram lemma.

Standard convexity arguments show that the weak solution $u \in V_D$ to (4.8) is the unique minimizer in V_D of the energy functional $\mathfrak{E} : V_D \to \mathbb{R}$ such that

$$\mathfrak{E}(\mathbf{v}) := \frac{1}{2} \Big(2\mu \| \boldsymbol{\varepsilon}(\mathbf{v}) \|_{\boldsymbol{L}^2(\Omega)}^2 + \lambda \| \nabla \cdot \mathbf{v} \|_{\boldsymbol{L}^2(\Omega)}^2 \Big) - \ell(\mathbf{v}).$$
(4.11)

Moreover, the weak formulation (4.8) expresses the principle of virtual work, wherein the test function w plays the role of a virtual displacement.

Remark 4.1 (Rigid-body motions). An important fact in continuum mechanics is that the gradient and strain operators have different kernels. In fact, $\nabla v = 0$ if and only if there is $a \in \mathbb{R}^d$ such that v = a, i.e., the displacement field v represents a translation. Instead, $\varepsilon(v) = 0$ if and only if $v \in RM$ where

$$\boldsymbol{R}\boldsymbol{M} := \begin{cases} \boldsymbol{\mathbb{P}}_{3}^{0} + \boldsymbol{x} \times \boldsymbol{\mathbb{P}}_{3}^{0} & \text{if } d = 3; \quad \dim(\boldsymbol{R}\boldsymbol{M}) = 6, \\ \boldsymbol{\mathbb{P}}_{2}^{0} + \boldsymbol{x}^{\perp} \boldsymbol{\mathbb{P}}_{2}^{0} & \text{if } d = 2; \quad \dim(\boldsymbol{R}\boldsymbol{M}) = 3, \end{cases}$$
(4.12)

where $\mathbb{P}_d^0 := \mathbb{P}_d^0(\mathbb{R}^d; \mathbb{R}^d)$, \mathbf{x} is the position vector in \mathbb{R}^d , \times denotes the cross product in \mathbb{R}^3 and $\mathbf{x}^{\perp} = (x, y)^{\perp} = (-y, x)$ if d = 2. Notice that for $d \in \{2, 3\}$, we have $\mathbb{P}_d^0 \subseteq \mathbf{R}\mathbf{M} \subseteq \mathbb{P}_d^1$. Fields in $\mathbf{R}\mathbf{M}$ are called rigid-body motions (or translation-rotation motions).

4.1.2 Finite deformations and hyperelasticity

We are now concerned with finite deformations. We adopt the Lagrangian description so that all the differential operators are taken with respect to the coordinates in the reference configuration. The deformations are measured using the deformation gradient

$$\boldsymbol{F}(\boldsymbol{u}) \coloneqq \boldsymbol{I}_d + \boldsymbol{\nabla} \boldsymbol{u},\tag{4.13}$$

taking values in the set $\mathbb{R}^{d \times d}_+$ of $d \times d$ matrices with positive determinant. In the setting of homogeneous hyperelastic materials, the internal efforts in the body are described at any point in Ω by the first Piola–Kirchhoff tensor P which depends (nonlinearly) on the deformation gradient F at that point. The constitutive relation between P and F is derived by postulating a strain energy density $\Psi : \mathbb{R}^{d \times d}_+ \to \mathbb{R}$ and setting

$$\boldsymbol{P}(\boldsymbol{F}) \coloneqq \partial_{\boldsymbol{F}} \Psi(\boldsymbol{F}). \tag{4.14}$$

We will mainly deal with hyperelastic materials of Neohookean type extended to the compressible range such that

$$\Psi(F) := \frac{\mu}{2} (F:F - d) - \mu \ln J + \frac{\lambda}{2} (\ln J)^2, \qquad J := \det(F), \tag{4.15}$$

where μ and λ are material constants. Since $\partial_F J = JF^{-T}$, (4.15) gives

$$\boldsymbol{P}(\boldsymbol{F}) = \boldsymbol{\mu}(\boldsymbol{F} - \boldsymbol{F}^{-\mathsf{T}}) + \lambda \ln J \boldsymbol{F}^{-\mathsf{T}}.$$
(4.16)

In the above setting, the displacement field $u : \Omega \to \mathbb{R}^d$ satisfies the following equations:

$$-\nabla \cdot \boldsymbol{P}(\boldsymbol{F}(\boldsymbol{u})) = \boldsymbol{f} \quad \text{in } \Omega, \tag{4.17}$$

$$\boldsymbol{u} = \boldsymbol{u}_{\mathrm{D}} \quad \text{on } \partial \Omega_{\mathrm{D}}, \tag{4.18}$$

$$\boldsymbol{P}(\boldsymbol{F}(\boldsymbol{u}))\,\boldsymbol{n} = \boldsymbol{g}_{\mathrm{N}} \quad \text{on } \partial \Omega_{\mathrm{N}},\tag{4.19}$$

together with (4.13) and (4.14), and where we assumed so-called dead external forces f and g_N (i.e., independent of the deformed configuration). Defining the energy functional $\mathfrak{E}: V_D \to \mathbb{R}$ such that

$$\mathfrak{E}(\mathbf{v}) := \int_{\Omega} \Psi(\mathbf{F}(\mathbf{v})) \,\mathrm{d}\mathbf{x} - \ell(\mathbf{v}), \tag{4.20}$$

with the linear form ℓ defined in (4.8), the static equilibrium problem (4.17)–(4.19) consists of seeking the stationary points of the energy functional \mathfrak{E} which satisfy the following weak form of the Euler–Lagrange equations:

$$0 = D\mathfrak{E}(\boldsymbol{u})[\boldsymbol{v}] = \int_{\Omega} \boldsymbol{P}(\boldsymbol{F}(\boldsymbol{u})) : \boldsymbol{\nabla} \boldsymbol{v} \, \mathrm{d}\boldsymbol{x} - \ell(\boldsymbol{v}), \tag{4.21}$$

for all virtual displacements $\nu \in V_0$. We assume that the strain energy density function Ψ is polyconvex, so that local minimizers of the energy functional exist (see [12]). We refer the reader to the textbooks [20, 56, 130] for further insight into the physical modeling.

4.2 HHO methods for linear elasticity

The goal of this section is to present and analyze the HHO method to discretize the linear elasticity problem introduced in Sect. 4.1.1. We assume in the whole section that $\lambda \ge 0$.

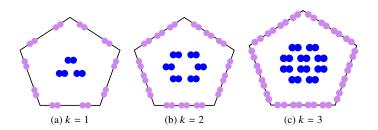


Figure 4.1: Face (violet) and cell (blue) unknowns in \hat{V}_T^k in a pentagonal cell (d = 2) for $k \in \{1, 2, 3\}$ (each dot in a pair represents one basis function associated with one Cartesian component).

4.2.1 Discrete unknowns, reconstruction, and stabilization

Let \mathcal{T} be a mesh of Ω belonging to a shape-regular mesh sequence (see Sect. 1.2.1 and 2.1.1). We additionally require that every mesh cell $T \in \mathcal{T}$ is star-shaped with respect to every point in a ball with radius uniformly equivalent to h_T ; this will allow us to invoke a local Korn inequality. We assume that Ω is a polyhedron so that the mesh covers Ω exactly. Moreover, we assume that every mesh boundary face belongs either to $\partial \Omega_D$ or to $\partial \Omega_N$; the corresponding subsets of \mathcal{F}^∂ are denoted by \mathcal{F}^∂_D and \mathcal{F}^∂_N . Recall that in HHO methods, the discrete unknowns are polynomials attached to the mesh cells and the mesh faces. In the context of continuum mechanics, both unknowns are vector-valued: the cell unknowns approximate the displacement field in the cell, and the face unknowns approximate its trace on the mesh faces. For brevity, we only consider the equal-order setting for the cell and face unknowns. One important difference with the diffusion model problem is that we now take the polynomial degree $k \ge 1$. The reason for excluding the case k = 0 is related to the necessity to control the rigid-body motions in each mesh cell (for a lowest-order nonconforming method, see [25]).

For every mesh cell $T \in \mathcal{T}$, we set

$$\hat{\boldsymbol{V}}_{T}^{k} := \boldsymbol{\mathbb{P}}_{d}^{k}(T) \times \boldsymbol{\mathbb{P}}_{d-1}^{k}(\mathcal{F}_{T}), \qquad \boldsymbol{\mathbb{P}}_{d-1}^{k}(\mathcal{F}_{T}) := \sum_{F \in \mathcal{F}_{T}} \boldsymbol{\mathbb{P}}_{d-1}^{k}(F), \tag{4.22}$$

with $\mathbf{P}_d^k(T) := \mathbb{P}_d^k(T; \mathbb{R}^d)$ and $\mathbf{P}_{d-1}^k(F) := \mathbb{P}_{d-1}^k(F; \mathbb{R}^d)$; see Figure 4.1. A generic element in \hat{V}_T^k is denoted by $\hat{v}_T := (v_T, v_{\partial T})$. The HHO space is defined as

$$\hat{\boldsymbol{V}}_{h}^{k} \coloneqq \boldsymbol{V}_{\mathcal{F}}^{k} \times \boldsymbol{V}_{\mathcal{F}}^{k}, \qquad \boldsymbol{V}_{\mathcal{T}}^{k} \coloneqq \sum_{T \in \mathcal{T}} \mathbb{P}_{d}^{k}(T), \qquad \boldsymbol{V}_{\mathcal{F}}^{k} \coloneqq \sum_{F \in \mathcal{F}} \mathbb{P}_{d-1}^{k}(F), \tag{4.23}$$

so that dim $(\hat{V}_h^k) = d {\binom{k+d}{d}} \# \mathcal{T} + d {\binom{k+d-1}{d-1}} \# \mathcal{F}$. A generic element in \hat{V}_h^k is denoted by $\hat{v}_h := (v_{\mathcal{T}}, v_{\mathcal{F}})$ with $v_{\mathcal{T}} := (v_T)_{T \in \mathcal{T}}$ and $v_{\mathcal{F}} := (v_F)_{F \in \mathcal{F}}$, and we localize the components of \hat{v}_h associated with a mesh cell $T \in \mathcal{T}$ and its faces by using the notation $\hat{v}_T := (v_T, v_{\partial T} := (v_F)_{F \in \mathcal{F}_T}) \in \hat{V}_T^k$. The local HHO reduction operator $\hat{I}_T^k : H^1(T) \to \hat{V}_T^k$ is such that

$$\hat{I}_{T}^{k}(\mathbf{v}) := (\Pi_{T}^{k}(\mathbf{v}), \Pi_{\partial T}^{k}(\mathbf{v}_{|\partial T})), \qquad (4.24)$$

and its global counterpart $\hat{I}_h^k : H^1(\Omega) \to \hat{V}_h^k$ is $\hat{I}_h^k(v) := (\Pi^k_{\mathcal{T}}(v), \Pi^k_{\mathcal{F}}(v_{|\mathcal{F}}))$, where the L^2 -orthogonal projections act componentwise.

The present HHO method for linear elasticity hinges on three local operators: (i) a displacement reconstruction operator, (ii) a divergence reconstruction operator, and (iii) a stabilization operator. The displacement reconstruction operator is based on inverting the Gram matrix associated with the strain tensor. For this reason, we need to specify additionally the rigid-body motions of the reconstructed displacement.

For a polynomial degree $l \ge 1$, we set

$$\mathbf{P}_{d}^{l}(T)^{\perp} := \{ \boldsymbol{q} \in \mathbf{P}_{d}^{l}(T) \mid \mathbf{\Pi}_{T}^{0}(\boldsymbol{q}) = \boldsymbol{0}, \ \mathbf{\Pi}_{T}^{0}(\boldsymbol{\nabla}_{\mathrm{ss}}\boldsymbol{q}) = \boldsymbol{0} \},$$
(4.25)

where $\nabla_{ss} \boldsymbol{v} := \frac{1}{2} (\nabla \boldsymbol{v} - \nabla \boldsymbol{v}^{\mathsf{T}})$ denotes the skew-symmetric part of the gradient (recall that the L^2 -orthogonal projection Π^0_T returns the mean-value over T). It is easy to see that $\mathbf{P}^l_d(T) = \mathbf{P}^l_d(T)^{\perp} \oplus \mathbf{R}\mathbf{M}$, where $\mathbf{R}\mathbf{M}$ is the space of rigid-body motions defined in (4.12). The displacement reconstruction operator $U_T : \hat{\mathbf{V}}_T^k \to \mathbf{P}_d^{k+1}(T)$ is defined such that for all $\hat{\mathbf{v}}_T \in \hat{\mathbf{V}}_T^k$, $U_T(\hat{\mathbf{v}}_T) \in \mathbf{P}_d^{k+1}(T)$ is uniquely specified as follows:

$$(\varepsilon(U_T(\hat{v}_T)), \varepsilon(q))_{L^2(T)} = -(v_T, \nabla \cdot \varepsilon(q))_{L^2(T)} + (v_{\partial T}, \varepsilon(q)n_T)_{L^2(\partial T)},$$
(4.26)

$$\boldsymbol{\Pi}_{T}^{0}(\boldsymbol{U}_{T}(\hat{\boldsymbol{v}}_{T})) = \boldsymbol{\Pi}_{T}^{0}(\boldsymbol{v}_{T}), \quad \boldsymbol{\Pi}_{T}^{0}(\boldsymbol{\nabla}_{\mathrm{ss}}\boldsymbol{U}_{T}(\hat{\boldsymbol{v}}_{T})) = \frac{1}{|T|} \int_{\partial T} \boldsymbol{v}_{\partial T} \otimes_{\mathrm{ss}} \boldsymbol{n}_{T} \,\mathrm{d}s, \tag{4.27}$$

where (4.26) holds for all $\boldsymbol{q} \in \mathbb{P}_{d}^{k+1}(T)^{\perp}$ and $\boldsymbol{a} \otimes_{ss} \boldsymbol{b} := \frac{1}{2}(\boldsymbol{a} \otimes \boldsymbol{b} - \boldsymbol{b} \otimes \boldsymbol{a})$ for all $\boldsymbol{a}, \boldsymbol{b} \in \mathbb{R}^{d}$. Proceeding as in the proof of Lemma 1.4 and since $\Pi_{T}^{0}(\nabla_{ss}U_{T}(\hat{\boldsymbol{I}}_{T}^{k}(\boldsymbol{v}))) = \frac{1}{|T|} \int_{\partial T} \Pi_{\partial T}^{k}(\boldsymbol{v}_{|\partial T}) \otimes_{ss} \boldsymbol{n}_{T} \, ds = \Pi_{T}^{0}(\nabla_{ss}\boldsymbol{v})$ (owing to (4.27), (4.24), and integration by parts), one readily establishes the following identity.

Lemma 4.2 (Elliptic projection). We have $U_T \circ \hat{I}_T^k = \mathcal{E}_T^{k+1}$ where $\mathcal{E}_T^{k+1} : H^1(T) \to \mathbb{P}_d^{k+1}(T)$ is the elliptic strain projection such that $(\varepsilon(\mathcal{E}_T^{k+1}(v) - v), \varepsilon(q))_{L^2(T)} = 0$ for all $q \in \mathbb{P}_d^{k+1}(T)^{\perp}$, $\Pi_T^0(\mathcal{E}_T^{k+1}(v) - v) = 0$, and $\Pi_T^0(\nabla_{ss}(\mathcal{E}_T^{k+1}(v) - v)) = 0$.

The divergence reconstruction operator $D_T : \hat{V}_T^k \to \mathbb{P}_d^k(T)$ is defined by solving the following well-posed problem: For all $\hat{v}_T \in \hat{V}_T^k$,

$$(D_T(\hat{\boldsymbol{v}}_T), q)_{L^2(T)} = -(\boldsymbol{v}_T, \boldsymbol{\nabla} q)_{L^2(T)} + (\boldsymbol{v}_{\partial T}, q\boldsymbol{n}_T)_{L^2(\partial T)},$$
(4.28)

for all $q \in \mathbb{P}_d^k(T)$. In practice, the computation of $D_T(\hat{v}_T)$ entails inverting the mass matrix in $\mathbb{P}_d^k(T)$. We have the following important commutation result.

Lemma 4.3 (Commuting with divergence). The following holds true:

$$D_T(\hat{I}_T^k(\boldsymbol{\nu})) = \Pi_T^k(\nabla \cdot \boldsymbol{\nu}), \quad \forall \boldsymbol{\nu} \in \boldsymbol{H}^1(T).$$
(4.29)

Proof. Let $q \in \mathbb{P}^k_d(T)$. Since $\nabla q \in \mathbb{P}^k_d(T)$ and $q\mathbf{n}_T \in \mathbb{P}^k_{d-1}(\mathcal{F}_T)$, we have

$$(D_T(\hat{I}_T^k(\mathbf{v})), q)_{L^2(T)} = -(\Pi_T^k(\mathbf{v}), \nabla q)_{L^2(T)} + (\Pi_{\partial T}^k(\mathbf{v}|_{\partial T}), q\mathbf{n}_T)_{L^2(\partial T)}$$
$$= -(\mathbf{v}, \nabla q)_{L^2(T)} + (\mathbf{v}, q\mathbf{n}_T)_{L^2(\partial T)} = (\nabla \cdot \mathbf{v}, q)_{L^2(T)}.$$

Since $D_T(\hat{I}_T^k(v)) \in \mathbb{P}_d^k(T)$ and q is arbitrary in $\mathbb{P}_d^k(T)$, this proves (4.29).

Finally, the stabilization operator is inspired from the one devised for the Poisson model problem in Sect. 1.3.2. Here, we define $S_{\partial T} : \hat{V}_T^k \to \mathbb{P}_{d-1}^k(\mathcal{F}_T)$ such that for all $\hat{v}_T \in \hat{V}_T^k$,

$$S_{\partial T}(\hat{\mathbf{v}}_T) := \mathbf{\Pi}_{\partial T}^k \Big(\mathbf{v}_{T \mid \partial T} - \mathbf{v}_{\partial T} + \big((I - \mathbf{\Pi}_T^k) U_T(\hat{\mathbf{v}}_T) \big)_{\mid \partial T} \Big), \tag{4.30}$$

where *I* is the identity operator. Letting $\delta_{\partial T} := v_T|_{\partial T} - v_{\partial T}$, we observe that $S_{\partial T}(\hat{v}_T) = \Pi_{\partial T}^k (\delta_{\partial T} - ((I - \Pi_T^k)U_T(\mathbf{0}, \delta_{\partial T}))|_{\partial T})$.

4.2.2 Discrete problem, energy minimization, and traction recovery

The global bilinear form $a_h : \hat{V}_h^k \times \hat{V}_h^k \to \mathbb{R}$ is assembled cellwise as in Sect. 1.4.1 by setting $a_h(\hat{v}_h, \hat{w}_h) := \sum_{T \in \mathcal{T}} a_T(\hat{v}_T, \hat{w}_T)$ where for all $T \in \mathcal{T}$, the local bilinear forms $a_T : \hat{V}_T^k \times \hat{V}_T^k \to \mathbb{R}$ are such that

$$a_T(\hat{\mathbf{v}}_T, \hat{\mathbf{w}}_T) \coloneqq 2\mu(\boldsymbol{\varepsilon}(\boldsymbol{U}_T(\hat{\mathbf{v}}_T)), \boldsymbol{\varepsilon}(\boldsymbol{U}_T(\hat{\mathbf{w}}_T)))_{\boldsymbol{L}^2(T)} + \lambda(D_T(\hat{\mathbf{v}}_T), D_T(\hat{\mathbf{w}}_T))_{\boldsymbol{L}^2(T)} + 2\mu h_T^{-1}(\boldsymbol{S}_{\partial T}(\hat{\mathbf{v}}_T), \boldsymbol{S}_{\partial T}(\hat{\mathbf{w}}_T))_{\boldsymbol{L}^2(\partial T)}.$$
(4.31)

Notice that the stabilization term is weighted by the Lamé parameter μ . To account for the Dirichlet boundary condition, we define the subspaces

$$\boldsymbol{V}_{\mathcal{F},\mathrm{D}}^{k} \coloneqq \{ \boldsymbol{v}_{\mathcal{F}} \in \boldsymbol{V}_{\mathcal{F}}^{k} \mid \boldsymbol{v}_{F} = \boldsymbol{\Pi}_{F}^{k}(\boldsymbol{u}_{\mathrm{D}}), \ \forall F \in \mathcal{F}_{\mathrm{D}}^{\partial} \},$$
(4.32)

$$V_{\mathcal{F},0}^k := \{ \mathbf{v}_{\mathcal{F}} \in V_{\mathcal{F}}^k \mid \mathbf{v}_F = \mathbf{0}, \ \forall F \in \mathcal{F}_D^\partial \}, \tag{4.33}$$

as well as $\hat{V}_{h,D}^k := V_{\mathcal{T}}^k \times V_{\mathcal{F},D}^k$ and $\hat{V}_{h,0}^k := V_{\mathcal{T}}^k \times V_{\mathcal{F},0}^k$. The discrete problem is as follows:

$$\begin{bmatrix} \text{Find } \hat{\boldsymbol{u}}_h \in \hat{\boldsymbol{V}}_{h,\mathrm{D}}^k \text{ such that} \\ a_h(\hat{\boldsymbol{u}}_h, \hat{\boldsymbol{w}}_h) = \ell_h(\hat{\boldsymbol{w}}_h) := (\boldsymbol{f}, \boldsymbol{w}_{\mathcal{T}})_{\boldsymbol{L}^2(\Omega)} + (\boldsymbol{g}_{\mathrm{N}}, \boldsymbol{w}_{\mathcal{T}})_{\boldsymbol{L}^2(\partial\Omega_{\mathrm{N}})}, \quad \forall \hat{\boldsymbol{w}}_h \in \hat{\boldsymbol{V}}_{h,0}^k. \end{aligned}$$
(4.34)

Notice that the cell component of the test function is used against the body force f, whereas the face component is used against the traction force g_N . We will see in the next section that the bilinear form a_h is coercive on $\hat{V}_{h,0}^k$ so that the discrete problem (4.34) is well-posed. Moreover, let us define the discrete energy functional $\mathfrak{E}_h : \hat{V}_{h,D}^k \to \mathbb{R}$ such that

$$\mathfrak{E}_{h}(\hat{\boldsymbol{v}}_{h}) := \frac{1}{2} \Big(2\mu \|\boldsymbol{\varepsilon}(\boldsymbol{U}_{\mathcal{T}}(\hat{\boldsymbol{v}}_{h}))\|_{\boldsymbol{L}^{2}(\Omega)}^{2} + \lambda \|\boldsymbol{D}_{\mathcal{T}}(\hat{\boldsymbol{v}}_{h})\|_{\boldsymbol{L}^{2}(\Omega)}^{2} + 2\mu s_{h}(\hat{\boldsymbol{v}}_{h}, \hat{\boldsymbol{v}}_{h}) \Big) - \ell_{h}(\hat{\boldsymbol{v}}_{h}), \tag{4.35}$$

where the global reconstructions $U_{\mathcal{T}}(\hat{v}_h)$ and $D_{\mathcal{T}}(\hat{v}_h)$ are such that $U_{\mathcal{T}}(\hat{v}_h)_{|T} := U_T(\hat{v}_T)$ and $D_{\mathcal{T}}(\hat{v}_h)_{|T} := D_T(\hat{v}_T)$ for all $T \in \mathcal{T}$, and with the global stabilization bilinear form

$$s_h(\hat{\boldsymbol{v}}_h, \hat{\boldsymbol{w}}_h) \coloneqq \sum_{T \in \mathcal{T}} h_T^{-1}(\boldsymbol{S}_{\partial T}(\hat{\boldsymbol{v}}_T), \boldsymbol{S}_{\partial T}(\hat{\boldsymbol{w}}_T))_{\boldsymbol{L}^2(\partial T)}.$$
(4.36)

Then, the same arguments as in the proof of Proposition 1.8 show that $\hat{u}_h \in \hat{V}_{h,D}^k$ solves (4.34) if and only if \hat{u}_h minimizes \mathfrak{E}_h in $\hat{V}_{h,D}^k$.

The algebraic realization of (4.34) leads to a linear system with symmetric positive-definite stiffness matrix having the same block-structure as in (1.39). The right-hand side vector can now have nonzero face components due to the Neumann boundary condition. In any case, a computationally effective way to solve the linear system is again to use static condensation: one eliminates locally all the cell unknowns, solves the global transmission problem coupling all the face unknowns, and finally recovers the cell unknowns by local post-processing. Moreover, the result of Proposition 1.10 on the global transmission problem can be readily extended to the setting of linear elasticity provided the right-hand side of (1.44) is modified to include the contribution of the Neumann boundary condition.

The material of Sect. 1.5.1 on flux recovery can be readily adapted to the present setting leading to the important notion of equilibrated tractions defined on the boundary of the mesh cells and at the Neumann boundary faces. Let $\tilde{S}_{\partial T} : \mathbb{P}_{d-1}^{k}(\mathcal{F}_{T}) \to \mathbb{P}_{d-1}^{k}(\mathcal{F}_{T})$ be defined such that

$$\tilde{S}_{\partial T}(\mu) := \mathbf{\Pi}_{\partial T}^{k} \Big(\mu - \big((I - \mathbf{\Pi}_{T}^{k}) U_{T}(0, \mu) \big)_{|\partial T} \Big), \tag{4.37}$$

and let $\tilde{S}^*_{\partial T} : \mathbb{P}^k_{d-1}(\mathcal{F}_T) \to \mathbb{P}^k_{d-1}(\mathcal{F}_T)$ be its adjoint such that $(\tilde{S}^*_{\partial T}(\lambda), \mu)_{L^2(\partial T)} = (\lambda, \tilde{S}_{\partial T}(\mu))_{L^2(\partial T)}$ for all $\lambda, \mu \in \mathbb{P}^k_{d-1}(\mathcal{F}_T)$. Then, for all $\hat{v}_h \in \hat{V}^k_h$, we can define numerical tractions $T_{\partial T}(\hat{v}_T) \in \mathbb{P}^k_{d-1}(\mathcal{F}_T)$ at the boundary of every mesh cell $T \in \mathcal{T}$ by setting

$$\boldsymbol{T}_{\partial T}(\boldsymbol{\hat{v}}_T) := -\boldsymbol{\sigma}(\boldsymbol{\varepsilon}(\boldsymbol{U}_T(\boldsymbol{\hat{v}}_T)))_{|\partial T}\boldsymbol{n}_T + 2\mu h_T^{-1}(\boldsymbol{\tilde{S}}_{\partial T}^* \circ \boldsymbol{\tilde{S}}_{\partial T})(\boldsymbol{v}_T|_{\partial T} - \boldsymbol{v}_{\partial T}).$$
(4.38)

A direct adaptation of the proof of Proposition 1.11 establishes the following result.

Proposition 4.4 (Rewriting with tractions). Let $\hat{u}_h \in \hat{V}_{h,D}^k$ solve (4.34) and let the tractions $T_{\partial T}(\hat{u}_T) \in \mathbb{P}_{d-1}^k(\mathcal{F}_T)$ be defined as in (4.38) for all $T \in \mathcal{T}$. The following holds: (i) Equilibrium at every mesh interface $F = \partial T_- \cap \partial T_+ \cap H_F \in \mathcal{F}^\circ$:

$$T_{\partial T_{-}}(\hat{u}_{T_{-}})|_{F} + T_{\partial T_{+}}(\hat{u}_{T_{+}})|_{F} = \mathbf{0},$$
(4.39)

and at every Neumann boundary face $F = \partial T_{-} \cap \partial \Omega_{N} \cap H_{F} \in \mathcal{F}_{N}^{\partial}$:

$$\boldsymbol{T}_{\partial T_{-}}(\hat{\boldsymbol{u}}_{T_{-}})|_{F} + \boldsymbol{\Pi}_{F}^{k}(\boldsymbol{g}_{N}) = \boldsymbol{0}.$$

$$(4.40)$$

(ii) Balance with the source term in every mesh cell $T \in \mathcal{T}$: For all $\boldsymbol{q} \in \mathbf{P}_d^k(T)$,

$$(\boldsymbol{\sigma}(\boldsymbol{\varepsilon}(\boldsymbol{U}_{T}(\hat{\boldsymbol{u}}_{T}))), \boldsymbol{\varepsilon}(\boldsymbol{q}))_{\boldsymbol{L}^{2}(T)} + (\boldsymbol{T}_{\partial T}(\hat{\boldsymbol{u}}_{T}), \boldsymbol{q})_{\boldsymbol{L}^{2}(\partial T)} = (f, \boldsymbol{q})_{\boldsymbol{L}^{2}(T)}.$$
(4.41)

(iii) (4.39)-(4.40)-(4.41) are an equivalent rewriting of (4.34).

Remark 4.5 (Literature). HHO methods for linear elasticity were introduced in [77]. HDG methods for linear elasticity were developed, among others, in [139, 126, 98], weak Galerkin methods in [146], and a hybridizable weakly conforming Galerkin method in [114].

4.2.3 Stability and error analysis

The stability and error analysis relies on the vector-valued version of the inequalities from Sect. 2.1. In particular, we need the multiplicative trace inequality from Lemma 2.2 and the discrete inverse inequalities from Lemma 2.4. Moreover, in addition to the local Poincaré–Steklov inequality from Lemma 2.1, we need the following local Korn inequality (see [22, App. A.1]): There is C_{κ} such that for all $T \in \mathcal{T}$,

$$\|\nabla \boldsymbol{\nu}\|_{\boldsymbol{L}^{2}(T)} \leq C_{\kappa} \|\boldsymbol{\varepsilon}(\boldsymbol{\nu})\|_{\boldsymbol{L}^{2}(T)}, \quad \forall \boldsymbol{\nu} \in \boldsymbol{H}^{1}(T)^{\perp},$$

$$(4.42)$$

with $H^1(T)^{\perp} := \{ \mathbf{v} \in H^1(T) \mid \Pi^0_T(\mathbf{v}) = \mathbf{0}, \Pi^0_T(\nabla_{ss}\mathbf{v}) = \mathbf{0} \}$. Combining the local Poincaré–Steklov and Korn inequalities yields $\|\mathbf{v}\|_{L^2(T)} \leq C_{\text{ps}}C_{\text{K}}h_T \|\mathbf{\varepsilon}(\mathbf{v})\|_{L^2(T)}$ for all $\mathbf{v} \in H^1(T)^{\perp}$.

Lemma 4.6 (Stability). Equip \hat{V}_T^k with the seminorm $|\hat{v}_T|_{\varepsilon,T}^2 := \|\varepsilon(v_T)\|_{L^2(T)}^2 + h_T^{-1} \|v_T - v_{\partial T}\|_{L^2(\partial T)}^2$. Assume $k \ge 1$. There are $0 < \alpha \le \omega < +\infty$ such that for all $T \in \mathcal{T}$ and all $\hat{v}_T \in \hat{V}_T^k$,

$$\alpha |\hat{\boldsymbol{v}}_T|_{\boldsymbol{\varepsilon},T}^2 \leq \|\boldsymbol{\varepsilon}(\boldsymbol{U}_T(\hat{\boldsymbol{v}}_T))\|_{\boldsymbol{L}^2(T)}^2 + h_T^{-1} \|\boldsymbol{S}_{\partial T}(\hat{\boldsymbol{v}}_T)\|_{\boldsymbol{L}^2(\partial T)}^2 \leq \omega |\hat{\boldsymbol{v}}_T|_{\boldsymbol{\varepsilon},T}^2.$$
(4.43)

Proof. The only difference with the proof of Lemma 2.6 arises in the proof of (2.13) when bounding $(I - \Pi_T^k)(U_T(\hat{v}_T))$. We first notice that there is (a unique) $\mathbf{r}_U \in \mathbf{R}\mathbf{M}$ such that $\Pi_T^0(U_T(\hat{v}_T) - \mathbf{r}_U) = \mathbf{0}$ and $\Pi_T^0(\nabla_{ss}(U_T(\hat{v}_T) - \mathbf{r}_U)) = \mathbf{0}$. Since $(I - \Pi_T^k)(\mathbf{r}_U) = \mathbf{0}$ (because $k \ge 1$), $U_T(\hat{v}_T) - \mathbf{r}_U \in \mathbf{H}^1(T)^{\perp}$, and $\varepsilon(\mathbf{r}_U) = \mathbf{0}$, we infer that

$$\begin{aligned} \|(I - \Pi_T^k)(U_T(\hat{v}_T))\|_{L^2(T)} &= \|(I - \Pi_T^k)(U_T(\hat{v}_T) - r_U)\|_{L^2(T)} \le \|U_T(\hat{v}_T) - r_U\|_{L^2(T)} \\ &\le C_{\text{PS}}C_{\kappa}h_T \|\varepsilon(U_T(\hat{v}_T) - r_U)\|_{L^2(T)} = Ch_T \|\varepsilon(U_T(\hat{v}_T))\|_{L^2(T)}, \end{aligned}$$

owing to the combined Poincaré–Steklov and Korn inequalities. All the other arguments in the proof are the vector-valued version of those invoked for Lemma 2.6. \Box

Lemma 4.7 (Coercivity, well-posedness). The map $\hat{V}_{h,0}^k \ni \hat{v}_h \mapsto \|\hat{v}_h\|_{\varepsilon,h} := \left(\sum_{T \in \mathcal{T}} |\hat{v}_T|_{\varepsilon,T}^2\right)^{\frac{1}{2}} \in [0, +\infty)$ defines a norm on $\hat{V}_{h,0}^k$. Moreover, the discrete bilinear form a_h satisfies the coercivity property

$$a_h(\hat{\mathbf{v}}_h, \hat{\mathbf{v}}_h) \ge 2\mu \|\hat{\mathbf{v}}_h\|_{\varepsilon,h}^2, \quad \forall \hat{\mathbf{v}}_h \in \hat{V}_{h,0}^k, \tag{4.44}$$

and the discrete problem (4.34) is well-posed.

Proof. The only nontrivial property is the definiteness of the map. Let $\hat{\mathbf{v}}_h \in \hat{\mathbf{V}}_{h,0}^k$ be such that $\|\hat{\mathbf{v}}_h\|_{\varepsilon,h} = 0$. Then, for all $T \in \mathcal{T}$, \mathbf{v}_T is a rigid displacement whose trace on ∂T is $\mathbf{v}_{\partial T}$. Since two rigid displacements that coincide on a mesh face are identical, we infer that \mathbf{v}_T is a global rigid displacement, and since $\mathbf{v}_F = \mathbf{0}$ for all $F \in \mathcal{F}_D^\partial$, we conclude that \mathbf{v}_T and \mathbf{v}_T are zero. Hence, $\|\cdot\|_{\varepsilon,h}$ defines a norm on $\hat{\mathbf{V}}_{h,0}^k$. The coercivity property (4.44) follows by summing over the mesh cells the lower bound from Lemma 4.6 and recalling that $\lambda \ge 0$ by assumption. Finally, the well-posedness of (4.34) results from the Lax–Milgram lemma.

To derive an error estimate, we introduce the consistency error such that

$$\langle \delta_h, \hat{\boldsymbol{w}}_h \rangle := \ell_h(\hat{\boldsymbol{w}}_h) - a_h(\hat{\boldsymbol{I}}_h^k(\boldsymbol{u}), \hat{\boldsymbol{w}}_h), \quad \forall \hat{\boldsymbol{w}}_h \in \hat{\boldsymbol{V}}_{h,0}^k,$$
(4.45)

and we bound the dual norm $\|\delta_h\|_* := \sup_{\hat{\boldsymbol{w}}_h \in \hat{\boldsymbol{V}}_{h,0}^k} \frac{|\langle \delta_h, \hat{\boldsymbol{w}}_h \rangle|}{\|\hat{\boldsymbol{w}}_h\|_{\varepsilon,h}}$. For all $T \in \mathcal{T}$ and all $\boldsymbol{v} \in \boldsymbol{H}^{1+r}(T), \phi \in H^{1+r}(T), \tau > \frac{1}{2}$, we define the local (semi)norms

$$|\mathbf{v}|_{\sharp,T} := \|\boldsymbol{\varepsilon}(\mathbf{v})\|_{L^{2}(T)} + h_{T}^{\frac{1}{2}}\|\boldsymbol{\varepsilon}(\mathbf{v})\|_{L^{2}(\partial T)}, \quad \|\phi\|_{\dagger,T} := \|\phi\|_{L^{2}(T)} + h_{T}^{\frac{1}{2}}\|\phi\|_{L^{2}(\partial T)}.$$
(4.46)

The global counterparts are $|\mathbf{v}|_{\sharp,\mathcal{T}} := \left(\sum_{T \in \mathcal{T}} |\mathbf{v}|_{\sharp,T}^2\right)^{\frac{1}{2}}$ for all $\mathbf{v} \in \mathbf{H}^{1+r}(\mathcal{T})$ and $\|\phi\|_{\dagger,\mathcal{T}} := \left(\sum_{T \in \mathcal{T}} \|\phi\|_{\dagger,T}^2\right)^{\frac{1}{2}}$ for all $\phi \in H^{1+r}(\mathcal{T})$. Let $\mathcal{E}_{\mathcal{T}}^{k+1}$ be the global elliptic strain projection such that $\mathcal{E}_{\mathcal{T}}^{k+1}(\mathbf{v})|_T = \mathcal{E}_T^{k+1}(\mathbf{v}|_T)$ for all $T \in \mathcal{T}$ and all $\mathbf{v} \in \mathbf{H}^1(\Omega)$.

Lemma 4.8 (Consistency). Assume that the exact solution satisfies $u \in H^{1+r}(\Omega)$, $r > \frac{1}{2}$. There is C, uniform with respect to μ and λ , such that

$$\|\delta_h\|_* \le C(\mu |\boldsymbol{u} - \mathcal{E}_{\mathcal{T}}^{k+1}(\boldsymbol{u})|_{\sharp,\mathcal{T}} + \lambda \|\nabla \cdot \boldsymbol{u} - \Pi_{\mathcal{T}}^k (\nabla \cdot \boldsymbol{u})\|_{\dagger,\mathcal{T}}).$$

$$(4.47)$$

Proof. Since the exact solution satisfies $-\nabla \cdot \sigma(\varepsilon(u)) = f$ in Ω and $\sigma(\varepsilon(u))n = g_N$ on $\partial \Omega_N$, integrating by parts and using that the normal component of $\sigma(\varepsilon(u))$ is single-valued at every mesh interface and that w_F vanishes at every Dirichlet boundary face, we infer that

$$\ell(\hat{w}_h) = \sum_{T \in \mathcal{T}} \left((\sigma(\varepsilon(u)), \varepsilon(w_T))_{L^2(T)} - (\sigma(\varepsilon(u))n_T, w_T)_{L^2(\partial T)} \right) + (g_N, w_{\mathcal{T}})_{L^2(\partial \Omega_N)}$$
$$= \sum_{T \in \mathcal{T}} \left((\sigma(\varepsilon(u)), \varepsilon(w_T))_{L^2(T)} + (\sigma(\varepsilon(u))n_T, w_{\partial T} - w_T)_{L^2(\partial T)} \right).$$

Similar manipulations to the Poisson model problem (see the proof of Lemma 2.8) and the commuting property from Lemma 4.3 give $\langle \delta_h, \hat{w}_h \rangle = -\sum_{T \in \mathcal{T}} (\mathfrak{T}_{1,T} + \mathfrak{T}_{2,T} + \mathfrak{T}_{3,T})$, where

$$\begin{split} \mathfrak{T}_{1,T} &:= 2\mu(\varepsilon(\boldsymbol{u} - \mathcal{E}_T^{k+1}(\boldsymbol{u}))\boldsymbol{n}_T, \boldsymbol{w}_T - \boldsymbol{w}_{\partial T})_{\boldsymbol{L}^2(\partial T)}, \\ \mathfrak{T}_{2,T} &:= \lambda((\nabla \cdot \boldsymbol{u} - \Pi_T^k(\nabla \cdot \boldsymbol{u})))\boldsymbol{n}_T, \boldsymbol{w}_T - \boldsymbol{w}_{\partial T})_{\boldsymbol{L}^2(\partial T)}, \\ \mathfrak{T}_{3,T} &:= 2\mu h_T^{-1}(\boldsymbol{S}_{\partial T}(\hat{\boldsymbol{I}}_T^k(\boldsymbol{u})), \boldsymbol{S}_{\partial T}(\hat{\boldsymbol{w}}_T))_{\boldsymbol{L}^2(\partial T)}. \end{split}$$

The first two terms are bounded by using the Cauchy–Schwarz inequality. The third term is bounded by proceeding as in the proof of Lemma 2.7, except that we additionally invoke the local Korn inequality (4.42).

As in Lemma 2.9 for the Poisson model problem, stability (Lemma 4.7) and consistency (Lemma 4.8) imply the bound

$$\mu \| \hat{\boldsymbol{e}}_h \|_{\boldsymbol{\varepsilon},h} \le C \big(\mu |\boldsymbol{u} - \boldsymbol{\mathcal{E}}_{\mathcal{T}}^{k+1}(\boldsymbol{u})|_{\sharp,\mathcal{T}} + \lambda \| \nabla \cdot \boldsymbol{u} - \Pi_{\mathcal{T}}^k (\nabla \cdot \boldsymbol{u}) \|_{\dagger,\mathcal{T}} \big), \tag{4.48}$$

with the discrete error $\hat{\boldsymbol{e}}_h := \hat{\boldsymbol{u}}_h - \hat{\boldsymbol{I}}_h^k(\boldsymbol{u})$. Using the triangle inequality and the approximation properties of the elliptic strain projection (see [22, App. A.2]) leads, as in Theorem 2.10, to the following energy-error estimate. In the spirit of Sect. 2.4, we use the notation $|h^{\alpha}\boldsymbol{\phi}|_{\boldsymbol{H}^{\beta}(\mathcal{T})} := \left(\sum_{T \in \mathcal{T}} h_T^{2\alpha} |\boldsymbol{\phi}|_{\boldsymbol{H}^{\beta}(T)}^2\right)^{\frac{1}{2}}$ for $\boldsymbol{\phi} \in \boldsymbol{H}^{\beta}(\mathcal{T})$, and we let $\boldsymbol{\varepsilon}_{\mathcal{T}}$ denote the strain operator applied cellwise (i.e., using the broken gradient).

Theorem 4.9 (Energy-error estimate). Let $u \in V_D$ be the exact solution and let $\hat{u}_h \in \hat{V}_{h,D}^k$ be the HHO solution solving (4.34). Assume that $u \in H^{1+r}(\Omega)$, $r > \frac{1}{2}$. There is C, uniform with respect to μ and λ , such that

$$\mu \| \boldsymbol{\varepsilon}_{\mathcal{T}}(\boldsymbol{u} - \boldsymbol{U}_{\mathcal{T}}(\boldsymbol{\hat{u}}_h)) \|_{\boldsymbol{L}^2(\Omega)} \le C \big(\mu | \boldsymbol{u} - \boldsymbol{\mathcal{E}}_{\mathcal{T}}^{k+1}(\boldsymbol{u})|_{\sharp,\mathcal{T}} + \lambda \| \nabla \cdot \boldsymbol{u} - \Pi_{\mathcal{T}}^k (\nabla \cdot \boldsymbol{u}) \|_{\dagger,\mathcal{T}} \big).$$
(4.49)

Moreover, if $\boldsymbol{u} \in \boldsymbol{H}^{t+1}(\mathcal{T})$ and $\nabla \cdot \boldsymbol{u} \in H^t(\mathcal{T})$ for some $t \in [\frac{1}{2}, k+1]$, we have

$$\mu \| \boldsymbol{\varepsilon}_{\mathcal{T}}(\boldsymbol{u} - \boldsymbol{U}_{\mathcal{T}}(\boldsymbol{\hat{u}}_h)) \|_{\boldsymbol{L}^2(\Omega)} \le C \big(\mu | h^t \boldsymbol{u} |_{\boldsymbol{H}^{t+1}(\mathcal{T})} + \lambda | h^t \nabla \cdot \boldsymbol{u} |_{H^t(\mathcal{T})} \big).$$
(4.50)

Remark 4.10 (Quasi-incompressible limit). The remarkable fact about the error estimates (4.49)-(4.50) is that the right-hand side depends on the second Lamé parameter λ only through the smoothness of $\nabla \cdot \boldsymbol{u}$. Furthermore, the incompressible limit (i.e., the Stokes equations) can be treated by introducing a pressure variable attached to the mesh cells [6]. The pressure unknowns, up to the cell mean-value, can be locally eliminated together with the cell velocity unknowns by static condensation. Moreover, as shown in [81], the discretization can be made pressure-robust.

An improved L^2 -error estimate can be derived by adapting the arguments presented in Sect. 2.5. We assume the following elliptic regularity property: There are a constant C_{ell} and a regularity pickup index $s \in (\frac{1}{2}, 1]$ such that for all $g \in L^2(\Omega)$, the unique field $\zeta_g \in V_0$ such that $a(v, \zeta_g) = (v, g)_{L^2(\Omega)}$ for all $v \in V_0$ satisfies the regularity estimate $\mu \| \zeta_g \|_{H^{1+s}(\Omega)} + \lambda \| \nabla \cdot \zeta_g \|_{H^s(\Omega)} \leq C_{\text{ell}} \ell_{\Omega}^2 \| g \|_{L^2(\Omega)}$. Then, proceeding as in the proof of Lemma 2.11 (see also [77] for the original arguments) leads to the following discrete L^2 -error estimate: There is C, uniform with respect to μ and λ , such that

$$\mu \|\boldsymbol{e}_{\mathcal{T}}\|_{\Omega} \leq C\ell_{\Omega}^{1-s}h^{s}\Big(\mu\|\boldsymbol{u}-\boldsymbol{\mathcal{E}}_{\mathcal{T}}^{k+1}(\boldsymbol{u})\|_{\sharp,\mathcal{T}} + \max(\mu,\lambda)\|\nabla\cdot\boldsymbol{u}-\Pi_{\mathcal{T}}^{k}(\nabla\cdot\boldsymbol{u})\|_{\dagger,\mathcal{T}} + h\|\boldsymbol{f}-\Pi_{T}^{k}(\boldsymbol{f})\|_{\boldsymbol{L}^{2}(\Omega)} + h^{\frac{1}{2}}\|\boldsymbol{g}_{\mathrm{N}}-\Pi_{\mathcal{F}_{\mathrm{N}}^{\partial}}^{k}(\boldsymbol{g}_{\mathrm{N}})\|_{\boldsymbol{L}^{2}(\partial\Omega_{\mathrm{N}})}\Big).$$

$$(4.51)$$

4.3 HHO methods for hyperelasticity

The goal of this section is to present and analyze two HHO methods to discretize the hyperelasticity problem introduced in Sect. 4.1.2. Following the ideas outlined in Sect. 3.1, we consider (i) a stabilized HHO method reconstructing the deformation gradient in $\mathbb{P}_d^k(T; \mathbb{R}^{d \times d})$ and (ii) an unstabilized method reconstructing the deformation gradient in a larger polynomial space built using Raviart–Thomas polynomials. For both methods, the discrete setting is the same as the one considered for the linear elasticity problem (see Sect. 4.2.1): the mesh \mathcal{T} satisfies the assumptions stated therein, the discrete unknowns belong to the local space $\hat{V}_T^k := \mathbb{P}_d^k(T) \times \mathbb{P}_{d-1}^k(\mathcal{F}_T)$ defined in (4.22) for every mesh cell $T \in \mathcal{T}$ and a polynomial degree $k \ge 1$, and the global HHO space is the space $\hat{V}_h^k := V_{\mathcal{T}}^k \times V_{\mathcal{F}}^k$ defined in (4.23) together with the subspaces $\hat{V}_{h,D}^k := V_{\mathcal{T}}^k \times V_{\mathcal{F},D}^k$ and $\hat{V}_{h,0}^k := V_{\mathcal{T}}^k \times V_{\mathcal{F},0}^k$ related to the enforcement of the Dirichlet boundary condition (see (4.32)-(4.33)).

4.3.1 The stabilized HHO method

The local gradient reconstruction operator $G_T : \hat{V}_T^k \to \mathbb{P}_d^k(T; \mathbb{R}^{d \times d})$ is such that for all $\hat{v}_T \in \hat{V}_T^k$, $G_T(\hat{v}_T) \in \mathbb{P}_d^k(T; \mathbb{R}^{d \times d})$ is uniquely determined by the equations

$$(\boldsymbol{G}_{T}(\boldsymbol{\hat{v}}_{T}),\boldsymbol{q})_{\boldsymbol{L}^{2}(T)} = -(\boldsymbol{v}_{T},\boldsymbol{\nabla}\cdot\boldsymbol{q})_{\boldsymbol{L}^{2}(T)} + (\boldsymbol{v}_{\partial T},\boldsymbol{q}\,\boldsymbol{n}_{T})_{\boldsymbol{L}^{2}(\partial T)}, \quad \forall \boldsymbol{q} \in \mathbb{P}_{d}^{k}(T;\mathbb{R}^{d\times d}).$$
(4.52)

To compute $G_T(\hat{v}_T)$, it suffices to invert the mass matrix associated with the scalar-valued polynomial space $\mathbb{P}^k_d(T)$ since only the right-hand side changes when computing each entry of the tensor $G_T(\hat{v}_T)$. Notice in passing that

$$\operatorname{tr}(\boldsymbol{G}_T(\hat{\boldsymbol{v}}_T)) = D_T(\hat{\boldsymbol{v}}_T), \quad \forall \hat{\boldsymbol{v}}_T \in \hat{\boldsymbol{V}}_T^k, \tag{4.53}$$

where D_T is the divergence reconstruction operator defined in (4.28) (take in (4.52) $\boldsymbol{q} := q\boldsymbol{I}_d$ with q arbitrary in $\mathbb{P}_d^k(T)$). Moreover, proceeding as in the proof of Lemma 3.1(ii), one readily verifies that

$$\boldsymbol{G}_{T}(\boldsymbol{\hat{I}}_{T}^{k}(\boldsymbol{v})) = \boldsymbol{\Pi}_{T}^{k}(\boldsymbol{\nabla}\boldsymbol{v}), \tag{4.54}$$

for all $v \in H^1(T)$, where Π_T^k is the L^2 -orthogonal projection onto $\mathbb{P}_d^k(T; \mathbb{R}^{d \times d})$ and the local reduction operator $\hat{I}_T^k : H^1(T) \to \hat{V}_T^k$ is defined in (4.24). Finally, the stabilization operator $S_{\partial T} : \hat{V}_T^k \to \mathbb{P}_{d-1}^k(\mathcal{F}_T)$ is defined in (4.30) as for linear elasticity (another possibility is to define it as the vector-valued version of the one used for the Poisson model problem in (1.20)). Adapting the arguments in the proof of Lemma 2.6 leads to the following result.

Lemma 4.11 (Stability). Equip \hat{V}_T^k with the seminorm $|\hat{v}_T|_{\hat{V}_T^k}^2 := \|\nabla v_T\|_{L^2(T)}^2 + h_T^{-1} \|v_T - v_{\partial T}\|_{L^2(\partial T)}^2$. There are $0 < \alpha \le \omega < +\infty$ such that for all $T \in \mathcal{T}$ and all $\hat{v}_T \in \hat{V}_T^k$,

$$\alpha |\hat{\mathbf{v}}_{T}|_{\hat{\mathbf{V}}_{T}^{k}}^{2} \leq \|\mathbf{G}_{T}(\hat{\mathbf{v}}_{T})\|_{L^{2}(T)}^{2} + h_{T}^{-1} \|\mathbf{S}_{\partial T}(\hat{\mathbf{v}}_{T})\|_{L^{2}(\partial T)}^{2} \leq \omega |\hat{\mathbf{v}}_{T}|_{\hat{\mathbf{V}}_{T}^{k}}^{2}.$$
(4.55)

For all $\hat{v}_T \in \hat{V}_T^k$, we reconstruct the deformation gradient in every mesh cell $T \in \mathcal{T}$ as

$$\boldsymbol{F}_T(\boldsymbol{\hat{v}}_T) \coloneqq \boldsymbol{I}_d + \boldsymbol{G}_T(\boldsymbol{\hat{v}}_T). \tag{4.56}$$

For all $\hat{v}_h \in \hat{V}_h^k$, we define the global reconstructions $F_{\mathcal{T}}(\hat{v}_h)$ and $G_{\mathcal{T}}(\hat{v}_h)$ such that

$$F_{\mathcal{T}}(\hat{\mathbf{v}}_h)_{|T} := F_T(\hat{\mathbf{v}}_T), \quad G_{\mathcal{T}}(\hat{\mathbf{v}}_h)_{|T} := G_T(\hat{\mathbf{v}}_T), \quad \forall T \in \mathcal{T},$$
(4.57)

so that $F_{\mathcal{T}}(\hat{\mathbf{v}}_h) = \mathbf{I}_d + \mathbf{G}_{\mathcal{T}}(\hat{\mathbf{v}}_h)$. Recalling the linear form $\ell_h(\hat{\mathbf{v}}_h) := (\mathbf{f}, \mathbf{v}_{\mathcal{T}})_{\mathbf{L}^2(\Omega)} + (\mathbf{g}_N, \mathbf{v}_{\mathcal{T}})_{\mathbf{L}^2(\partial\Omega_N)}$ from (4.34) and the stabilization bilinear form s_h from (4.36), we define the discrete energy functional $\mathfrak{E}_h : \hat{\mathbf{V}}_{h,D}^k \to \mathbb{R}$ such that (compare with (4.20))

$$\mathfrak{E}_{h}(\hat{\boldsymbol{v}}_{h}) \coloneqq \int_{\Omega} \Psi(\boldsymbol{F}_{\mathcal{T}}(\hat{\boldsymbol{v}}_{h})) \,\mathrm{d}\boldsymbol{x} + \beta_{0} \mu s_{h}(\hat{\boldsymbol{v}}_{h}, \hat{\boldsymbol{v}}_{h}) - \ell_{h}(\hat{\boldsymbol{v}}_{h}), \tag{4.58}$$

with a non-dimensional positive weight $\beta_0 > 0$. For linear elasticity, a simple choice (considered in (4.35)) is $\beta_0 = 1$; for finite deformations of hyperelastic materials, the choice of β_0 is further discussed in Remark 4.17. The discrete problem consists in seeking the stationary points in $\hat{V}_{h,D}^k$ of the discrete energy functional \mathfrak{E}_h : Find $\hat{u}_h \in \hat{V}_{h,D}^k$ such that (compare with (4.21))

$$(\boldsymbol{P}(\boldsymbol{F}_{\mathcal{T}}(\boldsymbol{\hat{u}}_{h})), \boldsymbol{G}_{\mathcal{T}}(\boldsymbol{\hat{w}}_{h}))_{\boldsymbol{L}^{2}(\Omega)} + 2\beta_{0}\mu s_{h}(\boldsymbol{\hat{u}}_{h}, \boldsymbol{\hat{w}}_{h}) = \ell_{h}(\boldsymbol{\hat{w}}_{h}), \quad \forall \boldsymbol{\hat{w}}_{h} \in \boldsymbol{\hat{V}}_{h,0}^{k}.$$
(4.59)

As for the linear elasticity problem, the discrete problem (4.59) can be reformulated in terms of equilibrated tractions. Let $\tilde{S}_{\partial T} : \mathbb{P}^k_{d-1}(\mathcal{F}_T) \to \mathbb{P}^k_{d-1}(\mathcal{F}_T)$ be defined in (4.37) and let $\tilde{S}^*_{\partial T} : \mathbb{P}^k_{d-1}(\mathcal{F}_T) \to \mathbb{P}^k_{d-1}(\mathcal{F}_T)$

be its adjoint. For all $\hat{v}_h \in \hat{V}_h^k$, we define numerical tractions $T_{\partial T}(\hat{v}_T) \in \mathbb{P}_{d-1}^k(\mathcal{F}_T)$ at the boundary of every mesh cell $T \in \mathcal{T}$ by setting

$$\boldsymbol{T}_{\partial T}(\boldsymbol{\hat{v}}_T) \coloneqq -\boldsymbol{\Pi}_T^k (\boldsymbol{P}(\boldsymbol{F}_T(\boldsymbol{\hat{v}}_T)))_{|\partial T} \boldsymbol{n}_T + 2\beta_0 \mu h_T^{-1} (\boldsymbol{\tilde{S}}_{\partial T}^* \circ \boldsymbol{\tilde{S}}_{\partial T}) (\boldsymbol{v}_T|_{\partial T} - \boldsymbol{v}_{\partial T}).$$
(4.60)

A direct adaptation of the proof of Proposition 1.11 establishes the following result.

Proposition 4.12 (Rewriting with tractions). Let $\hat{u}_h \in \hat{V}_{h,D}^k$ solve (4.59) and let the tractions $T_{\partial T}(\hat{u}_T) \in \mathbb{P}_{d-1}^k(\mathcal{F}_T)$ be defined as in (4.60) for all $T \in \mathcal{T}$. The following holds:

(i) Equilibrium at every mesh interface $F = \partial T_- \cap \partial T_+ \cap H_F \in \mathcal{F}^\circ$ and at every Neumann boundary face $F = \partial T_- \cap \partial \Omega_N \cap H_F \in \mathcal{F}_N^\partial$: (4.39) and (4.40) hold true.

(ii) Balance with the source term in every mesh cell $T \in \mathcal{T}$: For all $q \in \mathbb{P}_d^k(T)$,

$$(P(F_T(\hat{u}_T)), \nabla q)_{L^2(T)} + (T_{\partial T}(\hat{u}_T), q)_{L^2(\partial T)} = (f, q)_{L^2(T)}.$$
(4.61)

(iii) The above identities are an equivalent rewriting of (4.59) that fully characterizes any HHO solution $\hat{u}_h \in \hat{V}_{h,D}^k$.

Remark 4.13 (Literature). HHO methods for hyperelastic materials undergoing finite deformations were introduced in [1], see also [26] for nonlinear elasticity and small deformations. HDG methods for nonlinear elasticity were developed in [138, 126, 111], discontinuous Galerkin methods in [144, 129, 143], gradient schemes in [86], virtual element methods in [50, 151], and a (low-order) hybrid dG method with conforming traces in [153].

4.3.2 The unstabilized HHO method

In nonlinear elasticity, the use of stabilization can lead to numerical difficulties since it is not clear beforehand how large the stabilization parameter ought to be; see [143, 50] for related discussions. Moreover, [111, Sect. 4] presents an example where spurious solutions can appear in an HDG discretization if the stabilization parameter is not large enough. Motivated by these observations, we present in this section the unstabilized HHO method devised in [1]. We assume for simplicity that the mesh is simplicial.

Let $T \in \mathcal{T}$ and let $k \ge 1$. Let us set

$$\mathbf{RT}_{d}^{k}(T; \mathbb{R}^{d \times d}) := \mathbb{P}_{d}^{k}(T; \mathbb{R}^{d \times d}) \oplus (\tilde{\mathbb{P}}_{d}^{k}(T; \mathbb{R}^{d}) \otimes \mathbf{x}),$$
(4.62)

where $\tilde{\mathbb{P}}_{d}^{k}(T; \mathbb{R}^{d})$ is the space composed of the restriction to *T* of \mathbb{R}^{d} -valued *d*-variate homogeneous polynomials of degree *k*. The local gradient reconstruction operator $G_{T}^{\text{RT}}: \hat{V}_{T}^{k} \to \mathbb{R}\mathbb{T}_{d}^{k}(T; \mathbb{R}^{d \times d})$ is such that for all $\hat{v}_{T} \in \hat{V}_{T}^{k}, G_{T}^{\text{RT}}(\hat{v}_{T}) \in \mathbb{R}\mathbb{T}_{d}^{k}(T; \mathbb{R}^{d \times d})$ is uniquely determined by the equations

$$(\boldsymbol{G}_{T}^{\text{RT}}(\boldsymbol{\hat{v}}_{T}), \boldsymbol{q})_{\boldsymbol{L}^{2}(T)} = -(\boldsymbol{v}_{T}, \boldsymbol{\nabla} \cdot \boldsymbol{q})_{\boldsymbol{L}^{2}(T)} + (\boldsymbol{v}_{\partial T}, \boldsymbol{q} \boldsymbol{n}_{T})_{\boldsymbol{L}^{2}(\partial T)}, \quad \forall \boldsymbol{q} \in \mathbb{RT}_{d}^{k}(T; \mathbb{R}^{d \times d}).$$
(4.63)

In practice, the lines of $G_T^{\text{RT}}(\hat{v}_T)$ can be computed separately by inverting the mass matrix associated with the space $\mathbb{RT}_d^k(T; \mathbb{R}^d)$. Notice that the size of the linear system resulting from (4.63) is larger than the one resulting from (4.52); the respective sizes are $d\binom{k+d}{d} + \binom{k+d-1}{d-1}$ vs. $\binom{k+d}{d}$, e.g., 15 vs. 4 for d = 3, k = 1 and 36 vs. 10 for d = 3, k = 2. Adapting the arguments of the proof of Lemma 3.2(ii) to the tensor-valued case shows that

$$\boldsymbol{G}_{T}^{\text{RT}}(\boldsymbol{\hat{I}}_{T}^{k}(\boldsymbol{\nu})) = \boldsymbol{\Pi}_{T}^{k}(\boldsymbol{\nabla}\boldsymbol{\nu}), \tag{4.64}$$

for all $v \in H^1(T)$, where Π_T^k is the L^2 -orthogonal projection onto $\mathbb{P}_d^k(T; \mathbb{R}^{d \times d})$ and the local reduction operator $\hat{I}_T^k : H^1(T) \to \hat{V}_T^k$ is defined in (4.24). Adapting the arguments of the proof of Lemma 3.2(iii) for the lower bound and proceeding as usual for the upper bound leads to the following result.

Lemma 4.14 (Stability). Recall the seminorm $|\cdot|_{\hat{V}_T^k}$ from Lemma 4.11. There are $0 < \alpha \le \omega < +\infty$ such that $\alpha |\hat{\mathbf{v}}_T|_{\hat{V}_T^k}^2 \le ||\mathbf{G}_T(\hat{\mathbf{v}}_T))||_{L^2(T)}^2 \le \omega |\hat{\mathbf{v}}_T|_{\hat{V}_T^k}^2$ for all $T \in \mathcal{T}$ and all $\hat{\mathbf{v}}_T \in \hat{V}_T^k$.

For all $\hat{v}_T \in \hat{V}_T^k$, we now reconstruct the deformation gradient in every mesh cell $T \in \mathcal{T}$ as

$$\boldsymbol{F}_T^{\text{RT}}(\boldsymbol{\hat{\nu}}_T) := \boldsymbol{I}_d + \boldsymbol{G}_T^{\text{RT}}(\boldsymbol{\hat{\nu}}_T).$$
(4.65)

For all $\hat{v}_h \in \hat{V}_h^k$, we define the global reconstructions $F_T^{RT}(\hat{v}_h)$ and $G_T^{RT}(\hat{v}_h)$ such that

$$F_{\mathcal{T}}^{\text{RT}}(\hat{v}_h)|_T := F_T^{\text{RT}}(\hat{v}_T), \quad G_{\mathcal{T}}^{\text{RT}}(\hat{v}_h)|_T := G_T^{\text{RT}}(\hat{v}_T), \quad \forall T \in \mathcal{T},$$
(4.66)

so that $F_{\mathcal{T}}^{\text{RT}}(\hat{v}_h) = I_d + G_{\mathcal{T}}^{\text{RT}}(\hat{v}_h)$. Recalling the linear form $\ell_h(\hat{v}_h) := (f, v_{\mathcal{T}})_{L^2(\Omega)} + (g_N, v_{\mathcal{T}})_{L^2(\partial\Omega_N)}$ (see (4.34)), we define the discrete energy functional $\mathfrak{E}_h : \hat{V}_{h,D}^k \to \mathbb{R}$ such that (compare with (4.58); we use the same notation for simplicity)

$$\mathfrak{E}_{h}(\hat{\boldsymbol{v}}_{h}) \coloneqq \int_{\Omega} \Psi(\boldsymbol{F}_{\mathcal{T}}^{\mathtt{RT}}(\hat{\boldsymbol{v}}_{h})) \,\mathrm{d}\boldsymbol{x} - \ell_{h}(\hat{\boldsymbol{v}}_{h}).$$
(4.67)

The discrete problem consists in seeking the stationary points in $\hat{V}_{h,D}^k$ of the discrete energy functional \mathfrak{E}_h : Find $\hat{u}_h \in \hat{V}_{h,D}^k$ such that (compare with (4.21))

$$(\boldsymbol{P}(\boldsymbol{F}_{\mathcal{T}}^{\text{RT}}(\boldsymbol{\hat{u}}_{h})), \boldsymbol{G}_{\mathcal{T}}^{\text{RT}}(\boldsymbol{\hat{w}}_{h}))_{\boldsymbol{L}^{2}(\Omega)} = \ell_{h}(\boldsymbol{\hat{w}}_{h}), \quad \forall \boldsymbol{\hat{w}}_{h} \in \boldsymbol{\hat{V}}_{h,0}^{k}.$$
(4.68)

The discrete problem (4.68) can be reformulated in terms of equilibrated tractions. For all $\hat{v}_h \in \hat{V}_h^k$, we can define numerical tractions $T_{\partial T}(\hat{v}_T) \in \mathbb{P}_{d-1}^k(\mathcal{F}_T)$ at the boundary of every mesh cell $T \in \mathcal{T}$ by setting

$$\boldsymbol{T}_{\partial T}(\boldsymbol{\hat{\nu}}_T) := -\boldsymbol{\Pi}_T^{\text{RT}}(\boldsymbol{P}(\boldsymbol{F}_T(\boldsymbol{\hat{\nu}}_T)))_{|\partial T}\boldsymbol{n}_T,$$
(4.69)

where $\Pi_T^{\mathbb{R}^T}$ denotes the L^2 -orthogonal projection onto $\mathbb{R}\mathbb{T}_d^k(T; \mathbb{R}^{d \times d})$. A direct adaptation of the proof of Proposition 1.11 establishes the following result.

Proposition 4.15 (Rewriting with tractions). Let $\hat{u}_h \in \hat{V}_{h,D}^k$ solve (4.68) and let the tractions $T_{\partial T}(\hat{u}_T) \in \mathbb{P}_{d-1}^k(\mathcal{F}_T)$ be defined as in (4.69) for all $T \in \mathcal{T}$. The following holds:

(i) Equilibrium at every mesh interface $F = \partial T_- \cap \partial T_+ \cap H_F \in \mathcal{F}^\circ$ and at every Neumann boundary face $F = \partial T_- \cap \partial \Omega_N \cap H_F \in \mathcal{F}_N^\partial$: (4.39) and (4.40) hold true.

(ii) Balance with the source term in every mesh cell $T \in \mathcal{T}$: For all $q \in \mathbf{P}_d^k(T)$,

$$(\mathbf{P}(\mathbf{F}_{T}(\hat{\mathbf{u}}_{T})), \nabla q)_{L^{2}(T)} + (\mathbf{T}_{\partial T}(\hat{\mathbf{u}}_{T}), q)_{L^{2}(\partial T)} = (f, q)_{L^{2}(T)}.$$
(4.70)

(iii) The above identities are an equivalent rewriting of (4.68).

Remark 4.16 (Divergence). Notice that the identity (4.53) no longer holds if the gradient is reconstructed using Raviart–Thomas polynomials. Instead, one only has $\Pi_T^k(\text{tr}(G_T(\hat{v}_T))) = D_T(\hat{v}_T)$ for all $\hat{v}_T \in \hat{V}_T^k$, indicating that a high-order perturbation may hamper robustness in the quasi-incompressible limit. So far, robustness was observed in the numerical experiments.

4.3.3 Nonlinear solver and static condensation

The nonlinear problems (4.59) and (4.68) can be solved by using Newton's method. This requires evaluating the fourth-order elastic modulus $\mathbb{A}(F) := \partial_{FF}^2 \Psi(F)$. In particular, for Neohookean materials (see (4.15)), we have

$$\mathbb{A}(\boldsymbol{F}) = \mu(\boldsymbol{I} \otimes \boldsymbol{I} + \boldsymbol{F}^{-\mathsf{T}} \otimes \boldsymbol{F}^{-1}) - \lambda \ln \boldsymbol{J} \boldsymbol{F}^{-\mathsf{T}} \otimes \boldsymbol{F}^{-1} + \lambda \boldsymbol{F}^{-\mathsf{T}} \otimes \boldsymbol{F}^{-\mathsf{T}},$$
(4.71)

with $(\boldsymbol{a} \otimes \boldsymbol{b})_{ijkl} := \boldsymbol{a}_{ij} \boldsymbol{b}_{kl}, (\boldsymbol{a} \otimes \boldsymbol{b})_{ijkl} := \boldsymbol{a}_{il} \boldsymbol{b}_{jk}$, and $(\boldsymbol{a} \otimes \boldsymbol{b})_{ijkl} := \boldsymbol{a}_{ik} \boldsymbol{b}_{jl}$, for all $1 \le i, j, k, l \le d$. Let $i \ge 0$ be the index of the Newton's iteration. Given an initial discrete displacement $\hat{\boldsymbol{u}}_h^0 \in \hat{\boldsymbol{V}}_{h,D}^k$, one computes at each Newton's iteration the incremental displacement $\delta \hat{\boldsymbol{u}}_h^i \in \hat{\boldsymbol{V}}_{h,0}^k$ and updates the discrete displacement as $\hat{\boldsymbol{u}}_h^{i+1} = \hat{\boldsymbol{u}}_h^i + \delta \hat{\boldsymbol{u}}_h^i$. The linear system of equations to be solved is

$$(\mathbb{A}(\boldsymbol{F}_{\mathcal{T}}^{*}(\hat{\boldsymbol{u}}_{h}^{i})):\boldsymbol{G}_{\mathcal{T}}^{*}(\delta\hat{\boldsymbol{u}}_{h}^{i}),\boldsymbol{G}_{\mathcal{T}}^{*}(\hat{\boldsymbol{w}}_{h}))_{\boldsymbol{L}^{2}(\Omega)}+2\beta_{0}\mu s_{h}(\delta\hat{\boldsymbol{u}}_{h}^{i},\hat{\boldsymbol{w}}_{h})=-\boldsymbol{R}_{h}^{i}(\hat{\boldsymbol{w}}_{h}), \qquad (4.72)$$

for all $\hat{w}_h \in \hat{V}_{h,0}^k$, with the residual term

$$R_{h}^{i}(\hat{w}_{h}) := (P(F_{\mathcal{T}}^{*}(\hat{u}_{h}^{i})), G_{\mathcal{T}}^{*}(\hat{w}_{h}))_{L^{2}(\Omega)} + 2\beta_{0}\mu s_{h}(\hat{u}_{h}^{i}, \hat{w}_{h}) - \ell_{h}(\hat{w}_{h}),$$
(4.73)

where $\beta_0 > 0$, $F_{\mathcal{T}}^* = F_{\mathcal{T}}$, and $G_{\mathcal{T}}^* = G_{\mathcal{T}}$ (see (4.57)) in the stabilized case and $\beta_0 = 0$, $F_{\mathcal{T}}^* = F_{\mathcal{T}}^{RT}$, and $G_{\mathcal{T}}^* = G_{\mathcal{T}}^{RT}$ (see (4.66)) in the unstabilized case. We notice that in both cases the cell unknowns can be eliminated locally by using static condensation at each Newton's iteration (4.72).

Remark 4.17 (Choice of β_0). To our knowledge, there is no general theory on the choice of β_0 in the case of finite deformations of hyperelastic materials. Following ideas developed in [143, 142, 14], one can consider to take (possibly in an adaptive fashion) the largest eigenvalue (in absolute value) of the elastic modulus \mathbb{A} . This choice introduces additional nonlinearities to be handled by Newton's method, and may require some relaxation. Another possibility discussed in [50] for virtual element methods is based on the trace of the Hessian of the isochoric part of the strain-energy density. Such an approach bears similarities with the classic selective integration for FEM, and for Neohookean materials, this choice implies to take $\beta_0 = 1$. Finally, we mention that too large values of the stabilization parameter β_0 can deteriorate the condition number of the stiffness matrix and can cause numerical instabilities in Newton's method.

4.4 Numerical examples

We present two examples that are close to industrial simulations: one for linear elasticity, a perforated strip subjected to uniaxial extension, and one for hyperelasticity, the pinching of a pipe. The material parameters are $\mu = 23.3$ MPa and $\lambda = 11650$ MPa, which correspond to a Young modulus E = 70 MPa and a Poisson ratio $\nu = 0.499$. Both simulations are in the quasi-incompressible regime to show the robustess of HHO methods.

We first consider a strip of width 2L = 200 mm and height 2H = 360 mm. The strip is perforated in its middle by a circular hole of radius R = 50 mm, and is subjected to a uniaxial extension $\delta = 5$ mm at its top and bottom ends. We consider the linear elasticity model. For symmetry reasons, only one quarter of the strip is discretized. The Euclidean norm of the displacement field and the trace of stress tensor are plotted in Fig. 4.2 for k = 1 on a mesh composed of 536 cells with hanging nodes. There is no sign of volumetric locking, thereby comfirming the robustness of HHO methods in the quasi-incompressible limit.

The second numerical example is the pinching of a pipe due to external forces. The pipe has an outer radius of 24 mm and an inner radius of 23 mm (the thickness is equal to 1 mm) and a length equal to 100 mm. One end is clamped, the other end and the inner surface are free, and the outer surface is subjected to a compression force of 0.01 MPa, oriented downwards in the upper half and upwards in the lower half of the outer surface. Since the geometry as well as the boundary conditions are symmetric, it is sufficient to model one half of the pipe in finite deformations. The mesh is composed of 40,500 tetrahedra. The von Mises stress is plotted in Fig. 4.2 for k = 1 and different gradient reconstructions (using full polynomials or Raviart–Thomas polynomials with k = 1) on the deformed configuration. Both simulations do not present any sign of volumetric locking.

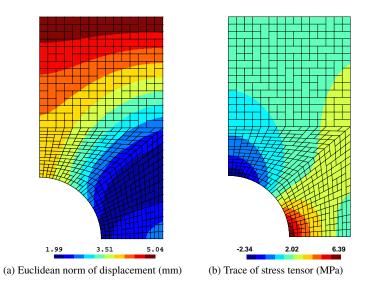


Figure 4.2: Perforated strip: Euclidean norm of the displacement field (left) and trace of stress tensor (right); polynomial degree k = 1; the mesh with hanging nodes is treated as a polygonal mesh and is composed of 536 cells (quadrilaterals, pentagons and hexagons).

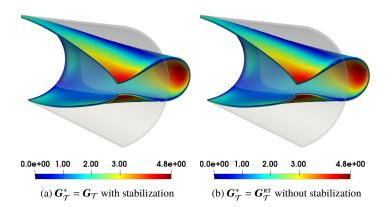


Figure 4.3: Pinching of a pipe: von Mises stress (in MPa) on the deformed configuration for k = 1 and different gradient reconstructions.

Chapter 5

Elastodynamics

The goal of this chapter is to show how the HHO method can be used for the space semi-discretization of the elastic wave equation. For simplicity, we restrict the scope to media undergoing infinitesimal deformations and governed by a linear stress-strain constitutive relation. We consider first the second-order formulation in time and then the mixed formulation leading to a first-order formulation in time. The time discretization is realized, respectively, by means of Newmark schemes and diagonally-implicit or explicit Runge–Kutta schemes. Interestingly, considering the mixed-order HHO method is instrumental to devise explicit Runge–Kutta schemes. HHO methods for acoustic and elastic wave propagation were developed in [33, 34], and HDG methods for these problems were studied in [127, 140, 133, 63].

5.1 Second-order formulation in time

In this section, we consider the second-order formulation in time of the elastic wave equation. We refer the reader to Sect. 4.1.1 for a description of the linear elasticity model in the case of static problems. Let $J := (0, T_f)$ with final time $T_f > 0$ be the time interval, and let Ω be an open, bounded, connected, Lipschitz subset of \mathbb{R}^d in space dimension $d \ge 2$. The elastic wave equation reads as follows:

$$\rho \partial_{tt} \boldsymbol{u} - \boldsymbol{\nabla} \cdot \boldsymbol{\sigma}(\boldsymbol{\varepsilon}(\boldsymbol{u})) = \boldsymbol{f} \quad \text{in } J \times \Omega, \tag{5.1}$$

where ρ is the material density, f the body force, and u the displacement field. The stress tensor $\sigma(\varepsilon(u))$ depends on the displacement field by means of the linearized strain tensor $\varepsilon := \varepsilon(u) := \frac{1}{2}(\nabla u + \nabla u^{\mathsf{T}})$ as follows:

$$\boldsymbol{\sigma}(\boldsymbol{\varepsilon}) \coloneqq \mathbb{A}\boldsymbol{\varepsilon} \coloneqq 2\boldsymbol{\mu}\boldsymbol{\varepsilon} + \lambda \operatorname{tr}(\boldsymbol{\varepsilon})\boldsymbol{I}_d, \tag{5.2}$$

where \mathbb{A} is the fourth-order stiffness tensor, μ and λ are the Lamé parameters, and I_d the identity tensor. We assume that the coefficients ρ , μ , and λ are piecewise constant on a partition of Ω into a finite collection of polyhedral subdomains, that ρ and μ take positive values, and that λ takes nonnegative values. The wave equation (5.1) describes the propagation of different types of elastic waves in the medium. In particular, the speeds of P- and S-waves are $c_{\rm P} := \sqrt{\frac{\lambda+2\mu}{\rho}}$ and $c_{\rm S} := \sqrt{\frac{\mu}{\rho}}$.

The wave equation (5.1) is subjected to the initial and boundary conditions

$$\boldsymbol{u}(0) = \boldsymbol{u}_0, \ \partial_t \boldsymbol{u}(0) = \boldsymbol{v}_0 \text{ in } \Omega, \qquad \boldsymbol{u} = \boldsymbol{0} \text{ on } J \times \partial \Omega, \tag{5.3}$$

where the homogeneous Dirichlet boundary condition is chosen for simplicity. Assuming that $f \in C^0(\overline{J}; L^2(\Omega))$ with $\overline{J} := [0, T_f], u_0 \in H^1_0(\Omega)$, and $v_0 \in H^1_0(\Omega)$, and that $u \in C^0(\overline{J}; H^1_0(\Omega)) \cap H^2(J; L^2(\Omega))$,

we have for a.e. $t \in J$,

$$(\partial_{tt}\boldsymbol{u}(t),\boldsymbol{w})_{\boldsymbol{L}^{2}(\rho;\Omega)} + a(\boldsymbol{u}(t),\boldsymbol{w}) = (\boldsymbol{f}(t),\boldsymbol{w})_{\boldsymbol{L}^{2}(\Omega)}, \quad \forall \boldsymbol{w} \in \boldsymbol{H}_{0}^{1}(\Omega),$$
(5.4)

with the bilinear form

$$a(\mathbf{v}, \mathbf{w}) := (\boldsymbol{\sigma}(\boldsymbol{\varepsilon}(\mathbf{v})), \boldsymbol{\varepsilon}(\mathbf{w}))_{L^2(\Omega)} = (\boldsymbol{\varepsilon}(\mathbf{v}), \boldsymbol{\varepsilon}(\mathbf{w}))_{L^2(2\mu;\Omega)} + (\boldsymbol{\nabla} \cdot \mathbf{v}, \boldsymbol{\nabla} \cdot \mathbf{w})_{L^2(\lambda;\Omega)}.$$
(5.5)

Here, for a weight function $\phi \in L^{\infty}(\Omega)$ taking nonnegative values, we used the notation $\|v\|_{L^{2}(\phi;\Omega)} := \|\phi^{\frac{1}{2}}v\|_{L^{2}(\Omega)}$ for all $v \in L^{2}(\Omega)$, and a similar notation for vector-valued fields in $L^{2}(\Omega)$ (this defines a norm if ϕ is uniformly bounded from below away from zero).

An important property of the elastic wave equation is energy balance. The time-dependent energy associated with the weak solution is defined for all $t \in \overline{J}$ as

$$\mathfrak{E}(t) := \frac{1}{2} \|\partial_t \boldsymbol{u}(t)\|_{\boldsymbol{L}^2(\rho;\Omega)}^2 + \frac{1}{2} \|\boldsymbol{\varepsilon}(\boldsymbol{u}(t))\|_{\boldsymbol{L}^2(2\mu;\Omega)}^2 + \frac{1}{2} \|\boldsymbol{\nabla} \cdot \boldsymbol{u}(t)\|_{\boldsymbol{L}^2(\lambda;\Omega)}^2.$$
(5.6)

Assuming $\boldsymbol{u} \in C^1(\overline{J}; \boldsymbol{H}_0^1(\Omega))$ and testing (5.4) against $\boldsymbol{w} := \partial_t \boldsymbol{u}(t)$ gives $\frac{d}{dt}\mathfrak{E}(t) = (\boldsymbol{f}(t), \partial_t \boldsymbol{u}(t))_{\boldsymbol{L}^2(\Omega)}$ for all $t \in J$. Integrating in time over (0, t) leads to the energy balance equation

$$\mathfrak{E}(t) = \mathfrak{E}(0) + \int_0^t (f(s), \partial_t \boldsymbol{u}(s))_{\boldsymbol{L}^2(\Omega)} \,\mathrm{d}s, \qquad (5.7)$$

where $\mathfrak{E}(0)$ can be evaluated from the initial condition (5.3). In the absence of body forces, (5.7) implies energy conservation, i.e., $\mathfrak{E}(t) = \mathfrak{E}(0)$ for all $t \in \overline{J}$.

5.1.1 HHO space semi-discretization

We consider the discrete setting described in Sect. 4.2.1. In particular, \mathcal{T} is a mesh of Ω belonging to a shape-regular mesh sequence, and we assume that Ω is a polyhedron so that the mesh covers Ω exactly. Moreover, we assume that the mesh is compatible with the above partition of Ω regarding the material properties, so that the parameters ρ , μ , and λ are piecewise constant on the mesh.

To allow for a bit more generality (this will be handy when studying the first-order formulation in time in Sect. 5.2), we consider either the equal-order case or the mixed-order case for the cell and the face unknowns in the HHO method. Letting $k \ge 1$ denote the degree of the face unknowns, the cell unknowns can have degree k' := k (equal-order) or k' := k + 1 (mixed-order). Only the equal-order case was considered in Sect. 4.2.1 for the static problem, and we refer the reader to Sect. 3.2.1 for a study of the mixed-order HHO method applied to the Poisson model problem.

We use a unified notation to cover both cases, and for simplicity we use only the superscript k in the HHO spaces composed of polynomial pairs. For every mesh cell $T \in \mathcal{T}$, we set

$$\hat{\boldsymbol{V}}_{T}^{k} := \mathbb{P}_{d}^{k'}(T) \times \mathbb{P}_{d-1}^{k}(\mathcal{F}_{T}), \qquad \mathbb{P}_{d-1}^{k}(\mathcal{F}_{T}) := \sum_{F \in \mathcal{F}_{T}} \mathbb{P}_{d-1}^{k}(F),$$
(5.8)

with $\mathbf{P}_{d}^{k'}(T) := \mathbb{P}_{d}^{k'}(T; \mathbb{R}^{d})$ and $\mathbf{P}_{d-1}^{k}(F) := \mathbb{P}_{d-1}^{k}(F; \mathbb{R}^{d})$; see Figure 5.1. A generic element in \hat{V}_{T}^{k} is denoted by $\hat{v}_{T} := (v_{T}, v_{\partial T})$. The HHO space is then defined as

$$\hat{\boldsymbol{V}}_{h}^{k} := \boldsymbol{V}_{\mathcal{T}}^{k'} \times \boldsymbol{V}_{\mathcal{F}}^{k}, \qquad \boldsymbol{V}_{\mathcal{T}}^{k'} := \sum_{T \in \mathcal{T}} \boldsymbol{\mathbb{P}}_{d}^{k'}(T), \qquad \boldsymbol{V}_{\mathcal{F}}^{k} := \sum_{F \in \mathcal{F}} \boldsymbol{\mathbb{P}}_{d-1}^{k}(F).$$
(5.9)

A generic element in \hat{V}_h^k is denoted by $\hat{v}_h := (v_T, v_F)$ with $v_T := (v_T)_{T \in T}$ and $v_F := (v_F)_{F \in F}$, and we localize the components of \hat{v}_h associated with a mesh cell $T \in T$ and its faces by using the notation

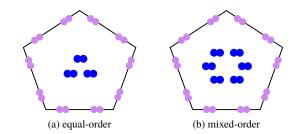


Figure 5.1: Face (violet) and cell (blue) unknowns in \hat{V}_T^k in a pentagonal cell (d = 2) for k = 1; left: equal-order case, right: mixed-order case (each dot in a pair represents one basis function associated with one Cartesian component of the displacement).

 $\hat{\mathbf{v}}_T := (\mathbf{v}_T, \mathbf{v}_{\partial T} := (\mathbf{v}_F)_{F \in \mathcal{F}_T}) \in \hat{\mathbf{V}}_T^k. \text{ The local HHO reduction operator } \hat{\mathbf{I}}_T^k : \mathbf{H}^1(T) \to \hat{\mathbf{V}}_T^k \text{ is such that } \hat{\mathbf{I}}_T^k(\mathbf{v}) := (\mathbf{\Pi}_T^{k'}(\mathbf{v}), \mathbf{\Pi}_{\partial T}^k(\mathbf{v}_{|\partial T})), \text{ and its global counterpart } \hat{\mathbf{I}}_h^k : \mathbf{H}^1(\Omega) \to \hat{\mathbf{V}}_h^k \text{ is such that } \hat{\mathbf{I}}_h^k(\mathbf{v}) := (\mathbf{\Pi}_T^{k'}(\mathbf{v}), \mathbf{\Pi}_{\partial T}^k(\mathbf{v}_{|\partial T})).$

To reconstruct a strain tensor in every mesh cell $T \in \mathcal{T}$, we can consider the displacement reconstruction operator $U_T : \hat{V}_T^k \to \mathbb{P}_d^{k+1}(T)$ defined in (4.26)-(4.27). However, to highlight another possibility which is relevant in the case of nonlinear materials (see, e.g., Sect. 4.3), we consider here a (symmetric-valued) strain reconstruction operator $E_T : \hat{V}_T^k \to \mathbb{P}_d^k(T; \mathbb{R}_{sym}^{d \times d})$ such that for all $\hat{v}_T \in \hat{V}_T^k$,

$$(\boldsymbol{E}_T(\hat{\boldsymbol{v}}_T), \boldsymbol{q})_{\boldsymbol{L}^2(T)} = -(\boldsymbol{v}_T, \boldsymbol{\nabla} \cdot \boldsymbol{q})_{\boldsymbol{L}^2(T)} + (\boldsymbol{v}_{\partial T}, \boldsymbol{q} \boldsymbol{n}_T)_{\boldsymbol{L}^2(\partial T)},$$
(5.10)

for all $q \in \mathbb{P}_d^k(T; \mathbb{R}_{sym}^{d \times d})$. Notice that $E_T(\hat{v}_T)$ can be evaluated componentwise by inverting the mass matrix associated with a chosen basis of the scalar-valued polynomial space $\mathbb{P}_d^k(T)$. Recalling (4.30) (equal-order case) and (3.9) (mixed-order case), the local stabilization operator is defined as follows:

$$S_{\partial T}(\hat{\mathbf{v}}_T) := \mathbf{\Pi}_{\partial T}^k \Big(\mathbf{v}_{T \mid \partial T} - \mathbf{v}_{\partial T} + \big((I - \mathbf{\Pi}_T^k) U_T(\hat{\mathbf{v}}_T) \big)_{\mid \partial T} \Big), \quad \text{if } k' = k,$$
(5.11)

$$S_{\partial T}(\hat{\mathbf{v}}_T) := \mathbf{\Pi}_{\partial T}^k(\mathbf{v}_{T\mid\partial T}) - \mathbf{v}_{\partial T}, \qquad \text{if } k' = k+1, \qquad (5.12)$$

so that in the equal-order case, the displacement reconstruction operator U_T needs to be evaluated as well. Adapting the proof of Lemma 4.6, one can show that there are $0 < \alpha \le \omega < +\infty$ such that for all $T \in \mathcal{T}$ and all $\hat{v}_T \in \hat{V}_T^k$,

$$\alpha |\hat{\mathbf{v}}_T|_{\boldsymbol{\varepsilon},T}^2 \le \|\boldsymbol{E}_T(\hat{\mathbf{v}}_T)\|_{\boldsymbol{L}^2(T)}^2 + h_T^{-1} \|\boldsymbol{S}_{\partial T}(\hat{\mathbf{v}}_T)\|_{\boldsymbol{L}^2(\partial T)}^2 \le \omega |\hat{\mathbf{v}}_T|_{\boldsymbol{\varepsilon},T}^2,$$
(5.13)

recalling the seminorm $|\hat{\mathbf{v}}_T|^2_{\boldsymbol{\varepsilon},T} := \|\boldsymbol{\varepsilon}(\boldsymbol{v}_T)\|^2_{\boldsymbol{L}^2(T)} + h_T^{-1} \|\boldsymbol{v}_T - \boldsymbol{v}_{\partial T}\|^2_{\boldsymbol{L}^2(\partial T)}.$

We define the global discrete bilinear form $a_h : \hat{V}_h^k \times \hat{V}_h^k \to \mathbb{R}$ such that $a_h(\hat{v}_h, \hat{w}_h) := \sum_{T \in \mathcal{T}_h} a_T(\hat{v}_T, \hat{w}_T)$ with $a_T : \hat{V}_T^k \times \hat{V}_T^k \to \mathbb{R}$ such that

$$a_T(\hat{\mathbf{v}}_T, \hat{\mathbf{w}}_T) := (\mathbf{E}_T(\hat{\mathbf{v}}_T), \mathbf{E}_T(\hat{\mathbf{w}}_T))_{\mathbf{L}^2(2\mu;T)} + (D_T(\hat{\mathbf{v}}_T), D_T(\hat{\mathbf{w}}_T))_{\mathbf{L}^2(\lambda;T)} + \tau_{\partial T}(\mathbf{S}_{\partial T}(\hat{\mathbf{v}}_T), \mathbf{S}_{\partial T}(\hat{\mathbf{w}}_T))_{\mathbf{L}^2(\partial T)},$$
(5.14)

with the weight $\tau_{\partial T} := 2\mu_{|T}h_T^{-1}$, and where $D_T(\cdot) := \operatorname{tr}(E_T(\cdot))$ coincides with the divergence reconstruction operator defined in (4.28). We define the global strain reconstruction operator $E_{\mathcal{T}} : \hat{V}_h^k \to W_{\mathcal{T}} := \mathbb{P}_d^k(\mathcal{T}; \mathbb{R}_{sym}^{d \times d})$ such that

$$\boldsymbol{E}_{\mathcal{T}}(\hat{\boldsymbol{v}}_h)_{|T} \coloneqq \boldsymbol{E}_T(\hat{\boldsymbol{v}}_T), \quad \forall T \in \mathcal{T}, \ \forall \hat{\boldsymbol{v}}_h \in \hat{\boldsymbol{V}}_h^k, \tag{5.15}$$

and the global divergence reconstruction operator $D_{\mathcal{T}}: \hat{V}_h^k \to \mathbb{P}_d^k(\mathcal{T}; \mathbb{R})$ such that $D_{\mathcal{T}}(\hat{v}_h) := \operatorname{tr}(\boldsymbol{E}_{\mathcal{T}}(\hat{v}_h))$. We also define the global stabilization bilinear form s_h on $\hat{V}_h^k \times \hat{V}_h^k$ such that

$$s_h(\hat{\boldsymbol{v}}_h, \hat{\boldsymbol{w}}_h) := \sum_{T \in \mathcal{T}_h} \tau_{\partial T}(\boldsymbol{S}_{\partial T}(\hat{\boldsymbol{v}}_T), \boldsymbol{S}_{\partial T}(\hat{\boldsymbol{w}}_T))_{L^2(\partial T)}.$$
(5.16)

Letting $V_{\mathcal{F},0}^k := \{ \mathbf{v}_{\mathcal{F}} \in V_{\mathcal{F}}^k \mid \mathbf{v}_F = \mathbf{0}, \forall F \in \mathcal{F}^\partial \}$ and $\hat{V}_{h,0}^k := V_{\mathcal{T}}^k \times V_{\mathcal{F},0}^k$, the space semi-discrete HHO scheme for the elastic wave equation is as follows: Seek $\hat{u}_h := (u_{\mathcal{T}}, u_{\mathcal{F}}) \in C^2(\overline{J}; \hat{V}_{h,0}^k)$ such that for all $t \in \overline{J}$,

$$(\partial_{tt}\boldsymbol{u}_{\mathcal{T}}(t),\boldsymbol{w}_{\mathcal{T}})_{\boldsymbol{L}^{2}(\rho;\Omega)} + a_{h}(\hat{\boldsymbol{u}}_{h}(t),\hat{\boldsymbol{w}}_{h}) = (\boldsymbol{f}(t),\boldsymbol{w}_{\mathcal{T}})_{\boldsymbol{L}^{2}(\Omega)},$$
(5.17)

for all $\hat{w}_h := (w_T, w_F) \in \hat{V}_{h,0}^k$. Notice that the acceleration term only involves the cell components; the same remark applies to the body force (as in the static case). Consistently with this observation, the initial conditions for (5.17) only concern u_T and read $u_T(0) = \Pi_T^{k'}(u_0)$, $\partial_t u_T(0) = \Pi_T^{k'}(v_0)$, whereas the boundary condition is encoded in the fact that $\hat{u}_h(t) \in \hat{V}_{h,0}^k$ for all $t \in \overline{J}$. Notice that $u_F(0) \in V_{F,0}^k$ is uniquely determined by the equations $a_h((u_T(0), u_F(0)), (0, w_F)) = 0$ for all $w_F \in V_{F,0}^k$ with $u_T(0)$ specified by the initial condition.

The time-dependent energy associated with the space semi-discrete HHO problem (5.17) is defined for all $t \in \overline{J}$ as (compare with (5.6))

$$\mathfrak{E}_{h}(t) := \frac{1}{2} \|\partial_{t} \boldsymbol{u}_{\mathcal{T}}(t)\|_{\boldsymbol{L}^{2}(\rho;\Omega)}^{2} + \frac{1}{2} \|\boldsymbol{E}_{\mathcal{T}}(\hat{\boldsymbol{u}}_{h}(t))\|_{\boldsymbol{L}^{2}(2\mu;\Omega)}^{2} + \frac{1}{2} \|\boldsymbol{D}_{\mathcal{T}}(\hat{\boldsymbol{u}}_{h}(t))\|_{\boldsymbol{L}^{2}(\lambda;\Omega)}^{2} + \frac{1}{2} s_{h}(\hat{\boldsymbol{u}}_{h}(t), \hat{\boldsymbol{u}}_{h}(t)).$$
(5.18)

Then, proceeding as in the continuous case, one shows that

$$\mathfrak{E}_{h}(t) = \mathfrak{E}_{h}(0) + \int_{0}^{t} (\boldsymbol{f}(s), \partial_{t} \boldsymbol{u}_{\mathcal{T}}(s))_{\boldsymbol{L}^{2}(\Omega)} \,\mathrm{d}s,$$
(5.19)

so that, in the absence of body forces, (5.19) implies again energy conservation, i.e., $\mathfrak{E}_h(t) = \mathfrak{E}_h(0)$ for all $t \in \overline{J}$.

 $t \in J.$ Let $N_{\mathcal{T}}^{k'} := \dim(V_{\mathcal{T}}^{k'})$ and $N_{\mathcal{F},0}^{k} := \dim(V_{\mathcal{F},0}^{k})$. Let $(U_{\mathcal{T}}(t), U_{\mathcal{F}}(t)) \in \mathbb{R}^{N_{\mathcal{T}}^{k'} \times N_{\mathcal{F},0}^{k}}$ be the component vectors of the space semi-discrete solution $\hat{u}_{h}(t) \in \hat{V}_{h,0}^{k}$ once bases $\{\varphi_{i}\}_{1 \leq i \leq N_{\mathcal{T}}^{k'}}$ and $\{\psi_{j}\}_{1 \leq j \leq N_{\mathcal{F},0}^{k}}$ for $V_{\mathcal{T}}^{k'}$ and $V_{\mathcal{F},0}^{k}$, respectively, have been chosen. Let $F_{\mathcal{T}}(t) \in \mathbb{R}^{N_{\mathcal{T}}^{k'}}$ have components given by $F_{i}(t) := (f(t), \varphi_{i})_{L^{2}(\Omega)}$ for all $1 \leq i \leq N_{\mathcal{T}}^{k'}$ and all $t \in \overline{J}$. The algebraic realization of (5.17) is as follows: For all $t \in \overline{J}$,

$$\begin{bmatrix} \mathsf{M}_{\mathcal{T}\mathcal{T}} & 0\\ 0 & 0 \end{bmatrix} \begin{bmatrix} \partial_{tt} \mathsf{U}_{\mathcal{T}}(t) \\ \bullet \end{bmatrix} + \begin{bmatrix} \mathsf{A}_{\mathcal{T}\mathcal{T}} & \mathsf{A}_{\mathcal{T}\mathcal{F}} \\ \mathsf{A}_{\mathcal{F}\mathcal{T}} & \mathsf{A}_{\mathcal{F}\mathcal{F}} \end{bmatrix} \begin{bmatrix} \mathsf{U}_{\mathcal{T}}(t) \\ \mathsf{U}_{\mathcal{F}}(t) \end{bmatrix} = \begin{bmatrix} \mathsf{F}_{\mathcal{T}}(t) \\ 0 \end{bmatrix},$$
(5.20)

with the mass matrix $M_{\mathcal{T}\mathcal{T}}$ associated with the inner product in $L^2(\rho; \Omega)$ and the cell basis functions, whereas the symmetric positive-definite stiffness matrix with blocks $A_{\mathcal{T}\mathcal{T}}$, $A_{\mathcal{T}\mathcal{F}}$, $A_{\mathcal{F}\mathcal{T}}$, $A_{\mathcal{F}\mathcal{F}}$ is associated with the bilinear form a_h and the cell and face basis functions. The bullet stands for $\partial_{tt} U_{\mathcal{T}}(t)$ which is irrelevant owing to the structure of the mass matrix. The matrices $M_{\mathcal{T}\mathcal{T}}$ and $A_{\mathcal{T}\mathcal{T}}$ are block-diagonal, but this is not the case for the matrix $A_{\mathcal{F}\mathcal{F}}$ since the components $u_{\mathcal{T}}(t)$ attached to the faces belonging to the same cell are coupled together through the strain reconstruction operator (and the stabilization operator in the equal-order case).

Remark 5.1 (Error analysis). The error analysis for the space semi-discrete problem is performed in [34, Thm. 3.1&3.2] for the acoustic wave equation and can be extended to the elastic wave equation. Following

the seminal ideas from [89, 11], the key idea is to exploit the approximation properties of the discrete solution operator in the static case (see Sect. 4.2.3 for linear elasticity) and use the stability properties of the wave equation in time. For brevity, we only mention that the energy-error $\|\partial_t \boldsymbol{u} - \partial_t \boldsymbol{u}_{\mathcal{T}}\|_{L^{\infty}(J; L^2(\rho; \Omega))} + \|\boldsymbol{\varepsilon}(\boldsymbol{u}) - \boldsymbol{\varepsilon}_{\mathcal{T}}(\hat{\boldsymbol{u}}_h)\|_{L^{\infty}(J; L^2(2\mu; \Omega))}$ decays as $O(h^{k+1})$ if $\boldsymbol{u} \in C^1(\overline{J}; \boldsymbol{H}^{k+2}(\Omega))$, and assuming full elliptic regularity pickup $(s = 1), \|\mathbf{\Pi}_{\mathcal{T}}^{\mathbf{r}}(\boldsymbol{u}) - \boldsymbol{u}_{\mathcal{T}}\|_{L^{\infty}(J; L^2(\mu; \Omega))}$ decays as $O(h^{k+2})$ if additionally $\boldsymbol{f} \in C^1(\overline{J}; \boldsymbol{H}^k(\Omega))$.

5.1.2 Time discretization

Let $(t^n)_{0 \le n \le N}$ be the discrete time nodes with $t^0 := 0$ and $t^N := T_f$. For simplicity, we consider a fixed time step $\Delta t := \frac{T_f}{N}$. A classical time discretization of (5.17) relies on the Newmark scheme with parameters β and γ , which is second-order accurate in time, implicit if $\beta > 0$, unconditionally stable if $\frac{1}{2} \le \gamma \le 2\beta$ (the classical choice is $\gamma = \frac{1}{2}$ and $\beta = \frac{1}{4}$) and conditionally stable if $\frac{1}{2} \le \gamma$ and $2\beta < \gamma$. We detail the implementation for $\beta > 0$. The Newmark scheme considers a displacement, a velocity, and an acceleration at each time node, which are all hybrid unknowns, say $\hat{u}_h^n, \hat{v}_h^n, \hat{x}_h^n \in \hat{V}_{h,0}^k$. The scheme is initialized by setting $\hat{u}_h^0 := \hat{I}_h^k(u_0), \hat{v}_h^0 := \hat{I}_h^k(v_0)$, and the initial acceleration $\hat{x}_h^0 \in \hat{V}_{h,0}^k$ is defined by solving $(x_{\mathcal{T}}^0, w_{\mathcal{T}})_{L^2(\rho;\Omega)} + a_h(\hat{u}_h^0, (w_{\mathcal{T}}, \mathbf{0})) = (f(0), w_{\mathcal{T}})_{L^2(\Omega)}$ for all $w_{\mathcal{T}} \in V_{\mathcal{T}}^{k'}$ and $a_h(\hat{x}_h^0, (\mathbf{0}, w_{\mathcal{T}})) = 0$ for all $w_{\mathcal{T}} \in V_{\mathcal{T},0}^k$. Then, given $\hat{u}_h^n, \hat{v}_h^n, \hat{x}_h^n$ from the previous time-step or the initial condition, the HHO-Newmark scheme proceeds as follows: For all $n \in \{0, ..., N-1\}$,

- 1. Predictor step: $\hat{\boldsymbol{u}}_h^{*n} \coloneqq \hat{\boldsymbol{u}}_h^n + \Delta t \hat{\boldsymbol{v}}_h^n + \frac{1}{2} \Delta t^2 (1 2\beta) \hat{\boldsymbol{x}}_h^n, \ \hat{\boldsymbol{v}}_h^{*n} \coloneqq \hat{\boldsymbol{v}}_h^n + \Delta t (1 \gamma) \hat{\boldsymbol{x}}_h^n$
- 2. Linear solve to find the acceleration $\hat{x}_{h}^{n+1} \in \hat{V}_{h,0}^{k}$ such that for all $\hat{w}_{h} \in \hat{V}_{h,0}^{k}$

$$(\boldsymbol{x}_{\mathcal{T}}^{n+1}, \boldsymbol{w}_{\mathcal{T}})_{\boldsymbol{L}^{2}(\rho;\Omega)} + \beta \Delta t^{2} a_{h}(\hat{\boldsymbol{x}}_{h}^{n+1}, \hat{\boldsymbol{w}}_{h}) = (\boldsymbol{f}(t^{n+1}), \boldsymbol{w}_{\mathcal{T}})_{\boldsymbol{L}^{2}(\Omega)} - a_{h}(\hat{\boldsymbol{u}}_{h}^{*n}, \hat{\boldsymbol{w}}_{h}).$$
(5.21)

3. Corrector step: $\hat{\boldsymbol{u}}_h^{n+1} := \hat{\boldsymbol{u}}_h^{*n} + \beta \Delta t^2 \hat{\boldsymbol{x}}_h^{n+1}, \, \hat{\boldsymbol{v}}_h^{n+1} := \hat{\boldsymbol{v}}_h^{*n} + \gamma \Delta t \hat{\boldsymbol{x}}_h^{n+1}.$

The algebraic realization of (5.21) amounts to finding $(X_{\mathcal{T}}^{n+1}, X_{\mathcal{F}}^{n+1}) \in \mathbb{R}^{N_{\mathcal{T}}^{k'} \times N_{\mathcal{F},0}^{k}}$ such that

$$\begin{pmatrix} \begin{bmatrix} \mathsf{M}_{\mathcal{T}\mathcal{T}} & 0\\ 0 & 0 \end{bmatrix} + \beta \Delta t^2 \begin{bmatrix} \mathsf{A}_{\mathcal{T}\mathcal{T}} & \mathsf{A}_{\mathcal{T}\mathcal{F}} \\ \mathsf{A}_{\mathcal{F}\mathcal{T}} & \mathsf{A}_{\mathcal{F}\mathcal{F}} \end{bmatrix} \begin{pmatrix} \mathsf{X}_{\mathcal{T}}^{n+1} \\ \mathsf{X}_{\mathcal{F}}^{n+1} \end{bmatrix} = \begin{bmatrix} \mathsf{G}_{\mathcal{T}}^{n+1} \\ \mathsf{G}_{\mathcal{F}}^{n+1} \end{bmatrix},$$
(5.22)

with $G_{\mathcal{T}}^{n+1} := F_{\mathcal{T}}^{n+1} - (A_{\mathcal{T}\mathcal{T}} \cup_{\mathcal{T}}^{*n} + A_{\mathcal{T}\mathcal{T}} \cup_{\mathcal{F}}^{*n})$, $G_{\mathcal{F}}^{n+1} := -(A_{\mathcal{F}\mathcal{T}} \cup_{\mathcal{T}}^{*n} + A_{\mathcal{F}\mathcal{F}} \cup_{\mathcal{F}}^{*n})$, and $(\bigcup_{\mathcal{T}}^{*n}, \bigcup_{\mathcal{F}}^{*n})$ are the components of the predicted displacement \hat{u}_{h}^{*n} . Since the matrix $M_{\mathcal{T}\mathcal{T}} + \beta \Delta t^2 A_{\mathcal{T}\mathcal{T}}$ is block-diagonal, static condensation can be applied to (5.22), i.e., the cell acceleration unknowns can be eliminated locally, leading to a global transmission problem coupling only the face acceleration unknowns.

An important property of the HHO-Newmark scheme is energy balance. For all $n \in \{0, ..., N\}$, we define the discrete energy

$$\mathfrak{E}^{n} := \frac{1}{2} \| \boldsymbol{v}_{\mathcal{T}}^{n} \|_{\boldsymbol{L}^{2}(\rho;\Omega)}^{2} + \frac{1}{2} \| \boldsymbol{E}_{\mathcal{T}}(\hat{\boldsymbol{u}}_{h}^{n}) \|_{\boldsymbol{L}^{2}(2\mu;\Omega)}^{2} + \frac{1}{2} \| \boldsymbol{D}_{\mathcal{T}}(\hat{\boldsymbol{u}}_{h}^{n}) \|_{\boldsymbol{L}^{2}(\lambda;\Omega)}^{2} + \frac{1}{2} s_{h}(\hat{\boldsymbol{u}}_{h}^{n}, \hat{\boldsymbol{u}}_{h}^{n}) + \delta \Delta t^{2} \| \boldsymbol{x}_{\mathcal{T}}^{n} \|_{\boldsymbol{L}^{2}(\rho;\Omega)}^{2},$$
(5.23)

with $\delta := \frac{1}{4}(2\beta - \gamma)$, i.e., $\delta = 0$ for the standard choice $\beta = \frac{1}{4}$, $\gamma = \frac{1}{2}$. Using standard manipulations for Newmark schemes (see [33, Lemma 3.3]), one can show that $\mathfrak{E}^n = \mathfrak{E}^1 + \sum_{m=1}^{n-1} \frac{1}{2}(f(t^{m+1}) + f(t^m), \boldsymbol{u}_{\mathcal{T}}^{m+1} - \boldsymbol{u}_{\mathcal{T}}^m)_{L^2(\Omega)}$, so that \mathfrak{E}^n is conserved in the absence of body forces.

5.2 First-order formulation in time

The first-order formulation of the elastic wave equation is obtained by introducing the velocity field $v := \partial_t u$ and the stress tensor $\sigma := \sigma(\varepsilon(u))$ as independent unknowns. Taking the time derivative of (5.2) and exchanging the order of derivatives leads to

$$\mathbb{A}^{-1}\partial_t \boldsymbol{\sigma} - \boldsymbol{\varepsilon}(\boldsymbol{v}) = \boldsymbol{0}, \qquad \rho \partial_t \boldsymbol{v} - \boldsymbol{\nabla} \cdot \boldsymbol{\sigma} = \boldsymbol{f}, \tag{5.24}$$

with $\mathbb{A}^{-1}\tau = \frac{1}{2\mu}(\tau - \frac{\lambda}{2\mu + \lambda d}\operatorname{tr}(\tau)I_d)$, together with the initial conditions $\sigma(0) = \mathbb{A}\varepsilon(u_0)$, $v(0) = v_0$ in Ω , and the boundary condition v = 0 on $J \times \Gamma$. Assuming that $v \in H^1(J; L^2(\Omega)) \cap L^2(J; H_0^1(\Omega))$ and $\sigma \in H^1(J; L^2(\Omega; \mathbb{R}^{d \times d}_{sym}))$, we obtain

$$\begin{cases} (\partial_t \boldsymbol{\sigma}(t), \boldsymbol{\tau})_{\boldsymbol{L}^2(\mathbb{A}^{-1};\Omega)} - (\boldsymbol{\varepsilon}(\boldsymbol{v}(t)), \boldsymbol{\tau})_{\boldsymbol{L}^2(\Omega)} = 0, \\ (\partial_t \boldsymbol{v}(t), \boldsymbol{w})_{\boldsymbol{L}^2(\rho;\Omega)} + (\boldsymbol{\sigma}(t), \boldsymbol{\varepsilon}(\boldsymbol{w}))_{\boldsymbol{L}^2(\Omega)} = (\boldsymbol{f}(t), \boldsymbol{w})_{\boldsymbol{L}^2(\Omega)}, \end{cases}$$
(5.25)

for all $(\boldsymbol{\tau}, \boldsymbol{w}) \in L^2(\Omega; \mathbb{R}^{d \times d}_{\text{sym}}) \times \boldsymbol{H}_0^1(\Omega)$ and a.e. $t \in J$.

5.2.1 HHO space semi-discretization

The idea is to approximate σ by a cellwise unknown $\sigma_{\mathcal{T}} \in C^1(\overline{J}; W_{\mathcal{T}})$ and v by a hybrid unknown $\hat{v}_h \in C^1(\overline{J}; \hat{V}_{h,0}^k)$ (recall that $W_{\mathcal{T}} := \mathbb{P}_d^k(\mathcal{T}; \mathbb{R}_{sym}^{d \times d})$). The space semi-discrete problem then reads as follows: For all $t \in \overline{J}$,

$$\begin{cases} (\partial_t \boldsymbol{\sigma}_{\mathcal{T}}(t), \boldsymbol{\tau}_{\mathcal{T}})_{\boldsymbol{L}^2(\mathbb{A}^{-1};\Omega)} - (\boldsymbol{E}_{\mathcal{T}}(\hat{\boldsymbol{v}}_h(t)), \boldsymbol{\tau}_{\mathcal{T}})_{\boldsymbol{L}^2(\Omega)} = 0, \\ (\partial_t \boldsymbol{v}_{\mathcal{T}}(t), \boldsymbol{w}_{\mathcal{T}})_{\boldsymbol{L}^2(\rho;\Omega)} + (\boldsymbol{\sigma}_{\mathcal{T}}(t), \boldsymbol{E}_{\mathcal{T}}(\hat{\boldsymbol{w}}_h))_{\boldsymbol{L}^2(\Omega)} + \tilde{s}_h(\hat{\boldsymbol{v}}_h(t), \hat{\boldsymbol{w}}_h) = (\boldsymbol{f}(t), \boldsymbol{w}_{\mathcal{T}})_{\boldsymbol{L}^2(\Omega)}, \end{cases}$$
(5.26)

for all $(\boldsymbol{\tau}_{\mathcal{T}}, \hat{\boldsymbol{w}}_h) \in W_{\mathcal{T}} \times \hat{V}_{h,0}^k$, where the global strain reconstruction operator $E_{\mathcal{T}}$ is defined in (5.15). The stabilization bilinear form is $\tilde{s}_h(\hat{\boldsymbol{v}}_h, \hat{\boldsymbol{w}}_h) := \sum_{T \in \mathcal{T}_h} \tilde{\tau}_{\partial T}(S_{\partial T}(\hat{\boldsymbol{v}}_T), S_{\partial T}(\hat{\boldsymbol{w}}_T))_{L^2(\partial T)}$ with parameter $\tilde{\tau}_{\partial T} := \rho_{CS} \frac{\ell_\Omega}{h_T}$ (that is, $\tilde{\tau}_{\partial T} = O(h_T^{-1})$) or $\tilde{\tau}_{\partial T} := \rho_{CS}$ (that is, $\tilde{\tau}_{\partial T} = O(1)$) where $c_S = \sqrt{\mu/\rho}$. The initial conditions for (5.26) are $\boldsymbol{\sigma}_{\mathcal{T}}(0) = \mathbb{A}E_{\mathcal{T}}(\hat{I}_h^k(\boldsymbol{u}_0))$ and $\boldsymbol{v}_{\mathcal{T}}(0) = \Pi_{\mathcal{T}}^{k'}(\boldsymbol{v}_0)$, whereas the boundary condition is encoded in the fact that $\hat{\boldsymbol{v}}_h(t) \in \hat{V}_{h,0}^k$ for all $t \in \overline{J}$.

The space semi-discrete schemes (5.17) and (5.26) are not equivalent. Indeed, assume that $\hat{\boldsymbol{u}}_h$ solves (5.17), $(\boldsymbol{\sigma}_{\mathcal{T}}, \hat{\boldsymbol{v}}_h)$ solves (5.26), and set $\hat{\boldsymbol{z}}_h(t) := \hat{\boldsymbol{u}}_h(0) + \int_0^t \hat{\boldsymbol{v}}_h(s) \, ds$. Then, observing that the first equation in (5.26) implies that $\partial_t \boldsymbol{\sigma}_{\mathcal{T}}(t) = \mathbb{A} \boldsymbol{E}_{\mathcal{T}}(\hat{\boldsymbol{v}}_h(t))$, using the initial condition for $\boldsymbol{\sigma}_{\mathcal{T}}$ and the linearity of $\boldsymbol{E}_{\mathcal{T}}$ gives $\boldsymbol{\sigma}_{\mathcal{T}}(t) = \mathbb{A} \boldsymbol{E}_{\mathcal{T}}(\hat{\boldsymbol{u}}_h(0)) + \int_0^t \mathbb{A} \boldsymbol{E}_{\mathcal{T}}(\hat{\boldsymbol{v}}_h(s)) \, ds = \mathbb{A} \boldsymbol{E}_{\mathcal{T}}(\hat{\boldsymbol{u}}_h(t))$ for all $t \in \overline{J}$. Substituting into the second equation in (5.26) and since $\partial_t \boldsymbol{v}_{\mathcal{T}} = \partial_{tt} \boldsymbol{z}_{\mathcal{T}}$, we infer that for all $\hat{\boldsymbol{w}}_h \in \hat{\boldsymbol{V}}_{h,0}^k$,

$$(\partial_{tt} \boldsymbol{z}_{\mathcal{T}}(t), \boldsymbol{w}_{\mathcal{T}})_{\boldsymbol{L}^{2}(\rho;\Omega)} + (\boldsymbol{E}_{\mathcal{T}}(\hat{\boldsymbol{z}}_{h}(t)), \boldsymbol{E}_{\mathcal{T}}(\hat{\boldsymbol{w}}_{h}))_{\boldsymbol{L}^{2}(\mathbb{A};\Omega)} + \tilde{\boldsymbol{s}}_{h}(\partial_{t}\hat{\boldsymbol{z}}_{h}(t), \hat{\boldsymbol{w}}_{h})$$

$$= (\boldsymbol{f}(t), \boldsymbol{w}_{\mathcal{T}})_{\boldsymbol{L}^{2}(\Omega)},$$

which differs from (5.17) in the form of the stabilization term. This difference in structure between the two formulations has an impact on energy conservation. Indeed, defining the discrete energy for all $t \in \overline{J}$ as

$$\mathfrak{E}_{h}^{*}(t) := \frac{1}{2} \| \boldsymbol{v}_{\mathcal{T}}(t) \|_{\boldsymbol{L}^{2}(\rho;\Omega)}^{2} + \frac{1}{2} \| \boldsymbol{\sigma}_{\mathcal{T}}(t) \|_{\boldsymbol{L}^{2}(\mathbb{A}^{-1};\Omega)}^{2}, \tag{5.27}$$

testing (5.26) with $(\boldsymbol{\tau}_{\mathcal{T}}, \hat{\boldsymbol{w}}_h) := (\boldsymbol{\sigma}_{\mathcal{T}}(t), \hat{\boldsymbol{v}}_h(t))$ for all $t \in J$ and integrating over time leads to

$$\mathfrak{S}_{h}^{*}(t) + \int_{0}^{t} \tilde{s}_{h}(\hat{\mathbf{v}}_{h}(s), \hat{\mathbf{v}}_{h}(s)) \,\mathrm{d}s = \mathfrak{S}_{h}^{*}(0) + \int_{0}^{t} (f(s), \mathbf{v}_{\mathcal{T}}(s))_{L^{2}(\Omega)} \,\mathrm{d}s.$$
(5.28)

Comparing with (5.19), we see that in the second-order formulation, the stabilization is included in the definition of the discrete energy and an exact energy balance is obtained, whereas in the first-order formulation, the discrete energy is independent of the stabilization, but the latter plays a dissipative role in the energy balance.

Remark 5.2 (Link with HDG). Recalling the material in Sect. 1.5.2, the space semi-discrete problem (5.26) can be rewritten as an HDG formulation for the first-order wave equation. HDG methods typically consider the stabilization parameter $\tilde{\tau}_{\partial T} = O(1)$ [127]; see also [140, Tab. 4] for a numerical study.

Let $M_{\mathcal{T}}^k := \dim(W_{\mathcal{T}}) = \frac{d(d+1)}{2} N_{\mathcal{T}}^k$ and $\{\zeta_i\}_{1 \le i \le M_{\mathcal{T}}^k}$ be the chosen basis for $W_{\mathcal{T}}$. Let $Z_{\mathcal{T}}(t) \in \mathbb{R}^{M_{\mathcal{T}}^k}$ and $(V_{\mathcal{T}}(t), V_{\mathcal{T}}(t)) \in \mathbb{R}^{N_{\mathcal{T}}^{k'} \times N_{\mathcal{T},0}^k}$ be the component vectors of $\sigma_{\mathcal{T}}(t) \in W_{\mathcal{T}}$ and $\hat{v}_h(t) \in \hat{V}_{h,0}^k$, respectively. Let $M_{\mathcal{T}\mathcal{T}}^\sigma$ be the mass matrix associated with the inner product in $L^2(\mathbb{A}^{-1};\Omega)$ and the basis functions $\{\zeta_i\}_{1 \le i \le M_{\mathcal{T}}^k}$, and recall that $M_{\mathcal{T}\mathcal{T}}$ is the mass matrix associated with the inner product in $L^2(\rho;\Omega)$ and the basis functions $\{\varphi_i\}_{1 \le i \le N_{\mathcal{T}}^{k'}}$. Let $S_{\mathcal{T}\mathcal{T}}$, $S_{\mathcal{T}\mathcal{T}}$, $S_{\mathcal{T}\mathcal{T}}$ be the four blocks composing the matrix representing the stabilization bilinear form \tilde{s}_h . Let $K_{\mathcal{T}} \in \mathbb{R}^{M_{\mathcal{T}}^k \times N_{\mathcal{T}}^{k'}}$ and $K_{\mathcal{T}} \in \mathbb{R}^{M_{\mathcal{T}}^k \times N_{\mathcal{T},0}^k}$ be the (rectangular) matrices representing the strain reconstruction operator $E_{\mathcal{T}}$. The algebraic realization of (5.26) is as follows: For all $t \in \overline{J}$,

$$\begin{bmatrix} \mathsf{M}_{\mathcal{T}\mathcal{T}}^{\sigma} & 0 & 0\\ 0 & \mathsf{M}_{\mathcal{T}\mathcal{T}} & 0\\ 0 & 0 & 0 \end{bmatrix} \begin{bmatrix} \partial_t \mathsf{Z}_{\mathcal{T}}(t)\\ \partial_t \mathsf{V}_{\mathcal{T}}(t)\\ \bullet \end{bmatrix} + \begin{bmatrix} 0 & -\mathsf{K}_{\mathcal{T}} & -\mathsf{K}_{\mathcal{F}}\\ \mathsf{K}_{\mathcal{T}}^\mathsf{T} & \mathsf{S}_{\mathcal{T}\mathcal{T}} & \mathsf{S}_{\mathcal{T}\mathcal{F}}\\ \mathsf{K}_{\mathcal{F}}^\mathsf{T} & \mathsf{S}_{\mathcal{T}\mathcal{T}} & \mathsf{S}_{\mathcal{T}\mathcal{F}} \end{bmatrix} \begin{bmatrix} \mathsf{Z}_{\mathcal{T}}(t)\\ \mathsf{V}_{\mathcal{T}}(t)\\ \mathsf{V}_{\mathcal{F}}(t) \end{bmatrix} = \begin{bmatrix} 0\\ \mathsf{F}_{\mathcal{T}}(t)\\ 0 \end{bmatrix},$$
(5.29)

where the bullet stands for $\partial_t V_{\mathcal{F}}(t)$ which is irrelevant owing to the structure of the mass matrix. Notice that the third equation in (5.29) implies that

$$\mathbf{S}_{\mathcal{F}\mathcal{F}}\mathbf{V}_{\mathcal{F}}(t) = -(\mathbf{K}_{\mathcal{F}}^{\mathsf{T}}\mathbf{Z}_{\mathcal{T}}(t) + \mathbf{S}_{\mathcal{F}\mathcal{T}}\mathbf{V}_{\mathcal{T}}(t)),$$
(5.30)

and that the submatrix $S_{\mathcal{FF}}$ is symmetric positive-definite. A crucial observation is that this submatrix is additionally block-diagonal in the mixed-order case, but this property is lost in the equal-order case owing to the presence of the displacement reconstruction operator in the stabilization (see (5.11)).

Remark 5.3 (Error analysis). The error analysis for the space semi-discrete problem (5.26) is performed in [34, Thm. 4.3] for $\tilde{\tau}_{\partial T} = O(h_T^{-1})$ and the acoustic wave equation (it can be extended to the elastic wave equation). In particular, the energy-error $\|\mathbf{v} - \mathbf{v}_T\|_{L^{\infty}(J; L^2(\rho; \Omega))} + \|\boldsymbol{\sigma} - \boldsymbol{\sigma}_T\|_{L^{\infty}(J; L^2(\mathbb{A}^{-1}; \Omega))}$ decays as $O(h^{k+1})$ if $(\boldsymbol{\sigma}, \mathbf{v}) \in C^1(\overline{J}; \mathbf{H}^{k+1}(\Omega) \times \mathbf{H}^{k+2}(\Omega))$. We refer the reader to [67] for the error analysis in the HDG setting with $\tilde{\tau}_{\partial T} = O(1)$, including an improved $L^{\infty}(J; L^2(\Omega))$ -estimate on a post-processed displacement field decaying at rate $O(h^{k+2})$.

5.2.2 Time discretization

The space semi-discrete problem (5.26) can be discretized in time by means of a Runge–Kutta (RK) scheme. RK schemes are defined by a set of coefficients, $\{a_{ij}\}_{1 \le i,j \le s}$, $\{b_i\}_{1 \le i \le s}$, $\{c_i\}_{1 \le i \le s}$, where $s \ge 1$ is the number of stages. We consider diagonally implicit RK schemes (DIRK), where $a_{ij} = 0$ if j > i, and explicit RK schemes (ERK), where additionally $a_{ii} = 0$. The implementation of DIRK and ERK schemes is slightly different owing to the treatment of the face unknowns.

Let us start with DIRK schemes. For all $n \in \{1, ..., N\}$, given $(\mathbb{Z}_{\mathcal{T}}^{n-1}, \mathbb{V}_{\mathcal{T}}^{n-1})$ from the previous time-step or the initial condition and letting $\mathsf{F}_{\mathcal{T}}^{n-1+c_j} := \mathsf{F}_{\mathcal{T}}(t_{n-1} + c_j \Delta t)$ for all $1 \le j \le s$, one proceeds as follows: 1. Solve sequentially for all $1 \le i \le s$,

$$\begin{bmatrix} \mathsf{M}_{\mathcal{T}\mathcal{T}}^{\sigma} & 0 & 0\\ 0 & \mathsf{M}_{\mathcal{T}\mathcal{T}} & 0\\ 0 & 0 & 0 \end{bmatrix} \begin{bmatrix} \mathsf{Z}_{\mathcal{T}}^{n,i}\\ \mathsf{V}_{\mathcal{T}}^{n,i}\\ \bullet \end{bmatrix} = \begin{bmatrix} \mathsf{M}_{\mathcal{T}\mathcal{T}}^{\sigma} & 0 & 0\\ 0 & \mathsf{M}_{\mathcal{T}\mathcal{T}} & 0\\ 0 & 0 & 0 \end{bmatrix} \begin{bmatrix} \mathsf{Z}_{\mathcal{T}}^{n-1}\\ \mathsf{V}_{\mathcal{T}}^{n-1}\\ \bullet \end{bmatrix} + \Delta t \sum_{j=1}^{i} a_{ij} \left(\begin{bmatrix} 0\\ \mathsf{F}_{\mathcal{T}}^{n-1+c_{j}}\\ 0 \end{bmatrix} - \begin{bmatrix} 0 & -\mathsf{K}_{\mathcal{T}} & -\mathsf{K}_{\mathcal{F}}\\ \mathsf{K}_{\mathcal{T}}^{\mathsf{T}} & \mathsf{S}_{\mathcal{T}\mathcal{T}} & \mathsf{S}_{\mathcal{T}\mathcal{F}}\\ \mathsf{K}_{\mathcal{F}}^{\mathsf{T}} & \mathsf{S}_{\mathcal{T}\mathcal{T}} & \mathsf{S}_{\mathcal{T}\mathcal{F}} \end{bmatrix} \begin{bmatrix} \mathsf{Z}_{\mathcal{T}}^{n,j}\\ \mathsf{V}_{\mathcal{T}}^{n,j}\\ \mathsf{V}_{\mathcal{F}}^{n,j} \end{bmatrix} \right).$$
(5.31)

This is a linear system for the triple $(Z_{\mathcal{T}}^{n,i}, V_{\mathcal{T}}^{n,i}, V_{\mathcal{F}}^{n,i})$ (which appears on both the left- and right-hand sides). The upper 2×2 submatrix associated with the cell unknowns $(Z_{\mathcal{T}}^{n,i}, V_{\mathcal{T}}^{n,i})$ being block-diagonal, static condensation can be efficiently performed in (5.31) leading to a global transmission problem coupling only the components of $V_{\mathcal{F}}^{n,i}$.

2. Finally set

$$\begin{bmatrix} \mathsf{M}_{\mathcal{T}\mathcal{T}}^{\sigma} & 0\\ 0 & \mathsf{M}_{\mathcal{T}\mathcal{T}} \end{bmatrix} \begin{bmatrix} \mathsf{Z}_{\mathcal{T}}^{n}\\ \mathsf{V}_{\mathcal{T}}^{n} \end{bmatrix} := \begin{bmatrix} \mathsf{M}_{\mathcal{T}\mathcal{T}}^{\sigma} & 0\\ 0 & \mathsf{M}_{\mathcal{T}\mathcal{T}} \end{bmatrix} \begin{bmatrix} \mathsf{Z}_{\mathcal{T}}^{n-1}\\ \mathsf{V}_{\mathcal{T}}^{n-1} \end{bmatrix} + \Delta t \sum_{j=1}^{s} b_{j} \left(\begin{bmatrix} 0\\ \mathsf{F}_{\mathcal{T}}^{n-1+c_{j}} \end{bmatrix} - \begin{bmatrix} 0 & -\mathsf{K}_{\mathcal{T}} & -\mathsf{K}_{\mathcal{F}}\\ \mathsf{K}_{\mathcal{T}}^{\mathsf{T}} & \mathsf{S}_{\mathcal{T}\mathcal{T}} & \mathsf{S}_{\mathcal{T}\mathcal{F}} \end{bmatrix} \begin{bmatrix} \mathsf{Z}_{\mathcal{T}}^{n,j}\\ \mathsf{V}_{\mathcal{T}}^{n,j}\\ \mathsf{V}_{\mathcal{T}}^{n,j}\\ \mathsf{V}_{\mathcal{T}}^{n,j} \end{bmatrix} \right).$$
(5.32)

For ERK schemes, instead, one proceeds as follows:

- 1. Set $(Z_{\mathcal{T}}^{n,1}, V_{\mathcal{T}}^{n,1}) := (Z_{\mathcal{T}}^{n-1}, V_{\mathcal{T}}^{n-1})$ and solve $S_{\mathcal{FF}}V_{\mathcal{F}}^{n,1} = -(K_{\mathcal{F}}^{\mathsf{T}}Z_{\mathcal{T}}^{n,1} + S_{\mathcal{FT}}V_{\mathcal{T}}^{n,1}).$
- 2. If $s \ge 2$, solve sequentially for all $2 \le i \le s$,

$$\begin{bmatrix} \mathsf{M}_{\mathcal{T}\mathcal{T}}^{\sigma} & \mathbf{0} \\ \mathbf{0} & \mathsf{M}_{\mathcal{T}\mathcal{T}} \end{bmatrix} \begin{bmatrix} \mathsf{Z}_{\mathcal{T}}^{n,i} \\ \mathsf{V}_{\mathcal{T}}^{n,i} \end{bmatrix} = \begin{bmatrix} \mathsf{M}_{\mathcal{T}\mathcal{T}}^{\sigma} & \mathbf{0} \\ \mathbf{0} & \mathsf{M}_{\mathcal{T}\mathcal{T}} \end{bmatrix} \begin{bmatrix} \mathsf{Z}_{\mathcal{T}}^{n,i} \\ \mathsf{V}_{\mathcal{T}}^{n-1} \end{bmatrix} + \Delta t \sum_{j=1}^{i-1} a_{ij} \left(\begin{bmatrix} \mathbf{0} \\ \mathsf{F}_{\mathcal{T}}^{n-1+c_j} \end{bmatrix} - \begin{bmatrix} \mathbf{0} & -\mathsf{K}_{\mathcal{T}} & -\mathsf{K}_{\mathcal{F}} \\ \mathsf{K}_{\mathcal{T}}^{\tau} & \mathsf{S}_{\mathcal{T}\mathcal{T}} & \mathsf{S}_{\mathcal{T}\mathcal{T}} \end{bmatrix} \begin{bmatrix} \mathsf{Z}_{\mathcal{T}}^{n,j} \\ \mathsf{V}_{\mathcal{T}}^{n,j} \\ \mathsf{V}_{\mathcal{T}}^{n,j} \\ \mathsf{V}_{\mathcal{T}}^{n,j} \end{bmatrix} \right), \quad (5.33)$$

and $S_{\mathcal{FF}} V_{\mathcal{F}}^{n,i} = -(K_{\mathcal{F}}^{\mathsf{T}} Z_{\mathcal{T}}^{n,i} + S_{\mathcal{FT}} V_{\mathcal{T}}^{n,i}).$

3. Finally update the cell unknowns as in (5.32).

We emphasize that the ERK scheme is effective only in the mixed-order case since the submatrix $S_{\mathcal{FF}}$ is then block-diagonal. The HHO-ERK scheme is subjected for its stability to a CFL condition on the time-step. The choice $\tilde{\tau}_{\partial T} = O(1)$ is recommended for the stabilization parameter since it leads to a CFL condition scaling linearly with the mesh size (the scaling is quadratic for $\tilde{\tau}_{\partial T} = O(h_T^{-1})$). For the HHO-DIRK scheme, both choices for the stabilization parameter are viable, and numerical experiments indicate that the choice $\tilde{\tau}_{\partial T} = O(h_T^{-1})$ leads to more accurate solutions, with an $O(h^{k+2})$ decay rate for the $L^{\infty}(J; L^2(\Omega))$ -norm.

5.3 Numerical example

To illustrate the HHO methods described in the previous sections, we consider the propagation of an elastic wave in a two-dimensional heterogeneous domain Ω such that $\overline{\Omega} = \overline{\Omega}_1 \cup \overline{\Omega}_2$ with $\Omega_1 := (-\frac{3}{2}, \frac{3}{2}) \times (-\frac{3}{2}, 0)$ and $\Omega_2 := (-\frac{3}{2}, \frac{3}{2}) \times (0, \frac{3}{2})$. The material properties are $\rho_1 := 1$, $\mu_1 = \lambda_1 := 1$ in Ω_1 and $\rho_2 := 1$, $\mu_2 = \lambda_2 := 9$ in Ω_2 , so that $c_{S,2} := 3c_{S,1}$, $c_{P,2} := 3c_{P,1}$. The simulation time is $T_f := 1$, and homogeneous Dirichlet boundary conditions are enforced. The body force is f := 0, and the initial conditions are $u_0 := 0$ together with

$$\mathbf{v}_0(x, y) := \theta \exp\left(-\pi^2 \frac{r^2}{d^2}\right)(\mathbf{x} - \mathbf{x}_c), \tag{5.34}$$

with $\theta := 10^{-2} [s^{-1}]$, $\lambda := \frac{v_{P,2}}{f_c} [m]$ with $f_c := 10 [s^{-1}]$, $r^2 := \|\mathbf{x} - \mathbf{x}_c\|_{\ell^2}^2$, $\mathbf{x}_c := (0, \frac{2}{3})$. The initial condition corresponds to a Ricker wave centered at the point $\mathbf{x}_c \in \Omega_2$. The wave first propagates in Ω_2 , then is partially transmitted to Ω_1 and later it is also reflected at the boundary of Ω .

Numerical results are obtained using the Newmark scheme (with $\beta = \frac{1}{4}$, $\gamma = \frac{1}{2}$), a three-stage singly diagonally implicit RK of order 4 (in short, SDIRK(3,4)), and a four-stage explicit RK scheme of order 4 (in short, ERK(4)). The Butcher tableaux for the RK schemes are, respectively,

with $\gamma := \frac{1}{\sqrt{3}} \cos\left(\frac{\pi}{18}\right) + \frac{1}{2}$, $\delta := \frac{1}{6(2\gamma-1)^2}$. We consider a quadrangular mesh of size $h := 2^{-6}$ and a time-step $\Delta t := 0.1 \times 2^{-6}$. Figure 5.2 reports the velocity profiles over the computational domain at the four simulation times $t \in \{\frac{1}{8}, \frac{1}{4}, \frac{1}{2}, 1\}$. These profiles are obtained using the SDIRK(3,4) scheme $(k' = k, \tilde{\tau}_{\partial T} = O(1))$. We observe the various reflections of the elastic waves at the interface and at the domain boundary.




Figure 5.2: Velocity profiles at the times $t \in \{\frac{1}{8}, \frac{1}{4}, \frac{1}{2}, 1\}$ (from left to right). Upper row: v_x ; bottom row: v_y . SDIRK(3,4) scheme, k' = k, $\tilde{\tau}_{\partial T} = O(1)$.

These results can be compared against semi-analytical solutions obtained using the gar6more2d software.¹ The semi-analytical solution is based on a reformulation of the problem with zero initial conditions and a Dirac source term with a time delay of 0.15 [s] (this value is tuned to match the choice of the parameter θ , see [18]). The comparisons are made by tracking the velocity at two sensors, one located in Ω_1 at the point $S_1 := (\frac{1}{3}, -\frac{1}{3})$ and one located in Ω_2 at the point $S_2 := (\frac{1}{3}, \frac{1}{3})$. Since the semi-analytical solution assumes propagation in two half-spaces, the comparison with the simulations remains meaningful until the reflected waves at the boundary reach one of the sensors (this happens around the times 0.7 for S_1 and 0.45 for S₂). Figure 5.3 reports the results for the cell velocity component v_x with $\Delta t := 0.1 \times 2^{-8}$ for the secondorder Newmark scheme, $\Delta t := 0.1 \times 2^{-6}$ for the SDIRK(3,4) scheme, and $\Delta t := 0.1 \times 2^{-9}$ for the ERK(4) scheme (owing to the stability condition). Equal-order is used for the Newmark and SDIRK schemes, and mixed-order for the ERK scheme. For both RK schemes, the stabilization parameter is $\tilde{\tau}_{\partial T} = O(1)$. We observe that increasing the polynomial degree in the HHO discretization is beneficial for all the time-stepping schemes, and that the predictions overlap with the semi-analytical solution for k = 3. For the RK schemes, the predictions are already quite accurate for k = 2, but this is not the case for the Newmark scheme. As expected, the profiles at the sensor S_1 are more difficult to capture due to the transmission of the incoming wave across the interface separating the two media.

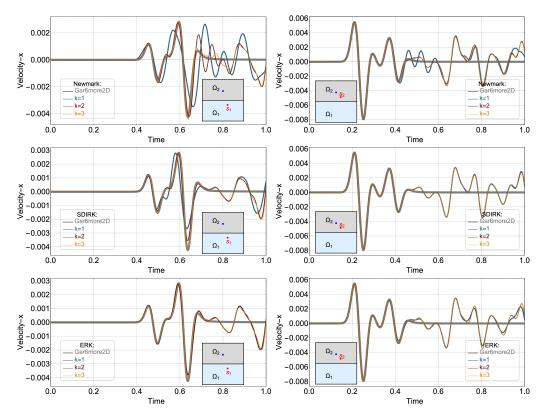


Figure 5.3: Velocity component v_x at the sensor S_1 (left column) and at the sensor S_2 (right column). The polynomial degree is $k \in \{1, 2, 3\}$. Upper row: Newmark ($\Delta t := 0.1 \times 2^{-8}$), middle row: SDIRK(3,4) ($\Delta t := 0.1 \times 2^{-6}$), bottom row: ERK(4) ($\Delta t := 0.1 \times 2^{-9}$).

¹https://gforge.inria.fr/projects/gar6more2d/

Chapter 6

Contact and friction

In this chapter, we show how the HHO method can be used to discretize a linear elasticity problem with nonlinear boundary conditions resulting from contact and friction. The main idea is to use a boundary penalty technique to enforce these conditions. This approach leads, under some assumptions, to a discrete semilinear form enjoying a monotonicity property. The error analysis reveals that the degree of the face unknowns on the contact/friction boundary has to be raised to (k + 1) to ensure optimal estimates.

6.1 Model problem

As in Sect. 4.1.1, we consider an elastic body occupying the bounded Lipschitz domain $\Omega \subset \mathbb{R}^d$, $d \in \{2, 3\}$, in the reference configuration. The boundary $\partial \Omega$ is now partitioned into three disjoint subsets: the Dirichlet boundary $\partial \Omega_D$, the Neumann boundary $\partial \Omega_N$, and the contact/friction boundary $\partial \Omega_C$, with meas $(\partial \Omega_D) > 0$ (to prevent rigid-body motions) and meas $(\partial \Omega_C) > 0$. The body undergoes infinitesimal deformations due to volume forces $f \in L^2(\Omega; \mathbb{R}^d)$ and surface loads $g_N \in L^2(\partial \Omega_N; \mathbb{R}^d)$, and it is clamped on $\partial \Omega_D$ (for simplicity). Recall that the linearized strain tensor associated with a displacement field $\nu : \Omega \to \mathbb{R}^d$ is $\varepsilon(\nu) := \frac{1}{2} (\nabla \nu + \nabla \nu^T) \in \mathbb{R}^{d \times d}_{sym}$. Assuming a linear elastic behaviour, the Cauchy stress tensor resulting from a strain tensor ε is given by

$$\sigma(\varepsilon) = 2\mu\varepsilon + \lambda \operatorname{tr}(\varepsilon)I_d \in \mathbb{R}^{d \times d}_{\operatorname{sym}},\tag{6.1}$$

where μ and λ are the Lamé coefficients of the material satisfying $\mu > 0$ and $3\lambda + 2\mu > 0$, and I_d is the identity tensor of order d.

Let *n* be the unit outward normal vector to Ω . On the boundary, we consider the following decompositions into normal and tangential components of a displacement field *v* and a stress tensor σ :

$$\boldsymbol{v} = \boldsymbol{v}_n \boldsymbol{n} + \boldsymbol{v}_t$$
 and $\boldsymbol{\sigma}_n \coloneqq \boldsymbol{\sigma} \boldsymbol{n} = \boldsymbol{\sigma}_n \boldsymbol{n} + \boldsymbol{\sigma}_t,$ (6.2)

where $v_n := v \cdot n$ and $\sigma_n := \sigma_n \cdot n$ (so that $v_t \cdot n = 0$ and $\sigma_t \cdot n = 0$). The model problem consists in finding the displacement field $u : \Omega \to \mathbb{R}^d$ such that, using the shorthand notation $\sigma(u) := \sigma(\varepsilon(u))$,

$$-\nabla \cdot \boldsymbol{\sigma}(\boldsymbol{u}) = f \text{ in } \Omega, \tag{6.3}$$

$$\boldsymbol{u} = \boldsymbol{0} \text{ on } \partial \Omega_{\mathrm{D}} \wedge \boldsymbol{\sigma}_n(\boldsymbol{u}) = \boldsymbol{g}_{\mathrm{N}} \text{ on } \partial \Omega_{\mathrm{N}}, \tag{6.4}$$

$$u_n \le 0 \land \sigma_n(\boldsymbol{u}) \le 0 \land \sigma_n(\boldsymbol{u}) u_n = 0 \quad \text{on } \partial\Omega_{\mathrm{C}}, \tag{6.5}$$

$$|\sigma_t(\boldsymbol{u})| \le s \text{ if } \boldsymbol{u}_t = \boldsymbol{0} \land \sigma_t(\boldsymbol{u}) = -s \frac{\boldsymbol{u}_t}{|\boldsymbol{u}_t|} \text{ if } |\boldsymbol{u}_t| > 0 \quad \text{on } \partial\Omega_{\mathrm{C}}, \tag{6.6}$$

where (6.5) are called unilateral contact conditions and (6.6) Tresca friction conditions. The first condition in (6.5) expresses non-interpenetration, whereas the last condition, called complementarity condition, means that either there is contact ($u_n = 0$) or there is no normal force ($\sigma_n(u) = 0$). In (6.6), $s \ge 0$ is a given threshold parameter (more generally, *s* can be a nonnegative function on $\partial \Omega_C$), and $|\cdot|$ stands for the Euclidean norm in \mathbb{R}^d (or the absolute value depending on the context). The conditions in (6.6) mean that sliding cannot occur as long as the magnitude of the tangential stress $|\sigma_t(u)|$ is lower than the threshold *s*. When the threshold is reached, sliding can happen, in a direction opposite to $\sigma_t(u)$ (see, e.g., [113, Chapter 10]). The case of frictionless contact is recovered by setting s := 0 in (6.6).

Let us briefly discuss some variants of the above model. On the one hand, bilateral contact with Tresca friction can be considered by keeping (6.6), whereas (6.5) is substituted by the condition

$$u_n = 0. \tag{6.7}$$

This setting is relevant to model persistent contact. In the case of unilateral contact, nonzero tangential stress $(|\sigma_t(u)| > 0)$ can occur in regions with no-adhesion $(u_n < 0)$, which is not expected physically. The setting of bilateral contact prevents such situations. Indeed, since $u_n = 0$, there are no regions with no-adhesion. On the other hand, substituting (6.6) by

$$|\boldsymbol{\sigma}_t(\boldsymbol{u})| \leq F|\boldsymbol{\sigma}_n(\boldsymbol{u})| \text{ if } \boldsymbol{u}_t = \boldsymbol{0} \wedge \boldsymbol{\sigma}_t(\boldsymbol{u}) = -F|\boldsymbol{\sigma}_n(\boldsymbol{u})| \frac{\boldsymbol{u}_t}{|\boldsymbol{u}_t|} \text{ if } |\boldsymbol{u}_t| > 0,$$
(6.8)

where $F \ge 0$ is a given friction coefficient, leads to static Coulomb friction. The condition (6.8) is an adaptation of the quasi-static (or dynamic) Coulomb's law, in which the tangential velocity \mathbf{u}_t plays the same role as the displacement \mathbf{u}_t . In the rest of this chapter, we focus on the Tresca friction model. This choice is motivated more by mathematical simplicity than physical reasons. Moreover, the Tresca friction model can be useful when Coulomb friction is approximated iteratively.

Recalling the notation $H^1(\Omega) := H^1(\Omega; \mathbb{R}^d)$, we introduce the Hilbert space V_D and the convex cone K such that

$$V_{\mathrm{D}} := \left\{ \boldsymbol{v} \in \boldsymbol{H}^{1}(\Omega) \mid \boldsymbol{v}_{\mid \partial \Omega_{\mathrm{D}}} = \boldsymbol{0} \right\}, \quad \boldsymbol{K} := \left\{ \boldsymbol{v} \in \boldsymbol{V}_{\mathrm{D}} \mid \boldsymbol{v}_{n} \leq 0 \text{ on } \partial \Omega_{\mathrm{C}} \right\},$$

i.e., the Dirichlet condition on $\partial \Omega_D$ is explicitly enforced in the space V_D and the non-interpenetration condition on $\partial \Omega_C$ is explicitly enforced in the cone *K*. We define the following bilinear form and the following linear and nonlinear forms:

$$a(\mathbf{v}, \mathbf{w}) := (\boldsymbol{\sigma}(\boldsymbol{\varepsilon}(\mathbf{v})), \boldsymbol{\varepsilon}(\mathbf{w}))_{L^2(\Omega)} = 2\mu(\boldsymbol{\varepsilon}(\mathbf{v}), \boldsymbol{\varepsilon}(\mathbf{w}))_{L^2(\Omega)} + \lambda(\nabla \cdot \mathbf{v}, \nabla \cdot \mathbf{w})_{L^2(\Omega)}, \tag{6.9}$$

$$\ell(\mathbf{w}) := (\mathbf{f}, \mathbf{w})_{\mathbf{L}^2(\Omega)} + (\mathbf{g}_{\mathrm{N}}, \mathbf{w})_{\mathbf{L}^2(\partial \Omega_{\mathrm{N}})}, \qquad j(\mathbf{w}) := \int_{\partial \Omega_{\mathrm{C}}} s|\mathbf{w}_t| \,\mathrm{d}s, \tag{6.10}$$

for all $v, w \in V_D$. The weak formulation of (6.3)–(6.6) leads to the following variational inequality:

$$\begin{cases} \text{Find } \boldsymbol{u} \in \boldsymbol{K} \text{ such that} \\ a(\boldsymbol{u}, \boldsymbol{w} - \boldsymbol{u}) + j(\boldsymbol{w}) - j(\boldsymbol{u}) \ge \ell(\boldsymbol{w} - \boldsymbol{u}), \quad \forall \boldsymbol{w} \in \boldsymbol{K}. \end{cases}$$
(6.11)

This problem admits a unique solution; see, e.g., [113, Theorem 10.2]. Moreover, this solution is the unique minimizer in K of the energy functional $\mathfrak{E}: V_D \to \mathbb{R}$ such that

$$\mathfrak{E}(\mathbf{v}) := \frac{1}{2}a(\mathbf{v}, \mathbf{v}) + j(\mathbf{v}) - \ell(\mathbf{v}).$$
(6.12)

6.2 HHO-Nitsche method

The HHO-Nitsche method presented in this section to approximate the model problem (6.11) is inspired by the FEM-Nitsche method devised in [54, 52]. Therefore, we first start with a brief description of the ideas underlying this latter method.

6.2.1 FEM-Nitsche method

The two keys ideas in the FEM-Nitsche method are on the one hand a reformulation due to [68] of the conditions (6.5)-(6.6) as nonlinear equations and on the other hand the use of a consistent boundary-penalty method inspired by Nitsche [128] to enforce these conditions in the discrete problem.

For all $x \in \mathbb{R}$, let $[x]_{\mathbb{R}^-} := \min(x, 0)$ denote its projection onto $\mathbb{R}^- := (-\infty, 0]$, and for all $x \in \mathbb{R}^d$, let $[x]_{\alpha} := x$ if $|x| \le \alpha$ and $[x]_{\alpha} := \alpha \frac{x}{|x|}$ if $|x| > \alpha$ denote its projection onto the closed ball $\mathbb{B}(\mathbf{0}, \alpha)$ centered at **0** and of radius $\alpha > 0$. Let Υ_n and Υ_t be positive functions on $\partial \Omega_C$. Then, as pointed out in [68] (see also [52]), the conditions (6.5)-(6.6) are equivalent to the following statements:

$$\sigma_n(\boldsymbol{u}) = [\tau_n(\boldsymbol{u})]_{\mathbb{R}^-}, \qquad \tau_n(\boldsymbol{u}) \coloneqq \sigma_n(\boldsymbol{u}) - \Upsilon_n u_n, \tag{6.13}$$

$$\boldsymbol{\sigma}_t(\boldsymbol{u}) = [\boldsymbol{\tau}_t(\boldsymbol{u})]_s, \qquad \boldsymbol{\tau}_t(\boldsymbol{u}) \coloneqq \boldsymbol{\sigma}_t(\boldsymbol{u}) - \Upsilon_t \boldsymbol{u}_t. \tag{6.14}$$

Let \mathcal{T} be a simplicial mesh of Ω . We assume that Ω is a polyhedron so that the mesh covers Ω exactly, and that every mesh boundary face belongs either to $\partial\Omega_D$, $\partial\Omega_N$, or $\partial\Omega_C$. The corresponding subsets of \mathcal{F}^∂ are denoted by \mathcal{F}^∂_D , \mathcal{F}^∂_N , and \mathcal{F}^∂_C . Let $\mathcal{T}^C \subset \mathcal{T}$ be the collection of the mesh cells having at least one boundary face on $\partial\Omega_C$ and set $\partial T^C := \partial T \cap \partial\Omega_C$ for all $T \in \mathcal{T}^C$. In what follows, we need the following discrete trace inequality which is a slight variant of Lemma 2.4 specialized to \mathcal{T}^C : There is C_{dt} such that for all $T \in \mathcal{T}^C$ and all $q \in \mathbb{P}^k_d(T; \mathbb{R}^q), q \in \{1, d\}$,

$$\|\boldsymbol{q}\|_{\boldsymbol{L}^{2}(\partial T^{C})} \leq C_{dt} h_{T}^{-\frac{1}{2}} \|\boldsymbol{q}\|_{\boldsymbol{L}^{2}(T)}.$$
(6.15)

For the time being, we consider an H^1 -conforming finite element subspace $V_{h,D} \subset V_D$. Then, as shown in [54, 52], the FEM-Nitsche method leads to the discrete semilinear form $a_h^{\text{FEM}} : V_{h,D} \times V_{h,D} \to \mathbb{R}$ such that $a_h^{\text{FEM}}(\cdot; \cdot) := a(\cdot, \cdot) + n_h^{\text{FEM}}(\cdot; \cdot)$ with

$$n_{h}^{\text{FEM}}(\boldsymbol{v}_{h};\boldsymbol{w}_{h}) :=$$

$$-\theta(\Upsilon_{n}^{-1}\sigma_{n}(\boldsymbol{v}_{h}),\sigma_{n}(\boldsymbol{w}_{h}))_{L^{2}(\partial\Omega_{C})} + (\Upsilon_{n}^{-1}[\tau_{n}(\boldsymbol{v}_{h})]_{\mathbb{R}^{-}},(\tau_{n}+(\theta-1)\sigma_{n})(\boldsymbol{w}_{h}))_{L^{2}(\partial\Omega_{C})}$$

$$-\theta(\Upsilon_{t}^{-1}\sigma_{t}(\boldsymbol{v}_{h}),\sigma_{t}(\boldsymbol{w}_{h}))_{L^{2}(\partial\Omega_{C})} + (\Upsilon_{t}^{-1}[\tau_{t}(\boldsymbol{v}_{h})]_{s},(\tau_{t}+(\theta-1)\sigma_{t})(\boldsymbol{w}_{h}))_{L^{2}(\partial\Omega_{C})},$$

$$(6.16)$$

 $\sigma(\mathbf{v}_h) := \sigma(\varepsilon(\mathbf{v}_h)), \sigma(\mathbf{w}_h) := \sigma(\varepsilon(\mathbf{w}_h)), \tau_n(\mathbf{v}_h)$ and $\tau_t(\mathbf{v}_h)$ defined as in (6.13)-(6.14), and $\theta \in \{1, 0, -1\}$ is a symmetry parameter. Choosing $\theta := 1$ leads to a symmetric formulation with a variational structure, choosing $\theta := 0$ is interesting to simplify the implementation by avoiding some terms in the formulation, and choosing $\theta := -1$ allows one to improve on the stability of the method by exploiting its skew-symmetry (see (6.17) where the lower bound vanishes for $\theta = -1$).

The discrete semilinear form a_h^{FEM} enjoys two key properties: (conditional) monotonicity and consistency. On the one hand, monotonicity holds true under a minimal condition on the penalty parameters. We assume that Υ_n and Υ_t are piecewise constant on $\partial \Omega_C$ with $\Upsilon_{n|F} := \gamma_n h_{T_-}^{-1}$ and $\Upsilon_{t|F} := \gamma_t h_{T_-}^{-1}$ with positive parameters γ_n and γ_t , for all $F := \partial T_- \cap \partial \Omega_C \in \mathcal{F}_C^{\partial}$. Then, assuming that

$$\min(\varrho^{-1}\gamma_n, 2\gamma_t) \ge 3(\theta + 1)^2 C_{\rm dt}^2 \mu, \tag{6.17}$$

with $\rho := \max(1, \frac{\lambda}{2\mu})$ and C_{dt} from (6.15), we have (see Lemma 6.2 for the arguments of the proof)

$$a_{h}^{\text{FEM}}(\boldsymbol{v}_{h};\boldsymbol{\delta}_{h}) - a_{h}^{\text{FEM}}(\boldsymbol{w}_{h};\boldsymbol{\delta}_{h}) \ge \frac{1}{3}a(\boldsymbol{\delta}_{h},\boldsymbol{\delta}_{h}), \tag{6.18}$$

for all $v_h, w_h \in V_{h,D}$ with $\delta_h := v_h - w_h$. Concerning consistency, the key observation is that assuming that the exact solution satisfies $u \in H^{1+r}(\Omega)$, $r > \frac{1}{2}$, we have $a_h^{\text{FEM}}(u; w_h) = \ell(w_h)$ for all $w_h \in V_{h,D}$. Indeed, integration by parts gives $a(u, w_h) - \ell(w_h) = (\sigma_n(u), w_h)_{L^2(\partial\Omega_c)}$, while (6.13)-(6.14) imply that

$$n_h^{\text{FEM}}(\boldsymbol{u};\boldsymbol{w}_h) = (\sigma_n(\boldsymbol{u}), w_{h,n})_{L^2(\partial\Omega_{\mathbb{C}})} + (\sigma_t(\boldsymbol{u}), \boldsymbol{w}_{h,t})_{L^2(\partial\Omega_{\mathbb{C}})} = (\sigma_n(\boldsymbol{u}), \boldsymbol{w}_h)_{L^2(\partial\Omega_{\mathbb{C}})},$$

since $(\tau_n - \sigma_n)(w_h) = \Upsilon_n w_{h,n}, (\tau_t - \sigma_t)(w_h) = \Upsilon_t w_{h,t}, w_h = w_{h,n} \mathbf{n} + w_{h,t}$, and $\sigma_n(\mathbf{u}) \cdot w_h = \sigma_n(\mathbf{u}) w_{h,n} + \sigma_t(\mathbf{u}) \cdot w_{h,t}$.

6.2.2 Discrete setting for HHO-Nitsche

The discrete setting for the HHO-Nitsche method is the same as for the linear elasticity problem in Sect. 4.2.1. As for FEM-Nitsche, we assume that every mesh boundary face belongs either to $\partial \Omega_D$, $\partial \Omega_N$, or $\partial \Omega_C$, and the corresponding subsets of \mathcal{F}^∂ are again denoted by \mathcal{F}^∂_D , \mathcal{F}^∂_N and \mathcal{F}^∂_C . The HHO-Nitsche method uses the same key ideas as FEM-Nitsche: the nonlinear reformulation (6.13)-(6.14) of the contact and friction conditions, and the weak enforcement of these nonlinear conditions by means of a consistent boundary-penalty method inspired by Nitsche and originally developed in the context of HHO methods in [44].

Our starting point is the equal-order HHO method devised for the linear elasticity problem, where the discrete unknowns are polynomials of degree at most $k \ge 1$ attached to the mesh cells and to the mesh faces. One modification is that the degree of the face unknowns is raised to (k + 1) on the boundary faces in $\mathcal{F}_{C}^{\partial}$. This choice is motivated by the fact that these face unknowns are used to evaluate the quantities τ_n and τ_t in Nitsche's formulation, so that the error estimate depends on how well these unknowns approximate the trace of the exact solution \boldsymbol{u} on $\partial \Omega_{C}$. At the same time, this choice increases only marginally the computational costs. For every mesh cell $T \in \mathcal{T}$, let \mathcal{F}_T be the collection of the mesh faces that are subsets of ∂T , which we partition as $\mathcal{F}_T = \mathcal{F}_T^{C} \cup \mathcal{F}_T^{\setminus C}$ with $\mathcal{F}_T^{C} := \mathcal{F}_T \cap \mathcal{F}_C^{\partial}$ (the subset \mathcal{F}_T^{C} is empty for all $T \notin \mathcal{T}^{C}$). Then, the local HHO discrete space is

$$\hat{\boldsymbol{V}}_{T}^{k} := \mathbb{P}_{d}^{k}(T) \times \mathbb{P}_{d-1}^{k+}(\mathcal{F}_{T}), \quad \mathbb{P}_{d-1}^{k+}(\mathcal{F}_{T}) := \bigotimes_{F \in \mathcal{F}_{T}^{\backslash C}} \mathbb{P}_{d-1}^{k}(F) \times \bigotimes_{F \in \mathcal{F}_{T}^{C}} \mathbb{P}_{d-1}^{k+1}(F).$$
(6.19)

A generic element in \hat{V}_T^k is denoted by $\hat{v}_T := (v_T, v_{\partial T})$. The discrete unknowns are illustrated in Fig. 6.1.

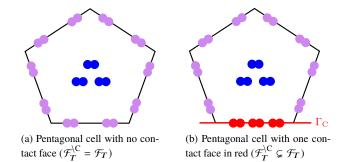


Figure 6.1: Face (red or violet) and cell (blue) unknowns in \hat{V}_T^k for k = 1 and d = 2 (each dot represents a basis function).

We consider as in Chap. 5 the local strain reconstruction operator $E_T : \hat{V}_T^k \to \mathbb{P}_d^k(T; \mathbb{R}_{sym}^{d \times d})$ such that for all $\hat{v}_T \in \hat{V}_T^k$,

$$(\boldsymbol{E}_T(\hat{\boldsymbol{v}}_T), \boldsymbol{q})_{\boldsymbol{L}^2(T)} = -(\boldsymbol{v}_T, \boldsymbol{\nabla} \cdot \boldsymbol{q})_{\boldsymbol{L}^2(T)} + (\boldsymbol{v}_{\partial T}, \boldsymbol{q} \boldsymbol{n}_T)_{\boldsymbol{L}^2(\partial T)},$$
(6.20)

for all $\boldsymbol{q} \in \mathbb{P}_d^k(T; \mathbb{R}_{sym}^{d \times d})$. The local discrete divergence operator $D_T : \hat{\boldsymbol{V}}_T^k \to \mathbb{P}_d^k(T)$ is simply defined by taking the trace of the reconstructed strain tensor, i.e., for all $\hat{\boldsymbol{v}}_T \in \hat{\boldsymbol{V}}_T^k$, we set $D_T(\hat{\boldsymbol{v}}_T) := \operatorname{tr}(\boldsymbol{E}_T(\hat{\boldsymbol{v}}_T))$. The local stabilization operator $S_{\partial T} : \hat{\boldsymbol{V}}_T^k \to \mathbb{P}_{d-1}^{k+1}(\mathcal{F}_T)$ is readily adapted from the one considered for linear elasticity by setting for all $\hat{\boldsymbol{v}}_T \in \hat{\boldsymbol{V}}_T^k$,

$$S_{\partial T}(\hat{\mathbf{v}}_T) := \mathbf{\Pi}_{\partial T}^{k+} \Big(\mathbf{v}_{T|\partial T} - \mathbf{v}_{\partial T} + \big((I - \mathbf{\Pi}_T^k) U_T(\hat{\mathbf{v}}_T) \big)_{|\partial T} \Big), \tag{6.21}$$

where $\Pi_{\partial T}^{k+}$ is the L^2 -orthogonal projections onto $\mathbb{P}_{d-1}^{k+}(\mathcal{F}_T)$ and the displacement reconstruction operator $U_T: \hat{V}_T^k \to \mathbb{P}_d^{k+1}(T)$ is defined in (4.26). Using the above operators leads to the following local bilinear form defined on $\hat{V}_T^k \times \hat{V}_T^k$:

$$a_T(\hat{\mathbf{v}}_T, \hat{\mathbf{w}}_T) := 2\mu(\boldsymbol{E}_T(\hat{\mathbf{v}}_T), \boldsymbol{E}_T(\hat{\mathbf{w}}_T))_{\boldsymbol{L}^2(T)} + \lambda(D_T(\hat{\mathbf{v}}_T), D_T(\hat{\mathbf{w}}_T))_{\boldsymbol{L}^2(T)} + 2\mu h_T^{-1}(\boldsymbol{S}_{\partial T}(\hat{\mathbf{v}}_T), \boldsymbol{S}_{\partial T}(\hat{\mathbf{w}}_T))_{\boldsymbol{L}^2(\partial T)}.$$
(6.22)

For simplicity, we employ the Nitsche technique only on the subset $\partial \Omega_C$ where the nonlinear frictional contact conditions are enforced, whereas we resort to a strong enforcement of the homogeneous Dirichlet condition on the subset $\partial \Omega_D$. The global discrete spaces for the HHO-Nitsche method are

$$\hat{\boldsymbol{V}}_{h}^{k} := \sum_{T \in \mathcal{T}} \mathbb{P}_{d}^{k}(T) \times \sum_{F \in \mathcal{F}^{\circ} \cup \mathcal{F}_{N}^{\partial} \cup \mathcal{F}_{D}^{\partial}} \mathbb{P}_{d-1}^{k}(F) \times \sum_{F \in \mathcal{F}_{C}^{\partial}} \mathbb{P}_{d-1}^{k+1}(F).$$
(6.23)

$$\hat{\boldsymbol{V}}_{h,\mathrm{D}}^{k} := \{ \hat{\boldsymbol{v}}_{h} \in \hat{\boldsymbol{V}}_{h}^{k} \mid \boldsymbol{v}_{F} = \boldsymbol{0}, \ \forall F \in \mathcal{F}_{\mathrm{D}}^{\partial} \},$$
(6.24)

leading to the notation $\hat{\mathbf{v}}_h := ((\mathbf{v}_T)_{T \in \mathcal{T}}, (\mathbf{v}_F)_{F \in \mathcal{F}})$ for a generic element $\hat{\mathbf{v}}_h \in \hat{V}_h^k$. For all $T \in \mathcal{T}$, we denote by $\hat{\mathbf{v}}_T := (\mathbf{v}_T, \mathbf{v}_{\partial T} := (\mathbf{v}_F)_{F \in \mathcal{F}_T}) \in \hat{V}_T^k$ the local components of $\hat{\mathbf{v}}_h$ attached to the mesh cell T and the faces composing ∂T , and for any mesh face $F \in \mathcal{F}$, we denote by \mathbf{v}_F the component of $\hat{\mathbf{v}}_h$ attached to the face F. The global discrete bilinear form related to the linear elasticity part of the problem is, as usual, assembled cellwise by setting $a_h(\hat{\mathbf{v}}_h, \hat{\mathbf{w}}_h) := \sum_{T \in \mathcal{T}} a_T(\hat{\mathbf{v}}_T, \hat{\mathbf{w}}_T)$, and it remains to extend to the HHO setting the Nitsche-like semilinear form n_h^{FEM} defined in (6.16). To this purpose, we set for all $T \in \mathcal{T}^C$ and all $\hat{\mathbf{w}}_T \in \hat{V}_T^k$,

$$\boldsymbol{\sigma}(\hat{\boldsymbol{w}}_T) \coloneqq 2\mu \boldsymbol{E}_T(\hat{\boldsymbol{w}}_T) + \lambda D_T(\hat{\boldsymbol{w}}_T) \boldsymbol{I}_d \in \mathbb{P}^k_d(T; \mathbb{R}^{d \times d}_{\text{sym}}), \tag{6.25}$$

with the decomposition $\sigma(\hat{w}_T)n_T := \sigma_n(\hat{w}_T)n_T + \sigma_t(\hat{w}_T)$. Inspired by (6.13)-(6.14), we also introduce the linear operators $\tau_n : \hat{V}_T^k \to \mathbb{P}_{d-1}^{k+1}(\mathcal{F}_T^C)$ and $\tau_t : \hat{V}_T^k \to \mathbb{P}_{d-1}^{k+1}(\mathcal{F}_T^C)$ such that (notice the use of the face component on the right-hand side)

$$\tau_n(\hat{\boldsymbol{w}}_T) \coloneqq \sigma_n(\hat{\boldsymbol{w}}_T) - \Upsilon_n \boldsymbol{w}_{\partial T,n}, \qquad \tau_t(\hat{\boldsymbol{w}}_T) \coloneqq \sigma_t(\hat{\boldsymbol{w}}_T) - \Upsilon_t \boldsymbol{w}_{\partial T,t}, \tag{6.26}$$

together with the decomposition $\mathbf{w}_{\partial T} := w_{\partial T,n} \mathbf{n}_T + w_{\partial T,t}$ for the face component. We then set $n_h^{\text{HHO}}(\hat{\mathbf{v}}_h, \hat{\mathbf{w}}_h) := \sum_{T \in \mathcal{T}^C} n_T^{\text{HHO}}(\hat{\mathbf{v}}_T, \hat{\mathbf{w}}_T)$ for all $\hat{\mathbf{v}}_h, \hat{\mathbf{w}}_h \in \hat{V}_h^k$ with

$$n_{T}^{\text{HHO}}(\hat{\boldsymbol{v}}_{T}, \hat{\boldsymbol{w}}_{T}) :=$$

$$-\theta(\Upsilon_{n}^{-1}\sigma_{n}(\hat{\boldsymbol{v}}_{T}), \sigma_{n}(\hat{\boldsymbol{w}}_{T}))_{L^{2}(\partial T^{C})} + (\Upsilon_{n}^{-1}[\tau_{n}(\hat{\boldsymbol{v}}_{T})]_{\mathbb{R}^{-}}, (\tau_{n} + (\theta - 1)\sigma_{n})(\hat{\boldsymbol{w}}_{T}))_{L^{2}(\partial T^{C})}$$

$$-\theta(\Upsilon_{t}^{-1}\sigma_{t}(\hat{\boldsymbol{v}}_{T}), \sigma_{t}(\hat{\boldsymbol{w}}_{T}))_{L^{2}(\partial T^{C})} + (\Upsilon_{t}^{-1}[\tau_{t}(\hat{\boldsymbol{v}}_{T})]_{s})((\tau_{t} + (\theta - 1)\sigma_{t})(\hat{\boldsymbol{w}}_{T}))_{L^{2}(\partial T^{C})},$$

$$(6.27)$$

where $\theta \in \{1, 0, -1\}$ is again the symmetry parameter. This leads to the following discrete HHO-Nitsche problem:

$$\begin{cases} \text{Find } \hat{\boldsymbol{u}}_h \in \hat{\boldsymbol{V}}_{h,\text{D}}^k \text{ such that} \\ a_h^{\text{HHO}}(\hat{\boldsymbol{u}}_h; \hat{\boldsymbol{w}}_h) = \ell_h(\hat{\boldsymbol{w}}_h) \quad \forall \hat{\boldsymbol{w}}_h \in \hat{\boldsymbol{V}}_{h,\text{D}}^k, \end{cases}$$
(6.28)

with $a_h^{\text{HHO}}(\cdot; \cdot) := a_h(\cdot, \cdot) + n_h^{\text{HHO}}(\cdot; \cdot)$ and the linear form on the right-hand side is defined as $\ell_h(\hat{w}_h) := (f, w_T)_{L^2(\Omega)} + (g_N, w_T)_{L^2(\partial\Omega_N)}$.

Remark 6.1 (Literature). The above HHO-Nitsche method for contact and friction problems is devised and analyzed in [53]. This is, to our knowledge, so far the only discretization method supporting polyhedral meshes that benefits from the same features as the FEM-Nitsche method devised in [54, 52], namely optimal error estimates without additional assumptions on the contact/friction set (see also [55] for the analysis of

FEM-Nitsche). Notice also that [53] tracks the dependency of the penalty parameters and error estimates on the Lamé parameters μ and λ . Other polyhedral discretization methods for contact/friction problems, that however do not hinge on Nitsche's approach, include virtual element [152, 147], weak Galerkin [101], and hybridizable discontinuous Galerkin [155] methods.

6.2.3 Stability and error analysis

In this section we outline the stability and error analysis for the above HHO-Nitsche method, and we refer the reader to [53] for more details.

Lemma 6.2 (Monotonicity, well-posedness). Assume that Υ_n and Υ_t are piecewise constant on $\partial \Omega_C$ with $\Upsilon_{n|F} := \gamma_n h_{T_-}^{-1}$ and $\Upsilon_{t|F} := \gamma_t h_{T_-}^{-1}$ with positive parameters γ_n and γ_t , for all $F := \partial T_- \cap \partial \Omega_C \in \mathcal{F}_C^{\partial}$. Then, assuming that the minimality condition (6.17) on γ_n and γ_t holds true, we have

$$a_{h}^{_{HHO}}(\hat{v}_{h}; \hat{\delta}_{h}) - a_{h}^{_{HHO}}(\hat{w}_{h}; \hat{\delta}_{h}) \ge \frac{1}{3}a_{h}(\hat{\delta}_{h}, \hat{\delta}_{h}), \tag{6.29}$$

for all $\hat{\mathbf{v}}_h, \hat{\mathbf{w}}_h \in \hat{V}_{h,D}^k$ with $\hat{\delta}_h := \hat{\mathbf{v}}_h - \hat{\mathbf{w}}_h$. Moreover, the discrete problem (6.28) is well-posed.

Proof. (i) We have $n_h^{\text{HHO}}(\hat{v}_h; \hat{\delta}_h) - n_h^{\text{HHO}}(\hat{w}_h; \hat{\delta}_h) = -\sum_{T \in \mathcal{T}^{\mathbb{C}}} (A_{T,n} + A_{T,t})$ with

$$\frac{\gamma_n}{h_T} A_{T,n} := \theta \|\sigma_n(\hat{\delta}_T)\|_{L^2(\partial T^{\mathbb{C}})}^2 - (\delta\tau_n, \tau_n(\hat{\delta}_T))_{L^2(\partial T^{\mathbb{C}})} - (\theta - 1)(\delta\tau_n, \sigma_n(\hat{\delta}_T))_{L^2(\partial T^{\mathbb{C}})},$$
$$\frac{\gamma_t}{h_T} A_{T,t} := \theta \|\sigma_t(\hat{\delta}_T)\|_{L^2(\partial T^{\mathbb{C}})}^2 - (\delta\tau_t, \tau_t(\hat{\delta}_T))_{L^2(\partial T^{\mathbb{C}})} - (\theta - 1)(\delta\tau_t, \sigma_t(\hat{\delta}_T))_{L^2(\partial T^{\mathbb{C}})},$$

with $\delta \tau_n := [\tau_n(\hat{\mathbf{v}}_T)]_{\mathbb{R}^-} - [\tau_n(\hat{\mathbf{w}}_T)]_{\mathbb{R}^-}$ and $\delta \tau_t := [\tau_t(\hat{\mathbf{v}}_T)]_s - [\tau_t(\hat{\mathbf{w}}_T)]_s$. Using that $([x]_{\mathbb{R}^-} - [y]_{\mathbb{R}^-})(x - y) \ge ([x]_{\mathbb{R}^-} - [y]_{\mathbb{R}^-})^2 \ge 0$ for all $x, y \in \mathbb{R}$, Young's inequality and the identity $\theta + \frac{1}{4}(\theta - 1)^2 = \frac{1}{4}(\theta + 1)^2$ shows that

$$A_{T,n} \le \frac{1}{4} (\theta + 1)^2 \|\sigma_n(\hat{\delta}_T)\|_{L^2(\partial T^{\mathbb{C}})}^2 \le \frac{1}{4} (\theta + 1)^2 \frac{C_{dt}^2}{\gamma_n} \|\sigma_n(\hat{\delta}_T)\|_{L^2(T)}^2$$

where the last bound follows from the discrete trace inequality (6.15). Using the definition (6.25) of the discrete stress, the triangle and Young's inequalities gives

$$A_{T,n} \le (\theta+1)^2 \frac{C_{dt}^2}{\gamma_n} \mu \varrho \times (2\mu \| E_T(\hat{\delta}_T) \|_{L^2(T)}^2 + \lambda \| D_T(\hat{\delta}_T) \|_{L^2(T)}^2),$$

recalling that $\rho := \max(1, \frac{\lambda}{2\mu})$. Using similar arguments, and in particular that $([\mathbf{x}]_s - [\mathbf{y}]_s) \cdot (\mathbf{x} - \mathbf{y}) \ge |[\mathbf{x}]_s - [\mathbf{y}]_s|^2 \ge 0$ for all $\mathbf{x}, \mathbf{y} \in \mathbb{R}^d$, shows that

$$A_{T,t} \leq (\theta+1)^2 \frac{C_{\mathrm{dt}}^2}{\gamma_t} \mu \times 2\mu \|\boldsymbol{E}_T(\hat{\boldsymbol{\delta}}_T)\|_{\boldsymbol{L}^2(T)}^2.$$

Putting these bounds together and using the condition (6.17) on the penalty parameters γ_n and γ_t proves that

$$n_{h}^{\text{HHO}}(\hat{v}_{h};\hat{\delta}_{h}) - n_{h}^{\text{HHO}}(\hat{w}_{h};\hat{\delta}_{h}) \geq -\frac{2}{3} \sum_{T \in \mathcal{T}^{C}} \left(2\mu \| \boldsymbol{E}_{T}(\hat{\delta}_{T}) \|_{\boldsymbol{L}^{2}(T)}^{2} + \lambda \| \boldsymbol{D}_{T}(\hat{\delta}_{T}) \|_{\boldsymbol{L}^{2}(T)}^{2} \right),$$

so that $n_h^{\text{HHO}}(\hat{\mathbf{v}}_h; \hat{\delta}_h) - n_h^{\text{HHO}}(\hat{\mathbf{w}}_h; \hat{\delta}_h) \ge -\frac{2}{3}a_h(\hat{\delta}_h, \hat{\delta}_h)$. This proves (6.29) since $a_h^{\text{HHO}}(\hat{\mathbf{v}}_h; \hat{\delta}_h) - a_h^{\text{HHO}}(\hat{\mathbf{w}}_h; \hat{\delta}_h) = a_h(\hat{\delta}_h, \hat{\delta}_h) + n_h^{\text{HHO}}(\hat{\mathbf{v}}_h; \hat{\delta}_h) - n_h^{\text{HHO}}(\hat{\mathbf{w}}_h; \hat{\delta}_h)$. (ii) Recalling (5.13) shows that a_h is coercive on $\hat{V}_{h,D}^k$ with respect to the norm $|\hat{\mathbf{v}}_h|_{\varepsilon,h}^2 := \sum_{T \in \mathcal{T}} |\hat{\mathbf{v}}_T|_{\varepsilon,T}^2$ with

(ii) Recalling (5.13) shows that a_h is coercive on $\hat{V}_{h,D}^k$ with respect to the norm $|\hat{v}_h|_{\varepsilon,h}^2 := \sum_{T \in \mathcal{T}} |\hat{v}_T|_{\varepsilon,T}^2$ with $|\hat{v}_T|_{\varepsilon,T}^2 := \|\varepsilon(v_T)\|_{L^2(T)}^2 + h_T^{-1}\|v_T - v_{\partial T}\|_{L^2(\partial T)}^2$. Therefore, combining the monotonicity property (6.29) with the arguments from [29, Corollary 15, p. 126] (see also [52]) proves that (6.28) is well-posed.

Let us finally state without proof an H^1 -error estimate. Referring to [53] for more details, we observe that the bound on the consistency error combines the arguments from the proof of Lemma 4.8 (for linear elasticity) and the arguments at the end of Sect. 6.2.1 (for FEM-Nitsche). Let $E_{\mathcal{T}}$ and $D_{\mathcal{T}}$ be the global reconstruction operators such that $E_{\mathcal{T}}(\hat{v}_h)_{|T} := E_T(\hat{v}_T)$ and $D_{\mathcal{T}}(\hat{v}_h)_{|T} := D_T(\hat{v}_T)$ for all $T \in \mathcal{T}$ and all $\hat{v}_h \in \hat{V}_{h,\mathrm{D}}^k$. Let $\Pi^l_{\mathcal{T}}$, $l \in \{k, k + 1\}$, denote the global L^2 -orthogonal projection onto the corresponding piecewise polynomial space.

Theorem 6.3 (H^1 -error estimate). Assume that the penalty parameters satisfy the tighter condition

 $\min(\varrho^{-1}\gamma_n, 2\gamma_t) \ge 3((\theta+1)^2 + (4 + (\theta-1)^2))C_{dt}^2\mu.$

Let \hat{u}_h be the discrete solution of (6.28) with local components \hat{u}_T for all $T \in \mathcal{T}$. Assume that the exact solution satisfies $u \in H^{1+r}(\Omega)$, $r > \frac{1}{2}$. There is C, uniform with respect to μ and λ , such that

$$2\mu \|\boldsymbol{\varepsilon}(\boldsymbol{u}) - \boldsymbol{E}_{\mathcal{T}}(\boldsymbol{\hat{u}}_h)\|_{\boldsymbol{L}^2(\Omega)}^2 + \lambda \|\nabla \cdot \boldsymbol{u} - D_{\mathcal{T}}(\boldsymbol{\hat{u}}_h)\|_{\boldsymbol{L}^2(\Omega)}^2 \leq C \big(\Psi^{\scriptscriptstyle EL}(\boldsymbol{u}) + \Psi^{\scriptscriptstyle CO}(\boldsymbol{u}) + \Psi^{\scriptscriptstyle FR}(\boldsymbol{u})\big),$$

with $\Psi^{\scriptscriptstyle EL}(\boldsymbol{u}) := 2\mu |\boldsymbol{\varepsilon}(\boldsymbol{u}) - \boldsymbol{\Pi}^k_{\mathcal{T}}(\boldsymbol{\varepsilon}(\boldsymbol{u}))|^2_{\sharp,\mathcal{T}} + 2\mu \|\boldsymbol{\varepsilon}_{\mathcal{T}}(\boldsymbol{u} - \boldsymbol{\Pi}^{k+1}_{\mathcal{T}}(\boldsymbol{u}))\|^2_{L^2(\Omega)} + \lambda \varrho \|\boldsymbol{\nabla} \cdot \boldsymbol{u} - \boldsymbol{\Pi}^k_{\mathcal{T}}(\boldsymbol{\nabla} \cdot \boldsymbol{u})\|^2_{\dagger,\mathcal{T}}$ with the (semi)norms $|\cdot|_{\sharp,\mathcal{T}}$ and $\|\cdot\|_{\dagger,\mathcal{T}}$ defined in (4.46), and

$$\Psi^{co}(\boldsymbol{u}) := \sum_{T \in \mathcal{T}^{C}} \left(\frac{h_{T}}{\gamma_{n}} \| \sigma_{n}(\boldsymbol{u}) - \sigma_{n}(\boldsymbol{\hat{I}}_{T}^{k}(\boldsymbol{u})) \|_{L^{2}(\partial T^{C})}^{2} + \frac{\gamma_{n}}{h_{T}} \| \delta u_{T,n} \|_{L^{2}(\partial T^{C})}^{2} \right),$$
(6.30)

$$\Psi^{FR}(\boldsymbol{u}) := \sum_{T \in \mathcal{T}^C} \left(\frac{h_T}{\gamma_t} \| \boldsymbol{\sigma}_t(\boldsymbol{u}) - \boldsymbol{\sigma}_t(\hat{\boldsymbol{I}}_T^k(\boldsymbol{u})) \|_{\boldsymbol{L}^2(\partial T^C)}^2 + \frac{\gamma_t}{h_T} \| \delta \boldsymbol{u}_{T,t} \|_{\boldsymbol{L}^2(\partial T^C)}^2 \right), \tag{6.31}$$

where the local reduction operator is defined such that $\hat{I}_T^k(u) := (\Pi_T^k(u), \Pi_{\partial T}^{k+}(u_{|\partial T}))$, and $(\delta u_{T,n}, \delta u_{T,t})$ are the normal and tangential components of $u_{|\partial T} - \Pi_{\partial T}^{k+}(u_{|\partial T})$.

An error estimate on the satisfaction of the contact/friction conditions is also given in [53, Thm. 12]. Moreover, provided the exact solution satisfies $\boldsymbol{u} \in \boldsymbol{H}^{1+r}(\mathcal{T})$ and $\nabla \cdot \boldsymbol{u} \in H^r(\mathcal{T})$ with $r \in (\frac{1}{2}, k+1]$, Theorem 6.3 implies that the \boldsymbol{H}^1 -error decays optimally with rate $O(h^{k+1})$. Notice however that in general, when there is a transition between contact and no-contact, the best expected regularity exponent is $r = \frac{5}{2} - \varepsilon$, $\varepsilon > 0$, so that the maximal convergence rate is $O(h^{\frac{3}{2}-\varepsilon})$ and is reached for k = 1. Finally, we notice that using face polynomials of degree (k + 1) on the faces in $\mathcal{F}_{C}^{\partial}$ is crucial to estimate optimally the rightmost terms in (6.30)-(6.31).

Remark 6.4 (Quasi-incompressible limit). In this situation, the factor ρ can be very large. The minimality condition (6.17) is robust with respect to the quasi-incompressible limit in the two following situations: (i) for the skew-symmetric variant $\theta = -1$, since the penalty parameters γ_n and γ_t need only to be positive real numbers (instead, for $\theta \in \{0, 1\}$, this property is lost for γ_n which needs to scale as $\mu\rho$); (ii) for bilateral contact and any value of θ , since only the parameter γ_t is used and its value remains independent of ρ . In contrast, the error estimate from Theorem 6.3 is affected by large values of ρ . The numerical experiments reported in [53] do not indicate, however, any sign of lack of robustness.

6.3 Numerical example

We consider a prototype for an industrial application that simulates the installation of a notched plug in a rigid pipe. The mesh is composed of 21,200 hexahedra and 510 prisms (for symmetry reasons, only one quarter of the pipe is discretized). The notched plug has a length of 56 mm and an outer radius of 8 mm. The pipe is supposed to be rigid and has an inner radius of 8.77 mm (there is an initial gap of

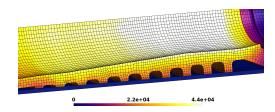


Figure 6.2: Notch plug (zoom on contact zone): von Mises stress (MPa) on the deformed configuration.




Figure 6.3: Notch plug: normal stress σ_n (MPa) on the contact zone.

0.77 mm between the plug and the pipe). The contact zone with Tresca's friction (s := 3,000 MPa) is between the rigid pipe and the ten notches of the plug. In the actual industrial setting, an indenter imposes a displacement to the upper surface of the plug. To simplify, sufficiently large vertical and horizontal forces are applied to the upper surface of the plug to impose a contact between the pipe and the notches. The material parameters for the plug are $\mu := 80,769$ MPa and $\lambda := 121,154$ MPa (which correspond to a Young modulus E = 210,000 MPa and a Poisson ratio $\nu = 0.3$). The simulation is performed using k := 1, the symmetric variant $\theta := 1$, and the penalty parameters $\gamma_n = \gamma_t := 2\mu$). The discrete nonlinear problem (6.28) is solved by a generalized Newton's method as in [68]. The von Mises stress is plotted in Fig. 6.2 on the deformed configuration (a zoom on the contact zone is shown). We remark that there is contact between the notches and the pipe. Finally, the normal stress σ_n is visualized in Fig. 6.3 on the inferior surface of the plug. We remark that all the notches are in contact except the first three (from left to right) and the last one (where $\sigma_n = 0$), and that a transition between contact and non-contact is located at the fourth notch. Moreover, the maximal value of the normal stress is reached at the extremity of the notches.

Chapter 7 Plasticity

Modeling plasticity problems is particularly relevant in nonlinear solid mechanics since plasticity can have a major influence on the behavior of a mechanical structure. One difficulty is that the plastic deformations are generally assumed to be incompressible, leading to volume-locking problems if (low-order) H^1 -conforming finite elements are used. Mixed methods avoid these problems, but need additional globally coupled unknowns to enforce the incompressibility of the plastic deformations. Discontinuous Galerkin methods also avoid locking problems, but generally require to perform the integration of the behavior law at quadrature nodes located on the mesh faces, and not only in the mesh cells. In contrast, HHO methods are free of volume locking, only handle primal unknowns, and integrate the behavior law only at quadrature nodes in the mesh cells.

7.1 Plasticity model

Contrary to the elastic and hyperlastic models, the elastoplastic model is based on the assumption that the deformations are no longer reversible. We place ourselves within the framework of generalized standard materials [102, 118]. Moreover, the plasticity model is assumed to be strain-hardening (or perfect) and rate-independent, i.e., the speed of the deformations has no influence on the solution. For this reason, only the incremental plasticity problem with a pseudo-time is considered.

7.1.1 Kinematics and additive decomposition

We consider an elastoplastic material body that occupies the domain Ω in the reference configuration. Here, $\Omega \subset \mathbb{R}^d$, $d \in \{2, 3\}$, is a bounded connected Lipschitz domain with unit outward normal \boldsymbol{n} and boundary partitioned as $\partial \Omega = \overline{\partial \Omega_N} \cup \overline{\partial \Omega_D}$ with two relatively open and disjoint subsets $\partial \Omega_N$ and $\partial \Omega_D$. Due to the deformation, a point $\boldsymbol{x} \in \Omega$ is mapped to a point $\boldsymbol{x}'(t) = \boldsymbol{x} + \boldsymbol{u}(t, \boldsymbol{x})$ in the equilibrium configuration, where $\boldsymbol{u} : J \times \Omega \to \mathbb{R}^d$ is the displacement field and J is the pseudo-time interval. The deformation gradient $F(\boldsymbol{u}) = \boldsymbol{I}_d + \nabla \boldsymbol{u}$ takes values in $\mathbb{R}^{d \times d}_+$, which is the set of $\mathbb{R}^{d \times d}$ -matrices with positive determinant.

The regimes of infinitesimal and finite deformations are condidered here. For infinitesimal deformations, we consider the linearized strain tensor (see Sect. 4.1.1)

$$\boldsymbol{\varepsilon}(\boldsymbol{u}) \coloneqq \frac{1}{2} (\boldsymbol{\nabla} \boldsymbol{u} + \boldsymbol{\nabla} \boldsymbol{u}^{\mathsf{T}}). \tag{7.1}$$

For finite deformations, we adopt the logarithmic strain framework [123] leading to the following strain tensor:

$$\boldsymbol{E}(\boldsymbol{u}) := \frac{1}{2} \ln \left(\boldsymbol{F}(\boldsymbol{u})^{\mathsf{T}} \boldsymbol{F}(\boldsymbol{u}) \right) =: \mathcal{L}(\boldsymbol{F}(\boldsymbol{u})), \tag{7.2}$$

with the transformation $\mathcal{L} : \mathbb{R}^{d \times d}_+ \to \mathbb{R}^{d \times d}_{\text{sym}}$ such that $\mathcal{L}(t) := \frac{1}{2} \ln(t^{\mathsf{T}}t)$. Evaluating $\mathcal{L}(t)$ requires to perform an eigenvalue decomposition of $t^{\mathsf{T}}t$.

Both strain tensors defined in (7.1)-(7.2) are symmetric, and we notice that for infinitesimal deformations where $\|\nabla u\|_{\ell^2} \ll 1$ with $\|\nabla u\|_{\ell^2} := (\nabla u : \nabla u)^{\frac{1}{2}}$, we have $E(u) \approx \varepsilon(u)$. To avoid the proliferation of cases, we work in this chapter with the tensor E(u), keeping in mind that everything can be adapted to infinitesimal deformations.

7.1.2 Helmholtz free energy and yield function

In the framework of generalized standard materials, the material state is described locally by the strain tensor $E \in \mathbb{R}^{d \times d}_{\text{sym}}$ (we drop the dependency on u), the plastic strain tensor $E^{p} \in \mathbb{R}^{d \times d}_{\text{sym}}$ which is trace-free, and a finite collection of internal variables $\alpha := (\alpha_1, \ldots, \alpha_m) \in \mathbb{R}^m$. The elastic strain tensor is then defined as follows:

$$\boldsymbol{E}^{\mathrm{e}} := \boldsymbol{E} - \boldsymbol{E}^{\mathrm{p}} \in \mathbb{R}^{d \times d}_{\mathrm{sym}}, \qquad \mathrm{tr}(\boldsymbol{E}^{\mathrm{p}}) = 0.$$
(7.3)

The Helmholtz free energy $\Psi : \mathbb{R}^{d \times d}_{sym} \times \mathbb{R}^m \to \mathbb{R}$ acts on a generic pair (e, a) representing the elastic strain tensor and the internal variables. We assume that this function satisfies the following hypothesis.

Hypothesis 7.1 (Helmholtz free energy). Ψ can be decomposed additively into an elastic and a plastic part as follows:

$$\Psi(\boldsymbol{e},\boldsymbol{a}) := \frac{1}{2} \boldsymbol{e} : \mathbb{A} : \boldsymbol{e} + \Psi^{\mathrm{p}}(\boldsymbol{a})$$
(7.4)

where $\Psi^{p} : \mathbb{R}^{m} \to \mathbb{R}$ is convex (and strongly convex for strain-hardening plasticity), and the elastic modulus is $\mathbb{A} := 2\mu \mathbb{I}^{s} + \lambda \mathbf{I} \otimes \mathbf{I}$, with $\mu > 0$, $3\lambda + 2\mu > 0$, $(\mathbb{I}^{s})_{ij,kl} := \frac{1}{2}(\delta_{ik}\delta_{jl} + \delta_{il}\delta_{jk})$, and $(\mathbf{I} \otimes \mathbf{I})_{ij,kl} = \delta_{ij}\delta_{kl}$ for all $1 \le i, j, k, l \le d$. The elastic modulus \mathbb{A} is isotropic, constant, and positive definite with $\mathbf{e} : \mathbb{A} : \mathbf{e} = 2\mu \mathbf{e} :$ $\mathbf{e} + \lambda \operatorname{tr}(\mathbf{e})^{2}$ for all $\mathbf{e} \in \mathbb{R}^{d \times d}_{\operatorname{sym}}$.

Owing to the second principle of thermodynamics, the (logarithmic) stress tensor $T \in \mathbb{R}^{d \times d}_{sym}$ and the internal forces $q \in \mathbb{R}^m$ are derived from Ψ as follows:

$$T(e) := \partial_e \Psi(e) = \mathbb{A} : e, \qquad q(a) := \partial_a \Psi^p(a).$$
(7.5)

(Notice that $T(\varepsilon(u)) = \mathbb{A} : \varepsilon(u)$ coincides with the usual stress tensor in the case of infinitesimal deformations and no plasticity.)

The criterion to determine whether the deformations are plastic hinges on a scalar yield function $\Phi : \mathbb{R}^{d \times d}_{sym} \times \mathbb{R}^m \to \mathbb{R}$, which is a continuous and convex function of the stress tensor *T* and the internal forces *q*. The convex set of admissible states (or plasticity admissible domain) is

$$\mathcal{A} := \left\{ (T, q) \in \mathbb{R}^{d \times d}_{\text{sym}} \times \mathbb{R}^m \mid \Phi(T, q) \le 0 \right\}.$$
(7.6)

This set is partitioned into the elastic domain $\mathcal{A}^e := \{(T, q) \in \mathcal{A} \mid \Phi(T, q) < 0\} = int(\mathcal{A})$ and the yield surface $\partial \mathcal{A} := \{(T, q) \in \mathcal{A} \mid \Phi(T, q) = 0\}$.

Hypothesis 7.2 (Vield function). The yield function satisfies the following properties: (i) Φ is piecewise analytical; (ii) the point (**0**, **0**) lies in the elastic domain, i.e., $\Phi(\mathbf{0}, \mathbf{0}) < 0$; (iii) Φ is differentiable at all points on the yield surface $\partial \mathcal{A}$.

Example 7.3 (Nonlinear isotropic hardening with von Mises yield criterion). The internal variable is $\alpha := p$, where $p \ge 0$ is the equivalent plastic strain. The plastic part of the free energy is $\Psi^p(p) := \sigma_{y,0}p + \frac{H}{2}p^2 + (\sigma_{y,\infty} - \sigma_{y,0})(p - \frac{1 - e^{-\delta p}}{\delta})$, where $H \ge 0$ is the isotropic hardening modulus, $\sigma_{y,0} > 0$, resp. $\sigma_{y,\infty} \ge 0$, is the initial, resp. infinite, yield stress and $\delta \ge 0$ is the saturation parameter. The internal force is $q := \sigma_{y,0} + Hp + (\sigma_{y,\infty} - \sigma_{y,0})(1 - e^{-\delta p})$. The perfect plasticity model is retrieved by taking H := 0 and $\sigma_{y,\infty} := \sigma_{y,0}$. Finally, the J_2 -plasticity model with a von Mises criterion uses the yield function $\Phi(T,q) := \sqrt{3/2} \| \operatorname{dev}(T) \|_{\ell^2} - q$, where $\operatorname{dev}(t) := t - \frac{1}{d} \operatorname{tr}(t)I_d$, $\|t\|_{\ell^2} := (t : t)^{\frac{1}{2}}$ for any tensor $t \in \mathbb{R}^{d \times d}$. \Box

7.1.3 Plasticity problem in incremental form

We are interested in finding the quasi-static evolution in the pseudo-time interval $J := [0, T_f], T_f > 0$, of the elastoplastic material body. We focus on the incremental form of the problem so that J is discretized into N subintervals defined by the discrete pseudo-time nodes $t^0 := 0 < t^1 < \ldots < t^N := T_f$. The evolution occurs, for all $1 \le n \le N$, under the action of a body force $f^n : \Omega \to \mathbb{R}^d$, a traction force $g_N^n : \partial \Omega_N \to \mathbb{R}^d$ on the Neumann boundary $\partial \Omega_N$, and a prescribed displacement $u_D^n : \partial \Omega_D \to \mathbb{R}^d$ on the Dirichlet boundary $\partial \Omega_D$ ($\partial \Omega_D$ has positive measure to prevent rigid-body motions). Recalling that $H^1(\Omega) := H^1(\Omega; \mathbb{R}^d)$, we denote by V_D^n , resp. V_0 , the set of all kinematically admissible displacements which satisfy the Dirichlet conditions, resp. homogeneous Dirichlet conditions on $\partial \Omega_D$:

$$V_{\mathrm{D}}^{n} = \left\{ \boldsymbol{\nu} \in \boldsymbol{H}^{1}(\Omega) \mid \boldsymbol{\nu}_{\mid \partial \Omega_{\mathrm{D}}} = \boldsymbol{u}_{\mathrm{D}}^{n} \right\}, \quad V_{0} = \left\{ \boldsymbol{\nu} \in \boldsymbol{H}^{1}(\Omega) \mid \boldsymbol{\nu}_{\mid \partial \Omega_{\mathrm{D}}} = \boldsymbol{0} \right\}.$$
(7.7)

It is customary to regroup the plastic strain tensor and the internal variables into the so-called generalized internal variables so that

$$\boldsymbol{\chi} := (\boldsymbol{E}^{\mathbf{p}}, \boldsymbol{\alpha}) \in \boldsymbol{\mathcal{X}} := \left\{ (\boldsymbol{p}, \boldsymbol{\alpha}) \in \mathbb{R}^{d \times d}_{\text{sym}} \times \mathbb{R}^{m} \mid \text{tr}(\boldsymbol{p}) = 0 \right\}.$$
(7.8)

The incremental plasticity problem proceeds as follows: For all $1 \le n \le N$, given $u^{n-1} \in V_D^{n-1}$ and $\chi^{n-1} := (E^{p,n-1}, \alpha^{n-1}) \in L^2(\Omega; X)$ from the previous pseudo-time step or the initial condition, find $u^n \in V_D^n$ and $\chi^n := (E^{p,n}, \alpha^n) \in L^2(\Omega; X)$ such that

$$(\boldsymbol{P}^{n},\boldsymbol{\nabla}\boldsymbol{w})_{\boldsymbol{L}^{2}(\Omega)} = \ell^{n}(\boldsymbol{w}) := (f^{n},\boldsymbol{w})_{\boldsymbol{L}^{2}(\Omega)} + (\boldsymbol{g}_{\mathrm{N}}^{n},\boldsymbol{w})_{\boldsymbol{L}^{2}(\partial\Omega_{\mathrm{N}})}, \quad \forall \boldsymbol{w} \in V_{0},$$

$$(7.9)$$

$$(\boldsymbol{\chi}^n, \boldsymbol{P}^n) := \text{PLASTICITY}(\boldsymbol{\chi}^{n-1}, \boldsymbol{F}^{n-1}, \boldsymbol{F}^n) \text{ pointwise in } \Omega,$$
 (7.10)

where $F^m := F(u^m)$, $m \in \{n - 1, n\}$. Letting $E^m := \mathcal{L}(F^m)$, the procedure PLASTICITY finds χ^n and the Lagrange multiplier Λ^n solving the following constrained nonlinear problem:

$$\boldsymbol{E}^{\mathbf{p},n} - \boldsymbol{E}^{\mathbf{p},n-1} = \Lambda^n \partial_{\boldsymbol{T}} \Phi(\boldsymbol{T}^n, \boldsymbol{q}^n), \quad \boldsymbol{\alpha}^n - \boldsymbol{\alpha}^{n-1} = -\Lambda^n \partial_{\boldsymbol{q}} \Phi(\boldsymbol{T}^n, \boldsymbol{q}^n), \tag{7.11}$$

$$\Lambda^n \ge 0, \quad \Phi(\boldsymbol{T}^n, \boldsymbol{q}^n) \le 0, \quad \Lambda^n \Phi(\boldsymbol{T}^n, \boldsymbol{q}^n) = 0, \tag{7.12}$$

where $T^n := \partial_e \Psi(E^n - E^{p,n}) = \mathbb{A} : (E^n - E^{p,n})$ and $q^n := \partial_a \Psi^p(\alpha^n)$. The first Piola–Kirchhoff stress tensor is then defined as $P^n := T^n : \partial_t \mathcal{L}(E^n)$, noting that for infinitesimal deformations, $P^n \approx \mathbb{A} : (E^n - E^{p,n})$. One example of procedure for solving (7.11)-(7.12) is the standard radial return mapping [134, 135]. For strain-hardening plasticity and infinitesimal deformations, the weak formulation (7.9)-(7.10) is well-posed, see [103, Sect. 6.4]. For perfect plasticity, under additional hypotheses on the loads, the existence of a solution with bounded infinitesimal deformation is studied in [70].

The incremental problem (7.9)-(7.10) can be reformulated as an incremental variational inequality by introducing a dissipative function [123, 84]. Given $(\boldsymbol{u}^{n-1}, \boldsymbol{\chi}^{n-1}) \in V_{\mathrm{D}}^{n-1} \times L^2(\Omega; \boldsymbol{\chi})$, we define the energy functional $\mathfrak{E}^n : V_{\mathrm{D}}^n \times L^2(\Omega; \boldsymbol{\chi}) \to \mathbb{R}$ such that

$$\mathfrak{E}^{n}(\boldsymbol{\nu},\boldsymbol{\theta}) := \int_{\Omega} \Psi^{n}(\boldsymbol{F}(\boldsymbol{\nu}),\boldsymbol{\theta}) \,\mathrm{d}\boldsymbol{x} - \ell^{n}(\boldsymbol{\nu}), \tag{7.13}$$

with the incremental pseudo-energy density $\Psi^n : \mathbb{R}^{d \times d}_+ \times X \to \mathbb{R}$ such that

$$\Psi^{n}(F,\theta) := \Psi(E^{e},\alpha) - \Psi(E^{e,n-1},\alpha^{n-1}) + D_{\chi^{n-1}}(\theta),$$
(7.14)

where $\theta := (E^p, \alpha)$, $E^e := E - E^p$ with $E := \mathcal{L}(F)$, and with the incremental dissipation function $D_{\chi^{n-1}}(\theta) := \sup_{(T,q)\in\mathcal{A}} \left((T : (E^p - E^{p,n-1}) - q \cdot (\alpha - \alpha^{n-1}) \right)$ (*D* is convex and positively homogeneous of degree one). Then, a pair $(u^n, \chi^n) \in V_D^n \times L^2(\Omega; \mathcal{X})$ solving (7.9)-(7.10) satisfies the Euler–Lagrange equations of the minimization problem $\min_{(v,\theta)\in V_D^n \times L^2(\Omega; \mathcal{X})} \mathfrak{E}^n(v, \theta)$.

7.2 HHO discretizations

In this section, we present HHO methods to solve nonlinear plasticity problems.

7.2.1 Discrete unknowns

Let \mathcal{T} be a mesh of Ω belonging to a shape-regular mesh sequence (see Sect. 1.2.1 and 2.1.1). We assume that Ω is a polyhedron so that the mesh covers Ω exactly. Moreover, we assume that every mesh boundary face belongs either to $\partial\Omega_D$ or to $\partial\Omega_N$. The corresponding subsets of \mathcal{F}^∂ are denoted by \mathcal{F}^∂_D and \mathcal{F}^∂_N . Recall that in HHO methods, the discrete unknowns are polynomials attached to the mesh cells and the mesh faces. In the context of continuum mechanics, both unknowns are vector-valued: the cell unknowns approximate the displacement field in the cell, and the face unknowns approximate its trace on the mesh faces; see Figure 4.1.

For simplicity, we consider only the equal order-case where $k \ge 1$ is the polynomial degree of both face and cell unknowns. For every mesh cell $T \in \mathcal{T}$, we set

$$\hat{\boldsymbol{V}}_{T}^{k} := \boldsymbol{\mathbb{P}}_{d}^{k}(T) \times \boldsymbol{\mathbb{P}}_{d-1}^{k}(\mathcal{F}_{T}), \qquad \boldsymbol{\mathbb{P}}_{d-1}^{k}(\mathcal{F}_{T}) := \sum_{F \in \mathcal{F}_{T}} \boldsymbol{\mathbb{P}}_{d-1}^{k}(F), \tag{7.15}$$

with $\mathbf{P}_d^k(T) := \mathbb{P}_d^k(T; \mathbb{R}^d)$ and $\mathbf{P}_{d-1}^k(F) := \mathbb{P}_{d-1}^k(F; \mathbb{R}^d)$. A generic element in $\hat{\mathbf{V}}_T^k$ is denoted by $\hat{\mathbf{v}}_T := (\mathbf{v}_T, \mathbf{v}_{\partial T})$. The HHO space is then defined as follows:

$$\hat{\boldsymbol{V}}_{h}^{k} := \boldsymbol{V}_{\mathcal{T}}^{k} \times \boldsymbol{V}_{\mathcal{F}}^{k}, \qquad \boldsymbol{V}_{\mathcal{T}}^{k} := \sum_{T \in \mathcal{T}} \mathbb{P}_{d}^{k}(T), \qquad \boldsymbol{V}_{\mathcal{F}}^{k} := \sum_{F \in \mathcal{F}} \mathbb{P}_{d-1}^{k}(F).$$
(7.16)

A generic element in \hat{V}_h^k is denoted by $\hat{v}_h := (v_T, v_F)$ with $v_T := (v_T)_{T \in T}$ and $v_F := (v_F)_{F \in F}$, and we localize the components of \hat{v}_h associated with a mesh cell $T \in T$ and its faces by using the notation $\hat{v}_T := (v_T, v_{\partial T} := (v_F)_{F \in T_T}) \in \hat{V}_T^k$. The Dirichlet boundary condition on the displacement field is enforced explicitly on the discrete unknowns attached to the mesh boundary faces in \mathcal{F}_D^{∂} . Letting Π_F^k denote the L^2 -orthogonal projection onto $\mathbb{P}_{d-1}^k(F)$, we set

$$\hat{\boldsymbol{V}}_{h,\mathrm{D}}^{k,n} \coloneqq \left\{ \hat{\boldsymbol{v}}_h \in \hat{\boldsymbol{V}}_h^k \mid \boldsymbol{v}_F = \boldsymbol{\Pi}_F^k(\boldsymbol{u}_{\mathrm{D}}^n), \ \forall F \in \mathcal{F}_{\mathrm{D}}^{\partial} \right\},\tag{7.17}$$

$$\hat{\boldsymbol{V}}_{h,0}^{k} := \left\{ \hat{\boldsymbol{v}}_{h} \in \hat{\boldsymbol{V}}_{h}^{k} \mid \boldsymbol{v}_{F} = \boldsymbol{0}, \ \forall F \in \mathcal{F}_{D}^{\partial} \right\}.$$
(7.18)

The discrete generalized internal variables are computed locally at the quadrature points of every mesh cell. We introduce the quadrature points $\xi_T = (\xi_{T,j})_{1 \le j \le m_0}$ and the weights $\omega_T = (\omega_{T,j})_{1 \le j \le m_0}$, with $\xi_{T,j} \in T$ and $\omega_{T,j} \in \mathbb{R}$ for all $1 \le j \le m_0$ and all $T \in \mathcal{T}$. We denote by k_0 the order of the quadrature. Then, the discrete generalized internal variables are sought in the space

$$\mathcal{X}_{\mathcal{T}} := \bigotimes_{T \in \mathcal{T}} \left(\underbrace{\mathcal{X} \times \dots \times \mathcal{X}}_{m_{0} \text{ times}} \right), \tag{7.19}$$

that is, for all $T \in \mathcal{T}$, the generalized internal variables attached to T form a vector χ_T whose components are (a bit abusively) denoted by $(\chi_T(\xi_{T,j}))_{1 \le j \le m_Q}$ with $\chi_T(\xi_{T,j}) \in \mathcal{X}$ for all $1 \le j \le m_Q$. In what follows, we use the following notation:

$$(\mathbf{p}, \mathbf{q})_{\mathbf{L}_{Q}^{2}(T)} := \sum_{j=1}^{m_{Q}} \omega_{T,j} \, \mathbf{p}(\boldsymbol{\xi}_{T,j}) : \, \mathbf{q}(\boldsymbol{\xi}_{T,j}), \tag{7.20}$$

where, according to the context, the arguments can be either a continuous, tensor-valued function defined on *T* or a vector in $(\mathbb{R}^{d \times d})^{m_{\rm Q}}$. The global counterpart $(\boldsymbol{p}, \boldsymbol{q})_{\boldsymbol{L}^2_{\rm Q}(\Omega)}$ is obtained by summing (7.20) over the mesh cells.

7.2.2 Discrete plasticity problem in incremental form

Recall the local gradient reconstruction $G_T : \hat{V}_T^k \to \mathbb{P}^k(T; \mathbb{R}^{d \times d})$ defined in (4.52) and the deformation gradient operator such that $F_T(\hat{v}_T) := I_d + G_T(\hat{v}_T)$ for all $T \in \mathcal{T}$. The global counterparts of these operators, which are defined in every mesh cell as above, are tensor-valued piecewise polynomials in $\mathbb{P}^k(\mathcal{T}; \mathbb{R}^{d \times d})$ denoted by $G_{\mathcal{T}}$ and $F_{\mathcal{T}}$. The global stabilization bilinear form $s_h : \hat{V}_h^k \times \hat{V}_h^k \to \mathbb{R}$ is defined in (4.36) as for the linear elasticity problem, and we consider a positive weight $\beta_0 > 0$ (the choice $\beta_0 = 1$ was made for linear elasticity in Sect. 4.2.2).

The discrete plasticity problem in incremental form proceeds as follows: For all $1 \le n \le N$, given $\hat{\boldsymbol{u}}_{h}^{n-1} \in \hat{\boldsymbol{V}}_{h,D}^{k,n-1}$ and $\boldsymbol{\chi}_{\mathcal{T}}^{n-1} := (\boldsymbol{E}_{\mathcal{T}}^{p,n-1}, \boldsymbol{\alpha}_{\mathcal{T}}^{n-1}) \in \boldsymbol{X}_{\mathcal{T}}$ from the previous pseudo-time step or the initial condition, find $\hat{\boldsymbol{u}}_{h}^{n} \in \hat{\boldsymbol{V}}_{h,D}^{k,n}$ and $\boldsymbol{\chi}_{\mathcal{T}}^{n} := (\boldsymbol{E}_{\mathcal{T}}^{p,n}, \boldsymbol{\alpha}_{\mathcal{T}}^{n}) \in \boldsymbol{X}_{\mathcal{T}}$ such that

$$(\boldsymbol{P}_{\mathcal{T}}^{n} \boldsymbol{G}_{\mathcal{T}}(\boldsymbol{\hat{w}}_{h}))_{\boldsymbol{L}_{Q}^{2}(\Omega)} + 2\beta_{0}\mu s_{h}(\boldsymbol{\hat{u}}_{h}^{n}, \boldsymbol{\hat{w}}_{h}) = \ell^{n}(\boldsymbol{\hat{w}}_{h}), \quad \forall \boldsymbol{\hat{w}}_{h} \in \boldsymbol{\hat{V}}_{h,0}^{k},$$
(7.21)

$$(\boldsymbol{\chi}_{T,j}^{n}, \boldsymbol{P}_{T,j}^{n}) := \mathsf{PLASTICITY}(\boldsymbol{\chi}_{T,j}^{n-1}, \boldsymbol{F}_{T,j}^{n-1}, \boldsymbol{F}_{T,j}^{n}), \ \forall T \in \mathcal{T}, \forall j \in \{1, \dots, m_{\mathsf{Q}}\},$$
(7.22)

where $\chi_{T,j}^m := \chi_T^m(\boldsymbol{\xi}_{T,j}), \boldsymbol{F}_{T,j}^m := \boldsymbol{F}_T^m(\boldsymbol{\xi}_{T,j})$ with $m \in \{n-1,n\}$, and $\boldsymbol{P}_T^n(\boldsymbol{\xi}_{T,j}) := \boldsymbol{P}_{T,j}^n$ for all $T \in \mathcal{T}$ and all $j \in \{1, \dots, m_Q\}$. Notice that the same procedure PLASTICITY is used as in the continuous setting.

Remark 7.4 (Litterature). HHO methods for plasticity were developed in [2, 3]. Discontinuous Galerkin methods have been developed in [104, 120, 121], and virtual element methods in [14, 9, 150].

7.2.3 Nonlinear solver

The nonlinear problem (7.21)-(7.22) can be solved by using Newton's method. This requires evaluating the consistent (nominal) elastoplastic tangent modulus \mathbb{A}_{ep} at every Gauss point in every mesh cell. The evaluation of \mathbb{A}_{ep} can be included within the procedure PLASTICITY. To this purpose, we rewrite (7.10) as

$$(\boldsymbol{\chi}^{n}, \boldsymbol{P}^{n}, \mathbb{A}_{ep}^{n}) := \mathsf{PLASTICITY}(\boldsymbol{\chi}^{n-1}, \boldsymbol{F}^{n-1}, \boldsymbol{F}^{n}).$$
(7.23)

Referring to the constrained nonlinear problem (7.11)-(7.12) and recalling that \mathbb{A} denotes the (stateindependent) elastic modulus (see (7.1)), one first computes the infinitesimal elastoplastic tangent modulus $\mathbb{A}_{ep,\infty}^n$ such that

$$\mathbb{A}^{n}_{\mathrm{ep},\infty} := \mathbb{A} - \frac{(\mathbb{A} : \partial_{T} \Phi) \otimes (\mathbb{A} : \partial_{T} \Phi)}{\partial_{T} \Phi : \mathbb{A} : \partial_{T} \Phi + \partial_{q} \Phi : \partial_{aa}^{2} \Psi^{\mathrm{p}} : \partial_{q} \Phi},$$
(7.24)

with the partial derivatives of Φ evaluated at (T^n, q^n) and the second derivative of Ψ^p evaluated at α^n . Then, one sets

$$\mathbb{A}_{ep}^{n} := (\partial_{t} \mathcal{L})^{\mathsf{T}} : \mathbb{A}_{ep,\infty}^{n} : \partial_{t} \mathcal{L} + \mathbf{T}^{n} : \partial_{tt}^{2} \mathcal{L},$$
(7.25)

where the partial derivatives of \mathcal{L} are evaluated at E^n .

Let $i \ge 0$ be the index of the Newton's iteration and recall that $\hat{\boldsymbol{u}}_{h}^{n-1} \in \hat{\boldsymbol{V}}_{h,D}^{k,n-1}$ and $\chi_{\mathcal{T}}^{n-1} \in \boldsymbol{X}_{\mathcal{T}}$ are given from the previous pseudo-time step or the initial condition. The Newton's method is initialized by setting $\hat{\boldsymbol{u}}_{h}^{n,0} := \hat{\boldsymbol{u}}_{h}^{n-1}$ (up to the update of the Dirichlet condition) and $\chi_{\mathcal{T}}^{n,0} := \chi_{\mathcal{T}}^{n-1}$. Then, for all $i \ge 0$, given $\hat{\boldsymbol{u}}_{h}^{n,i} \in \hat{\boldsymbol{V}}_{h,D}^{k,n}$, one computes at each Newton's iteration the incremental displacement $\delta \hat{\boldsymbol{u}}_{h}^{n,i} \in \hat{\boldsymbol{V}}_{h,0}^{k}$ such that

$$(\mathbb{A}_{\text{ep},\mathcal{T}}^{n,i}:\boldsymbol{G}_{\mathcal{T}}(\delta\boldsymbol{\hat{u}}_{h}^{n,i}),\boldsymbol{G}_{\mathcal{T}}(\boldsymbol{\hat{w}}_{h}))_{\boldsymbol{L}_{q}^{2}(\Omega)}+2\beta_{0}\mu s_{h}(\delta\boldsymbol{\hat{u}}_{h}^{n,i},\boldsymbol{\hat{w}}_{h})=-R_{h}^{n,i}(\boldsymbol{\hat{w}}_{h}),$$
(7.26)

$$(\boldsymbol{\chi}_{T,j}^{n,i}, \boldsymbol{P}_{T,j}^{n,i}, \mathbb{A}_{ep,T,j}^{n,i}) := \mathsf{PLASTICITY}(\boldsymbol{\chi}_{T,j}^{n-1}, \boldsymbol{F}_{T,j}^{n-1}, \boldsymbol{F}_{T,j}^{n,i}),$$
(7.27)

where (7.26) holds for all $\hat{w}_h \in \hat{V}_{h,0}^k$ with the residual term

$$R_h^{n,i}(\hat{\boldsymbol{w}}_h) := (\boldsymbol{P}_{\mathcal{T}}^{n,i}, \boldsymbol{G}_{\mathcal{T}}(\hat{\boldsymbol{w}}_h))_{\boldsymbol{L}^2_{\boldsymbol{Q}}(\Omega)} + 2\beta_0 \mu s_h(\hat{\boldsymbol{u}}_h^{n,i}, \hat{\boldsymbol{w}}_h) - \ell^n(\hat{\boldsymbol{w}}_h),$$
(7.28)

and where (7.27) holds for all $T \in \mathcal{T}$ and all $j \in \{1, \ldots, m_Q\}$, with $F_{T,j}^{n,i}$, $F_{T,j}^{n,i}$ evaluated from $\hat{u}_h^{n,i}$, $\hat{u}_h^{n,i}$, respectively, and $\mathbb{A}_{ep,\mathcal{T}}^{n,i}(\boldsymbol{\xi}_{T,j}) := \mathbb{A}_{ep,T,j}^{n,i}$. At the end of each Newton's iteration, one updates the discrete displacement as $\hat{u}_h^{n,i+1} = \hat{u}_h^{n,i} + \delta \hat{u}_h^{n,i}$. The discrete generalized internal variables do not need to be updated at the end of the iteration, but only once Newton's method has converged.

For strain-hardening plasticity, the consistent elastoplastic tangent modulus is symmetric positivedefinite. The following result gives some sufficient conditions for the linear system (7.26) to be coercive.

Theorem 7.5 (Coercivity). Assume the following: (i) $k_{\varrho} \ge 2k$ and all the quadrature weights are positive; (ii) $\beta_0 > 0$; (iii) the plastic model is strain-hardening. Let $\theta > 0$ be the smallest eigenvalue of the fourthorder symmetric positive-definite tensors $(2\mu)^{-1}\mathbb{A}_{ep,T,j}^{n,i}$ for all $T \in \mathcal{T}$ and all $j \in \{1, \ldots, m_{\varrho}\}$. Then, the linear system (7.26) in each Newton's iteration is coercive, i.e., there is $\alpha > 0$, independent of h, such that for all $\hat{v}_h \in \hat{V}_{h,0}^k$.

$$(\mathbb{A}_{ep,\mathcal{T}}^{n,i}:\boldsymbol{G}_{\mathcal{T}}(\hat{\boldsymbol{v}}_{h}),\boldsymbol{G}_{\mathcal{T}}(\hat{\boldsymbol{v}}_{h}))_{\boldsymbol{L}_{\varrho}^{2}(\Omega)}+2\beta_{0}\mu s_{h}(\hat{\boldsymbol{v}}_{h},\hat{\boldsymbol{v}}_{h})\geq\alpha\min(\beta_{0},\theta)2\mu\|\hat{\boldsymbol{v}}_{h}\|_{\hat{\boldsymbol{V}}_{h,0}^{k}}^{2},$$
(7.29)

where $\|\hat{\mathbf{v}}_{h}\|_{\hat{\mathbf{V}}_{h,0}^{k}}^{2} := \sum_{T \in \mathcal{T}} |\hat{\mathbf{v}}_{T}|_{\hat{\mathbf{V}}_{T}^{k}}^{2}$ with $|\hat{\mathbf{v}}_{T}|_{\hat{\mathbf{V}}_{T}^{k}}^{2} := \|\nabla \mathbf{v}_{T}\|_{L^{2}(T)}^{2} + h_{T}^{-1} \|\mathbf{v}_{T} - \mathbf{v}_{\partial T}\|_{L^{2}(\partial T)}^{2}$.

Proof. Since the material is strain-hardening, we have $\theta > 0$. Let $\hat{v}_h \in \hat{V}_{h,0}^k$. Since $G_T(\hat{v}_T) \in \mathbb{P}_d^k(T, \mathbb{R}^{d \times d})$ for all $T \in \mathcal{T}$, since all the quadrature weights are positive, and $k_Q \ge 2k$, we infer that

$$\begin{aligned} &(\mathbb{A}_{\text{ep},\mathcal{T}}^{n,i}:\boldsymbol{G}_{\mathcal{T}}(\hat{\boldsymbol{v}}_{h}),\boldsymbol{G}_{\mathcal{T}}(\hat{\boldsymbol{v}}_{h}))_{\boldsymbol{L}_{q}^{2}(\Omega)}+2\beta_{0}\mu s_{h}(\hat{\boldsymbol{v}}_{h},\hat{\boldsymbol{v}}_{h})\\ &\geq \sum_{T\in\mathcal{T}}\sum_{1\leq j\leq m_{q}}2\mu\theta\omega_{T,j}\|\boldsymbol{G}_{T}(\hat{\boldsymbol{v}}_{T})(\boldsymbol{\xi}_{T,j})\|_{\ell^{2}}^{2}+2\beta_{0}\mu s_{h}(\hat{\boldsymbol{v}}_{h},\hat{\boldsymbol{v}}_{h})\\ &\geq 2\mu\min(\theta,\beta_{0})\sum_{T\in\mathcal{T}}\left(\|\boldsymbol{G}_{T}(\hat{\boldsymbol{v}}_{T})\|_{\boldsymbol{L}^{2}(T)}^{2}+h_{T}^{-1}\|S_{\partial T}(\hat{\boldsymbol{v}}_{T})\|_{\boldsymbol{L}^{2}(\partial T)}^{2}\right).\end{aligned}$$

We conclude by using the stability result from Lemma 4.11.

Remark 7.6 (Choice of β_0). Theorem 7.5 indicates that the smallest eigenvalue θ is a natural target for the value of the weight parameter β_0 in the stabilization. A numerical study on the influence of β_0 is presented in [3, Sec. 5.3]. Another possibility considered for virtual element methods in [150] is a piecewise constant stabilization parameter depending on the shape of the cell, the value of θ , and a minimal user-defined value when $\theta \le 0$.

7.3 Numerical examples

The goal of this section is to illustrate the above HHO method on two industrial applications where finite plasticity is present: a torsion of a square-section bar and an hydraulic pump under internal forces. For both examples, we use the nonlinear isotropic hardening model described in Example 7.3.

7.3.1 Torsion of a square-section bar

This first example allows one to test the robustness of HHO methods under large torsion. The bar has a square-section of length L := 1 mm and of height H := 5 mm along the z-direction. The bottom end is clamped and the top end is subjected to a rotation of angle $\Theta = 360^{\circ}$ around its center along the z-direction. The following material parameters ared used: Young modulus E := 206.9 GPa, Poisson ratio v := 0.29, hardening parameter H := 129.2 MPa, initial yield stress $\sigma_{y,0} := 450$ MPa, infinite yield stress $\sigma_{y,\infty} := 715$ MPa, and saturation parameter $\delta := 16.93$. The equivalent plastic strain p is plotted at the

quadrature points in Fig. 7.1 for k = 2. There is no sign of localization of the plastic deformations even for large rotations and large plastic deformations (around 50%). Moreover, the trace of the Cauchy stress tensor σ is plotted at the quadrature points on the final configuration in Fig. 7.2 for k = 2. As expected, there is no sign of volume locking (no oscillation of the trace of the stress tensor, except at both ends which are fully constrained by Dirichlet conditions, so that stress concentrations are present).

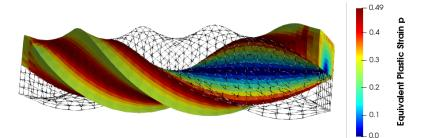


Figure 7.1: Torsion of a square-section bar: equivalent plastic strain p at the quadrature points for k = 2 and a rotation of angle $\Theta = 360^{\circ}$.

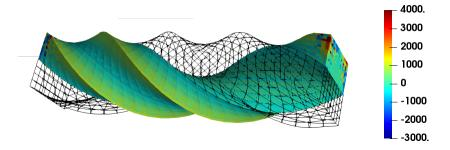


Figure 7.2: Torsion of a square-section bar: trace of the Cauchy stress tensor σ (in MPa) at the quadrature points for k = 2 and a rotation of angle $\Theta = 360^{\circ}$.

7.3.2 Hydraulic pump under internal forces

This test case based on an industrial problem focuses on the deformation of an hydraulic pump and two of its pipes under the influence of a pressurized fluid. Since the study is restricted to the structural part of the problem, the force applied by the fluid on the walls of the pump and its pipes is replaced by an equivalent internal force. This surface force corresponds to a pressure of 14 MPa in the reference configuration. Moreover, the bottom of the pump is clamped and the other surfaces are free. The description of the geometry and the mesh is given on the code_aster web site¹. Strain-hardening plasticity with a von Mises yield criterion is considered with the following material parameters: Young modulus E := 200 GPa, Poisson ratio v := 0.3, hardening parameter H := 200 MPa, initial and infinite yield stresses $\sigma_{y,0} = \sigma_{y,\infty} := 500$ MPa, and saturation parameter $\delta := 0$. The mesh is composed of 23,837 tetrahedra and 41,218 triangular faces. The discrete global problem to solve has around 500,00 dofs for k = 1. The Euclidean norm of the displacement and the equivalent plastic strain p are plotted in Fig. 7.3 on the deformed configuration. Note that the upper left part of the pump has the largest displacement. Moreover, we remark that the plastic deformations are

¹Test PERF009: https://www.code-aster.org/V2/doc/default/fr/man_v/v1/v1.01.262.pdf

mainly present in the pipes and, in particular, at the junction between the pump and its pipes with nearly 97% of equivalent plastic strain *p*.

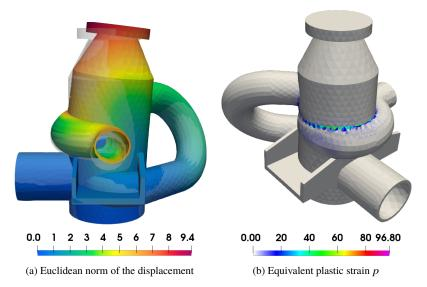


Figure 7.3: Pump under internal forces: (a) Euclidean norm of the displacement (in mm) for k = 1 on the deformed configuration with transparent reference configuration (b) Equivelent plastic strain p (in %) on the deformed configuration.

Chapter 8

Implementation aspects

In this chapter, we outline the steps needed to bring the abstract formulation of the HHO method to an actual implementation. For simplicity, we focus on the Poisson model problem (see Chapter 1). We show how the local HHO operators (reconstruction and stabilization) are translated into matrices that can be used in the actual computation, and we give some criteria to test the implementation. Then we discuss the assembly of the discrete problem and the handling of the boundary conditions. We conclude with a brief overview on computational costs. Along the chapter, we provide some snippets of Matlab[®]/Octave code to show a possible implementation (in 1D) of the critical parts.¹ A 3D/polyhedral code called DiSk++ fully supporting HHO and discontinuous Galerkin methods is downloadable at the address https://github.com/wareHHOuse/diskpp.² We also refer the reader to [58] for a description of the implementation of HHO methods using generic programming.

8.1 Polynomial spaces

The HHO method employs polynomials attached to the mesh cells and to the mesh faces. These polynomials are represented by their components in chosen polynomial bases. The evaluation of the cell basis functions can be done directly in the physical element by manipulating *d*-variate polynomials where $d \ge 1$ is the space dimension. Instead, the evaluation of the face basis functions is done by means of affine geometric mappings that transform the *d*-dimensional points composing a face to a (d - 1)-dimensional reference system associated with the face so that one manipulates (d - 1)-variate polynomials; see (1.7).

Let us consider first the cell basis functions. Let $k \ge 0$ be the polynomial degree and recall that \mathbb{P}_d^k is composed of the *d*-variate polynomials of total degree at most k with $\dim(\mathbb{P}_d^k) = \binom{k+d}{d} =: N_d^k$. Let $T \in \mathcal{T}$ be a mesh cell and let $\{\phi_{T,i}\}_{1\le i\le N_d^k}$ be a basis of $\mathbb{P}_d^k(T)$. Then, any polynomial $p \in \mathbb{P}_d^k(T)$ can be decomposed in this basis as

$$p(\mathbf{x}) = \sum_{1 \le i \le N_d^k} p_i \phi_{T,i}(\mathbf{x}), \tag{8.1}$$

where the coefficients $p_i \in \mathbb{R}$ are the components of p in the chosen basis. These coefficients are the actual information that is stored and manipulated during the computations. A simple and useful example of basis functions are the scaled monomials. Let $\mathbf{x}_T = (x_{T,i})_{1 \le i \le d} \in \mathbb{R}^d$ denote the barycenter of T and h_T its

¹The full source is available at https://github.com/wareHHOuse/demoHHO.

²HHO methods are also implemented in the industrial software code_aster [90] and the academic codes SpaFEDTe and HArD::Core available on github.

Listing 1 Possible implementation of a function evaluating the scaled monomial scalar basis and its derivatives in a 1D cell.

```
% Evaluate scalar monomial basis
   function [phi, dphi] = basis(x, x_bar, h, max_k)
2
       k
               = (0:max_k)';
3
       x_tilde = 2*(x_x_bar)/h;
4
                   = x_tilde .^ k;
       phi
       dphi
                   = zeros(max_k+1,1);
       dphi(2:end) = (2*k(2:end)/h).*(x_tilde.^k(1:end-1));
8
   end
9
```

diameter. Recall that for a multi-index $\alpha \in \mathbb{N}^d$, $|\alpha| := \sum_{1 \le i \le d} \alpha_i$ denotes its length. Then, for all $\alpha \in \mathbb{N}^d$ with $|\alpha| \le k$, we set

$$\mu_{T,\alpha}(\mathbf{x}) \coloneqq \prod_{1 \le i \le d} \left(\frac{2(x_i - x_{T,i})}{h_T} \right)^{\alpha_i},\tag{8.2}$$

leading to the basis $\{\mu_{T,\alpha}\}_{\alpha \in \mathbb{N}^d, |\alpha| \le k}$ of $\mathbb{P}_d^k(T)$. The two-dimensional scaled monomial basis is depicted in Figure 8.1 (up to degree 2 and with $h_T = 2$ rather than $2\sqrt{2}$). The code in Listing 1 implements (8.2): the function evaluates the basis up to degree max_k and its derivatives in the element with center x_bar and size h. It returns two vectors containing the values of the basis functions and their derivatives at the point x.

The face basis functions can be constructed in an analogous way by working on \mathbb{R}^{d-1} if $d \ge 2$ and using the affine geometric mapping $T_F : \mathbb{R}^{d-1} \to H_F$, where H_F is the affine hyperplane in \mathbb{R}^d supporting F. In particular, scaled monomials can be built by using the point $T_F^{-1}(\mathbf{x}_F)$, where \mathbf{x}_F is the barycenter of F.

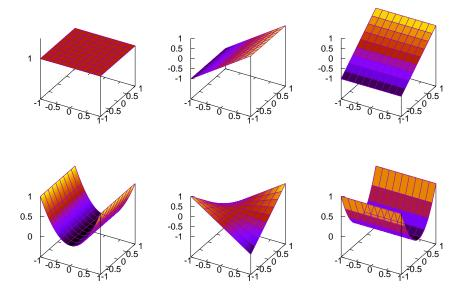


Figure 8.1: The set of functions of the scaled monomial basis of order 2 in the 2D element $(-1, 1)^2$.

Remark 8.1 (High order). The choice of the basis functions is particularly important when working with high-order polynomials, and its effects can be seen typically for $k \ge 3$ and beyond (see, e.g., [107, Sect. 3.1] and [92, Sect. 6.3.5&Rmk. 7.14] for general discussions). It can be beneficial to work with L^2 -orthogonal bases. Such bases are easily devised for d = 1 using Legendre polynomials, and for $d \ge 2$ if the cells are rectangular cuboids. If other shapes are used, an orthogonalization procedure can be considered, although it can be expensive. One should bear in mind that the scaled monomial basis suffers from ill-conditioning for high polynomial degrees.

Remark 8.2 (Vector-valued case). In continuum mechanics, HHO methods hinge on vector- and tensor-valued polynomials. Bases for such polynomial spaces can be readily defined as tensor-products of a scalar polynomial basis and the Cartesian basis of \mathbb{R}^d or $\mathbb{R}^{d\times d}$. For example, if we apply this procedure to \mathbb{P}^1_2 with the basis $\{1, x, y\}$, we obtain the following vector-valued basis:

$$\begin{bmatrix} 1\\0 \end{bmatrix}, \begin{bmatrix} 0\\1 \end{bmatrix}, \begin{bmatrix} x\\0 \end{bmatrix}, \begin{bmatrix} 0\\x \end{bmatrix}, \begin{bmatrix} y\\0 \end{bmatrix}, \begin{bmatrix} 0\\y \end{bmatrix}.$$

The same procedure can be readily extended to tensor-valued polynomials.

8.2 Algebraic representation of the HHO space

Let $T \in \mathcal{T}$ be a mesh cell and let \mathcal{F}_T be the collection of its faces. Let $k \ge 0$ be the degree of the face polynomials. To allow for some generality, we let $k' \in \{k, k+1\}$ be the degree of the cell polynomials (the value k' = k - 1 can also be considered for $k \ge 1$). The local HHO space is

$$\hat{V}_T^{k',k} := \mathbb{P}_d^{k'}(T) \times \left\{ \sum_{F \in \mathcal{F}_T} \mathbb{P}_{d-1}^k(F) \right\}.$$
(8.3)

The members of $\hat{V}_T^{k',k}$ are of the form $\hat{v}_T := (v_T, v_{F_1}, \dots, v_{F_n})$, where $v_T \in \mathbb{P}_d^{k'}(T)$ and $v_{F_i} \in \mathbb{P}_{d-1}^k(F_i)$ for all $1 \le i \le n := \#\mathcal{F}_T$. Notice that for d = 1, the mesh faces coincide with the mesh vertices, so that the unknown associated with each face is a constant (see Sect. 1.6); in this case, the degree of the cell unknowns is denoted by k. Having chosen bases for the above polynomial spaces, we collect all the coefficients in an array of size $\hat{N}_d^{k',k} := N_d^{k'} + nN_{d-1}^k$ structured as follows (see Figure 8.2):

$$\mathbf{v}_{T} := \left[\mathbf{v}_{T,1}, \dots, \mathbf{v}_{T,N_{d}^{k'}} | \mathbf{v}_{F_{1},1}, \dots, \mathbf{v}_{F_{1},N_{d-1}^{k}} | \dots | \mathbf{v}_{F_{n},1}, \dots, \mathbf{v}_{F_{n},N_{d-1}^{k}} \right]^{\mathsf{T}},$$
(8.4)

so that $\mathbf{v}_T \in \mathbf{V}_T^{k',k} := \mathbb{R}^{N_d^{k'}} \times (\mathbb{R}^{N_{d-1}^k})^n$. These coefficients are called *degrees of freedom* (DoFs). The structure of the array in (8.4) will guide us in the understanding of the structure of the matrices realizing the HHO operators.

Remark 8.3 (p-refinement). The setting can be generalized to account for different polynomial orders on each face $F_i \in \mathcal{F}_T$. This way, it becomes possible to use neighboring elements with different polynomial orders, opening the way to local *p*-refinement. The only required modification in the implementation is that the size of the sub-arrays in (8.4) needs to account for the different polynomial degrees.

8.3 *L*²-orthogonal projections

 L^2 -orthogonal projections allow one to approximate functions belonging to a certain functional space with functions in a finite-dimensional polynomial space. Let us use a common notation $K \in \{T, F\}$ to denote

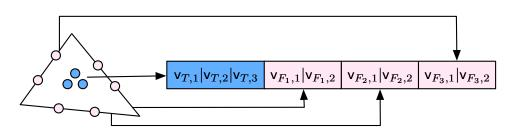


Figure 8.2: Formation of the local vector of DoFs in the case of a triangle with k' = k := 1.

a generic mesh cell or mesh face, with d(T) := d and d(F) := d - 1. Given a function $v \in L^2(K)$, its projection $\Pi_K^k(v)$ on $\mathbb{P}_{d(K)}^k(K)$ is such that $(\Pi_K^k(v) - v, w)_{L^2(K)} = 0$ for all $w \in \mathbb{P}_{d(K)}^k(K)$. For notational convenience, let $p_K := \Pi_K^k(v)$. To compute p_K , we set up the problem

$$\int_{K} \left(\sum_{i \in \mathcal{N}_{K}^{k}} w_{i} \phi_{K,i}(\boldsymbol{x}) \sum_{j \in \mathcal{N}_{K}^{k}} p_{K,j} \phi_{K,j}(\boldsymbol{x}) \right) d\boldsymbol{x} = \int_{K} \left(v(\boldsymbol{x}) \sum_{i \in \mathcal{N}_{K}^{k}} w_{i} \phi_{K,i}(\boldsymbol{x}) \right) d\boldsymbol{x},$$
(8.5)

where $\mathcal{N}_{K}^{k} := \{1, \dots, N_{d(K)}^{k}\}$ and the functions $\{\phi_{K,i}\}_{i \in \mathcal{N}_{K}^{k}}$ are a set of basis functions attached to the geometric object *K*. By defining similarly the coefficient column vectors $\boldsymbol{p}_{K} = \{p_{K,i}\}_{i \in \mathcal{N}_{K}^{k}}$ and \boldsymbol{w} , and the basis function column vector $\boldsymbol{\phi}_{K}(\boldsymbol{x}) = \{\phi_{K,i}(\boldsymbol{x})\}_{i \in \mathcal{N}_{K}^{k}}$, the expression (8.5) can be rewritten in matrix form as

$$\boldsymbol{w}^{\mathsf{T}}\left(\int_{K}\boldsymbol{\phi}_{K}(\boldsymbol{x})\boldsymbol{\phi}_{K}(\boldsymbol{x})^{\mathsf{T}}\,\mathrm{d}\boldsymbol{x}\right)\boldsymbol{p}_{K}=\boldsymbol{w}^{\mathsf{T}}\int_{K}\boldsymbol{v}(\boldsymbol{x})\boldsymbol{\phi}_{K}(\boldsymbol{x})\,\mathrm{d}\boldsymbol{x}.$$
(8.6)

Since $p_K - v$ has to be orthogonal to all the test functions w, p_K is found by setting up and solving the linear system of $N_{d(K)}^k$ equations and $N_{d(K)}^k$ unknowns

$$\mathsf{M}_{K}\boldsymbol{p}_{K} = \int_{K} \boldsymbol{v}(\boldsymbol{x})\boldsymbol{\phi}_{K}(\boldsymbol{x})\,\mathrm{d}\boldsymbol{x},\tag{8.7}$$

with the mass matrix $M_K := \int_K \phi_K(x) \phi_K(x)^T dx$ (by construction, M_K is symmetric positive-definite). One efficient way of solving the linear system (8.7) is to compute the Cholesky decomposition of M_K .

8.3.1 Quadratures

Integrals appearing in (8.6) are computed numerically using *quadrature rules*. A quadrature rule allows one to approximate integrals over the geometric element K as a weighted sum of evaluations of the integrand function f at certain points in K:

$$\int_{K} f(\mathbf{x}) \, \mathrm{d}\mathbf{x} \approx \sum_{q=1}^{|Q|} \omega_q f(\mathbf{x}_q), \tag{8.8}$$

where Q is a set composed of |Q| pairs (x_q, ω_q) ; for each pair, the first element is named *quadrature* point, and the second element is named *weight*. Quadratures are available for simplices, quadrilaterals, and hexahedra. These quadratures are conceived in a reference cell and mapped to the physical cell by an affine geometric mapping. Quadratures allow exact integration of polynomials up to a certain degree called the *quadrature order*. Integration on geometric objects having a more complex shape can be done

by triangulating the geometric object and then employing a simplicial quadrature. Extensive literature about quadratures exists. Apart from the classical Gauss quadrature points [4], we mention [100, 88, 112] for quadratures on simplices and [136, 137, 141, 51] for quadratures on polygons and polyhedra based on various techniques that avoid the need to invoke a sub-triangulation.

By using the tools just introduced, the linear system (8.7) is set up numerically as

$$\left(\sum_{q=1}^{|\mathcal{Q}|} \omega_q \boldsymbol{\phi}_K(\boldsymbol{x}_q) \boldsymbol{\phi}_K(\boldsymbol{x}_q)^\mathsf{T}\right) \boldsymbol{p}_K = \sum_{q=1}^{|\mathcal{Q}|} \omega_q v(\boldsymbol{x}_q) \boldsymbol{\phi}_K(\boldsymbol{x}_q),$$
(8.9)

where Q needs to have a sufficient order to integrate exactly the product of the basis functions. For instance, if ϕ_K is the vector of basis functions of $\mathbb{P}^k_{d(K)}(K)$, the quadrature needs to have the sufficient number of points to integrate exactly polynomials of degree 2k.

8.3.2 Reduction operator

Let $T \in \mathcal{T}$ be a mesh cell. The local HHO reduction operator can be rewritten in expanded form as

$$\hat{I}_{T}^{k',k}(v) := (\Pi_{T}^{k'}(v), \Pi_{F_{1}}^{k}(v_{|F_{1}}), \dots, \Pi_{F_{n}}^{k}(v_{|F_{n}})) \in \hat{V}_{T}^{k',k}, \quad \forall v \in H^{1}(T).$$
(8.10)

The reduction is thus the collection of the projections of v on the cell T and on its n faces F_1, \ldots, F_n . At the algebraic level, this translates into obtaining the coefficients of (n + 1) polynomials by solving (n + 1) problems of the form (8.7). More precisely, let ϕ_T be the vector of cell-based basis functions on the mesh cell T and let ϕ_{F_i} be the vector of face-based basis functions on the *i*-th face of T. Moreover, let M_T and M_{F_i} be the corresponding mass matrices. The algebraic version of applying the reduction operator $\hat{l}_T^{k',k}$ to a function $v \in H^1(T)$ amounts to finding the array vector $\mathbf{l}_T^{k',k}(v) \in \mathbf{V}_T^{k',k}$ solving the following block-diagonal system:

$$\begin{bmatrix} \mathsf{M}_{T} & & \\ & \mathsf{M}_{F_{1}} & \\ & & \ddots & \\ & & & \mathsf{M}_{F_{n}} \end{bmatrix} \mathsf{I}_{T}^{k',k}(v) = \begin{bmatrix} \int_{T} v(x)\boldsymbol{\phi}_{T}(x)\,\mathrm{d}\mathbf{x} \\ \int_{F_{1}} v(x)\boldsymbol{\phi}_{F_{1}}(x)\,\mathrm{d}\mathbf{x} \\ \vdots \\ \int_{F_{n}} v(x)\boldsymbol{\phi}_{F_{n}}(x)\,\mathrm{d}\mathbf{x} \end{bmatrix}.$$
(8.11)

Even though it is not used in the actual HHO computations, the computation of $I_T^{k',k}$ is essential to verify the correctness of the implementation of the reconstruction and stabilization operators detailed in the next section.

A possible implementation of the local reduction operator in 1D is shown in Listing 2. The function hho_reduction() takes the parameters pd, elem and fun, which are respectively a structure containing the computation parameters (in particular the polynomial degree and the cell diameter, which are taken here uniform on the whole mesh), the current element index, and the function to reduce. At line 7, we ask for a quadrature, obtaining the points, the weights and the size in the variables qps, qws, and nn, respectively. We then proceed with the for loop (line 10) building the mass matrix and the right-hand side; this loop corresponds to the summations in (8.9). The projection on the cell is finally computed at line 16 (in 1D, we just need to evaluate the function at the faces): compare the structure of the returned vector I with (8.4).

Remark 8.4 (Verifying the implementation). Let us consider a sequence of successively refined meshes $\mathfrak{T} := (\mathcal{T}_i)_{i \in \mathbb{N}}$ and let h_i denote the maximum diameter of the cells composing \mathcal{T}_i . For each geometric object $K \in \{T, F\}$ of $\mathcal{T}_i \in \mathfrak{T}$, the projection on $\mathbb{P}^k_{d(K)}(K)$ of a function $v \in H^1(\Omega)$ is computed by solving the

Chapter 8. Implementation aspects

```
Listing 2 Possible implementation of the reduction operator in 1D.
```

```
% The HHO reduction operator
   function I = hho_reduction(pd, elem, fun)
2
       % pd.h: cell diameter, uniform for all elements
       % pd.K: polynomial degree, equal for all elements
4
       x_bar = cell_center(pd, elem);
       [xF1, xF2] = face_centers(pd, elem);
       [qps, qws, nn] = integrate(2*pd.K, pd.h, elem);
       MM = zeros(pd.K+1, pd.K+1);
8
       rhs = zeros(pd.K+1, 1);
q
       for ii = 1:nn % This loop is the counterpart of (8.9)
10
           [phi, ~] = basis(qps(ii), x_bar, pd.h, pd.K);
11
           MM = MM + qws(ii) * (phi * phi');
                                               % Mass matrix
12
           rhs = rhs + qws(ii) * phi * fun(qps(ii)); % Right-hand side
13
       end
14
       I = zeros(pd.K+3, 1);
15
       I(1:pd.K+1) = MM \setminus rhs;
                                % Project on the cell
16
       I(pd.K+2) = fun(xF1);
                               % Project on faces: in 1D we just need
17
       I(pd.K+3) = fun(xF2);
                               % to evaluate the function at the faces
18
   end
19
```

problem (8.7), obtaining a vector of DoFs p_K . Such a vector is subsequently used to compute the global quantity

$$\boldsymbol{\epsilon}_{i} := \left(\sum_{K} \int_{K} \left(\boldsymbol{v} - \boldsymbol{\Pi}_{K}^{k}(\boldsymbol{v})\right)^{2} \mathrm{d}\boldsymbol{x}\right)^{1/2} = \left(\sum_{K} \sum_{q=1}^{|\mathcal{Q}_{K}|} \omega_{q} \left(\boldsymbol{v}(\boldsymbol{x}_{q}) - \boldsymbol{\phi}_{K}(\boldsymbol{x}_{q})^{\mathsf{T}} \boldsymbol{p}_{K}\right)^{2}\right)^{1/2},$$

where Q_K is a quadrature of sufficient order on K and ϕ_K is the vector of basis functions attached to K. The quantity ϵ_i has to decay, for increasing i, with rate $O(h_i^{k+1})$ if the summation is over the mesh cells, whereas it has to decay with a rate of $O(h_i^{k+1/2})$ if the summation is over the mesh faces (see Lemma 2.5).

8.4 Algebraic realization of the local HHO operators

Recalling Sect. 1.3, the reconstruction and stabilization operators lie at the heart of HHO methods. Both operators are locally defined in every mesh cell $T \in \mathcal{T}$ and map from the local HHO space $\hat{V}_T^{k',k}$ to some polynomial space: the reconstruction operator maps to $\mathbb{P}_d^{k+1}(T)$, and the stabilization operator restricted to each face $F \in \mathcal{F}_T$ maps to $\mathbb{P}_{d-1}^k(F)$. Since at the discrete level the elements of $\hat{V}_T^{k',k}$ translate to vectors of the form (8.4), both operators are represented by matrices that multiply a vector $\mathbf{v} \in \mathbf{V}_T^{k',k}$ to yield a vector representing either an element of $\mathbb{P}_d^{k+1}(T)$ or of $\mathbb{P}_{d-1}^k(F)$. This means that on a mesh cell with *n* faces, both matrices have $\hat{N}_d^{k',k} = N_d^{k'} + nN_{d-1}^{k}$ columns, which in turn form n + 1 horizontally-juxtaposed blocks. We call *T*-block the first and leftmost block, whereas the remaining blocks are called F_i -blocks (see Figure 8.3).

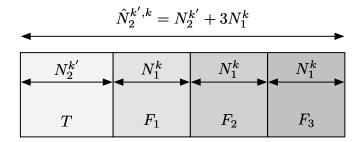


Figure 8.3: Block structure of an HHO operator matrix on a triangle (d = 2, n = 3 faces). In particular, there is one *T*-block and three F_i -blocks, giving an horizontal size of $\hat{N}_2^{k',k} = N_2^{k'} + 3N_1^k$. The vertical size depends on the actual operator, as explained in the text.

8.4.1 Local reconstruction operator

Let $T \in \mathcal{T}$. The local reconstruction operator satisfies (1.17), where we expand here the boundary term as a summation on the faces of the mesh cell as follows:

$$(\boldsymbol{\nabla} R_T(\hat{\boldsymbol{\nu}}_T), \boldsymbol{\nabla} q)_{\boldsymbol{L}^2(T)} = (\boldsymbol{\nabla} \boldsymbol{\nu}_T, \boldsymbol{\nabla} q)_{\boldsymbol{L}^2(T)} - \sum_{F \in \mathcal{F}_T} (\boldsymbol{\nu}_T - \boldsymbol{\nu}_F, \boldsymbol{n}_T \cdot \boldsymbol{\nabla} q)_{\boldsymbol{L}^2(F)},$$
(8.12)

for all $q \in \mathbb{P}_d^{k+1}(T)^{\perp} := \{q \in \mathbb{P}_d^{k+1}(T) \mid (q, 1)_{L^2(T)} = 0\}$. Moreover, we have $(R_T(\hat{v}_T), 1)_{L^2(T)} = (v_T, 1)_{L^2(T)}$ (see (1.16)). It is however not necessary to work with the polynomial space $\mathbb{P}_d^{k+1}(T)^{\perp}$, and one can consider any subspace $\mathbb{P}_{*d}^{k+1}(T)$ leading to a direct sum $\mathbb{P}_d^{k+1}(T) = \mathbb{P}_d^0(T) \oplus \mathbb{P}_{*d}^{k+1}(T)$ (notice that dim $(\mathbb{P}_{*d}^{k+1}(T)) =$ $N_{*d}^{k+1} := N_d^{k+1} - 1$). One possibility is to consider basis functions of $\mathbb{P}_d^{k+1}(T)$ such that the first basis function is constant, and let the remaining basis functions span $\mathbb{P}_{*d}^{k+1}(T)$. Let $\varrho(\mathbf{x})$ be the vector of basis functions of $\mathbb{P}_{*d}^{k+1}(T)$. Using a quadrature Q_T of order at least 2k, the left-hand side of (8.12) is a plain stiffness matrix such that

$$\mathsf{K}_* := \sum_{q=1}^{|\mathcal{Q}_T|} \omega_q \, \boldsymbol{\nabla} \varrho(\boldsymbol{x}_q) \cdot \boldsymbol{\nabla} \varrho(\boldsymbol{x}_q)^\mathsf{T}, \tag{8.13}$$

where ∇ is applied componentwise to $\varrho(x)$ and the dot product only to the gradients. Notice that this computation results in a standard stiffness matrix, where the column and the row corresponding to the constant basis function have been dropped.

We next build the right-hand side of (8.12) in multiple steps. For simplicity, we assume that we are building the operator for a triangular element, so that n := 3 and d := 2. Let $\phi_T(\mathbf{x})$ be the column vector of cell-based basis functions attached to T, $\phi_{F_i}(\mathbf{x})$ the column vector of face-based basis functions attached to the face F_i (recall that these basis functions are computed using a geometric mapping from \mathbb{R}^{d-1} to the hyperplane supporting F_i) and $\mathbf{0}_F$ a zero column vector of size N_{d-1}^k . We start with $(\nabla v_T, \nabla q)_{L^2(T)}$, where $v_T \in \mathbb{P}_d^{k'}(T)$ and $q \in \mathbb{P}_{*d}^{k+1}(T)$. In order to evaluate the cell-based part of a DoFs vector of the form (8.4), we form a column vector of basis functions $\mu(\mathbf{x}) := [\phi_T(\mathbf{x}) | \mathbf{0}_F | \mathbf{0}_F | \mathbf{0}_F]$, where | denotes the vertical concatenation of column vectors. Then, we form the matrix

$$\mathsf{T} := \sum_{q=1}^{|Q_T|} \omega_q \nabla \varrho(\mathbf{x}_q) \cdot \nabla \mu(\mathbf{x}_q)^\mathsf{T}.$$
(8.14)

This computation yields a matrix where only the *T*-block has nonzero values. Its effect can be intuitively understood by looking separately at the roles of $\nabla \mu(x_q)^T$ and $\nabla \varrho(x_q)$ when T multiplies a vector $\mathbf{v} \in \mathbf{V}_T^{k',k}$. For each quadrature point, μ evaluates the gradients of the cell-based part of \mathbf{v} , whereas ϱ tests the value of the polynomial with the gradients of the basis functions of the reconstruction space. In practice, this returns the right-hand side of a projection-like problem where the gradients of $\mathbb{P}_{*d}^{k+1}(T)$ are used as test functions.

We continue with the contributions from $(v_T - v_F, \mathbf{n}_T \cdot \nabla q)_{L^2(F)}$ for the n = 3 faces of *T*. For example, in order to compute the contribution due to the face F_1 , we consider the vector of basis functions $\eta_1(\mathbf{x}) := [\phi_T(\mathbf{x}) | - \phi_{F_1}(\mathbf{x}) | \mathbf{0}_F | \mathbf{0}_F]$. The contribution to the right-hand side is then computed as

$$\mathsf{F}_1 := \sum_{q_1=1}^{|\mathcal{Q}_{F_1}|} \omega_{q_1} \boldsymbol{n} \cdot \boldsymbol{\nabla} \boldsymbol{\varrho}(\boldsymbol{x}_{q_1}) \boldsymbol{\eta}_1(\boldsymbol{x}_{q_1})^{\mathsf{T}}.$$
(8.15)

Indeed, taking an array of the form (8.4) representing a member of $\hat{V}_T^{k',k}$ and computing the dot-product with $\eta_1(\mathbf{x}_{q_1})$ corresponds to obtaining the value of the difference of the cell-based and F_1 -based polynomials at the point $\mathbf{x}_{q_1} \in F_1$. Notice also that the matrix F_1 contains nonzero elements only in the *T*-block and in the F_1 -block. The matrices F_2 and F_3 are computed in a similar fashion by taking $\eta_2(\mathbf{x}) := [\phi_T(\mathbf{x}) | \mathbf{0}_F | - \phi_{F_2}(\mathbf{x}) | \mathbf{0}_F]$ and $\eta_3(\mathbf{x}) := [\phi_T(\mathbf{x}) | \mathbf{0}_F | - \phi_{F_3}(\mathbf{x})]$, respectively. If cells with more than three faces are used, the procedure is easily generalized by computing the remaining F_i matrices.

We finally compute the algebraic realization R of R_T (up to the mean-value constraint) by inverting the matrix K_* and setting

$$\mathsf{R} := \mathsf{K}_{*}^{-1}\mathsf{H}$$
 with $\mathsf{H} := \mathsf{T} - \sum_{i=1}^{3} \mathsf{F}_{i},$ (8.16)

and the mean-value constraint can be satisfied by adding a suitable contribution from the constant basis function (and increasing by one the size of the vector R). Once we have computed R, we can readily obtain the matrix representing the stiffness term in (1.29) as

$$\mathbf{A} := \mathbf{R}^{\mathsf{T}} \mathbf{K}_* \mathbf{R} = \mathbf{H}^{\mathsf{T}} \mathbf{R}. \tag{8.17}$$

Take a moment to analyze the roles of the matrices composing A. K_* is a plain stiffness matrix on $\mathbb{P}_{*d}^{k+1}(T)$ and, as such, it operates on polynomials in $\mathbb{P}_{*d}^{k+1}(T)$ to compute a standard local stiffness term. In HHO however, DoFs live in the space $\mathbf{V}_T^{k',k}$: the reconstruction matrix R "translates" HHO DoFs to the higher-order space $\mathbb{P}_{*d}^{k+1}(T)$, on which K_* can operate. Listing 3 shows a possible realization of the computation of R in 1D. At lines 9-13, the stiffness matrix of $\mathbb{P}_d^{k+1}(T)$ is computed using a quadrature of order 2k. It is subsequently trimmed to obtain K_* (line 16) and T (line 18). Starting from line 24, the boundary terms are computed. Finally, the reconstruction operator and the matrix A are obtained at lines 33 and 34, respectively. An illustration of the action of the reconstruction operator is shown in Figure 8.4.

Remark 8.5 (Verifying the implementation). Given a sequence of successively refined meshes $\mathfrak{T} = (\mathcal{T}_i)_{i \in \mathbb{N}}$ and a target function $v \in H^1(\Omega)$, the vector $\mathbf{I}_T^{k',k}(v) = [\mathbf{v}_T | \mathbf{v}_{F_1} | \dots | \mathbf{v}_{F_n}]^T$ is computed for every mesh cell $T \in \mathcal{T}_i$ and all $i \in \mathbb{N}$. Subsequently, we compute the matrix-vector product $\mathbf{v}^* = \operatorname{Rl}_T^{k',k}(v)$, where \mathbf{v}^* are the components of the polynomial $R_T(\hat{I}_T^{k',k}(v)) \in \mathbb{P}_{*d}^{k+1}(T)$. The average in T of the reconstructed function is fixed by forming the vector $\mathbf{v} = [v_{\phi} | \mathbf{v}^*]$, which collects the components of the reconstruction of v in $\mathbb{P}_d^{k+1}(T)$ and where v_{ϕ} is a constant ensuring the condition (1.16). We finally compute the L^2 -error between the reconstruction of v and v itself, which should decay with rate $O(h_i^{k+2})$.

```
Listing 3 Possible implementation of the reconstruction operator in 1D.
   % The HHO reconstruction operator
1
    function [A, R] = hho_reconstruction(pd, elem)
2
        x_bar = cell_center(pd, elem);
3
        [xF1, xF2] = face_centers(pd, elem);
4
5
        stiff_mat = zeros(pd.K+2, pd.K+2);
        gr_rhs = zeros(pd.K+1, pd.K+3);
7
        [qps, qws, nn] = integrate(2*pd.K, pd.h, elem);
q
        for ii = 1:nn
10
             [~, dphi] = basis(qps(ii), x_bar, pd.h, pd.K+1);
11
             stiff_mat = stiff_mat + qws(ii) * (dphi * dphi');
12
        end
13
14
        % Set up local Neumann problem
15
        gr_lhs = stiff_mat(2:end, 2:end); % Left-hand side
16
        % Right-hand side, cell part
17
        gr_rhs(:,1:pd.K+1) = stiff_mat(2:end,1:pd.K+1); % (\nabla v_T, \nabla q)_{L^2(T)}
18
19
         [phiF1, dphiF1] = basis(xF1, x_bar, pd.h, pd.K+1);
20
        [phiF2, dphiF2] = basis(xF2, x_bar, pd.h, pd.K+1);
21
22
        % Right-hand side, boundary part
23
        gr_rhs(1:end, 1:pd.K+1) = gr_rhs(1:end, 1:pd.K+1) + ...
24
             dphiF1(2:end)*phiF1(1:pd.K+1)'; % (v_T, n_T \cdot \nabla q)_{L^2(F_1)}
25
26
        gr_rhs(1:end, 1:pd.K+1) = gr_rhs(1:end, 1:pd.K+1) - ...
27
             dphiF2(2:end)*phiF2(1:pd.K+1)'; % (v_T, n_T \cdot \nabla q)_{L^2(F_2)}
28
29
        gr_rhs(1:end, pd.K+2) = - dphiF1(2:end); % (v_F, n_T \cdot \nabla q)_{L^2(F_1)}
30
        gr_rhs(1:end, pd.K+3) = + dphiF2(2:end); % (v_F, n_T \cdot \nabla q)_{L^2(F_2)}
31
32
        R = gr_lhs gr_rhs;
                                 % Solve problem (up to a constant)
33
        A = gr_rhs'*R;
                                 % Compute (\nabla R_T(\cdot), \nabla R_T(\cdot))_{L^2(T)}
34
    end
35
```

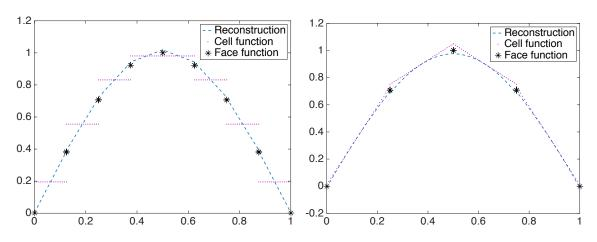


Figure 8.4: Illustration of the action of the reconstruction operator R in 1D on the DoFs resulting from the computation of $\hat{I}_{h}^{k}(\sin(\pi x))$. On the left panel, the operator acts on cell polynomials of degree 0 (dotted line) and face values (stars) to reconstruct a piecewise polynomial of degree 1 (dashed line). On the right panel, starting from cell polynomials of degree 1 (dotted line) and face values (stars), a piecewise polynomial of degree 2 (dashed line) is reconstructed. Recall that in the 1D case, there is only one DoF per face.

8.4.2 The stabilization operator

The computation of the HHO stabilization is a relatively involved task, and for this reason, it is discussed in two steps. In the first step, the Lehrenfeld–Schöberl (LS) stabilization is considered (recall that this stabilization is sufficient when working with mixed-order HHO methods, i.e., k' = k + 1). In the second step, the equal-order HHO stabilization is discussed as an extension of the LS stabilization.

Step 1: Lehrenfeld–Schöberl stabilization

The idea behind the LS stabilization is to penalize just the difference between the polynomial attached to a face F_i and the trace on F_i of the polynomial attached to T. This is accomplished by using the operator $Z_F: \hat{V}_T^{k',k} \to \mathbb{P}_{d-1}^k(F)$ defined as

$$Z_F(\hat{v}_T) := \Pi_F^k(v_T) - v_F, \tag{8.18}$$

which is used to build the bilinear form $z_T : \hat{V}_T^{k',k} \times \hat{V}_T^{k',k} \to \mathbb{R}$ such that

$$z_T(\hat{v}_T, \hat{w}_T) := \sum_{F \in \mathcal{F}_T} h_T^{-1}(Z_F(\hat{v}_T), Z_F(\hat{w}_T))_{L^2(F)}.$$
(8.19)

The operator Z_F actually subtracts two polynomials, and at the algebraic level, this is done by subtracting their DoFs. This is accomplished by a matrix Z_i of size $N_{d-1}^k \times \hat{N}_d^k$ constructed as follows. A matrix I_i of size $N_{d-1}^k \times \hat{N}_d^k$ is first formed by placing a diagonal of ones in correspondence to the F_i -block (see Figure 8.3) of I_i (note that the F_i -blocks of the stabilization operator are all square of size $N_{d-1}^k \times N_{d-1}^k$). The matrix I_i can be thought as a selection matrix such that when left-multiplying a vector of the form (8.4), it yields the subvector containing only the DoFs $v_{F_i,1}, \ldots, v_{F_i,N_{d-1}^k}$. The second step consists in computing the DoFs of the polynomial which represents the restriction on F_i of the polynomial attached to T, and this is done by means of a projection. We first construct the *trace matrix* of size $N_{d-1}^k \times \hat{N}_d^k$ such that

$$\mathsf{T}_i := \sum_{q=1}^{|\mathcal{Q}_{F_i}|} \omega_q \boldsymbol{\phi}_{F_i}(\boldsymbol{x}_q) \boldsymbol{\mu}(\boldsymbol{x}_q)^\mathsf{T}, \tag{8.20}$$

whose role is explained as follows: for each quadrature point $\mathbf{x}_q \in Q_{F_i}$, if a vector of the form (8.4) is left-multiplied by $\boldsymbol{\mu}(\mathbf{x}_q)^{\mathsf{T}}$, the operation yields the value of the cell-based polynomial at the point \mathbf{x}_q (which lies on F_i). The subsequent multiplication by $\boldsymbol{\phi}_{F_i}(\mathbf{x}_q)$ then tests the cell-based polynomial with the basis functions of $\mathbb{P}^k_{d-1}(F_i)$, effectively forming a right-hand side suitable for a projection problem like (8.6). The left-hand side of the projection problem is the mass matrix of the face F_i of size $N^k_{d-1} \times N^k_{d-1}$ such that

$$\mathsf{M}_{i} := \sum_{q=1}^{|\mathcal{Q}_{F_{i}}|} \omega_{q} \boldsymbol{\phi}_{F_{i}}(\boldsymbol{x}_{q}) \boldsymbol{\phi}_{F_{i}}(\boldsymbol{x}_{q})^{\mathsf{T}}, \tag{8.21}$$

with which we form the additional matrix $M_i^{-1}T_i$. This last matrix, applied to a vector of HHO DoFs, yields the sought restriction. Using the matrices just computed, we finally obtain the discrete counterpart of (8.18) as

$$\mathsf{Z}_i := \mathsf{M}_i^{-1} \mathsf{T}_i - \mathsf{I}_i, \tag{8.22}$$

which, if applied to a vector $\mathbf{v} \in \mathbf{V}_T^{k',k}$, yields the difference between the polynomial on F_i and the polynomial on T projected on the face F_i . This allows us to compute the algebraic counterpart of (8.19) as

$$Z := \sum_{i=1}^{n} h_T^{-1} Z_i^{\mathsf{T}} \mathsf{M}_i Z_i.$$
(8.23)

Step 2: Equal-order stabilization

To obtain the equal-order HHO stabilization where k' = k, we need to enhance (8.18) by introducing a penalty on the high-order contribution due to the reconstruction. We consider (1.20), which we rewrite here by specifying the face $F \in \mathcal{F}_T$, leading to the operator $S_F : \hat{V}_T^k \to \mathbb{P}_{d-1}^k(F)$ defined as

$$S_F(\hat{\nu}_T) := Z_F(\hat{\nu}_T) + \Pi_F^k \big(R_T(\hat{\nu}_T) - \Pi_T^k R_T(\hat{\nu}_T) \big).$$
(8.24)

This operator is used to build the bilinear form $s_T : \hat{V}_T^k \times \hat{V}_T^k \to \mathbb{R}$ such that

$$s_T(\hat{v}_T, \hat{w}_T) := \sum_{F \in \mathcal{F}_T} h_T^{-1}(S_F(\hat{v}_T), S_F(\hat{w}_T))_{L^2(F)}.$$
(8.25)

We start by translating in matrix form the term $\prod_{k=1}^{k} R_{T}(\hat{v}_{T})$. First, we compute

$$\mathsf{T}'_{i} \coloneqq \sum_{q=1}^{|\mathcal{Q}_{F_{i}}|} \omega_{q} \boldsymbol{\phi}_{F_{i}}(\boldsymbol{x}_{q}) \boldsymbol{\varrho}(\boldsymbol{x}_{q})^{\mathsf{T}}, \tag{8.26}$$

which has size $N_{d-1}^k \times N_{*d}^{k+1}$, to subsequently construct the term

$$\mathsf{M}_{i}^{-1}\mathsf{T}_{i}^{\prime}\mathsf{R}, \tag{8.27}$$

where R is the reconstruction defined in (8.16) (notice that it is not necessary to take into account the meanvalue correction in this construction). The matrix we just built can be understood by reading it backwards as follows: by applying R to an object in \mathbf{V}_T^k , we get its reconstruction in $\mathbb{P}_{*d}^{k+1}(T)$. Subsequently, when the trace matrix T'_i is applied to the DoFs of the reconstructed polynomial, its columns evaluate the DoFs of the reconstructed function on F_i , whereas the rows test it with the basis functions of $\mathbb{P}_{d-1}^k(F_i)$. The final multiplication by M_i^{-1} yields the DoFs of the reconstructed polynomial restricted to F_i .

We proceed similarly to translate the term $\prod_F^k \prod_T^k R_T(\hat{v}_T)$ in matrix form. This requires the introduction of the cell mass matrix M and the matrix

$$\mathsf{Q} := \sum_{q=1}^{|\mathcal{Q}_T|} \omega_q \boldsymbol{\phi}_T(\boldsymbol{x}_q) \boldsymbol{\varrho}(\boldsymbol{x}_q)^\mathsf{T}, \tag{8.28}$$

which has size $N_d^k \times N_{*d}^{k+1}$. We construct the expression

$$\mathsf{M}_{i}^{-1}\widetilde{\mathsf{T}}_{i}\mathsf{M}^{-1}\mathsf{Q}\mathsf{R},\tag{8.29}$$

where $\tilde{\mathsf{T}}_i$ is the matrix T_i restricted to its first N_d^k columns. Again, this last expression is better understood by reading it backwards, and keeping in mind the role of the rows and the columns of each matrix: Q evaluates the DoFs of the reconstruction and tests it with the basis functions of $\mathbb{P}_d^k(T)$, whereas the multiplication by M^{-1} yields the DoFs corresponding to the result of the projection Π_T^k . The DoFs of the projection on the face are finally obtained by applying $\mathsf{M}_i^{-1} \tilde{\mathsf{T}}_i$.

Putting everything together, the matrix form of the equal-order HHO stabilization is computed by combining (8.22), (8.27), and (8.29) as follows:

$$S_i := Z_i + M_i^{-1} T_i' R - M_i^{-1} \widetilde{T}_i M^{-1} Q R.$$
(8.30)

It is now possible to build the discrete counterpart of (8.25) as

$$\mathbf{S} := \sum_{i=1}^{n} h_T^{-1} \mathbf{S}_i^{\mathsf{T}} \mathbf{M}_i \mathbf{S}_i.$$
(8.31)

We propose in Listing 4 a practical implementation of the equal-order stabilization operator in 1D. On lines 7-8, the matrices M and Q are cut from an order (k + 1) mass matrix (mass_mat); an optimized construction would use an order k basis for the rows and a quadrature of order 2k + 1.

Remark 8.6 (Verifying the implementation). The correctness of the implementation of the stabilization operator is verified as before by taking a sequence of successively refined meshes $\mathfrak{T} = (\mathcal{T}_i)_{i \in \mathbb{N}}$ and a target function $v \in H^1(\Omega)$. For every mesh cell $T \in \mathcal{T}_i$ and all $i \in \mathbb{N}$, the local vector of DoFs $\mathbf{I}_T^{k',k}(v) = [\mathbf{v}_T | \mathbf{v}_{F_1} | \dots | \mathbf{v}_{F_n}]^{\mathsf{T}}$ is computed. This vector is then used to compute the quantity $\epsilon_i := (\sum_{T \in \mathcal{T}_i} \mathbf{v}^{\mathsf{T}} \mathbf{S} \mathbf{v})^{\frac{1}{2}}$ which should converge to zero with decay rate $O(h_i^{k+1})$. The same result should be obtained for the LS stabilization.

8.5 Assembly and boundary conditions

Using either the mixed-order or the equal-order HHO method, the local contributions in every mesh cell $T \in \mathcal{T}$ are computed as $L_T := A_T + Z_T$ (using (8.17) and (8.23)) or $L_T := A_T + S_T$ (using (8.17) and (8.31)), respectively. Here, we added a subscript referring to the mesh cell T for more clarity. The resulting local matrix L_T is statically condensed (see Sect. 1.4.2), leading to the condensed matrix L_T^C of

```
Listing 4 Possible implementation of the equal-order stabilization operator in 1D.
    function S = hho_stabilization(pd, elem, R)
        x_bar = cell_center(pd, elem);
2
        [xF1, xF2] = face_centers(pd, elem);
3
        mass_mat = make_mass_matrix(pd, elem, pd.K+1);
4
5
        % Compute the term tmp1 = u_T - \prod_T^k R_T(\hat{u}_T)
        M = mass_mat(1:pd.K+1,1:pd.K+1);
7
        Q = mass_mat(1:pd.K+1,2:pd.K+2);
        tmp1 = - M \setminus (Q^*R);
        tmp1(1:pd.K+1, 1:pd.K+1) = tmp1(1:pd.K+1, 1:pd.K+1) + eye(pd.K+1);
10
11
        [phiF1, ~] = basis(xF1, x_bar, pd.h, pd.K+1);
12
        Mi = 1;
13
        Ti = phiF1(2:end)';
14
        Ti_tilde = phiF1(1:pd.K+1)';
15
        tmp2 = Mi \setminus (Ti^*R);
                                             % tmp2 = \prod_F^k R_T(\hat{u}_T)
16
        tmp2(pd.K+2) = tmp2(pd.K+2)-1; % tmp2 = \Pi_F^k R_T(\hat{u}_T) - u_F
17
        tmp3 = Mi \setminus (Ti_tilde * tmp1); % tmp3 = \Pi_F^k(u_T - \Pi_T^k R_T(\hat{u}_T))
18
                                             % Si = \Pi_F^k R_T(\hat{u}_T) - u_F + \Pi_F^k (u_T - \Pi_T^k R_T(\hat{u}_T))
        Si = tmp2 + tmp3;
19
        S = Si' * Mi * Si / pd.h;
                                            % Accumulate on S
20
21
        [phiF2, ~] = basis(xF2, x_bar, pd.h, pd.K+1);
22
23
        Mi = 1;
        Ti = phiF2(2:end)';
24
        Ti_tilde = phiF2(1:pd.K+1)';
25
        tmp2 = Mi \setminus (Ti^*R);
                                             % tmp2 = \Pi_{F}^{k}(R_{T}(\hat{u}_{T}))
26
        tmp2(pd.K+3) = tmp2(pd.K+3)-1; % tmp2 = \Pi_F^k R_T(\hat{u}_T) - u_F
27
        28
29
        S = S + Si' * Mi * Si / pd.h; % Accumulate on S
30
   end
31
```

size $(nN_{d-1}^k) \times (nN_{d-1}^k)$ and the condensed right-hand side b_T^c of size $(nN_{d-1}^k) \times 1$ (recall that $n := \#\mathcal{F}_T$ is the number of faces of T).

The assembly of the global problem requires a local-to-global correspondence array denoted by \mathcal{G}_T : {1,...,n} \rightarrow {1,..., $\#\mathcal{F}$ } for all $T \in \mathcal{T}$, between the local enumeration of the faces of T and their global enumeration as mesh faces. This array is usually provided by the mesh generator. In the first stage of the assembly process, one does not bother about boundary conditions (this amounts to assemble a problem with pure Neumann boundary conditions). The global matrix L^{G} is composed of $\#\mathcal{F} \times \#\mathcal{F}$ blocks of size $N_{d-1}^{k} \times N_{d-1}^{k}$ and the global right-hand side b^{G} is composed of $\#\mathcal{F}$ blocks of size $N_{d-1}^{k} \times 1$. Then the local contributions are assembled as follows: For all $T \in \mathcal{T}$,

$$\mathsf{L}^{\mathsf{G}}_{\mathcal{G}_{T}(i),\mathcal{G}_{T}(j)} \longleftrightarrow \mathsf{L}^{\mathsf{C}}_{T;i,j} \quad \text{and} \quad \mathsf{b}^{\mathsf{G}}_{\mathcal{G}_{T}(i)} \longleftrightarrow \mathsf{b}^{\mathsf{C}}_{T;i}, \quad \forall i, j \in \{1, \dots, n\},$$
(8.32)

where we denote by $a \leftrightarrow b$ the operation of accumulating the value b on a, i.e. the statement a = a + b of the commonly used imperative programming languages. In other words, the local block (i, j) is summed to the global block in position $(\mathcal{G}_T(i), \mathcal{G}_T(j))$.

It remains to apply the boundary conditions. As discussed in [80], HHO methods can handle all the classical boundary conditions for the Poisson model problem (see also [37]). To fix the ideas, let us assume that the boundary is partitioned as $\partial \Omega = \overline{\partial \Omega_N} \cup \overline{\partial \Omega_D}$ leading to the following model problem:

$$-\Delta u = f \text{ in } \Omega, \qquad u = u_{\rm D} \text{ on } \partial \Omega_{\rm D}, \qquad \mathbf{n} \cdot \nabla u = g_{\rm N} \text{ on } \partial \Omega_{\rm N}. \tag{8.33}$$

We assume that every mesh boundary face belongs either to $\partial \Omega_D$ or to $\partial \Omega_N$; the corresponding subsets of \mathcal{F}^{∂} are denoted by \mathcal{F}^{∂}_D and \mathcal{F}^{∂}_N . Let us consider an idealized 1D situation with a simple mesh containing only four faces (vertices), i.e., $\mathcal{F} := \{F_1, F_2, F_3, F_4\}$ with $\mathcal{F}^{\circ} := \{F_2, F_3\}$ and $\mathcal{F}^{\partial} := \{F_1, F_4\}$. Then, assuming that only Neumann boundary conditions are enforced (i.e., $\partial \Omega = \partial \Omega_N$, $\partial \Omega_D = \emptyset$ in (8.33)), the global problem takes the form

$$\begin{bmatrix} \mathsf{L}_{11} & \mathsf{L}_{12} & & \\ \mathsf{L}_{21} & \mathsf{L}_{22} & \mathsf{L}_{23} & \\ & \mathsf{L}_{32} & \mathsf{L}_{33} & \mathsf{L}_{34} \\ & & \mathsf{L}_{43} & \mathsf{L}_{44} \end{bmatrix} \begin{bmatrix} \mathbf{u}_1 \\ \mathbf{u}_2 \\ \mathbf{u}_3 \\ \mathbf{u}_4 \end{bmatrix} = \begin{bmatrix} \mathbf{b}_1 \\ \mathbf{b}_2 \\ \mathbf{b}_3 \\ \mathbf{b}_4 \end{bmatrix}.$$
(8.34)

(Notice that in this 1D case, all the entries are actually scalars.) Assume now that the Neumann boundary condition is applied only on F_1 and that the Dirichlet condition is applied on F_4 . Then we have $\mathbf{u}_4 = \mathsf{M}_{F_4}^{-1} \boldsymbol{d}_4$ with $\boldsymbol{d}_4 := \int_{F_4} u_{\mathrm{D}}(\boldsymbol{x}) \boldsymbol{\phi}_{F_4}(\boldsymbol{x}) \, \mathrm{d}s$. Eliminating \mathbf{u}_4 from the first three rows of (8.34) gives the reduced system

$$\begin{bmatrix} \mathsf{L}_{11} & \mathsf{L}_{12} \\ \mathsf{L}_{21} & \mathsf{L}_{22} & \mathsf{L}_{23} \\ \mathsf{L}_{32} & \mathsf{L}_{33} \end{bmatrix} \begin{bmatrix} \mathbf{u}_1 \\ \mathbf{u}_2 \\ \mathbf{u}_3 \end{bmatrix} = \begin{bmatrix} \boldsymbol{b}_1 \\ \boldsymbol{b}_2 \\ \boldsymbol{b}'_3 \end{bmatrix},$$
(8.35)

where $b'_3 := b_3 - L_{34}M_{F_4}^{-1}d_4$. This process can be conveniently done on the fly during the assembly, but a new mapping \mathcal{G}° has to be used. Such a mapping is computed like \mathcal{G} , but removing the Dirichlet faces. Once the solution of the reduced system is found, the full solution is recovered by plugging d_4 after u_3 in the solution vector. An alternative approach is to introduce a Lagrange multiplier to enforce the Dirichlet condition:

$$\begin{bmatrix} \mathsf{L}_{11} & \mathsf{L}_{12} & & \\ \mathsf{L}_{21} & \mathsf{L}_{22} & \mathsf{L}_{23} & \\ & \mathsf{L}_{32} & \mathsf{L}_{33} & \mathsf{L}_{34} & \\ & & \mathsf{L}_{43} & \mathsf{L}_{44} & \mathsf{M}_{F_4} \end{bmatrix} \begin{bmatrix} \mathbf{u}_1 \\ \mathbf{u}_2 \\ \mathbf{u}_3 \\ \mathbf{u}_4 \\ \lambda_5 \end{bmatrix} = \begin{bmatrix} \boldsymbol{b}_1 \\ \boldsymbol{b}_2 \\ \boldsymbol{b}_3 \\ \boldsymbol{b}_4 \\ \boldsymbol{d}_4 \end{bmatrix}.$$
(8.36)

			HHC	O(k,k)		SIP-DG(k+1)			
ŀ	k	L ² -error	DoFs	Mflops	Memory	L ² -error	DoFs	Mflops	Memory
()	1.73e-2	5760	38	39 MB	2.14e-2	12288	787	85 MB
1	1	1.06e-3	17280	1006	106 MB	4.61e-4	30720	11429	319 MB
2	2	9.05e-5	34560	8723	292 MB	2.14e-5	61440	92799	1108 MB
3	3	6.45e-6	57600	40389	719 MB	1.04e-6	107520	497245	3215 MB

Table 8.1: Comparative cost assessment between HHO and SIP-DG on a tetrahedral mesh composed of 3,072 elements.

This second technique leads to a slightly larger system having a saddle-point structure, but it could be easier to implement in a first HHO code.

Remark 8.7 (Neumann boundary conditions). The Neumann boundary condition in the model problem (8.33) leads to a modification of the linear form on the right-hand side of the discrete problem, which reads $\ell(\hat{w}_h) := (f, w_T)_{L^2(\Omega)} + (g_N, w_T)_{L^2(\partial\Omega_N)}$ (see Sect. 4.2.2 for the linear elasticity problem). At the implementation level, the Neumann condition reduces to a contribution on the right-hand side of the linear system positioned according to the Neumann face unknowns. Such a contribution is computed as $g_i = \sum_{q=1}^{|\mathcal{Q}_{F_i}|} \omega_q g_N(\mathbf{x}_q) \phi_{F_i}(\mathbf{x}_q)$, where ϕ_{F_i} is the vector of basis functions of the globally-numbered *i*-th face. Those contributions are then added to the *i*-th block of the right-hand side.

8.6 Remarks on the computational cost of HHO methods

The computational costs in HHO methods are of two kinds: local costs associated with the assembly and global costs associated with the solution of the global linear system. We focus as before on the Poisson model problem.

The local costs include the computation of the operators and the static condensation, and they differ in the mixed-order and equal-order methods. In the mixed-order method, the computation of the reconstruction and the static condensation are slightly more expensive compared to the equal-order case, essentially because of the increased number of cell-based DoFs. The costs of the stabilization, however, differ substantially between the two variants of the method. This fact can be deduced by comparing the structure of (8.22) and (8.30). The mixed-order stabilization requires *n* inversions of the face mass matrices M_i , for a cost of $n \cdot O((N_{d-1}^{k+1})^3) \approx O(k^{3d-3})$, together with the construction of the trace matrices T_i , for a cost of $n \cdot O((k+1)^{d-1} \cdot N_d^{k+1} \cdot N_{d-1}^k) \approx O(k^{3d-2})$. Instead, the equal-order stabilization requires the inversion of the cell mass matrix and other operations which are at least cubic in the size of the cell basis. To illustrate this fact, we performed some computational experiments on common element types, namely triangles and quadrangles in 2D, and tetrahedra and hexahedra in 3D (see Figure 8.5). In all cases, we observe that when using the mixed-order HHO method, even if one pays a bit more in reconstruction and static condensation, one pays a lot less in stabilization. This turns in an overall reduction of the cost of the computation of the local contributions.

Concerning the global costs, we illustrate the differences between the equal-order HHO method and the well-established symmetric interior-penalty discontinuous Galerkin (SIP-DG) method (see [8] or [76, Sect. 4.2]) for the Poisson model problem posed in the unit cube $(0, 1)^3$. For HHO, we use polynomials of one degree less than in SIP-DG, so that both methods deliver the same error decay rates. We ran the experiments on 3D meshes of tetrahedra (3,072 elements) and hexahedra (4,096 elements). The global linear systems were solved using the PARDISO linear solver from the Intel MKL library. Memory usage was estimated via the getrusage() system call. The results reported in Tables 8.1-8.2 indicate that the HHO discretization is more favorable in terms of linear solver operations and memory usage.

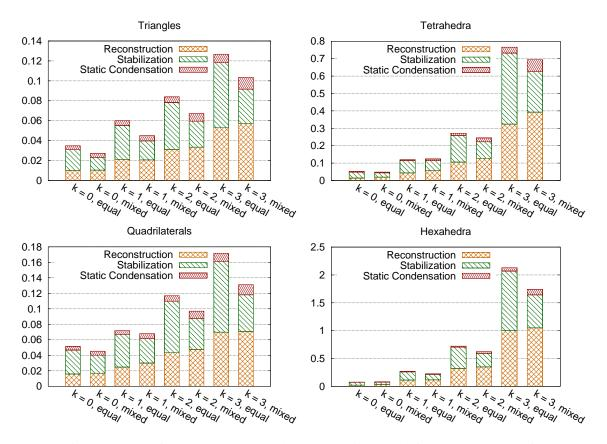


Figure 8.5: Comparison of average computational times (in milliseconds) for the construction of the HHO operators on a single mesh cell, including static condensation. In the mixed-order HHO method, even if the cost of reconstruction and static condensation is slightly increased, the lower cost of stabilization results in a reduction of total computational time.

		HHC	O(k,k)		SIP-DG(k+1)			
k	L ² -error	DoFs	Mflops	Memory	L ² -error	DoFs	Mflops	Memory
0	9.07e-3	11520	310	64 MB	6.03e-2	16384	6677	168 MB
1	3.04e-4	34560	9671	293 MB	1.72e-4	40960	104199	765 MB
2	1.73e-5	69120	58977	884 MB	1.29e-6	81920	845545	2844 MB
3	7.13e-7	115200	349664	2412 MB	5.24e-8	143360	4592328	8490 MB

Table 8.2: Comparative cost assessment between HHO and SIP-DG on a hexahedral mesh composed of 4,096 (16x16x16) elements.

Bibliography

- M. Abbas, A. Ern, and N. Pignet. Hybrid High-Order methods for finite deformations of hyperelastic materials. *Comput. Mech.*, 62(4):909–928, 2018.
- [2] M. Abbas, A. Ern, and N. Pignet. A Hybrid High-Order method for incremental associative plasticity with small deformations. *Comput. Methods Appl. Mech. Engrg.*, 346:891–912, 2019.
- [3] M. Abbas, A. Ern, and N. Pignet. A Hybrid High-Order method for finite elastoplastic deformations within a logarithmic strain framework. *Internat. J. Numer. Methods Engrg.*, 120(3):303–327, 2019.
- [4] M. Abramowitz and I. A. Stegun. Handbook of Mathematical Functions with Formulas, Graphs, and Mathematical Tables. Dover, New York, NY, 1972.
- [5] R. A. Adams and J. J. F. Fournier. Sobolev spaces, volume 140 of Pure and Applied Mathematics (Amsterdam). Elsevier/Academic Press, Amsterdam, second edition, 2003.
- [6] J. Aghili, S. Boyaval, and D. A. Di Pietro. Hybridization of mixed high-order methods on general meshes and application to the Stokes equations. *Comput. Methods Appl. Math.*, 15(2):111–134, 2015.
- [7] D. Anderson and J. Droniou. An arbitrary-order scheme on generic meshes for miscible displacements in porous media. SIAM J. Sci. Comput., 40(4):B1020–B1054, 2018.
- [8] D. N. Arnold, F. Brezzi, B. Cockburn, and L. D. Marini. Unified analysis of discontinuous Galerkin methods for elliptic problems. *SIAM J. Numer. Anal.*, 39(5):1749–1779, 2001/02.
- [9] E. Artioli, L. Beirão da Veiga, C. Lovadina, and E. Sacco. Arbitrary order 2D virtual elements for polygonal meshes: part II, inelastic problem. *Comput. Mech.*, 60(4):643–657, 2017.
- [10] B. Ayuso de Dios, K. Lipnikov, and G. Manzini. The nonconforming virtual element method. ESAIM Math. Model. Numer. Anal., 50(3):879–904, 2016.
- [11] G. A. Baker. Error estimates for finite element methods for second order hyperbolic equations. SIAM J. Numer. Anal., 13(4):564–576, 1976.
- [12] J. M. Ball. Convexity conditions and existence theorems in nonlinear elasticity. Arch. Rational Mech. Anal., 63(4):337–403, 1976/77.
- [13] M. Bebendorf. A note on the Poincaré inequality for convex domains. Z. Anal. Anwendungen, 22(4):751–756, 2003.
- [14] L. Beirão da Veiga, C. Lovadina, and D. Mora. A virtual element method for elastic and inelastic problems on polytope meshes. *Comput. Methods Appl. Mech. Engrg.*, 295:327–346, 2015.

- [15] L. Beirão da Veiga, F. Brezzi, A. Cangiani, G. Manzini, L. D. Marini, and A. Russo. Basic principles of virtual element methods. *M3AS Math. Models Methods Appl. Sci.*, 199(23):199–214, 2013.
- [16] D. Boffi, M. Botti, and D. A. Di Pietro. A nonconforming high-order method for the Biot problem on general meshes. SIAM J. Sci. Comput., 38(3):A1508–A1537, 2016.
- [17] D. Boffi, F. Brezzi, and M. Fortin. *Mixed finite element methods and applications*, volume 44 of *Springer Series in Computational Mathematics*. Springer, Heidelberg, 2013.
- [18] L. Boillot. *Contributions to the mathematical modeling and to the parallel algorithmic for the optimization of an elastic wave propagator in anisotropic media*. PhD thesis, Université de Pau et des Pays de l'Adour, France, 2014.
- [19] F. Bonaldi, D. A. Di Pietro, G. Geymonat, and F. Krasucki. A Hybrid High-Order method for Kirchhoff-Love plate bending problems. *ESAIM Math. Model. Numer. Anal.*, 52(2):393–421, 2018.
- [20] J. Bonet and R. D Wood. Nonlinear continuum mechanics for finite element analysis. Cambridge university press, Cambridge, 1997.
- [21] L. Botti and D. A. Di Pietro. Assessment of Hybrid High-Order methods on curved meshes and comparison with discontinuous Galerkin methods. J. Comput. Phys., 370:58–84, 2018.
- [22] L. Botti, D. A. Di Pietro, and J. Droniou. A Hybrid High-Order discretisation of the Brinkman problem robust in the Darcy and Stokes limits. *Comput. Methods Appl. Mech. Engrg.*, 341:278–310, 2018.
- [23] L. Botti, D. A. Di Pietro, and J. Droniou. A Hybrid High-Order method for the incompressible Navier-Stokes equations based on Temam's device. J. Comput. Phys., 376:786–816, 2019.
- [24] M. Botti, D. Castañón Quiroz, D. A. Di Pietro, and A. Harnist. A hybrid high-order method for creeping flows of non-Newtonian fluids. *ESAIM Math. Model. Numer. Anal.*, 55(5):2045–2073, 2021.
- [25] M. Botti, D. A. Di Pietro, and A. Guglielmana. A low-order nonconforming method for linear elasticity on general meshes. *Comput. Methods Appl. Mech. Engrg.*, 354:96–118, 2019.
- [26] M. Botti, D. A. Di Pietro, and P. Sochala. A Hybrid High-Order method for nonlinear elasticity. SIAM J. Numer. Anal., 55(6):2687–2717, 2017.
- [27] M. Botti, D. A. Di Pietro, and P. Sochala. A hybrid high-order discretization method for nonlinear poroelasticity. *Comput. Methods Appl. Math.*, 20(2):227–249, 2020.
- [28] S. C. Brenner. Poincaré-Friedrichs inequalities for piecewise H¹ functions. SIAM J. Numer. Anal., 41(1):306–324, 2003.
- [29] H. Brezis. Équations et inéquations non linéaires dans les espaces vectoriels en dualité. Ann. Inst. Fourier (Grenoble), 18(fasc. 1):115–175, 1968.
- [30] H. Brezis. *Functional analysis, Sobolev spaces and partial differential equations*. Universitext. Springer, New York, NY, 2011.
- [31] E. Burman, M. Cicuttin, G. Delay, and A. Ern. An unfitted hybrid high-order method with cell agglomeration for elliptic interface problems. *SIAM J. Sci. Comput.*, 43(2):A859–A882, 2021.

- [32] E. Burman, G. Delay, and A. Ern. An unfitted hybrid high-order method for the Stokes interface problem. *IMA J. Numer. Anal.*, 2021. hal-02280426.
- [33] E. Burman, O. Duran, and A. Ern. Hybrid high-order methods for the acoustic wave equation in the time domain. *Commun. Appl. Math. Comput.*, 2021. hal-02922702.
- [34] E. Burman, O. Duran, A. Ern, and M. Steins. Convergence analysis of hybrid high-order methods for the wave equation. J. Sci. Comput., 87(3):Paper No. 91, 30, 2021.
- [35] E. Burman and A. Ern. An unfitted hybrid high-order method for elliptic interface problems. *SIAM J. Numer. Anal.*, 56(3):1525–1546, 2018.
- [36] E. Burman and A. Ern. A cut cell hybrid high-order method for elliptic problems with curved boundaries. In *Numerical mathematics and advanced applications—ENUMATH 2017*, volume 126 of *Lect. Notes Comput. Sci. Eng.*, pages 173–181. Springer, Cham, 2019.
- [37] R. Bustinza and J. Munguia-La-Cotera. A hybrid high-order formulation for a Neumann problem on polytopal meshes. *Numer. Methods Partial Differential Equations*, 36(3):524–551, 2020.
- [38] V. Calo, M. Cicuttin, Q. Deng, and A. Ern. Spectral approximation of elliptic operators by the hybrid high-order method. *Math. Comp.*, 88(318):1559–1586, 2019.
- [39] A. Cangiani, Z. Dong, and E. H. Georgoulis. *hp*-version discontinuous Galerkin methods on essentially arbitrarily-shaped elements. *Math. Comp.*, published online, arXiv preprint 1906.01715, 2021.
- [40] A. Cangiani, Z. Dong, E. H. Georgoulis, and P. Houston. *hp-version discontinuous Galerkin methods* on polygonal and polyhedral meshes. SpringerBriefs in Mathematics. Springer, Cham, 2017.
- [41] C. Carstensen, A. Ern, and S. Puttkammer. Guaranteed lower bounds on eigenvalues of elliptic operators with a hybrid high-order method. *Numer. Math.*, 149(2):273–304, 2021.
- [42] C. Carstensen and S. A. Funken. Constants in Clément-interpolation error and residual based a posteriori error estimates in finite element methods. *East-West J. Numer. Math.*, 8(3):153–175, 2000.
- [43] K. L. Cascavita, J. Bleyer, X. Chateau, and A. Ern. Hybrid discretization methods with adaptive yield surface detection for Bingham pipe flows. J. Sci. Comput., 77(3):1424–1443, 2018.
- [44] K. L. Cascavita, F. Chouly, and A. Ern. Hybrid high-order discretizations combined with Nitsche's method for Dirichlet and Signorini boundary conditions. *IMA J. Numer. Anal.*, 40(4):2189–2226, 2020.
- [45] D. Castañón Quiroz and D. A. Di Pietro. A Hybrid High-Order method for the incompressible Navier– Stokes problem robust for large irrotational body forces. *Comput. Math. Appl.*, 79(8):2655–2677, 2020.
- [46] T. Chaumont-Frelet, A. Ern, S. Lemaire, and F. Valentin. Bridging the multiscale hybrid-mixed and multiscale hybrid high-order methods. hal-03235525, 2021.
- [47] F. Chave, D. A. Di Pietro, and L. Formaggia. A Hybrid High-Order method for Darcy flows in fractured porous media. SIAM J. Sci. Comput., 40(2):1063–1094, 2018.
- [48] F. Chave, D. A. Di Pietro, and S. Lemaire. A discrete Weber inequality on three-dimensional hybrid spaces with application to the HHO approximation of magnetostatics. hal-02892526, 2020.

- [49] F. Chave, D. A. Di Pietro, F. Marche, and F. Pigeonneau. A Hybrid High-Order method for the Cahn-Hilliard problem in mixed form. *SIAM J. Numer. Anal.*, 54(3):1873–1898, 2016.
- [50] H. Chi, L. Beirão da Veiga, and G. H. Paulino. Some basic formulations of the virtual element method (VEM) for finite deformations. *Comput. Methods Appl. Mech. Engrg.*, 318:148–192, 2017.
- [51] E. B. Chin, J. B. Lasserre, and N. Sukumar. Numerical integration of homogeneous functions on convex and nonconvex polygons and polyhedra. *Comput. Mech.*, 56(6):967–981, 2015.
- [52] F. Chouly. An adaptation of Nitsche's method to the Tresca friction problem. J. Math. Anal. Appl., 411:329–339, 2014.
- [53] F. Chouly, A. Ern, and N. Pignet. A hybrid high-order discretization combined with Nitsche's method for contact and Tresca friction in small strain elasticity. *SIAM J. Sci. Comput.*, 42(4):A2300–A2324, 2020.
- [54] F. Chouly and P. Hild. A Nitsche-based method for unilateral contact problems: numerical analysis. SIAM J. Numer. Anal., 51(2):1295–1307, 2013.
- [55] F. Chouly, P. Hild, and Y. Renard. Symmetric and non-symmetric variants of Nitsche's method for contact problems in elasticity: theory and numerical experiments. *Math. Comp.*, 84(293):1089–1112, 2015.
- [56] P. G. Ciarlet. Mathematical elasticity. Vol. I, volume 20 of Studies in Mathematics and its Applications. North-Holland Publishing Co., Amsterdam, 1988.
- [57] P. G. Ciarlet. The finite element method for elliptic problems, volume 40 of Classics in Applied Mathematics. Society for Industrial and Applied Mathematics (SIAM), Philadelphia, PA, 2002. Reprint of the 1978 original [North-Holland, Amsterdam].
- [58] M. Cicuttin, D. A. Di Pietro, and A. Ern. Implementation of Discontinuous Skeletal methods on arbitrary-dimensional, polytopal meshes using generic programming. J. Comput. Appl. Math., 344:852–874, 2018.
- [59] M. Cicuttin, A. Ern, and T. Gudi. Hybrid high-order methods for the elliptic obstacle problem. J. Sci. Comput., 83(1):Paper No. 8, 18, 2020.
- [60] M. Cicuttin, A. Ern, and S. Lemaire. A Hybrid High-Order method for highly oscillatory elliptic problems. *Comput. Methods Appl. Math.*, 19(4):723–748, 2019.
- [61] B. Cockburn. Static condensation, hybridization, and the devising of the HDG methods. In G. R. Barrenechea, F. Brezzi, A. Cangiani, and E. H. Georgoulis, editors, *Building Bridges: Connections and Challenges in Modern Approaches to Numerical Partial Differential Equations*, volume 114 of *Lecture Notes in Computational Science and Engineering*, pages 129–178. Springer, Cham, 2016.
- [62] B. Cockburn, D. A. Di Pietro, and A. Ern. Bridging the Hybrid High-Order and hybridizable discontinuous Galerkin methods. *ESAIM Math. Model. Numer. Anal.*, 50(3):635–650, 2016.
- [63] B. Cockburn, Z. Fu, A. Hungria, L. Ji, M. A. Sánchez, and F.-J. Sayas. Störmer-Numerov HDG methods for acoustic waves. J. Sci. Comput., 75(2):597–624, 2018.
- [64] B. Cockburn, J. Gopalakrishnan, and R. Lazarov. Unified hybridization of discontinuous Galerkin, mixed, and continuous Galerkin methods for second order elliptic problems. *SIAM J. Numer. Anal.*, 47(2):1319–1365, 2009.

- [65] B. Cockburn, J. Gopalakrishnan, and F.-J. Sayas. A projection-based error analysis of HDG methods. *Math. Comp.*, 79(271):1351–1367, 2010.
- [66] B. Cockburn, W. Qiu, and K. Shi. Conditions for superconvergence of HDG methods for second-order elliptic problems. *Math. Comp.*, 81(279):1327–1353, 2012.
- [67] B. Cockburn and V. Quenneville-Bélair. Uniform-in-time superconvergence of the HDG methods for the acoustic wave equation. *Math. Comp.*, 83(285):65–85, 2014.
- [68] A. Curnier and P. Alart. A generalized Newton method for contact problems with friction. J. Méc. Théor. Appl., 7(suppl. 1):67–82, 1988.
- [69] J. Dabaghi and G. Delay. A unified framework for high-order numerical discretizations of variational inequalities. hal-02969793, 2020.
- [70] G. Dal Maso, A. DeSimone, and M. G. Mora. Quasistatic evolution problems for linearly elastic– perfectly plastic materials. Arch. Ration. Mech. Anal., 180(2):237–291, 2006.
- [71] M. Dauge. Elliptic boundary value problems on corner domains, volume 1341 of Lecture Notes in Mathematics. Springer-Verlag, Berlin, 1988.
- [72] D. A. Di Pietro and J. Droniou. A Hybrid High-Order method for Leray-Lions elliptic equations on general meshes. *Math. Comp.*, 86(307):2159–2191, 2017.
- [73] D. A. Di Pietro and J. Droniou. The Hybrid High-Order method for polytopal meshes, volume 19 of Modeling, Simulation and Application. Springer, Cham, 2020.
- [74] D. A. Di Pietro, J. Droniou, and A. Ern. A discontinuous-skeletal method for advection-diffusionreaction on general meshes. SIAM J. Numer. Anal., 53(5):2135–2157, 2015.
- [75] D. A. Di Pietro, J. Droniou, and G. Manzini. Discontinuous Skeletal Gradient Discretisation Methods on polytopal meshes. J. Comput. Phys., 355:397–425, 2018.
- [76] D. A. Di Pietro and A. Ern. Mathematical Aspects of Discontinuous Galerkin Methods, volume 69 of Mathématiques & Applications. Springer-Verlag, Berlin, 2012.
- [77] D. A. Di Pietro and A. Ern. A Hybrid High-Order locking-free method for linear elasticity on general meshes. *Comput. Meth. Appl. Mech. Engrg.*, 283:1–21, 2015.
- [78] D. A. Di Pietro and A. Ern. Arbitrary-order mixed methods for heterogeneous anisotropic diffusion on general meshes. *IMA J. Numer. Anal.*, 37(1):40–63, 2017. Preprint originally available at hal-00918482v1 (2013).
- [79] D. A. Di Pietro, A. Ern, and S. Lemaire. An arbitrary-order and compact-stencil discretization of diffusion on general meshes based on local reconstruction operators. *Comput. Meth. Appl. Math.*, 14(4):461–472, 2014.
- [80] D. A. Di Pietro, A. Ern, and S. Lemaire. A review of Hybrid High-Order methods: formulations, computational aspects, comparison with other methods. In *Building bridges: connections and challenges in modern approaches to numerical partial differential equations*, volume 114 of *Lect. Notes Comput. Sci. Eng.*, pages 205–236. Springer, Cham, 2016.
- [81] D. A. Di Pietro, A. Ern, A. Linke, and F. Schieweck. A discontinuous skeletal method for the viscosity-dependent Stokes problem. *Comput. Methods Appl. Mech. Engrg.*, 306:175–195, 2016.

- [82] D. A. Di Pietro and S. Krell. A Hybrid High-Order method for the steady incompressible Navier– Stokes problem. J. Sci. Comput., 74(3):1677–1705, 2018.
- [83] D. A. Di Pietro and R. Specogna. An a posteriori-driven adaptive mixed high-order method with application to electrostatics. J. Comput. Phys., 326:35–55, 2016.
- [84] J. K. Djoko, F. Ebobisse, A. T. McBride, and B. D. Reddy. A discontinuous Galerkin formulation for classical and gradient plasticity. I. Formulation and analysis. *Comput. Methods Appl. Mech. Engrg.*, 196(37-40):3881–3897, 2007.
- [85] J. Droniou, R. Eymard, T. Gallouët, and R. Herbin. A unified approach to mimetic finite difference, hybrid finite volume and mixed finite volume methods. *Math. Models Methods Appl. Sci.*, 20(2):265– 295, 2010.
- [86] J. Droniou and B. P. Lamichhane. Gradient schemes for linear and non-linear elasticity equations. *Numer. Math.*, 129(2):251–277, 2015.
- [87] S. Du and F.-J. Sayas. An invitation to the theory of the hybridizable discontinuous Galerkin method. SpringerBriefs in Mathematics. Springer, Cham, 2019.
- [88] D. A. Dunavant. High degree efficient symmetrical Gaussian quadrature rules for the triangle. *Internat. J. Numer. Methods Engrg.*, 21(6):1129–1148, 1985.
- [89] T. Dupont. L²-estimates for Galerkin methods for second order hyperbolic equations. SIAM J. Numer. Anal., 10:880–889, 1973.
- [90] Electricité de France. Finite element *code_aster*, structures and thermomechanics analysis for studies and research. Open source on www.code-aster.org, 1989–2019.
- [91] A. Ern and J.-L. Guermond. Finite element quasi-interpolation and best approximation. M2AN Math. Model. Numer. Anal., 51(4):1367–1385, 2017.
- [92] A. Ern and J.-L. Guermond. *Finite Elements I: Approximation and interpolation*, volume 72 of *Texts in Applied Mathematics*. Springer, Cham, 2021.
- [93] A. Ern and J.-L. Guermond. *Finite Elements II: Galerkin approximation, elliptic and mixed PDEs,* volume 73 of *Texts in Applied Mathematics*. Springer, Cham, 2021.
- [94] A. Ern and M. Vohralík. Stable broken H^1 and H(div) polynomial extensions for polynomial-degreerobust potential and flux reconstruction in three space dimensions. *Math. Comp.*, 89(322):551–594, 2020.
- [95] A. Ern and P. Zanotti. A quasi-optimal variant of the hybrid high-order method for elliptic partial differential equations with H^{-1} loads. *IMA J. Numer. Anal.*, 40:2163–2188, 2020.
- [96] L. C. Evans. Partial differential equations, volume 19 of Graduate Studies in Mathematics. American Mathematical Society, Providence, RI, 1998.
- [97] R. Eymard, T. Gallouët, and R. Herbin. Discretization of heterogeneous and anisotropic diffusion problems on general nonconforming meshes SUSHI: a scheme using stabilization and hybrid interfaces. *IMA J. Numer. Anal.*, 30(4):1009–1043, 2010.
- [98] G. Fu, B. Cockburn, and H. Stolarski. Analysis of an HDG method for linear elasticity. *Internat. J. Numer. Methods Engrg.*, 102(3-4):551–575, 2015.

- [99] P. Grisvard. *Elliptic problems in nonsmooth domains*, volume 24 of *Monographs and Studies in Mathematics*. Pitman (Advanced Publishing Program), Boston, MA, 1985.
- [100] A. Grundmann and H. M. Moller. Invariant integration formulas for the n-simplex by combinatorial methods. SIAM J. Numer. Analysis, 15(2):282–290, 1978.
- [101] Q. Guan, M. Gunzburger, and W. Zhao. Weak-Galerkin finite element methods for a second-order elliptic variational inequality. *Comput. Methods Appl. Mech. Engrg.*, 337:677–688, 2018.
- [102] B. Halphen and Q. Son Nguyen. Sur les matériaux standard généralisés. J. Mecanique., 14:39–63, 1975.
- [103] W. Han and B. D. Reddy. Plasticity: Mathematical Theory and Numerical Analysis. Springer, New York, 2013.
- [104] P. Hansbo. A discontinuous finite element method for elasto-plasticity. Int. J. Numer. Meth. Biomed. Eng., 26(6):780–789, 2010.
- [105] C. Harder, D. Paredes, and F. Valentin. A family of multiscale hybrid-mixed finite element methods for the Darcy equation with rough coefficients. J. Comput. Phys., 245:107–130, 2013.
- [106] F. Hédin, G. Pichot, and A. Ern. A hybrid high-order method for flow simulations in discrete fracture networks. In *Numerical mathematics and advanced applications—ENUMATH 2019*, Lect. Notes Comput. Sci. Eng. Springer, Cham, 2021.
- [107] J. S. Hesthaven and T. Warburton. *Nodal discontinuous Galerkin methods: Algorithms, analysis, and applications*, volume 54 of *Texts in Applied Mathematics*. Springer, New York, NY, 2008.
- [108] C. O. Horgan. Korn's inequalities and their applications in continuum mechanics. *SIAM Rev.*, 37:491–511, 1995.
- [109] A. Johansson and M. G. Larson. A high order discontinuous Galerkin Nitsche method for elliptic problems with fictitious boundary. *Numer. Math.*, 123(4):607–628, 2013.
- [110] L. John, M. Neilan, and I. Smears. Stable discontinuous Galerkin FEM without penalty parameters. In *Numerical Mathematics and Advanced Applications ENUMATH 2015*, Lecture Notes in Computational Science and Engineering, pages 165–173. Springer, 2016.
- [111] H. Kabaria, A. J. Lew, and B. Cockburn. A hybridizable discontinuous Galerkin formulation for non-linear elasticity. *Comput. Methods Appl. Mech. Engrg.*, 283:303–329, 2015.
- [112] P. Keast. Moderate-degree tetrahedral quadrature formulas. Comput. Methods Appl. Mech. Engrg., 55(3):339 – 348, 1986.
- [113] N. Kikuchi and J. T. Oden. Contact problems in elasticity: a study of variational inequalities and finite element methods, volume 8 of SIAM Studies in Applied Mathematics. Society for Industrial and Applied Mathematics (SIAM), Philadelphia, PA, 1988.
- [114] J. Krämer, C. Wieners, B. Wohlmuth, and L. Wunderlich. A hybrid weakly nonconforming discretization for linear elasticity. *Proc. Appl. Math. Mech.*, 16(1):849–850, 2016.
- [115] C. Lehrenfeld. *Hybrid Discontinuous Galerkin methods for solving incompressible flow problems*. PhD thesis, Rheinisch-Westfälische Technische Hochschule (RWTH) Aachen, Germany, 2010.

- [116] C. Lehrenfeld and J. Schöberl. High order exactly divergence-free hybrid discontinuous Galerkin methods for unsteady incompressible flows. *Comput. Methods Appl. Mech. Engrg.*, 307:339–361, 2016.
- [117] S. Lemaire. Bridging the hybrid high-order and virtual element methods. *IMA J. Numer. Anal.*, 41(1):549–593, 2021.
- [118] J. Lemaitre and J.-L. Chaboche. *Mechanics of Solid Materials*. University Press, Cambridge, 1994.
- [119] K. Lipnikov and G. Manzini. A high-order mimetic method on unstructured polyhedral meshes for the diffusion equation. J. Comput. Phys., 272:360–385, 2014.
- [120] R. Liu, M. F. Wheeler, C. N. Dawson, and R. H. Dean. A fast convergent rate preserving discontinuous Galerkin framework for rate-independent plasticity problems. *Comput. Methods Appl. Mech. Engrg.*, 199(49-52):3213–3226, 2010.
- [121] R. Liu, M. F. Wheeler, and I. Yotov. On the spatial formulation of discontinuous Galerkin methods for finite elastoplasticity. *Comput. Methods Appl. Mech. Engrg.*, 253:219–236, 2013.
- [122] W. McLean. *Strongly elliptic systems and boundary integral equations*. Cambridge University Press, Cambridge, 2000.
- [123] C. Miehe, N. Apel, and M. Lambrecht. Anisotropic additive plasticity in the logarithmic strain space: modular kinematic formulation and implementation based on incremental minimization principles for standard materials. *Comput. Methods Appl. Mech. Engrg.*, 191(47-48):5383–5425, 2002.
- [124] P. Monk and E. Süli. The adaptive computation of far-field patterns by a posteriori error estimation of linear functionals. *SIAM J. Numer. Anal.*, 36(1):251–274, 1999.
- [125] L. Mu, J. Wang, and X. Ye. A weak Galerkin finite element method with polynomial reduction. J. Comput. Appl. Math., 285:45–58, 2015.
- [126] N. C. Nguyen and J. Peraire. Hybridizable discontinuous Galerkin methods for partial differential equations in continuum mechanics. J. Comput. Phys., 231(18):5955–5988, 2012.
- [127] N. C. Nguyen, J. Peraire, and B. Cockburn. High-order implicit hybridizable discontinuous Galerkin methods for acoustics and elastodynamics. J. Comput. Phys., 230(10):3695–3718, 2011.
- [128] J. Nitsche. Über ein Variationsprinzip zur Lösung von Dirichlet-Problemen bei Verwendung von Teilräumen, die keinen Randbedingungen unterworfen sind. Abh. Math. Sem. Univ. Hamburg, 36:9– 15, 1971.
- [129] L. Noels and R. Radovitzky. A general discontinuous Galerkin method for finite hyperelasticity. Formulation and numerical applications. *Internat. J. Numer. Methods Engrg.*, 68(1):64–97, 2006.
- [130] R. W. Ogden. Non-linear elastic deformations. Dover Publications Inc., New York, NY, 1997.
- [131] I. Oikawa. A hybridized discontinuous Galerkin method with reduced stabilization. J. Sci. Comput., 65(1):327–340, 2015.
- [132] L. E. Payne and H. F. Weinberger. An optimal Poincaré inequality for convex domains. Arch. Rational Mech. Anal., 5:286–292, 1960.
- [133] M. A. Sánchez, C. Ciuca, N. C. Nguyen, J. Peraire, and B. Cockburn. Symplectic Hamiltonian HDG methods for wave propagation phenomena. J. Comput. Phys., 350:951–973, 2017.

- [134] J. C. Simo. Algorithms for static and dynamic multiplicative plasticity that preserve the classical return mapping schemes of the infinitesimal theory. *Comput. Methods Appl. Mech. Engrg.*, 99:61–112, 1992.
- [135] J. C. Simo and T. J. R. Hughes. Computational Inelasticity. Springer, Berlin, 1998.
- [136] A. Sommariva and M. Vianello. Product Gauss cubature over polygons based on Green's integration formula. *BIT*, 47(2):441–453, 2007.
- [137] A. Sommariva and M. Vianello. Gauss-Green cubature and moment computation over arbitrary geometries. J. Comput. Appl. Math., 231(2):886–896, 2009.
- [138] S.-C. Soon. Hybridizable Discontinuous Galerkin Method for Solid Mechanics. PhD thesis, University of Minnesota, MN, 2008.
- [139] S.-C. Soon, B. Cockburn, and H. K. Stolarski. A hybridizable discontinuous Galerkin method for linear elasticity. *Internat. J. Numer. Methods Engrg.*, 80(8):1058–1092, 2009.
- [140] M. Stanglmeier, N. C. Nguyen, J. Peraire, and B. Cockburn. An explicit hybridizable discontinuous Galerkin method for the acoustic wave equation. *Comput. Methods Appl. Mech. Engrg.*, 300:748–769, 2016.
- [141] Y. Sudhakar and W. A. Wall. Quadrature schemes for arbitrary convex/concave volumes and integration of weak form in enriched partition of unity methods. *Comput. Methods Appl. Mech. Engrg.*, 258:39–54, 2013.
- [142] A. ten Eyck, F. Celiker, and A. Lew. Adaptive stabilization of discontinuous Galerkin methods for nonlinear elasticity: analytical estimates. *Comput. Methods Appl. Mech. Engrg.*, 197(33-40):2989– 3000, 2008.
- [143] A. ten Eyck, F. Celiker, and A. Lew. Adaptive stabilization of discontinuous Galerkin methods for nonlinear elasticity: motivation, formulation, and numerical examples. *Comput. Methods Appl. Mech. Engrg.*, 197(45-48):3605–3622, 2008.
- [144] A. ten Eyck and A. Lew. Discontinuous Galerkin methods for non-linear elasticity. Internat. J. Numer. Methods Engrg., 67(9):1204–1243, 2006.
- [145] A. Veeser and R. Verfürth. Poincaré constants for finite element stars. IMA J. Numer. Anal., 32(1):30– 47, 2012.
- [146] C. Wang, J. Wang, R. Wang, and R. Zhang. A locking-free weak Galerkin finite element method for elasticity problems in the primal formulation. J. Comput. Appl. Math., 307:346–366, 2016.
- [147] F. Wang and H. Wei. Virtual element method for simplified friction problem. Appl. Math. Letters, 85:125–131, 2018.
- [148] J. Wang and X. Ye. A weak Galerkin finite element method for second-order elliptic problems. J. Comput. Appl. Math., 241:103–115, 2013.
- [149] J. Wang and X. Ye. A weak Galerkin mixed finite element method for second order elliptic problems. *Math. Comp.*, 83(289):2101–2126, 2014.
- [150] P. Wriggers and B. Hudobivnik. A low order virtual element formulation for finite elasto-plastic deformations. *Comput. Methods Appl. Mech. Engrg.*, 327:459–477, 2017.

- [151] P. Wriggers, B. D. Reddy, W. Rust, and B. Hudobivnik. Efficient virtual element formulations for compressible and incompressible finite deformations. *Comput. Mech.*, 60(2):253–268, 2017.
- [152] P. Wriggers, W. T. Rust, and B. D. Reddy. A virtual element method for contact. *Comput. Mech.*, 58(6):1039–1050, 2016.
- [153] S. Wulfinghoff, H. R. Bayat, A. Alipour, and S. Reese. A low-order locking-free hybrid discontinuous Galerkin element formulation for large deformations. *Comput. Methods Appl. Mech. Engrg.*, 323:353– 372, 2017.
- [154] X. Ye and S. Zhang. A stabilizer-free weak Galerkin finite element method on polytopal meshes. J. Comput. Appl. Math., 371:112699, 9, 2020.
- [155] M. Zhao, H. Wu, and C. Xiong. Error analysis of HDG approximations for elliptic variational inequality: obstacle problem. *Numer. Algorithms*, 81(2):445–463, 2019.