

# Dendrochronological Potential and Impact of Climate Factors on Radial Growth of Two Species in the Sahelian Zone: Boscia senegalensis (Pers.) Lam. ex Poir and Sclerocarya birrea (A. Rich) Hoscht (Ferlo Nord/Senegal)

Ramata Talla, Moustapha Bassimbé Sagna, Daouda Ndiaye, Aly Diallo, Jean Luc Peiry, Papa Saliou Sarr, Aliou Guisse

## ▶ To cite this version:

Ramata Talla, Moustapha Bassimbé Sagna, Daouda Ndiaye, Aly Diallo, Jean Luc Peiry, et al.. Dendrochronological Potential and Impact of Climate Factors on Radial Growth of Two Species in the Sahelian Zone: Boscia senegalensis (Pers.) Lam. ex Poir and Sclerocarya birrea (A. Rich) Hoscht (Ferlo Nord/Senegal). American Journal of Plant Sciences, 2021, 12 (4), pp.498 - 517. 10.4236/ajps.2021.124033 . hal-03258877

## HAL Id: hal-03258877 https://hal.science/hal-03258877

Submitted on 12 Jun2021

**HAL** is a multi-disciplinary open access archive for the deposit and dissemination of scientific research documents, whether they are published or not. The documents may come from teaching and research institutions in France or abroad, or from public or private research centers. L'archive ouverte pluridisciplinaire **HAL**, est destinée au dépôt et à la diffusion de documents scientifiques de niveau recherche, publiés ou non, émanant des établissements d'enseignement et de recherche français ou étrangers, des laboratoires publics ou privés.



# Dendrochronological Potential and Impact of Climate Factors on Radial Growth of Two Species in the Sahelian Zone: *Boscia senegalensis* (Pers.) Lam. ex Poir and *Sclerocarya birrea* (A. Rich) Hoscht (Ferlo Nord/Senegal)

# Ramata Talla<sup>1,2,3\*</sup>, Moustapha Bassimbé Sagna<sup>1,2</sup>, Daouda Ndiaye<sup>1,2</sup>, Aly Diallo<sup>2,4</sup>, Jean Luc Peiry<sup>5</sup>, Papa Saliou Sarr<sup>6</sup>, Aliou Guisse<sup>1,2,3</sup>

<sup>1</sup>Department of Plant Biology, Cheikh Anta Diop University, Dakar, Senegal

<sup>2</sup>Observatoire Homme-Milieux International de Tessekere, CNRS/Universite Cheikh Anta Diop, Dakar, Senegal

<sup>3</sup>UMI 3189 "Environnement, Sante, Societes" UGB, UCAD, CNRS, CNRST, USTTB, Dakar, Senegal

<sup>4</sup>Department of Agroforestry, Assane Seck University, Ziguinchor, Senegal

<sup>5</sup>Maison des Sciences de l'Homme 4, University of Clermont Ferrand-Geolab-UMR 6042, Rue Ledru Clermont-Ferrand, France <sup>6</sup>Japan International Research Center for Agricultural Sciences (JIRCAS), Ibaraki, Japan

Email: \*tallaramata1992@gmail.com

How to cite this paper: Talla, R., Sagna, M.B., Ndiaye, D., Diallo, A., Peiry, J.L., Sarr, P.S. and Guisse, A. (2021) Dendrochronological Potential and Impact of Climate Factors on Radial Growth of Two Species in the Sahelian Zone: *Boscia senegalensis* (Pers.) Lam. ex Poir and *Sclerocarya birrea* (A. Rich) Hoscht (Ferlo Nord/Senegal). *American Journal of Plant Sciences*, **12**, 498-517. https://doi.org/10.4236/ajps.2021.124033

**Received:** February 27, 2021 **Accepted:** April 11, 2021 **Published:** April 14, 2021

Copyright © 2021 by author(s) and Scientific Research Publishing Inc. This work is licensed under the Creative Commons Attribution International License (CC BY 4.0).

http://creativecommons.org/licenses/by/4.0/

#### Abstract

The objective of this study is to analyze the dendrochronological potential of two Sahelian species (B. senegalensis and S. birrea) and to evaluate the relationships between their growth rings and the climate. The study was conducted in 2016 in the Ferlo area of Senegal. The biological material consists of wood slices, taken from the trunks of these adult woody species at 0.30 m and 1.30 m from the ground after they have been felled. The technique used to examine the slices consists in identifying their rings, establishing their structures, inter-dating them and studying the relationship between the identified rings and climatic factors. The results showed that the species had thin, clear, highly visible and sharp rings. The limit of growth is marked by a line of parenchyma. Intradatation series carried out on the chronologies made it possible to estimate the ages of the individuals, which vary from 10 to 38 years for B. senegalensis and from 29 to 50 years for S. birrea. Their average growth rates are estimated at 0.906 mm/year and 0.89 mm/year respectively. The chronological sequences are 29 years (1987-2016) for B. senegalensis and 38 years (1964-2012) for S. birrea. The results revealed that there is no significant correlation between the growth chronologies of *B. senegalensis* and the climatic regressors (temperature and precipitation). In contrast, the ringclimate relationship shows that in *S. birrea* winter precipitation positively influences ring growth while temperature has no effect on ring growth in this species. This study provides a better understanding of the response of forest ecosystems to possible climate change, particularly in the current context of sustainable forest management.

#### **Keywords**

Dendrochronology, Cerne, Climate, *Boscia senegalensis, Sclerocarya birrea*, Ferlo

#### **1. Introduction**

Climate change scenarios for Africa include higher temperatures across the continent; likely to increase at a rate of 0.2°C per decade [1]. In the Southern, Central and Northern African eco-zones and especially in the Sahel where this study was conducted, very erratic rainfall is noted associated with sustained declines in productivity [2].

Faced with these environmental challenges, which are largely related to climate change and the recurrent effects of desertification, Africa, and in particular the Sahel, is doomed to face up to them.

In the Ferlo area, several studies have already mentioned the increasing decline in biodiversity and the negative impact of drought on tree growth [3] [4] [5] [6].

Thus, understanding species responses to climate change, particularly the dominant and most vulnerable species in these ecosystems, is of paramount importance for the development of adaptation and mitigation strategies for climate change.

The control of these parameters must imperatively pass through the knowledge of the impact of climatic hazards on the dynamics of biodiversity and especially on tree growth, which can be studied through dendrochronology. From there, this study uses dendrochronology to study the growth in diameter of trees, which allows their history to be read in the rings of their wood where past events are recorded [7]. It is a scientific method increasingly used in forestry research to evaluate the impact of climate on tree growth [8].

Today, environmental impacts are assessed by many scientists using the dendrochronological approach. Tree ring analysis is a "retrospective photograph" of the tree's life [9].

Dendrochronology studies the growth rhythms and reactions of trees to ecological parameters such as rainfall, parasitic or anthropogenic attacks such as bush fires (which cause new and sudden defoliation) [10]. In regions where the climate imposes alternating periods of growth and rest, trees form each year a ring of wood that can be observed on a cross section of a trunk or on a core [7]. Thus, it is important to note that this technique is rarely applied to semi-arid ecosystems [11] because it has long been assumed that tropical trees do not form annual rings of wood [12] [13] [14].

However, studies have used the technique in Africa on tropical trees [15] [16] [17] [18] [19]. In recent years, the literature has grown (e.g. [20] from Mali, [21] from Ghana and [22] from Burkina Faso). Their work has shown that the study of tree rings by the dendrochronological approach in tropical woody species presents great untapped possibilities.

In the Sahel, dendroecological studies are fragmentary and focus on a few rare species and are the work of a few authors [23] [24] [25]. The results of their work reveal variable dendrochronological performances depending on the species. This gives great hope to dendrochronological studies in the Sahelian zone.

This dendrochronological study focuses on the species Sclerocarya birrea. (A. Rich) Hoscht and Boscia senegalensis (Pers.) Lam. ex Poir, two species that have a very wide geographical distribution in the Sahelian zone and play a socioeconomic role for the local population [26] [27] [28] [29]. Our work will thus complement that carried out in the Ferlo zone on the species *Acacia senegal, Acacia radianna* and *Balanites aegytiaca*.

The objective of this study is to analyze the dendrochronological potential of these two species. It is a question of describing the morphological structure of the rings, to determine the age of the individuals, to evaluate their growth dynamics and the relations existing between this growth and the climate.

#### 2. Materials and Methods

#### 2.1. Study Sites

To study the growth dynamics of the two species, two sites are selected. These are the Widou-Tessékéré axis and the Widou Thiengoly Hole Pond axis (**Figure 1**) whose coordinates are respectively between  $15^{\circ}56'56.95''N$  and  $-15^{\circ}13'27.79''W$  and between  $15^{\circ}55'50.8''N$  and  $-15^{\circ}14'55.75''W$ .

The climate of the region, of semi-arid tropical type is characterized by an alternation of a long dry season from October to June and a short rainy season between July and September. Average annual rainfall in recent decades rarely reaches 300 mm [30] and is unevenly distributed in time and space. The months of August and September, which record the maximum rainfall (about 150 mm), are considered the heart of the rainy season. Temperatures vary throughout the year with minima of 15°C and maxima of 46°C - 48°C [31] (Figure 2).

The bibliographical analysis allowed us to develop a research protocol for the different data collection methods and processing tools.

Before felling, the geographical coordinates of each stand were taken and the following dendrometric parameters were measured [32] (**Figure 2**).

- These are:
- The total height (H) in meters (m);
- The diameter (D) at 1.30 m and 0.3 m from the ground;
- The diameter of the crown (Hp) in m.

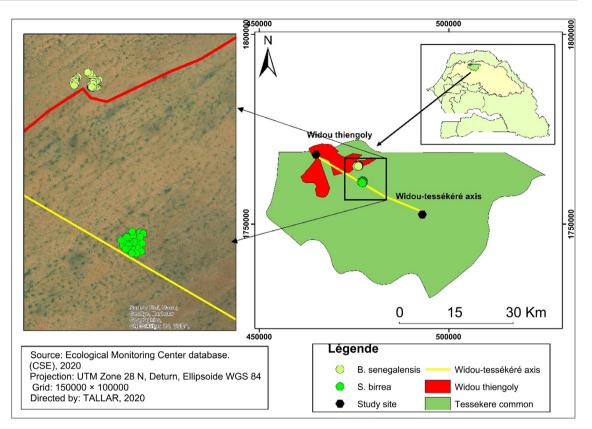
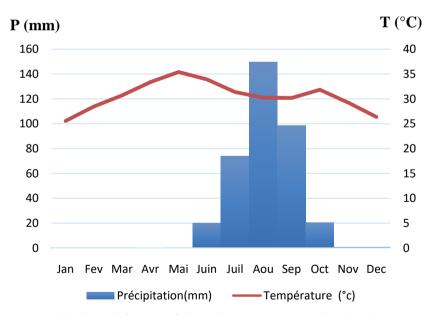


Figure 1. Representation of study sites.



**Figure 2.** Ombrothermal diagram of the study site, precipitation (mm) and temperature (°C) data (1960-2016) were obtained from the Dahra research station, which is the nearest station.

#### 2.2. Sampling

Fifty-two (52) adult individuals of *B. senegalensis* and 20 individuals of *S. birrea* were sampled, the latter being chosen at random and this choice was motivated

by their health conditions. The number of individuals sampled per species is justified by the abundance of the latter in this area. The sample size of *S. birrea* is limited by the fact that the population of the species is threatened in this region [30].

*Boscia senegalensis*, being a multi-stemmed shrub, we selected the central stem and the four other stems from different positions according to the four cardinal points (East, West, North and South) for sampling discs.

Using a motorized chainsaw, samples of wood discs about 2 cm thick were taken towards the base of the trunk at heights between 30 and 40 cm for *B. senegalensis* since it is a shrub species. For *S. birrea*, the slices were taken at a height of 1.30 m from the ground (**Figure 3**).

The use of the cross-sectional area of the washers makes it easier to read the rings and makes dating measurements more reliable and accurate [33]. In addition, it offers dendrochronologists the possibility to follow the path of the rings over the entire surface, contrary to the use of cores.

#### 2.3. Preparation of the Washers

In the laboratory, the extracted washers were dried in an oven at 30°C model UN75. The washers with fewer growth defects were then sorted according to [34]. These were anomalies such as insect attacks, fragmentation or wood malformations.

These selected samples were sanded using a 350W DIAM electric orbital sander. 150MM equipped with increasingly fine-grained sandpaper (60 and 80; 120; 240; 320; and 600) in order to improve the legibility of the rings according to conventional techniques [35]. The result is a very smooth surface that is satisfactory for macroscopic reading of the rings [36] (**Figure 4**).


#### 2.4. Measuring and Counting Rings

The technique of identification, measurement and counting of rings is the one used by [37]. On each selected washer, two or three scoring radii were traced from the pith to the bark and along each radius a numbering on the millimetre scale was performed (Figure 5(A)). The pointing radii of the washers were



Figure 3. Rondelle de Sclerocarya birrea (A) et Boscia senegalensis (B).





**Figure 4.** Picking and preparation of washers. (A) Washer pickup with a motorized chainsaw; (B) Example of washer removed; (C) Washer preparation with an orbital sander; (D) Washer after preparation.

photographed and high-resolution images were obtained with the Leica<sup>®</sup> M80 binocular magnifier (Figure 5(B)).

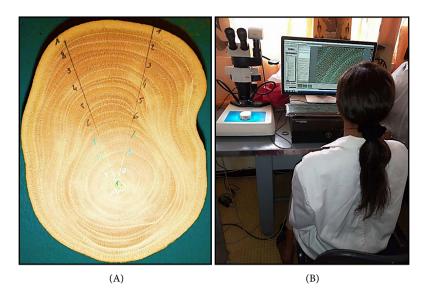
The images obtained are gathered with Adobe Photoshop Elements 8 (Windows-Version 8) software, which allowed us to obtain measurement transects for each radius. These have been processed with CDendro Coorecorder software (version 9.3.1) which allows us to identify and measure the width of the rings.

#### 2.5. Dating of Rings

Knowing the date of formation of the last ring under the bark, assigning an age to each ring in the direction of the marrow seems possible.

The dating of the rings is therefore carried out with the CDendro software, which makes it possible to identify the morpho-anatomical structure of the rings and to count them. The CooRecorder software brings out the graphs, the results of dating (intra and interindividual) and the correlation coefficients considered satisfactory at R = 0.32 in dry tropical areas [38]. After identification and marking of the rings, we assigned each ring its year of training.

This allowed us to determine an elementary series for each radius. The elementary series for each tree (R1 and R2) were correlated to obtain a chronology specific to each tree or individual chronology: this is the intradatation.



**Figure 5.** A washer with two pointing radii (A), and observation of rings using a binocular magnifying glass (B).

Following intradating, an interdating of the different trees was performed.

It consists in crossing all the individual chronologies to build the reference chronology. During the construction of the reference chronology, individuals that were badly interdated or not significantly correlated were excluded from the analysis (following several attempts at dating and correlation).

The quality of interdatation was evaluated using the cross-correlation algorithm developed by [39]. The application of this technique finally made it possible to retain the best washers in the sample. Thus on the whole sample: 17 individuals were retained on *B. senegalensis* whose elementary series are perfectly dated covering the period from 1987 to 2016, *i.e.* 27 years; and 15 individuals on *S. birrea* with an average chronology of 48 years from 1962-2012.

#### 2.6. Climatic Data

Daily climate data for the period 1930 to 2016 from the Linguère weather station located 100 km away were collected from the National Meteorological Agency of Senegal (ANMS). Rainfall and average monthly temperatures were obtained from daily data which were monthlyized and rainfall which was accumulated over several months of the rainy season.

#### 2.7. Treatment of Dendrochronological Series

The treatment of dendrochronological series is inspired by the method developed by [8]. All the information provided by the time series used for the two species is first of all briefly summarized by a few simple statistical parameters (mean annual increase, mean sensitivity, the interdatation coefficient and the autocorrelation coefficient of order 1), the detailed definition of which can be found in the work of [34].

The Method of [40] was used for the detection of characteristic years, it is

based on the presence of sufficiently strong variations in growth from one year to the next observed on a sufficiently high number of trees.

For each tree in each plot, the relative deviation *ER* of the ring width *LC* between the years k and k - 1 is calculated according to the formula:

$$ERk = \frac{LCk - LCk - 1}{LCk}$$

The year k is considered characteristic at the plot level when at least % of the trees show (1) a relative deviation of the same sign (positive in years of strong growth, negative otherwise), and (2) an absolute value of relative deviation above a certain threshold called the mean relative deviation (*ERM*).

When the relative deviations are positive, the Positive Pointer Year (PPY) is considered positive; conversely, the Negative Pointer Year (NPY) is considered negative.

The parameters to be filled in are:

- Minimum threshold ERM (positive integer value): average relative deviation value.
- Minimum % of trees (integer value between 1 and 100): minimum percentage of trees that should have a significant relative deviation of the same sign.

In order to see the relationship between climate rings and climate rings, it is necessary to go through standardization, which is a key step in the treatment of dendrochronological series [41] [42]. It consists in standardizing the width of the individual growth rings of the dendrochronology program library in the statistical software R dplR [43]. The trend is the estimation and suppression of the biological growth of the tree. The normalization is done by dividing each series by an estimate to produce dimensionless growth series, without the autocorrelation caused by internal biological growth trends.

The climate relationship analysis consisted of a series of Pearsonian correlations between master growth chronologies (standardized curve) and precipitation (monthly, seasonal) and temperature for a common 54-year period (1962-2016).

All statistical analyses were performed using the R software (R version 3.6.0 and Tinn-R using the extensions (or packages) dedicated to dendrochronology [43] [44] [45] [46] as well as the scripts developed under the DENDRO 5.1 application [8].

#### 3. Results

#### 3.1. Dendrometric Characteristics of the Sample

The results of the stand structure of the *Sclerocarya birrea* and *Boscia senegalensis* individuals sampled are presented in **Table 1**.

Analysis of **Table 1** shows that the inventoried populations of *Sclerocarya birrea* and *Boscia senegalensis* are morphologically different. They have respectively an average height of 7.36 and 2.07 m, an average diameter at 0.30 m of 23.75 and 7.47 cm, a diameter at 1.30 m of 20.75 and 3.48 cm and an average crown diameter of 6.9 and 2.87 m.

Indeed, the standard deviation noted in *B. senegalensis* is much greater at the diameter at 0.30 m from the ground. And a much greater variability is noted with the diameter at 1.30 m in *S. birrea*.

Thus, the high standard deviations show that there is a large difference between sampled individuals reflecting a high intra-site variability.

#### 3.2. Morphological Structure of Growth Rings


The study reveals that *Boscia senegalensis* has thin, clear, sharp rings (**Figure 6(A)**). These rings are limited by narrow bands of parenchyma associated with vessels, woody rays, and fibrous tissue. These large or small vessels may be solitary, in pairs or in radial rows.

*Sclerocarya birrea*, on the other hand, forms very distinct ring boundaries characterized by a marginal band of parenchyma, which surrounds the entire stem disc. These rings are visible to the naked eye and are quite limited (**Figure 6(B)**).

Table 2 shows the characteristic criteria for tree rings.

Table 1. The results of the statistic.

	Diameter at 0.30 (cm)	Diameter at 1.30 (cm)	Height (m)	Diameter of the Crown (m)
Boscia senegalensis	$5.76 \pm 1.26$	$2.87 \pm 1.18$	$2.03\pm0.47$	$2.79\pm0.8$
Sclerocarya birrea	$24.83\pm 6.35$	$21.54 \pm 7.33$	$7.22 \pm 1.15$	6.79 ± 2.01



**Figure 6.** Morpho-anatomical structure of the rings of *Boscia senegalensis* (a) and *Sclerocarya birrea* (b), the arrows indicate the limits of the rings.

HT 11	~	0	1		•. •	C	•	1	
Tabla	· )	Some	charac	torictic	criteria	tor	rina	anals	7010
I ADIC	4.	Some	Charac	ici istic	CINCIIA	IUI	THIE	anaiv	013.

	Dark colored final wood		'	Dark circles null or partially null		Presence of double rings		
Sclerocarya birrea	++	+-	++	0	-	0		
Boscia senegalensis		+-	++	+-	0	+-		

++: Always present; + -: more or less present or distinct; 0: rare; -: Absent.

In *Sclerocarya birrea*, the end wood is dark in color and sometimes the terminal line can be continuous. Null rings and double rings have not been noted in this species, and false rings are rarely present.

However, in *Boscia senegalensis* we found few, partially indistinct and locally missing false rings near the bark in most samples. The final wood is not dark in color, double rings were noted as well as null rings.

For example, on some pucks in *B. senegalensis*, the observable rings show a real possibility of reading over the entire length of the sample and in others, there is a huge difficulty in reading the rings. The pucks sampled show, in general, a very eccentric heart, resulting from unbalanced growth around the trunk, and a large number of "growth abnormalities" such as double and discontinuous rings, scars left by human actions and animal attacks (**Figure 7**).

#### 3.3. Dendrochronological Characteristics

All the information provided by the time series used for the two species is first summarized by a few simple statistical parameters (mean annual increase, mean sensitivity, the interdatation coefficient and the first-order autocorrelation coefficient), the detailed definition of which can be found in the work of [34]. The dendrochronological characteristics of the populations of *B. senegalensis* and *S. birrea* are summarized in **Table 3**.



Figure 7. Some examples of Boscia senegalensis washers.

**Table 3.** Dendrochronological characteristics of *Boscia senegalensis* and *Sclerocarya bir-<i>rea* species at Widou Thiengoly (Ferlo/Senegal).

	Boscia senegalensis	Sclerocarya birrea			
Total chronology	1987-2016	1964-2012			
Average annual radial increase (mm)	0.906	0.981			
Intra-dating coefficient	0.80	0.90			
Inter-dating coefficient	0.80	0.70			
Autocorrelation coefficient mean	0.08	0.09			

The results obtained show that the radial growth of *B. senegalensis* and *S. birrea* species is slow, with an average increase of 0.906 mm/year and 0.981 mm/year respectively.

The intra- and inter-datation coefficients reflect a good homogeneity of the interannual variations in the radial growth of the individuals of the two species. These coefficients are, in fact, all the higher as the trees in the stand show well marked synchronous interannual variations. As for the autocorrelation coefficient of order 1, it reaches a rather low average value of 0.08 for *B. senegalensis* and 0.09 for *S. birrea*.

#### 3.4. Dating of Rings and Determination of the Age of Individuals

The correlation between the radii of the same puck gave the age of the individuals (Table 4).

The intra dation results obtained showed very good correlations between the radii of the same puck with coefficients generally higher than 0.70 for both species. Individuals sampled from B. senegalensis at Widou had ages ranging from 10 to 38 years, with a mean age of 20 years. For *S. birrea* species the age varies from 29 to 50 years with an average of 38 years.

# 3.5. The Creation of the Average Reference Chronologies of the Area for the Two Species

The "master chronologies" or average reference chronologies (**Figure 8**) represent the variation in the width of the rings as a function of the years. These are 29 years (1987 to 2016) for *B. senegalensis* and 48 years (1964-2012) for *S. birrea.* 

#### Table 4. Intradatation coefficient and age of trees.

				Coefficient				Age (years)						
	Site			de corrélation			Minimum		n	Average		Maximum		
Sclerocarya birrea	Widou Tés	80			29			38			50			
Boscia senegalensis	Wi	dou		72			10			20			38	
2 1.5 0 7 66 7 7 7 7 7 7 7 7 7 7 7 7 7 7 7 7	SS 1.5 1.5 1.5 0 1.5 0								2000 Soscia	2003	2006	2009	2012	2015

Figure 8. Standardized reference chronologies.

They are established from the different centred averages of the ring thickness (mm) observed on the rings of the trees and shrubs selected.

Following the different ways of standardizing the final chronology, three growth index chronologies were created. Despite a similarity between the ring width index series, we will retain the double standardization which has more refined results.

#### 3.6. The Characteristic Years

Over the period 1987-2016 (*i.e.* 29 years), *B. senegalensis* has 16 characteristic years, defined from the characteristic maxima and minima, *i.e.* a frequency of about 55%. They are divided into 8 years of low growth (narrow rings) and 8 years of high growth (wide rings).

For *S. birrea*, 35 characteristic years were identified over the period 1964-2012. These represent a rate of 72% over the entire chronology obtained.

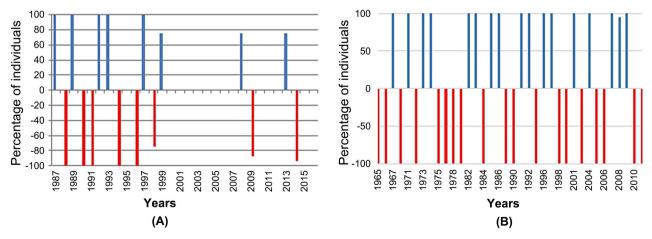
The most pronounced positive characteristic years correspond to a very wide ring in 100% of cases and the most pronounced negative characteristic years correspond to a very narrow ring in 100% of cases.

Overall, the positive characteristic years are equal to the negative characteristic years for both species (**Figure 9**).

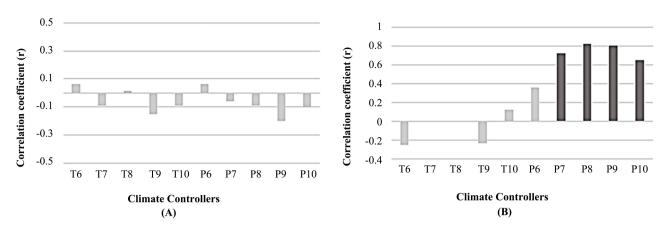
#### 3.7. Relationship Climate rings: Correlation Function

The analysis of the relationship between annual growth indices and climate regressors (temperature and precipitation from July to October of year n - 1) over the period 1960 to 2016 generated **Figure 10**. This figure shows the values of Pearson coefficients (*r*) between the growths of the two species and the climatic variables.

The months are indicated by numbers (1 for January to 12 for December, etc.). Hence, T6 and P6 are the temperature and precipitation on June, respectively. Dark bars indicate significant coefficients at the threshold chosen by the user (here, 95%). Grey bars represent the non-significant correlations.



**Figure 9.** Characteristic years from 1964 to 2016 according to Merian's Pointer Year method (2010) for (A) *B. Senegalensis*, and (B) *S. Birrea* (positive characteristic years are in blue and negative characteristic years in red).



**Figure 10.** Bootstrap correlation coefficient between the growth chronologies of *B. senegalensis* (A) and *S. Birrea* (B) and climate. T: temperature, P: precipitation.

The results revealed that there is no significant correlation between growth chronologies of *B. senegalensis* species and climatic regressors (temperature and precipitation).

For *S. birrea*, response functions showed that the species responds positively to rainfall in August, September and October of year n - 1 with good correlation coefficients ranging from 0.6 to 0.8. However, temperature has no influence on the growth of *S. birrea*.

#### 4. Discussion

The choice of the study site plays an extremely important role in dendrochronological studies because, on a given site and for a given species, it is the environmental conditions that modulate the local climate. Most often, we are interested in sensitive sites [8] [47], with respect to factors that mark or limit tree growth. Such sites are suitable for dendrochronological studies.

On this basis, the two sites Widou Thiengoly and Widou Téssékéré axis were selected for this dendrochronological and dendroclimatological study on the two species.

Anatomical observation of the cross section of the wood of *B. senegalensis* species showed that the rings were visible and characterized by lines of parenchyma. Vessel density is moderate and growth following the boundaries of the rings appears free of vessels. This structure observed on *B. senegalensis* appears as described by [48].

The structure of the species *Sclerocarya birrea* characterized by distinct rings with marginal bands of parenchyma is also revealed in the work of [49]. These authors explain the structure observed through the phenology of the species. According to them, the formation of annual growth limits is triggered by the end of leafing which occurs after 8 months.

The present study has made it possible to specify the age range of the populations studied. Individuals of *Boscia senegalensis* at Widou have ages ranging from 10 to 38 years while the age of *Sclerocarya birrea* varies from 29 to 50 with coefficients generally higher than 0.70 for both species. According to the study by [38], intradating is a guarantee of good tree age determination when the correlation coefficient (CorrC) is in the range (0.32 - 0.83) for series of comparable length. This allows us to state that our dating results are satisfactory.

However, one of the major difficulties in our study lies in the interdatation of shrubs. And this difficulty could generally be due to the physiological behavior of each shrub, the irregularities of the observed trunks resulting from the washers with growth anomalies and very off-centered cores. Also, it is noted that the species undergoes a strong anthropic action (fodder, food, medicine, etc.). Whose impact (pruning, bark wounds...) causes some individuals to present discontinuous, incomplete and sometimes blurred rings that alter the quality of the inter-dating.

Our hypotheses agree with those of [9] [17] [50] which state that the genetic processes and adaptation mechanisms developed by certain individuals can also affect the quality of interdatation.

According to [51], other factors such as weather, phenology or the position of the sampled trees in the field (slope, slope, shallows) can have a significant influence on the formation of rings, making the development of a chronology a difficult task.

Despite these major difficulties, average reference chronologies have been elaborated thanks to the satisfactory results of inter-tree correlation. The success of crosses between individuals of the same species proves that a similar variation in their growth pattern is not a coincidence [16], and that an external factor influences in the same way the growth of trees corresponding to periodic wood formation [17] [52].

The results of the ring/climate analysis showed in *Boscia senegalensis* an absence of correlation between ring growth and climatic factors (temperature and precipitation from July to October of year n - 1). This means that the growth rates of this species are not controlled by the climatic parameters taken into account in this study. Thus similar results were supported by [53] and [50] on other Sahelian species. Their analyses showed the absence of correlation between annual or monthly rainfall and ring growth.

However, the results of the correlation function revealed that the growth of *Sclerocarya birrea* trees is influenced by seasonal rainfall levels, as has been observed in many studies in tropical regions and elsewhere [17] [54]-[61].

These results could mainly be explained by the high sensitivity of tree ring growth to water inputs at the beginning of the rainy season. Indeed, it has been reported in some studies [17] [55] that the growth rate is stronger at the beginning of the rainy season and decreases later in the season.

However, the difference observed between *Boscia senegalensis* and *Sclero-carya birrea* in terms of response to rainfall fluctuations is not surprising, and could be justified by the physiological, functional traits or abiotic requirements specific to each species.

Functional differences between the species could influence the growth res-

ponses of both species to climate.

The case of *B. senegalensis*, which has a strong adaptive capacity in arid zones [62]. These authors justify its presence in various bioclimatic regions by the presence of various anatomical devices allowing it to store the water it uses in the dry season. [40] mentions that *B. senegalensis* has a strong resistance to drought. This would be linked to its high sclerophyll content [63].

Moreover, some studies [57] [61] have shown that two or more species evolving under the same environmental conditions may have the same sensitivity to rainfall but at different seasons.

However, a different trend was observed on the correlation of ring growth and temperature with no significant correlation between the growth of the two species and temperature. These results reveal that summer temperature variability in years n - 1 is not favourable for radial growth of the species. Our results corroborate the conclusions of [49] in Ethiopia It remains understood that drought [64], is not the only characteristic factor in the Sahel. Temperature, latitude and the environment in which the tree is located are all factors that influence annual growth [65].

According to [10], tree growth in tropical environments is strongly associated with many exogenous and edaphic factors such as bush fires, the extent of drought, competition between species, soil type, etc. [60].

However, this study could be deepened by using other methods such as the extraction of climate signals. Probably, the data could be useful for assessing climate-induced growth trends. Stable isotopes as surrogates could have given better relationships between climate and growth, relative humidity, or verified whether certain climate indices have an influence on their growth ring data by using analytical data.

Thus, to better understand and benefit from the relationships between climatic factors, much more in-depth studies must be carried out taking into account the sampling, study sites, pedology and especially the microclimatic variability of the Sahelian dry zones.

#### **5.** Conclusions

The study of radial growth and the relationship between the latter and the climate of the two species *Boscia senegalensis* (Pers.) Lam. ex Poir and *Sclerocarya birrea*. (A. Rich) Hoscht au Ferlo using the dendroecological approach showed the potential of these species to form annual rings under Sahelian arid conditions.

The distinction of characteristic years allowed highlighting the role of climatic regressors (precipitation and temperature) in the radial growth of the species.

Thus, in *Sclerocarya birrea*, the driest years are generally the most unfavourable for growth. On the other hand, wet years correspond to strong growth. The study of the interannual variability of growth, measured by the Persian correlation coefficient, proved to be very informative.

In *Boscia senegalensis*, the results of our analyses showed a lack of correlation between rainfall and ring growth rates.

On the other hand, temperature has no effect on the growth of rings in either species. This study complements the dendrochronological database conducted in this area.

In the current context of environmental instability, it is desirable to increase this type of study and to use the results in the perspectives of growth modeling as well as in the prediction of scenarios of climate effects on ecosystem health.

In particular, our study suggests that, in the future, phenological and seasonal growth monitoring should be conducted to better understand and explain the influence of monthly precipitation.

### Acknowledgements

We would like to thank the UMI 3189 "Environment, Health, Societies" (UCAD, CNRS, CNRST, USTTB, UGB), and the Labex DRIIHM, programme "Investments for the future" ANR-11-LABX-0010, for funding our work.

### **Conflicts of Interest**

The authors declare no conflicts of interest regarding the publication of this paper.

### References

- Elagib, N.A. and Mansell, M.G. (2000) Recent Trends and Anomalies in Mean Seasonal and Annual Temperature over Sudan. *Journal of Arid Environments*, 45, 263-288. <u>https://doi.org/10.1006/jare.2000.0639</u>
- [2] Stige, L.C., Stave, J., Chan, K.S., Ciannelli, L., Pettorelli, N., Glantz, M., Stenseth, N., et al. (2006) The Effect of Climate Variation on Agro-Pastoral Production in Africa. Proceedings of the National Academy of Sciences, 103, 3049-3053. https://doi.org/10.1073/pnas.0600057103
- [3] Dendoncker, M., Ngom, D. and Vincke, C. (2015) Tree Dynamics (1955-2012) and Their Uses in Senegal's Ferlo Region: Insights from a Historical Vegetation Database, Local Knowledge and Field Inventories. *Bois & Forets Des Tropiques*, 326, 25-41. <u>https://doi.org/10.19182/bft2015.326.a31281</u>
- [4] Ndong, A.T., Ndiaye, O., Sagna, M.B., Diallo, A., Galop, D. and Guisse, A. (2015) Caractérisation de la végétation ligneuse sahélienne du Sénégal: Cas du Ferlo. *International Journal of Biological and Chemical Sciences*, 9, 2582-2594. <u>https://doi.org/10.4314/ijbcs.v9i6.6</u>
- [5] Sylla, D., Ba, T. and Guisse, A. (2019) Cartographie des changements de la couverture végétale dans les aires protégées du Ferlo (Nord Sénégal): Cas de la réserve de biosphère. *Physio-Géo. Géographie physique et environnement*, **13**, 115-132. https://doi.org/10.4000/physio-geo.8178
- [6] Talla, R., Sagna, M.B., Diallo, M.D., Diallo, A., Faye, N., Sarr, O., Guisse, A., et al. (2020) Population Structure and Toposequence Distribution of *Boscia senegalensis* (Pers.) Lam. ex Poir and *Sclerocarya birrea* (A. Rich) Hoscht in the Ferlo (Senegal). *Journal of Plant Sciences*, 8, 167-176.
- [7] Latte, N., Debruxelles, J., Sohier, C., Degré, A. and Claessens, H. (2012) La den-

droécologie: Un outil pour affiner nos connaissances sur l'autécologie des essences forestières forêt wallonne No. 116.

- [8] Merian, P. (2012) Variations spatio-temporelles de la réponse au climat des essences forestières tempérées: Quantification du phénomène par approche dendroécologique et influence de la stratégie d'échantillonnage. Thèse de Doctorat, AgroParis-Tech., Nancy, 789-798.
- Détienne, P. (1989) Appearance and Periodicity of Growth Rings in Some Tropical Woods. *IAWA Bulletin*, 10, 123-132. <u>https://doi.org/10.1163/22941932-90000480</u>
- [10] Conde, S. (2018) Structure et fonctionnement des ripisylves de la rivière Milo (affluent du haut Niger) en Guinée. Doctoral Dissertation, Université de Toulouse, Université Toulouse III-Paul Sabatier, 32-55.
- [11] Daux, V. (2013) Reconstruction du climat à partir de la composition isotopique de l'oxygène et du carbone des cernes d'arbres. *Météorologie*, **80**, 14-22. <u>https://doi.org/10.4267/2042/48791</u>
- [12] Lang, G.E. and Chevalier, D.H. (1983) La croissance des arbres, la mortalité, la formation recrutement, et l'écart de la canopée au cours d'une période de 10 ans dans une forêt tropicale humide. *Ecologie*, 64, 1075-1080.
- [13] Lieberman, M., Lieberman, R., Peralta, R. and Harstshorn, G. (1985) Les tableaux de mortalité et représentent les taux de roulement dans une forêt tropicale humide au Costa Rica. *Journal of Ecology*, **73**, 915-924. <u>https://doi.org/10.2307/2260157</u>
- [14] Whitmore, T. (1998) Une introduction aux forêts tropicales. Oxford University Press, Oxford, 411-422.
- [15] Gourlay, I.D. (1995) The Definition of Seasonal Growth Zones in Some African Acacia Species—A Review. *IAWA Journal*, 16, 353-359. https://doi.org/10.1163/22941932-90001425
- [16] Stahle, D.W., Mushove, P.T., Cleaveland, M.K., Roig, F. and Haynes, G.A. (1999) Management Implications of Annualgrowth Rings in *Pterocarpus angolensis* from Zimbabwe. *Forest Ecology and Management*, **124**, 217-229.
- [17] Worbes, M. (1995) How to Measure Growth Dynamics in Tropical Trees a Review. *IAWA Journal*, 16, 337-351. <u>https://doi.org/10.1163/22941932-90001424</u>
- [18] Fichtler, E., Trouet, V., Beeckman, H., Coppin, P. and Worbes, M. (2004) Climatic Signals in Tree Rings of *Burkea africana* and *Pterocarpus angolensis* from Semiarid Forests in Namibia. *Trees*, 18, 442-451. <u>https://doi.org/10.1007/s00468-004-0324-0</u>
- [19] Schongart, J., Bettina, O., Hennernberg, K.J., Porembski, S. and Worbes, M. (2006) Climate Growth Relationship of Tropical Tree Species in West Africa and Their Potential for Climate Reconstruction. *Global Change Biology*, **12**, 1139-1150. https://doi.org/10.1111/j.1365-2486.2006.01154.x
- [20] Sanogo, K., Binam, J., Bayala, J., Villamor, G.B., Kalinganire, A. and Dodiomon, S. (2017) Farmers' Perceptions of Climate Change Impacts on Ecosystem Services Delivery of Parklands in Southern Mali. *Agroforestry Systems*, **91**, 345-361. https://doi.org/10.1007/s10457-016-9933-z
- [21] Boakye, E.A., Gebrekirstos, A., N'da Hyppolite, D., Barnes, V.R., Kouamé, F.N., Kone, D. and Bräuning, A. (2016) Influence of Climatic Factors on Tree Growth in Riparian Forests in the Humid and Dry Savannas of the Volta Basin, Ghana. *Trees*, 30, 1695-1709. <u>https://doi.org/10.1007/s00468-016-1401-x</u>
- [22] Balima, L.H., Gebrekirstos, A., Kouamé, F.N.G., Nacoulma, B.M.I., Thiombiano, A. and Bräuning, A. (2020) Life-Span Growth Dynamics and Xylem Anatomical Patterns of Diffuse-Porous *Afzelia africana* Sm.(Fabaceae) in Different Ecological Zones

in Burkina Faso. *Dendrochronologia*, **64**, Article ID: 125752. <u>https://doi.org/10.1016/j.dendro.2020.125752</u>

- [23] Tarhule, A. and Hughes, M. (2002) Tree-Ring Research in Semi-Arid West Africa: Need And Potential. *Tree-Ring Research*, 58, 31-46.
- [24] Mbow, C., Chhin, S., Sambou, B. and Skole, D. (2013) Potential of Dendrochronology to Assess Annual Rates of Biomass Productivity in Savanna Trees of West Africa. *Dendrochronologia*, **31**, 41-51. <u>https://doi.org/10.1016/j.dendro.2012.06.001</u>
- [25] Ndiaye, D., Sagn, M.B., Diallo, A., Diat, S., Peiry, J.L. and Guissé, A. (2020) Analyse de la Structure Morphologique des Cernes de Croissance et Détermination Des Âges de Deux Espèces Sahéliennes: *Acacia tortilis* (Forsk.) *Hayne ssp. raddiana* (Savi) Brenan, *Acacia senegal* (L.). Willd. *European Scientific Journal*, **16**, 177-180. https://doi.org/10.19044/esj.2020.v16n6p168
- [26] Poupon, H. and Bule, J.C. (1974) Recherches écologiques sur une savane sahélienne du Ferlo septentrional, Sénégal. Influence de la sécheresse de l'année 7372-1973 sur la strate ligneuse. *Revue d Ecologie (Terre et Vie)*, 28, 49-75.
- [27] Akpo, L.E. and Grouzis, M. (1996) Influence du couvert ligneux sur la régénération de quelques espèces ligneuses sahéliennes (Nord Sénégal, Afrique Occidentale). Webbia, 50, 247-263. <u>https://doi.org/10.1080/00837792.1996.10670605</u>
- [28] Doumma, A. and Alzouma, I. (2006) Influence de *Boscia senegalensis* (Pers) Lam. Ex Poir. (Capparaceae) sur les capacités de dispersion de Dinarmus basalis Rond. (Hymenoptera-Pteromalidae) dans les systèmes de stockage traditionnels de niébé. *Tropicultura*, 24, 208-212.
- [29] Lucop (2008) Les activités de gestion et mise en valeur des ressources naturelles dans la région de Tillabéri; Programme Nigéro-Allemand de Lutte contre la Pauvreté Tillabéri et Tahoua-Nord.
- [30] Ndiaye, O. (2013) Caractéristiques des sols, de la flore et de la végétation du Ferlo, Sénégal. Thèse de doctorat en Ecologie et Agroforesterie, EDSEV, UCAD-FST, 117 p.
- [31] Diallo, A. (2011) Caractérisation de la végétation et des sols dans les plantations d'Acacia senegal (L.) Willd dans la zone de Dahra-sud Ferlo sableux. Thèse de doctorat, UCAD-FST, Département Biologie Végétale, 127 p. https://doi.org/10.4314/ijbcs.v5i3.72273
- [32] Talla, R., Sagna, M., Diallo, M.D., Diallo, A., Ndiaye, D., Sarr, O. and Guisse, A. (2020) Development of Allometric Models for Estimating the Biomass of *Sclero-carya birrea* (A. Rich) Hoscht and *Boscia senegalensis* (Pers.) Lam. ex Poir. *Open Journal of Ecology*, **10**, 571-584. <u>https://doi.org/10.4236/oje.2020.108035</u>
- [33] Harnist, S. (2014) Dendrochronologie du pin sylvestre de Mazovie, Pologne: Influence de l'antécédent cultural sur la macrostructure du bois et la réponse au climat, université Pologne.
- [34] Kaennel, M. and Schweingruber, F.H. (1995) Multilingual Glossary of Dendrochronology. Paul Haupt Publishers, Berne, 467.
- [35] Tessier, L. (1984) Dendroclimatologie et écologie de Pinus silvestris L. et *Quercus pubescens* Willd. dans le sud-est de la France. Doctoral Dissertation, Université de droit, d'économie et des sciences d'Aix-Marseille.
- [36] Burnel, L. and Pélissier, C. (2009) Méthode de préparation d'échantillons de bois feuillus pour utilisation en dendrochronologie. *Cahiers Techniques de l'Inra*, 66, 5-12.
- [37] Larsson, L. (2013) CooRecorder and Cdendro Programs of the Coorecorder/Cdendropackage Version 7.6. <u>http://www.cybis.se/forfun/dendro</u>

- [38] Munaut, A.V. (1966) Recherches dendrochronologiques sur Pinus sylvestris. II. Premiere application des Méthodes dendrochronologiques l'étude de Pinus sylvestris sub-fossiles (Terneuzen, Pays-Bas). Agricultura, 14, 361-388.
- [39] Baillie, M.G.L. and Pilcher, J.R. (1973) A Simple Cross-Dating Program for Tree-Ring Research. *Tree-Ring Bulletin*, 33, 7-14.
- [40] Becker, B. (1983) The Contribution of Wild Plants to Human Nutrition in the Ferlo (Northern Sénégal). *Agroforestry Systems*, 1, 257-267. <u>https://doi.org/10.1007/BF00130611</u>
- [41] Fritts, H.C. (1976) Tree Rings and Climate. Academic Press, London, New York, San Francisco, 567 p.
- [42] Cook, E.R. (1985) A Time Series Analysis Approach to Tree Ring Standardization. Dissertation, Department of Geosciences, University of Arizona, Tucson, 171.
- [43] Bunn, A.G. (2010) Statistical and Visual Crossdating in R Using the dplR Library. Dendrochronologia, 28, 251-258. <u>https://doi.org/10.1016/j.dendro.2009.12.001</u>
- [44] Bunn, A.G. (2008) A Dendrochronology Program Library in R(dplR). Dendrochronologia, 26, 115-124. <u>https://doi.org/10.1016/j.dendro.2008.01.002</u>
- [45] Campelo, F., García-González, I. and Nabais, C. (2012) DetrendeR-A Graphical User Interface to Process and Visualize Tree-Ring Data Using R. *Dendrochronologia*, 30, 57-60. <u>https://doi.org/10.1016/j.dendro.2011.01.010</u>
- [46] Zang, C. and Biondi, F. (2015) Treeclim: An R Package for the Numerical Calibration of Proxyclimate Relationships. *Ecography (Cop.)*, 38, 431-436. <u>https://doi.org/10.1111/ecog.01335</u>
- [47] Lambs, L. and Labiod, M. (2009) Climate Change and Water Availability in North-West Algeria: Investigation by Stable Water Isotopes and Dendrochronology. *Water International*, 34, 280-286. <u>https://doi.org/10.1080/02508060902846846</u>
- [48] Hughes, M.K. (2002) Dendrochronology in Climatology—The State of the Art. Dendrochronologia, 20, 95-116. <u>https://doi.org/10.1078/1125-7865-00011</u>
- [49] Gebrekirstos, A., Mitlöhner, R., Teketay, D. and Worbes, M. (2008) Climate-Growth Relationships of the Dominant Tree Species from Semi-Arid Savanna Woodland in Ethiopia. *Trees*, 22, 631. <u>https://doi.org/10.1007/s00468-008-0221-z</u>
- [50] Mariaux, A. (1975) Essai de dendroclimatologie en climat sahélien sur Acacia raddiana. Bois & Forets des Tropiques, 163, 27-35.
- [51] Eshete, G. and Ståhl, G. (1999) Tree Rings as Indicators of Growth Periodicity of Acacias in the Rift Valley of Ethiopia. *Forest Ecology and Management*, **116**, 107-117. <u>https://doi.org/10.1016/S0378-1127(98)00442-3</u>
- [52] Eckstein, D., Ogden, J., Jacoby, G.C. and Ash, J. (1981) Age and Growth Rate Determination in Tropical Trees: The Application of Dendrochronological Methods. In: Bormann, F.H. and Berlyn, G., Eds., *Age and Growth Rate of Tropical Trees*, School of Forestry and Environmental Studies, Bull. 94, Yale Univ., New Haven, 83-106.
- [53] Mbow, C. (2009) Potentiel et dynamique des stocks de carbone des savanes soudaniennes et soudano-guinéennes du Sénégal. Thèse de doctorat d'Etat ès sciences UCAD, 319 p.
- [54] Brienen, R.J.W. and Zuidema, P.A. (2005) Relating Tree Growth to Rainfall in Bolivian Rain Forests: A Test for Six Species Using Tree Ring Analysis. *Oecologia*, 146, 1-12. <u>https://doi.org/10.1007/s00442-005-0160-y</u>
- [55] Schöngart, J., Junk, W., Piedade, P., Avres, J., Hüttermann, A. and Schulman, E. (1956) Dendroclimatic Changes in Semiarid America. University of Arizona Press,

Tucson, 142 p.

- [56] Trouet, V., Coppin, P. and Beeckman, H. (2006) Annual Growth Ring Patterns in *Brachystegia spiciformis* Reveal Influence of Precipitation on Tree Growth. *Biotropica*, **38**, 375-382. <u>https://doi.org/10.1111/j.1744-7429.2006.00155.x</u>
- [57] Therrell, M., Stahle, D., Lydia, R. and Shugart, H. (2006) Tree-Ring Reconstructed Rainfall Variability in Zimbabwe. *Climate Dynamics*, 26, 677-685. <u>https://doi.org/10.1007/s00382-005-0108-2</u>
- [58] Couralet, C., Sterck, F.J., Sass-klaassen, U., Van Acker, J. and Beeckman, H. (2010) Species-Specific Growth Responses to Climate Variations in Understory Trees of a Central African Rain Forest. *Biotropica*, 42, 503-511. https://doi.org/10.1111/j.1744-7429.2009.00613.x
- [59] Rozas, V. and Miguel, J. (2013) Dendrochronologia Environmental Heterogeneity and Neighbourhood Interference Modulate the Individual Response of *Juniperus thurifera* Tree-Ring Growth to Climate. *Dendrochronologia*, **31**, 105-113. <u>https://doi.org/10.1016/j.dendro.2012.09.001</u>
- [60] Gebrekirstos, A., Neufeldt, H. and Mitlöhner, R. (2011) Exploring Climatic Signals in Stable Isotope of *Sclerocarya birrea* Tree Ring Chronologies from the Sahel Region in West Africa. *TRACE Conference Paper*, Vol. 9, 143-148.
- [61] De Ridder, M., Toirambe, B., Van Den Bulcke, J., Bourland, N., Van Acker, J. and Beeckman, H. (2014) Dendrochronological Potential in a Semideciduous Rainforest: The Case of *Pericopsis elata* in Central Africa. *Forests*, 5, 3087-3106. <u>https://doi.org/10.3390/f5123087</u>
- [62] Mahamane, A. and Saadou, M. (2009) Structures anatomiques de quelques organes de *Boscia senegalensis* (Pers.) Lam. ex Poir. Et adaptation a la sécheresse. *Sécheresse*, 20, 237-239. <u>https://doi.org/10.1684/sec.2009.0182</u>
- [63] Poupon, H. (1979) Etude de la phénologie de la strate ligneuse de Fété-Olé (Sénégal septentrional) de 1971 à 1977. *Bulletin de l'IFAN. Série A: Sciences Naturelles*, 41, 43-85+6.
- [64] Bhiry, N., Delwaide, A., Allard, M., Begin, Y., Filion, L., Lavoie, M. and Vincent, W.F. (2011) Environmental Change in the Great Whale River Region, Hudson Bay: Five Decades of Multidisciplinary Research by Centre d'études nordiques (CEN). *Ecoscience*, 18, 182-203. https://doi.org/10.2980/18-3-3469
- [65] Sankaran, M., Hanan, N.P., Scholes, R.J., Ratnam, J., Augustine, D.J., Cade, B.S. and Ardo, J. (2005) Determinants of Woody Cover in African Savannas. *Nature*, 438, 846. <u>https://doi.org/10.1038/nature04070</u>