

# Design processes and multi-regulation of biomimetic building skins: A comparative analysis

Estelle Cruz, Tessa Hubert, Ginaud Chancoco, Omar Naim, Natasha Chayaamor-Heil, Raphaël Cornette, Lidia Badarnah, Kalina Raskin, Fabienne Aujard

## ► To cite this version:

Estelle Cruz, Tessa Hubert, Ginaud Chancoco, Omar Naim, Natasha Chayaamor-Heil, et al.. Design processes and multi-regulation of biomimetic building skins: A comparative analysis. Energy and Buildings, 2021, 246, pp.111034. 10.1016/j.enbuild.2021.111034. hal-03252330

# HAL Id: hal-03252330 https://hal.science/hal-03252330

Submitted on 13 Jun2023

**HAL** is a multi-disciplinary open access archive for the deposit and dissemination of scientific research documents, whether they are published or not. The documents may come from teaching and research institutions in France or abroad, or from public or private research centers. L'archive ouverte pluridisciplinaire **HAL**, est destinée au dépôt et à la diffusion de documents scientifiques de niveau recherche, publiés ou non, émanant des établissements d'enseignement et de recherche français ou étrangers, des laboratoires publics ou privés.



Distributed under a Creative Commons Attribution - NonCommercial 4.0 International License

# Design processes and multi-regulation of biomimetic building skins: a comparative analysis

3

#### 4 Abstract

5 Biomimetics is an opportunity for the development of energy efficient building systems. Several 6 biomimetic building skins (Bio-BS) have been built over the past decade, however few addressed 7 multi-regulation although the biological systems they are inspired by have multi-functional properties. 8 Recent studies have suggested that despite numerous tools and methods described in the literature for 9 the development of biomimetic systems, their use for designing Bio-BS is scarce. To assess the main 10 challenges of biomimetic design processes and their influence on the final design, this paper presents 11 a comparative analysis of several existing Bio-BS. The analyses were carried out with univariable and 12 multivariate descriptive tools in order to highlight the main trends, similarities and differences 13 between the projects. The authors evaluated the design process of thirty existing Bio-BS, including a 14 focus on the steps related to the understanding of the biological models. Data was collected 15 throughout interviews. The univariate analysis revealed that very little Bio-BS followed a biomimetic 16 design framework (5%). None of the Bio-BS was as multi-functional as their biological model(s) of inspiration. A further conclusion drawn that Bio-BS are mostly inspired by single biological 17 18 organisms (82%), which mostly belong to the kingdom of animals (53%) and plants (37%). The 19 multivariate analysis outlined that the Bio-BS were distributed into two main groups: (1) academic 20 projects which present a strong correlation with the inputs in biology in their design processes and 21 resulted in radical innovation; (2) public building projects which used conventional design and 22 construction methods for incremental innovation by improving existing building systems. These 23 projects did not involve biologists neither a thorough understanding of biological models during their 24 design process. Since some biomimetic tools are available and Bio-BS have shown limitations in 25 terms of multifunctionality, there is a need to promote the use of multidisciplinary tools in the design 26 process of Bio-BS, and address the needs of the designers to enhance the application of multi-27 regulation capabilities for improved performances.

28

#### 30 1. Introduction

31

Building skins are multi-criteria systems that require the control of several environmental factors, such as heat, light, humidity, ventilation and mechanical stress [1], [2]. Their performances highly influence the building total energy consumption, since they filter the environmental constraints [3, Ch. ]. In order to improve building skins efficiency, academics and industries have explored natureinspired solutions that are referred to Bio-BS (Bio-Inspired Building Skins).

37 Biomimetics is an interdisciplinary approach based on the integration of biology and technology, by 38 transferring nature's principles into a technological solution [4], [5]. This approach has inspired 39 innovation in diverse fields and had a significant impact in architecture for the design of sustainable 40 built-environments [6]-[12]. International research has focused on the development of adaptive 41 energy efficiency of building skins where biomimetics was implemented as a sub- research category 42 [13], [14]. Both living systems and building envelopes have to filter simultaneously several changing 43 environmental factors to maintain their physical integrity [15]. More than seventy case studies and 44 designs of bio-inspired building skins were reported over the last two decades, and this number is 45 rapidly growing across industry and academia [16]-[21]. However, few of these cases address multi-46 criterion challenges. Kuru et Al. [20] has outlined that only 13.4% of fifty-two published biomimetic 47 adaptive skins (Bio-ABS) control more than one parameter. More generally, these observations 48 converge with recent studies [22]-[24], showing limited use of existing tools and frameworks to 49 promote the development of multi-functional biomimetic applications.

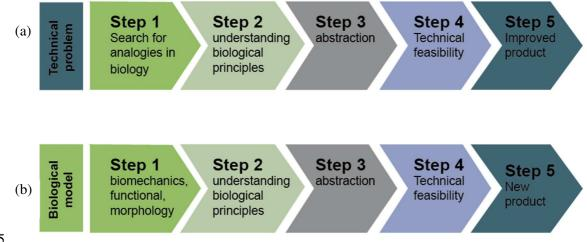
50 In order to identify the main obstacles for the design of biomimetic building skins, this study presents 51 a qualitative and quantitative analysis of thirty built bio-inspired building skins (Bio-BS). Their 52 respective design processes were evaluated through a set of questions addressed to the design teams 53 during visits, discussions and written exchanges. Univariate and multivariate analyses were carried 54 out with the collected information, with a strong focus on the integration of biological concepts during 55 Bio-BS. the design process, and their impact on the final design of the

- 56 2. Bio-BS design
- 57

#### 58 2.1. Design process

- 59 Bio-BS follow different definitions according to ISO 2015:18458 [4]:
- 60 *Bioinspiration*: Creative approach based on the observation of biological systems.
- 61 Biomimetics: Interdisciplinary cooperation of biology and technology or other fields of innovation
- 62 with the goal of solving practical problems through the function analysis of biological systems, their
- 63 abstraction into models, and the transfer into and application of these models to the solution.
- 64 Biomimicry: Philosophy and interdisciplinary design approaches taking nature as a model to meet
- 65 the challenges of sustainable development.
- 66

Two main approaches exist in such design processes: 'technology pull' or 'biology push'. The ISO has provided the following definitions: **the technology pull process** is a "biomimetic development process in which an existing functional technical product is provided with new or improved functions through the transfer and application of biological principles". **The biology push process** is a "biomimetic development process in which the knowledge gained from basic research in the field of biology is used as the starting point and is applied to the development of new technical products" [4]. The generic steps are presented in Figure 1 for each approach.



75

Figure 1. Biomimetic design process. (a) technology pull, (b) biology push. Adapted with permission from ISO
 standard 2015:18458[4]

78

#### 80 **2.2. Design tools**

81 There exists a wide range of methods and tools in literature to support biomimetic design processes 82 [22]. Nevertheless, due to the interdisciplinary nature of biomimetics designers still tackle certain 83 challenges in the search for, and the selection of appropriate models and strategies [25]. The search 84 for analogies between buildings and natural systems is a common trend to address existing challenges, 85 where seeking different classification categories have emerged, e.g. [2], [26]–[28]. Addressing multi-86 functionality is another challenging topic, where it has been addressed in limited studies only [29], 87 mainly due to its complexity and the need to address multiple contradictory functional requirements at 88 the same time [20], [2, Ch. 8], [29]. Existing efforts explore different avenues to develop frameworks 89 that could assist in transferring multi-functionality from nature into biomimetic designs, such as 90 focusing on multi-criteria requirements [30], on the correlation between morphology and environment 91 [27], [31] and on hierarchy and heterogeneity [32]. However, these frameworks are still under 92 development and hardly applied in design solutions by the wider community. Therefore, there is a 93 need not only to develop tools that support multi-functional applications but also to promote their use 94 by the wider design community. This work aims to provide a better understanding of the multiple 95 criteria involved in the design process by involving design teams of existing projects in the analysis. 96 For this reason, 30 biomimetic building skins (Bio-BS) were selected for this study.

97


#### 98 2.3. Overview of the 30 Bio-BS

Table 2 lists the thirty selected Bio-BS. Thirty cases of Bio-BS were chosen in the scientific literature
 according to three criteria:

- The designs are above a Technology Readiness Level (TRL) of 6, which means they are either a "system/subsystem model or prototype demonstration in a relevant environment"
   [33]. It excluded student or research projects which had not resulted in a prototype so far. A
   TRL of 6 insured that the projects at least have run through the design process enough to provide feedback on the methodological aspects.
- The projects met the definitions of either bioinspiration, biomimicry or biomimetics according to [4] Thus, they have different rigor in terms of biological data mining, understanding, and abstraction; however, they all derived from a creative approach based on the observation of biological systems.
- The bioinspired element of the Bio-BS is embedded at the scale of the building envelope from
   material, façade component, shading system, wall, fenestration, roof to envelope according to
   the classification of [34].
- 113

Biomimetic research pavilions (TRL = 6) designed by ICD/ITKE at Stuttgart University counted for half of the selection. They resulted from interdisciplinary biomimetic design processes within the

- 116 collaborative research centre SFB-TRR 141 between the University of Stuttgart (ICD / ITKE research 117 labs), Tübingen and Freiburg (the research group Plant Biomechanics) [35] Although performance of 118 research pavilions highly differs from the building envelopes of public buildings, their biomimetic 119 design processes remained relevant for this study since they were designed beyond the limitations of 120 the real-world constructions. In order to compare the biomimetic design process in several contexts, 121 this study assessed both real-world applications and prototype academic experimentations.
- 122



124Figure 2. Overview of the 30 Bio-BS. With permission from: (1) © PLY Architecture, (2) © DO SU Studio125Architecture, (3) © Decker Yeadon LLC, (4) © Tobias Becker, (5) © Art and Build, (6) © SL Rasch, (7) Estelle

- 126 Cruz CC0 Creative Commons, (8) © Tom Ravenscroft, (9) © Tom Ravenscroft, (10) CC0 Creative Commons 127 Licence, (11) © Frei Otto, (12) CC0 Creative Commons Licence, (13) © ARUP, (14) © Oast House Archive,
- 128 (15) Regis L'Hostis, (16-30) © ICD/ITKE University of Stuttgart.

#### 129 **3. Methods**

Thirty applications of Bio-BS have been selected according to three selection criteria in order to analyse their design process. Data was gathered throughout interviews of the designers, architects and engineers involved in the design of the Bio-BS. We first compared the Bio-BS using univariate analysis to highlight the main trends, then we compared these applications using multivariate analysis in order to show correlations between them.

135

#### 136 **3.1. Data collection**

- 137 • To assess the whole design process of the selected Bio-BS, seven categories of qualitative variables were defined. The first two categories provided the context of the Bio-BS (location, 138 139 climate, etc.) and the biomimetic design process (purpose, main tools, etc.). Then, the following categories corresponded to the five biomimetic design steps according to ISO 140 141 standard 2015:18458 [4]. These parameters and categories were chosen before identifying the 142 thirty cases based on existing categorisations for building facades [34], [36], biomimetic tools [22], and biomimetic facades [20], [37]. Table 1 provides an overview of the variables 143 and parameters, and Table 2 presents the 11 variables within the 34 presented in Table 1. 144 145 They were chosen since they add new knowledge to the field collected during the interviews. A data sheet was created for each case study (Table 2), including the variables listed in Table 146 147 1. The information was first collected going through literature, then reviewed with the 148 designers for validation. The reviews were conducted as follows:digital exchange through 149 online datasheet using comments or direct modifications of parameters from the designers 150 (Ids. 1-3, Table 2),
- phone calls and videoconferences (Ids. 11, 18-22, Table 2),
- face-to-face exchanges, discussions during conferences (Id. 5, 8, 10, 14, 15, Table 2),

participant observations (Id. 7 for 10 weeks, Id 13 for 12 weeks, Ids. 16-30 for 2 weeks,
Table 2). Table 1. Full overview of the variables of analysis clustered in seven categories

Category	Variable	Parameter
Bio-BS	Name	-
Context	Climate	A (tropical)   B (dry)   C (temperate)   D (continental)   E (polar)
	Continent	Europe   America   Asia   Africa
	City	-
	Country	-
	Year of construction	-
	Surface (m <sup>2</sup> )	-
	Cost (€/m²)	-
	Type of building	Housing (individual or collective)   Pavilion   Exhibition hall   Religious building   Office   Other
	Renovation	Yes   No

Biologically-inspired design process	Main motivation of the designers	Energy efficiency   Occupant's comfort   Structure performance   Sustainability
	Outsourced steps	Step 1 (Functional analysis)   Step 2 (Understanding of biological principles)   Step 3 (Abstraction)   Step 4 (Feasibility)   Step 5 (Outcome)   None
	Major constraints	Technical problems   Use of biomimetic tools   Law regulations   Lack of funds   Other
	Use of design framework	No  Yes
Step 1.	Approach	Biology push   Technology pull
Identification of biological models	Definition	Biomimetics   Bio-inspiration   Biomimicry
Step 2. Selection of biological principles	Models' kingdom	Animalia   Plantae   Protista   Archaea   Fungi   Bacteria
	Number of models	Single   Multiple
		Database   Ontology   Taxonomy   Thesaurus   Method   Algorithm   Other   None
	Knowledge	Non-scientific sources   Scientific sources   Created by academics and/or by experimentation during the design process
	Biologists' inputs	Biologists consulted   Biologists integrated in the design process   No interaction with any biologists
Step 3. Abstraction	Abstracted functions of regulation	One function   Two functions   Three functions   More than three functions
	Tools for abstraction	Database   Ontology   Taxonomy   Thesaurus   Method   Algorithm   Other   None
	Level of innovation	Radical   Incremental
Step 4. Technical feasibility	Optimization tools	Quick calculation   CAD/computational tools software   models (mock-ups)   Other
	Design complexity	High   Low
	Construction complexity	High   Low
Step 5. Outcome: improved or new	Integration scale of bioinspiration	Material   Façade element   Shading system   Wall   Roof   Fenestration   Envelope
design	Technology Readiness Level	TRL9   TRL8   TRL7   TRL6
	Comfort	Thermal comfort   Visual performance   Indoor air quality   Mechanical stress resistance   Acoustic quality   Other
	Assessment of energy and structural performances	Yes   No
	Operational state	Still operating   Destroyed   Not yet operating
	Main component	Polymer   Alloys   Concrete   Wood   Textile   Glass fibre
	Adaptation to stimuli	No   Yes
	Adaptable to renovation	No   Yes

156 Table 2. Full overview of the thirty Bio-BS comparative information collected from literature and interviews. Type of building: Public Building (Pub.), Housing (H), 157 Pavilion (Pav.) – Main motivation(s) of the design teams: Energy efficiency (EE), Occupant's comfort (Oc), Structure performance (S), Sustainability (Su) – Approach: 158 Biology push (Bio), Technology pull (Tech) - Models kingdoms: Animalia (An), Plantae (Pl), Protista (Pr), Archaea (Ar), Fungi (Fun), Bacteria (Ba) - Level of scientific 159 knowledge: Non-academic sources (nAS), academic sources (AS), Created by academics and/or by experimentation during the design process (C) – Abstracted functions: 1 to more than 3 - Level of innovation: Radical (Rad), Incremental (In) - Construction complexity: High (H), Low (L) - Integration scale: Material (M), Façade element 160 161 (FE), Roof (R), Envelope (E) – Assessment of energy performance: yes, no, na – Contribution to general building challenges: Thermal comfort (T), Visual performance 162 (V), Indoor air quality (I), Mechanical stress resistance (Me), Acoustic quality (A), Other (O). Mentions 'na' means not available where the authors could not provide an 163 answer with certainty.

Id	<b>Building envelopes</b> (City, Country, Date) Description of the biomimetic system	Type of building	Main motivation(s) of the design teams	Approach	Models' kingdom	Knowledge	Abstracted function	Level of innovation	Complexity constr.	Integration scale	Energy performance	Comfort impact
1	<b>Shadow Pavilion</b> (Ann Arbor, Michigan, USA, 2009) – Pavilion inspired by the concept of phyllotactic to optimize the geometry [38]–[40]	Pav.	Oc, S, Su	Bio	Pl	AS, nAS	3	rad	Н	FE	no	0
2	<b>Bloom</b> (Los Angeles, USA, 2011) – Adaptive material inspired by adaptation mechanisms in nature [41]–[43]	Pav.	EE, Oc	Bio	An	nAS	2	rad	Н	М	no	T,V
3	<b>Homeostatic facade</b> (NYC, New York, USA, 2012) – Adaptive shading system inspired by mammals' muscles to manage light and thermal comfort [44]–[46]	Pub.	EE, Oc	Bio	An	nAS	2	rad	Н	FE	no	T,V
4	<b>Breathing Skin pavilion</b> (Mandelbachtal, Germany, 2015) – Pneumatic façade component inspired by human skin for light, air and thermal regulation [47]	Pav.	EE, Oc	Bio	An	nAS	3	rad	Н	FE	no	T,V, I
5	<b>Pho'liage Façade</b> (France, Lyon, 2020) – Adaptive shading system inspired by opening and closing of flower petals and plants' stomata [48], [49]	Pub.	EE, Oc, Su	Tech	Pl	AS, nAS	2	rad	Н	FE	na	T,V
6	<b>Umbrella Al Hussein Mosque</b> (Cairo, Egypt, 2000) – Deployable shading system inspired by opening and closing of flower petals [50] [51]	Pub.	S	Tech	An	nAS	2	in	Н	FE	no	T,V
7	Sierpinski Forest (Kyoto & Tokyo 2008, Japan and Tainan, Taïwan 2019) – Sun- shading façade component inspired by the fractal geometry of trees [52]–[54]	Pub.	EE, Oc, Su	Bio	Pl	AS	2	rad	L	FE	yes	T,V

8	<b>Esplanade Theatre Singapore</b> Art Centre (Singapore, 2002) – Shading system of a double roof dome inspired by the skin of the durian fruit for energy efficiency [55], [56]	Pub.	EE	Tech	Pl	nAS	1	in	Н	FE	na	T,V
9	<b>ArtScience Museum</b> (Singapore, 2011) – Building's shape inspired by the shape of the lotus flower to collect and harvest water [57], [58]	Pub.	EE, Oc, Su	Tech	Pl	nAS	2	rad	Н	Е	na	0
10	<b>Eden project</b> (Cornwall, UK, 2001) – Greenhouse inspired by soap bubbles f efficient subdivision of space and lightweight stability [59]–[62]		S,Su	Tech	Pro	nAS	3	rad	Н	R	yes	Me
11	West German Pavilion (Montreal, Quebec, Canada, 1967) – Roof's pavilion inspired by the structure of spider web and biological light structures in general (Frei Otto) [63] [64] [65]	Pub.	S	Bio	Pro	AS, nAS, C	1	rad	Н	R	no	Me
12	<b>International Terminal</b> (Waterloo, UK, 1993) – Façade component inspired by the pangolin scale arrangement to respond to changes in air pressure [66], [67]	Pub.	S	Tech	An	AS, nAS	1	in	L	FE	no	Me
13	<b>Eastgate Centre</b> (Harare, Zimbabwe, 1996) – Office building envelope inspired by termites' mounds ventilation system and the cactus geometry for energy saving [68]–[70]	Pub.	EE, Oc, Su	Bio	An	AS, nAS, C	4	in	L	Е	yes	T,V,I
14	<b>Davies Alpine House</b> (Kew Garden, UK, 2006) – Green house for thermoregulation and passive ventilation inspired by macrotermes termite mounds [71], [72]	Pub.	EE, Oc, Su	Tech	An	AS, nAS	3	in	L	Е	yes	T,I
15	<b>Nianing Church</b> (Nianing, Senegal, 2019) – Church inspired by the ventilation system of termites mounds for passive ventilation [73], [74]	Pub.	EE, Oc Su	Bio	An	nAS	3	in	L	E	no	T,I
	ICD Hygroscopic facades - Responsive facade system inspired by opening of pine co	one for lig	ght and wat	er regula	tion							
16	<b>HygroScope</b> (Orléans, France, 2012) – Responsive wood material within a glass case (in controlled humidity conditions) [75], [76]	Pav.	EE, Oc	Bio	Pl	AS	2	rad	Н	М	no	T,V
17	<b>HygroSkin</b> (Paris, France, 2013) – HygroScope adaptation into a meteorosensitive pavilion in real conditions [77]–[79]	Pav.	EE, Oc	Bio	Pl	AS	2	rad	Н	М	no	T,V
	ICD/ITKE Fibrous morphology pavilions (FB) - Lightweight structure inspired by	functiona	ıl morpholo	gy and n	naterial	propertie	s of ar	thropods	5			
18	<b>FB Lobster research pavilion</b> (Stuttgart, 2012) – Pavilion inspired by the highly adapted and efficient structure exoskeleton of the lobster [80]–[82],	Pav.	S	Bio	An	AS, C	2	rad	Н	FE	no	Me
19	<b>FB Spider research Pavilion</b> (Stuttgart, 2014-15) – Pavilion inspired by the web building process of the diving bell water spider [83], [84]	Pav.	S	Bio	An	AS, C	1	rad	Н	FE	no	Me

20	<b>FB Elytra I research pavilion</b> (Stuttgart, 2013-14) – Pavilion inspired by the Elytra, a protective shell for beetles' wings and abdomen [85], [86]	Pav.	S	Bio	An	AS, C	3	rad	Н	FE	no	T,V,Me
21	<b>FB Elytra II research pavilion</b> (London, 2015-16) – Pavilion inspired by the Elytra [87], [88]	Pav.	S	Bio	An	AS, C	1	rad	Н	FE	no	Me
22	<b>FB Moths research pavilion</b> (Stuttgart, RP 2017) – Pavilion inspired by functional principles and construction logics of larvae spin silk of leaf miner moths [89], [90]	Pav.	S	Bio	An	AS, C	3	rad	Н	FE	no	T, Me
23	<b>FB BUGA Fibre research pavilion</b> (Heilbronn, 2019) – Load-bearing structure inspired by beetle wings [91]	Pav.	S	Bio	An	AS, C	1	rad	Н	FE	no	Me

ICD/ITKE Segmented shell Research Pavilions (SE) - Finger-joints inspired by the sand dollar and sea urchin morphology of their plate structures

24	<b>SE Sand dollar I research pavilion</b> (Stuttgart, 2011) – Pavilion inspired by the high load bearing capacity of the plate skeleton morphology of the sand dollar built exclusively with extremely thin sheets of plywood [92], [93]	Pav.	S	Bio	An	AS, C	1	rad	Н	FE	no	Me
25	<b>SE Sand dollar II research pavilion</b> (Stuttgart, 2015-16) – Pavilion employing industrial sewing of wood elements on an architectural scale [94], [95]	Pav.	S	Bio	An	AS, C	1	rad	Н	FE	no	Me
26	<b>SE LAGA research pavilion</b> (Stuttgart, 2014) – First pavilion to have its primary structure entirely made of robotically prefabricated beech plywood plates [96], [97]	Pav.	S	Bio	An	AS, C	1	rad	Н	FE	no	Me
27	<b>SE BUGA Wood research pavilion</b> (Heilbronn, 2019) – Pavilion built with Co- design (feedback-driven design) ensuring that all segments fit together with sub- millimetre precision like a three-dimensional puzzle [98], [99]	Pav.	S	Bio	An	AS, C	1	rad	Н	FE	no	Me

ICD/ITKE Compliant mechanisms (CP) - Shading façade system inspired by the bird paradise flower and coleoptera to minimize energy for adaptive facade system

28	<b>CP Flectofin</b> (Germany, 2011) – Adaptive hinge less louver system inspired by the opening mechanism of the bird paradise flower [100], [101]	Pav.	EE, Oc, Su	Bio	Pl	AS, C	2	rad	Н	FE	yes	T,V
29	<b>Thematic Pavilion</b> (South Korea, 2012) – Shading system for the façade of an exhibition hall which adapt the CP Flectofin system [102]–[104]	Pub.	EE, Oc, Su	Bio	Pl	AS, C	2	rad	Н	FE	yes	T,V
30	<b>ITECH Pavilion</b> (Stuttgart, 2019) – Adaptive compliant structure inspired by the folding mechanisms of the Coleoptera coccinellidae wings. ITECH 2019 [105], [106]	Pav.	EE, Oc, Su	Bio	An	AS	2	rad	Н	FE	yes	T,V

#### 165 **3.2. Analysis**

Information on the interviews (names/role of interviewees, type and durations of interviews) are given in supplementary data. Overall, 25 of the 30 Bio-BS data sheets received feedback from the designers. The collected data is available in two additional supplementary documents: an excel sheet gathers all results to the variables listed in **Table 1** (on request), and an online report provides an overview of each project [107].

171 Data analysis was conducted through:

- Multivariate analysis (n cases = 30) using Multiple Correspondence Analysis (MCA).
   MCA is a descriptive technique to bring to light correlations between variables in a complex dataset. It offers insights on a dataset without beforehand assumptions on variables correlations it was used as a complementary method to identify typologies of projects by analysing relationships between qualitative parameters (Table 1) and the entire dataset of Bio-BS (Table 2). Information on this tool and results from the MCA analysis are given in supplementary data (section □B. MCA analysis).
- Univariate analysis (n cases = 19) to highlight the trends in the design processes of the analysed Bio-BS through a distribution study of parameter in percentages. The 15 projects of ICD/ITKE/Stuttgart University (Ids. 16 to 30, Table 2) were counted here as 4 projects to obtain more representative results on a global scale. Indeed, they were gathered as 4 clusters defined as listed in Table 2: Hygroscopic façades, Fibrous morphologies, Segmented shells, Compliant mechanisms.
- 185
- 186 **4. Results**

#### 187 4.1. Multiple Correspondence Analysis (MCA) - typologies of projects

The MCA (description in supplementary data **B. MCA analysis**) distinguished a clear disparity between two main groups of Bio-BS: academic and research projects, mainly of the ICD/ITKE/University of Stuttgart, and public buildings. **Figure 3** outlines the distribution of the projects (**a**) and associated weighted variables (**b**).

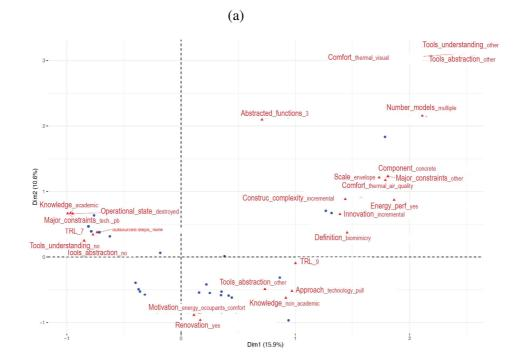
192

Academic projects (on the left of Figure 3 (a) and (b) (Ids. 3, 16-30)) presented a strong correlation with biology inputs in their design process; architects, engineers and biologists collaborate closely at an interdisciplinary level. For these projects, the abstraction and then the transfer of biomimetic principles into building constructions have resulted in some radical and incremental innovations, implemented through novel and uncommon manufacturing techniques. **Public buildings** (on the right of **Figure 3** (a) and (b) (Ids. 1,2,4-15)) were mainly characterised by a scarce involvement of biologists during the design process and no thorough understanding of biological models. The projects used conventional design and construction methods for incremental innovation by improving existing building construction systems. The use of a biomimetic approach was motivated to provide neutral or positive impact design, but only a few of them assessed the final impact of their implemented design.

204

These preliminary results herald two main approaches for the design process of Bio-BS, with different constraints, context, stakeholders and resources. Data collected from the interviews was then analysed through univariate analysis for each of the 5 design process steps defined in **Section 2**.

- 208
- 209
- 210
- 211



- 212 (b)
- 213

Figure 3. MCA maps of all Bio-BS (blue points) and the 30 parameters (red triangles) (a) with the name of the Bio-BS, (b) with the name of the variables. All studied Bio-BS can be summarized in multidimensional spaces: each dimension stands for different variables describing the individuals. The first two dimensions, with here a total eigenvalue of 26.4%, can be considered representative of the correlations between the variables of the dataset. See supplementary data B. MCA Analysis for structuring variables contributing to these dimensions.

#### 219 4.2. Univariate Analysis

The results of the univariate analysis are presented step by step in the following pages. They are expressed in percentages and discussed in each section.

222

#### 223 **4.2.1 Context**

224 **Table 3.** Variables distribution of category *Context* for the 19 Bio-BS

Variable	Parameter distribution in percentage
Climate	68% C (temperate)   16% B (dry)   11% A (tropical)   5% D (continental)
Continent	52% Europe   16% America   16% Asia   16% Africa
Type of building	<b>37% Pavilion   32% Exhibition hall  </b> 11% Religious building   11% Office   5% Others (train station, hospital)
Renovation	<b>100% No</b>   0% Yes

225

Half of the selected projects are located in Europe and others are equally distributed between America, Asia and Africa. This distribution might be either due to a lack of financial resources in the construction field of less wealthy countries, or to a quieter communication from them in the biomimetic field; some regions might simply use other semantics than what is defined by the ISO standard[4]

Pavilions are the most represented among the selected Bio-BS (37%). Bio-BS with higher TRLs such as exhibition halls count for a high share within the public buildings; this might be explained by their project briefs, usually allowing more creativity, in order to stand out or draw attention to the visitors, more than most other public projects. In line, this could also explain why the authors could not found Bio-BS for housing, since project contractors would preferably seek conventional building skins configurations, and in short times.

Even if some completions of projects are spread over the last fifty years – the West German Pavilion being the first built of the selected Bio-BS, in 1967 – half of the Bio-BS were completed in the last decade. Surprisingly, none of the latter was designed for the renovation of an existing building, while building renovation is considered as the main challenge over the coming years regarding environmental needs [108].

242

#### 243 **4.3.** Overview of the biomimetic design process

244 **Table 4.** Variables distribution of category *Biologically-inspired design process* for the 19 Bio-BS

Variables	Parameters distribution in percentage
Main motivation(s) of the design teams	27% Energy efficiency   27% Occupant's comfort   18% Structure performance   18% Building sustainability Other
Use of design framework	<b>95% No</b>   5% Yes
Main constraints	<b>24% NA   20% Technical problems</b>   16% Law regulations   8% Use of biomimetic tools   4% Lack of funds   4% Other
Outsources steps	0% Step 1 (Functional analysis)   0% Step 2 (Understanding of biological principles)   4% Step 3 (Abstraction)   <b>28% Step 4 (Feasibility)</b>   <b>28% Step 5</b> ( <b>Outcome</b> )   24% None   16% NA

245

246 Main motivation(s) – This parameter was introduced in order to clarify the design teams' motivation 247 to use biomimetics during their design process. More than half of the interviews confirmed that 248 biomimetics was primarily used to improve the energy performance or occupants' comfort of the Bio-249 BS rather than to respond to environmental issues [107]. However, the ambivalence of this parameter 250 was highlighted when design teams judged biomimetic skins being more sustainable solutions than 251 traditional ones; improving the Bio-BS energy performances or the comfort of occupants indirectly 252 contributes to environmental issues, by potentially reducing energy demands and use of building 253 materials. Likewise, the ICD/ITKE teams clearly expressed structure performance as the main 254 motivation for biomimetics, and building sustainability as a secondary objective. However, they 255 pointed out that their work was part of a longer process beginning with using less negative impact material for lighter structures, and eventually finding a way to replace them by more sustainable 256 257 materials. Further investigations must provide a qualitative evaluation of these parameters since 258 biomimetic buildings usually impact energy efficiency, sustainability and occupants' comfort. These 259 novel investigations must be aligned with previous works as carried out by [109], [110].

Use of design framework – The designation framework covers the contributions describing the whole development process such as process, method and tools. The only followed framework (5%) is the biology push approach provided by the ISO Norm 18458, applied during the ICD/ITKE *Compliant mechanisms* projects (Ids. 28-30). Apart from this exception, none of the interviewees confirmed using or following a framework from literature or peer-learning, and admitted they had not felt the need to use one. It adheres the popular belief that designers usually have their very own ways and habits in their creative processes, even when it comes to biomimetics.

267 Outsourced steps was defined to evaluate the contribution of external assistance provided outside of 268 the initial design teams. The interviews suggested that the design teams outsourced very little design steps; for medium to large public buildings, most of them took part in steps 1 to 3, steps 4 and 5 being partially or fully assigned to another entity. Note that the authors could not interview all actors involved in the design process, hence some parts are not fully documented.

The identified main constraints were distributed between lacks of adapted biomimetic tools known by the team, the implementation of the biomimetic design in regards with law regulations, and lack of funds or time. Technical problems (such as choosing the right material to make the biomimetic design work, or even scaling the solution) were mostly mentioned when all steps of the design process were covered by the interviewed team, meaning they had to face the whole process by themselves. Rather than giving constraints, researchers from ICD/ITKE/University of Stuttgart admitted they had little limitation in terms of time.

Hence, before a deeper analysis of each step of the Bio-BS design process, the authors made thefollowing observations:

- (i) Some answers are not comprehensive: it outlines uncertainties on interpretations from the
   authors but also points out a lack rigorous methodology or perspective from the
   interviewed design teams on their design frameworks and encountered limitations.
- 284These limitations are rather different between the two typologies of projects observed285using MCA (**3.1. Main trends**) i.e., academia/research projects and public projects. This
- is in line with the initial questioning of this study: how does their design process differ tolead to such different design and construction complexities?

288 The collection of data for step 1 to 5 is analysed and discussed in the next sections.

289

#### 290 **4.4. Step 1 - Functional analysis**

**Table 5.** Variables distribution of category *Step 1 – Functional analysis* for the 19 Bio-BS

Variables	Parameters distribution in percentage
Approach	63% Biology-push   37% Technology-pull
Definition	37% Bioinspiration   32% Biomimicry   31% Bioinspiration

<sup>292</sup> 

**Definition** – The Bio-BS are equally distributed between bio-inspiration, biomimicry and biomimetics according to the definition provided by [4] Associating semantic to these projects helped dissociate levels of abstractions; biomimetics requires a higher level of abstraction of biological models than bioinspiration. As for biomimicry, it reflected considerations to sustainability when designing a bio-inspired solution.

- 298 Approach – Most Bio-BS were designed following a biology-push approach, i.e. starting with the 299 discovery of a biological property then its transfer to a technical solution [111]. These results are 300 consistent with the main trends in bio-inspiration; the absence of systematic selective methodology to 301 identify the relevant biological models results in a practice of biomimetics more driven by a biology-302 push approach [112]. However, interviews and literature analysis showed that the line between the 303 technology-pull and biology-push approaches is difficult to draw. In fact, designers make permanent 304 back and forth between the two approaches. Their research process is not linear, but rather consists in 305 feedback loops and iterations, as discussed by [113].
- 306

#### 307 4.5. Step 2 - Understanding of biological concepts

**Table 6.** Variables distribution of category *Step 2 – Understanding of biological concepts* for the 19 Bio-BS.

Variables	Parameters distribution in percentage
Knowledge	<b>58% Non-scientific sources</b>   40% scientific source   12% experimentation as part of the design process
Inputs of biologists from the design team	<b>47% No interaction with any biologists</b>   31% Biologists integrated in the design process   21% Biologists consulted
Tools for understanding biological models	80% NA   20% none   Database   Ontology   Taxonomy   Thesaurus   Method   Algorithm   Other
Model kingdom	57% Animalia   36% Plantae   7% Protista   0% Archaea   0% Fungi   0% Bacteria
Number of models	84% Single   16% Multiple

309

310 Knowledge and Inputs of biologists from the design team – Biologists were not integrated in the 311 design process of public projects: either the architects had a strong sensitivity to biology, or they 312 intended to perform ecological architecture. Bio-BS Pho'liage and Bloom remain an exception, since 313 the architects Steven Ware and Doris Kim Sung have a first-degree in biology (Ids. 2,5). 58% of all 314 design teams (public building projects Ids. 6, 8, 9, 10, 15 and pavilions Ids. 2,4) based their 315 understanding of the living systems on non-academic biological knowledge, i.e. documentary or 316 popular scientific writing. Only Mick Pearce performed experiments himself on the endemic termite 317 mounds odontotermes transvaalensis to understand the involved physical phenomenon and then 318 replicate their performance into the Eastgate Centre (Id. 13) (5) [68], [114]. However, although the 319 Eastgate is a beautiful example of what bioinspiration or biomimicry can promote, his analysis was 320 eventually proved erroneous [69]. On the other hand, Bio-BS from ICD/ITKE/University of Stuttgart based their transdisciplinary research on existing academic knowledge in biology developed by the scientific community (40% of all cases); most of the inputs from biology were provided by researchers of the University of Tübingen and the Plant Biomechanics Group of the University of Freiburg. When launching new pavilion projects, collaborations starts in the early phases of the design process [105], and according to the interviews, lead to co-discoveries .

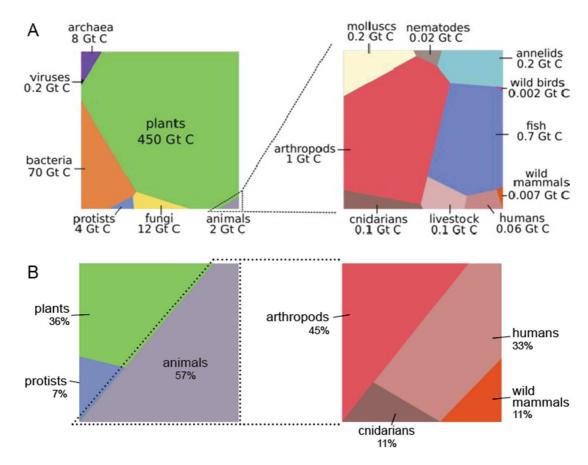
**Tools for understanding biological model** is a variable entirely based on parameters described in [115] depicting the current biomimetic types of tools in the literature existing to help understanding and selecting relevant of biological models, abstraction, and transfer to a design. The results can hardly be evaluated since the interviewees partially answered to that question. Interviewees from ICD/ITKE, whose projects benefited from the involvement of biologists, explained that biologists are usually much involved at the beginning of their design process, to help understand and select models with designers, then slowly fade away in favour of designers.

333 Model kingdom (according to the six kingdoms classification of [116]) – As highlighted by Figures 6 334 and 7, the distribution of inspiring biological models is not proportionate to the distribution of 335 biomass of estimated and described species on Earth; the species homo sapiens, for instance, was used 336 as an inspiration for 15% of the Bio-BS with a 0.01% proportion in the biomass. Although these 337 results convey a propensity by designers to use visible daily life biological inspirations (plants, 338 animals), they could be explained by a problem of scale effect during the design process: the range of 339 sizes of man-made technical devices are different from living organisms, and so are their constraints. 340 This scale effect underpins technical problems mentioned in **3.3**; abstracting biological functions and 341 implementing them into a functional design certainly is a challenge, even more with very small range 342 living systems such as Protista, Bacteria and Archaea.

Number of models – 84% of the Bio-BS are based upon one biological model. Only three Bio-BS
combined several principles abstracted from several biological systems (Ids. 10, 11, 13).



- Figure 5. Temperature measurements of termite mounds carried out by Mick Pearce (left), CC0 Licence, Mick
   Pearce. (b) Heat exchange floor under construction, abstraction of the biological principles of termite mounds,
- 349 CC0 Licence, Mick Pearce.
- 350



351

352 Figure 6. (A) Distribution of the estimated biomass on earth in gigatons of carbon (GT C), reproduced with

permission from [117]. (B) Distribution in percentage of the biological models which inspired the 19 Bio-BS.

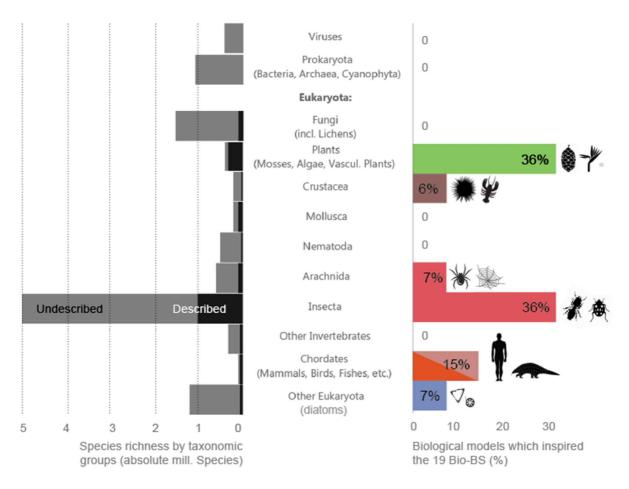




Figure 7. Distribution of the major groups of biological models which inspired the 19 Bio-BS according to the distribution of estimated species on earth (absolute number of species on the left (grey = estimated number of yet to be described species, black = already described). This figure uses the same colour code as Figure 5. Reproduced and adapted with permission from [118].

359

360 Combining the results led the authors to the following statements:

361 (i) The chosen biological models for bioinspiration are often from plant or animal kingdoms. 362 We assume it is either because they are visible in humankind daily life or because other kingdoms present scale effects harder to abstract into designs. Exceptions exist when 363 364 biologists are involved in the design process. 365 (ii) The inspiring biological model usually is chosen by instinct or perception when designers have specifications in mind. The use of biomimetic tools to understand or choose 366 biological models seems rare or devolved to biologists. It is hard to tell if that is because 367 368 the design teams did not express the need to use existing ones, because they could not find suitable ones, or because the biologists actually use these tools and the authors would 369 370 not be aware. The second explanation is valid when crossed with the lack of biomimetic 371 tools expressed by some projects as a constraint.

372 (iii) Interdisciplinary collaborations allow teams to co-discover new properties of living
373 organisms creating mutual benefits between academic research in biology and
374 architecture, and design teams are aware of that; in that sense, an interview from ICD
375 stated that some projects would have hardly gone through without the help of wood
376 experts and biologists (Ids. 16, 17, Table 2).

377

#### 378 4.6. Step 3 - Abstraction

379	<b>Table 7.</b> Variables distribution of category <i>Step 3 – Abstraction</i> for the 19 Bio-BS
-----	--

Variables	Parameters distribution in percentage		
Abstracted functions of regulation	47 % One function   30% Two   7% Three   13% more than three functions		
Tools for abstraction	73% NA   21% None   6% Other   Database   Ontology   Taxonomy   Thesaurus   Method   Algorithm		

**Tool for abstraction** – The authors received few replies on this variable (n=5); the interviews did not provide detailed information on this step since most of the designers described the abstraction as a creative step which can hardly be qualified. The few results suggested that none of the design teams abstracted biological principles using biomimetic tools, apart from the Sierpinski Forest (Id. 7, Table 2), which is the result of an opportunity during an abstraction phase [119], [120].

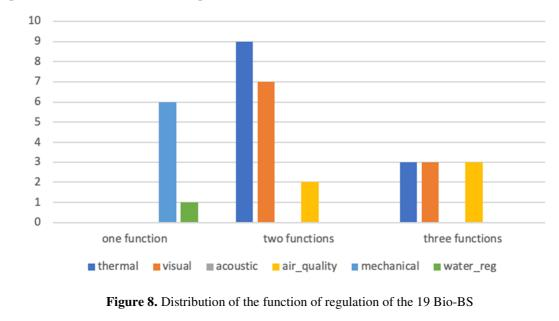
Abstracted functions of regulation – Bio-BS mostly abstracted one or two functions. Figure 8 shows the distribution of regulated factors by number of abstracted functions. Almost half of them address mono-regulation, mostly mechanical stress (Ids. 1, 10-12, 18-27, Table 2). Then, multifunctions with light and heat regulations are comprehensively developed (Ids. 2-8, 13-17, 28-30). Only bio-inspired ventilation systems coupled with biomimetic skin provides multi-regulation of more than two factors, since ventilation systems regulate heat, light, humidity and air quality (Ids. 13-15). Among all Bio-BS, thermal comfort and visual performance are the most abstracted functions.

The authors found hard to assess the abstraction features since information was scarce. However, thissection outlined the following results:

- (i) The abstraction phase highly rests on the design team expertise and own creativity
   process. These results are aligned with recent research that highlighted limited tools to
   support the abstraction phases [22], [121].
- 397 (ii) Since the characterization of the biological systems was found mainly mono model in
  398 step 2, the abstraction step followed the same trend. Design teams only abstracted one to
  399 two features of their inspiring model, often resulting in mono or bi-functional Bio-BS.

400 Also, we noted that both thermal and visual comfort are interdependent and usually 401 simultaneously targeted . There is a need for the development of building envelopes with multi-regulation capacities to address contradictory requirements as highlighted by [20] 402 403 [20], [122]. For this purpose, several methodologies have been developed such as BioGen 404 by L. Badarnah [25] and Kuru et al. [123]. However, as outlined by the variable 'use of 405 design frameworks' in Table 4, none of these frameworks were used to design the Bio-BS 406 studied in this paper. The interviews confirm that only the ISO Standard 18458 was used 407 for the 5% of Bio-BS that used a biomimetic framework.

408 These findings encourage to increase the accessibility of biomimetic abstraction tools or to develop 409 adapted tools to increase the development of multi-functional Bio-BS.



411

410

- 413 **4.7. Step 4 Feasibility and prototyping**
- 414 **Table 8.** Variables distribution of category *Step 4 Feasibility and prototyping* for the 19 Bio-BS

Variables	Parameters distribution in percentage
Optimization tools	<b>44% CAD and numerical analyses software</b>   <b>44% models (mock-ups)</b>   12% quick calculation
Design complexity	53% High   47% Low
Construction complexity	<b>68% High</b>   32% Low
Level of innovation	74% Radical   26% Incremental

416 Optimization tools – This variable was defined to give insight about tools used for Bio-BS
417 modelling, prototyping, and design optimization. The answers suggested a frequent use of the
418 following:

- 419 CAD and numerical-analysis software (Ids. 1,2,5,8,10,12,15-30, Table 2): form420 finding/scale-finding (Id. 5), Rhinoceros and Grasshopper (Ids. 1,2,8), CATIA (Ids. 2, 10),
  421 Revit (Id. 10), AutoCAD (Id. 2), Ecotect (Id. 2), Structural Analysis (Id. 2).
- 422 Numerical analyses software (Ids. 2, 10, 15-30, Table 2): Ecotect (Id. 2), FEM (Id. 10),
- 423 Heliodon (Id. 15), unspecified software such as programming languages (Ids. 15-30).
- 424 **Prototyping** (Ids. 1, 2) before final construction.

425 Design complexity – The authors distinguished whether the Bio-BS resulted from high or low design 426 complexity. Applied to buildings, the 3D-modeling using parametric programs such as Grasshoppers 427 or Rhinoceros was considered as high design complexity (Ids. 1,2,9,16-30, Table 2). On the other 428 hand, low design complexity applied to construction refers to the use of conventional design methods 429 and software (Ids. 11-15, Table 2).

430 Construction complexity – The construction complexity was introduced to assess the ease of 431 implementation of the biomimetic solution. High construction complexity refers to the use of novel 432 and uncommon manufacturing techniques, materials or technology in contrast to low construction 433 complexity. 68% of the Bio-BS which resulted in high construction complexity are mostly research 434 pavilions. For instance, the ICD/ITKE fibrous morphology research pavilions (Ids. 18-22, Table 2) 435 are an exploration of a novel robotic fabrication process coupled with computational design.

436 Level of innovation – Radical and incremental describe two different types of technological process
437 innovations. Radical innovations refer to fundamental changes that represent new changes in
438 technology whereas incremental innovations are minor improvements or adjustments in current
439 technology according to [124]. The results show that the number of radical innovations is twice higher
440 for research pavilions than for public buildings.

- 441 The distribution of these four variables led to the following observations:
- 442 (i) Public building Bio-BS projects tend to use conventional design methods. Likewise, the
  443 induced design outcomes usually require common construction techniques only. The
  444 analysed projects were mostly designed using classic CAD modelling, and the
  445 technological transfer resulted in the design implementation through well-known
  446 construction systems (Ids. 6, 8, 12-15, Table 2).
- 447 (ii) The teams of Bio-BS research pavilions undertook the technological transfer using highly
  448 complex design and construction systems. Their research context led towards a high
  449 design complexity requiring advanced modelling tools for parametric design, and high

450 construction complexity exploring new manufacturing methods using robotic assistance.
451 More generally, the construction complexity naturally increases when the design
452 materials are non-usual for building skins (e.g., fibreglass, carbon fibre, hygroscopic
453 wood) and are not necessarily suited for real-world construction.

- 454 (iii) Biomimetic projects can benefit from internal *and* external collaborations, whatever level 455 of innovation (incremental or radical). As explained during interviews with ICD/ITKE 456 teams, new projects in their labs take less and less time because knowledge and 457 technology add-on. There is little communication with biologists or scientific entities in 458 public buildings projects (see section **4.5. Step 2**), hence scientific grounding or 459 technological opportunities would be a worthwhile consideration to push forward further 460 development in biomimetic architecture.
- 461

#### 462 **4.8. Step 5 - Outcome: improved or new design**

Variables	Parameters distribution in percentage		
Integration scale of	31% Shading system   26% Façade element   11% Material   11% Roof		
bioinspiration	21% Envelope   0% Fenestration   0% Wall		
Technology readiness	<b>30% TRL9</b>   27% TRL8   23% TRL7   20% TRL6		
level - TRL			
Comfort	35% Thermal comfort   28% Visual performance   12% Indoor air		
	quality   12% Mechanical stress resistance   14% Other   0% Acoustic		
	quality		
Assessment of energy	<b>63% No</b>   16% Yes   21% NA		
and structural			
performances			
Operational state	74 % Still operating   21% Destroyed   5% Not operating yet		
Main component	26% Polymer   26% Alloys   21% Concrete   11% Wood   11% Textile		
	5% Glass fibre		
Adaptation to stimuli	<b>53% Yes</b>   47% No		
Adaptable to renovation	<b>58% No</b>   42% Yes		

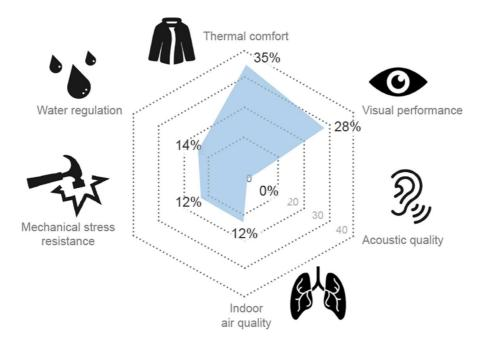
463 **Table 9.** Variables distribution of category *Step 5 – Outcome: improved or new design* for the 19 Bio-BS

464 Spatial scale (classification according [125]) – Some Bio-BS were found hard to classify since the
465 biomimetic system is both embedded in the roof, wall and fenestration (Ids. 9-11, 18-30). These
466 projects were classified as "envelope".

467 TRL – The concept of TRL was defined by the ISO standard 16290:2013 [33]. This concept is widely
468 used in all fields of engineering in order to measure the maturity level of a particular technology.

Assessment of energy and structural performances – This variable specifies if the performance of
the Bio-BS, from an energy and structural point of view, was assessed. Very few quantitative
assessments of the Bio-BS were found and they were all carried out for public building projects
(hygrothermal performance assessment for Ids. 10,13,14 and structural assessment for Id. 23, Table
2).

474 Comfort – The distribution of targeted performance is shown on Figure 9. Thermal and visual
475 comfort were simultaneously addressed since most of the Bio-BS were shading systems. This result is
476 consistent with previous studies [20].



477

478

Figure 9. Distribution of the Bio-BS according to the comfort.

479 **Operational state** – This parameter provided a qualitative evaluation of the biomimetic systems' 480 performance after the building completion. Most of the research pavilions have been destroyed after 481 completion, except BUGA Wood and Fibre pavilions exhibited in Germany in Heilbronn, and the 482 Laga pavilion (Ids. 23, 26-27). Note that their destruction allowed the research teams to test technical 483 performances such as tensile and compressive strength. Adaptation to stimuli – Almost half of the Bio-BS (47%) can adapt over time in response to external stimuli to improve the overall building performance. Referring to the definition of Loonen *et al.*, their adaptation was mostly extrinsic – *adaptation which implies first information retrieving and processing and then, actions to be taken* - rather than intrinsic – *self-adjusting automatically triggered by environmental stimuli* (Ids. 2, 5, 16-17) [125].

489 Main component –Polymer material and metal alloys, used on half of the Bio-BS, were mostly used
 490 for adaptive use, as they can more easily adapt their shape to respond to stimuli,.

491 Adaptable to renovation – None of the Bio-BS were applied to new buildings. However, half of
492 them can easily adapt to existing buildings. For instance, the shading components and adaptive
493 materials could be applied to retrofitted building.

494 Cost – The cost of the solutions was specified for 7 Bio-BS, as shown in Table 10. Results show a 495 wide disparity of costs among office building Bio-BS, i.e. from 900 €/sqm up to 11k €/sqm while building cost average in Europe varies from 960 €/sqm in Moscow, 2 400 €/sqm in Paris and over 3 496 497 350 €/sqm in London [126]. These strong price variations can be explained by the innovative 498 manufacturing process and use of new technologies for Bio-BS. In order to compare and quantify the 499 cost of bioinspiration, further research will have to assess the details of the distribution of costs during 500 the design process (staff time, resources, etc.), during the construction (materials, manufacturing 501 technics) and afterwards (maintenance, renovation, cost of HVCA, etc.).

502	<b>Table 10.</b> Costs of construction ranked in ascending order of cost / floor area according to project use
502	<b>Table 10.</b> Costs of construction fanked in ascending of the of cost / noof area according to project use

Id	Bio-BS	Building use	Floor area (sqm)	Cost (k€)	Cost/floor area (€/sqm)
1	Shadow Pavilion	Pavilion	20	18	900
13	Eastgate Building	Private (office)	55k	30M	545
8	Esplanade theatre	Public (museum)	5.5k	5.5	1 000
15	Nianing church	Private (church)	457	1M	2340
9	Art Sciences Museum	Public (museum)	350k	75	4 655
10	Eden project	Public (green house)	23k	239	10 391
14	Davies Alpine House	Public (green house)	70	800	11 430

503 504

505 The distribution of these variables led to the following observations:

- 506 (i) There is a lack of qualitative data on the Bio-BS. It probably does not help the promotion
  507 of biomimicry as a lever to environmental and energy performance challenges. Since
  508 public authorities have no tangible data, they are not driven to advocate or encourage
  509 (e.g., by grants) public procurement to apply biomimetic approaches. Hopefully, with the
  510 current biomimetics emergence, more effort will be made in the future to provide
  511 performance assessments (in terms of life cycle assessment, comfort, etc.) when
  512 designing Bio-BS.
- 513 (ii) Thermal and visual comfort/performance are the most targeted performances, largely 514 implemented into shading systems, while other regulation parameters are not ensured by 515 the biomimetic design. There is a need for more multifunctional designs for the building 516 skin, covering functions that also have a strong impact on the comfort and the energy 517 efficiency of the building.
- 518 (iii) There was no case of renovation: it implies that possibilities of already existing designs
  519 are not considered enough by renovation stakeholders. This may be linked to points (i)
  520 and (ii); possibilities of multifunctionality are little-known, applied, and assessed.
- 523 **5. Discussion**
- 524

521 522

525 Some joint efforts between research media and public procurement could lead to new development in 526 biomimetics. For public building projects where the available time is fairly often an irreducible 527 constraint, biological progress such as the generation of knowledge, the creation of structuring tools 528 and biological data mining, may considerably help biomimetic design process.

529 Selecting and abstracting the accurate biological model for a biomimetic solution is intricate. Even 530 trained biomimetic practitioners, such as researchers of Stuttgart, need a preselection of groups of 531 organisms with the involvement of biologists to help focus the research project. This approach has 532 shown to stimulate co-discoveries, beneficial for technological breakthroughs and contribution in 533 biological data. Therefore, it would be interesting to apply this multidisciplinary work specifically 534 with a focus on several taxonomic groups at a time, and to assess the effects of hybridization of 535 biological strategies on the design of a biomimetic envelope element with multi-regulation targets and 536 specifications.

As seen in this study, the methodologies and tools used in thein bioinspiration design process are diverse, and yet, the number of projects in the literature reaching a TRL of 6 is low. Despite a high potential for product development, the implementation of Bio-BS elements in practice is challenging. During abstraction and technical feasibility steps, designers have to take into account market specifications, but they should also retrieve feedbacks and experience from the users afterwards, to allow scalable and repeatable models, and avoid successful but unique-application biomimeticdesigns.

In addition, we suggest that addressing multi-regulation requires mechanisms in the early-stage of the design process, assisted with data exploration and structuring tools. Further research from the authors is ongoing and focusing on the development of tools to access to biological data during the design process and help combine different biological strategies.

548

#### 549 **6.** Conclusions

The presented study has given an overview of Bio-BS and their design process. Thirty built Bio-BS were analysed using two complementary methods: a univariate analysis to highlight the main trends of biomimetic design process and a multivariate analysis (MCA) as a complementary analysis to outlined main variables discriminating the different types of Bio-BS. Although recent studies have provided comparative analysis of adaptive biomimetic building skins, an overview, which assesses the correlation between the design process and the final result has been lacking so far. This study is the first qualitative and step-by-step evaluation of the biomimetic design process of existing Bio-BS.

- Results from the multivariate analysis (MCA) outlined two main types of Bio-BS where the final
  design highly depends of the context in which they were designed. The two main groups go as follow:
  (A) Academic projects which present a strong correlation with the biology input in their design
  process; architects, engineers and biologists collaborate closely at an interdisciplinary level.
  The abstraction then the transfer of biomimetic principles into building constructions have
  mostly resulted in some radical innovations.
- (B) Public building projects are mainly characterised by a scarce involvement of biologists
  during the design process and no thorough understanding of biological models. The projects
  used conventional design and construction methods for incremental innovation by improving
  existing building construction systems. The use of a biomimetic approach was motivated to
  provide neutral to positive impact design towards environmental issues, but almost none of
  them assessed the final impact of their implemented design.

The results demonstrated that the integration of biological knowledge has a strong influence on the following design steps and the final result since academic projects resulted in radical innovation whereas public buildings in incremental. These two main groups highlighted the gap between academic research and building applications as discussed by [127] as "the valley of the death".

- 573 Results from the univariate analysis showed that Bio-BS have limitation in:
- 574 (i) Being precisely described for the biomimetic design process.

- 575 (ii) Integrating scientific biological knowledge during the design process since inputs from
  576 biology are mostly based on knowledge for general public (58%). 82% of biomimetic
  577 projects are inspired by a single biological organism which belongs to the kingdoms of
  578 animals (53%) and plants (37%) kingdoms which represent a small part of the diversity of
  579 species on earth.
- 580 (iii) Addressing multi-regulation since 47% of the Bio-BS one function and 30% two
  581 functions. When the Bio-BS addressed more than one function, it is mostly thermal
  582 comfort and visual performance, which are correlated functions. Very few Bio-BS meet
  583 contradictory requirements.
- (iv) Being evaluated with numerical analysis to quantify energy performances (thermal,
  visual, acoustic, mechanics). The authors founded quantitative data for only 16% of the
  Bio-BS.

#### 592 Acknowledgements

593 This research project is funded by the CEEBIOS (French network in biomimetics), the Mecadev 594 MNHN (National Museum of Natural History of Paris), the international cement group VICAT, the 595 ANRT (French National Research Agency) and the international land developer ICADE. We are 596 particularly grateful to the PhD school of the MNHN and the CEEBIOS which founded three weeks 597 of research exchange at the lab ITKE in Stuttgart.

598 The authors would like to express their gratitude to the entire team of ITKE and ICD of the University 599 of Stuttgart for their help to complete the data sheets during three weeks of research visiting of the 600 corresponding authors. This includes the researchers Pr. Jan Knippers (ITKE), Axel Körner (ITKE), 601 Valentin Koslowski (ITKE), Daniel Sonntag (ITKE), Tobias Schwinn (ICD), Niccolò Dambrosio 602 (ICD), Monika Göbel (ICD), Dylan Wood (ICD) and Moritz Dörstelmann (ICD / FibR GmbH), Axel 603 Larsson (ITKE).

604

The authors would like to gratefully acknowledge designers who shared time and data to complete the
analysis of the Bio-BS, reviewed the associated project sheets and enriched discussions. This includes
Mick Pearce (Pearce Partnership), Steven Ware (Art & Build Architect), Tobias Becker (University of
Stuttgart), Karl Daubmann (DAUB), Nicolas Vernoux-Thélot (In Situ Architecture), Mathew Park
(Atelier One).

The authors would also like to thank Hervé Lequay (MAP ARIA, ENSAL), Xavier Marsault (MAP
ARIA, ENSAL), Clara Hozer (MNHN, MECADEV), Eliot Graeff (LCPI), Anneline Letard (LCPI &
CEEBIOS), Kristina Wanieck (Deggendorf Institute of Technology), Pierre-Emmanuel Fayemi
(IKOS), Antoine Dugué (NOBATEK/INEF4), Denis Bruneau (ENSAPBx), Tingting Vogt Wu (I2M)
and Laura Magro (CEEBIOS) for valuable comments.

615

#### 616 Authors declaration of interest

617 The authors confirm that there are no known conflicts of interest associated with this publication and 618 there has been no significant financial support for this work that could have influenced its outcome. 619 None of the sponsors or the co-authors of this research have been closely or remotely involved in the 620 design or construction of the thirty analysed Bio-BS.

- 621
- 622
- 623
- 624
- 625

#### 626 **Credit author statement**

627 Estelle Cruz: conceptualization, investigation, formal analysis, visualization, writing - original draft, 628 Tessa Hubert: conceptualization, investigation, formal analysis, visualization, writing - original 629 draft, Ginaud Chancoco: investigation, Omar Naim: investigation, Natasha Chayaamor-Heil: conceptualisation, investigation, writing- reviewing and editing, Raphaël Cornette: methodology, 630 formal analysis, writing- reviewing and editing; Lidia Badarnah: conceptualization, methodology, 631 writing- reviewing and editing, supervision; Kalina Raskin: conceptualization, methodology, 632 supervision, writing- reviewing and editing; Fabienne Aujard: conceptualization, methodology, 633 634 supervision, writing- reviewing and editing.

## Supplementary data

## A. Interviews

	Case study	Interviewees	Type of interviews or visits (Name of the authors involved)	
		(name, contact, degree/title)		
	Shadow Pavilion	Karl Daubmann k	Email exchanges with T. Hubert	
		Professor	Review and comments on data shee	
		Architect and designer		
	Bloom	Doris Kim Sung	Email exchange with E. Cruz	
		Architect, master's in biology	Review and comments of datasheet	
	Homeostatic facade	Martina Decker	Email exchange with E. Cruz	
		Associate Professor	Review and comments of datasheet	
•	Breathing Skin	Tobias Becker	Email exchange with E. Cruz	
	pavilion	Engineer	Press release sent to the authors for	
			additional information	
	Pho'liage Facade	Steven Ware	Face-to-face interview with E. Cruz	
		Architect	and review of datasheet	
	Umbrella Al Hussein	Mustafa Rasch	Email exchange with E. Cruz and T	
	Mosque	Engineer	Hubert. Review and comments of	
11100440	-		datasheet	
Sierpinski Forest	Sierpinski Forest	Satoshi Sakai	2-months participant observation in	
		Professor	2016 carried out by R. Cruz	
			Review of datasheet	
-	Esplanade Theatre	Michael Wilford	Face-to-face interviews in 2019 and	
	Singapore Art	Architect	visit of the building in 2017 by	
	Centre		Natasha Heil	
-	ArtScience Museum	None	Use of literature only	
	Eden project	Andy Watts	Face-to-face interviews carried out	
		Architect	by Natasha Heil	
-	West German	None since the architect Frei	Use of literature only	
	Pavilion	Otto died in 2015.		
	International	Andy Watts	Face-to-face interviews carried out	
	Terminal	Architect	by Natasha Heil	
	Eastgate Centre Mick Pearce		3-months participant observation in	
		Architect	2016 carried out by R. Cruz	
			Review of data-sheet	

Table A1. Interviewees and associated types of interviews for the 30 Bio-VSBS

Davies Alpine Hou	se Patrick Bellew	Email exchange with E. Cruz
	Engineer	Review and comments of data-sheet
Nianing Church	Nicolas Vernoux-Thélot	Face-to-face interviews carried out
	Architect	by E. Cruz and T. Hubert
HygroScope	Dylan Wood	Face-to-face interviews carried out
		by E. Cruz and T. Hubert during à
HygroSkin		2-weeks participant observation at
		ICD/ITKE
FB Lobster resea	rch M.Sc. Axel Körner	Face-to-face interviews carried out
pavilion	Engineer	by E. Cruz and T. Hubert during à
	1	2-weeks participant observation at
FB Spider resea Pavilion	rch	ICD/ITKE
FB Elytra I resea	rch Professor Jan Knippers	Video interview carried out by E.
pavilion	Engineer	Cruz
FB Elytra II resea pavilion		Face to face interviews corried out
	Niccolò Dambrosio	Face-to-face interviews carried out
FB Moths resea pavilion	rch Architect	by E. Cruz and T. Hubert during à
pavinon		2-weeks participant observation at
FB BUGA Fi	bre	ICD/ITKE
research pavilion		Visit of the BUGA Fibre
SE Sand dollar		Face-to-face interviews carried out
research pavil (Stuttgart, 2011)	ion <b>Sonntag</b> Engineer	by E. Cruz and T. Hubert during à
(Stutigari, 2011)	Lingilieer	2-weeks participant observation at
SE Sand dollar	II	ICD/ITKE
research pavil	ion	
(Stuttgart, 2015-16)		
	Tobias Schwinn rch Architect	
SE LAGA resea pavilion	ren Arenneet	
(Stuttgart, 2014)		
-		
SE BUGA We		
research pavil	ion	
(Heilbronn, 2019)		
SE BUGA Wo	ood Monika Göbel	Face-to-face interviews carried out
research pavil		by E. Cruz and T. Hubert during à
		,

at
ut
à
at

#### B. MCA analysis

#### **B.1.** Principle

Multiple Correspondence Analysis – MCA is a **descriptive** technique of relationships between elements of a large qualitative dataset. It is used to both detect and explore relationships between various qualitative variables in a complex dataset.

MCA is based on simple correspondence analysis (CA) [128]. CA can be applied to a two-way contingency table, leading to a graph that visualizes the association between two categorical variables. In extension, MCA tackles the associations of a large set of variables. To do so, it either uses an indicator matrix, called a complete disjunctive table, or a Burt matrix (presentation of all contingency tables of the variables taken two by two and combined into a single matrix). [129].

The results are modelled as clouds of points in a two-dimensions (or more) Euclidian space and can be graphically interpreted observing the relative positions of all points as well as their distributions for each dimension. The closer to each other, the more similar are variables or individuals.

The principle of the MCA is that all individuals (i.e. the studied Bio-BS) can be summarized in multidimensional spaces: each dimension stands for different variables describing the individuals. More precisely, for each variable (i.e. each question of the data sheet), n-1 axes can be used to describe the correlations between the n modalities (i.e. the answers); as interpreting graphs with more than two to three axes is likely to be more difficult than interpreting a table of dataset, the MCA will project all individuals on a new system of dimensions, while combining the majority of the previous dimensions in the first ones of the new system.

In other words, the first new dimensions will be representative of the correlations between the variables of the dataset, and the other dimensions only represent a small additional amount of information; hence, the results can be summarized in a two-dimensional graphical form.

Hence, MCA is a powerful tool that offers insights on a dataset without the need to make beforehand assumptions on variables correlations. In this study, to reveal unclear patterns and avoid potential biased analyses from the authors, MCA appeared as an alternative to the meta-univariate analysis.

The analysis was performed on the software R [130] using the MCA tool from R package "FactoMineR" [131].

#### **B2.** Results of the MCA

As a reminder, clusters of ICD/ITKE/University of Stuttgart were balanced as four projects during the univariate analysis (section **4. Results** of the article), which reduced the sample of Bio-BS to nineteen rather than thirty ( $n_{cases} = 19$ ). For the MCA, all thirty Bio-BS were considered ( $n_{cases} = 30$ ).

As mentioned, MCA is a descriptive tool. Obtaining robust results preferably requires large data samples (more observations than variables or modalities). However, it does provide information even with a rather small sample. Unlike univariate analysis, missing information was removed from the dataset to avoid potential inaccuracy in the structuration of the dimensions. The following variables were used:

- Active variables All variables from **Table 1** except "Outsourced steps", "Initial biological inspiration obtained through", "Tools for understanding and selection of relevant biological models", Optimization tools".
- Supplementary variables Bio-BS General data (Name, Climate (Köppen), Continent, City, Country, Year of construction, Surface (m<sup>2</sup>), Cost (€/m<sup>2</sup>), Project use, Renovation).

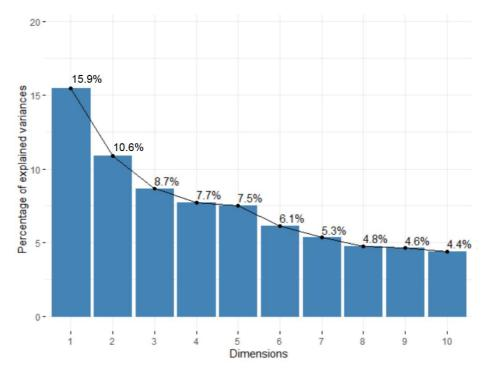
Active variables are used during the MCA while supplementary variables are predicted after the MCA is done. Supplementary data helps understand some behaviours or characterizing variables while only illustrating descriptive data.

The percentage of inertia explained by each MCA dimensions is displayed on Figure B1 (a). Correlations between the variables and MCA principal dimensions, dimensions 1 and 2, are plotted in Figure B1 (b). The inertia of dimensions 1 and 2 respectively are, eigenvalue, 15.5% and 10.9%, for a total of 26.4%.

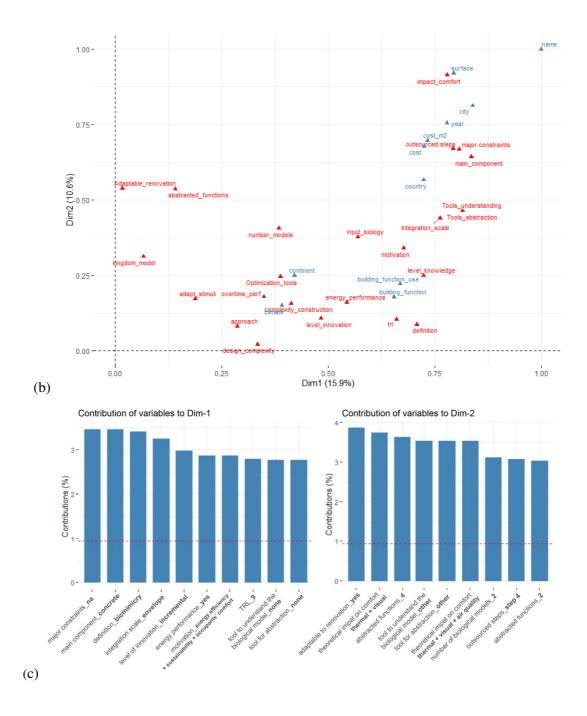
**Figure B1 (b-c)** show the most structuring variables and modalities contributing to both principal dimensions; **Figure B1 (b)** plots the contributions of variables for both dimensions (the closer to 1, the

most contributing), Figure B1 (c) plots the modalities (structuring answers) for dimension 1 then dimension 2 (the red dashed line indicates the expected average value if the contributions were uniform).

Here, the most structuring variables for both dimensions are for instance the motivation of the biomimetic approach (step 1), the type of knowledge (step 2), the major constraints (step 4), the main component (step 5). Note that variables, such as mentioned above from steps 1 and 5 are structuring for both dimensions 1 and 2, while other are structuring for one only, e.g., "variable type of knowledge" for dimension 1. On the contrary, variables (such as the use of a design framework, the biomimetic approach or the model kingdom which inspired the design) had a very small impact on both dimensions (values close to 0). It means they do not structure clusters, either because all answers are equally distributed in a random way correlated to other parameters, or because of common modalities between all variables.



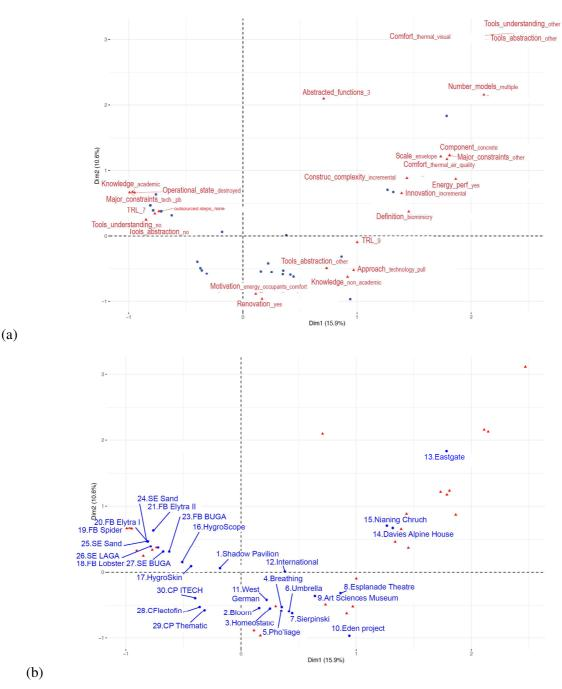




**Figure B1.** (a) Percentages of inertia explained by each MCA dimension (variables in red, supplementary data in steel blue) (b) Correlation between the variables and MCA principal dimensions (Euclidian space, axes from 0 to 1) (c) Total contribution (percentage) to dimension 1 and 2 of modalities.

All thirty Bio-BS projects and the 25 most structuring modalities are plotted on Figure B2:

- Two individuals (here Bio-BS studies by the authors under design process criteria) are similar if they have the same modalities,
- The contributions (displayed on Figure B1) explain the intensity of the presence of a modality on axes.



**Figure B2.** MCA factor maps of all Bio-BS (points) and the 30 most structuring parameters (triangles) (**a**) with the name of the variables, (**b**) with the name of the Bio-BS.

#### **B.3.** Analysis

Two main clusters of similar individuals can be observed on Figure B2:

 <u>Academic research projects group</u>: On the left of the vertical axis, all Bio-BS developed by ICD/ITKE/University of Stuttgart are clustered together. This group is structured by modalities (displayed on Figure B2 (a)) such as: Technical constraints (from variable *major constraints*), Biologists integrated in the design (variable *Inputs in biology*), Knowledge for specialists + Created by specialists or by experimentation during the design process (variable *Level of scientific knowledge*).

 Public building projects group: On the right of the vertical axis are the other Bio-BS, mostly non-academic office building from public procurement, generally structured by: Incremental (variable *Level of innovation*), Low (variable *Construction complexity*), Feasibility (variable *Outsourced steps*).

These individuals are on the other side of the vertical axis; they are different from the ICD/ITKE/University of Stuttgart projects but they also have their own dissimilarities since they are quite spread out on the positive part of Dimension 1. They are differentiated as follows:

- The bottom part (Bloom, Pho'liage, Breathing Skin, etc.) is structured by: N/a (variable *Tools for understanding and selection of relevant biological models*), Thermal + Visual (variable *Comfort*);
- The top part (Eden, Eastgate Building, Alpine House) is structured by: Others (*Tools for understanding and selection of relevant biological models*), Thermal + Visual + Air quality + Other (variable *Comfort*).

Both groups are more described in the following two sections.

## **B.3.1.** Academic research projects description

<u>Individuals</u>: This groups includes Bio-BS from Ids. 16 to 30. Project Shadow Pavilion (Id. 3) can also be included in the following observations since it is also located on the negative side of Dimension 1. These individuals are highly correlated to various modalities, which can help characterize the typology of this cluster.

## Correlations with:

Biologists' inputs: biologists integrated in the design process
Level of scientific knowledge: knowledge for specialists + created by specialists or by experimentation during the design process
Tools for understanding and selection of relevant biological models: none

Tools for abstraction: none

The projects are based on existing specialized knowledge in biology developed by the scientific community. The teams have interdisciplinary collaborations (as a fact, with various biologists for ICD/ITKE/University of Stuttgart, and a botanist for the Bloom pavilion), allowing them to codiscover new properties of living organisms creating mutual benefits between academic research in biology and architecture. In ICD/ITKE, most of the inputs in biology are provided by biologists or groups of biologists strongly collaborating in the early phases of the design process and continually integrated as well thereafter. The group is also characterized by no use at all of tools referenced in the literature for helping step 2 (Understanding of biological principles) and step 3 (Abstraction).

#### Correlations with:

Design construction: high Construction complexity: high Level of innovation: radical Major constraint: technical Operational state: destroyed

The group is mainly characterized by a high construction complexity. In fact, for Ids. 16 to 30, the technological transfer between biology and architecture required advanced modelling tools for parametric design (from the authors interviews, tools such as Grasshopper from Rhinoceros among others). This seems directly correlated with a high construction complexity; the architecture research teams at ICD and ITKE explore new manufacturing methods using robotic assistance, e.g., RP 2015-16 manufacture which combined sewing machines and a robotic arm. The complexity also naturally increases when the construction materials are non-usual for building envelopes (e.g., fibreglass, carbon fibre, hygroscopic wood); quite logically, the underlying main constraint happens to be technical, with a will to transfer deep-abstracted biological models to technologies. In contrast to the other group, this cluster tend to have projects eventually destroyed; it recalls the demonstrative and experimental nature of these projects. In opposition, all the other projects still exist and are operating, whatever the typology of projects, pavilion or tertiary public.

## **B.3.2.** Public building projects description

<u>Individuals</u>: This groups includes Bio-BS from Ids. 1 to 15. The distribution of individuals on the MCA shows a group of projects which are all from public procurement and for most of them implemented (TRL > 9).

# Correlations with:

Main component: concrete Level of innovation: incremental Design complexity: low Construction complexity: low Major constraints: other Outsourced step: feasibility As opposed to the majority of the projects in the first cluster, projects are characterized by a predominant use of concrete as main material, with low design and construction complexities. The major constraints were mainly qualified as 'other' for this group, mostly because the answers were very diverse; types of projects are more eclectic in terms of limitations (time, costs, human resources and objectives).

The feasibility step defined by the authors as Step 4, was more outsourced than for academic research projects. This can be expected for large-scale and implemented projects, since there are regulations in the public construction world.

#### Correlations with:

Tools for understanding and selection of relevant biological models: *other* Comfort: *visual* + *thermal* + *air quality* + *other* Assessment of energy performance: *yes* Level of innovation: *incremental* Level of scientific knowledge: *existing for general public* 

Three projects are offset from both axes on the MCA factor map and correlated with the variables mentioned above: the Eastgate Centre, Davies Alpine and Nianing Church. All of them were inspired from the same systems (termite mounds) but were built years apart, respectively in 1996, 2006 and 2019. The biological transfer is similar for all three cases; thermal draft, passive ventilation and high thermal inertia materials, such as bricks or concrete. Even though thermal draft is a well-known technique for passive ventilation (e.g., windcatchers in West Asia), it was reinterpreted again and implemented differently through to the study of termite mounds, with either intrinsic thermal regulation or separated system. These are not breakthrough innovation, but projects improving already existing systems or building construction with classical material.

The correlation to *Other* (from variable Tools for understanding and selection of relevant biological models) is only due to the Eastgate Centre: indeed, the architect Mick Pearce performed experiments himself on termite mounds to try understanding the involved physical phenomenon. Overall, the cluster is correlated to the modality Existing for general knowledge (variable Level of scientific knowledge), since no biologists were integrated in the designs: either the architects had a strong sensitivity to biology, or they intended to perform ecological architecture. The project Pho'liage remains an exception, since the architect Steven Ware, which led the project, happens to have a biology degree from previous studies.

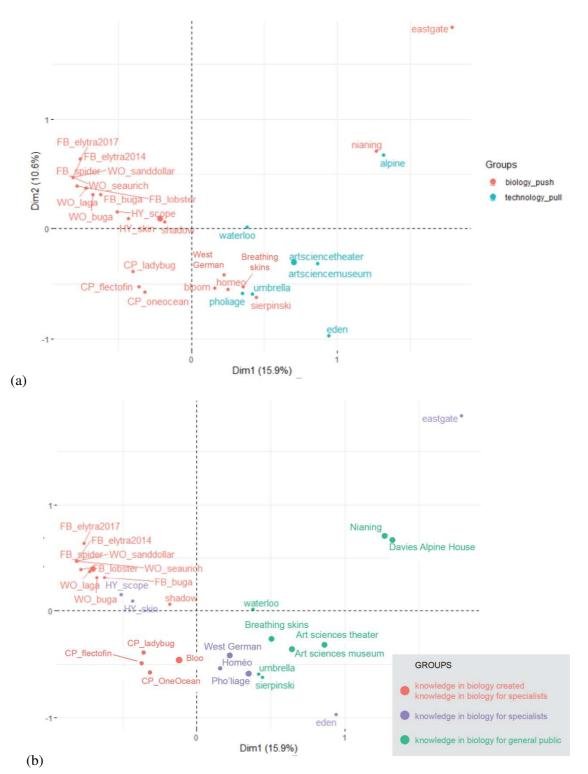
The observed sprawl on the MCA factor map is also correlated the comfort: unlike the majority of the other projects, which "only" improve thermal and/or visual aspects through bio-inspiration, Nianing Church, Eastgate Centre, the Eden project, and Davis Alpine include other parameters such as water regulation (relative humidity). Out of 14 projects included in this cluster, only the latter three assessed the final performance of their design: the Eastgate Centre, the Eden project, and Davis Alpine.

#### Conclusion

The MCA put forward two main typologies of projects, opposed by different modalities. Since these modalities are based on variables defined following the standard ISO design process (section **2.2. Design process** in the article), they give clues on differences and similarities between projects and the design output, as well as the involved key steps of the design process.

MCA have shown relevant information for each step, such as:

- Step 1 (Functional analysis) As shown on **Figure B.3** (a), the majority of projects have a technology pull approach, apart from some public projects.
- Step 2 (Understanding of biological principles) Research projects necessarily include biologists in the process. They do not use specific tools for this step since they rely on scientific knowledge and interdisciplinary collaborations. The public projects do not use tools either: they seem to be divided between punctually seeking advice from biologists and no interaction at all (see **Figure B.3 (b)**).
- Step 3 (Abstraction) Incremental innovation is very common for the second group.
- Step 4 (Feasibility) Design and construction complexities are clearly opposed between both groups.
- Step 5 (Outcome) The main components are standard in public/private building projects while uncommon materials, such as carbon fibre, seems more appropriate to academic/research projects. Likewise, research projects are more correlated to radical innovation than commissioned projects, which tend to rely more on incremental development.



**Figure B.3.** Factor maps of individuals distinguished by modalities for the variable (a) Approach and (b) Biologists' inputs.

## References

- [1] M. H.-O. R. from http://www. iea. org/publications and 2012, "Technology Roadmap: Energy Efficient Envelopes."
- [2] Lidia Badarnah, "Towards the linving envelopes: biomimetics for building envelopes," 2012.
- [3] T. Herzog, R. Krippner, and W. Lang, Facade construction manual. .
- [4] ISO 18458:2015 Biomimetics -- Terminology, concepts and methodology. .
- J. F. V. Vincent, O. A. Bogatyreva, N. R. Bogatyrev, A. Bowyer, and A. K. Pahl, "Biomimetics: Its practice and theory," *J. R. Soc. Interface*, vol. 3, no. 9, pp. 471–482, 2006, doi: 10.1098/rsif.2006.0127.
- [6] M. Pawlyn, *Biomimicry in Architecture*. 2011.
- K. Al-Obaidi, M. Ismail, ... H. H.-... and S. E., and 2017, "Biomimetic building skins: An adaptive approach," *Elsevier*, Accessed: Sep. 17, 2019. [Online]. Available: https://www.sciencedirect.com/science/article/pii/S1364032117306640.
- [8] M. Pedersen Zari, "Ecosystem services analysis: Mimicking ecosystem services for regenerative urban design," *Int. J. Sustain. Built Environ.*, vol. 4, no. 1, pp. 145–157, Jun. 2015, doi: 10.1016/J.IJSBE.2015.02.004.
- [9] J. Knippers, T. Speck, and K. G. Nickel, "Biomimetic Research: A Dialogue Between the Disciplines," 2016, pp. 1–5.
- [10] P. Gruber, "Biomimetics in Architecture [ Architekturbionik ]," no. June, 2011.
- [11] G. Pohl and W. Nachtigall, "Products and Architecture: Examples of Biomimetics for Buildings," in *Biomimetics for Architecture & Design*, Cham: Springer International Publishing, 2015, pp. 179–312.
- T. A. Lenau, A.-L. Metze, and T. Hesselberg, "Paradigms for biologically inspired design," vol. 1059302, no. March 2018, p. 1, 2018, doi: 10.1117/12.2296560.
- [13] "COST Action TU1403 Adaptive Facades Network Webpage of COST Action TU1403." http://tu1403.eu/ (accessed Mar. 12, 2020).
- P. M.- Buildings 2017, "EU support for innovation and market uptake in smart buildings under the horizon 2020 framework programme," *mdpi.com*, Accessed: Apr. 03, 2020. [Online]. Available: https://www.mdpi.com/2075-5309/7/4/105.
- [15] J. S. Turner, "Homeostasis is the key to the intelligent building," *Intell. Build. Int.*, vol. 8, no. 2, pp. 150–154, 2016, doi: 10.1080/17508975.2015.1042958.
- [16] I. Mazzoleni, 2011, "Biomimetic Envelopes: Investigating Nature to Design Buildings," *researchgate.net*, Accessed: Nov. 04, 2019. [Online]. Available: https://www.researchgate.net/profile/Janet\_Kuebler/publication/257874381\_JE\_Kubler\_2011\_ Teaching\_Biomimicry\_in\_Interdisciplinary\_Bioscience\_Courses\_Proceedings\_of\_the\_Biomimicry\_Institute\_Higher\_Education\_Conference\_available\_from\_the\_Biomimicry\_Institute.

- P. Gruber and S. Gosztonyi, "Skin in architecture: towards bioinspired facades," *Trans. Ecol. Environ.*, vol. 138, pp. 1743–3541, 2010, doi: 10.2495/DN100451.
- [18] J. Knippers, K. G. Nickel, and T. Speck, *Biomimetic research for architecture and building construction : biological design and integrative structures*. Springer, 2016.
- [19] S. Schleicher, G. Kontominas, T. Makker, I. T.- Biomimetics, 2019, "Studio One: A New Teaching Model for Exploring Bio-Inspired Design and Fabrication," *mdpi.com*, Accessed: Nov. 14, 2019. [Online]. Available: https://www.mdpi.com/2313-7673/4/2/34.
- [20] A. Kuru, P. Oldfield, S. Bonser, and F. Fiorito, "Biomimetic adaptive building skins: Energy and environmental regulation in buildings," *Energy Build.*, vol. 205, p. 109544, 2019, doi: 10.1016/j.enbuild.2019.109544.
- [21] M. López, R. Rubio, S. Martín, and Ben Croxford, "How plants inspire façades. From plants to architecture: Biomimetic principles for the development of adaptive architectural envelopes," *Renew. Sustain. Energy Rev.*, vol. 67, pp. 692–703, 2017, doi: 10.1016/j.rser.2016.09.018.
- [22] K. Wanieck, P. E. Fayemi, N. Maranzana, C. Zollfrank, and S. Jacobs, "Biomimetics and its tools," *Bioinspired, Biomim. Nanobiomaterials*, vol. 6, no. 2, pp. 53–66, 2016, doi: 10.1680/jbibn.16.00010.
- [23] L. Badarnah and U. Kadri, "A methodology for the generation of biomimetic design concepts," Archit. Sci. Rev., vol. 58, no. 2, pp. 120–133, Apr. 2015, doi: 10.1080/00038628.2014.922458.
- [24] E.; Graeff, N.; Maranzana, and A. Aoussat, "Engineers' and Biologists' Roles during Biomimetic Design Processes, Towards a Methodological Symbiosis," *cambridge.org*, pp. 5– 8, 2019, doi: 10.1017/dsi.2019.35.
- [25] L. Badarnah, "Form Follows Environment: Biomimetic Approaches to Building Envelope Design for Environmental Adaptation," *mdpi.com*, doi: 10.3390/buildings7020040.
- [26] P. Gruber, "Biomimetics in Architecture[Architekturbionik]," 2011.
- [27] M. L. Fernández, R. Rubio, and S. M. González, "Architectural envelopes that interact with their environment," *Conf. Exhib. - 2013 Int. Conf. New Concepts Smart Cities Foster. Public Priv. Alliances, SmartMILE 2013*, no. November 2015, 2013, doi: 10.1109/SmartMILE.2013.6708189.
- [28] K. M. Al-Obaidi, M. Azzam Ismail, H. Hussein, and A. M. Abdul Rahman, "Biomimetic building skins: An adaptive approach," *Renewable and Sustainable Energy Reviews*. 2017, doi: 10.1016/j.rser.2017.05.028.
- [29] N. Svendsen, 2019, "How does biologically inspired design cope with multi-functionality?," *designsociety.org*, Accessed: Aug. 05, 2020. [Online]. Available: https://www.designsociety.org/publication/42038/How+does+biologically+inspired+design+c ope+with+multi-functionality%3F.
- [30] N. Chayaamor-Heil and N. Hannachi-Belkadi, "Towards a Platform of Investigative Tools for

Biomimicry as a New Approach for Energy-Efficient Building Design," *mdpi.com*, doi: 10.3390/buildings7010019.

- [31] L. Badarnah, "Form follows environment: Biomimetic approaches to building envelope design for environmental adaptation," *Buildings*, vol. 7, no. 2, 2017, doi: 10.3390/buildings7020040.
- [32] A. Kuru, P. Oldfield, S. Bonser, F. F.- Buildings, 2020, "A Framework to Achieve Multifunctionality in Biomimetic Adaptive Building Skins," *mdpi.com*, Accessed: Sep. 02, 2020. [Online]. Available: https://www.mdpi.com/2075-5309/10/7/114.
- [33] "ISO ISO 16290:2013 Space systems Definition of the Technology Readiness Levels (TRLs) and their criteria of assessment." https://www.iso.org/standard/56064.html (accessed Feb. 13, 2020).
- [34] R. Loonen *et al.*, "Design for façade adaptability: Towards a unified and systematic characterization," *10th Conf. Adv. Build. Ski.*, 2015.
- [35] "Transregio | SFB TRR 141 | Biological Design and integrative structures." https://www.trr141.de/ (accessed Jul. 19, 2020).
- [36] "COST Action TU1403 Adaptive Facades Network Webpage of COST Action TU1403." https://tu1403.eu/ (accessed Dec. 02, 2020).
- [37] S. Gosztonyi and P. Gruber, "BioSkin Research potentials for biologically inspired energy efficient façade components and systems," *Potentials*, no. January, pp. 1–5, 2013.
- [38] "Shadow Pavilion daub-lab." https://www.daub-lab.com/Shadow-Pavilion (accessed Mar. 14, 2020).
- [39] "Shadow Pavilion Informed by Biomimicry / Ply Architecture eVolo | Architecture Magazine." http://www.evolo.us/shadow-pavilion-informed-by-biomimicry-ply-architecture/ (accessed Mar. 14, 2020).
- [40] "Shadow Pavilion / PLY Architecture | ArchDaily."
   https://www.archdaily.com/192699/shadow-pavilion-ply-architecture/ (accessed Mar. 14, 2020).
- [41] R. M. Fortmeyer and C. D. (Charles D. Linn, *Kinetic architecture: designs for active envelopes.*.
- [42] "Bloom | DOSU Studio." https://www.dosu-arch.com/bloom (accessed Mar. 14, 2020).
- [43] "Doris Kim Sung: Metal that breathes | TED Talk." https://www.ted.com/talks/doris\_kim\_sung\_metal\_that\_breathes (accessed Mar. 14, 2020).
- [44] M. Decker, "Emergent futures: nanotechology and emergent materials in architecture," *(Conference Tectonics Teach. Build. Technol. Educ. Soc. (BTES))*, no. January 2013, 2013.
- [45] D. Yeadon, "Homeostatic Façade System," 2010.
- [46] *Material transformations: Martina Decker at TEDxNJIT YouTube*. TEDxNJIT, 2014.
- [47] "breathing skins technology breathing skins." https://www.breathingskins.com/ (accessed Mar. 14, 2020).

- [48] "CIRC-IARC Lyon International Agency for Research on Cancer | Art and Build Architect." https://www.artbuild.eu/projects/laboratories/circ-iarc-lyon-international-agency-researchcancer (accessed Mar. 14, 2020).
- [49] B. Architectes, L. Identité, and B. Pearl, A rchiSTORM. .
- [50] "Tensinet." https://www.tensinet.com/index.php/component/tensinet/?view=project&id=4114 (accessed Mar. 14, 2020).
- [51] "Startseite SL Rasch." https://www.sl-rasch.com/de/ (accessed Mar. 14, 2020).
- [52] S. Ikegami, K. Umetani, E. Hiraki, S. Sakai, and S. Higashino, "Feasibility study of fractal-fin heat sink for improving cooling performance of switching power converters," 2019, doi: 10.1109/INTLEC.2018.8612377.
- [53] S. Sakai *et al.*, "Sierpinski's forest: New technology of cool roof with fractal shapes," *Energy Build.*, 2012, doi: 10.1016/j.enbuild.2011.11.052.
- [54] S. Sakai, "Urban Heat Island and Fractal Sunshade," 2016, pp. 1–15.
- [55] "Singapore Arts Center Esplanade Theatres on the Bay e-architect." https://www.e-architect.co.uk/singapore/singapore-arts-center (accessed Mar. 14, 2020).
- [56] "Singapore Arts Centre atelier one." http://www.atelierone.com/singapore-arts-centre (accessed Mar. 14, 2020).
- [57] "Safdie Architects." https://www.safdiearchitects.com/projects/marina-bay-sands-artsciencemuseum (accessed Mar. 14, 2020).
- [58] "Marina Bay Sands ArtScience Museum in full bloom Arup." https://www.arup.com/newsand-events/marina-bay-sands-artscience-museum-in-full-bloom (accessed Mar. 14, 2020).
- [59] "Space Structures 5 Google Books." https://books.google.fr/books?hl=en&lr=&id=2mu5TN1Kvv8C&oi=fnd&pg=PA245&dq=ede n+project+grimshaw&ots=Gg8lkbBf2V&sig=liq3kOqmk17cj\_Qd\_lBAEiKr9G4&redir\_esc=y #v=onepage&q=eden project grimshaw&f=false (accessed Mar. 14, 2020).
- [60] N. Grimshaw, "Eden Project for the Eden Project Ltd. in Cornwall, United Kingdom," 2001,
   Accessed: Nov. 14, 2019. [Online]. Available: https://openscholarship.wustl.edu/cgi/viewcontent.cgi?article=1122&context=bcs.
- [61] R. Jones, "Eden Project," *Education*, vol. 58, no. 2, pp. 515–521, 2005.
- [62] "Top eco visitor attraction rainforest, gardens & educational charity Eden Project Cornwall UK." https://www.edenproject.com/ (accessed Mar. 14, 2020).
- [63] J. Knippers, "From Minimal Surfaces to Integrative Structures The SFB-TRR 141 in the Light of the Legacy of Frei Otto and the SFB 230 'Natürliche Konstruktionen," 2016, pp. 7– 10.
- [64] B. Burkhardt, "Natural structures the research of Frei Otto in natural sciences," *Int. J. Sp. Struct.*, vol. 31, no. 1, pp. 9–15, Mar. 2016, doi: 10.1177/0266351116642060.
- [65] P. Drew, Frei Otto: form and structure. Westview Press, 1976.

- [66] "International Terminal Waterloo Projects Grimshaw Architects." https://grimshaw.global/projects/international-terminal-waterloo/ (accessed Mar. 14, 2020).
- [67] "Blue 01: Water, Energy and Waste by Grimshaw issuu." https://issuu.com/grimshawarchitects/docs/blue\_01 (accessed Mar. 14, 2020).
- [68] Mick Pearce, "Eastgate Building Harare." http://www.mickpearce.com/Eastgate.html (accessed Feb. 18, 2019).
- [69] J. Turner, R. S.-F. I. C. on Industrialized, 2008, "Beyond biomimicry: What termites can tell us about realizing the living building," *core.ac.uk*, Accessed: Sep. 17, 2019. [Online]. Available: https://core.ac.uk/download/pdf/79077468.pdf#page=247.
- [70] D. J. Brown *et al.*, "The arup journal 4/1997," pp. 1–24, 1997.
- [71] "Environment Davies' Alpine House." https://daviesalpinehouse.weebly.com/environment.html (accessed Mar. 14, 2020).
- [72] P. Bellew, "Going Underground," no. 28, pp. 41–46, 2006.
- [73] "CHURCH NIANING | IN SITU architecture Rethinking The Future Awards." https://awards.re-thinkingthefuture.com/gada-winners-2019/church-nianing-in-situarchitecture/ (accessed Mar. 14, 2020).
- [74] "IN SITU Architecture : Project." http://www.insitu-architecture.net/en/projets/12404church.html# (accessed Mar. 14, 2020).
- [75] A. Menges and S. Reichert, "Performative Wood: Physically Programming the Responsive Architecture of the *HygroScope* and HygroSkin Projects," *Archit. Des.*, vol. 85, no. 5, pp. 66–73, Sep. 2015, doi: 10.1002/ad.1956.
- [76] "HygroScope: Meteorosensitive Morphology | achimmenges.net."http://www.achimmenges.net/?p=5083 (accessed Mar. 14, 2020).
- [77] D. Correa, O. D. Krieg, A. Menges, and S. Reichert, "HygroSkin: A prototype project for the development of a constructional and climate responsive architectural system based on the elastic and hygroscopic properties of," 2013, Accessed: Jun. 29, 2018. [Online]. Available: http://papers.cumincad.org/cgi-bin/works/Show?acadia13\_033.
- [78] ITKE, "HygroSkin: Meteorosensitive Pavilion | Institute for Computational Design and Construction." http://icd.uni-stuttgart.de/?p=9869 (accessed Nov. 14, 2018).
- [79] D. Correa, O. D. Krieg, A. Menges, and S. Reichert, "HygroSkin: A Climate Responsive Prototype Project Based on the Elastic and Hygroscopic Properties of Wood," *ACADIA 2013 Adapt. Archit.*, pp. 33–42, 2013, Accessed: Oct. 25, 2017. [Online]. Available: http://papers.cumincad.org/data/works/att/acadia13\_033.content.pdf.
- [80] "ICD/ITKE Research Pavilion 2012 | achimmenges.net." http://www.achimmenges.net/?p=5561 (accessed Mar. 14, 2020).
- [81] J. Knippers, R. La Magna, A. Menges, S. Reichert, T. Schwinn, and F. Waimer, "ICD/ITKE Research Pavilion 2012: Coreless filament winding based on the morphological principles of

an arthropod exoskeleton," Archit. Des., vol. 85, no. 5, pp. 48–53, Sep. 2015, doi: 10.1002/ad.1953.

- [82] A. Menges and J. Knippers, "ICD/ITKE research pavilion 2012," 2012, Accessed: Mar. 14, 2020.
   [Online]. Available: https://repositorio-aberto.up.pt/bitstream/10216/74922/2/44648.pdf#page=85.
- [83] "ICD/ITKE Research Pavilion 2014-15 | achimmenges.net." http://www.achimmenges.net/?p=5814 (accessed Mar. 14, 2020).
- [84] M. Doerstelmann *et al.*, "ICD/ITKE Research Pavilion 2014-15: Fibre placement on a pneumatic body based on a water spider web," *Archit. Des.*, vol. 85, no. 5, pp. 60–65, Sep. 2015, doi: 10.1002/ad.1955.
- T. van de Kamp, M. Doerstelmann, T. dos Sanots Rolo, T. Baumbach, A. Menges, and J. [85] Knippers, "Beetle Elytra as Role Models for Lightweight Building Construction," Entomol. Available: heute, vol. 27, no. November, pp. 149–158, 2015, [Online]. https://www.researchgate.net/profile/Thomas Van de Kamp/publication/283501351 Beetle elytra\_as\_role\_models\_for\_lightweight\_building\_construction/links/563b715c08ae45b5d2868 0be.pdf.
- [86] M. Doerstelmann, J. Knippers, A. Menges, S. Parascho, M. Prado, and T. Schwinn, "ICD/ITKE Research Pavilion 2013-14: Modular Coreless Filament Winding Based on Beetle Elytra," *Archit. Des.*, vol. 85, no. 5, pp. 54–59, Sep. 2015, doi: 10.1002/ad.1954.
- [87] M. Prado, 2017, "Elytra Filament Pavilion: Robotic Filament Winding for Structural Composite Building Systems," *JSTOR*, Accessed: Mar. 04, 2019. [Online]. Available: https://www.jstor.org/stable/pdf/j.ctt1n7qkg7.35.pdf.
- [88] "Elytra Filament Pavilion climate maps." http://www.elytra-pavilion.com/#movement (accessed Mar. 14, 2020).
- [89] "ICD/ITKE Research Pavilion 2016-17 | achimmenges.net." http://www.achimmenges.net/?p=19995 (accessed Mar. 14, 2020).
- [90] J. Solly, 2018, "ICD/ITKE Research Pavilion 2016/2017: integrative design of a composite lattice Cantilever," *ingentaconnect.com*, Accessed: Mar. 14, 2020. [Online]. Available: https://www.ingentaconnect.com/content/iass/piass/2018/00002018/0000008/art00009.
- [91] "BUGA Fibre Pavilion 2019 | achimmenges.net." http://www.achimmenges.net/?p=21027 (accessed Mar. 14, 2020).
- [92] J. Solly *et al.*, "The skeleton of the sand dollar as a biological model for segmented shells in building construction View project ICD/ITKE Research Pavilion 2016/2017: Integrative Design of a Composite Lattice Cantilever." Accessed: Mar. 14, 2020. [Online]. Available: https://www.researchgate.net/publication/326606101.
- [93] "ICD/ITKE Research Pavilion 2011 | achimmenges.net." http://www.achimmenges.net/?p=5123 (accessed Mar. 14, 2020).

- [94] O. D. Krieg, K. Dierichs, S. Reichert, T. Schwinn, and A. Menges, "Performative Architectural Morphology Robotically manufactured biomimetic finger-joined plate structures," 2011. Accessed: Mar. 14, 2020. [Online]. Available: http://icd.uni-stuttgart.de.
- [95] "ICD/ITKE Research Pavilion 2015-16 | achimmenges.net." http://www.achimmenges.net/?p=5822 (accessed Mar. 14, 2020).
- [96] "Landesgartenschau Exhibition Hall | Institute for Computational Design and Construction | University of Stuttgart." https://www.icd.uni-stuttgart.de/projects/landesgartenschauexhibition-hall/ (accessed Mar. 14, 2020).
- [97] D. Garufi, 2019, "Fibrous Joints for Lightweight Segmented Timber Shells," books.google.com, Accessed: Mar. 14, 2020. [Online]. Available: https://books.google.com/books?hl=en&lr=&id=zbHQDwAAQBAJ&oi=fnd&pg=PT52&dq=I CD/ITKE+LAGA&ots=4Xd6NeKdmv&sig=sjHp4YyD7t2mfhgeiU\_U65iZMHM.
- [98] "BUGA Wood Pavilion 2019 | achimmenges.net." http://www.achimmenges.net/?p=20987 (accessed Mar. 14, 2020).
- [99] D. Sonntag *et al.*, "Lightweight segmented timber shell for the Bundesgartenschau 2019 in Heilbronn," 2019.
- [100] J. Lienhard, 2011, "Flectofin: a hingeless flapping mechanism inspired by nature," *iopscience.iop.org*, Accessed: Jan. 28, 2019. [Online]. Available: http://iopscience.iop.org/article/10.1088/1748-3182/6/4/045001/meta.
- [101] J. Lienhard *et al.*, "Flectofin: A hingeless flapping mechanism inspired by nature Flectofin: a hingeless flapping mechanism inspired by nature," *BIOINSPIRATION & BIOMIMETICS Bioinsp. Biomim*, vol. 6, pp. 45001–45008, 2011, doi: 10.1088/1748-3182/6/4/045001.
- [102] T. Speck, J. Knippers, and O. Speck, "Self-X Materials and Structures in Nature and Technology: Bio-inspiration as a Driving Force for Technical Innovation," *Archit. Des.*, vol. 85, no. 5, pp. 34–39, Sep. 2015, doi: 10.1002/ad.1951.
- [103] K. Schinegger, S. Rutzinger, M. Oberascher, G. Weber, soma (Firm)., and K. Expo (International Exhibitions Bureau) (2012: Yŏsu-si, Soma: theme pavilion Expo Yeosu: One ocean..
- [104] "One Ocean, Thematic Pavilion EXPO 2012 / soma | ArchDaily." https://www.archdaily.com/236979/one-ocean-thematic-pavilion-expo-2012-soma/ (accessed Mar. 14, 2020).
- [105] J. Knippers, et al. 2018, "The ITECH approach: Building (s) to learn," *ingentaconnect.com*, Accessed: Dec. 02, 2019. [Online]. Available: https://www.ingentaconnect.com/content/iass/piass/2018/00002018/00000010/art00006.
- [106] "ITECH Research Demonstrator 2018-19 | Institute for Computational Design and Construction | University of Stuttgart." https://www.icd.uni-stuttgart.de/projects/itech-

research-demonstrator-2018-19/ (accessed Mar. 14, 2020).

- [107] "CEEBIOS Centre d'études et d'expertises en biomimétisme." https://ceebios.com/ (accessed Aug. 05, 2020).
- [108] S. Attia *et al.*, "Overview and future challenges of nearly zero energy buildings (nZEB) design in Southern Europe," *Energy Build.*, vol. 155, pp. 439–458, 2017, doi: 10.1016/j.enbuild.2017.09.043.
- [109] O. Speck, D. Speck, R. Horn, J. Gantner, and K. P. Sedlbauer, "Biomimetic bio-inspired biomorph sustainable? An attempt to classify and clarify biology-derived technical developments," *Bioinspiration and Biomimetics*, vol. 12, no. 1, Feb. 2017, doi: 10.1088/1748-3190/12/1/011004.
- [110] F. Antony, R. Grießhammer, T. Speck, and O. Speck, "Sustainability assessment of a lightweight biomimetic ceiling structure," *Bioinspiration & Biomimetics Bioinspir. Biomim*, vol. 9, no. 1, p. 15, Mar. 2014, doi: 10.1088/1748-3182/9/1/016013.
- [111] O. Speck, D. Speck, R. Horn, J. Gantner, and K. P. Sedlbauer, "Biomimetic bio-inspired biomorph sustainable? An attempt to classify and clarify biology-derived technical developments," *Bioinspir. Biomim.*, vol. 12, no. 1, p. 011004, Jan. 2017, doi: 10.1088/1748-3190/12/1/011004.
- [112] E. Graeff, N. Maranzana, and A. Aoussat, "Science Arts & Métiers (SAM) Biomimetics, where are the biologists?," *Taylor Fr.*, vol. 30, no. 8–9, pp. 289–310, Sep. 2019, doi: 10.1080/09544828.2019.1642462.
- [113] P. Fayemi, et al, 2017, "Biomimetics: process, tools and practice," *iopscience.iop.org*, Accessed: Nov. 04, 2019. [Online]. Available: https://iopscience.iop.org/article/10.1088/1748-3190/12/1/011002/pdf.
- [114] J. Turner and R. Soar, "Beyond biomimicry: What termites can tell us about realizing the living building," *digital.library.adelaide.edu.au*, Accessed: Feb. 12, 2018. [Online]. Available: https://digital.library.adelaide.edu.au/dspace/bitstream/2440/84302/2/hdl\_84302.pdf#page=24 7.
- [115] K. Wanieck Dipl-Biol, N. Maranzana Assistant Professor, C. Zollfrank Professor, and S. Jacobs Assistant Professor, "Biomimetics and its tools," *icevirtuallibrary.com*, vol. 6, no. 2, pp. 53–66, Aug. 2016, doi: 10.1680/jbibn.16.00010.
- [116] G. Lecointre and H. Le Guyader, *The tree of life: a phylogenetic classification*. 2006.
- [117] Y. M. Bar-On, R. Phillips, and R. Milo, "The biomass distribution on Earth," Proc. Natl. Acad. Sci. U. S. A., 2018, doi: 10.1073/pnas.1711842115.
- [118] A. D. Chapman, "Numbers of Living Species in Australia and the World," *Heritage*, vol. 2nd, no. September, p. 84, 2009, doi: 10.1177/135.
- [119] H. Tsuiki and Y. Tsukamoto, "Imaginary Hypercubes," 2014, pp. 173–184.
- [120] B. W. Tour, "Estelle Cruz Biomimicry World Tour," pp. 1–4, 2016.

- [121] N. Svendsen and T. A. Lenau, "How does biologically inspired design cope with multifunctionality?," *Proc. Int. Conf. Eng. Des. ICED*, vol. 2019-Augus, no. AUGUST, pp. 349– 358, 2019, doi: 10.1017/dsi.2019.38.
- [122] L. Badarnah, "Towards the LIVING envelopes: Biomimetics for building envelope adaptation," 2012.
- [123] A. Kuru, P. Oldfield, S. Bonser, and F. Fiorito, "A framework to achieve multifunctionality in biomimetic adaptive building skins," *Buildings*, vol. 10, no. 10, 2020, doi: 10.3390/BUILDINGS10070114.
- [124] J. E. Dutton, "The Adoption of Radical and Incremental Innovations: An Empirical Analysis," *researchgate.net*, vol. 32, no. 11, pp. 1422–1433, Nov. 1986, doi: 10.1287/mnsc.32.11.1422.
- [125] R. Loonen, J. Rico-Martinez, ... F. F.-P. 10th E., and U. 2015, "Design for façade adaptability–Towards a unified and systematic characterization," *research.tue.nl*, 2015, Accessed: Jan. 29, 2019. [Online]. Available: https://research.tue.nl/files/8287122/15\_abs\_loonen.pdf.
- [126] "• Cost of building in selected European cities 2018 | Statista." https://www.statista.com/statistics/898188/cost-of-building-in-selected-european-cities/ (accessed Apr. 03, 2020).
- [127] J. Chirazi, K. Wanieck, P. Fayemi, C. Z.-A. Sciences, 2019, "What Do We Learn from Good Practices of Biologically Inspired Design in Innovation?," *mdpi.com*, Accessed: Apr. 03, 2020.
   [Online]. Available: https://www.mdpi.com/2076-3417/9/4/650.
- [128] M. Greenacre, J. Blasius, and J. Blasius, Multiple Correspondence Analysis and Related Methods. Chapman and Hall/CRC, 2006.
- [129] O. Nenadić and M. Greenacre, "Correspondence analysis in R, with two- and threedimensional graphics: The ca package," J. Stat. Softw., 2007, doi: 10.18637/jss.v020.i03.
- [130] R. R Development Core Team, *R: A Language and Environment for Statistical Computing*. 2011.
- [131] S. Lê, J. Josse, A. Rennes, and F. Husson, "FactoMineR: An R Package for Multivariate Analysis," 2008. Accessed: Apr. 03, 2020. [Online]. Available: http://www.jstatsoft.org/.

Figure 1. Biomimetic design process. (a) technology pull, (b) biology push. Adapted with permission Figure 2. Overview of the 30 Bio-BS. With permission from: (1) © PLY Architecture, (2) © DO SU Studio Architecture, (3) O Decker Yeadon LLC, (4) O Tobias Becker, (5) O Art and Build, (6) O SL Rasch, (7) Estelle Cruz CC0 Creative Commons, (8) © Tom Ravenscroft, (9) © Tom Ravenscroft, (10) CC0 Creative Commons Licence, (11) © Frei Otto, (12) CC0 Creative Commons Licence, (13) © ARUP, (14) © Oast House Archive, (15) Regis L'Hostis, (16-30) © ICD/ITKE University of Figure 3. MCA maps of all Bio-BS (blue points) and the 30 parameters (red triangles) (a) with the name of the Bio-BS, (b) with the name of the variable. All studied Bio-BS can be summarized in multidimensional spaces: each dimension stands for different variables describing the individuals. The first two dimensions, with here a total eigenvalue of 26.4%, can be considered representative of the correlations between the variables of the dataset. See supplementary data B. MCA Analysis for 

Table 1. Full overview of the variables of analysis clustered in seven categories         6
Table 2. Full overview of the thirty Bio-BS comparative information collected from literature and
interviews
Table 3. Variables distribution of category Context for the 19 Bio-BS
Table 4. Variables distribution of category Biologically-inspired design process for the 19 Bio-BS.14
Table 5. Variables distribution of category Step 1 – Functional analysis for the 19 Bio-BS
Table 6. Variables distribution of category Step 2 – Understanding of biological concepts for the 19
Bio-BS
<b>Table 7.</b> Variables distribution of category Step 3 – Abstraction for the 19 Bio-BS         21
Table 8. Variables distribution of category Step 4 – Feasibility and prototyping for the 19 Bio-BS22
Table 9. Variables distribution of category Step 5 - Outcome: improved or new design for the 19 Bio-
BS
Table 10. Costs of construction ranked in ascending order of cost / floor area according to project use