

Involvement of MtABI5 in the acquisition of desiccation tolerance in Medicago truncatula seeds and seedlings: characterization of potential new targets

Julia Zinsmeister, Emmanuel Terrasson, Julia Buitink, Karima Righetti, Benoît Ly Vu, Sandra Pelletier, Olivier Leprince

▶ To cite this version:

Julia Zinsmeister, Emmanuel Terrasson, Julia Buitink, Karima Righetti, Benoît Ly Vu, et al.. Involvement of MtABI5 in the acquisition of desiccation tolerance in Medicago truncatula seeds and seedlings: characterization of potential new targets. New Frontiers in Anhidrobiosis, Mar 2014, Pornichet, France. 10.13140/RG.2.2.14923.92961. hal-03226311

HAL Id: hal-03226311

https://hal.science/hal-03226311

Submitted on 14 May 2021

HAL is a multi-disciplinary open access archive for the deposit and dissemination of scientific research documents, whether they are published or not. The documents may come from teaching and research institutions in France or abroad, or from public or private research centers. L'archive ouverte pluridisciplinaire **HAL**, est destinée au dépôt et à la diffusion de documents scientifiques de niveau recherche, publiés ou non, émanant des établissements d'enseignement et de recherche français ou étrangers, des laboratoires publics ou privés.



Involvement of *MtABI5* in the acquisition of desiccation tolerance in *Medicago truncatula* seeds and seedlings: identification of potential targets



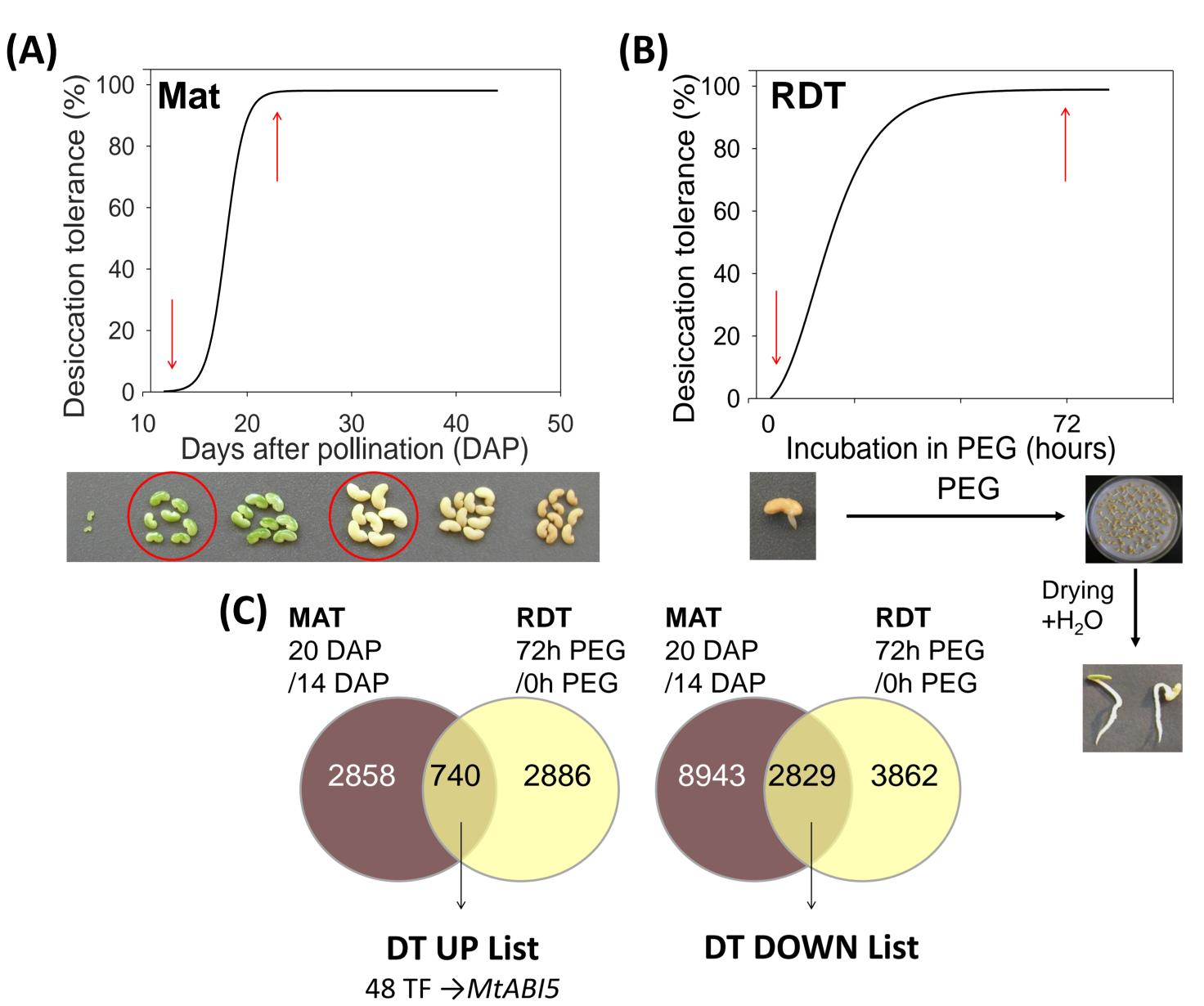


<u>Julia Zinsmeister</u>, Emmanuel Terrasson, Julia Buitink, Karima Righetti, Benoît Ly Vu, Sandra Pelletier, David Lalanne, Olivier Leprince

Agrocampus-Ouest, UMR 1345 Institut de Recherche en Horticulture et Semences, Angers, France

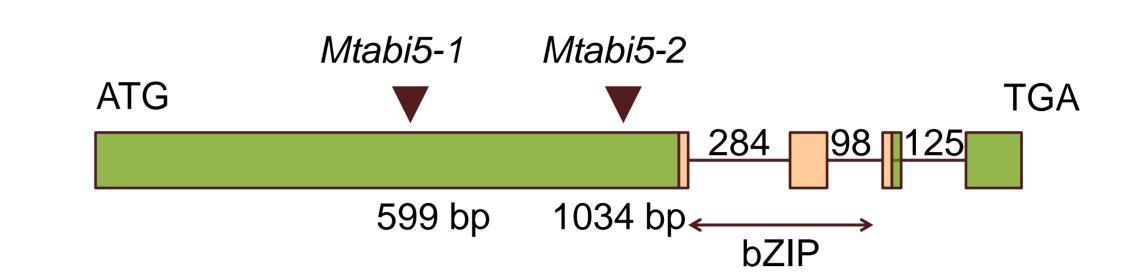
ABI5, a bZIP family transcription factor (TF) is one of the components of the abscisic acid (ABA) signalling pathway in seeds. In Arabidopsis thaliana, it is also involved in tolerance against water stress that induces growth arrest after germination. Our purpose is to investigate the role of MtABI5 in desiccation tolerance (DT) of Medicago truncatula seeds using insertion mutants and transcriptomic analysis.

Identification of transcripts linked to DT

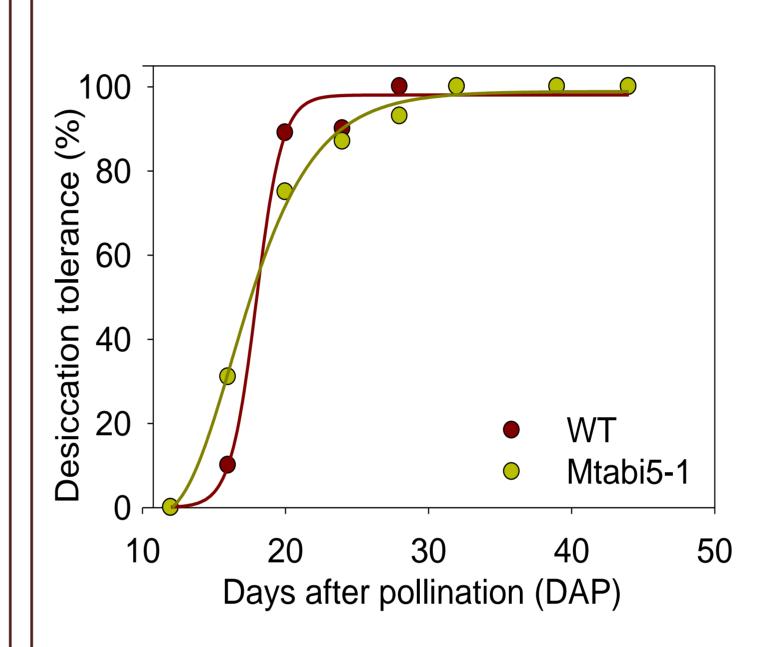


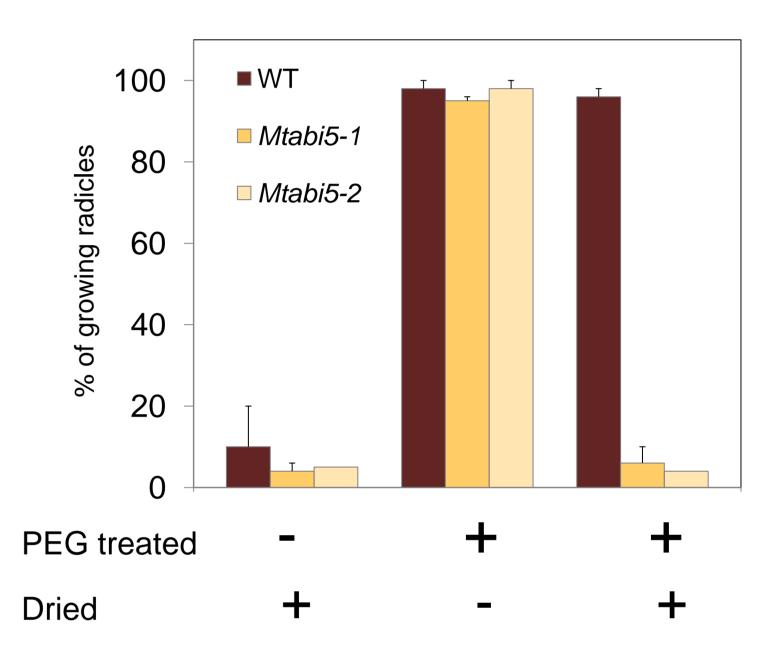
A transcriptomic analysis was performed on the acquisition of DT during seed development (A) and the re-establishment of DT by an osmotic treatment with polyethylene glycol (PEG) (B). (C) A comparative analysis between both datasets revealed 740 genes that are up-regulated (DT-UP) and 2829 genes that are down-regulated (DT-DOWN) in relation to DT. *MtABI5* is one of the 48 TF present in the UP list.

Involvement of MtABI5 in DT



Gene structure and position of *Tnt1* insertions in two mutants of *Mtabi5* that were obtained and further characterized for DT.

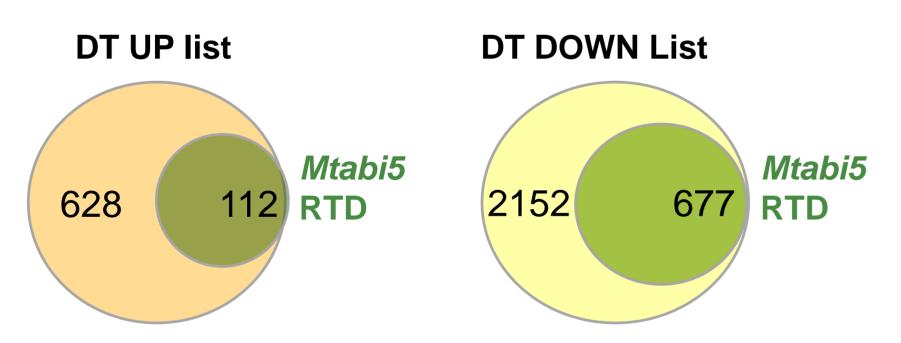




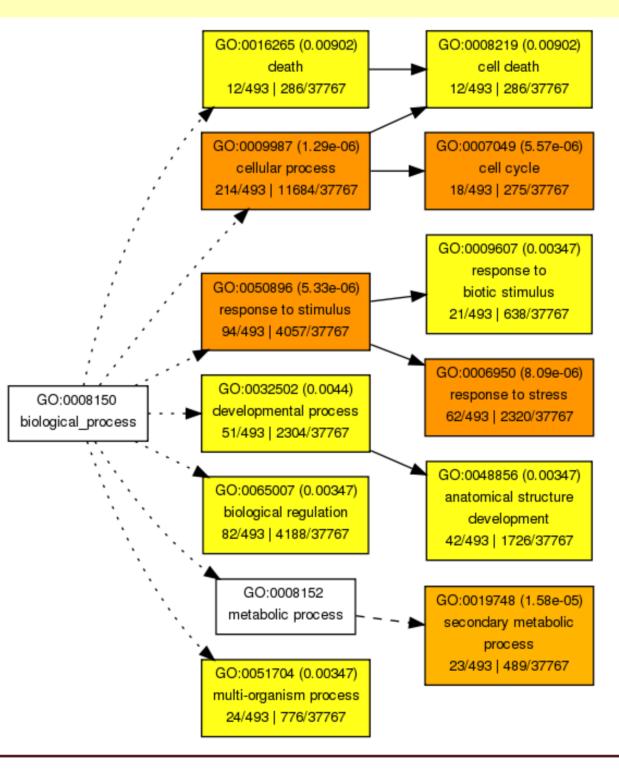
During seed development, no difference in the acquisition of DT was found between wild-type and *Mtabi5-1* line. DT was scored as germination after rapid drying at 43% RH and rehydration.

However, germinated radicles of *Mtabi5* mutants were unable to regain DT during PEG treatment, suggesting that *MtABI5* is a key component in the reestablishment of DT after germination, but not during development.

MtABI5 affects transcript levels related to biotic defense response during the re-establishment of DT



A transcriptome analysis was performed on protruded radicles of *Mtabi5* mutants before and after PEG treatment compared to WT radicles (*Mtabi5* RTD). Comparison of these data with the DT-UP and DOWN list revealed that 112 of the DT-UP list (15%) were no longer up-regulated in the *Mtabi5* mutants whereas 23% (677 transcripts) of the DT-DOWN list were no longer down-regulated in the mutant radicles.



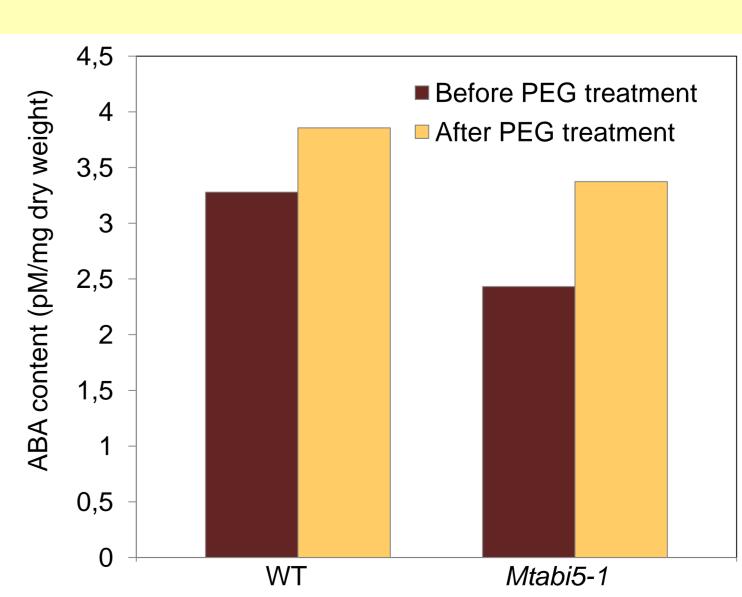
To identify biological processes that are (in)directly repressed by MtABI5 during re-establishment of DT, a GO analysis was performed. Over-represented GO terms were linked with cell cycle and development. Surprisingly, many genes related to biotic defense were also found, including nucleotide-binding site (NBS)-leucine-rich repeat (LRR) genes, being the largest class of known disease resistance genes effective against pathogens. This suggests that MtABI5 could be involved in a cross-talk between DT and biotic stress tolerance.

MtABI5 and ABA synthesis during the re-establishment of DT

Locus Id Medicago	Identification	WT PEG/Cntrl	<i>Mtabi5-1</i> PEG/Cntrl	<i>Mtabi5-2</i> PEG/Cntrl
MEDTR5G017330	ZEP	1.48 (3,535E-05)	-1.75 (0.00408919)	-1.13 (0.02020474)
MEDTR5G017350	ZEP	2.53 (0.00052403)	-1.32 (5.6314E-05)	-1.29 (0.00021847)
MEDTR5G025610	CYP707A1	-2.43 (1.7196E-05)	-0.21(0.32395546)	-0.29 (0.45585037)
MEDTR8G072260	CYP707A1	-1.16 (0.0090278)	-1.65 (0.00727904)	-1.07 (0.20385142)

Ratios indicate the difference in transcript levels between PEG treated and untreated radicles (Cntrl). P-value is indicated in brackets.

Genes coding for zeaxanthine epoxidases (*ZEP, ABA1*) that are involved in ABA synthesis were upregulated upon the re-establishment of DT, whereas genes involved in ABA catabolism (CYP707A1, abscisic acid 8'-hydroxylase) were downregulated. Transcript levels of these genes were deregulated in *Mtabi5* mutants after PEG treatment



ABA contents increased in emerged radicles of both WT and *Mtabi5-1* mutant emerged radicles after PEG treatment. However, contents were 1.2 fold lower in *Mtabi5-1* radicles that remain sensitive to dessication after PEG treatment.