

Valorization of dredged sediments in self-consolidating concrete: Fresh, hardened, and microstructural properties

A.E.M. Safhi, P. Rivard, A. Yahia, M. Benzerzour, K.H. Khayat

▶ To cite this version:

A.E.M. Safhi, P. Rivard, A. Yahia, M. Benzerzour, K.H. Khayat. Valorization of dredged sediments in self-consolidating concrete: Fresh, hardened, and microstructural properties. Journal of Cleaner Production, 2020, 263, 10.1016/j.jclepro.2020.121472. hal-03224946

HAL Id: hal-03224946 https://hal.science/hal-03224946v1

Submitted on 22 Aug2022

HAL is a multi-disciplinary open access archive for the deposit and dissemination of scientific research documents, whether they are published or not. The documents may come from teaching and research institutions in France or abroad, or from public or private research centers. L'archive ouverte pluridisciplinaire **HAL**, est destinée au dépôt et à la diffusion de documents scientifiques de niveau recherche, publiés ou non, émanant des établissements d'enseignement et de recherche français ou étrangers, des laboratoires publics ou privés.



Distributed under a Creative Commons Attribution - NonCommercial 4.0 International License

1	Valorization of Dredged Sediments in Self-Consolidating Concrete: Fresh,
2	Hardened, and Microstructural Properties
3	<u>Amine el Mahdi Safhi ^{(1) (2) (*)},</u> Patrice Rivard ⁽¹⁾ , Ammar Yahia ⁽¹⁾ , Mahfoud Benzerzour ⁽²⁾ ;
4	Kamal Henri Khayat ⁽³⁾
5	⁽¹⁾ Université de Sherbrooke, Department of Civil and Building Engineering, Sherbrooke, Canada
6	⁽²⁾ IMT-Lille-Douai, Laboratoire de Génie Civil et géo-Environnement (LGCgE), Douai, France
7	⁽³⁾ Missouri S&T, Center for Infrastructure Engineering Studies, Rolla, MO, USA
8	
9	(*) <u>Corresponding author</u> : Amine el Mahdi Safhi
10	Email: amine.el.mahdi.safhi@usherbrooke.ca
11	Address: Université de Sherbrooke - Faculty of Engineering - Department of Civil and Building
12	Engineering, 2500, boulevard de l'Université, Sherbrooke (Québec) J1K 2R1, Canada

3

Valorization of Dredged Sediments in Self-Consolidating Concrete: Fresh, Hardened, and Microstructural Properties

4 Abstract

Several studies have proven the use of dredged sediments as supplementary cementitious 5 materials (SCMs), but limited information is available on the effect of such treated sediments on 6 self-consolidating concrete performance. The main objective of this study was to evaluate the 7 8 performance of self-consolidating concrete (SCC) fabricated with treated sediments. The sediments were thermally treated at 800 °C for 1 h. The packing density of the granular skeleton was 9 optimized to reduce the paste content and produce SCC with relatively low binder content. Three 10 different SCC mixtures were prepared with 0%, 10%, and 20% cement replaced with treated 11 sediments by mass. Key fresh, physical, hardened, and microstructural properties of the investigated 12 SCC mixtures subject to different curing regimes were evaluated. The test results showed that the 13 optimized SCC mixtures exhibited adequate self-consolidation characteristics. The particle size and 14 high chemical activity of the sediments led to pore refinement of micro-pores, increased density, 15 16 improved microstructure, and reduced micro-cracks of the investigated SCC mixtures. Furthermore, the use of up to 20% of treated sediments resulted in a compressive strength of 66 ± 1 MPa at 91 17 days, which is comparable to that of the reference mixture made without any sediments. Leaching 18 test results confirmed the ecological potential of producing SCCs based on sediments, which could 19 be an interesting alternative of using local materials to reduce the high demand of cement, thus 20 further reducing the CO₂ footprint of concrete structures. 21

Keywords: Dredged sediments; Mechanical properties; Packing density; Self-consolidating
 concrete; Supplementary cementitious material; Ultrasonic pulse velocity.

24 **1. Introduction**

Self-consolidating concrete (SCC) can be used to facilitate concrete mixing and placement 25 and ensure proper filling of complex frameworks without any mechanical consolidation. This can 26 help reduce cost, labor, and construction time and provide more freedom in the design and 27 enhancement of surface finish (Khayat et al., 1999). The design of stable SCCs can enhance the 28 interfacial transitional zone (ITZ) properties with embedded reinforcement and with aggregates that 29 can lead to greater SCC performance (Khayat et al., 1999). One of the drawbacks of SCC is its 30 higher content of fine powder attributed to the relatively high-binder content than that in 31 conventional concrete. Extensive research has been conducted on the feasibility of valorizing 32 abundantly available by-products as supplementary cementitious materials (SCMs) to partially 33 replace cement and reduce the environmental footprint of SCC. Commonly used SCMs are fly ash, 34 ground-granulated blast-furnace slag, silica fume, limestone filler, marble powder, calcined clay, 35 palm oil fuel ash (Mohammadhosseini et al., 2015), and waste ceramic nanoparticles (Lim et al., 36 2018). These materials are primarily composed of silicon dioxide (SiO₂), aluminum oxide (Al₂O₃), 37 and calcium oxide (CaO). The presence of additional oxides can be beneficial to produce additional 38 pozzolanic calcium-silicate-hydrate (C-S-H) gel. 39

Significant volumes (more than one billion cubic meter) of dredged sediments are produced 40 worldwide every year (Benzerzour et al., 2017). These materials are stored or disposed at sea when 41 they are not contaminated. However, these sediments are very heterogenous: the provenance and 42 dredging time during the year have a crucial influence on their composition. This makes each 43 sediment a unique material which requires special treatment. The valorizing of dredged sediments 44 in concrete, engineered materials, and civil engineering applications presents considerable benefits. 45 Such valorization includes the fabrication of bricks (Samara et al., 2009), ceramic products (Xu et 46 al., 2014), lightweight aggregates (Liu et al., 2018), and road construction materials (Kasmi et al., 47 2017). Recent studies have demonstrated that thermally treated sediments can render the sediments 48

more reactive and that treated sediments can be useful for clinker production (Aouad et al., 2012;
Faure et al., 2017) or as SCM.

Dang et al. (2013) designed a new blended cement containing 8%, 16%, and 33% of treated 51 sediments from the trap Lyvet on the Rance River in France. The sediments were heated at 650 °C 52 and at 850 °C for 5 h. Blended cements containing 8% treated sediments secured equivalent long-53 term compressive strength compared with the reference mixture made without any sediment. The 54 authors reported that the composite binder required a longer curing period for the development of 55 mechanical properties. Ez-zaki and Diouri (2019) investigated the microstructural and physic-56 mechanical properties of mortars made with 8% and 33% thermally treated sediments and shell 57 powder at 650 and 850 °C for 5 h. Despite the pozzolanic reactivity of treated sediments, the 58 compressive strength of the mixtures containing the treated sediment was lower than that of the 59 control mortar. Van Bunderen et al. (2019, 2017) studied the early-age hydration and autogenous 60 deformation of cement paste containing 20%, 30%, and 40% of flash calcined dredging sediments 61 treated at 865 °C. The treated sediments and fly ash developed a similar early-age hydration 62 behavior, and the addition of sediments reduced the autogenous shrinkage of mortar. Snellings et al. 63 (2017, 2016) studied the pozzolanic reactivity of flash calcined sediments (from the port of 64 Antwerp, Belgium) treated at temperatures of 820, 865, and 905 °C. The pozzolanic reactivity of 65 sediments was found to be inferior to that of metakaolin but was superior of that of siliceous fly ash 66 in a calorimetry based pozzolanic reactivity test. Zhao et al. (2018) investigated the effect of using 67 68 10%, 20%, and 30% cement replacement of uncontaminated sediments on properties of mortar and concrete mixtures. The reported results showed that dried and finely ground sediments can be used 69 as partial substitutes of cement by up to 20% without hindering the mechanical properties of the 70 mixtures. Benzerzour et al. (2018, 2017) developed a new blended cement containing 8% and 15% 71 sediments thermally treated at temperatures of 650, 750, and 850 °C for different durations ranging 72 between 1 and 3 h. Test results showed that mortar mixtures incorporating 15% sediments treated at 73 850 °C for 1 h developed better mechanical strength than the control mortar. 74

Although various non-traditional by-products have been recycled to SCC, such as waste 75 carpet fibers and palm oil fuel ash (Mohammadhosseini et al., 2018, 2017), limited research has 76 been conducted on the engineering properties of SCC incorporating the treated sediments. 77 Sediments used as fillers in SCC achieved good performance (Rozas et al., 2015; Rozière et al., 78 2015). Bouhamou et al. (2016) evaluated the influence of using 10%, 15%, and 20% replacements 79 of cement by calcined dam mud sediments treated at 750 °C for 5 h on the shrinkage of SCC. They 80 reported that the increase in calcined mud content resulted in more viscous and less workable SCC 81 for a given water content. A higher mechanical strength of SCC containing 10% calcined mud was 82 reported. However, notably, the control SCC mixture exhibited the highest strength development. It 83 was also reported that the addition of calcined mud resulted in lower autogenous shrinkage. This 84 was attributed to the formation of expansive calcium aluminate hydrates, which compensated for 85 86 the shrinkage. Nevertheless, the effect of sediments on fresh, hardened, and microstructural properties of SCC are still not well understood. 87

88 2. Research significance

The present study is part of a wide investigation aimed at evaluating the feasibility of using 89 dredged marine sediments from Dunkirk Port as SCM in SCC mixtures. Valorizing the sediments 90 using high-fluid cement paste mixtures at different substitution rates did not significantly affect the 91 fresh properties of paste when the water demand of sediments was considered (Safhi et al., 2018). 92 The study showed that the treated sediments can be used for partial replacement of cement by up 93 30%. Another study conducted on equivalent-SCC mortar mixtures confirmed the previously 94 reported results (Safhi et al., 2019). However, although the treated sediments are considered as 95 pozzolanic materials, the use of higher substitution rate reduced the strength and modulus of 96 elasticity of SCC mortars. Optimum replacement rates of 7% and 35% in the case of binder content 97 ranging between 380 and 600 kg/m³ and w/cm of 0.32 and 0.34, respectively, were reported. 98

99 The main objective of this study is to obtain deeper insights into the effect of using treated 100 sediment on the fresh, physical, hardened, and microstructural properties of SCC proportioned with a fixed binder content of 450 kg/m³. A leaching test was conducted to evaluate the potential of
 producing SCC containing recycled sediments.

3. Materials and experimental program

104

4 **3.1.** Material characteristics

The investigated SCC mixtures were fabricated using a ternary binder containing approximately 70% General Use (GU) cement, 25% class F fly ash, and 5% silica fume. Two crushed coarse aggregates (CA), including CA₁ and CA₂ with nominal maximum sizes of 20 and 10 mm, respectively, were used. The CA₁ and CA₂ aggregates, from St Dominique career, had a specific density of 2.76 and 2.72, water absorption values of 0.48% and 0.41%, and bulk densities of 1465 and 1444 kg/m³, respectively. A siliceous river sand with a specific density of 2.66, a water absorption of 1.09%, and a bulk density of 1785 kg/m³ was used.

The sediments used in this study were extracted from the Port of Dunkirk in France. They 112 were dried in an oven at 60 °C and subsequently sieved to recuperate fine particles smaller than 2 113 mm. Thermogravimetric analysis (TGA) was performed using NETZSCH STA 449 and nitrogen 114 gas in a controlled environment with argon flow (75 ml/min) at variable temperatures ranging 115 between 105 and 1100 °C at an increasing rate of 2 °C/min. Differential thermal analysis was also 116 performed using NETZSCH DSC 404F3 at ambient air and variable temperatures (0 to 1000 °C, at 117 a range of 5 K/min/1000). As can be observed in Fig. 1, the first weight loss around 300 °C was due 118 to the evaporation of water and dehydration of gypsum (Siavalas et al., 2013). The weight loss of 119 3.2% observed between 400 and 500 °C was due to the combustion of carbon and organic matter, as 120 shown by the increase in the released carbon. This loss was associated with an exothermal peak. A 121 higher weight loss between 550 and 750 °C was observed, which was associated with an 122 endothermic peak due to the decomposition of calcite (CaCO₃) (Madrid et al., 2017). Above 800 123 °C, the weight loss and calorimetry flux tended to stabilize, which confirmed that almost all organic 124 matter was eliminated. Calcination at 800 °C for 1 h was chosen as the thermal treatment. 125

After calcination, the powder was ground and then sieved to meet a d_{50} of less than 45 μ m, and the 126 obtained product was referred to as treated marine sediment (TMS). The visual aspect of those 127 sediments at the various stages of treatment is shown in Fig. 2. The physical and chemical 128 characteristics of the ternary binder, raw sediments, and TMS are summarized in Table 1. 129 Calcination had a beneficial effect in that it increased the density of the sediments through the 130 elimination of organic matter. The sediments were also chemically activated with an increase in 131 silica (+37%), despite the decrease in the concentration of aluminum, calcium, ferric, and 132 magnesium oxides. Silicon dioxide can react with calcium hydroxide (CH) to form additional 133 pozzolanic (C-S-H) gel. The content of Fe₂O₃ and K₂O indicates the presence of illite. The changes 134 in the colors of sediments after calcination were due to the decrease of Fe₂O₃ content from 9.7% to 135 5.3%. Notably, a decrease in sulfur trioxide (SO₃) content was observed, which decreased the risk 136 of delayed ettringite formation. The particle-size distributions of the CA, sand, cement, and TMS 137 are shown in Fig. 3. As can be observed, the particles of TMS have a spherical morphology. 138

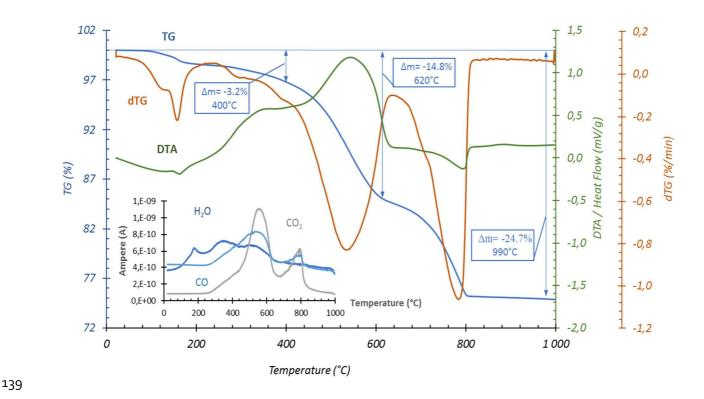


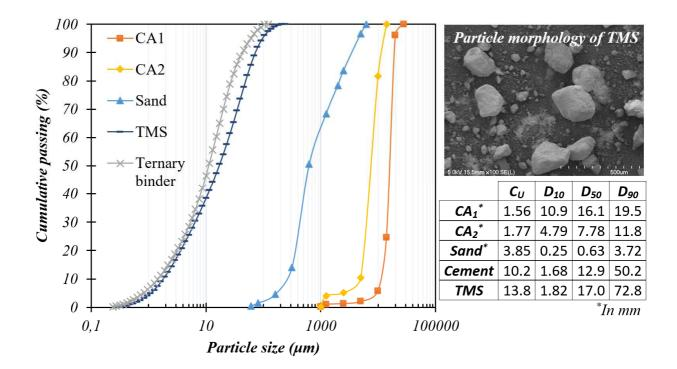
Fig. 1 : TGA-DSC curves of raw sediments



142 Fig. 2 : Visual aspect from the left to right: raw dried sediment; calcined, ground sediments

Table 1 : Physio-chemica	l characteristics of powders
--------------------------	------------------------------

Characteristics		Ternary binder	Raw Sediments	TMS
Physical	Density (kg/m ³)	2888	2467	2704
properties	BET Surface Area (m²/kg)	2535	-	3143
	Al_2O_3	8.54	4.12	3.85
	CaO	43.1	11.4	9.73
	Fe ₂ O ₃	6.46	9.75	5.32
	MgO	1.62	0.96	0.76
	<i>P</i> ₂ <i>O</i> ₅	0.14	0.14	0.14
Major	SO ₃	3.39	1.49	0.30
oxide	SiO ₂	29.4	52.3	71.9
(wt %)	TiO ₂	0.41	0.42	0.27
(*** ***)	K_2O	1.09	0.95	1.07
	Na ₂ O	0.26	0.66	0.73
	Alkali equivalent Na ₂ O + 0.658 × K ₂ O	0.98	1.29	1.43
	Other undetected oxides	1.68	0.64	0.67
	LOI (1050°C)	3.75	16.9	5.18





145

Fig. 3 : Particle-size distributions of powders and aggregates

3.2. Packing density of aggregate 146

The packing density (PD) of the aggregate was determined to minimize the paste content 147 and produce SCC with a relatively low binder content. Enhancing the PD can also reduce the high-148 range water reducing admixture (HRWRA) demand and the viscosity of the concrete (Khayat et al., 149 2002) and can increase the static stability, compressive strength (Aïssoun et al., 2016), and modulus 150 of elasticity. A high PD can reduce porosity, chloride diffusion, and shrinkage (Abd Elrahman and 151 Hillemeier, 2014). The PD was experimentally determined using a modified version of the test 152 procedure described in ASTM C29 (2017). It involved determining the PD of materials poured from 153 a V_{funnel} into a recipient. The used V_{funnel} had an upper opening of 75×515 mm² and an outlet 154 opening of $75 \times 65 \text{ mm}^2$, as described by the EFNARC (Self-Compacting Concrete European 155 Project Group, 2005). A 7-1 cylindrical container with a diameter of 200 mm was used as the 156 recipient. Goltermann et al. (1997) suggested that the diameter of the cylinder should be larger than 157 10 times the nominal maximum size of the aggregate. Nanthagopalan and Santhanam (2012) used 158 the same test procedure with different test setups. 159

To establish a compact granular skeleton, a mixture design approach based on varying the 160 fine and coarse aggregate, CA₁, CA₂, and sand at volumetric proportions from 0 to 100% was used. 161 Different volumetric proportions of CA1, CA2, and sand were manually mixed and used to 162 determine the PD according to the ENFRAC method. The premixed aggregate combinations were 163 placed in the V_{funnel} and poured into the container from a height of 0.20 m without any vibration. 164 The exceeded quantity was stricken off, and the mass of the filled container was measured. As can 165 be observed in Fig. 4, the experimental data, in which each red point represented 16 different 166 combinations of aggregates, were used to establish the corresponding contour diagrams (red points 167 in Fig. 4). Using the proportions, the reel masses of each component and the voids content were 168 determined, and then, the PD values were calculated as follows: 169

170 Packing Density =
$$1 - Void \ content = 1 - \frac{(V_{container} - V_{CA1} - V_{CA2} - V_S)}{V_{container}}$$
 Eq. 1

where V_{container}, V_{CA1}, V_{CA2}, and V_S are the volumes of the used container, CA₁, CA₂, and sand. The 171 quadratic multi-regression model showed the best fit for the experimental measurement ($R^2 = 0.980$, 172 a p-value < 0.001, and a low standard deviation of 0.01). Depending on the selected aggregate 173 combination, the PD varied from 0.530 to 0.720. The sand was found to be the most dominant 174 parameter. The optimal PD of 0.72 was reached by different combinations of aggregates as shown 175 in Fig. 4. Following the recommendations of EFNARC to produce SCCs ($48 \le V_{FA}/V_A \le 55\%$), a 176 higher PD of 0.72 could not be directly assumed; then, a PD of 0.70 was chosen. This PD can be 177 achieved using 893 kg/m³ of sand, 147 kg/m³ of CA₁, and 578 kg/m³ of CA₂, which correspond to 178 55%, 10%, and 40% by volume, respectively. 179

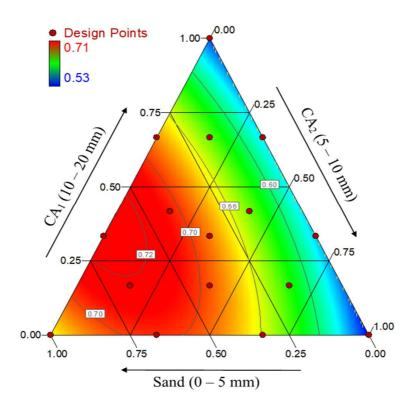






Fig. 4: Ternary PD diagram, the red points represent experimental measurements

3.3. Mixtures proportioning

Three SCC mixtures were prepared with 0 (SCC-R), 10% (SCC-1), and 20% (SCC-2) cement replaced with TMS by mass (Table 2). The mixtures were prepared with a constant waterto-cementitious materials ratio (w/cm) of 0.40. The water demand of sediments was calculated according to the method reported by Sedran et al. (2007). A commercially compatible HRWRA was used at an optimum dosage of 1200 ml/100 kg of binder to secure the targeted slump flow (S_{flow}) of 680 \pm 20 mm.

All the investigated mixtures were prepared in a rotating drum mixer in batches of 60 l. The mixing sequence was as follows: homogenizing sand for 30 s, followed by adding coarse aggregate and mixing for 60 s. One third of the water was then added, and the material was mixed for 30 s. The cementitious materials were added and mixed for 30 s before introducing HRWRA diluted with one third of the water. The concrete was then mixed for an additional 120 s followed by the addition of the last portion of water. The concrete was mixed for 60 s and left to rest for 2 min, after which the mixing was resumed for another 3 min.

Materials	SCC-R	SCC-1	SCC-2	
mucruus	Content in kg/m ³			
Cement	450 405 360			
TMS	-	45.0	90.0	
CA ₁	147			
CA_2	578			
Sand	893			
<i>Water</i> ($w/cm = 0.4$)	180	162	144	
Added water (w/s =0.35)	-	15.7	31.5	

197 **4. Results and discussion**

198 **4.1. Fresh properties**

Before casting, fresh property tests (e.g., S_{flow} diameter, T₅₀₀, V_{funnel} time, J_{Ring} diameter, L-199 box, resistance to static segregation, and air content) were performed according to the EFNARC 200 guidelines. The fresh properties of the investigated SCC mixtures are summarized in Table 3. The 201 SCC mixtures achieved a S_{flow} ranging between 685 and 695 mm, which corresponded to SCC class 202 2 (SF2) based on EFNARC. A slight decrease in S_{flow} was observed when the TMS content 203 increased, which could be explained by the increase in their specific surface area. Laidani et al. 204 (2020) found that fine calcined bentonite particles decreased the S_{flow} because of the increased 205 particle surface area of bentonite compared to OPC. All the SCCs exhibited a similar T₅₀₀ value of 2 206 s, and the V_{funnel} flow time ranged between 6 and 8 s, which agrees with the fresh density (which 207 increased with increasing TMS content). The H₂/H₁ ratio was determined to evaluate the self-208 leveling properties, blocking, and stability of concrete (Khayat et al., 2004). The results of L-box 209 flow show that the H₂/H₁ ratio ranged between 0.85 and 0.98, and the Δ between S_{flow} and J_{Ring} flow 210 was < 50 mm. The findings indicate that all mixtures have a good passing ability and were within 211

- the targeted range. The segregation index $\leq 10\%$ and the Δ between initial and final V_{funnel} flow \leq
- 10% indicates the good stability of the studied SCCs.
- 214

Table 3: Results of fresh properties of SCCs

	Properties	SCC-R	SCC-1	SCC-2
Filling	S _{flow} (mm)	695	690	685
ability	$T_{500}(s)$	2.00	2.03	2.06
	Initial V_{funnel} time (s)	8.10	7.41	6.66
Passing	J_{Ring} flow (mm)	655	662	665
ability	L-box flow	0.98	0.94	0.85
Stability	Δ_t initial & final V_{funnel} (%)	5.43	3.37	9.31
	Sieve segregation (%)	6.59	8.47	6.23
	Air content (%) Fresh density (kg/m ³)		2.20	1.38
F			2366	2376

4.2. Physical properties

216

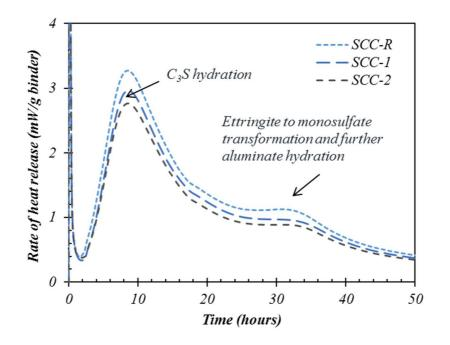
4.2.1. Thermal calorimetry kinetics

Paste mixtures containing 0, 10, and 20% of TMS and a fixed water-to-binder ratio of 0.50 217 were prepared and used to evaluate the calorimetric flux using an isothermal calorimeter (TAM Air) 218 within 50 h according to ASTM C1679 (2017). The hydration heat evolution curves of cement-219 sediment binders are shown in Fig. 5. Right after mixing the binder with water and because of the 220 rapid dissolution of sulfate and aluminate, a sharp exothermic peak was observed which was caused 221 by the formation of Aft (alumina, ferric oxide, tri-sulfate) linked to a rapid decrease in heat 222 emission. Addition of TMS retarded the hydration of the binder. As can be observed, the SCC-R 223 paste generated 3.27 mW/g of heat after 8.53 h, whereas SCC-1 and SCC-2 pastes released 2.96 and 224 2.77 mW/g heat after 8.63 and 8.58 h, respectively. The first endothermic peak was mainly related 225 to C₃S and C₃A hydration which formed C-S-H and ettringite, respectively. The second peak was 226

associated with a certain surplus or delay in C_3A hydration due to the increase in gypsum content; therefore, the ettringite transformed to monosulfate according to the following equation:

$$C_{3}A.3C - S - H_{32} + 2C_{3}A + 4H \rightarrow 3C_{3}A.C - S - H_{12} \qquad Eq. 2$$

Unlike the results reported by Benzerzour et al. (2017), the incorporation of TMS reduced the heat 230 of hydration. This contradiction can be explained by the fineness of TMS used in this study, which 231 was coarser (d_{50} of TMS particles is 17 µm) than that (d_{50} of TMS particles is 5 µm) used by 232 Benzerzour et al. (2017). This resulted in higher hydration kinetics of sediments. In contrast, the 233 retarding effect was caused by the reduction of the Ca^{2+} ions, which affected the hydration kinetics. 234 delayed Ca(OH)₂ nucleation, and generated an unstable C-S-H gel with low Ca/Si ratio, which 235 slowly changed into a stable C-S-H gel (Han et al., 2014). A second possible cause could be the 236 agglomeration of sediments, which entrapped some mixing water between flocs and reduced the 237 238 available water for hydration (Oey et al., 2013).



239

240

Fig. 5: Evolution of heat hydration for the different SCC mixtures

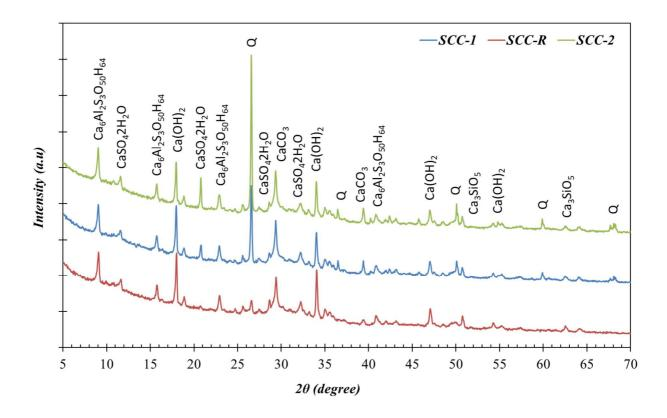
241

4.2.2. X-ray diffraction analysis

X-ray diffraction analyses were conducted at an age of 40 days on dried and ground pastes.
 Analyses were conducted using a Panalytical X'Pert Pro MPD Diffractometer equipped with CuKα

radiation ($\lambda = 1.54$ Å). Fig. 6 shows that quartz (Q), ettringite (Ca₆Al₂S₃O₅₀H₆₄), and portlandite (Ca(OH)₂) were the main phases. Some minor phases, such as gypsum (CaSO₄2H₂O), alite (Ca₃SiO₅), calcite (CaCO₃), and tricalcium aluminate (Ca₃Al₂O₆), were also detected. The XRD analysis results agreed with the results of the thermal calorimetry kinetics with respect to the formation of ettringite. The early-age phase (9-20°) was a solid solution of carbonated ettringite (hemicarbonate) and OH⁻ substituted mono-sulfate ettringite (Van Bunderen et al., 2019).

The three samples made with different TMSs exhibited the same pattern; overall, there were no significant differences in hydration products. The greater the TMS substitution rate, the higher the intensity of diffraction peaks of quartz (21, 27, 37, 50, 60, and 68 $2\theta^{\circ}$). This result was consistent with the results of XRF analysis: the high SiO₂/Al₂O₃ ratio indicates the presence of free silica. Compared with the reference paste, the other pastes containing 10 and 20% TMS exhibited lower intensity diffraction peaks of portlandite, which can be attributed to the pozzolanic activity of sediments.



257

Fig. 6: XRD profiles of the different SCC pastes

14

4.3. Hardened properties

260

4.3.1. Compressive and splitting tensile strengths

261 Compressive strength (ASTM C39, 2018) and splitting tensile strength (ASTM C496, 2017) 262 were determined from 100 Ø 200 mm cylindrical specimens (3 samples for each test), at 3, 28, 56, 263 and 90 days. The results are presented in Fig. 7 and Fig. 8. The investigated SCC mixtures showed 264 a similar tendency of increase in strength with curing time.

The compressive strengths of the SCC-1 mixture made with a replacement rate of 10% 265 increased by approximately 10%, 2%, 3%, and 4% after 3, 28, 56, and 91 days, respectively. 266 However, for a replacement rate of 20%, the early-age compressive strength of the SCC-2 mixture 267 was lower than that of the control mixture but was comparable at later ages. These results are 268 consistent with data obtained in the case of SCMs, which required more curing time to develop their 269 strength. For the splitting tensile strength, the SCC-1 mixture showed a similar behavior to that of 270 SCC-R. However, at 20% replacement, the SCC-2 mixture showed a slightly lower strength at an 271 early age, which was still acceptable considering the standard deviation. According to Cakir (2014), 272 the development of the tensile splitting strength was mainly attributed to the binder rather than the 273 other ingredients. Therefore, the increase in the TMS content resulted in lower amount of hydration 274 products, which can lead to higher porosity, lower bonding strength, and weaker ITZ (Wong et al., 275 2009). 276

The optimization of the PD and the type of aggregate had an important role on strength development. Nevertheless, replacing more than the above-mentioned contents of TMS would not result in a pozzolanic reaction but would deteriorate the mechanical properties.

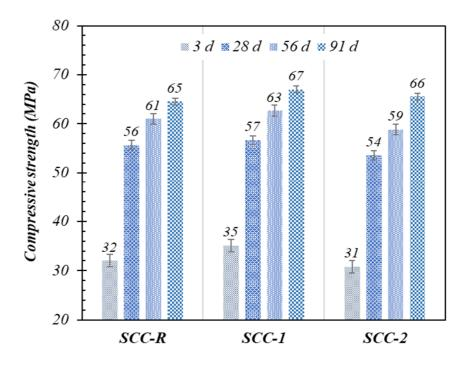
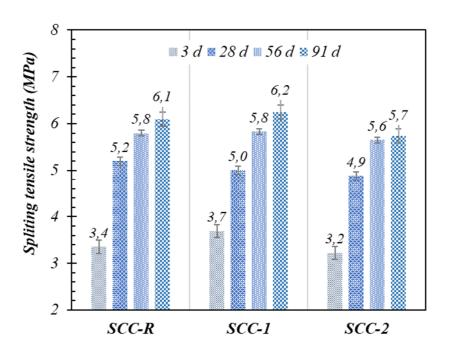


Fig. 7: Compressive strength results of investigated SCC mixtures



280

281

283

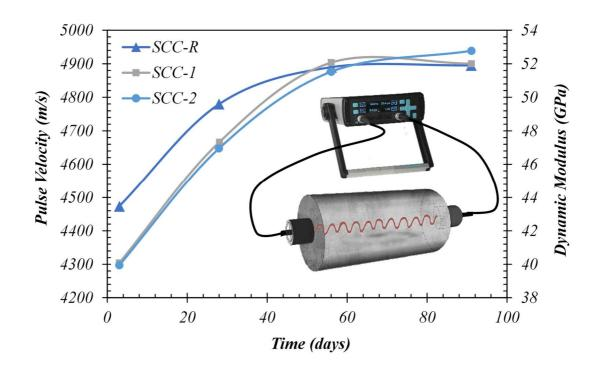
Fig. 8: Splitting tensile strength results of investigated SCC mixtures

- 284
- 4.3.2. Ultrasonic pulse velocity (UPV) and dynamic modulus of elasticity

The UPV is a non-destructive test that assesses the internal microstructural soundness, micro-cracking, homogeneity, and compactness (Skaropoulou et al., 2013). UPV is associated with micro-crack formation in concrete (Ashrafian et al., 2018). UPV was performed according to ASTM C597 (2016) on the specimens tested for compressive strength. The dynamic modulus of elasticity (*Edyn*) was determined theoretically from the UPV values using the following equation:

290
$$Edyn = \frac{\rho(1+\mu)(1-2\mu)}{1-\mu} V^2 \qquad Eq. 3$$

where ρ is the density (kg/m³), μ is the dynamic Poisson's ratio, and V is the pulse velocity (m/s) of 291 concrete. The results of UPV and the calculated Edyn values are shown in Fig. 9. The SCC-R 292 mixture had a velocity of 4460 m/s (44 GPa) at 3 days, which increased to 4900 m/s (52 GPa) at 91 293 days. The SCC-1 and SCC-2 mixtures showed nearly the same behavior: 4300 m/s (40 GPa) at 3 294 days followed by a low increase until the velocity reached that of the SCC-R mixture at 56 days. 295 The stabilization after 56 days reflects the total CH consumed by the pozzolanic reaction. The 296 evolution of velocity followed the ongoing hydration reactions of binder materials that formed a 297 denser and interlocked microstructure. Overall, the UPV results indicated the good quality of 298 concrete for the investigated SCC mixtures and agreed with the strength measurements. 299



300

Fig. 9: UPV and E_{dyn} of the investigated SCC mixtures

4.4. Microstructure characterization

303

4.4.1. Mercury porosimetry

Microstructural and pore size distribution of the SCC mixtures were investigated. Fragments 304 taken from SCC mortar portions were dried at 105 °C for 24 h before mercury intrusion porosimetry 305 testing. The differential pore size distributions and the cumulative adsorption were calculated and 306 are illustrated in Fig. 10. The three SCC mixtures showed approximately the same pattern with 307 apparent diameters of most pores in the range of 5 to 50 nm. According to Cheng et al. (2018), the 308 pore structure can be divided into three major ranges: micro-pores (< 20 nm), meso-pores (20–200 309 nm), and macro-pores (> 200 nm), which is related to impermeability, less permeability, and high 310 permeability, respectively. Increasing the TMS content generated a shift in the differential curve 311 peak, which decreased the micro-pores from 32.3 nm to 21.1 and 26.3 nm for the SCC-1 and SCC-2 312 mixtures, respectively. This is shown clearly in the cumulative volume: the meso-pores increased, 313 which denotes that the pores became finer and denser. 314

According to Table 4, the SCC-1 mixture had the highest volume of micro-pores and the 315 lowest volume of meso-pores, followed by SCC-2 and SCC-R mixtures. A negligible volume of 316 macro-pores was observed in the three concrete samples, but it was mainly observed in the SCC-R 317 mixture. Although, the SCC-R mixture had the highest pore size, it exhibited a lower porosity 318 (8.74%) compared with the SCC-1 (9.08%) and SCC-2 samples (9.57%). Nevertheless, the small 319 particle size and high chemical activity of the TMS resulted in finer capillary porosity, which 320 increased the density, improved the structure, and reduced the volume of meso-pores and micro-321 cracks. The porosity of the investigated mixtures indicates adequate durability because of the 322 optimization of the PD and the pozzolanic reaction of TMS which refined and increased the density 323 of ITZ. 324

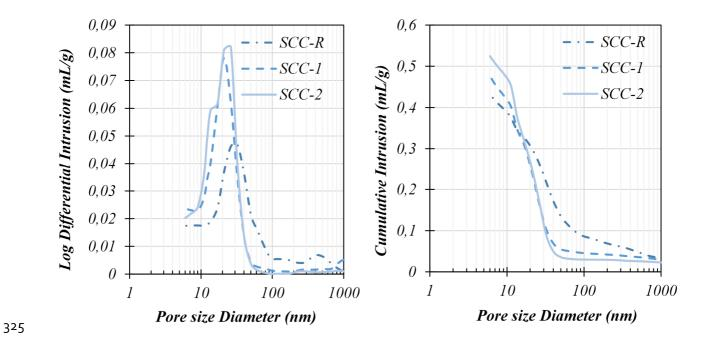


Fig. 10: Pore structure of SCC fragments at 91 days

Pore Ø (nm)		Pore size distribution (%)		
		SCC-R	SCC-1	SCC-2
Micro-pores	< 20	74.1	86.3	85.3
Meso-pores	20 - 50	22.7	13.2	14.5
•	50 - 200	2.73	0.36	0.11
Macro-pores	200 - 1000	0.42	0.12	0.05
-	> 1000	0.05	0.01	0.00

Table 4: Pore size distribution of the investigated mixtures

326

327

4.4.2. Interfacial transition zone

When the concrete is subjected to external forces, stresses are transferred to the ITZ. This 329 factor is very important because the bonding between the cementitious paste and aggregates within 330 the transition zone governs the concrete strength (Brandt, 1995). De Larrard and Belloc (1997) 331 addressed a specific characteristic of the ITZ which is called the maximum paste thickness (MPT), 332 which represents the mean distance between the contiguous CA as follows: 333

334
$$MPT = D_{max} \left(\sqrt[3]{\frac{g^*}{g}} - 1 \right)$$
 where $g^* = 1 - 0.45 \left(\frac{d_{min}}{d_{max}} \right)^{0.19}$ Eq. 4

where D_{max} is the maximum size of aggregate (20 mm), g is the aggregate volume (0.266 m³/m³), g^{*} 335 is equal to the PD of the aggregate, and d_{min} and d_{max} are the minimum and the maximum sizes of 336 aggregate corresponding to 10 (0.18 mm) and 90% (8.86 mm) passing, respectively. MPT is 337 considered a small-scale compressive strength test where the cementitious paste is the concrete 338 specimen and the two juxtaposed CA are the test machine platens (T. de Grazia et al., 2019). A low 339 MPT is associated with higher mechanical properties (Shadkam et al., 2017). The calculated MPT 340 in this study was 8.70 mm, which is lower than those observed in previous studies (Shadkam et al., 341 2017; T. de Grazia et al., 2019). 342

To understand the formation of ITZ, the morphology characteristics of fragments of concrete 343 were analyzed using a Hitachi S-4700 scanning electronic microscope (SEM). Fig. 11 represents the 344 results of the coupled SEM-EDS analysis conducted on SCC-R and SCC-1 fragments. It was 345 observed that the C-S-H mineral phases were well-formed, and large amounts of hydration products 346 covered the particles forming a dense and homogeneous microstructure. However, for the SCC-2 347 mixture (Fig. 12) a disordered structure with a large amount of open pores was observed. In 348 addition, numerous sulfate phases were detected in the SCC-2 mixture. This suggests that the ratio 349 of calcium sulfate to tricalcium aluminate was high; otherwise, the ettringite tended to be replaced 350 by calcium aluminate monosulfate phases. In addition, increasing the TMS content increased the 351 calcium silicate content. Diverse CH crystallization was observed in the SCC-2, with thin 352 hexagonal and globular shaped portlandite crystals (Alite and Belite) (Fig. 12-c) and a likewise rice 353 particles of CH (Fig. 12-b). This fact confirms the low Ca/Si ratio at 20% of incorporation, which 354 refers to the poor quality of the blended binder. 355

356 SEM and XRD analyses of the different SCCs demonstrated that increasing the TMS 357 promoted the formation of ettringite, which may play an important role in the drying of the matrix 358 and stabilization. The well formation of C-S-H improved the microstructure by improving the solidto-solid phase connectivity and reducing the pore-to-pore connectivity. Nevertheless, further
 investigation of the thermodynamic modeling of blended cement-sediments is highly recommended.

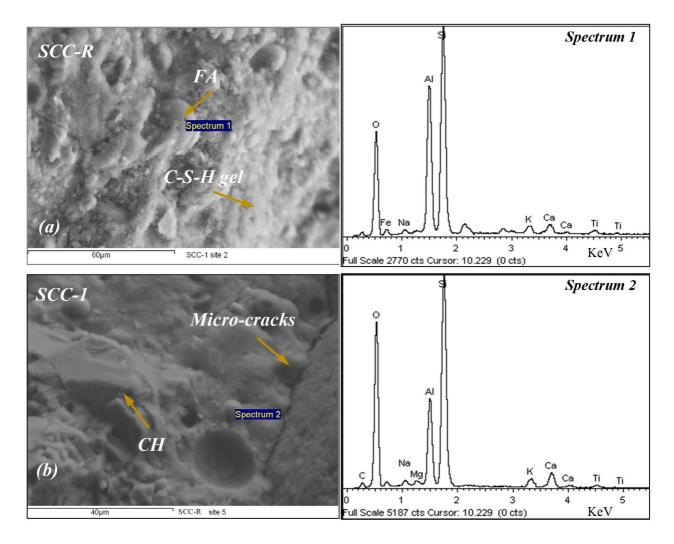


Fig. 11: SEM-EDS with back-scattered electron analysis of SCC-R and SCC-1 at 91 days

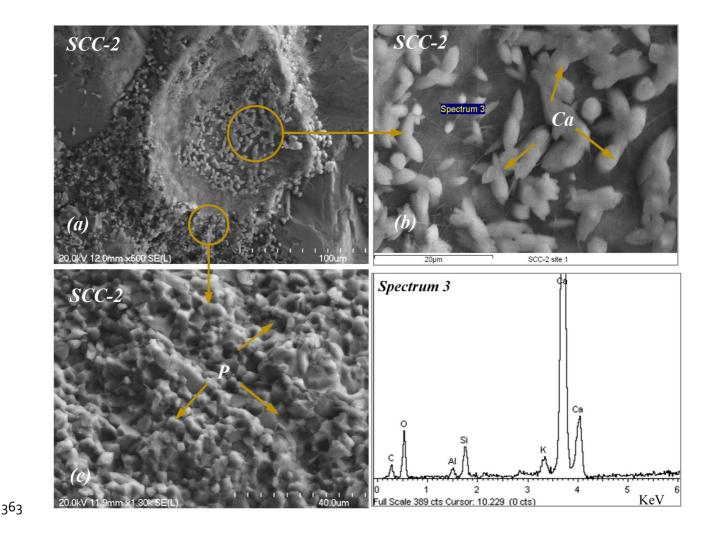




Fig. 12: SEM-EDS with back-scattered electron analysis of SCC-2 at 91 days

365 **4.5. Leaching test**

To analyze the mobility of trace elements (pollution indicators), a leaching test was 366 performed on ground fragments taken from the investigated SCC mixtures according to the NF EN 367 12457-2 (2002), using a liquid-to-solid ratio of 10:1 l/kg. The results are summarized in Table 5. 368 Increasing the TMS decreased the barium content in the matrix, which is a highly reactive and toxic 369 metal. A decrease in the concentrations of nickel, sulfates, and soluble fraction was noted as well. In 370 contrast, increasing the TMS content increased the concentration of chrome and chlorides. 371 Concentrations of As, Cd, Mo, Pb, Sb, Se, and Zn were below or close to the detection limits and 372 were in the same order of magnitude, which indicates that there was no significant change in the 373 chemistry and solubility. Overall, the concentration of trace elements in the ground powder of the 374

- three SCCs was below the inert waste leaching limit according to the French Directive no. 0289
- Published on December 14, 2014.
- 377

Table 5: Mobility of heavy metals (mg/kg) in the different SCCs

	SCC-R	SCC-1	SCC-2	Limit
As	< 0.08	< 0.08	< 0.08	0.50
Ba	9.33	2.99	2.78	20.0
Cd	< 0.01	< 0.01	< 0.01	0.04
Cr	0.01	0.19	0.22	0.50
Си	0.03	0.06	0.05	2.00
Мо	< 0.06	0.08	0.08	0.50
Ni	0.14	< 0.06	< 0.06	0.40
Pb	< 0.03	< 0.03	< 0.03	0.50
Sb	< 0.06	< 0.06	< 0.06	0.06
Se	< 0.09	< 0.09	< 0.09	0.10
Zn	< 0.02	< 0.02	< 0.02	4.00
Fluorides	7.00	9.00	7.00	10.0
Chlorides	13.0	44.0	85.0	800
Sulfates	56.0	47.0	35.0	1000
Soluble Fraction	6057	5221	4835	4000

378 **5.** Conclusion

This study aimed to evaluate the influence of using treated marine sediments as SCM on the fresh, physical, hardened, microstructural, and environmental properties of SCC. Based on the experimental data, the following conclusions can be drawn:

- 382
 1. The thermal treatment was efficient and led to an increase in the density and content of
 383
 384
 384
 384
 384
- 385 2. The investigated SCC mixtures exhibited adequate self-consolidation characteristics with 386 high filling ability, low T_{500} , high passing ability, and high stability for SCC production. The 387 increase in TMS content did not significantly affect the workability.
- 3. TMS reduced the heat of binder hydration, which can be a positive effect in the case of mass concrete or a negative effect (early strength development) depending on the targeted application.
- 4. The investigated SCC mixtures showed similar strength development. The SCC-1 and SCC2 mixtures exhibited a compressive strength of 66 ±1 MPa, which is similar to that of the
 reference mixture, at 91 days. Nevertheless, the SCC-2 mixture required a longer curing
 time to develop its mechanical properties. The results of the UPV agree with the strength
 findings and provided more insight into the development of internal microstructural microcracks in the investigated mixtures.
- 5. Microstructure development was improved by the incorporation of TMS. The SCC-1 mixture exhibited the highest volume of micro-pores, and the lowest volume of meso-pores, followed by the SCC-2 and SCC-R mixtures. The average total porosity of the three mixtures was approximately 9% with a standard deviation of 0.42%. This low porosity was mainly due to the pozzolanic reaction of the TMS which refined and increased the density of the ITZ.
- 6. The microscopic examinations indicated that an increase of TMS increased the content of
 calcium sulfate and calcium silicate. The SCC-1 and SCC-R mixtures showed similar wellformed ITZ. However, the microstructure of the SCC-2 mixture was disordered with a large
 amount of open pores. Increasing the content of TMS over 20% led to a negative
 microstructural effect.

408
7. The above findings, in addition to the leaching test result, should promote the valorization of
409 dredged sediments in SCC as alternative SCM, thus contributing to the reduction of the
410 carbon footprint of concrete production.

411 Acknowledgments

This research was carried out at the Department of civil and Building Engineering of the Université de Sherbrooke. It was funded by grants from Natural Sciences and Engineering Research Council of Canada (NSERC), and "Fonds de Recherche Nature et Technologies du Québec" (FRQNT), and The IMT Lille Douai. Authors would like to thank Sika Canada for providing the admixture, and Mr. Fantous Toufik for help in conducting the tests on SCC.

417 Declaration of Competing Interest

The authors declare that they have no known competing financial interests or personal relationshipsthat could have appeared to influence the work reported in this paper.

420 **CRediT authorship contribution statement**

A. M. Safhi: Conceptualization, Data Curation, Formal analysis, Methodology, Validation,
Visualization, Writing - Original Draft, Writing - Review & Editing. P. Rivard: Validation,
Resources, Supervision, Project administration, Funding acquisition, Writing - Review & Editing.
A. Yahia: Validation, Resources, Supervision, Writing - Review & Editing. M. Benzerzour:
Resources, Project administration, Funding acquisition. K. H. Khayat: Validation, Writing Review & Editing.

427 **References**

Abd Elrahman, M., Hillemeier, B., 2014. Combined effect of fine fly ash and packing density on
the properties of high performance concrete: An experimental approach. Constr. Build.
Mater. 58, 225–233. https://doi.org/10.1016/j.conbuildmat.2014.02.024

- Aïssoun, B.M., Hwang, S.-D., Khayat, K.H., 2016. Influence of aggregate characteristics on
 workability of superworkable concrete. Mater. Struct. 49, 597–609.
 https://doi.org/10.1617/s11527-015-0522-9
- 434 Aouad, G., Laboudigue, A., Gineys, N., Abriak, N.E., 2012. Dredged sediments used as novel
 435 supply of raw material to produce Portland cement clinker. Cem. Concr. Compos. 34, 788–
 436 793. https://doi.org/10.1016/j.cemconcomp.2012.02.008
- 437 Ashrafian, A., Taheri Amiri, M.J., Rezaie-Balf, M., Ozbakkaloglu, T., Lotfi-Omran, O., 2018.
 438 Prediction of compressive strength and ultrasonic pulse velocity of fiber reinforced concrete
- 439 incorporating nano silica using heuristic regression methods. Constr. Build. Mater. 190,
- 440 479–494. https://doi.org/10.1016/j.conbuildmat.2018.09.047
- ASTM C29, 2017. Test Method for Bulk Density (Unit Weight) and Voids in Aggregate. ASTM
 International. https://doi.org/10.1520/C0029_C0029M-17A
- ASTM C39, 2018. Test Method for Compressive Strength of Cylindrical Concrete Specimens.
 ASTM International. https://doi.org/10.1520/C0039_C0039M-18
- 445 ASTM C496, 2017. Test Method for Splitting Tensile Strength of Cylindrical Concrete Specimens.
- 446 ASTM International. https://doi.org/10.1520/C0496_C0496M-17
- 447 ASTM C597, 2016. Test Method for Pulse Velocity Through Concrete. ASTM International.
 https://doi.org/10.1520/C0597-16
- ASTM C1679, 2017. Practice for Measuring Hydration Kinetics of Hydraulic Cementitious
 Mixtures Using Isothermal Calorimetry. ASTM International.
 https://doi.org/10.1520/C1679-17
- Benzerzour, M., Amar, M., Abriak, N.-E., 2017. New experimental approach of the reuse of
 dredged sediments in a cement matrix by physical and heat treatment. Constr. Build. Mater.
 140, 432–444. https://doi.org/10.1016/j.conbuildmat.2017.02.142
- Benzerzour, M., Maherzi, W., Amar, Mouhamadou.A.A., Abriak, N.-E., Damidot, D., 2018.
 Formulation of mortars based on thermally treated sediments. J. Mater. Cycles Waste
- 457 Manag. 20, 592–603. https://doi.org/10.1007/s10163-017-0626-0

- Bouhamou, N.-E., Mostefa, F., Mebrouki, A., Bendani, K., Belas, N., 2016. Influence of dredged
 sediment on the shrinkage behavior of self-compacting concrete. Mater. Tehnol. 50, 127–
 135. https://doi.org/10.17222/mit.2013.252
- 461 Brandt, A.M., 1995. Cement based composites: materials, mechanical properties and performance,
 462 1. ed. ed. Spon, London.
- 463 Çakır, Ö., 2014. Experimental analysis of properties of recycled coarse aggregate (RCA) concrete
 464 with mineral additives. Constr. Build. Mater. 68, 17–25.
 465 https://doi.org/10.1016/j.conbuildmat.2014.06.032
- Cheng, S., Shui, Z., Sun, T., Yu, R., Zhang, G., 2018. Durability and microstructure of coral sand
 concrete incorporating supplementary cementitious materials. Constr. Build. Mater. 171,
 44–53. https://doi.org/10.1016/j.conbuildmat.2018.03.082
- 469 Dang, T.A., Kamali-Bernard, S., Prince, W.A., 2013. Design of new blended cement based on
 470 marine dredged sediment. Constr. Build. Mater. 41, 602–611.
 471 https://doi.org/10.1016/j.conbuildmat.2012.11.088
- 472 De Larrard, F., Belloc, A., 1997. The influence of aggregate on the compressive strength of normal
 473 and high-strength concrete. ACI Mater. J. 94, 417–426.
- Ez-zaki, H., Diouri, A., 2019. Microstructural and physicomechanical properties of mortars-based
 dredged sediment. Asian J. Civ. Eng. 20, 9–19. https://doi.org/10.1007/s42107-018-0084-6
- Faure, A., Smith, A., Coudray, C., Anger, B., Colina, H., Moulin, I., Thery, F., 2017. Ability of
 Two Dam Fine-Grained Sediments to be Used in Cement Industry as Raw Material for
 Clinker Production and as Pozzolanic Additional Constituent of Portland-Composite
 Cement. Waste Biomass Valorization 8, 2141–2163. https://doi.org/10.1007/s12649-0179870-8
- Goltermann, P., Johansen, V., Palbøl, L., 1997. Packing of Aggregates: An Alternative Tool to
 Determine the Optimal Aggregate Mix. Mater. J. 94, 435–443. https://doi.org/10.14359/328

- Han, F., Liu, R., Wang, D., Yan, P., 2014. Characteristics of the hydration heat evolution of
 composite binder at different hydrating temperature. Thermochim. Acta 586, 52–57.
 https://doi.org/10.1016/j.tca.2014.04.010
- Kasmi, A., Abriak, N.-E., Benzerzour, M., Azrar, H., 2017. Environmental impact and mechanical 486 behavior study of experimental road made with river sediments: recycling of river sediments 487 construction. J. Mater. Cycles Waste Manag. 19, 1405–1414. 488 in road https://doi.org/10.1007/s10163-016-0529-5 489
- Khayat, K.H., Assaad, J., Daczko, J., 2004. Comparison of Field-Oriented Test Methods to Assess
 Dynamic Stability of Self-Consolidating Concrete. ACI Mater. J. 101.
 https://doi.org/10.14359/13066
- Khayat, K.H., Hu, C., Laye, J.-M., 2002. Importance of Aggregate Packing Density on Workability
 of Self-Consolidating Concrete, Proc., 1rst North American Conf. on the Design and Use of
 Self-Consolidating Concrete. Presented at the 1rst North American Conf. on the Design and
 Use of Self-Consolidating Concrete, Chicago, pp. 53–62.
- Khayat, K.H., Hu, C., Monty, H., 1999. Stability of self compacting concrete, advantages, and
 potential applications, Proc., 1rst International RILEM Symposium on Self-Compacting
 Concrete. Presented at the 1rst International RILEM Symposium on Self-Compacting
 Concrete, RILEM Publications SARL, Stockholm, Sweden, pp. 143–152.
- Laidani, Z.E.-A., Benabed, B., Abousnina, R., Gueddouda, M.K., Kadri, E.-H., 2020. Experimental
 investigation on effects of calcined bentonite on fresh, strength and durability properties of
 sustainable self-compacting concrete. Constr. Build. Mater. 230, 117062.
 https://doi.org/10.1016/j.conbuildmat.2019.117062
- Lim, N.H.A.S., Mohammadhosseini, H., Tahir, M.Md., Samadi, M., Sam, A.R.M., 2018.
 Microstructure and Strength Properties of Mortar Containing Waste Ceramic Nanoparticles.
 Arab. J. Sci. Eng. 43, 5305–5313. https://doi.org/10.1007/s13369-018-3154-x

- Liu, M., Wang, C., Bai, Y., Xu, G., 2018. Effects of sintering temperature on the characteristics of
 lightweight aggregate made from sewage sludge and river sediment. J. Alloys Compd. 748,
 522–527. https://doi.org/10.1016/j.jallcom.2018.03.216
- Madrid, M., Orbe, A., Rojí, E., Cuadrado, J., 2017. The effects of by-products incorporated in lowstrength concrete for concrete masonry units. Constr. Build. Mater. 153, 117–128.
 https://doi.org/10.1016/j.conbuildmat.2017.07.086
- Mohammadhosseini, H., ABDUL AWAL, A.S.M., EHSAN, A.H., 2015. Influence of palm oil fuel
 ash on fresh and mechanical properties of self-compacting concrete. Sadhana 40, 1989–
 1999. https://doi.org/10.1007/s12046-015-0426-y
- 517 Mohammadhosseini, H., Tahir, M.Md., Mohd Sam, A.R., Abdul Shukor Lim, N.H., Samadi, M.,
- 2018. Enhanced performance for aggressive environments of green concrete composites
 reinforced with waste carpet fibers and palm oil fuel ash. J. Clean. Prod. 185, 252–265.
 https://doi.org/10.1016/j.jclepro.2018.03.051
- Mohammadhosseini, H., Yatim, J.M., Sam, A.R.M., Awal, A.S.M.A., 2017. Durability performance
 of green concrete composites containing waste carpet fibers and palm oil fuel ash. J. Clean.
 Prod. 144, 448–458. https://doi.org/10.1016/j.jclepro.2016.12.151
- Nanthagopalan, P., Santhanam, M., 2012. An empirical approach for the optimisation of aggregate
 combinations for self-compacting concrete. Mater. Struct. 45, 1167–1179.
 https://doi.org/10.1617/s11527-012-9824-3
- NF EN 12457-2, 2002. Characterization of waste Leaching Compliance test for leaching of
 granular waste materials and sludges Part 2 : one stage batch test at a liquid to solid ratio of
 10 l/kg for materials with particle size below 4 mm (without or with size reduction) Caractérisation des déchets. AFNOR.
- 531 Oey, T., Kumar, A., Bullard, J.W., Neithalath, N., Sant, G., 2013. The Filler Effect: The Influence
- of Filler Content and Surface Area on Cementitious Reaction Rates. J. Am. Ceram. Soc. 96,
- 533 1978–1990. https://doi.org/10.1111/jace.12264

- Rozas, F., Castillo, A., Martínez, I., Castellote, M., 2015. Guidelines for assessing the valorization
 of a waste into cementitious material: dredged sediment for production of self compacting
 concrete. Mater. Constr. 65, 057. https://doi.org/10.3989/mc.2015.10613
- Rozière, E., Samara, M., Loukili, A., Damidot, D., 2015. Valorisation of sediments in selfconsolidating concrete: Mix-design and microstructure. Constr. Build. Mater. 81, 1–10.
 https://doi.org/10.1016/j.conbuildmat.2015.01.080
- Safhi, A. el M., Benzerzour, M., Rivard, P., Abriak, N.-E., 2018. Feasibility of using marine
 sediments in SCC pastes as supplementary cementitious materials. Powder Technol.
 https://doi.org/10.1016/j.powtec.2018.12.060
- 543 Safhi, A. el M., Benzerzour, M., Rivard, P., Abriak, N.-E., Ennahal, I., 2019. Development of self-
- compacting mortars based on treated marine sediments. J. Build. Eng. 22, 252–261.
 https://doi.org/10.1016/j.jobe.2018.12.024
- Samara, M., Lafhaj, Z., Chapiseau, C., 2009. Valorization of stabilized river sediments in fired clay
 bricks: Factory scale experiment. J. Hazard. Mater. 163, 701–710.
 https://doi.org/10.1016/j.jhazmat.2008.07.153
- Sedran, T., Larrard, F.D., Guen, L.L., 2007. Détermination de la compacité des ciments et additions
 minérales à la sonde de Vicat. Bull. Lab. Ponts Chaussées 155–163.
- Self-Compacting Concrete European Project Group, 2005. The European Guidelines for Self compacting Concrete: Specification, Production and Use. International Bureau for Precast
 Concrete (BIBM).
- Shadkam, H.R., Dadsetan, S., Tadayon, M., Sanchez, L.F.M., Zakeri, J.A., 2017. An investigation
 of the effects of limestone powder and Viscosity Modifying Agent in durability related
 parameters of self-consolidating concrete (SCC). Constr. Build. Mater. 156, 152–160.
 https://doi.org/10.1016/j.conbuildmat.2017.08.165
- Siavalas, G., Werner, D., Karapanagioti, H.K., Bowler, B.F.J., Manning, D.A.C., Christanis, K.,
 2013. Comparison of methods for the characterization and quantification of carbon forms in

estuarine and marine sediments from coal mining regions. Org. Geochem. 59, 61–74.
https://doi.org/10.1016/j.orggeochem.2013.03.007

- Skaropoulou, A., Sotiriadis, K., Kakali, G., Tsivilis, S., 2013. Use of mineral admixtures to improve
 the resistance of limestone cement concrete against thaumasite form of sulfate attack. Cem.
 Concr. Compos. 37, 267–275. https://doi.org/10.1016/j.cemconcomp.2013.01.007
- Snellings, R., Cizer, Ö., Horckmans, L., Durdziński, P.T., Dierckx, P., Nielsen, P., Van Balen, K.,
 Vandewalle, L., 2016. Properties and pozzolanic reactivity of flash calcined dredging
 sediments. Appl. Clay Sci. 129, 35–39. https://doi.org/10.1016/j.clay.2016.04.019
- Snellings, R., Horckmans, L., Van Bunderen, C., Vandewalle, L., Cizer, Ö., 2017. Flash-calcined
 dredging sediment blended cements: effect on cement hydration and properties. Mater.
 Struct. 50, 241. https://doi.org/10.1617/s11527-017-1108-5
- T. de Grazia, M., F. M. Sanchez, L., C. O. Romano, R., G. Pileggi, R., 2019. Investigation of the
 use of continuous particle packing models (PPMs) on the fresh and hardened properties of
 low-cement concrete (LCC) systems. Constr. Build. Mater. 195, 524–536.
 https://doi.org/10.1016/j.conbuildmat.2018.11.051
- Van Bunderen, C., Snellings, R., Horckmans, L., Vandewalle, L., Cizer, Ö., 2017. Mixture
 Proportions of Concrete with Dredging Sediments as Novel SCM. Spec. Publ. 320, 27.127.10.
- Van Bunderen, C., Snellings, R., Vandewalle, L., Cizer, Ö., 2019. Early-age hydration and
 autogenous deformation of cement paste containing flash calcined dredging sediments.
 Constr. Build. Mater. 200, 104–115. https://doi.org/10.1016/j.conbuildmat.2018.12.090
- Wong, H. s., Zobel, M., Buenfeld, N. r., Zimmerman, R. w., 2009. Influence of the interfacial 581 transition zone and microcracking on the diffusivity, permeability and sorptivity of cement-582 based materials after drying. Mag. Concr. Res. 61, 571-589. 583 https://doi.org/10.1680/macr.2008.61.8.571 584

- Xu, Y., Yan, C., Xu, B., Ruan, X., Wei, Z., 2014. The use of urban river sediments as a primary raw
 material in the production of highly insulating brick. Ceram. Int. 40, 8833–8840.
 https://doi.org/10.1016/j.ceramint.2014.01.105
- Zhao, Z., Benzerzour, M., Abriak, N.-E., Damidot, D., Courard, L., Wang, D., 2018. Use of
 uncontaminated marine sediments in mortar and concrete by partial substitution of cement.
- 590 Cem. Concr. Compos. 93, 155–162. https://doi.org/10.1016/j.cemconcomp.2018.07.010