

Dynamical phase diagram of a one-dimensional Bose-Josephson junction

Abhik Kumar Saha, Romain Dubessy

▶ To cite this version:

Abhik Kumar Saha, Romain Dubessy. Dynamical phase diagram of a one-dimensional Bose-Josephson junction. 2021. hal-03201469v1

HAL Id: hal-03201469 https://hal.science/hal-03201469v1

Preprint submitted on 19 Apr 2021 (v1), last revised 28 Jul 2021 (v2)

HAL is a multi-disciplinary open access archive for the deposit and dissemination of scientific research documents, whether they are published or not. The documents may come from teaching and research institutions in France or abroad, or from public or private research centers. L'archive ouverte pluridisciplinaire **HAL**, est destinée au dépôt et à la diffusion de documents scientifiques de niveau recherche, publiés ou non, émanant des établissements d'enseignement et de recherche français ou étrangers, des laboratoires publics ou privés.

Dynamical phase diagram of a one-dimensional Bose-Josephson junction

Abhik Kumar Saha¹ and Romain Dubessy^{2, *}

¹School of Physical Sciences, Indian Association for the Cultivation of Science, Jadavpur, Kolkata 700032, India.

²Université Sorbonne Paris Nord, Laboratoire de Physique des Lasers,

CNRS, UMR 7538, F-93430, Villetaneuse, France

(Dated: April 19, 2021)

We study the dynamics of one-dimensional bosons trapped in a box potential, in the presence of a barrier creating a tunable weak-link, thus realizing a one dimensional Bose Josephson junction. By varying the initial population imbalance and the barrier height we evidence different dynamical regimes. In particular we show that at large barriers a two mode model captures accurately the dynamics, while for low barriers the dynamics involves dispersive shock waves and solitons. We study a quench protocol that can be readily implemented in experiments and show that self-trapping resonances can occur. This phenomenon can be understood qualitatively within the two-mode model.

I. INTRODUCTION

The difference between classical and quantum dynamics becomes strikingly evident when two macroscopic quantum objects are coupled by a weak link. For example, the system consisting of two superconductors separated by a thin insulating layer has attracted much attention due to the discovery of the Josephson effect [1]: a direct current can flow in this setup, even without applying any external voltage. Later the first experimental observation of the Josephson effect [2], has opened the way to many applications, including its generalization to other setups [3, 4].

Although the theory of the Josephson junction was originally developed in the context of superconductivity, it can be applied as well to describe two weakly coupled Bose-Einstein condensates (BEC) [5-8], by using for example a double-well potential, thus realising an atomic Bose-Josephson junction (BJJ). Due to two-body interaction between atoms the BJJ exhibits new dynamical regimes such as macroscopic quantum self-trapping (ST) [8, 9], not present in the superconductor Josephson junction. This new effect, as well as the observation [10] of Josephson oscillations (JO), have been observed in a single BJJ [11, 12]. This has raised a lot of interest in the study of BJJ and ongoing theoretical and experimental studies deal with dissipative [5, 13-16]and non-dissipative oscillations [17–19], supercurrent dynamics in ring shaped condensates [20-22], current phase relation of atomic BJJ [23, 24], quantum transport [25], as well as their counterparts with fermionic superfluid atomic samples [26–31].

When studying the atomic Josephson junction several factors must be taken into account among which the geometry and the effective dimension are of particular importance. Previous works have dealt with the double-well geometry, in which two elongated gases are side by side [32–34], or the ring geometry in which the gases are coupled head to toe [35]. The former geometry is adapted for matter wave interferometry [32, 33, 36], while the latter enables the realization of atomic circuits [21, 23, 37–39]. The effective dimension is crucial to determine the excitations involved in the dynamics [40, 41]: in three dimensions vortex lines decaying into vortex rings [42], in two dimensions point-like vortices carrying phase-slips [43, 44] and in one dimension (1D), for which no vortex can exist, solitons and dispersive shock waves (DSW) [22, 45, 46]. Furthermore, in all dimensions the excess energy can be dissipated into a phonon bath, allowing for a relaxation of the JO. In ultracold atoms experiments the effective dimension is controlled by the transverse confinement and can be tuned [47–49].

In this work we consider a zero temperature 1D Bose gas confined in a box potential with a tunable central barrier, thus defining two (left and right) reservoirs connected through a tunable weak link. In this geometry each reservoir contains many excitation modes that contribute to the dynamics, in contrast to the simple twomode model picture [8]. As we will show below this geometry is interesting because it evidences the interplay between shock wave dynamics and Josephson physics. In particular we find a clear unified framework to describe the whole dynamical phase diagram, from the weak coupling regime, where the two-mode model is valid [14], to the large coupling regime, where shock wave emerge. Furthermore we observe that soliton nucleation at the weak-link can induce a fast damping of the density oscillations. We consider quench protocols that can be readily implemented in experiments and show how the quench speed affects the dynamics by inducing self-trapping resonances.

This paper is organised as follows: in Sec. II we describe the model we study and the tools we use, in Sec. III we report on a thorough study of the dynamical phase diagram of the 1D BJJ. We then discuss in Sec. IV how the quench protocol modifies the dynamical phase diagram and finally discuss how our results open new perspectives.

^{*}romain.dubessy@univ-paris13.fr

II. MODEL AND QUENCH PROTOCOL

We consider N weakly interacting bosons of mass m with repulsive contact interaction on a 1D ring of circumference L, described at zero temperature by the mean-field Gross-Pitaevskii equation (GPE):

$$i\hbar\frac{\partial\psi}{\partial t} = \left(-\frac{\hbar^2}{2m}\frac{\partial^2}{\partial x^2} + V_{\rm ext}(x,t) + g_{1D}N|\psi|^2\right)\psi \quad (1)$$

where $\psi(x,t)$ is the condensate wave function, normalized to unity $\int_0^L dx |\psi|^2 = 1$, $g_{1D} = 2\hbar\omega_{\perp}a_s$ is the 1D interaction strength [50], where ω_{\perp} is the radial confinement frequency and a_s is the three-dimensional *s*-wave scattering length, and $V_{\text{ext}}(x,t)$ is the external trapping potential.

We consider an external trap potential made by a combination of two Gaussian barriers:

$$V_{\text{trap}}(x,t) = V_0 \exp\left[-\frac{x^2}{\sigma^2}\right] + V(t) \exp\left[-\frac{(x-\frac{L}{2})^2}{\sigma^2}\right]$$

located at x = 0 and x = L/2. Because of the ring geometry and periodic boundary conditions this results in a effective box-like potential for large V_0 with a tunable barrier V(t) separating two reservoirs see Fig. 1. We create the initial population imbalance between the two reservoirs by using an auxiliary potential:

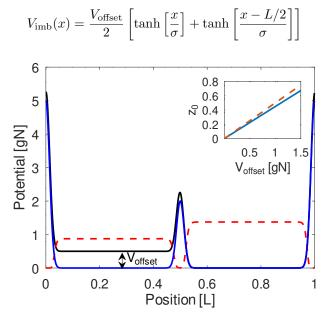


FIG. 1. (color online) Setup and quench considered in the present work. Initially a 1D Bose gas is prepared in two reservoirs with a population imbalance, using an energy offset (double arrow) as shown with the solid black potential curve. At t = 0 the energy offset is removed resulting in a new potential landscape show as the solid blue curve. The initial atomic density distribution is sketched by the dashed red curve. The inset shows the initial population imbalance z_0 as a function of V_{offset} obtained with this method (solid blue line), compared to the naive expectation $z_0 = V_{\text{offset}}/(2gN)$ (dashed red line).

where V_{offset} controls the initial population imbalance, as shown in the inset of Fig. 1.

In this setup we expect that the relevant energy scale is fixed by the bare chemical potential $\mu_0 = g_{1D}n_0$, where $n_0 = N/L$ is the typical density, with a healing length $\xi = \hbar/\sqrt{2mg_{1D}n_0}$. We consider a large $V_0 = 5\mu_0$ barrier to create the box with relatively narrow $\sigma = 4\xi$ width.

To solve Eq. (1) we use its dimensionless form, in which lengths are scaled by L, time by mL^2/\hbar and interaction strength by $\hbar^2/(mL)$. Using these units Eq. (1) becomes

$$i\frac{\partial\psi}{\partial t} = \left(-\frac{1}{2}\frac{\partial^2}{\partial x^2} + V_{\text{ext}}(x,t) + gN|\psi|^2\right)\psi \qquad (2)$$

We use a discrete representation using a regular grid of 256 points and a large dimensionless non linear parameter gN = 20000, well within the mean-field regime. To initialize the system we use imaginary time propagation in Eq. (2), in the presence of both the static initial trap and imbalance potentials: $V_{\text{ext}}(x) = V_{\text{trap}}(x, 0) + V_{\text{imb}}(x)$. Once the evolution has converged to the groundstate we abruptly remove the imbalance potential to initiate the dynamics. We then explore two situations: V(t) is either kept constant, see section III, or quenched in a time τ to a lower value, see section IV. For each case we study how the central barrier strength V_1 affects the dynamics.

III. DYNAMICAL REGIMES FOR A ONE DIMENSIONAL BOSE JOSEPHSON JUNCTION

In this section we consider a static barrier $V(t) = V_1$ and study the effect of V_{offset} , that is the initial population imbalance between the reservoirs. After the preparation, we quench the system by removing abruptly the imbalance potential at t = 0 and study the dynamics.

To analyze the dynamics we measure the time dependent density $n(x,t) = |\psi(x,t)|^2$, the total current $J(t) = \frac{\hbar}{imL} \int_0^L dx \, \psi^* \frac{\partial \psi}{\partial x}$, and the population imbalance between the two reservoir: $z(t) = \int_{L/2}^L dx \, |\psi|^2 - \int_0^{L/2} dx \, |\psi|^2$. As expected from previous studies of the BJJ, we find mainly three different regimes for the population imbalance dynamics [51]: oscillations, damped oscillations and self-trapping. However we also uncover particular regimes that are unique to the 1D geometry.

In order to classify simply the different regimes, we will use three quantitative figure of merit, as shown in Fig. 2. The first two are based on the power spectrum density of z(t), defined as: $C(\omega) = |\hat{z}(\omega)|^2$, where $\hat{z}(\omega)$ is the Fourier transform of z(t). As is well known in signal analysis, $C(\omega)$ is a measure of the power distribution among frequencies in a signal. To determine if the system is time dependent we compute the relative weight of the zero frequency term in to the total power of the signal: $C_0 = C(0) / \int d\omega C(\omega) \in [0, 1]$. By computing C_0 for various V_1 and V_{offset} we observe that it defines well separated regions of high (close to 1) and low (close to 0) values, with sharp boundaries. We choose arbitrarily

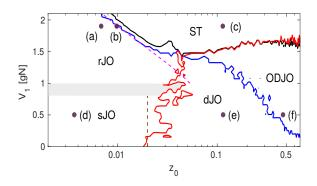


FIG. 2. (color online) Dynamical phase diagram of the one dimensional Bose-Josephson junction, in the central barrier strength (V_1) versus initial imbalance (controlled by V_{offset}), based on the three criteria described in the text, defining four main regimes: self trapping (ST), Josephson oscillations (JO), damped Josephson oscillations (dJO) and over damped Josephson oscillations (ODJO). Within the JO regime we evidence both regular Josephson dynamics (rJO) and shock wave dynamics (sJO), see text for details, separated by a smooth crossover (grey shaded area). The dashed lines indicate analytical results. Note the logarithmic scale on the horizontal axis. The labels (a-f) refer to the examples shown in Fig. 3 and Table I.

the value $C_0 = 0.95$ to distinguish the different regimes (black line in Fig. 2): for $C_0 > 0.95$ the dynamics is "frozen" while for $C_0 < 0.95$ the time evolution is dominant. Then, to distinguish between the different dynamical regimes, we compute the frequency $\omega_{\rm max}$ at which the maximum of $C(\omega)$ occurs. In order to define a criteria, we compare it to a typical frequency, related to sound propagation in the system: $\omega_s = \pi \times c/L$, where c is the initial speed of sound in the left reservoir. We consider that the system is mainly oscillating when $\omega_{\rm max} > \omega_s/10$ (blue line in Fig. 2). Finally to decide if the dynamics is relaxing towards a steady state we evaluate the damping time by computing the half amplitude decay time: $t_{\text{half}} = \max\{t, \text{ such that } |z(t)| > |z_0|/2\}, \text{ where } z_0 \text{ is}$ the initial imbalance, and consider that the dissipation is small when $t_{\text{half}} > 0.35 \times mL^2/\hbar$ (red line in Fig. 2).

Figure 2 shows the different dynamical regimes of the 1D BJJ when the central barrier height V_1 and the initial population imbalance z_0 are varied. We identify four regimes: frozen dynamics, corresponding to the selftrapping (ST) regime, for $C_0 > 0.95$, or equivalently $\omega_{\rm max} < \omega_s/10$ and $t_{\rm half} > 0.35 \times mL^2/\hbar$; regular periodic dynamics, corresponding to JO, for $C_0 < 0.95$, $\omega_{\rm max} > \omega_s/10$ and $t_{\rm half} > 0.35 \times mL^2/\hbar$; damped periodic dynamics, corresponding to damped Josephson oscillations (dJO), for $C_0 < 0.95$, $\omega_{\rm max} > \omega_s/10$ and $t_{\rm half} < 0.35 \times mL^2/\hbar$; damped dynamics, corresponding to over damped Josephson oscillations (ODJO), for $C_0 < 0.95, \, \omega_{\rm max} < \omega_s/10 \, \text{and} \, t_{\rm half} < 0.35 \times m L^2/\hbar.$ As discussed below, the JO regime changes with the barrier strength: at large barriers we find results very close to the regular two-mode model of the BJJ [14], while at low

barriers we find that the JO are mediated by propagating shock waves. Therefore we distinguish the regular (rJO) and shock (sJO) regimes: the light grey area indicates approximately the transition region from rJO to sJO. The sJO regime is uniquely identified by the fact that the density imbalance oscillations occurs exactly at the sound frequency.

We note that the three criterion are in a reasonable agreement to define the ST regime, which indicates that the arbitrary thresholds we choose are self consistent. In order to confirm this interpretation of the dynamical phase diagram we show example trajectories in Fig. 3, see below.

In order to gain more insight into this dynamical phase diagram we show in Fig. 3 a few example cases corresponding to the labels (a-f) in Fig. 2 and simulation parameters detailed in Table I. We have found that the best way of studying the various dynamical regimes is to plot the density fluctuations: $\delta n(x,t) =$ $n(x,t) - \frac{1}{T} \int_0^T dt \, n(x,t)$ and the current J(t) versus imbalance z(t) trajectory. For the sake of clarity we display only the early time dynamics for density fluctuations (up to $t = 0.1 \times mL^2/\hbar$). Studying the density fluctuations allows to remove the background density variations imposed by the barriers and thus focus on the excitations propagating through the system. Plotting the J(t) versus z(t) trajectory allows a direct comparison with other realizations of Josephson junctions and in particular emphasizes the specificity of the 1D case. In order to compare different regimes we use a normalized plot, where the current is normalized to its maximum value and the imbalance is normalized to its initial value.

Fig. 3(a) shows a regime very similar to the usual twomode model of the BJJ, demonstrating that for small initial imbalance and large barrier height the dynamics involves few modes, exhibiting a quasi circular J(t) vs z(t) trajectory.

Fig. 3(b) shows the intermediate regime between JO and ST, also reminiscent of the simple two-mode model.

Fig. 3(c) shows the ST regime, where the dynamics is quasi frozen and the imbalance remains very close to its initial value. The small propagating density oscillations are induced by the initial quench, however the excitations in the two reservoirs remain decoupled.

Fig. 3(d) shows the JO appearing at low barrier and low initial imbalance, for which regular oscillations oc-

TABLE I. Parameters used in Fig. 3 to illustrate the different dynamical regimes.

Label	V_1/gN	$V_{\rm offset}/gN$	z_0	Regime
(a)	1.9	0.015	0.007	regular JO (rJO)
(b)	1.9	0.0215	0.010	rJO to ST transition point
(c)	1.9	0.25	0.114	self-trapping (ST)
(d)	0.5	0.008	0.004	shock-wave JO (sJO)
(e)	0.5	0.25	0.115	damped JO (dJO)
(f)	0.5	1	0.460	over-damped JO (ODJO)

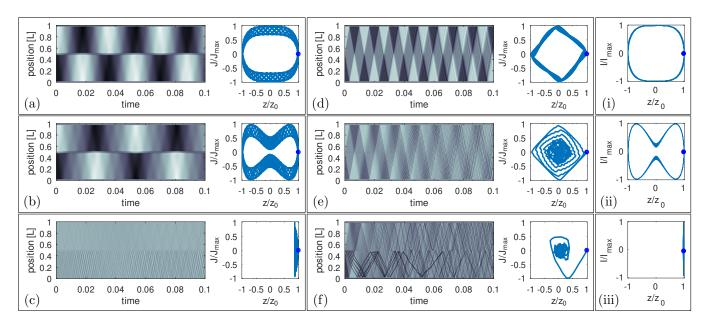


FIG. 3. (color online) Detail of the density fluctuations dynamics in different regimes (colormap), corresponding to the parameters of Table I and the phase portrait showing the normalized current (J/J_{max}) versus normalized population imbalance (z/z_0) . (a) rJO, (b) transition to ST, (c) ST regime, (d) sJO, (e) dJO and (f) ODJO. (i), (ii) and (iii) phase portrait of the two mode model for the same parameters as in (a), (b) and (c) respectively. In all phase portrait the blue disk indicate the initial condition $(z = z_0 \text{ and } J = 0)$. See text for details.

cur with extremely small damping. The density oscillations show almost piece-wise constant profiles with sharp fronts propagating at a well defined velocity. This is reminiscent of the recent prediction of universal shock wave dynamics in quenched 1D Bose gases trapped in a box [46].

Fig. 3(e) shows damped Josephson oscillations in a regime dominated by dispersive shock wave propagation [46]: as the fronts propagate the rarefaction front broadens while the shock front dissolves into a soliton train, as described by Whitham's modulation theory [52]. In this regime the effect of the barrier is small.

For both Fig. 3(d) and (e) the oscillation is sustained by a fully nonlinear propagating density shock wave, resulting in the peculiar diamond shape of the J(t) versus z(t) trajectory, as opposed to the usual two mode BJJ dynamics of (a) and (b).

Fig. 3(f) shows the over damped regime, for which the J(t) versus z(t) trajectory quickly relaxes to the origin. A close inspection of the density fluctuations shows that this quick damping is associated to the nucleation of individual solitons at the central barrier, on the density depleted side, that remain confined in their reservoir. This soliton nucleation process occurs when the local density at the barrier vanishes [53], enabled by the large density fluctuations at increasing z_0 .

This study evidences the peculiarity of the 1D BJJ dynamics in contrast with the recent work of [51] that investigated the 3D BJJ. As is well known in 1D physics, there are fewer available decay channels resulting in long lived excitations as dispersive shock waves for example [45, 46], that sustain regular oscillations. This can be seen as a consequence of the underlying integrability of the Lieb-Liniger model. As was shown in [46] the DSW results in a dephasing of the total current and hence, in the context of BJJ, gives a damped Josephson oscillation. This damping is therefore not directly related to the effect of the central barrier. However the barrier is crucial to explain the appearance of the over damped regime, associated to spontaneous soliton nucleation at the barrier, a phenomenon similar to the phase slip mechanism observed in ref. [22].

As shown in Fig. 2 the transition from shock JO to damped JO is almost a vertical line, meaning that it depends mainly on the initial imbalance. This can be understood be considering the dephasing time of the underlying shock wave [46]. Indeed the shock fronts broaden due to the difference between the highest c_{max} and the lowest c_{min} velocities. We may expect that the JO reaches its half amplitude at a time $\tau = L/(c_{\text{max}} - c_{\text{min}})$. Using then very simple estimates, see appendix A, we find: $c_{\text{max}} - c_{\text{min}} \simeq \sqrt{gN/L}z_0$, and therefore $z_0 = L/(\tau \sqrt{gN/L})$. The brown vertical line in Fig. 3 corresponds to a time $\tau = 0.35$, and therefore a initial imbalance of: $z_0 \simeq 0.02$. This very simple estimate is already in good agreement with the simulations, small corrections are expected due to the effect of the box boundaries.

We note that for large barriers $V_1 > 1.5 \times gN$, the dynamics is very similar to the canonical two-mode model predictions for the BJJ. To compute the relevant parameters for the two-mode model we follow the method of [8, 51]. Briefly we derive the usual BJJ equations:

$$\dot{z} = -2|K|\sqrt{1-z^2}\sin\theta,\tag{3a}$$

$$\dot{\theta} = \left[U + 2|K| \frac{\cos \theta}{\sqrt{1 - z^2}} \right] z, \qquad (3b)$$

where the tunneling rate |K| and the interaction energy U can be related to the microscopic parameters of the GPE, see appendix B for details. Equation (3) allows for example to predict the critical imbalance at which the self-trapping transition occurs [8], for a given barrier strength V_1 . The agreement with the full GPE simulation is remarkable, as shown by the dashed magenta line in Fig. 2. Using Eq. (3) one can also predict the current versus imbalance phase portrait of the two-mode model. To define the quantity corresponding to the current J(t), we follow the standard definition in superconductor Josephson junction [4, 54], for which the current is given by the rate of change of the population imbalance: $I(t) = \dot{z}(t)$.

Figure 3(i-iii) show a direct comparison of the current versus imbalance computed within the two-mode model, with the full GPE result, for the same parameters as in Fig. 3(a-c). We observe that the shape of the trajectories are correctly captured within the two-mode approximation. We conclude that our protocol is able to simulate the two-mode Josephson physics at large barriers and allow to study the interplay with shock-wave physics at smaller barriers.

IV. DYNAMICS AFTER A BARRIER QUENCH

In this section, we consider an additional quench of the barrier strength:

$$V(t) = \begin{cases} V_0 + (V_1 - V_0)\frac{t}{\tau} & t < \tau, \\ V_1 & t \ge \tau. \end{cases}$$

The imbalance is initially prepared in two decoupled reservoirs at large barrier, at t = 0 the imbalance potential is removed and the central barrier is linearly decreased to its final value in a time τ . This process is relevant to experiments as it ensures a clean preparation of two independent reservoirs by initially suppressing the coupling through the central barrier and restoring it in a controlled way, as shown in Fig. 4. As in section III we investigate the tunneling dynamics between the two reservoirs as a function of the initial imbalance and the final barrier strength V_1 . The main, surprising, difference we find is an inhibition of the Josephson oscillations thus expanding the self-trapping regime: we call this a self-trapping resonance (depending on z_0) and show hereafter that it can be predicted from the two-mode model equations (3). We evidence this behavior by focusing on the C_0 value, as shown in Fig. 5.

We find that at low initial imbalance the self-trapping region extends to unusual low barrier values, well below the two mode model prediction. To confirm this unexpected behavior we study a few trajectories, shown in Fig. 7 and corresponding to increasing values of initial imbalance at fixed final barrier $V_1 = 1.6 \times gN$. This confirms that the system undergoes a first transition from a

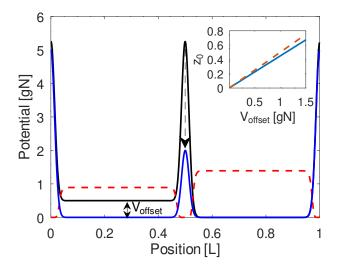


FIG. 4. (color online) Modification of the quench protocol: the system is initialized with a large central barrier, quenched to its final value in a time τ , as sketched by the dashed arrow. As in Fig. 1 the solid black line is the initial potential, the blue line is the post quench potential and the dashed red line is the initial density profile. The inset shows z_0 as a function of V_{offset} obtained with this method.

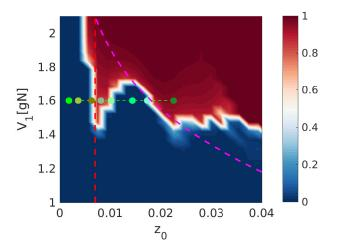


FIG. 5. (color online) Normalized power spectrum density at zero frequency as a function of central barrier height V_1 and initial imbalance z_0 for a quench of $\tau = 0.01$. The magenta dashed line indicates the prediction of the two-mode model for the self-trapping transition. The red vertical dashed line corresponds to a self-trapping resonance, as discussed in the text. The green line and markers correspond to the example trajectories shown in appendix C, see Fig. 7.

Josephson oscillation regime to self trapping, then reverts to an oscillating behavior before reaching the usual selftrapping regime. Due to the extra energy provided by the quench the maximum imbalance can be larger than z_0 and therefore we normalize the phase portrait by z_{max} . However we observe that the shape of the trajectories remains comparable to the two mode model predictions. We have tested several values of the quench time and found qualitatively the same behavior for a wide range of quenching times from $\tau = 0.005$ to $\tau = 0.1$.

This self-trapping resonance can be explained qualitatively within the two mode model (3). The crucial point here is that the initial barrier is high so that the system is always in the self trapping at t = 0. Then for $t < \tau$ the barrier is lowered and the self-trapping persists up to a given barrier height. During this time the imbalance remains approximately constant $z(t) \simeq z_0$ but the phase evolves and using the fact that $U \gg |K|$ we find: $\theta(t) = Uz_0 t$. When the dynamics is still frozen at $t = \tau$, this accumulated phase difference modifies the critical point of the self-trapping regime. The critical barrier is then minimal (see Eq. (B2)) at the resonance condition $\theta(\tau) = n\pi$, with $n \in \mathbb{N}^*$, that is for $z_0 = n\pi/(U\tau)$. For our parameters this gives $z_{0,res} = 0.007$ in good agreement with the observed resonance.

To test this explanation we repeat the same procedure for various values of τ . We find that the number of resonances increase with τ and that their position is in good agreement with our simple prediction, see appendix C for details.

V. CONCLUSION

In this work we show that several quantitative criteria can be combined to uniquely determine the dynamical diagram of the one dimensional Bose Josephson junction and identify the different regimes. We uncover the interplay between Josephson oscillations and dispersive shock wave propagation and show that the same experimental protocol can be used to produce both. Importantly our analysis rely only on a measure of the time dependent density oscillations, which is routinely achieved in ultracold atom experiments. Furthermore the realization of a one dimensional Bose gas confined in a box potential, including a tunable weak-link is within reach [55].

We also demonstrate that the phase portrait (current versus imbalance) is an appropriate tool to compare the numerical simulations to simple analytical models and that it is sufficient to identify the different regimes. In particular, despite the intrinsic multi-mode dynamics, we evidence that the main dynamical features are well captured by the two-mode model, for sufficiently large barriers.

It is worth emphasizing that the dispersive shock wave dynamics observed in this work is expected to be universal with respect to the interaction strength, upon a proper rescaling of the dynamical quantities [46]. It would be interesting to investigate this assumption using exact methods at large interactions strength or a hydrodynamic description at arbitrary interactions.

ACKNOWLEDGMENTS

A.K.S is grateful to Bimalendu Deb for initial discussion of manuscript. LPL is UMR 7538 of CNRS and Sorbonne Paris Nord University.

Appendix A: Speed of sound calculation

We provide here simple estimates to compute the relevant speed of sound in the system. We will assume that finite size effects are small and in particular neglect the bend of the wavefunction near the box boundaries, that occurs on a scale of the healing length $\xi \sim 1/\sqrt{2gn_0}$, where $n_0 \equiv N/L$ is the average density. We recall that the speed of sound is given by: $c = \sqrt{gn}$ where n is the local density. Now, in the presence of the imbalance potential, the right and left atom numbers are: $N_{1,2} = N(1 \pm z_0)/2$, where the initial imbalance $z_0 = (N_1 - N_2)/N$ is normalized to the total atom number N, as in the main text. The associated speed of sounds are: $c_{1,2} = \sqrt{gn_0(1 \pm z_0)}$ and assuming $z_0 \ll 1$ we obtain: $c_{\max} - c_{\min} = c_1 - c_2 \simeq \sqrt{gN/L}z_0$, corresponding to the main text formula.

Appendix B: Two mode model

We summarize here the derivation of a two mode model capturing the BJJ dynamics, following the approach of [8]. The idea is to look for a solution of Eq. (2) of the form:

$$\psi(x,t) = \psi_1(t)\phi_1(x) + \psi_2(t)\phi_2(x),$$

where the two modes $\phi_{1,2}(x)$ are build by combining the lowest symmetric $\phi_s(x)$ and anti-symmetric $\phi_a(x)$ energy states of Eq. (1):

$$\phi_1(x) = \frac{\phi_s(x) + \phi_a(x)}{\sqrt{2}}$$
 and $\phi_2(x) = \frac{\phi_s(x) - \phi_a(x)}{\sqrt{2}}$.

This definition ensures that $\phi_{1,2}(x)$ are normalized to unity and orthogonal. Without loss of generality we may assume that $\phi_{1,2}(x)$ are real valued functions. Inserting this ansatz into Eq. (2) and projecting onto the modes result in the following equations for the mode amplitudes $\psi_{1,2}(t)$:

$$\begin{split} &i\dot{\psi}_1 = I_{11}\psi_1 + I_{12}\psi_2 + gN \int dx \,\phi_1 |\psi|^2 \psi, \\ &i\dot{\psi}_2 = I_{21}\psi_1 + I_{22}\psi_2 + gN \int dx \,\phi_2 |\psi|^2 \psi, \end{split}$$

where we defined the overlap integrals $I_{i,j} = \int dx \, \phi_i \left(-\frac{1}{2} \frac{\partial^2}{\partial x^2} + V(x) \right) \phi_j$. Here V(x) is the final potential, with a central barrier of strength V_1 . To proceed we need to evaluate the non-linear term: we keep only the dominant term and the first correction [56], resulting in:

$$\begin{split} & i\dot{\psi}_1 = I_{11}\psi_1 + K\psi_2 + U_1|\psi_1|^2\psi_1, \\ & i\dot{\psi}_2 = K\psi_1 + I_{22}\psi_2 + U_2|\psi_2|^2\psi_2, \end{split}$$

where we defined $U_{1,2} = gN \int dx |\phi_{1,2}|^4$ and introduced the coupling:

$$K = I_{12} + \frac{gN}{4} \int dx \, (\phi_s^4 - \phi_a^4)$$

It is then straightforward to show that:

$$K = \frac{E[\phi_s] - E[\phi_a]}{2}$$

where

$$E[\phi] = \int dx \,\phi \left[-\frac{1}{2} \frac{\partial^2}{\partial x^2} + V(x) + \frac{gN}{2} |\phi|^2 \right] \phi, \quad (B1)$$

is the mean field energy of the state with N particles in mode ϕ .

We then change variables for $\psi_{1,2} = \sqrt{N_{1,2}}e^{-i\theta_{1,2}}$ and obtain:

$$\begin{split} \dot{N}_1 &= 2K\sqrt{N_1N_2}\sin{(\theta_1 - \theta_2)}, \\ \dot{\theta}_1 &= I_{11} + K\sqrt{\frac{N_2}{N_1}}\cos{(\theta_1 - \theta_2)} + U_1N_1, \\ \dot{N}_2 &= 2K\sqrt{N_1N_2}\sin{(\theta_2 - \theta_1)}, \\ \dot{\theta}_2 &= K\sqrt{\frac{N_1}{N_2}}\cos{(\theta_2 - \theta_1)} + I_{22} + U_2N_2. \end{split}$$

We then introduce the population imbalance: $z = N_1 - N_2$ (with the constrain $N_1 + N_2 = 1$, due to the choice of mode function normalization) and the phase difference $\theta = \theta_1 - \theta_2$, resulting in:

$$\dot{z} = 2K\sqrt{1 - z^2}\sin\theta, \dot{\theta} = \left[U - 2K\frac{\cos\theta}{\sqrt{1 - z^2}}\right]z + I_{11} - I_{22} + \frac{U_1 - U_2}{2}$$

where $U = (U_1 + U_2)/2$. The constant term in the second equation is very small such that we recover the usual Bose-Josephson equations (with our definitions K < 0), as shown in Eq. 3.

To connect the GPE simulations and the two mode model, we minimize the energy (B1) for a given central barrier V_1 with a parity constrain [57] to find the two states ϕ_s and ϕ_a and their energy, thus obtaining the value of K. We then combine them to build states ϕ_1 and ϕ_2 and compute the interaction energy U. Combining K and U we obtain the parameter $\Lambda = U/(2|K|)$ controlling the dynamics as a function of V_1 . Finally, using the

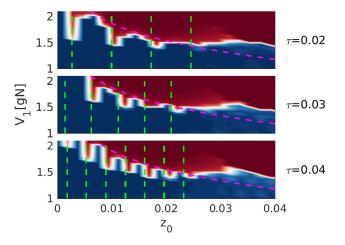


FIG. 6. Normalized power spectrum density at zero frequency as a function of central barrier height V_1 and initial imbalance z_0 for a quench of $\tau = \{0.02, 0.03, 0.04\}$ (top, middle, bottom). The magenta dashed line indicates the prediction of the two-mode model for the self-trapping transition. The dashed vertical green lines correspond to the predicted resonances.

fact that the transition from oscillations to self-trapping occurs at a critical Λ [8]:

$$\Lambda_c = \frac{1 + \sqrt{1 - z_0^2 \cos \theta_0}}{z_0^2 / 2},$$
 (B2)

where z_0 and θ_0 are the initial imbalance and phase difference between the reservoirs. As each value of Λ correspond to a unique value of V_1 , Eq. (B2) allows to plot the two-mode prediction for the JO to ST boundary in Fig. 2.

Appendix C: Additional data for the barrier quench

Figure 6 shows how the quench time τ affects the self trapping resonance described in the main text. In particular it confirms the interpretation based on the two-mode model equations and show the predictive powers of this simple model. We note that the number of resonances increases with τ but are also less pronounced. For $\tau > 0.05$ they are indistinguishable from the two-mode model boundary, shown by the dashed magenta curve in Fig. 6.

- B. D. Josephson, Possible new effects in superconductive tunnelling, Physics Letters 1, 251 (1962).
- [2] P. W. Anderson and J. M. Rowell, Probable observation of the josephson superconducting tunneling effect, Phys.

8

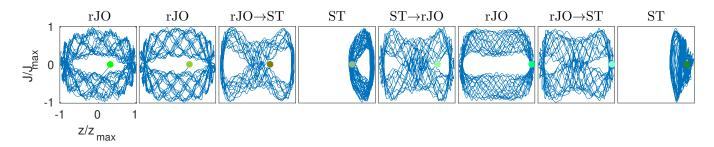


FIG. 7. Trajectories in the J(t) versus z(t) plane, normalized to the maximal current J_{max} and maximal imbalance z_{max} , corresponding to the examples shown in Fig. 5. From left to right: increasing initial imbalance, going from the rJO regime to ST, then back to rJO and finally entering the ST regime again. In all phase portrait the green disk indicate the initial condition $(z = z_0 \text{ and } J = 0)$.

Rev. Lett. 10, 230 (1963).

- [3] K. K. Likharev, Superconducting weak links, Rev. Mod. Phys. 51, 101 (1979).
- [4] A. Barone and G. Paterno, Physics and Applications of the Josephson Effect (Wiley, New York, 1982).
- [5] A. Smerzi, S. Fantoni, S. Giovanazzi, and S. R. Shenoy, Quantum coherent atomic tunneling between two trapped bose-einstein condensates, Phys. Rev. Lett. 79, 4950 (1997).
- [6] G. J. Milburn, J. Corney, E. M. Wright, and D. F. Walls, Quantum dynamics of an atomic bose-einstein condensate in a double-well potential, Phys. Rev. A 55, 4318 (1997).
- [7] I. Zapata, F. Sols, and A. J. Leggett, Josephson effect between trapped bose-einstein condensates, Phys. Rev. A 57, R28 (1998).
- [8] S. Raghavan, A. Smerzi, S. Fantoni, and S. R. Shenoy, Coherent oscillations between two weakly coupled boseeinstein condensates: Josephson effects, π oscillations, and macroscopic quantum self-trapping, Phys. Rev. A **59**, 620 (1999).
- [9] S. Raghavan, A. Smerzi, and V. M. Kenkre, Transitions in coherent oscillations between two trapped boseeinstein condensates, Phys. Rev. A 60, R1787 (1999).
- [10] F. S. Cataliotti, S. Burger, C. Fort, P. Maddaloni, F. Minardi, A. Trombettoni, A. Smerzi, and M. Inguscio, Josephson junction arrays with bose-einstein condensates, Science **293**, 843 (2001).
- [11] M. Albiez, R. Gati, J. Fölling, S. Hunsmann, M. Cristiani, and M. K. Oberthaler, Direct observation of tunneling and nonlinear self-trapping in a single bosonic josephson junction, Phys. Rev. Lett. 95, 010402 (2005).
- [12] S. Levy, E. Lahoud, I. Shomroni, and J. Steinhauer, The a.c. and d.c. josephson effects in a bose–einstein condensate, Nature 449, 579 (2007).
- [13] F. Meier and W. Zwerger, Josephson tunneling between weakly interacting bose-einstein condensates, Phys. Rev. A 64, 033610 (2001).
- [14] L. J. LeBlanc, A. B. Bardon, J. McKeever, M. H. T. Extavour, D. Jervis, J. H. Thywissen, F. Piazza, and A. Smerzi, Dynamics of a tunable superfluid junction, Phys. Rev. Lett. **106**, 025302 (2011).
- [15] M. Pigneur, T. Berrada, M. Bonneau, T. Schumm, E. Demler, and J. Schmiedmayer, Relaxation to a phaselocked equilibrium state in a one-dimensional bosonic josephson junction, Phys. Rev. Lett. **120**, 173601 (2018).

- [16] A. K. Saha, D. S. Ray, and B. Deb, Parametric oscillations in a dissipative bosonic Josephson junction, Journal of Physics B: Atomic, Molecular and Optical Physics 53, 135301 (2020).
- [17] A. Smerzi, A. Trombettoni, T. Lopez-Arias, C. Fort, P. Maddaloni, F. Minardi, and M. Inguscio, Macroscopic oscillations between two weakly coupled bose-einstein condensates, The European Physical Journal B - Condensed Matter and Complex Systems **31**, 457 (2003).
- [18] G. Spagnolli, G. Semeghini, L. Masi, G. Ferioli, A. Trenkwalder, S. Coop, M. Landini, L. Pezzè, G. Modugno, M. Inguscio, A. Smerzi, and M. Fattori, Crossing over from attractive to repulsive interactions in a tunneling bosonic josephson junction, Phys. Rev. Lett. **118**, 230403 (2017).
- [19] S. Martínez-Garaot, G. Pettini, and M. Modugno, Nonlinear mixing of bogoliubov modes in a bosonic josephson junction, Phys. Rev. A 98, 043624 (2018).
- [20] A. Ramanathan, K. C. Wright, S. R. Muniz, M. Zelan, W. T. Hill, C. J. Lobb, K. Helmerson, W. D. Phillips, and G. K. Campbell, Superflow in a toroidal bose-einstein condensate: An atom circuit with a tunable weak link, Phys. Rev. Lett. **106**, 130401 (2011).
- [21] C. Ryu, P. W. Blackburn, A. A. Blinova, and M. G. Boshier, Experimental realization of josephson junctions for an atom squid, Phys. Rev. Lett. **111**, 205301 (2013).
- [22] J. Polo, R. Dubessy, P. Pedri, H. Perrin, and A. Minguzzi, Oscillations and decay of superfluid currents in a onedimensional bose gas on a ring, Phys. Rev. Lett. **123**, 195301 (2019).
- [23] S. Eckel, F. Jendrzejewski, A. Kumar, C. J. Lobb, and G. K. Campbell, Interferometric measurement of the current-phase relationship of a superfluid weak link, Phys. Rev. X 4, 031052 (2014).
- [24] F. Jendrzejewski, S. Eckel, N. Murray, C. Lanier, M. Edwards, C. J. Lobb, and G. K. Campbell, Resistive flow in a weakly interacting bose-einstein condensate, Phys. Rev. Lett. **113**, 045305 (2014).
- [25] S. Krinner, T. Esslinger, and J.-P. Brantut, Two-terminal transport measurements with cold atoms, Journal of Physics: Condensed Matter 29, 343003 (2017).
- [26] G. Valtolina, A. Burchianti, A. Amico, E. Neri, K. Xhani, J. A. Seman, A. Trombettoni, A. Smerzi, M. Zaccanti, M. Inguscio, and G. Roati, Josephson effect in fermionic superfluids across the bec-bcs crossover, Science **350**, 1505 (2015).

- [27] A. Burchianti, F. Scazza, A. Amico, G. Valtolina, J. A. Seman, C. Fort, M. Zaccanti, M. Inguscio, and G. Roati, Connecting dissipation and phase slips in a josephson junction between fermionic superfluids, Phys. Rev. Lett. **120**, 025302 (2018).
- [28] M. Zaccanti and W. Zwerger, Critical josephson current in bcs-bec–crossover superfluids, Phys. Rev. A 100, 063601 (2019).
- [29] N. Luick, L. Sobirey, M. Bohlen, V. P. Singh, L. Mathey, T. Lompe, and H. Moritz, An ideal josephson junction in an ultracold two-dimensional fermi gas, Science **369**, 89 (2020).
- [30] K. Xhani, E. Neri, L. Galantucci, F. Scazza, A. Burchianti, K.-L. Lee, C. F. Barenghi, A. Trombettoni, M. Inguscio, M. Zaccanti, G. Roati, and N. P. Proukakis, Critical transport and vortex dynamics in a thin atomic josephson junction, Phys. Rev. Lett. **124**, 045301 (2020).
- [31] W. J. Kwon, G. Del Pace, R. Panza, M. Inguscio, W. Zwerger, M. Zaccanti, F. Scazza, and G. Roati, Strongly correlated superfluid order parameters from dc josephson supercurrents, Science **369**, 84 (2020).
- [32] Y. Shin, M. Saba, T. A. Pasquini, W. Ketterle, D. E. Pritchard, and A. E. Leanhardt, Atom interferometry with bose-einstein condensates in a double-well potential, Phys. Rev. Lett. **92**, 050405 (2004).
- [33] T. Schumm, S. Hofferberth, L. M. Andersson, S. Wildermuth, S. Groth, I. Bar-Joseph, J. Schmiedmayer, and P. Krüger, Matter-wave interferometry in a double well on an atom chip, Nature Physics 1, 57 (2005).
- [34] J.-F. Mennemann, I. E. Mazets, M. Pigneur, H. P. Stimming, N. J. Mauser, J. Schmiedmayer, and S. Erne, Relaxation in an extended bosonic josephson junction, arXiv:2012.05885 [cond-mat.quant-gas] (2020).
- [35] Y. M. Bidasyuk, O. O. Prikhodko, and M. Weyrauch, Phonon-josephson resonances in atomtronic circuits, Phys. Rev. A 94, 033603 (2016).
- [36] R. Gati, B. Hemmerling, J. Fölling, M. Albiez, and M. K. Oberthaler, Noise thermometry with two weakly coupled bose-einstein condensates, Phys. Rev. Lett. 96, 130404 (2006).
- [37] M. Edwards, Atom squid, Nature Physics 9, 68 (2013).
- [38] L. Amico, G. Birkl, M. Boshier, and L.-C. Kwek, Focus on atomtronics-enabled quantum technologies, New Journal of Physics 19, 020201 (2017).
- [39] C. Ryu, E. C. Samson, and M. G. Boshier, Quantum interference of currents in an atomtronic squid, Nature Communications 11, 3338 (2020).
- [40] M. Abad, M. Guilleumas, R. Mayol, F. Piazza, D. M. Jezek, and A. Smerzi, Phase slips and vortex dynamics in Josephson oscillations between Bose-Einstein condensates, EPL (Europhysics Letters) 109, 40005 (2015), 1409.5598.
- [41] A. K. Saha, K. Adhikary, S. Mal, K. R. Dastidar, and B. Deb, The effects of trap-confinement and interatomic interactions on Josephson effects and macroscopic quantum self-trapping for a Bose-Einstein condensate, Journal of Physics B: Atomic, Molecular and Optical Physics 52,

10.1088/1361-6455/ab2b58 (2019).

- [42] F. Piazza, L. a. Collins, and A. Smerzi, Instability and vortex ring dynamics in a three-dimensional superfluid flow through a constriction, New Journal of Physics 13, 043008 (2011).
- [43] V. P. Singh, N. Luick, L. Sobirey, and L. Mathey, Josephson junction dynamics in a two-dimensional ultracold bose gas, Phys. Rev. Research 2, 033298 (2020).
- [44] A. Griffin, S. Nazarenko, and D. Proment, Breaking of Josephson junction oscillations and onset of quantum turbulence in Bose–Einstein condensates, Journal of Physics A: Mathematical and Theoretical 53, 175701 (2020).
- [45] S. A. Simmons, F. A. Bayocboc, J. C. Pillay, D. Colas, I. P. McCulloch, and K. V. Kheruntsyan, What is a quantum shock wave?, Phys. Rev. Lett. **125**, 180401 (2020).
- [46] R. Dubessy, J. Polo, H. Perrin, A. Minguzzi, and M. Olshanii, Universal shock-wave propagation in onedimensional bose fluids, Phys. Rev. Research 3, 013098 (2021).
- [47] M. O. Mewes, M. R. Andrews, N. J. Van Druten, D. M. Kurn, D. S. Durfee, and W. Ketterle, Bose-einstein condensation in a tightly confining dc magnetic trap, Physical Review Letters 77, 416 (1996).
- [48] a. Görlitz, J. M. Vogels, a. E. Leanhardt, C. Raman, T. L. Gustavson, J. R. Abo-Shaeer, a. P. Chikkatur, S. Gupta, S. Inouye, T. Rosenband, and W. Ketterle, Realization of Bose-Einstein condensates in lower dimensions., Physical review letters 87, 130402 (2001), 0104549 [cond-mat].
- [49] L. Salasnich, A. Parola, and L. Reatto, Dimensional reduction in Bose-Einstein-condensed alkali-metal vapors, Physical Review A 69, 045601 (2004).
- [50] M. Olshanii, Atomic scattering in the presence of an external confinement and a gas of impenetrable bosons, Phys. Rev. Lett. 81, 938 (1998).
- [51] K. Xhani, L. Galantucci, C. F. Barenghi, G. Roati, A. Trombettoni, and N. P. Proukakis, Dynamical phase diagram of ultracold josephson junctions, New Journal of Physics 22, 123006 (2020).
- [52] G. El and M. Hoefer, Dispersive shock waves and modulation theory, Physica D: Nonlinear Phenomena 333, 11 (2016).
- [53] V. Hakim, Nonlinear schrödinger flow past an obstacle in one dimension, Phys. Rev. E 55, 2835 (1997).
- [54] M. Tinkham, Introduction to Superconductivity, 2nd Ed. (McGraw-Hill, New York, 1996).
- [55] M. Tajik, B. Rauer, T. Schweigler, F. Cataldini, J. ao Sabino, F. S. Møller, S.-C. Ji, I. E. Mazets, and J. Schmiedmayer, Designing arbitrary one-dimensional potentials on an atom chip, Opt. Express 27, 33474 (2019).
- [56] In particular we neglect the anomalous terms involving the fields complex conjugates, as is usual in such expansions.
- [57] This constrain is naturally implemented with a spectral scheme using the discrete cosine (sine) transform to find even (odd) states.