

Rare Event-Triggered Transitions in Aerodynamic Bifurcation

Ariane Gayout, Mickaël Bourgoin, Nicolas Plihon

▶ To cite this version:

Ariane Gayout, Mickaël Bourgoin, Nicolas Plihon. Rare Event-Triggered Transitions in Aerodynamic Bifurcation. Physical Review Letters, 2021, 126 (104501), 10.1103/PhysRevLett.126.104501. hal-03172998

HAL Id: hal-03172998 https://hal.science/hal-03172998

Submitted on 18 Mar 2021

HAL is a multi-disciplinary open access archive for the deposit and dissemination of scientific research documents, whether they are published or not. The documents may come from teaching and research institutions in France or abroad, or from public or private research centers. L'archive ouverte pluridisciplinaire **HAL**, est destinée au dépôt et à la diffusion de documents scientifiques de niveau recherche, publiés ou non, émanant des établissements d'enseignement et de recherche français ou étrangers, des laboratoires publics ou privés.

Rare Event-Triggered Transitions in Aerodynamic Bifurcation

Ariane Gayout, Mickaël Bourgoin, and Nicolas Plihon

Univ Lyon, ENS de Lyon, Univ Claude Bernard Lyon 1, CNRS, Laboratoire de Physique, F-69342 Lyon, France

(Received 12 July 2020; accepted 28 January 2021; published 9 March 2021)

The transitions between two states of a bistable system are investigated experimentally and analyzed in the framework of rare-event statistics. Considering a disk pendulum swept by a flow in a wind tunnel, bistability between two aerodynamic branches is observed, with spontaneous transitions from one branch to the other. The waiting times before spontaneous transition are distributed following a double exponential as a function of the control parameter, spanning 4 orders of magnitude in time, for both transitions. Inspired by a model originally applied to the transition to turbulence, we show that, for the disk pendulum, both transitions are controlled by rare events of the aerodynamic forces acting on the disk which we propose to link in particular to the vortex shedding-induced fluctuations. Beyond the aerodynamic aspects, this work has interesting fundamental outcomes regarding the broad field of rare events in out-of-equilibrium systems.

DOI: 10.1103/PhysRevLett.126.104501

Introduction .- Turbulent flows are canonical out-ofequilibrium random systems in which transitions between large-scale modes can be triggered by rare events. Such phenomena have been investigated in laboratory experiments, including thermal convection [1-3], Couette flows [4], von Kármán swirling flows [5–7], rotating turbulence [8], or the dynamo instability [9]. It is also observed in the atmosphere [10-12], with dramatic consequences on climate, or in industrial systems [13–18], with implications on energy efficiency and fatigue of the structures. In spite of their variety, these systems share the feature of exhibiting spontaneous transitions between multistable large-scale modes, with waiting times ahead of transitions exponentially distributed [1-3,6,7,19], and characteristic times several orders of magnitude larger than any hydrodynamic time of the underlying flow. This places such transitions in the field of rare events. Theoretical approaches inspired from statistical thermodynamics accurately predict the multistable large-scale modes, imposed by conservation laws and symmetry considerations [20-23]. Large deviation theory [24] offers a framework to compute rare events of climate dynamics [25] or the turbulent wake of a body immersed in a flow [26]. An alternative approach is related to the computation of instantons [27], with verifications in experiments [28] and direct numerical simulations [29].

Among the variety of bifurcations observed in turbulent flows, the long-standing question of the transition to turbulence in pipe flows, first introduced by Reynolds more than a century ago [30], was only recently elucidated [31]. Recent thorough experiments showed that the transition is triggered by local fluctuations of the turbulence intensity, within localized intermittent puffs [19]. The lifetime of turbulent puffs and their splitting time are distributed following a double exponential as a function of the Reynolds number, and the critical Reynolds number is defined from equiprobability [19,32]. This led to the development of a simple model linking the observed statistics for the transition to turbulence to the phenomenology of extreme fluctuations of the kinetic energy within the localized turbulent puffs [33]. Numerous careful numerical investigations legitimated this framework of rare-event dynamics [34-36]. In this Letter, we present a simple canonical configuration to experimentally investigate rare events triggered transition in out-of-equilibrium systems: a simple pendular disk subject to a flow displays a well-characterized bistable dynamics [37], for which transitions occur as the pendulum interacts with the flow. These spontaneous transitions exhibit rare-event statistics, successfully described in the framework introduced in Ref [33] for pipe flows. We propose a phenomenology based on the extreme fluctuations of the aerodynamic torque, likely triggered by modifications of the wake created by the disk. From a fundamental point of view, this study highlights a simple configuration for a systematic investigation of rare event statistics, and adds to previous observations of doubly exponential distributions of turbulent lifetimes [38-40].

Experimental setup.—A sketch of the experimental setup is provided in Fig. 1. A pendulum made of a thin aluminium disk of surface $S = 13 \text{ cm}^2$ is fixed at the end of a sanded saw blade of length 30 cm. The pendulum is swept by a flow in a wind tunnel, and is free to rotate around the horizontal axis in the spanwise direction, at point O. The angular position θ with respect to the vertical is recorded from a frictionless potentiometer. The center of mass G of the pendulum is such that OG = l = 5.7 cm, and the center of the disk D, where the aerodynamic forces

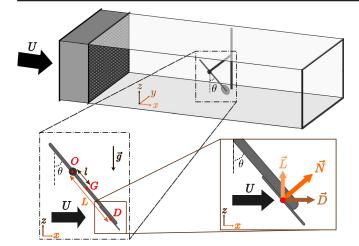


FIG. 1. Experimental setup showing the test section of the wind tunnel and the pendulum made of a thin disk. See text for details.

acting on the disk apply, is such that OD = L = 19.5 cm. The total mass of the pendulum is m = 17.01 g. Here, we neglect the aerodynamic forces acting on the blade and the influence of the disk thickness (0.3 mm) on the aerodynamic forces exerted by the flow on the disk. The wind tunnel is a closed channel with a square cross section of size 51 cm. Before impacting the pendulum, the flow is conditioned through a 6 mm-diameter honeycomb. The turbulence level is constant for all flow velocities U and is equal to 1.5%. The physical control parameter of the experiment is the dynamic pressure ρU^2 (which controls the amplitude of the aerodynamic forces acting on the disk), with ρ the density of air, while our experimental control parameter is the rotation rate of the wind turbine generating the flow, and thus the velocity U.

The aerodynamic forces exerted by the flow on the disk create an aerodynamic torque $\Gamma_{aero}(t)$ at point *O* and the equation of motion reads

$$J\ddot{\theta} = -mgl\sin(\theta) + \Gamma_{\text{aero}}(t), \qquad (1)$$

where J is the moment of inertia of the pendulum.

In the steady state regime, the flow creates a drag force $\mathbf{D} = \frac{1}{2}C_D\rho U^2 S$ and a lift force $\mathbf{L} = \frac{1}{2}C_L\rho U^2 S$ on the disk (see Fig. 1), with a drag coefficient C_D and a lift coefficient C_L . These aerodynamic forces result in a time-averaged aerodynamic torque at point O expressed as $\frac{1}{2}\rho LSU^2C_N(\theta)$ where the *normal coefficient* C_N is defined as $C_D \cos \theta + C_L \sin \theta$. Note that the aerodynamic coefficients C_D , C_L , and C_N depend on the angle θ [41]. In the steady state regime, the torque induced by the weight of the pendulum balances the aerodynamic torque:

$$-\Gamma_{\rm weight} = mgl\sin(\theta) = \frac{1}{2}\rho LSU^2 C_N(\theta) = \Gamma_{\rm aero}.$$
 (2)

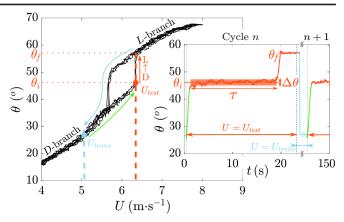


FIG. 2. Left: angular position θ of the pendulum as a function of U. Right: time series illustrating the protocol used to probe the statistics of spontaneous jumps from the D to the L branch, at $U_{\text{test}} = 6.4 \text{ m s}^{-1}$ (see text for details).

Hysteresis and spontaneous transitions.—The black curve on the left panel of Fig. 2 shows the angular position of the pendulum as a function of the wind velocity, clearly evidencing the subcritical bifurcation between two equilibrium branches [37]. This curve was obtained by slowly sweeping the wind velocity over the full range of interest at a low frequency (1 mHz), preventing dynamic stall [42,43]. The lower (resp. upper) branch is referred to as the D (resp. L) branch, as related to the predominance of drag or lift in the torque balance. Increasing U from low velocities, the pendulum stays in the D branch, suddenly jumps in the Lbranch at $U = 6.4 \text{ m s}^{-1}$ (for the present experimental parameters), and stays on the L branch as long as the velocity is not decreased below 5.7 m s⁻¹. The origin of the bistability was shown to be linked to the sharp stall of $C_N(\theta)$ at $\theta \simeq 50^{\circ}$ [37]. In the remainder of this Letter, the transitions in the upward (resp. downward) direction will be referred to as $D \rightarrow L$ (resp. $L \rightarrow D$) transitions. In order to probe the statistical properties of the transitions, we developed a specific experimental protocol, sketched in the right panel of Fig. 2 for the case of $D \rightarrow L$ transitions. Indeed, as the system is bistable, when the pendulum jumps from the D to the L branch at $U = 6.4 \text{ m s}^{-1}$, it stays in the *L* branch as long as the control parameter is kept constant; in our protocol the flow velocity is modulated in order to aggregate the statistics of thousands of transitions. At time t = 0, the wind velocity, initially at $U_{\text{trans}} = 5 \text{ m s}^{-1}$, below the bistable region, is set to a fixed test velocity U_{test} , within the bistable region (e.g., 6.4 m s^{-1}). After a short transient (dynamics displayed in green in Fig. 2), the pendulum reaches the initial average equilibrium angle θ_i (in the D branch), and spontaneously jumps to the L branch after a time τ , finally reaching a final average equilibrium angle θ_f (displayed in orange in Fig. 2). A few seconds after the transition, the flow velocity is decreased back to U_{trans} where it is maintained for typically two minutes in order to restore the global flow structure in the wind tunnel (displayed in light blue in Fig. 2) before repeating the cycle. During the time interval τ , the equilibrium position of the pendulum fluctuates around the average equilibrium angle θ_i , with a standard deviation $\Delta\theta$. Note that $\Delta\theta \ll |\theta_f - \theta_i|$, so that there is no ambiguity between the occurrence of a transition and simple natural fluctuations. This protocol is repeated hundreds of times (typically 200 times) for several values of the test velocities U_{test} , allowing us to analyze the statistics of the waiting times τ as a function of the control parameter of the bifurcation. A similar protocol is used for probing the $L \rightarrow D$ transition, for which U_{trans} lies in the L branch, above the bistable region (e.g., 7 m s^{-1}), and is slowly decreased down to a prescribed test velocity U_{test} within the bistable region (e.g., 5.7 m s^{-1}).

The above-detailed protocol gives access to the statistical distribution of the waiting times τ as a function of the test velocity U_{test} , simply referred to as U in the sequel for clarity. Note that Eq. (2) shows that the actual physical control parameter controlling the evolution of θ is the dynamic pressure ρU^2 , as previously mentioned. We thus chose to present our experimental results as a function of the initial angle θ_i , which is a proxy for the physical control parameter. Because of small variations of atmospheric pressure, and hence air density ρ , a series of measurements at constant velocity U results in a series of θ_i values typically spanning 0.14° around a mean value $\bar{\theta}_i$, from which the series are labeled. For both the $D \rightarrow L$ and the $L \rightarrow D$ transitions, the cumulative density function of waiting times τ (Fig. 3) shows that the probability for the pendulum to undergo a transition after a given time tfollows an exponential law: $P_{\bar{\theta}_i}(\tau \ge t) = \exp[-t/\tau_c(\theta_i)],$ as observed in other multistable systems [1-3,6,7,19,44]. A striking feature is that the characteristic timescale τ_c strongly depends on $\bar{\theta}_i$: it spans nearly 4 orders of magnitude when $\bar{\theta}_i$ spans only a few degrees.

A closer look at Fig. 3 shows deviations from the exponential law for some experiments, in particular in

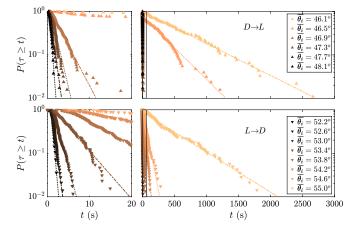


FIG. 3. Cumulative distribution function of the waiting time τ for different values of $\bar{\theta}_i$ for the (top) $D \to L$ and (bottom) $L \to D$ transition. Dotted lines represent the exponential fits.

the long term behavior (e.g., $\bar{\theta}_i = 46.9^\circ$ for the $D \rightarrow L$ transition)—likely due to finite size sampling, as observed for similar distributions [44] or small deviations of the physical control parameter ρU^2 during a series of measurements at constant velocity U due to environmental variations.

Double-exponential distribution.—We will show in the remainder of this Letter that the dynamics of the spontaneous transitions is governed by rare fluctuations of the aerodynamic torque Γ_{aero} , which, according to Eq. (2), is proportional to $\sin(\theta)$. Figure 4 thus shows all individual events τ for the 2596 recorded spontaneous transitions as a function of $\sin(\theta_i)$. The color bar of Fig. 4 corresponds to the joint probability of the variables $\sin(\theta_i)$ and τ , computed as the local density of the experimental points in the $(\sin(\theta_i), \tau)$ space. As expected, the characteristic times $\tau_c(\bar{\theta}_i)$ computed from the exponential fits for several values of $\bar{\theta}_i$ are located close to the brightest spots in Fig. 4 (not displayed for legibility).

Weighting the experimental points with their joint probability, the waiting times for each transition T $(D \rightarrow L \text{ or } L \rightarrow D)$ are fitted with excellent agreement following a double-exponential evolution as

$$\tau = \tau_0^T \exp\left[\exp\left(\frac{\sin(\theta_i) - \sin(\theta_0^T)}{\eta^T}\right)\right].$$
 (3)

Note that in the fitting procedure, only $\sin(\theta_0^T)$ and η^T are free fitting parameters, while τ_0^T (which, according to previous studies reporting similar double exponential statistics, is expected to be a characteristic timescale of the problem) is taken based on the spectral signature of the pendulum fluctuations as the frequency inverse of the first peak in the power spectral density of θ (see Supplemental

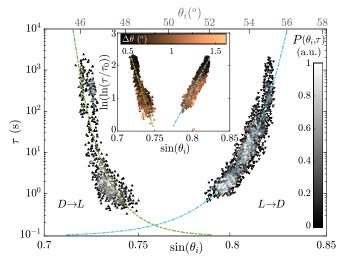


FIG. 4. Waiting time τ as a function of $\sin(\theta_i)$ for both transitions. Dash-dotted line corresponds to the best fits according to Eq. (3). Inset: evolution of $\ln[\ln(\tau/\tau_0)]$ as a function of $\sin(\theta_i)$. See text for details.

Material, Fig. 1 [45]). The best fits are shown as dash-dotted lines in Fig. 4 for both transitions.

Similar double-exponential statistics were reported for the characteristic lifetime of turbulent puffs as a function of the Reynolds number Re during the transition to turbulence in pipe flows [31,46] and were analyzed in the framework of rare-event dynamics [33,34,36]. In the sequel, we analyze the statistics of the waiting times of the pendulum in a similar framework. Briefly, for pipe flows, the phenomenology assumes that the turbulent state cannot be sustained when the turbulent kinetic energy lies below a given threshold; hence turbulence dies if all local maxima of the kinetic energy lie below this threshold. Maxima of the turbulent kinetic energy follow a Gumbel distribution, leading to a double-exponential statistics for the lifetime of turbulent puffs. Let us extend this approach to the bistable pendulum by focusing first on the $L \rightarrow D$ transition, for which we propose the following mechanism: the pendulum jumps when the L state cannot be sustained, or equivalently when all maxima of the aerodynamic torque lie below a given threshold. The aerodynamic torque $\Gamma_{aero}(t)$ is computed from the time series $\theta(t)$ following Eq. (1). The probability density functions (PDFs) of the torque fluctuations $\delta \Gamma = \Gamma_{aero}(t) - \langle \Gamma_{aero}(t) \rangle$ (where $\langle \Gamma_{aero}(t) \rangle$ is the time-averaged torque) display exponential tails (see Supplemental Material, Fig. 2 [45]), allowing the application of rare-event statistics. The maxima $\delta\Gamma_{\text{max}}$ of $\delta\Gamma$ are computed over disjointed time intervals $\tau_0^{L\to D}$ for each realization during the waiting time (of length $\tau \gg \tau_0^{L\to D}$) before the transition to the *D* branch. For every $\bar{\theta}_i$, summing over all realizations leads to an excess of 10^5 samples of maxima measurements, whose PDFs are displayed in Fig 5(b). These PDFs are fitted as Gumbel $P(\delta\Gamma_{\max}) = \frac{1}{\beta} \exp\left[-X/\beta + \exp\left(-X/\beta\right)\right],$ distributions where $X = \delta \Gamma_{\text{max}} - \mu$ and μ and β are calculated from the mean and the standard deviation of the distribution [47], with excellent agreement over three decades as shown in Fig. 5 (and further checked on the cumulative distribution function in Supplemental Material, Fig. 3 [45]). Assuming that a $L \to D$ transition occurs when the maximum $\delta \Gamma_{\text{max}}$ of torque fluctuations lies below a threshold $\delta \Gamma_c$ during a time $\tau_0^{L \to D}$, we now apply the statistical model developed for turbulent puffs [33] to our experimental data in order to compute $\delta \Gamma_c$ as a function of $\sin(\bar{\theta}_i)$. For a given value of $\bar{\theta}_i$, the probability p that the transition occurs during $\tau_0^{L \to D}$ is given as $p = \tau_0^{L \to D} / \tau_c(\bar{\theta}_i)$, and is linked to the PDFs of the maxima of $\delta\Gamma$ as $p = P(\delta\Gamma_{\text{max}} < \delta\Gamma_c)$.

Using the parameters β and μ extracted from the PDF of $\delta\Gamma_{\text{max}}$, the threshold $\delta\Gamma_c$ can then be estimated from the relation [33]:

$$p(\bar{\theta}_i) = \frac{\tau_0}{\tau_c(\bar{\theta}_i)} = \exp\left[-\exp\left(-\frac{\delta\Gamma_c(\bar{\theta}_i) - \mu(\bar{\theta}_i)}{\beta(\bar{\theta}_i)}\right)\right].$$
 (4)

The evolution of $\delta \Gamma_c / \beta$ as a function of $\sin(\bar{\theta}_i)$ is shown in Fig. 5(c). The best linear regression (dash-dotted lines)

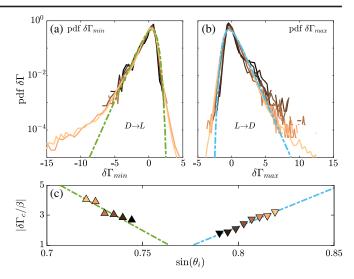


FIG. 5. Normalized and centered PDFs of the torque-fluctuation (a) minima $\delta\Gamma_{\min}$ and (b) maxima $\delta\Gamma_{\max}$ and associated fitted Gumbel distributions (dash-dotted lines). (c) Evolution of $\delta\Gamma_c/\beta$, as a function of $\sin(\bar{\theta}_i)$ and linear fit (dash-dotted lines). Color code for $\bar{\theta}_i$ identical to Fig. 3.

matches the slope of the double-exponential fit following Eq. (3), and, more generally, the linear evolution is understood from the fact that $\mu(\bar{\theta}_i)/\beta(\bar{\theta}_i)$ is observed constant for the $L \rightarrow D$ transition (see Supplemental Material, Fig. 4 [45]). As $\sin(\bar{\theta}_i)$ decreases from 0.82 to 0.79, the threshold normalized to the torque standard deviation decreases, which corresponds to more probable transitions, and thus shorter waiting times. On the other hand, the standard deviation of the torque fluctuations strongly increases as $\sin(\bar{\theta}_i)$ decreases (see Supplemental Material, Fig. 4 [45]), which is reminiscent of the increase of the standard deviation of the pendulum angular position $\Delta\theta$, as color coded in the inset of Fig. 4.

The analysis proposed for the $L \rightarrow D$ transition also applies to the $D \rightarrow L$ transition. A transition occurs when the D state cannot be sustained, or equivalently when the minimum aerodynamic torque during time $\tau_0^{D \to L}$ lies above a given threshold. This transition is thus controlled by the PDFs of the minima $\delta \Gamma_{\min}$ of $\delta \Gamma$, computed over $\tau_0^{D \to L}$, and displayed in Fig. 5(a) to be in excellent agreement with Gumbel distributions. A similar application of the rare-event statistical model leads to conclusions similar to the ones drawn for the $L \rightarrow D$ transition and summarized in Fig. 5(c) for $\sin(\bar{\theta}_i)$ between 0.725 and 0.745 (see also Supplemental Material, Fig. 4 [45]). Note that, for both transitions, the linear best fits of $\delta \Gamma_c / \beta$ as a function of $\sin(\bar{\theta}_i)$ shown as dash-dotted lines in Fig. 5(c) are in excellent agreement with those shown in the inset of Fig. 4, a strong asset for the validity of the proposed phenomenology.

Conclusion.—We have presented a simple out-ofequilibrium bistable system which exhibits canonical rare-event statistics which were successfully interpreted under the light of a phenomenological model inspired by previous studies on the transition to turbulence. This work extends the previous approach to the case of turbulent wakes, what may pave the way towards the modeling of other situations (transition between large-scale modes in Rayleigh-Bénard, zonal flows, swirling flows, etc.). However, the origin of the aerodynamic fluctuations triggering the transitions requires further investigations, that require time-resolved 3D visualization of the structure of the flow around the pendulum, a task well beyond the scope of the present study. Indeed, the aerodynamic torque applied to the pendulum strongly depends upon the structure of the boundary layer of the disk, linked with vortex shedding. The characteristic times τ_0^T identified in the present work correspond to Strouhal numbers $St \simeq 0.07$ and recall values reported in previous studies for transverse vortex shedding (in the x-y plane) for a disk at nonzero incidence [48]. We thus conjecture that transverse vortex shedding controls the structure of the wake and thus of rare events of the aerodynamic torque. This would point toward a leading role of transverse vortices, with potential important implications on a broader range of fluid-structure applications. Following the pioneering work of Eiffel on aerodynamic coefficients for plates of various aspect ratios [49], we checked that no sharp transition is observed for elongated pendulums (of aspect ratio larger than 15/4), an indirect clue of the importance of transverse vortex shedding on the above-presented transitions. Finally, the simplicity of implementation of the experimental system together with the generic observations reported on its rare-event behavior, makes it an ideal configuration to test theoretical models for out-of-equilibrium bistable systems. crucial for major applications, such as climate change.

This work was supported by Initiative dExcellence de Lyon (IDEXLYON) of the University of Lyon in the framework of the Programme Investissements dAvenir (ANR-16- IDEX-0005). Université de Lyon

- K. R. Sreenivasan, A. Bershadskii, and J. J. Niemela, Mean wind and its reversal in thermal convection, Phys. Rev. E 65, 056306 (2002).
- [2] K. Sugiyama, R. Ni, R. J. A. M. Stevens, T. S. Chan, S. Q. Zhou, H. D. Xi, C. Sun, S. Grossmann, K. Q. Xia, and D. Lohse, Flow reversals in thermally driven turbulence, Phys. Rev. Lett. **105**, 034503 (2010).
- [3] P. K. Mishra, A. K. De, M. K. Verma, and V. Eswaran, Dynamics of reorientations and reversals of large-scale flow in Rayleigh-Bénard convection, J. Fluid Mech. 668, 480 (2011).
- [4] D. S. Zimmerman, S. A. Triana, and D. P. Lathrop, Bistability in turbulent, rotating spherical Couette flow, Phys. Fluids 23, 065104 (2011).
- [5] S. Douady, Y. Couder, and M. E. Brachet, Direct Observation of the Intermittency of Intense Vorticity Filaments in Turbulence, Phys. Rev. Lett. 67, 983 (1991).

- [6] F. Ravelet, L. Marié, A. Chiffaudel, and F. Daviaud, Multistability and Memory Effect in a Highly Turbulent Flow: Experimental Evidence for a Global Bifurcation, Phys. Rev. Lett. 93, 164501 (2004).
- [7] A. de la Torre and J. Burguete, Slow Dynamics in a Turbulent von Kármán Swirling Flow, Phys. Rev. Lett. 99, 054101 (2007).
- [8] Y. Tian, E. R. Weeks, K. Ide, J. S. Urbach, C. N. Baroud, M. Ghil, and H. L. Swinney, Experimental and numerical studies of an eastward jet over topography, J. Fluid Mech. 438, 129 (2001).
- [9] D. Faranda, M. Bourgoin, S. Miralles, P. Odier, J. F. Pinton, N. Plihon, F. Daviaud, and B. Dubrulle, Robust estimate of dynamo thresholds in the von Kármán sodium experiment using the extreme value theory, New J. Phys. 16, 083001 (2014).
- [10] M. J. Schmeits and H. A. Dijkstra, Bimodal behavior of the Kuroshio and the Gulf Stream, J. Phys. Oceanogr. 31, 3435 (2001).
- [11] M. P. Baldwin, L. J. Gray, T. J. Dunkerton, K. Hamilton, P. H. Haynes, W. J. Randel, J. R. Holton, M. J. Alexander, I. Hirota, T. Horinouchi, D. B. A. Jones, J. S. Kinnersley, C. Marquardt, K. Sato, and M. Takahashi, The quasi-biennial oscillation, Rev. Geophys. **39**, 179 (2001).
- [12] E. R. Weeks, Y. Tian, J. S. Urbach, K. Ide, H. L. Swinney, and M. Ghil, Transitions between blocked and zonal flows in a rotating annulus with topography, Science 278, 1598 (1997).
- [13] S. Ahmed, G. Ramm, and G. Faltin, in *SAE Technical Paper* (SAE International, 1984).
- [14] M. G. Goman, S. B. Zakharov, and A. N. Khrabrov, Dokl. Akad. Nauk SSSR, Technical Report No. 1, 1985.
- [15] O. Cadot, A. Evrard, and L. Pastur, Imperfect supercritical bifurcation in a three-dimensional turbulent wake, Phys. Rev. E 91, 063005 (2015).
- [16] A. Evrard, O. Cadot, V. Herbert, D. Ricot, R. Vigneron, and J. Délery, Fluid force and symmetry breaking modes of a 3D bluff body with a base cavity, J. Fluid Struct. **61**, 99 (2016).
- [17] G. Bonnavion and O. Cadot, Unstable wake dynamics of rectangular flat-backed bluff bodies with inclination and ground proximity, J. Fluid Mech. 854, 196 (2018).
- [18] Y. Haffner, J. Borée, A. Spohn, and T. Castelain, Mechanics of bluff body drag reduction during transient near-wake reversals, J. Fluid Mech. 894, A14 (2020).
- [19] B. Hof, J. Westerweel, T. M. Schneider, and B. Eckhardt, Finite lifetime of turbulence in shear flows, Nature (London) 443, 59 (2006).
- [20] R. Robert and J. Sommeria, Statistical equilibrium states for two-dimensional flows, J. Fluid Mech. 229, 291 (1991).
- [21] J. Miller, P. B. Weichman, and M. C. Cross, Statistical mechanics, Euler's equation and Jupiter's Red Spot, Phys. Rev. A 45, 2328 (1992).
- [22] A. Naso, R. Monchaux, P. H. Chavanis, and B. Dubrulle, Statistical mechanics of Beltrami flows in axisymmetric geometry : Theory reexamined, Phys. Rev. E 81, 066318 (2010).
- [23] F. Bouchet and A. Venaille, Statistical mechanics of twodimensional and geophysical flows, Phys. Rep. 515, 227 (2012).
- [24] A. Vulpiani, F. Cecconi, M. Cencini, A. Puglisi, and D. Vergni, *Large Deviations in Physics, The Legacy of the Law* of *Large Numbers* (Springer, Berlin, 2014).

- [25] F. Ragone, J. Wouters, and F. Bouchet, Computation of extreme heat waves in climate models using a large deviation algorithm, Proc. Natl. Acad. Sci. U.S.A. 115, 24 (2018).
- [26] T. Lestang, F. Ragone, C. E. Bréhier, C. Herbert, and F. Bouchet, Computing return times or return periods with rare event algorithms, J. Stat. Mech. (2018) 043213.
- [27] G. Falkovich, I. Kolokolov, V. Lebedev, and A. Migdal, Instantons and intermittency, Phys. Rev. E 54, 4896 (1996).
- [28] G. Dematteis, T. Grafke, M. Onorato, and E. Vanden-Eijnden, Experimental Evidence of Hydrodynamic Instantons: The Universal Route to Rogue Waves, Phys. Rev. X 9, 041057 (2019).
- [29] T. Grafke, R. Grauer, and T. Schäfer, The instanton method and its numerical implementation in fluid mechanics, J. Phys. A 48, 333001 (2015).
- [30] O. Reynolds, An experimental investigation of the circumstances which determine whether the motion of water shall be direct or sinuous, and of the law of resistance in parallel channels, Proc. R. Soc. 35, 84 (1883).
- [31] D. Barkley, Theoretical perspective on the route to turbulence in a pipe, J. Fluid Mech. **803**, P1 (2016).
- [32] K. Avila, D. Moxey, A. de Lozar, M. Avila, D. Barkley, and B. Hof, The onset of turbulence in pipe flow, Science 333, 192 (2011).
- [33] N. Goldenfeld, N. Guttenberg, and G. Gioia, Extreme fluctuations and the finite lifetime of the turbulent state, Phys. Rev. E 81, 035304(R) (2010).
- [34] T. Nemoto and A. Alexakis, Method to measure efficiently rare fluctuations of turbulence intensity for turbulent-laminar transitions in pipe flows, Phys. Rev. E 97, 022207 (2018).
- [35] T. Schikarski, H. Trzenschiok, W. Peukert, and M. Avila, Inflow boundary conditions determine T-mixer efficiency, React. Chem. Eng. 4, 559 (2019).
- [36] T. Nemoto and A. Alexakis, Extreme events trigger turbulence decay: numerical verification of extreme value theory in pipe flows, arXiv:2005.03530.
- [37] M. Obligado, M. Puy, and M. Bourgoin, Bi-stability of a pendular disk in laminar and turbulent flows, J. Fluid Mech. 728, R2 (2013).

- [38] M. F. Linkmann and A. Morozov, Sudden Relaminarization and Lifetimes in Forced Isotropic Turbulence, Phys. Rev. Lett. 115, 134502 (2015).
- [39] L. Shi, M. Avila, and B. Hof, Scale Invariance at the Onset of Turbulence in Couette Flow, Phys. Rev. Lett. 110, 204502 (2013).
- [40] S. Gomé, L.S. Tuckerman, and D. Barkley, Statistical transition to turbulence in plane channel flow, Phys. Rev. Fluids 5, 083905 (2020).
- [41] O. Flachsbart, in Ergebnisse der Aerodynamischen Versuchsanstalt zu Göttingen—IV. Lieferung (Verlag von R. Oldenburg, München und Berlin, 1932), pp. 96–100.
- [42] L. E. Ericsson and J. P. Reding, Dynamic stall at high frequency and large amplitude, J. Aircraft 17, 136 (1980).
- [43] W. J. McCroskey, L. W. Carr, and K. W. McAlister, Dynamic stall experiments on oscillating airfoils, AIAA J. 14, 57 (1976).
- [44] M. Avila, A. P. Willis, and B. Hof, On the transient nature of localized pipe flow turbulence, J. Fluid Mech. 646, 127 (2010).
- [45] See Supplemental Material at http://link.aps.org/supplemental/ 10.1103/PhysRevLett.126.104501 for (i) power spectral density of angular fluctuations, (ii) probability density functions of torque fluctuations, (iii) cumulative distribution functions of torque maxima and minima, and (iv) further details on the evolution of the fitting parameters in Eq. (4).
- [46] B. Hof, A. de Lozar, D. J. Kuik, and J. Westerweel, Repeller or Attractor? Selecting the Dynamical Model for the Onset of Turbulence in Pipe flow, Phys. Rev. Lett. 101, 214501 (2008).
- [47] The mean value being $\mu + \beta \gamma$, with $\gamma \simeq 0.577$ the Euler-Mascheroni constant and the standard deviation being $\beta \pi / \sqrt{6}$. For each value of $\bar{\theta}_i$, β and μ have been extracted from experimental signals.
- [48] S. Gao, L. Tao, X. Tian, and J. Yang, Flow around an inclined circular disk, J. Fluid Mech. 851, 687 (2018).
- [49] G. Eiffel, Sur la résistance des plans rectangulaires frappés obliquement par le vent, C.R. Hebd. Acad. Sci. 151, 979 (1910).