

Food Applications of Nigella sativa Essential Oil

Wei Liao, Waisudin Badri, Amani Alhibshi, Emilie Dumas, Sami Ghnimi, Adem Gharsallaoui, Abdelhamid Errachid, Abdelhamid Elaïssari

▶ To cite this version:

Wei Liao, Waisudin Badri, Amani Alhibshi, Emilie Dumas, Sami Ghnimi, et al.. Food Applications of Nigella sativa Essential Oil. Fawzy Ramadan M. (eds). Black cumin (Nigella sativa) seeds: Chemistry, Technology, Functionality, and Applications. Food Bioactive Ingredients, Springer, pp.433-455, 2020, 978-3-030-48797-3. 10.1007/978-3-030-48798-0_28. hal-03154618

HAL Id: hal-03154618 https://hal.science/hal-03154618

Submitted on 29 Oct 2021

HAL is a multi-disciplinary open access archive for the deposit and dissemination of scientific research documents, whether they are published or not. The documents may come from teaching and research institutions in France or abroad, or from public or private research centers. L'archive ouverte pluridisciplinaire **HAL**, est destinée au dépôt et à la diffusion de documents scientifiques de niveau recherche, publiés ou non, émanant des établissements d'enseignement et de recherche français ou étrangers, des laboratoires publics ou privés.

Food application of Nigella Sativa essential oil

2 Wei Liao¹, Waisudin Badri¹, Amani H Alhibshi², Emilie Dumas¹, Sami Ghnimi,¹ Adem

3 Gharsallaoui¹, Abdelhamid Errachid³, Abdelhamid Elaissari^{1,3}

4

⁵ ¹⁾Univ Lyon, University Claude Bernard Lyon-1, CNRS, LAGEP-UMR 5007, F-

- 6 69622 Lyon, France
- 7 ²⁾Department of Neuroscience Research, Institute of Research and Medical
- 8 Consultations (IRMC), Imam Abdulrahman Bin Faisal University, P.O Box 1982,
- 9 Dammam 31441, Saudi Arabia.
- ³Univ Lyon, University Claude Bernard Lyon-1, CNRS, ISA- UMR 5280, CNRS,
- 11 F-69100 Villeurbanne, France.
- 12

13 Abstract:

14 Nigella Sativa Oil (NSO), extracted from seeds of Nigella Sativa, are widely used in 15 traditional medicine and foodstuff in around the world because they are rich in a variety 16 of phytochemicals. Nigella sativa essential oil (NSEO) are regarded as a promising trend to get more functional benefits from NSO, which can be obtained by distillation 17 18 methods. Thymoquinone, thymohydroquinone, ρ -cymene, carvacrol and t-anethole are 19 the main components of NSEO. These active compounds, especially thymoquinone, 20 showed antioxidants, antibacterial and anti-inflammatory activities with low toxicity, 21 which have been considered a useful source of food application. NSEO are, nowadays, 22 still used in food in limited forms due to their low water solubility, high volatility and 23 strong organoleptic properties; However, encapsulation technology could tackle these 24 challenges. Thus, the ambition of this chapter is to provide an overview of NSEO and 25 their advantageous properties usage on food application. Furthermore, biological 26 activities of NSEO and encapsulated NSEO in addition to its technological and potential 27 utilization in food will be presented.

28

Keywords: Nigella Sativa; Nigella Sativa Essential oil; Thymoquinone; Food
application; Encapsulation;

- 31
- 1

32 1. Introduction

33 There has been an increasing interest in the use of unconventional oil seeds because 34 their ingredients have unique properties that may increase the supply of new products 35 in food application. In recent years, people have paid more attention to food safety, and 36 the demand for "natural" food additives has received increasing attention. The current 37 research focus on plant essential oil as a natural source of antibacterial and antioxidant 38 compounds. Nigella sativa is well known as black seed or black cumin, which belong 39 to the botanical family of Ranunculaceae (Aggarwal and Kunnumakkara, 2009). It is 40 an annual plant from Southwest Asia, North Africa, and Southern Europe. In addition, 41 Nigella sativa oil (NSO) has been used as a food additives or medicine improve 42 appearance and taste of products, and to treat fever, headache, anxiety, diarrhea, asthma, 43 and stroke throughout the history, owing to different complex chemical substances 44 (Walton et al., 1999). Different pharmacological trials have been carried out to consider 45 its constituents. NSO also contains a small amount of volatile oil (NSEO), which has 46 functional properties due to its active compounds: thymoquinone, thymohydroquinone, 47 thymol, carvacrol and p-cymene (Fig.1) (Mariod et al., 2009; Kanter, 2008). Due to 48 these compounds, recently, many biological properties of Nigella sativa seeds and its 49 oils have been investigated, such as antibacterial (Ferdous et al., 1992), antioxidant (Mariod et al., 2009), antitumor (Worthen et al., 1998), hyperglycemia and 50 51 hypercholesterolemia (Sultan et al., 2009). In addition, NSEO are regarded as a 52 promising trend to get more functional benefits from Nigella sativa, which can be 53 obtained by vapor or hydro distillation methods. However, the use of NSEO in food 54 application still have some limitations due to their low efficacy as food additives mixing 55 with other medias, their low solubility and their instability. Effective encapsulation 56 systems are considered to tackle these challenges in a certain degree. Thus, the purpose 57 of this chapter is to present and discuss the chemical composition, and biological 58 properties of NSEO, in order to explore their valuable uses for the development of food 59 industry.

60

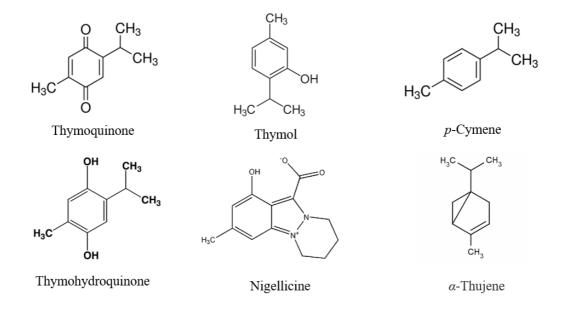




Fig. 1. Chemical structure of active ingredient of *Nigella sativa* essential oil.

64 2. Description and chemical composition of *Nigella sativa* essential oil

65 Nigella sativa seeds are reported with a rich source of many important nutrients, which contain protein, polylactide, 30-44.2% fixed oil, 0.4-1.49% essential oil, sterol, alkaloid, 66 67 crude fiber, and minerals (Khan and Ather, 2006). Linoleic acid, oleic acid, palmitic 68 acid were the main fatty acids in fixed oil. Phytochemical research of the NSEO had 69 revealed the identification of bioactive compounds representing around 85% of the total 70 amount (Mohamed F. Ramadan, 2016). Gas chromatography-mass spectrometer 71 revealed the new ones: thymoquinone (42.4%), p-cymene (14.1%), carvacrol (10.3%), 72 longifolene (6.1%) and 4-terpineol (5.1%) (Hossein Mahmoudvand et al., 2014b) as 73 indicated in Table 1. A higher content of p-cymene (49.48%) and lower content of 74 thymoquinone (0.79%) was found at Tunisian NSEO by GC-EIMS (Jrah Harzallah et 75 al., 2011). High levels of *p*-cymene in NSEO may help to increase its commercial value, 76 because this monosaccharide is important in the industry as intermediate for synthetic 77 fragrance, drug and herbicides (Martín-Luengo et al., 2008). Very low content of 78 thymoquinone was found in Nigella sativa seeds grown in Iran. Among them, the major 79 compounds of NSEO were trans-anethole (38.3%), p-cymene (14.8%), limonene 80 (4.3%), and carvone (4.0%) (Nickavar et al., 2003). Similar findings were found by

D'Antuono (<u>D'Antuono et al., 2002</u>) and they presented NSEO had higher variability of essential oil composition in relation to different sowing date. Above all, it can be inferred that the active content of NSEO from different sources is significantly different, which may be attributed to the environmental conditions, the time of sowing and the conditions of seed storage.

| 87 |
|----|

 Table 1. Proximate composition of different source of Nigella sativa essential oil

| N | Content of Compo | ound | | | | | | | _ |
|----|------------------|----------------------|-----------|-------------|-------------------|---------------|----------|--------------|--|
| IN | Thymoquinone | <i>p</i> - cymene | Carvacrol | Longifolene | Terpinen- 4-ol | α- Thujene | Limonene | α- Pinene | Reference |
| 1 | 4.47 | 56.67 | 1.68 | 0.79 | 0.31 | 16.35 | 2.41 | 3.58 | (<u>Badri et al., 2018</u>) |
| 2 | 0.79 | 49.48 | 0.55 | 0.30 | 0.38 | 18.93 | 2.89 | 5.44 | (<u>Jrah Harzallah et</u> <u>al., 2011</u>) |
| 3 | 11.27 | 36.20 | 2.12 | 6.32 | 2.37 | 10.03 | 1.76 | - | (<u>Mohamed F.</u> <u>Ramadan, 2016</u>) |
| 4 | 0.6 | 14.8 | 1.6 | 0.7 | 0.7 | 2.4 | 4.3 | 1.2 | (<u>Nickavar et al.,</u> 2003) |
| 5 | 42.4 | 14.10 | 0.08 | 6.10 | 5.10 | 1.50 | 1.70 | 0.04 | (<u>Hossein</u> <u>Mahmoudvand et</u> <u>al., 2014b</u>) |
| 6 | 3.0 | 60.5 | 2.4 | 0.9 | 2.1 | 6.9 | 1.4 | 1.7 | (<u>Bourgou et al.,</u> <u>2010</u>) |
| 7 | 52.6 | 25.8 | - | 1.5 | - | 10.5 | 1.1 | 2.8 | (<u>Shaaban et al.,</u> <u>2015</u>) |

89 3. Food application of *Nigella Sativa* essential oil

90 To the best of our knowledge, some of recent studies employed essential oils in food

91 products were collected as Table 1. Applied essential oils mechanism of action, target

92 microorganisms and role are described.

- 93
- 94

 Table 2. Essential oil applications in foods

| | Essential oil Proper | rties Food application | Pathogens | Reference |
|--|----------------------|------------------------|-----------|-----------|
|--|----------------------|------------------------|-----------|-----------|

| | | Inhibitory antimicrobial effect on ready to eat vegetables (carrot & lettuce) | Bacillus cereus, E. coli, Listeria spp., Staphylococcus aureus, Lactobacillus spp., Pseudomonas spp., Enterobacter spp., Salmonella | (<u>Gutierrez et al.,</u> <u>2008</u>) |
|----------|-------------------------------------|---|---|--|
| | | Inactivated bacteria in iceberg lettuce | Salmonella typhimurium | (<u>Gündüz et al.,</u> <u>2010</u>) |
| | Antibacteria l activity, food | Antibacterial activity in fresh ground beef patties | E. coli, Staphylococcus- aureus, Pseudomonasaeruginos a, Lactobacillus plantarum | (<u>Emiroğlu et al.,</u> <u>2010</u>) |
| Oregano | preservative | Antimicrobial activity in stored minced sheep meat | S. enteritidis | (<u>A Govaris et al.,</u> <u>2010</u>) |
| | | Reduced microbial populations & extended shelf-life of fresh chicken meat & liver | Yeasts, Lactic acid bacteria, <i>Enterobacteriaceae</i> , <i>Brochothrix-</i> <i>thermosphacta</i> , <i>Pseudomonas</i> spp. | (<u>Chouliara et al.,</u> <u>2007; Hasapidou</u> <u>and Savvaidis,</u> <u>2011</u>) |
| | | Reduced survival rate of bacteria in Feta cheese | E. coli,L. monocytogenes | (<u>Alexander</u> <u>Govaris et al.,</u> <u>2011</u>) |
| | Antifungal | Reduced fungal infections in tomatoes, strawberries &cucumbers | Botrytis cinerea, Penicillium italicum, P. digitatum | (<u>Vitoratos et al.,</u> <u>2013</u>) |
| | Antibacteria | Inhibited bacteria in fresh leafy vegetables | E. coli, L. monocytogenes, S. enteritidis | (<u>de Medeiros</u> Barbosa et al., <u>2016</u>) |
| Rosemary | 1 | Reduced bacterial growth & extended shelf-life in meat products | Lactic acid bacteria | (<u>Badia et al.,</u> <u>2019</u>) |
| | Antifungal | Controlled fungal growth and disease in passion fruit | Alternaria spp., Fusarium spp., Colletotrichum spp., Penicillium spp. | (<u>Waithaka et al.,</u> <u>2017</u>) |
| | Antioxidant | Extended shelf-life of cream cheese & decreased fermentative deterioration | - | (<u>Olmedo et al.,</u> <u>2013</u>) |
| | Acaricides, Antimicrobi | Toxic to red mite in poultry | Dermanyssus gallinae | (<u>George et al.,</u> <u>2009</u>) |
| Thyme | al, food preservative | Extended shelf-life & reduced microbial population of lamb meat | Enterobacteriaceae | (<u>Karabagias et</u> <u>al., 2011</u>) |

| | | Inhibited microorganism &extendedshelf-life of papayas | Colletotrichum gloeosporioides, Rhizopus stolonifer | (Bosquez-Molina et al., 2010) | |
|----------------------|---|---|---|--|---|
| Fungicidal effect | | Inhibited the mycelium growth & spore germination in strawberry, tomato & cucumber | Botrytis, Penicillium italicum, P. digitatum | (<u>Vitoratos et al.,</u> <u>2013</u>) | |
| | Antimicrobi al | Inactivated microorganisms in Apple, pear, &melon juices | S. enteritidis, E. coli,L. innocua | (<u>Raybaudi-</u> Massilia et al., | |
| Lemongrass | Antifungal, antiaflatoxi genic | Inhibited aflatoxin formation & fungal growth in stored rice | Aspergillus flavus | <u>2006;</u> <u>Paranagama et</u> <u>al., 2003</u>) | |
| Mint | Antibacteria 1 | Inactivated bacteria in yogurt sample | L. monocytogenes, L. innocua | (Evrendilek and Balasubramaniam , 2011) | |
| Garlic | Antibacteria l, food preservative | Antibacterial effect in yogurt | E. coli, Staphylococcus aureus | (<u>Nazari et al.,</u> <u>2019</u>) | |
| | Antifungal, food preservative | Extended shelf-life &reduced fungal disease incidence in bananas | Colletotrichum musae, E. coli, S. Typhimurium, L. monocytogenes | (<u>Mehdi et al.,</u> <u>2010</u>) | |
| Cinnamon | | Exhibited complete inhibitory effect against pathogens of pomegranate | Botrytis sp., Penicillium sp., Pilidiella granati | (<u>Munhuweyi et</u> <u>al., 2017</u>) | |
| | Antibacteria 1 | Bactericidal activity in milk | L. monocytogenes, E. coli | (<u>Cava-Roda et</u> <u>al., 2012</u>) | |
| Clove | Antibacteria l, food | milk, meat & cheese | | L. monocytogenes | (<u>Cava-Roda et</u> al., 2012; <u>Menon</u> and Garg, 2001) |
| | preservative | Inhibited bacterial growth in low-fat & full-fat soft cheese | L. monocytogenes, S. enteritidis | (<u>Smith-Palmer et</u> <u>al., 2001</u>) | |
| | Antifungal | Controlled fungal pathogens in passion fruits | Alternaria spp., Fusarium spp., Colletotrichum spp., Penicillium spp. | (<u>Waithaka et al.,</u> <u>2017</u>) | |
| Eucalyptus | Antiyeast activity | Inhibited development of yeast in mixed fruit juice | S. cerevisiae, Z. bailii, A. pullulans, C. diversa, P. fermentans, P. kluyveri, P. anomala, H. polymorpha. | (<u>Kumar Tyagi et</u> <u>al., 2014</u>) | |
| Mustard | Antifungal | Inhibited fungi & yeast growth in bread | Aspergillus flavus,Penicillium commune, P. roqueforti,Endomycesfibuliger | (<u>Nielsen and</u> <u>Rios, 2000</u>) | |

| Tea tree | Antifungal | Reduced fungal growth of cereal&barley | Fusarium graminearum, Fusarium culmorum, Pyrenophora graminea | (<u>Terzi et al.,</u> <u>2007</u>) |
|----------------|---|---|--|---|
| Tea tree | Antimicrobi al, food preservative | Inhibited microbial growth in fresh cucumber juice | L. monocytogenes, E. coli. | (<u>Shi et al., 2018</u>) |
| | Antioxidant , antimicrobi al, food colorant | Decresed bacterial counts in dates pastes | Enterobacteriaceae, Staphylococcus Aureus, Enterococcus faecalis | (<u>Bahtiti</u>) |
| Nigella sativa | Antimicrobi al | Improved physicochemical&sensory properties& extended shelf-life of domiati cheese | Staphylococcus aureus, E.coli, L. monocytogenes, S. enteritidis | (<u>Mahgoub et al.,</u> <u>2013</u>) |
| | Antioxidant , antifungal | Strongradicalscavengingcapacity&fungalgrowthinhibition in rape seed oil | Aspergillus ssp., Penicillium citrinum, Fusarium graminearum | (<u>Singh et al.,</u> <u>2005</u>) |

96 It is well established Nigella sativa has many nutritional and pharmaceutical uses. 97 Their seeds is considered to be an potential sources of edible food preservative and 98 antioxidant, and it was usually used in a variety of traditional foods such as tea, yogurt, 99 pickles, sauces, and salads, since the ancient Egyptians, Greeks, and Romans arena (Benkaci-Ali et al., 2007; Hajhashemi et al., 2004; Venkatachallam et al., 2010). A 100 101 mixture of NSO with beeswax was reported to use for burns, skin infections, 102 moisturizers, joint pain reliever, or an anti-wrinkle agent (Badri et al., 2018). In addition, 103 some areas apply the oil externally, for beauty and skin diseases such as psoriasis and 104 eczema. Since long time, NSEO has been used as treatment of various diseases (e.g., 105 asthma, bronchitis, rheumatism, headaches, and dysentery) (Badri et al., 2018). 106 Meanwhile, lots of researchers explored NSEO biological properties, such as anti-107 inflammatory, analgesic, immunomodulatory, spasmolytic, and anti-oxidant (Ali and 108 Blunden, 2003). Manju et al. (Manju et al., 2016) reported NSEO may be used as a 109 potential therapeutics against human lung cancer and control of pathogenic bacteria. In 110 addition, it was also shown that the NSEO has been used as a therapeutic agent to treat headache, flatulence, blood hemostasis abnormalities, rheumatism, and related 111

112 inflammatory diseases (Boulos and Gohary, 1983). The therapeutic potential of NSEO 113 is given in Fig. 2, and these outstanding properties may use as the functional food 114 products. According to the literature, thymoquinone is major bioactive compound in 115 black cumin essential oil related to most functional properties (Woo et al., 2012). 116 Several essential oil extracted from Nigella sativa and their antibacterial against 117 foodborne pathogens and antioxidant activity have been studied (Donsì et al., 2011; 118 Adamu et al., 2010; Sarwar and Latif, 2015). Indeed, the oil extracted from Nigella 119 sativa seeds has been proved with lower toxicity (Sultan et al., 2014). So, exploring 120 their valuable uses in food industry has attracted much attention.



121

122

Fig. 2. Therapeutic impact of Nigella sativa essential oil on human health.

123

4. The advantageous properties of *Nigella sativa* essential oil for food application In the food industry, avoiding food oxidation and microbial spoilage in products are the most important issues. Normally, to achieve this goal, using chemical synthetic additives to reduce microbial growth and delay oxidation of products are conventional methods. Nowadays, as consumer awareness increases, there is a growing concern of the potential carcinogenic and mutagenic risks associated with chemical synthetic additives. In this sense, the development of alternative natural and low-toxic agents to
replace traditional synthetic substances (functional food additives) is of paramount
importance.

133

134 4.1. Antimicrobial Activity

135 The antibacterial activity of essential oil from plant are believed to come from phenolic bioactive compounds (Hammer et al., 2000). NSEO comprising large amounts of 136 137 phenolic substances, such as *p*-cymene, thymol and carvacrol, which may be 138 responsible for its antimicrobial potential. Table 3 showed antibacterial activities 139 against both strains of its main constituents in NSEO and the results revealed 140 thymoquinone and longifolene had the highly active (Bourgou et al., 2010). NSEO 141 exhibited good antibacterial activity against Staphylococcus Aureus and Escherichia coli with IC₅₀ values of 12.0 and 62.0 µg/ml (Bourgou et al., 2010). Another study 142 143 indicated that Nigella sativa active substances exhibit considerable bactericidal activity 144 and prevent the growth and development of ~90% of Staphylococcus aureus, 145 Staphylococcus epidermidis and Enterococcus faecalis (Chaieb et al., 2011). Sarwar 146 and Latif (Sarwar and Latif, 2015) found that NSO was more effective against Salmonella species even than Ceftriaxone and Ciprofloxacin. Khosravi et al. (Khosravi 147 148 et al., 2011) evaluated the effects of NSEO against the growth and aflatoxins production 149 of A. parasiticus and results showed that NSEO had strong activity against A. 150 parasiticus (MIC90: 2.75; MFC: 6.25 mg / mL). This study showed that NSEO can be 151 used as a natural inhibitor in low-level foods to protect food from fungal and toxin 152 contamination. Viuda-Martos et al. (Viuda-Martos et al., 2011) studied the effectiveness 153 of the Egyptian NSEO on three bacterial spices (Listeria, Pseudomonas, and Serratia) 154 and they found it only against L. innocua (inhibition zones of 31.00 mm). Jrah Harzallah 155 (Jrah Harzallah et al., 2011) compared the antibacterial properties of the Tunisian NSEO 156 and its bioactive compounds (Thymoquinone). The results showed the NSEO has a 157 strong antibacterial activity against S. mitis, S. mutans, S. constellatus and G. 158 haemolysans (MIC=2.13 mg/ml) than only used thymoquinone, which mean the different compounds in the essential oil working in a synergistic manner. This
emphasizes the importance of using whole oil (or crude extract) of seeds in
pharmacological research.

- 162
- 163
- 164

| <u></u> | <u>2010</u>) | | | | | | |
|-----------------------------|------------------------------|-------------------------------|--|--|--|--|--|
| Tested compounds | S. aureus | E. coli | | | | | |
| Nigella sativaessential oil | $12.0\pm4.0^{\underline{a}}$ | $62.0\pm17.0^{\mathtt{a}}$ | | | | | |
| <i>p</i> -Cymene | > 100 <u>b</u> | $> 100^{b}$ | | | | | |
| γ-Terpinene | > 100 <u>b</u> | $> 100^{b}$ | | | | | |
| Thymoquinone | $1.8\pm0.6^{\rm b}$ | $41.0\pm19.0^{\underline{b}}$ | | | | | |
| β-Pinene | > 100 ^b | > 100 ^b | | | | | |
| Carvacrol | > 100 <u>b</u> | $> 100^{b}$ | | | | | |
| Terpinen-4-ol | > 100 <u>b</u> | > 100 <u>b</u> | | | | | |
| Longifolene | $3.0\pm1.0^{\underline{b}}$ | $> 100^{h}$ | | | | | |
| Chloramphenicol | 7.0 ± 1.0^{b} | $0.8\pm0.1^{\rm b}$ | | | | | |

Table 3. Antibacterial activities of Nigella sativa essential oil and its main constituents.(Bourgou et al.,

165

Chloramphenicol was used as positive control. Values are mean \pm S.D..

166

167 4.2. Antioxidant Activity

168 Lipid oxidation is a crucial factor affecting food quality during food processing, 169 marketing and storage. In the past decade, the antioxidant activity of Nigella sativa 170 seeds and NSEO had been widely investigated (Adamu et al., 2010). Table 4 shown 171 antioxidant activities of its main constituents in NSEO by DCFH-DA assay and they 172 confirmed that the *in vivo* antioxidant activity of the essential oil is mainly due to the 173 action of thymoquinone (Bourgou et al., 2010). It is reported that carvacrol and thymol 174 in NSEO also contribute to antioxidant activity in vitro (Houghton et al., 1995). As reported by Cascella et al. (Cascella et al., 2018), Nigella sativa could be a useful 175 176 compound for preventing and treating cerebral ischemic and neurodegenerative 177 diseases, due to it have significant anti-oxidant effect and could represent effective neuroprotective activity. In addition, Viuda-Martos (Viuda-Martos et al., 2011) 178

179 compared antioxidant properties of five essential oil of the species widely cultivated in 180 Egypt. Accordingly, they found that, black cumin oil has the strongest antioxidant 181 activity (p<0.05) and its free radical scavenging was 95.89 % at 50 mg/mL. Sultan et 182 al. (Sultan et al., 2009) studied fixed and essential oil from Nigella sativa and they 183 found NSEO (80.25%) showed significant higher antioxidant capacity than fixed oil 184 (32.32%) by the experiments of DPPH radical scavenging. Based on Erkan, Ayranci's 185 results, NSEO inhibited DPPH radical formation and mean the value of IC_{50} (μ M) was 186 found to be 515 ± 20.1 (Erkan et al., 2008). Another experiments about NSEO, the value of IC₅₀ value of thymoquinone and carvacrol tested by DPPH assay were found to be 187 188 460.0, 211.0 and 28.8 mg/mL, respectively (Burits and Bucar, 2000).

189

Table 4. Antioxidant activities of *Nigella sativa* essential oil and its main constituents. (Bourgou et al., 2010)

| Tested compounds | 2010) Inhibition of DCFH oxidation |
|-----------------------------|---------------------------------------|
| Nigella sativaessential oil | 1.0 ± 1.0 a |
| <i>p</i> -Cymene | $> 200^{h}$ |
| γ-Terpinene | $> 200^{\underline{b}}$ |
| Thymoquinone | 1.0 ± 0.8^{b} |
| β-Pinene | $> 200^{h}$ |
| Carvacrol | $190.0\pm60.0^{\rm b}$ |
| Terpinen-4-ol | $> 200^{h}$ |
| Longifolene | $> 200^{h}$ |
| Quercetin | 0.1 ± 0.1^{b} |

192Quercetin was used as positive control. Values are mean \pm S.D. A= IC₅₀ values (µg/ml); b= IC₅₀ values193(µM).

194

195 4.3. Nutritional value

196 As an edible and medicinal plant, *Nigella sativa* is generally to take in numerous forms,

197 such as spice, fruit, or food ingredient. In different types of meals, NSEO as a bread or

198 cheese flavoring and spice is employed. According to the report (Ahmad et al., 2013),

199 *Nigella sativa* seeds contain protein (26%), carbohydrates (25%), crude fiber (8.4%), 11 ash (4.8%) with large amounts of carotene and minerals (Cu, P, Zn and Fe) (Table. 5),
such as copper, phosphorus, zinc and iron. Tulukcu (<u>Tulukcu, 2011</u>) indicated that the
crude oil extracted from *Nigella sativa* is considered a functional oil due to its rich
content of omega-6 and omega-9 fatty acids including linoleic (54.0–70.0%) and oleic
(15.0–24.0%), respectively.

205

| 206 | Table 5. | Principal nutrients | of Nigella sativa |
|-----|----------|---------------------|-------------------|
|-----|----------|---------------------|-------------------|

| Compound | Quantity (%) |
|---------------|--------------|
| Protein | 26 |
| Carbohydrates | 25 |
| Crude fiber | 8.4 |
| Ash | 4.8 |

207

208 Meanwhile, there was very low toxicity of NSO have been observed in rat and mice 209 (Zaoui et al., 2002). Mahmoudv (H. Mahmoudvand et al., 2014a) evaluated the 210 cytotoxic effects of various extracts of NSEO and thymoquinone on murine 211 macrophages by MTT assay and they observed a dose-dependent response with 212 increasing concentrations. In this stage, NSEO showed a less cytotoxic effect on murine 213 macrophages and the value of C_{50} was $641.6 \pm 5.1 \,\mu\text{g/mL}$, while thymoquinone as the active constituent showed higher cytotoxic effect ($C_{50}=36.3 \ \mu g/mL$). In another study, 214 215 Dollah et al. (Dollah et al., 2013) studied the toxicity of Nigella sativa powder on liver 216 function, but they did not see significant changes in liver enzyme blood levels. The 217 same result was reported by Khader (Khader et al., 2009) who extracted NSO with no 218 significant side effects on liver or kidney function. Zaoui, Cherrah et al (Zaoui et al., 219 2002) also confirmed the low toxicity of NSO by high LD₅₀ values, and suggested a 220 wide margin of safety for therapeutic doses of NSO From the above results, it can be 221 concluded that *Nigella sativa* and its extracts oils are comparatively safe as a dietary 222 supplement or a remedy for drugs, but there is still lack of systematic evaluation.

224 5. Stability of the *Nigella sativa oil*

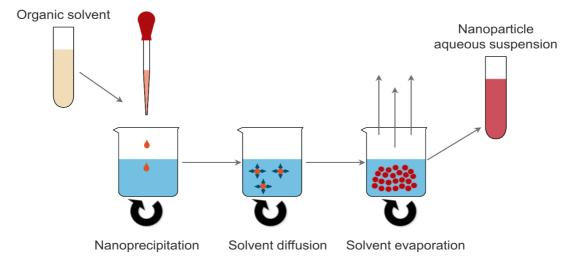
225 Oxidation is a big problem in NSO during food processing, marketing and storage since 226 these oils are sensitive to oxidation. Oxidation not only deteriorates the taste and aroma 227 of the oils but also leads to formation of hazardous compounds. Literature has reported 228 that the progress of lipid oxidation of edible oils is influenced by many factors such as 229 light, heat treatment, oxygen availability and the presence of antioxidants 230 (Grosshagauer et al., 2019). Thus, the mechanism and prevention method of oxidation 231 must be considered. Lipid oxidation of NSO is a complex chemical reaction sequence 232 that is prone to enzymatic and non-enzymatic oxidative degradation. The happening of 233 enzymatic oxidation (hydrolysis) of oil typically requires the presence of water and 234 enzymes (such as lipoxygenases, esterase and cyclooxygenases) in the oil phase and the 235 enzymatic oxidation will lead to the production of hydro-peroxides, which may cause 236 cell damage (Ahmed et al., 2016). Non-enzymatic oxidation can be divided into auto-237 oxidation and photo-oxidation. According to the Choe and Min's report (Choe and Min, 238 2006), auto-oxidation is mediated by autocatalytic formation and reaction of free 239 radicals (radical forms of acylglycerols) or triplet oxygen (³O₂) with oils, whereas the 240 photo-oxidation is mediated by ultraviolet or singlet oxygen (¹O₂). The automatic 241 oxidation of NSO could be accelerated by free fatty acids, metals such as iron, 242 monoacylglycerols and diacylglycerols, and thermo-oxidic compounds. Study from 243 Mohammed, Meor Hussin et al. (Mohammed et al., 2017a), they pointed out that NSO 244 is susceptible to oxidative degradation and the peroxide value (78.57 ± 0.22 mEq O₂/kg 245 oil) of NSO showed significant increases with 24 days. Similar finding was reported by 246 Ramadan et al. (Mohamed Fawzy Ramadan and Mörsel, 2004), who reported that NSO 247 showed increasing in the peroxide value up to 64.5 mEq O₂/kg after 21 days. On the 248 other hand, NSO will oxidize degradation and NSEO will volatilize during storage. 249 Fortunately, these challenges of using NSO can be overcooked to some extent by 250 suitable encapsulation technology.

251

252 6. Encapsulation of Nigella Sativa essential oil and their potential applications in

253 foods

NSO is rich in monounsaturated fatty acids (very sensitive to oxidation). A small amount of essential oil (NSEO) in NSO should also be prevented from volatilization. Besides that, there are some problems with low solubility and weird smell that cannot be fully applied. Luckily, the incorporation of NSO or NSEO into in a shell of wall material for protection can significantly improve physical properties, such as dispersibility, solubility, turbidity, viscosity, and thus promote bioactivity, in comparison with the free NSO (Blanco-Padilla et al., 2014).



262

Fig. 3. Nanoprecipitation method (Tarhini et al., 2017).

263

261

264 Some encapsulation systems studied about NSO and its main founding are listed in 265 Table 5. For the food industry, nowadays, various technologies for the encapsulation of 266 bioactive compounds have been investigated; however, only a few techniques, namely 267 spray drying and freeze drying, could be used in the food industries (de Souza Simões 268 et al., 2017), because of its high efficiency, low cost and suitable equipment that is 269 readily available (Dobry et al., 2009). Meanwhile, there are also some other ways to 270 encapsulate NSO at laboratory scale, such as nanoprecipitation (Badri et al., 2018), 271 high-energy methods (Periasamy et al., 2016; Sharif et al., 2017) and layer-by-layer 272 (LbL) (Fig. 4) (Konuk Takma and Korel, 2019). 273

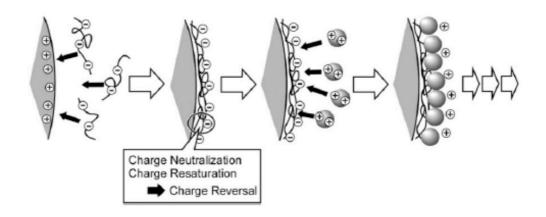


Fig. 4 Layer by layer method (Miladi et al., 2014)

277 Spray drying (Fig. 5) is the most common and economically practicable method used 278 in the manufacture of powdered form for food applications (Carneiro et al., 2013). In 279 general, there are three main steps in the spray drying process for microencapsulation: 280 preparation of the dispersion, homogenization of the emulsion and atomization of 281 material into the drying chamber (Gharsallaoui et al., 2007). The wall material content, 282 oil concentration, ratio, and spray dried inlet air temperature are the main parameters 283 effecting the final encapsulated powder (Jafari et al., 2008). Mohammed, Tan et al. 284 (Mohammed et al., 2017b) investigated the effect of process conditions on the 285 microencapsulation of spray-dried NSO by the response surface methodology (RSM). 286 Their results show that lipid oxidation of NSO could be significantly reduced by 287 optimizing the microencapsulation conditions. The highest encapsulation efficiency reached 92.71%. Edris, Kalemba et al. (Edris et al., 2016) also used spray drying 288 289 technique to encapsulate Nigella sativa oleoresin into the powder. The results showed 290 that encapsulation efficiency of the volatile oil fraction reached 86.2%, which mean that 291 it can be used in the manufacture of foods and nutraceuticals. There are some other 292 techniques to encapsulate NSEO. Sharif, et al. (Sharif et al., 2017) used different ratios 293 of NSEO with modified starch, under high speed homogenization, to formulate 294 nanoemulsion. The nanoemulsion exhibited monomodal size distributions with mean 295 droplet diameter below 200 nm and showed stability against phase separation and 296 coalescence for 4 weeks storage at room temperature. Badri, et al (Badri et al., 2018)

274

275

used nanoprecipitation method (see Fig. 3) to design NSO nanocapsule by
nanoprecipitation. The results showed that the size of the prepared nanoparticles did not
change significantly within 30 days of the stability study (change interval 250-270 nm).
Negut, et al. (Negut et al., 2018) prepared Fe₃O₄ nanoparticles containing NSO by coprecipitation method in NH₄OH solution.



303

304

Fig. 5. The process diagram of spray drying.

305 In brief, given excellent physical properties of NSEO after encapsulation, they have the 306 potential to be used in novel food products as a food preservative, antioxidant in 307 different forms (emulsion, powder and packaging, etc). Konuk Takma and Korel 308 (Konuk Takma and Korel, 2019) prepared the film by antimicrobial chitosan and 309 alginate containing NSO and investigated the effect of NSO packaging film on the quality and shelf-life of chicken breast meats stored at 4 °C for 5 days. The results 310 311 showed that the samples stored in the active packaging had Lower Total Aerobic 312 Mesophilic (TAMC) and Psychrotrophic Bacteria Counts (PBC) in compare with the 313 control group. Shaaban, Sadek et al. (Shaaban et al., 2015) prepared water-based 314 microemulsion system containing NSEO and its antibacterial activity against six 315 pathogenic bacteria was evaluated. Results showed that NSEO microemulsion was 316 highly effective against S. aureus, B. cereus and S. typhimurium even at the lowest 317 tested concentration (100.0 µg/well). Sharif, et al. (Sharif et al., 2017) indicated encapsulated NSEO showed higher bactericidal activity against two Gram positive
pathogenic bacterial strains as compared to pure NSEO. Abedi, Rismanchi et al. (Abedi
et al., 2016) found out that NSO microcapsules can be employed to produce functional
yogurt because of its high stability, proper chemical and sensory properties. Despite this
fact, there are still only a few studies carried out to reveal their potential application as
functional food products.

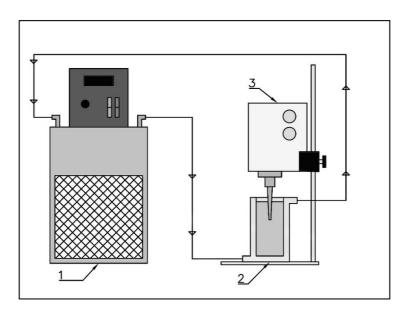


Fig. 6. Ultrasonication experimental setup. 1) cooled circulation bath, 2) double wall container, 3)

ultrasonic probe (<u>Martínez et al., 2018</u>).

| 329 | Table 6. Recently | encapsulated | Nigella Sativa o | il, Nigella Sativ | a essential oil and | 1 Thymoquinone |
|-----|-------------------|--------------|------------------|-------------------|---------------------|----------------|
| | | | | | | |

| | Encapsulation | 1 0 | , 0 | J 1 | |
|---------------|------------------------------|-----------------------|--------------------|---|--|
| Core material | techniques | Wall materials | Forms | Main conclusions | References |
| NSEO | Emulsification | Tween 20 | Microemuls ion | The EO emulsion was more effective than eugenol emulsion against <i>S.</i> <i>aureus, E. coli, B. cereus, L.</i> <i>monocytogens</i> | (<u>Shaaban et</u> <u>al., 2015</u>) |
| NSEO | High speed homogenization | Modified starch | Nano- emulsions | Emulsions showed shear thinning phenomena and stability towards coalescence during storage (4 weeks at 25 °C) | (<u>Sharif et</u> al., 2017) |
| NSEO | Layer-by-layer (LbL) | Alginate and chitosan | Film | Results indicated that active film containing NSEO has the potential to maintain safety and quality of chicken meat. | (<u>Konuk</u> <u>Takma and</u> <u>Korel,</u> 2019) |

| NSEO | Nanoprecipitati on | Poly (ε- caprolactone) | Nanoparticl es | NSEO were successfully encapsulated that would boost the anti-inflammatory and analgesic effects of indomethacin. | (<u>Badri et</u> <u>al., 2018</u>) |
|---------------------------------|----------------------------------|--|---|---|---|
| NSO | Spray drying | Sodium caseinate and maltodextrin DE10 | Powder | The application of microencapsulation had a significant protection effect on the oil oxidation | (<u>Tarhini et</u> <u>al., 2017</u>) |
| NSO | Ultrasonication (Fig. 6) | Whey proteins | Emulsion | Emulsion droplets keep stable at least 8 days upon storage at 4 ± 2 °C | (<u>Anandan</u> et al., 2017) |
| NSO | Spray drying | Maltodextrin DE10 and sodium caseinate | Powder | Encapsulated NSO showed increased stability and resistance content of bioactive compounds, and antioxidant activity, as well as changes in fatty acid composition than un-encapsulated NSO | (<u>Mohamme</u> <u>d et al.,</u> 2017a) |
| NSO | Spray drying | Modified starch and maltodextrin | Powder | The results of chemical and sensory analysis suggest that NSO microcapsules can be used for producing functional yogurt | (<u>Abedi et</u> <u>al., 2016</u>) |
| <i>Nigella Sativa</i> oleoresin | Spray drying | Gum Arabic and Tween 80 | Powder | The powder, which encapsulates a functional oleoresin, can be used in fortification of different processed foods, dairy or nutraceutical products. | (<u>Edris et</u> <u>al., 2016</u>) |
| Thymoquinone | Solvent evaporation method | PLGA (poly (dl- lactide-co- glycolide) | Nanoparticl es | PLGA encapsulated TQ nanoparticle with sustained release property has preserved antioxidant as well as anti- microbial activity | (<u>Nallamuth</u> <u>u et al.,</u> <u>2013</u>) |
| Thymoquinone | High-pressure homogenization | Sorbitol, Tween 80 and thimerosal | Nanostructu redlipidcarri ers (NLC) | NLCs could be a promising vehicle for the oral delivery of TQ and improve its gastroprotective properties | (<u>Abdelwah</u> <u>ab et al.,</u> <u>2013</u>) |

331 7. Conclusion

Interest in new sources of oil seeds has recently grown. This chapter conclude that among the various oil seeds, NSEO containing several phytochemicals that has been considered all over the world for having a positive impact on human health. Particularly, essential oil in *Nigella sativa* displays considerable commercial value thanks to its strong antimicrobial and antioxidant activities. These outstanding properties of NSEO have potential to play a remarkable role as a novel source of food preservative or 18 antioxidants. However, there are still some physical shortcomings like lipid oxidation,
low water solubility and volatility. The recent advancement in encapsulation, offers the
great opportunity to design novel carriers to deliver NSEO and to control its release.
Therefore, further research is needed to be conducted to find new applications of *Nigella sativa* and to transfer NSEO encapsulation from laboratory-scale to industrial
scale.

344 Reference

- Abdelwahab, S. I., Sheikh, B. Y., Taha, M. M. E., How, C. W., Abdullah, R., Yagoub, U., et al. (2013).
- 346 Thymoquinone-loaded nanostructured lipid carriers: preparation, gastroprotection, in vitro toxicity, and 347 pharmacokinetic properties after extravascular administration. *International journal of nanomedicine*, 8,
- 348 2163.
- Abedi, A. S., Rismanchi, M., Shahdoostkhany, M., Mohammadi, A., & Hosseini, H. (2016).
 Microencapsulation of Nigella sativa seeds oil containing thymoquinone by spray-drying for functional yogurt production. *International journal of food science & technology*, 51(10), 2280-2289.
- 352 Adamu, H. M., Ekanem, E., & Bulama, S. (2010). Identification of essential oil components from Nigella
- 353 sativa seed by gas chromatography-mass spectroscopy. *Pakistan Journal of Nutrition*, 9(10), 966-967.
- Aggarwal, B. B., & Kunnumakkara, A. B. (2009). Molecular targets and therapeutic uses of spices:
 modern uses for ancient medicine. World Scientific.
- 356 Ahmad, A., Husain, A., Mujeeb, M., Khan, S. A., Najmi, A. K., Siddique, N. A., et al. (2013). A review
- on therapeutic potential of Nigella sativa: A miracle herb. *Asian Pacific journal of tropical biomedicine*,
 3(5), 337-352.
- Ahmed, M., Pickova, J., Ahmad, T., Liaquat, M., Farid, A., & Jahangir, M. (2016). Oxidation of Lipids
 in Foods. *Sarhad Journal of Agriculture*, 32(3).
- 361 Ali, B., & Blunden, G. (2003). Pharmacological and toxicological properties of Nigella sativa.
- 362 Phytotherapy Research: An international journal devoted to pharmacological and toxicological
 363 evaluation of natural product derivatives, 17(4), 299-305.
- 364 Anandan, S., Keerthiga, M., Vijaya, S., Asiri, A. M., Bogush, V., & Krasulyaa, O. (2017).
- Physicochemical characterization of black seed oil-milk emulsions through ultrasonication. *Ultrasonics Sonochemistry*, 38, 766-771..
- Badia, V., de Oliveira, M. S. R., Polmann, G., Milkievicz, T., Galvão, A. C., & da Silva Robazza, W.
 (2019). Effect of the addition of antimicrobial oregano (Origanum vulgare) and rosemary (Rosmarinus)
- 369 officinalis) essential oils on lactic acid bacteria growth in refrigerated vacuum-packed Tuscan sausage.
- 370 Brazilian Journal of Microbiology, 1-13.
- Badri, W., El Asbahani, A., Miladi, K., Baraket, A., Agusti, G., Nazari, Q. A., et al. (2018). Poly (εcaprolactone) nanoparticles loaded with indomethacin and Nigella sativa L. essential oil for the topical
- treatment of inflammation. *Journal of Drug Delivery Science and Technology*, 46, 234-242.
- Bahtiti, N. H. A. Chemical Investigation and Preservative Effect of Jordanian Nigella Sativa L. Seed Oilon Date Paste.
- 376 Benkaci-Ali, F., Baaliouamer, A., Meklati, B. Y., & Chemat, F. (2007). Chemical composition of seed
- 377 essential oils from Algerian Nigella sativa extracted by microwave and hydrodistillation. Flavour and
- *fragrance journal*, 22(2), 148-153.
- Blanco-Padilla, A., Soto, K. M., Hernández Iturriaga, M., & Mendoza, S. (2014). Food antimicrobials
 nanocarriers. *The Scientific World Journal*, 2014.
- 381 Bosquez-Molina, E., Ronquillo-de Jesús, E., Bautista-Baños, S., Verde-Calvo, J., & Morales-López, J.
- 382 (2010). Inhibitory effect of essential oils against Colletotrichum gloeosporioides and Rhizopus stolonifer
- 383 in stored papaya fruit and their possible application in coatings. *Postharvest Biology and Technology*,
- 384 57(2), 132-137.
- 385 Boulos, L., & Gohary, M. (1983). Medicinal plants of north Africa.
- 386 Bourgou, S., Pichette, A., Marzouk, B., & Legault, J. (2010). Bioactivities of black cumin essential oil

- 387 and its main terpenes from Tunisia. South African Journal of Botany, 76(2), 210-216.
- 388 Burits, M., & Bucar, F. (2000). Antioxidant activity of Nigella sativa essential oil. Phytotherapy research,

- 390 Carneiro, H. C., Tonon, R. V., Grosso, C. R., & Hubinger, M. D. (2013). Encapsulation efficiency and
- 391 oxidative stability of flaxseed oil microencapsulated by spray drying using different combinations of wall 392 materials. Journal of Food Engineering, 115(4), 443-451.
- 393 Cascella, M., Bimonte, S., Barbieri, A., Del Vecchio, V., Muzio, M. R., Vitale, A., et al. (2018). Dissecting
- 394 the potential roles of Nigella sativa and its constituent Thymoquinone on the prevention and on the
- 395 progression of Alzheimer's disease. Frontiers in aging neuroscience, 10, 16.
- 396 Cava-Roda, R. M., Taboada-Rodríguez, A., Valverde-Franco, M. T., & Marín-Iniesta, F. (2012).
- 397 Antimicrobial activity of vanillin and mixtures with cinnamon and clove essential oils in controlling
- 398 Listeria monocytogenes and Escherichia coli O157: H7 in milk. Food and Bioprocess Technology, 5(6),
- 399 2120-2131.
- 400 Chaieb, K., Kouidhi, B., Jrah, H., Mahdouani, K., & Bakhrouf, A. (2011). Antibacterial activity of

401 Thymoquinone, an active principle of Nigella sativa and its potency to prevent bacterial biofilm 402

- formation. BMC complementary and alternative medicine, 11(1), 29.
- 403 Choe, E., & Min, D. B. (2006). Mechanisms and factors for edible oil oxidation. Comprehensive reviews 404 in food science and food safety, 5(4), 169-186.
- 405 Chouliara, E., Karatapanis, A., Savvaidis, I., & Kontominas, M. (2007). Combined effect of oregano
- 406 essential oil and modified atmosphere packaging on shelf-life extension of fresh chicken breast meat, 407 stored at 4 C. Food Microbiology, 24(6), 607-617.
- 408 D'Antuono, L. F., Moretti, A., & Lovato, A. F. S. (2002). Seed yield, yield components, oil content and
- 409 essential oil content and composition of Nigella sativa L. and Nigella damascena L. Industrial Crops and 410 Products, 15(1), 59-69.
- 411 de Medeiros Barbosa, I., da Costa Medeiros, J. A., de Oliveira, K. Á. R., Gomes-Neto, N. J., Tavares, J.
- 412 F., Magnani, M., et al. (2016). Efficacy of the combined application of oregano and rosemary essential
- 413 oils for the control of Escherichia coli, Listeria monocytogenes and Salmonella Enteritidis in leafy 414 vegetables. Food control, 59, 468-477.
- 415 de Souza Simões, L., Madalena, D. A., Pinheiro, A. C., Teixeira, J. A., Vicente, A. A., & Ramos, O. L.
- 416 (2017). Micro-and nano bio-based delivery systems for food applications: In vitro behavior. Advances in 417 Colloid and Interface Science, 243, 23-45.
- 418 Dobry, D. E., Settell, D. M., Baumann, J. M., Ray, R. J., Graham, L. J., & Beyerinck, R. A. (2009). A
- 419 model-based methodology for spray-drying process development. Journal of pharmaceutical innovation,
- 420 4(3), 133-142.
- 421 Dollah, M. A., Parhizkar, S., Latiff, L. A., & Hassan, M. H. B. (2013). Toxicity effect of Nigella sativa 422 on the liver function of rats. Advanced pharmaceutical bulletin, 3(1), 97.
- 423 Donsì, F., Annunziata, M., Sessa, M., & Ferrari, G. (2011). Nanoencapsulation of essential oils to enhance
- 424 their antimicrobial activity in foods. LWT-Food Science and Technology, 44(9), 1908-1914.
- 425 Edris, A. E., Kalemba, D., Adamiec, J., & Piątkowski, M. (2016). Microencapsulation of Nigella sativa
- 426 oleoresin by spray drying for food and nutraceutical applications. Food Chemistry, 204, 326-333..
- 427 Emiroğlu, Z. K., Yemiş, G. P., Coşkun, B. K., & Candoğan, K. (2010). Antimicrobial activity of soy
- 428 edible films incorporated with thyme and oregano essential oils on fresh ground beef patties. Meat
- 429 science, 86(2), 283-288.
- 430 Erkan, N., Ayranci, G., & Ayranci, E. (2008). Antioxidant activities of rosemary (Rosmarinus Officinalis 21

³⁸⁹ 14(5), 323-328.

- 431 L.) extract, blackseed (Nigella sativa L.) essential oil, carnosic acid, rosmarinic acid and sesamol. *Food*
- 432 *chemistry*, 110(1), 76-82.
- 433 Evrendilek, G. A., & Balasubramaniam, V. (2011). Inactivation of Listeria monocytogenes and Listeria
- 434 innocua in yogurt drink applying combination of high pressure processing and mint essential oils. *Food* 435 *Control*, 22(8), 1435-1441.
- 436 Ferdous, A., Islam, S., Ahsan, M., Hasan, C., & Ahmed, Z. (1992). In vitro antibacterial activity of the
- 437 volatile oil of Nigella sativa seeds against multiple drug-resistant isolates of Shigella spp. and isolates of
- 438 Vibrio cholerae and Escherichia coli. *Phytotherapy Research*, 6(3), 137-140.
- 439 Gündüz, G. T., Gönül, Ş. A., & Karapınar, M. (2010). Efficacy of oregano oil in the inactivation of 440 Salmonella typhimurium on lettuce. *Food Control*, 21(4), 513-517.
- 441 George, D., Smith, T., Shiel, R., Sparagano, O., & Guy, J. (2009). Mode of action and variability in
- 442 efficacy of plant essential oils showing toxicity against the poultry red mite, Dermanyssus gallinae.
 443 *Veterinary parasitology*, 161(3-4), 276-282.
- 444 Gharsallaoui, A., Roudaut, G., Chambin, O., Voilley, A., & Saurel, R. (2007). Applications of spray-
- 445 drying in microencapsulation of food ingredients: An overview. *Food research international*, 40(9), 446 1107-1121.
- Govaris, A., Botsoglou, E., Sergelidis, D., & Chatzopoulou, P. S. (2011). Antibacterial activity of oregano
 and thyme essential oils against Listeria monocytogenes and Escherichia coli O157: H7 in feta cheese
- 449 packaged under modified atmosphere. *LWT-Food Science and Technology*, 44(4), 1240-1244.
- 450 Govaris, A., Solomakos, N., Pexara, A., & Chatzopoulou, P. (2010). The antimicrobial effect of oregano
- 451 essential oil, nisin and their combination against Salmonella Enteritidis in minced sheep meat during
- 452 refrigerated storage. *International journal of food microbiology*, 137(2-3), 175-180.
- 453 Grosshagauer, S., Steinschaden, R., & Pignitter, M. (2019). Strategies to increase the oxidative stability 454 of cold pressed oils. *LWT*, 106, 72-77.
- 455 Gutierrez, J., Rodriguez, G., Barry-Ryan, C., & Bourke, P. (2008). Efficacy of plant essential oils against
- 456 foodborne pathogens and spoilage bacteria associated with ready-to-eat vegetables: antimicrobial and 457 sensory screening. *Journal of food protection*, 71(9), 1846-1854.
- 458 Hajhashemi, V., Ghannadi, A., & Jafarabadi, H. (2004). Black cumin seed essential oil, as a potent
- 459 analgesic and antiinflammatory drug. *Phytotherapy Research: An International Journal Devoted to*
- 460 *Pharmacological and Toxicological Evaluation of Natural Product Derivatives*, 18(3), 195-199.
- Hammer, K. A., Carson, C. F., & Riley, T. V. (2000). Melaleuca alternifolia (tea tree) oil inhibits germ
 tube formation by Candida albicans. *Medical Mycology*, 38(5), 355-362.
- Hasapidou, A., & Savvaidis, I. (2011). The effects of modified atmosphere packaging, EDTA and oregano
 oil on the quality of chicken liver meat. *Food Research International*, 44(9), 2751-2756.
- 465 Houghton, P. J., Zarka, R., de las Heras, B., & Hoult, J. (1995). Fixed oil of Nigella sativa and derived
- thymoquinone inhibit eicosanoid generation in leukocytes and membrane lipid peroxidation. *Planta medica*, 61(01), 33-36.
- Jafari, S. M., Assadpoor, E., He, Y., & Bhandari, B. (2008). Encapsulation efficiency of food flavours
 and oils during spray drying. *Drying Technology*, 26(7), 816-835.
- 470 Jrah Harzallah, H., Kouidhi, B., Flamini, G., Bakhrouf, A., & Mahjoub, T. (2011). Chemical composition,
- 471 antimicrobial potential against cariogenic bacteria and cytotoxic activity of Tunisian Nigella sativa
- 472 essential oil and thymoquinone. *Food Chemistry*, 129(4), 1469-1474.
- 473 Kanter, M. (2008). Nigella sativa and derived thymoquinone prevents hippocampal neurodegeneration
- 474 after chronic toluene exposure in rats. *Neurochemical research*, 33(3), 579.
 - 22

- 475 Karabagias, I., Badeka, A., & Kontominas, M. (2011). Shelf life extension of lamb meat using thyme or
- 476 oregano essential oils and modified atmosphere packaging. *Meat science*, 88(1), 109-116.
- 477 Khader, M., Bresgen, N., & Eckl, P. (2009). In vitro toxicological properties of thymoquinone. *Food and*
- 478 *Chemical Toxicology*, 47(1), 129-133.
- Khan, M. T. H., & Ather, A. (2006). Lead molecules from natural products: discovery and new trends.Elsevier.
- 481 Khosravi, A. R., Shokri, H., & Minooeianhaghighi, M. (2011). Inhibition of aflatoxin production and
- 482 growth of Aspergillus parasiticus by Cuminum cyminum, Ziziphora clinopodioides, and Nigella sativa
- 483 essential oils. *Foodborne pathogens and disease*, 8(12), 1275-1280.
- 484 Konuk Takma, D., & Korel, F. (2019). Active packaging films as a carrier of black cumin essential oil:
- 485 Development and effect on quality and shelf-life of chicken breast meat. *Food Packaging and Shelf Life*,
 486 19, 210-217.
- 487 Kumar Tyagi, A., Bukvicki, D., Gottardi, D., Tabanelli, G., Montanari, C., Malik, A., et al. (2014).
- 488 Eucalyptus essential oil as a natural food preservative: in vivo and in vitro antiyeast potential. *BioMed* 489 *research international*, 2014.
- 490 Mahgoub, S. A., Ramadan, M. F., & El-Zahar, K. M. (2013). Cold Pressed N igella sativa Oil Inhibits
- the Growth of Foodborne Pathogens and Improves the Quality of Domiati Cheese. *Journal of Food Safety*,
 33(4), 470-480.
- 493 Mahmoudvand, H., Sepahvand, A., Jahanbakhsh, S., Ezatpour, B., & Ayatollahi Mousavi, S. A. (2014a).
- 494 Evaluation of antifungal activities of the essential oil and various extracts of Nigella sativa and its main
- 495 component, thymoquinone against pathogenic dermatophyte strains. *Journal de Mycologie Médicale*,
 496 24(4), e155-e161.
- 497 Mahmoudvand, H., Sepahvand, A., Jahanbakhsh, S., Ezatpour, B., & Mousavi, S. A. (2014b). Evaluation
- 498 of antifungal activities of the essential oil and various extracts of Nigella sativa and its main component,
- thymoquinone against pathogenic dermatophyte strains. *Journal de mycologie medicale*, 24(4), e155 e161.
- 501 Manju, S., Malaikozhundan, B., Vijayakumar, S., Shanthi, S., Jaishabanu, A., Ekambaram, P., et al.
- 502 (2016). Antibacterial, antibiofilm and cytotoxic effects of Nigella sativa essential oil coated gold 503 nanoparticles. *Microbial Pathogenesis*, 91, 129-135.
- 504 Mariod, A. A., Ibrahim, R. M., Ismail, M., & Ismail, N. (2009). Antioxidant activity and phenolic content
- of phenolic rich fractions obtained from black cumin (Nigella sativa) seedcake. *Food Chemistry*, 116(1),
 306-312.
- 507 Martín-Luengo, M., Yates, M., Domingo, M. M., Casal, B., Iglesias, M., Esteban, M., et al. (2008).
- Synthesis of p-cymene from limonene, a renewable feedstock. *Applied Catalysis B: Environmental*, 81(34), 218-224.
- 510 Martínez, V. A., Vasco, D. A., & García–Herrera, C. M. (2018). Transient measurement of the thermal
- 511 conductivity as a tool for the evaluation of the stability of nanofluids subjected to a pressure treatment.
- 512 International Communications in Heat and Mass Transfer, 91, 234-238.
- 513 Mehdi, M., Asgar, A., & Alderson, P. G. (2010). Effect of cinnamon oil on incidence of anthracnose
- 514 disease and postharvest quality of bananas during storage. International Journal of Agriculture and
- 515 Biology, 12(4), 516-520.
- 516 Menon, K. V., & Garg, S. (2001). Inhibitory effect of clove oil on Listeria monocytogenes in meat and
- 517 cheese. *Food Microbiology*, 18(6), 647-650.
- 518 Miladi, K., Ibraheem, D., Iqbal, M., Sfar, S., Fessi, H., & Elaissari, A. (2014). Particles from preformed 23

- 519 polymers as carriers for drug delivery. *EXCLI journal*, 13, 28.
- 520 Mohammed, N. K., Meor Hussin, A. S., Tan, C. P., Abdul Manap, M. Y., & Alhelli, A. M. (2017a). Quality
- changes of microencapsulated Nigella sativa oil upon accelerated storage. *International journal of food properties*, 20(sup3), S2395-S2408.
- 523 Mohammed, N. K., Tan, C. P., Manap, Y. A., Alhelli, A. M., & Hussin, A. S. M. (2017b). Process
- 524 conditions of spray drying microencapsulation of Nigella sativa oil. *Powder Technology*, 315, 1-14.
- 525 Munhuweyi, K., Caleb, O. J., Lennox, C. L., van Reenen, A. J., & Opara, U. L. (2017). In vitro and in
- 526 vivo antifungal activity of chitosan-essential oils against pomegranate fruit pathogens. Postharvest
- 527 *biology and technology*, 129, 9-22.
- 528 Nallamuthu, I., Parthasarathi, A., & Khanum, F. (2013). Thymoquinone-loaded PLGA nanoparticles:
- 529 antioxidant and anti-microbial properties. *International Current Pharmaceutical Journal*, 2(12), 202-207.
- 530 Nazari, M., Ghanbarzadeh, B., Kafil, H. S., Zeinali, M., & Hamishehkar, H. (2019). Garlic essential oil
- nanophytosomes as a natural food preservative: Its application in yogurt as food model. *Colloid and Interface Science Communications*, 30, 100176.
- 533 Negut, I., Grumezescu, V., Ficai, A., Grumezescu, A. M., Holban, A. M., Popescu, R. C., et al. (2018).
- 534 MAPLE deposition of Nigella sativa functionalized Fe3O4 nanoparticles for antimicrobial coatings.
 535 *Applied Surface Science*, 455, 513-521.
- Nickavar, B., Mojab, F., Javidnia, K., & Amoli, M. A. R. (2003). Chemical composition of the fixed and
 volatile oils of Nigella sativa L. from Iran. *Zeitschrift für Naturforschung C*, 58(9-10), 629-631.
- 538 Nielsen, P. V., & Rios, R. (2000). Inhibition of fungal growth on bread by volatile components from
- 539 spices and herbs, and the possible application in active packaging, with special emphasis on mustard 540 essential oil. *International journal of food microbiology*, 60(2-3), 219-229.
- 541 Olmedo, R. H., Nepote, V., & Grosso, N. R. (2013). Preservation of sensory and chemical properties in
- 542 flavoured cheese prepared with cream cheese base using oregano and rosemary essential oils. LWT-Food
- 543 *Science and Technology*, 53(2), 409-417.
- 544 Paranagama, P., Abeysekera, K., Abeywickrama, K., & Nugaliyadde, L. (2003). Fungicidal and anti-
- 545 aflatoxigenic effects of the essential oil of Cymbopogon citratus (DC.) Stapf.(lemongrass) against
- 546 Aspergillus flavus Link. isolated from stored rice. *Letters in Applied Microbiology*, 37(1), 86-90.
- 547 Periasamy, V. S., Athinarayanan, J., & Alshatwi, A. A. (2016). Anticancer activity of an ultrasonic
- 548 nanoemulsion formulation of Nigella sativa L. essential oil on human breast cancer cells. *Ultrasonics*549 *Sonochemistry*, 31, 449-455.
- Ramadan, M. F. (2016). Chapter 30 Black Cumin (Nigella sativa) Oils. In V. R. Preedy (Ed.), *Essential Oils in Food Preservation, Flavor and Safety* (pp. 269-275). San Diego: Academic Press.
- 552 Ramadan, M. F., & Mörsel, J. T. (2004). Oxidative stability of black cumin (Nigella sativa L.), coriander
- SS2 Ramadan, M. L., & Moisel, J. I. (2004). Oxidative stability of black cumin (Figena sativa E.), container
- 553 (Coriandrum sativum L.) and niger (Guizotia abyssinica Cass.) crude seed oils upon stripping. *European*
- 554 *Journal of Lipid Science and Technology*, 106(1), 35-43.
- 555 Raybaudi-Massilia, R. M., Mosqueda-Melgar, J., & Martin-Belloso, O. (2006). Antimicrobial activity of
- 556 essential oils on Salmonella enteritidis, Escherichia coli, and Listeria innocua in fruit juices. Journal of
- 557 *Food Protection*, 69(7), 1579-1586.
- 558 Sarwar, A., & Latif, Z. (2015). GC-MS characterisation and antibacterial activity evaluation of Nigella
- sativa oil against diverse strains of Salmonella. *Natural product research*, 29(5), 447-451.
- 560 Shaaban, H. A., Sadek, Z., Edris, A. E., & Saad-Hussein, A. (2015). Analysis and antibacterial activity
- 561 of Nigella sativa essential oil formulated in microemulsion system. *Journal of oleo science*, 64(2), 223-562 232.
 - 24

- 563 Sharif, H. R., Abbas, S., Majeed, H., Safdar, W., Shamoon, M., Khan, M. A., et al. (2017). Formulation,
- 564 characterization and antimicrobial properties of black cumin essential oil nanoemulsions stabilized by
 565 OSA starch. *Journal of food science and technology*, 54(10), 3358-3365.
- 566 Shi, C., Zhang, X., & Guo, N. (2018). The antimicrobial activities and action-mechanism of tea tree oil against food-borne bacteria in fresh cucumber juice. *Microbial pathogenesis*, 125, 262-271.
- 568 Singh, G., Marimuthu, P., de Heluani, C. S., & Catalan, C. (2005). Chemical constituents and
- antimicrobial and antioxidant potentials of essential oil and acetone extract of Nigella sativa seeds. *Journal of the Science of Food and Agriculture*, 85(13), 2297-2306.
- 571 Smith-Palmer, A., Stewart, J., & Fyfe, L. (2001). The potential application of plant essential oils as 572 natural food preservatives in soft cheese. *Food microbiology*, 18(4), 463-470.
- 573 Sultan, M. T., Butt, M. S., Anjum, F. M., Jamil, A., Akhtar, S., & Nasir, M. (2009). Nutritional profile of
- indigenous cultivar of black cumin seeds and antioxidant potential of its fixed and essential oil. *Pak J Bot*, 41(3), 1321-1330.
- 576 Sultan, M. T., Butt, M. S., Karim, R., Ahmad, A. N., Suleria, H. A. R., & Saddique, M. S. (2014).
- 577 Toxicological and safety evaluation of Nigella sativa lipid and volatile fractions in streptozotocin induced
 578 diabetes mellitus. *Asian Pacific Journal of Tropical Disease*, 4, S693-S697.
- 579 Tarhini, M., Greige-Gerges, H., & Elaissari, A. (2017). Protein-based nanoparticles: From preparation to 580 encapsulation of active molecules. *International journal of pharmaceutics*, 522(1-2), 172-197.
- 581 Terzi, V., Morcia, C., Faccioli, P., Vale, G., Tacconi, G., & Malnati, M. (2007). In vitro antifungal activity
- 582 of the tea tree (Melaleuca alternifolia) essential oil and its major components against plant pathogens.
- 583 *Letters in applied microbiology*, 44(6), 613-618.
- 584 Tulukcu, E. (2011). A comparative study on fatty acid composition of black cumin obtained from
- 585 different regions of Turkey, Iran and Syria. *African Journal of Agricultural Research*, 6(4), 892-895.
- 586 Venkatachallam, S. K. T., Pattekhan, H., Divakar, S., & Kadimi, U. S. (2010). Chemical composition of
- 587 Nigella sativa L. seed extracts obtained by supercritical carbon dioxide. *Journal of food science and* 588 *technology*, 47(6), 598-605.
- 589 Vitoratos, A., Bilalis, D., Karkanis, A., & Efthimiadou, A. (2013). Antifungal activity of plant essential
- oils against Botrytis cinerea, Penicillium italicum and Penicillium digitatum. *Notulae Botanicae Horti Agrobotanici Cluj-Napoca*, 41(1), 86-92.
- 592 Viuda-Martos, M., Mohamady, M. A., Fernández-López, J., Abd ElRazik, K. A., Omer, E. A., Pérez-
- 593 Alvarez, J. A., et al. (2011). In vitro antioxidant and antibacterial activities of essentials oils obtained
- from Egyptian aromatic plants. *Food Control*, 22(11), 1715-1722.
- 595 Waithaka, P. N., Gathuru, E. M., Githaiga, B. M., & Kimani, S. N. (2017). Control of Passion Fruit Fungal
- 596 Diseases Using Essential Oils Extracted from Rosemary (Rosmarinus officinalis) and Eucalyptus
- 597 (Eucalyptus agglomerata) in Egerton University Main Campus Njoro, Kenya. *International journal of* 598 *microbiology*, 2017.
- 599 Walton, K., Walker, R., Van De Sandt, J., Castell, J., Knapp, A., Kozianowski, G., et al. (1999). The
- 600 application of in vitro data in the derivation of the acceptable daily intake of food additives. *Food and* 601 *Chemical Toxicology*, 37(12), 1175-1197.
- Woo, C. C., Kumar, A. P., Sethi, G., & Tan, K. H. B. (2012). Thymoquinone: potential cure for inflammatory disorders and cancer. *Biochemical pharmacology*, 83(4), 443-451.
- Worthen, D. R., Ghosheh, O. A., & Crooks, P. (1998). The in vitro anti-tumor activity of some crude and
- 605 purified components of blackseed, Nigella sativa L. *Anticancer research*, 18(3A), 1527-1532.
- 606 Zaoui, A., Cherrah, Y., Mahassini, N., Alaoui, K., Amarouch, H., & Hassar, M. (2002). Acute and chronic 25

607 toxicity of Nigella sativa fixed oil. *Phytomedicine*, 9(1), 69-74.