

Characterization and source apportionment of single particles from metalworking activities

Jovanna Arndt, Robert Healy, Ari Setyan, Pascal Flament, Karine Deboudt, Véronique Riffault, Laurent Alleman, Saliou Mbengue, John Wenger

► To cite this version:

Jovanna Arndt, Robert Healy, Ari Setyan, Pascal Flament, Karine Deboudt, et al.. Characterization and source apportionment of single particles from metalworking activities. Environmental Pollution, 2021, 270, pp.116078. 10.1016/j.envpol.2020.116078. hal-03125822

HAL Id: hal-03125822 https://hal.science/hal-03125822

Submitted on 21 Feb 2024 $\,$

HAL is a multi-disciplinary open access archive for the deposit and dissemination of scientific research documents, whether they are published or not. The documents may come from teaching and research institutions in France or abroad, or from public or private research centers. L'archive ouverte pluridisciplinaire **HAL**, est destinée au dépôt et à la diffusion de documents scientifiques de niveau recherche, publiés ou non, émanant des établissements d'enseignement et de recherche français ou étrangers, des laboratoires publics ou privés.

Journal Pre-proof

Characterization and source apportionment of single particles from metalworking activities

Jovanna Arndt, Robert M. Healy, Ari Setyan, Pascal Flament, Karine Deboudt, Véronique Riffault, Laurent Y. Alleman, Saliou Mbengue, John C. Wenger

PII: S0269-7491(20)36767-1

DOI: https://doi.org/10.1016/j.envpol.2020.116078

Reference: ENPO 116078

To appear in: Environmental Pollution

Received Date: 27 July 2020

Revised Date: 9 November 2020

Accepted Date: 10 November 2020

Please cite this article as: Arndt, J., Healy, R.M., Setyan, A., Flament, P., Deboudt, K., Riffault, V., Alleman, L.Y., Mbengue, S., Wenger, J.C., Characterization and source apportionment of single particles from metalworking activities, *Environmental Pollution*, https://doi.org/10.1016/j.envpol.2020.116078.

This is a PDF file of an article that has undergone enhancements after acceptance, such as the addition of a cover page and metadata, and formatting for readability, but it is not yet the definitive version of record. This version will undergo additional copyediting, typesetting and review before it is published in its final form, but we are providing this version to give early visibility of the article. Please note that, during the production process, errors may be discovered which could affect the content, and all legal disclaimers that apply to the journal pertain.

© 2020 Elsevier Ltd. All rights reserved.

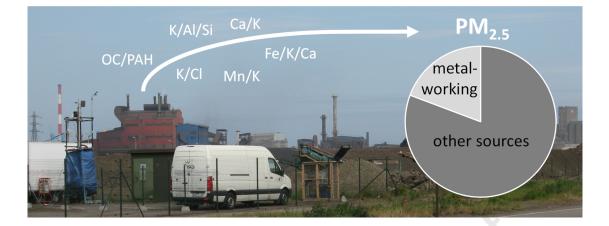


CRediT statement

Jovanna Arndt: Investigation, Methodology, Formal Analysis, Visualization, Data curation, Writing- original draft preparation. Robert M. Healy: Investigation, Methodology, Formal Analysis, Visualization, Writing- review and editing. Ari Setyan: Investigation, Methodology, Writing- review and editing. Pascal Flament: Conceptualization, Writing- review and editing, Supervision, Project Administration, Funding Acquisition. Karine Deboudt: Investigation, Conceptualization, Writing- review and editing. Véronique Riffault: Investigation, Formal Analysis, Conceptualization, Writing- review and editing, Supervision, Project Administration, Funding Acquisition. Laurent Y. Alleman: Investigation, Writing- review and editing. Saliou Mbengue: Investigation, Writing- review and editing. John C. Wenger: Conceptualization, Writing- review and editing, Supervision, Funding Acquisition

Jonugal

Journal Pre-proof



Journal Pre-provi

1	Characterization and source apportionment of single particles from
2	metalworking activities
3	
4 5	Jovanna Arndt ¹ , Robert M. Healy ^{2*} , Ari Setyan ^{3,a,b} , Pascal Flament ³ , Karine Deboudt ³ , Véronique Riffault ⁴ , Laurent Y. Alleman ⁴ , Saliou Mbengue ^{4,c} , John C. Wenger ¹
6	
7 8	¹ Department of Chemistry and Environmental Research Institute, University College Cork, Cork, Ireland
9 10	² Environmental Monitoring and Reporting Branch, Ontario Ministry of the Environment, Conservation and Parks, Toronto, Ontario, Canada
11 12	³ Laboratoire de Physico-Chimie de l'Atmosphère, Université du Littoral Côte d'Opale, EA 4493-CNRS, 59140 Dunkerque, France
13 14	⁴ IMT Lille Douai, Univ. Lille, SAGE - Sciences de l'Atmosphère et Génie de l'Environnement, F-59000 Lille, France
15	
16 17	^a now at: Empa, Swiss Federal Laboratories for Materials Science and Technology, Laboratory for Advanced Analytical Technologies, 8600 Dübendorf, Switzerland
18	^b now at: ETH Zürich, Institute of Environmental Engineering, 8093 Zürich, Switzerland
19 20	^c now at: CzechGlobe - Global Change Research Institute, Czech Academy of Sciences, 60300, Brno, Czech Republic
21	
22 23	
24	
25	
26	
27	
28	
29	
30	
31	
32	*Corresponding author contact details:
33	robert.healy@ontario.ca
34	Tel: +1 416 235 5764

35 Abstract

Industrial metalworking facilities emit a variety of air toxics including volatile organic 36 37 compounds, polycyclic aromatic hydrocarbons (PAHs) and heavy metals. In order to investigate 38 these emissions, a 1-month multi-instrument field campaign was undertaken at an industrial site 39 in Grande-Synthe, Dunkirk (France), in May and June 2012. One of the main objectives of the 40 study was to provide new information on the chemical composition of particulate matter with 41 aerodynamic diameters smaller than 2.5 µm (PM_{2.5}) in the vicinity of metalworking facilities. An 42 aerosol time-of-flight mass spectrometer (ATOFMS) was deployed to provide size-resolved 43 chemical mixing state measurements of ambient single particles at high temporal resolution. This 44 mixing state information was then used to apportion PM_{2.5} to local metalworking facilities 45 influencing the receptor site. Periods when the site was influenced by metalworking sources were 46 characterised by a pronounced increase in particles containing toxic metals (manganese, iron, 47 lead) and polycyclic aromatic hydrocarbons (PAHs) with a variety of chemical mixing states. 48 The association of specific particle classes with a nearby ferromanganese alloy manufacturing 49 plant was confirmed through comparison with previous analysis of raw materials (ores) and 50 chimney filter particle samples collected at the facility. Particles associated with emissions from 51 a nearby steelworks were also identified. The contribution of local metalworking activities to PM_{2.5} at the receptor site for the period when the ATOFMS was deployed ranged from 1-65% 52 53 with an average contribution of 17%, while the remaining mass was attributed to other local and 54 regional sources. These findings demonstrate the impact of metalworking facilities on air quality 55 downwind and provide useful single particle signatures for future source apportionment studies 56 in communities impacted by metalworking emissions.

57

58 Keywords:

59 Particulate matter; source apportionment; mass spectrometry; industrial emissions;60 metalworking; air quality

61

62

64 **1** Introduction

Negative health outcomes, lower crop yields, building damage and other impacts associated with 65 industrial air pollution and greenhouse gas emissions were estimated to cost Europe over €300 66 billion between 2008 and 2012 (European Environment Agency, 2014). Almost a third of 67 emissions of particulate matter with aerodynamic diameters smaller than 10 μ m (PM₁₀) in France 68 (CITEPA, 2014) are attributed to industrial sources. The city of Dunkirk lies in the Hauts de 69 70 France region of Northern France and is home to over 200 industrial facilities from many sectors 71 including refining and cement production. Dunkirk also contains one of Europe's largest 72 steelworks, which emits approximately 3,000 t of PM per year (Flament et al., 2008). Numerous 73 local industrial facilities generate plumes that impact air quality in the surrounding areas depending on local meteorological conditions, and local PM₁₀ concentrations regularly exceed 74 the European threshold value (24-hour average of 50 μ g m⁻³) (Setyan et al., 2019). 75

76 The physico-chemical nature of industrial PM varies considerably, particularly in terms of 77 composition, depending on the type of industrial processes involved (Sanderson et al., 2014; 78 Taiwo et al., 2014; Riffault et al., 2015). Ambient concentrations of particulate phase metals tend 79 to be greater at locations directly influenced by industrial activities than at rural or urban 80 locations (Osornio-Vargas Alvaro et al., 2003; Schaumann et al., 2004; Lim et al., 2010; 81 Mohiuddin et al., 2014). Heavy metals and polycyclic aromatic hydrocarbons (PAHs) are 82 important contributors to particle toxicity (Harrison and Yin, 2000). The generation of reactive 83 oxygen species (ROS) and the development of asthma and cardiopulmonary disease have been linked to exposure to metals (Schaumann et al., 2004; Majestic et al., 2007). PM_{2.5} collected 84 85 from the same industrial area of Dunkirk investigated in this work has been recently 86 demonstrated to damage DNA through an in vitro assessment of immortalized lung cells (Platel 87 et al., 2020). Thus, the impact of industrial emissions on downwind air quality needs to be 88 assessed in order to better understand human exposure to the associated air toxics.

Particulate PAH and metal content studies have been performed in the Dunkirk area previosuly due to the importance of metalworking sources and their proximity to large residential areas (Ledoux et al., 2006; Ledoux et al., 2009; Flament et al., 2008; Alleman et al., 2010; Marris et al., 2012; Marris et al., 2013; Hleis et al., 2013; Mbengue et al., 2014; Cazier et al., 2016; Crenn et al., 2018). In terms of source apportionment, the tracers used have included elemental ratios,

94 for examples Mn/Fe as a signature for a ferromanganese alloy metalworking facility, V/Ni for 95 petrochemical facilities and isotopes of Pb and Fe as a signature for a local steelworks (Veron et al., 1999; Ledoux et al., 2006; Flament et al., 2008; Ledoux et al., 2009; Alleman et al., 2010; 96 97 Marris et al., 2012). Emissions from the steelworks are also the dominant source of air emissions 98 of Fe in Dunkirk, and the facility is estimated to emit 620 t of Fe annually (Flament et al., 2008). 99 Anthropogenic particulate Fe emissions are of additional concern because of their higher 100 solubility relative to Fe present in naturally occurring dust. Thus anthropogenic particulate Fe is 101 more bioavailable than natural Fe dust, and the former can modulate primary productivity in 102 high-nutrient, low chlorophyll (HNLC) ocean regions (Ito and Shi, 2016). Anthropogenic 103 sources are responsible for approximately 7% of the 8.4 Mt of Fe deposited to oceans annually, 104 and therefore have significant impacts upon carbon dioxide fixation globally (Wang et al., 2015).

105 The density and diversity of sources and emission profiles in Dunkirk complicates source 106 apportionment efforts based on off-line analysis significantly (Alleman et al., 2010). One 107 technique that is well suited to providing information on the size-resolved chemical composition 108 and mixing state of particles emitted by industrial activities is single particle mass spectrometry. 109 A review of industrial studies utilising this technique can be found in Riffault et al. (2015). The 110 capability to provide mixing state information for individual particles is key to the role single 111 particle mass spectrometry plays in source apportionment. Ambient particles containing specific internal mixtures of metals and other primary organic and inorganic species have been 112 113 successfully assigned to their respective sources using this technique. For example, internally 114 mixed Pb/Zn/Cl particles have been assigned to industrial waste incineration (Moffet et al., 115 2008b), Ga- and Se-containing particles particles have been associated with coal-fired power 116 generation (Pekney et al., 2006; Snyder et al., 2009) and internally mixed V/Ni/sulfate particles 117 have been associated with ship exhaust (Ault et al., 2009; Healy et al., 2009). Fe, Zn and Pb-118 containing particles have also been previously assigned to steelwork facility operations 119 (Dall'Osto et al., 2008).

120 In this context, the NANO-INDUS field campaign was performed in the multi-industry 121 influenced zone of Grande-Synthe in Dunkirk, France, close to a ferromanganese alloy facility 122 and a steelworks (Setyan et al., 2019). An aerosol time-of-flight mass spectrometer (ATOFMS) 123 was deployed to provide size-resolved chemical composition and mixing state data for industrial 124 PM_{2.5} with high temporal resolution. The ATOFMS data were used in combination with support instrumentation measurements to apportion $PM_{2.5}$ to local and regional sources and to assess the impact of local metalworking facilities on air quality at the receptor site. Comparison of the ambient ATOFMS data with previous analysis of raw materials (ores) and particles collected on industrial filters from the ferromanganese alloy facility's chimneys (Arndt et al., 2016), enabled more effective source assignments for the particle classes observed during the field campaign.

130 **2** Experimental

131 **2.1 Sampling site and Instrumentation**

132 All measurements were made in the industrial area of Grande-Synthe, Dunkirk (51.028809 N, 133 2.269448 E, 10 m above sea level), approximately 800 m southwest of a ferromanganese alloy 134 manufacturing facility and 1 km southwest of a major steelworks (Figure S1). The adjacency of these two sources precludes separation of their air pollutant contributions based on wind 135 136 direction alone (Setyan et al., 2019). Other nearby sources include a petrochemical storage 137 facility <500 m to the west of the site and urban centres located to the east of the site (Fort-Mardyck and Dunkirk town centre, ~ 2 km and ~ 7 km from the site, respectively). The field 138 139 campaign was undertaken from 15 May 2012 to 12 June 2012. An overview of the campaign, 140 local meteorology, the instrumentation deployed and broad PM composition is described in 141 detail elsewhere (Setyan et al., 2019). Date and time are reported in Coordinated Universal Time 142 (UTC). PM_{2.5} mass concentrations were determined every 2 hours with a MP101M Beta Gauge monitor. 24 to 48-hour filter samples were also collected on 25mm polycarbonate membrane 143 filters (WhatmanTM) using 13- and 3-stage cascade impactors, and weighed with a micro-144 145 balance (UMT2, Mettler Toledo, Switzerland) (Mbengue et al., 2014, 2017).

146 The ATOFMS (TSI model 3800) was operated continuously from 18th May – 8th June 2012. A 147 detailed description of the ATOFMS can be found elsewhere (Gard et al., 1997). Briefly, it 148 consists of (i) an aerodynamic focusing lens (TSI AFL100) (Su et al., 2004) used to optimize 149 particle transmission in the aerodynamic diameter (d_a) range 100-3000 nm, (ii) a particle sizing 150 region, and (iii) a bipolar reflectron time-of-flight mass spectrometer. Single particles are desorbed/ionised using a pulsed Nd:YAG laser ($\lambda = 266$ nm, ~1 mJ pulse⁻¹) and positive and 151 152 negative ion mass spectra of individual aerosol particles are simultaneously collected for successfully ionised particles. ATOFMS particle counts are scaled to account for sizing and other 153 154 instrument biases as discussed below.

156 2.2 ATOFMS Data Analysis

157 Mass spectral data for over 800,000 single particles was collected using the ATOFMS during the 158 deployment period and was clustered using the K-means algorithm (K=80), as described 159 elsewhere (Gross et al., 2010; Healy et al., 2010; Healy et al., 2013). Clusters with similar mass 160 sepctral profiles, size distributions and temporality were combined. The final merged clusters 161 were then identified as particle "classes"; 33 in total. Approximately 15% of the particles ionised 162 did not produce positive ion mass spectra. The absence of positive ions is likely a result of 163 desorption/ionization matrix effects and precludes the assignment of these particles to a specific 164 category due to the absence of useful marker ions.

The particle class nomenclature used here is regularly used in the literature (Dall'Osto and Harrison, 2006; Spencer et al., 2006; Ault et al., 2010; Pratt and Prather, 2012) and typically denotes the dominant species in the positive ion mass spectra. For example, a particle class with high intensities for sodium and elemental carbon is labelled Na-EC. In some cases this is followed by secondary species detected in the negative ion mass spectra (e.g. EC-NH₄-NO₃), referring to elemental carbon internally mixed with ammonium and nitrate.

171 The ATOFMS does not measure particle number or mass concentrations quantitatively, but instead provides particle counts classified by aerodynamic diameter. The size-dependent 172 173 transmission efficiency of the focusing lens, data acquisition "busy time", and limited detection 174 of particles <150 nm complicate accurate counting of particles over the ATOFMS size range 175 (100-3000 nm d_a). The desorption/ionization laser used by the ATOFMS also complicates 176 quantitative speciation efforts. Differences in laser output power and variations in power density 177 across the laser beam between pulses (Steele et al., 2005; Wenzel and Prather, 2004) alter the 178 mass of each particle that is effectively desorbed impacting mass spectral signal intensities 179 (Gross et al., 2000a; Reinard and Johnston, 2008).

180 Thus the measured ATOFMS counts were scaled using two quantitative particle counting 181 instruments operated concurrently; an optical particle counter (OPC, TSI model 3300) and a 182 scanning mobility particle sizer (SMPS, TSI DMA model 3080 and CPC model 3010). Scaling 183 the ATOFMS number concentration data requires conversion of d_a (aerodynamic diameter) into 184 the corresponding volume equivalent diameter (d_{ve}), using the following relationship:

$$d_a = \frac{\rho_p \, d_{ve}}{\rho_0 \, \chi} \tag{1}$$

186 where ρ_p is the particle density, assumed for the purposes of number-size distribution scaling to be 1.7 g cm⁻³ as per previous applications of the method (Morawska et al., 1999; Reinard et al., 187 2007), d_{ve} is the volume equivalent diameter (operationally equivalent to electrical mobility 188 189 diameter $d_{\rm m}$ measured by the SMPS and optical diameter $d_{\rm o}$ measured by the OPC), ρ_0 is standard density (1 g cm⁻³) and χ represents the dynamic shape factor (e.g. 1, representing 190 191 spherical shape). This is a simplified version of particle property relationships that are covered in 192 detail elsewhere (DeCarlo et al., 2004). Mass concentrations can then be calculated from the 193 scaled number concentrations as follows (Reinard et al., 2007):

$$m = \frac{\pi}{6} \rho_p d_{\nu e}^3 \tag{2}$$

195 The accuracy of the conversion of number concentrations to mass concentrations is dependent on 196 the representativeness of χ and ρ_p for each type of particle. In the absence of morphology data χ 197 is assumed to be 1. The use of a single density value, ρ_p , for conversion of ATOFMS scaled 198 particle number concentrations to mass concentrations has previously resulted in good agreement 199 with other quantitative measurements (Qin et al., 2006; Healy et al., 2013; Zhou et al., 2016). 200 However, this simplification is not entirely accurate because different particle types exhibit 201 different densities depending upon their chemical composition (Spencer and Prather, 2006; 202 Reinard et al., 2007). A range of more representative densities, estimated from the bulk densities 203 of the chemical components observed in the mass spectra (Bein et al., 2006; Reinard et al., 204 2007), was therefore used to convert the scaled number-size distributions to mass concentrations 205 for each particle class, as listed in Table S1. ATOFMS-derived mass concentrations for PM_{2.5} 206 were averaged to hourly and 24 to 48-hour time resolutions for comparison with PM_{2.5} measured 207 concurrently on-line using the beta gauge instrument and off-line through gravimetric filter 208 analysis, respectively. Similar ATOFMS-based source apportionment techniques have been 209 performed previously to separate local and regional contributions to ambient PM in Paris, France 210 and the apportionment results were found to agree well with those modelled using a regional 211 chemical transport model (Healy et al., 2013; Skyllakou et al., 2014).

212 **3 Results and Discussion**

213 3.1 ATOFMS Results Overview

214 ATOFMS-derived mass concentrations of PM_{2.5} were in reasonable temporal agreement with concurrently measured on-line beta gauge $PM_{2.5}$ mass concentrations at 2-hour resolution (R^2 = 215 216 0.62) and in good temporal agreement with gravimetric PM_{2.5} mass concentrations at 24 to 48hour resolution ($R^2 = 0.91$) as shown in Figure 1. This temporal agreement is in line with 217 previous studies involving similar scaling procedures for single particle mass spectrometers (R^2 218 219 = 0.64-0.91) (Qin et al., 2006; Jeong et al., 2011; Healy et al., 2013; Zhou et al., 2016) and 220 indicates that changes in ATOFMS-derived mass concentrations are representative of variations 221 in ambient PM_{2.5} mass concentrations at the site during the field study.

222 The 33 distinct ATOFMS particle classes identified through clustering were grouped into ten 223 general "categories" for simplicity based on the dominant elements in their respective mass 224 spectra. Briefly, the categories identified are: K-rich, EC-rich (elemental carbon), Na-rich, Fe-225 rich, Ca-rich, V-rich, Mn-rich, OC-rich (organic carbon), Pb-rich/Li-rich and Others. The 226 relative contributions of each category in terms of mass concentration is shown in Table S1. The 227 dominant categories are K-rich (24%), EC-rich (23%) Na-rich (10%) and Fe-rich (10%), 228 followed by OC-rich (4%), Ca-rich (4%), V-rich (4%), Mn-rich (3%) and Pb-rich/Li-rich (3%). 229 The "Others" category contains particle classes with minimal mass contributions (Sulfur and 230 Amines, <1%). Temporal trends for each category are shown in Figure 2. It is clear from these 231 temporal trends that the Na-rich, K-rich and EC categories exhibit prolonged, persistent mass 232 contributions, consistent with regional background sources. Briefly, the K-rich category is 233 dominated by a single particle class (K-NO₃) often associated with regional biomass combustion 234 (Silva et al., 1999), routinely observed in regional background air in ATOFMS datasets collected 235 across Europe (Dall'Osto et al., 2009; Healy et al., 2015; Arndt et al., 2017). The ATOFMS is highly sensitive to potassium (Gross et al., 2000a), and while the potassium ion is a dominant 236 237 feature of biomass burning particle mass spectra, it is typically present as a trace component, 238 with EC, OC and secondary inorganics dominating the composition in terms of mass (Healy et 239 al., 2013). Particles in the EC-rich category are associated with various combustion sources, 240 including vehicle exhaust and biomass burning (Spencer et al., 2006; Moffet et al., 2008a), and 241 are often observed to be internally mixed with OC and secondary inorganics (Cahill et al., 2012; 242 Healy et al., 2012). The Na-rich category is predominantly comprised of supermicron sea salt 243 internally mixed with nitrate, which is expected for a coastal urban site (Gard et al., 1998). These 244 three major particle categories are routinely observed in ATOFMS field studies. However, several of the less abundant particle classes were found to be associated with local metalworkingactivities.

247 As outlined by Setvan et al. (2019), two distinct meteorological sea-breeze periods when winds 248 were predominantly from the northeast were identified during the NANO-INDUS field campaign 249 when the sampling site was downwind of the nearby ferromanganese and steelworks facilities 250 (May 25-28 and June 02-03). During these events, particle number concentrations increased 251 considerably, with concurrent increases in non-refractory chloride, organic aerosol and metals including manganese and iron. As shown in Figure 2, concentrations of several metal-rich 252 253 particle categories detected by the ATOFMS were enhanced during these periods (shaded in 254 grey). Particle classes associated with the ferromanganese alloy facility were identified through 255 comparison with previous scanning electron microscopy/electron dispersive X-ray spectrometry 256 (SEM-EDX) and ATOFMS analysis of raw materials (ores) and cooling, firing and smelting 257 chimney filter samples previously collected at the facility (Arndt et al., 2016). Particle classes 258 were assigned to the steelworks based on previous off-line elemental analysis of particles 259 collected downwind of this facility (Mbengue et al., 2017) and previous ATOFMS measurements 260 made in the vicinity of a large steelworks in the UK (Dall'Osto et al., 2008; Dall'Osto et al., 261 2012).

262 **3.2 Metalworking Particle Source Identification**

Temporal trends for individual particle classes exhibiting elevated concentrations during the prolonged periods when the site was downwind of the ferromanganese facility and the steelworks (Setyan et al., 2019) are shown in Figure 2. These include metal-rich particles with a variety of chemical mixing states and particles containing OC and polycyclic aromatic hydrocarbons (PAHs).

268 **Mn-rich particles:**

Three distinct Mn-containing particle classes were identified. Mn-K particles were characterized by the presence of Mn⁺ (m/z 55) and K⁺ (m/z 39) while Mn-Al-K particles exhibited a strong additional signal for aluminium (Al⁺, m/z 27) and Mn-K-Fe particles exhibited a strong additional signal for iron (Fe⁺, m/z 56) Average mass spectra for the three Mn-containing classes are shown in Figure 3, and the positive ion mass spectra are consistent with ATOFMS positive

ion mass spectra for particles collected at the ferromanganese facility (Arndt et al., 2016) (Figure S2). Mn-K particles are consistent with samples of the ores used at the facility as well as filter samples from the cooling chimney. Mn-Al-K particles also resemble both ore samples and the filter samples from the chimneys. Finally, Mn-K-Fe particle mass spectra are consistent with mass spectra for ore samples exclusively. Ambient Mn-K, Mn-Al-K and Mn-K-Fe are all enriched in nitrate $(NO_2^{-}/NO_3^{-}, m/z - 46/-62)$ and chloride (Cl⁻, m/z - 35) relative to the facility

samples (Arndt et al., 2016), likely due to secondary accumulation of inorganic ions either through mixing with either inorganic gases from the metalworking facilities themselves or with ambient air after emission. All three Mn-rich particle classes are therefore assigned to the ferromanganese facility, which has been previously identified as the major local source of Mn in a previous apportionment study based on off-line filter analysis (Alleman et al., 2010).

285 **Fe-rich particles:**

274

275

276

277

278

279

286 Mass spectra for particles containing internally mixed iron, potassium and calcium (Fe-K-Ca) feature a dominant signal for Fe⁺ (m/z 56) followed by K⁺ (m/z 39), Ca⁺ (m/z 40), Na⁺ (m/z 23) 287 288 and Al^+ (*m/z* 27) (Figure 4). Negative ion mass spectra contain peaks corresponding to chloride 289 (Cl⁻, m/z -35) and nitrate (NO₂/NO₃⁻, m/z -46/-62). Fe-K-Na particles are quite similar to Fe-K-290 Ca particles, differing only in the intensities of sodium and potassium relative to iron. The mass 291 spectral features of both particle classes are similar to internally mixed Fe/K/Ca particles 292 collected from the chimneys of the ferromanganese facility (Arndt et al., 2016) (Figure S3), 293 although the ambient particles shown in Figure 4 exhibit higher signals for nitrate (NO_2/NO_3) , 294 m/z -46/-62), again indicating uptake of nitrate after emission. While similarities exist between ambient and ferromanganese facility sample mass spectra for Fe-containing particles, the nearby 295 296 steelworks remains the largest source of particulate iron in Dunkirk. A previous analysis of the 297 steelworks particulate emissions demonstrated that most particles emitted were comprised of 298 either Fe₂O₃, CaCO₃, KCl or were graphite flakes (Flament et al., 2008). Iron-rich particles 299 similar to the ATOFMS Fe-K-Ca and Fe-K-Na classes were also detected by ATOFMS near a steelworks in Port Talbot (UK) (Dall'Osto et al., 2008), where they accounted for 3% of the 300 301 particles detected and were attributed to the hot and cold mills. In the absence of any unique ions 302 to differentiate between iron-containing particles from the steelworks and those emitted by the 303 ferromanganese facility, and given that Fe/K/Ca particles only contributed a small fraction of the 304 particles identified in the ferromanganese facility samples (Arndt et al., 2016), it is likely that the

305 majority of iron-containing particles detected during the field study originated from the 306 steelworks. Setyan et al (2019) found that Mn/Fe elemental ratios in filter samples collected 307 during the periods when the receptor site was downwind of the metalworking facilities were 308 between the ratios expected for emissions from the ferromanganese facility and the steelworks, 309 suggesting that emissions from both facilities were impacting the site. Contributions of Fe from 310 both facilities were also observed in the previous source apportionment study (Alleman et al., 311 2010).

312 K-rich particles:

As shown in Figure 5, K-Cl particles are characterized by peaks for K^+ (m/z 39), Na⁺ (m/z 23), 313 314 Cl⁻ (m/z -35), and nitrate (NO₂⁻/NO₃⁻, m/z -46/-62). The local steelworks emits potassium chloride during the sintering process (Setyan et al., 2019), and potassium chloride emissions are 315 estimated to represent ~40% of total sintering emissions from the facility (Flament et al., 2008; 316 317 Hleis et al., 2013). K-Cl particles were not observed in the chimney filter or ore samples from the 318 ferromanganese facility (Arndt et al., 2016). K-Cl particles have however, been detected 319 downwind of the Port Talbot steelworks (Dall'Osto et al., 2008) and are thus assigned to the 320 steelworks here. K-Al-Si particles are characterized by signals for K⁺ (m/z 39), Na⁺ (m/z 23), Fe⁺ (m/z 56), AlO⁻ (m/z -43), AlO(OH)⁻/SiO₂⁻/CO₃⁻ (m/z -60), SiO₃⁻ (m/z -76), AlSiO₃⁻ (m/z -103), 321 nitrate (NO₂/NO₃, m/z -46/-62), phosphate (PO₃, m/z -79), and chloride (Cl⁻, m/z -35/-37) 322 323 (Figure 5). No aluminium signal was observed in K-Al-Si positive mass spectra, likely due to 324 matrix-related ion suppression (Reinard and Johnston, 2008). K-Cl and K-Al-Si particles were 325 not observed in the ferromanganese facility samples and are therefore assigned to the steelworks. 326 However, K-Al particles were positively identified in the ferromanganese facility firing chimney 327 samples (Figure S4). Ambient K-Al particles produced stronger signals for nitrate (NO₂⁻/NO₃⁻, 328 m/z -46/-62) and sulfate (HSO₄, m/z -97) but both the ambient and the firing chimney K-Al 329 particles exhibited similar signals for F (m/z -19). Therefore fluoride represents a useful 330 discriminatory marker for identifying potassium-containing particles from the ferromanganese 331 facility.

332 Ca-rich particles:

333 Ca particles are characterized by a strong signal for Ca^+ (m/z 40) and smaller signals for Na^+ (m/z23) and CaO⁺(m/z 56), while Ca-K particles contain stronger signals for Na⁺ (m/z 23) and K⁺ 334 (m/z 39) as shown in Figure 6. Based on comparison with the ferromanganese facility samples, 335 336 both Ca and Ca-K particles appear to originate from the firing chimney, although ambient Ca-K 337 particles exhibit higher signals for Na than the chimney samples (Figure S3). Negative ion mass 338 spectra for both ambient Ca and Ca-K particles also exhibited higher signals for nitrate (NO₂⁻ /NO₃, m/z -46/-62) and sulfate (HSO₄, m/z -97) than their respective chimney sample particles 339 340 again likely due to secondary accumulation after emission. A signal for fluoride is present in the 341 ambient Ca negative ion mass spectra (F, m/z -19), consistent with the firing chimney samples, 342 however this ion is absent in the ambient Ca-K particle spectra, indicating that ambient Ca-K 343 particles may be associated with the steelworks instead. Flament et al. (2008) noted that calcium 344 salts, including calcite and lime, are used in the sintering process at the steelworks, however the 345 Ca-containing particles produced in that case are aggregates of Fe₂O₃, CaCO₃ and KCl. Cacontaining particles constituted only 8% of the particles analyzed from the steelworks sintering 346 347 process by Flament et al. (2008), while Ca-rich particles accounted for approximately 80% of 348 the particles in the firing chimney filter sample (Arndt et al., 2016). Ca-containing particles have 349 also been assigned to the blast furnace unit of the Port Talbot steelworks (Taiwo et al., 2014), but 350 those particles were also internally mixed with OC, and no Ca particles were reported in the 351 previous Port Talbot steelworks studies by Dall'Osto et al. (2008,2012). Thus, while there 352 remains a possibility that some of the Ca-rich particles could have originated from the 353 steelworks, the ferromanganese facility is likely the dominant source.

354 **OC-rich particles:**

355 Three OC-containing particle classes were identified, of which the OC class was the dominant contributor in terms of mass. Average mass spectra are shown in Figure 7. All three classes are 356 357 characterized by the presence of hydrocarbon fragments in the positive mass spectra $(C_2H^{3+}/C_3H^{+}/C_2H_3O^{+}/C_4H_3^{+}/C_5H_3+/C_6H_2^{+}/C_7H_3^{+}, m/z 27/37/43/51/63/74/87)$ together with K⁺ 358 (m/z 39) and Na⁺ (m/z 23). Carbon fragment ions $(C^{-}/C_{2}^{-}/C_{3}^{-}...C_{n}^{-}, m/z - 12/-24/-36....-12_{n})$, CN⁻ 359 (m/z - 26) and sulfate (HSO₄, m/z - 97) are evident in the negative mass spectra, while nitrate 360 $(NO_2/NO_3, m/z - 46/-62)$ is dominant in the OC and PAH classes. The presence of internally 361 mixed sulfate is consistent with emissions from the coke plant at the steelworks (Zhang et al., 362 2021). Mass spectra similar to the three OC-containing classes reported here were also observed 363

Journal Pre-proof

364 downwind of the Port Talbot steelworks (Dall'Osto et al., 2012), with m/z 202 assigned to 365 pyrene/fluoranthene as per previous ATOFMS field studies (Gross et al., 2000b). In the case of 366 Dall'Osto et al. (2012) OC-PAH particles were attributed to the hot and cold mills, while OC and 367 PAH particles were related to the steel/coke-making sector. Thus, all three organic carbon-368 containing classes are attributed to the steelworks here.

369 **Pb-rich and Li-rich particles:**

370 Average ATOFMS mass spectra for Pb-rich particles are shown in Figure 8, characterized by internally mixed K⁺ (m/z 39), Pb⁺ (m/z 208), Cl⁻ (m/z -35) and nitrate (NO₂⁻/NO₃⁻, m/z -46/-62). 371 372 No equivalent particles were observed in the ferromanganese facility samples. Pb-containing 373 particles similar to the Pb-rich class were also observed in the Port Talbot study, and represented 374 <1% of the particles ionized. In that case Pb-containing particles were assigned to the hot and cold mills (Dall'Osto et al., 2008). The Port Talbot Pb-containing particles were internally mixed 375 376 with KCl, which is also the case for Dunkirk as shown in Figure 8. Thus Pb-rich particles are 377 attributed to the steelworks here.

Li-Zn particles contain Li⁺ (m/z 7), Na⁺ (m/z 23), K⁺ (m/z 39), Zn⁺ (m/z 65/66/68), nitrate (NO₂⁻ 378 379 $(NO_3, m/z - 46/-62)$ and phosphate (PO₃, m/z - 79), as shown in Figure 8, and were not observed 380 in the ferromanganese facility samples. Particles detected by ATOFMS containing Li have been 381 assigned to coal combustion sources in previous studies (Guazzotti et al., 2003; Furutani et al., 382 2011). Zn-containing particles were also associated with the Port Talbot steelworks, but those 383 particles did not contain internally mixed Li (Dall'Osto et al., 2008). Li-Zn particles have a 384 minimal mass contribution overall and it cannot be easily determined whether they originate 385 from the ferromanganese facility or the steelworks.

386 **3.3 Source Apportionment**

387 Summing the mass concentrations of the different particle classes associated with the 388 ferromanganese facility and the steelworks enabled an estimation of the $PM_{2.5}$ associated with 389 metalworking activities at the receptor site at hourly resolution. Elevated metalworking $PM_{2.5}$ 390 concentrations are strongly dependent on northeasterly wind directions, consistent with the 391 locations of the two metalworking facilities (including ore and coal stockpiles), as shown in

Journal Pre-proof

392 Figure 9. Elevated non-metalworking (background) PM_{2.5} mass concentrations are observed 393 under northerly, easterly and southerly wind directions, consistent with more diffuse regional 394 background sources. The contribution of metalworking activities to PM_{2.5} at the receptor site 395 ranged from 1-65% over the entire measurement period, with an average contribution of 17%. 396 The average contribution for those periods when wind was predominantly from the northeast 397 (shaded grey periods in Figure 2) is higher, at 28%. The overall average contribution of 17% is 398 somewhat lower than the 28% contribution these two facilities were estimated to contribute to 399 PM₁₀ at a site approximately 3 km to the southeast through PMF analysis of filters collected in 400 2003-2005 (Alleman et al., 2010). Although the local metalworking facilities are not the 401 dominant contributor to PM_{2.5} mass at the receptor site, their dominant contributions to toxic 402 metal and PAH-containing particle concentrations is of concern from an exposure perspective 403 (Schroeder et al., 1987; Durant et al., 1996; Majestic et al., 2007; Zhang et al., 2008; Hu et al., 404 2012). The metalworking facilities were also the dominant contributor to ultrafine particles at the site (Setyan et al., 2019), a size fraction receiving increased attention with respect to its potential 405 406 toxicological impacts (Ohlwein et al., 2019; Saleh et al., 2019; Sotty et al., 2019).

407 4 Conclusions

408 The unique particle mixing states associated with local metalworking facilities identified at the Dunkirk receptor site will be useful for future researchers aiming to apportion particulate matter 409 410 to metalworking sources in other locations globally. The facilities investigated here use industrial 411 processes that are common in the pyrometallurgic industry (sintering, smelting/reduction in an 412 electric/blast furnace, refining, rolling and crushing of finished product) and therefore can be 413 considered representative of that sector. The number of distinct chemical mixing states identified 414 highlights the complexity and diversity in primary particle composition associated with 415 emissions from metalworking. Particles containing Mn and Ca were associated predominantly 416 with the ferromanganese facility, while particles containing Fe, K, Pb and PAHs were associated 417 predominantly with the steelworks. Internally mixed fluoride was also found to be a useful 418 discriminating marker for identifying ferromanganese firing chimney emissions specifically. The 419 two metalworking facilities combined are estimated to contribute 17% on average to $PM_{2.5}$ mass 420 concentrations at the receptor site during the measurement period, but are the dominant 421 contributors of particles containing transition metals and PAHs; species associated with negative 422 health outcomes. The single particle source apportionment approach used here is also expected to 423 be useful in other regions where the relative contributions of industrial emissions, including 424 metalworking emissions, to ambient $PM_{2.5}$ concentrations need to be assessed. Knowledge of 425 these contributions is particularly valuable for designing effective local air quality strategies.

426

427 **CRediT statement**

Jovanna Arndt: Investigation, Methodology, Formal Analysis, Visualization, Data curation, 428 429 Writing- original draft preparation. Robert M. Healy: Investigation, Methodology, Formal 430 Analysis, Visualization, Writing- review and editing. Ari Setyan: Investigation, Methodology, 431 Writing- review and editing. Pascal Flament: Conceptualization, Writing- review and editing, Supervision, Project Administration, Funding Acquisition. Karine Deboudt: Investigation, 432 433 Conceptualization, Writing- review and editing. Véronique Riffault: Investigation, Formal 434 Analysis, Conceptualization, Writing- review and editing, Supervision, Project Administration, 435 Funding Acquisition. Laurent Y. Alleman: Investigation, Writing- review and editing. Saliou Mbengue: Investigation, Writing- review and editing. John C. Wenger: Conceptualization, 436 Writing- review and editing, Supervision, Project Administration, Funding Acquisition 437

438

439 Acknowledgements

440 Funding for the field measurements was provided by the French Agency of Environment and 441 Energy Management (ADEME Grant #1181C0089). LPCA and IMT Lille Douai acknowledge 442 financial support from the CaPPA (Chemical and Physical Properties of the Atmosphere) project 443 funded by the French National Research Agency (ANR) through the PIA (Programme 444 d'Investissement d'Avenir) under contract ANR-11-LABX-0005-01, and two CPER projects 445 funded by the French Ministry of Higher Education and Research, the CNRS, the Regional Council "Hauts-de-France" and the European Regional Development Fund (ERDF): Climibio, 446 447 and IRENI (additionally financed by the Communauté Urbaine de Dunkerque). We thank Vale 448 Manganese France (VMF) for their collaboration in this study and Marc Fourmentin for

- 449 providing ultrasonic anemometer data. J.A. acknowledges support from the Irish Research
- 450 Council.
- 451
- 452 **References**

Alleman, L.Y., Lamaison, L., Perdrix, E., Robache, A., Galloo, J.-C., 2010. PM10 metal
concentrations and source identification using positive matrix factorization and wind sectoring in
a French industrial zone. Atmospheric Research 96, 612-625.

- Arndt, J., Deboudt, K., Anderson, A., Blondel, A., Eliet, S., Flament, P., Fourmentin, M., Healy,
 R.M., Savary, V., Setyan, A., Wenger, J.C., 2016. Scanning electron microscopy-energy
 dispersive X-ray spectrometry (SEM-EDX) and aerosol time-of-flight mass spectrometry
 (ATOFMS) single particle analysis of metallurgy plant emissions. Environmental Pollution 210,
 9-17.
- 461 Arndt, J., Sciare, J., Mallet, M., Roberts, G.C., Marchand, N., Sartelet, K., Sellegri, K., Dulac, F.,
 462 Healy, R.M., Wenger, J.C., 2017. Sources and mixing state of summertime background aerosol
- 462 in the north-western Mediterranean basin. Atmos. Chem. Phys. 17, 6975-7001.
- Ault, A.P., Gaston, C.J., Wang, Y., Dominguez, G., Thiemens, M.H., Prather, K.A., 2010.
 Characterization of the Single Particle Mixing State of Individual Ship Plume Events Measured
 at the Port of Los Angeles. Environmental Science & Technology 44, 1954-1961.
- 467 Ault, A.P., Moore, M.J., Furutani, H., Prather, K.A., 2009. Impact of Emissions from the Los
 468 Angeles Port Region on San Diego Air Quality during Regional Transport Events.
 469 Environmental Science and Technology 43, 3500-3506.
- Bein, K.J., Zhao, Y., Pekney, N.J., Davidson, C.I., Johnston, M.V., Wexler, A.S., 2006.
 Identification of sources of atmospheric PM at the Pittsburgh Supersite--Part II: Quantitative
 comparisons of single particle, particle number, and particle mass measurements. Atmospheric
 Environment 40, 424-444.
- Cahill, J.F., Suski, K., Seinfeld, J.H., Zaveri, R.A., Prather, K.A., 2012. The mixing state of
 carbonaceous aerosol particles in northern and southern California measured during CARES and
 CalNex 2010. Atmos. Chem. Phys. 12, 10989-11002.
- Cazier, F., Genevray, P., Dewaele, D., Nouali, H., Verdin, A., Ledoux, F., Hachimi, A., Courcot,
 L., Billet, S., Bouhsina, S., Shirali, P., Garçon, G., Courcot, D., 2016. Characterisation and
 seasonal variations of particles in the atmosphere of rural, urban and industrial areas: Organic
 compounds. Journal of Environmental Sciences 44, 45-56.
- 481 CITEPA, 2014. Inventaire des émissions de polluants atmosphériques et de gaz à effet
- 482 de serre en France Format SECTEN.
- 483 Crenn, V., Chakraborty, A., Fronval, I., Petitprez, D., Riffault, V., 2018. Fine particles sampled
- 484 at an urban background site and an industrialized coastal site in Northern France—Part 2:
- 485 Comparison of offline and online analyses for carbonaceous aerosols. Aerosol Science and
- 486 Technology 52, 287-299.

- 487 Dall'Osto, M., Booth, M.J., Smith, W., Fisher, R., Harrison, R.M., 2008. A Study of the Size
 488 Distributions and the Chemical Characterization of Airborne Particles in the Vicinity of a Large
 489 Integrated Steelworks. Aerosol Science and Technology 42, 981-991.
- 490 Dall'Osto, M., Drewnick, F., Fisher, R., Harrison, R.M., 2012. Real-Time Measurements of
- 491 Nonmetallic Fine Particulate Matter Adjacent to a Major Integrated Steelworks. Aerosol Science
- 492 and Technology 46, 639-653.
- 493 Dall'Osto, M., Harrison, R.M., 2006. Chemical characterisation of single airborne particles in
 494 Athens (Greece) by ATOFMS. Atmospheric Environment 40, 7614-7631.
- 495 Dall'Osto, M., Harrison, R.M., Coe, H., Williams, P.I., Allan, J.D., 2009. Real time chemical
 496 characterization of local and regional nitrate aerosols. Atmos. Chem. Phys. 9, 3709-3720.
- 497 DeCarlo, P.F., Slowik, J.G., Worsnop, D.R., Davidovits, P., Jimenez, J.L., 2004. Particle
 498 morphology and density characterization by combined mobility and aerodynamic diameter
 499 measurements. Part 1: Theory. Aerosol Science & Technology 38, 1185-1205.
- 500 Durant, J.L., Busby, W.F., Lafleur, A.L., Penman, B.W., Crespi, C.L., 1996. Human cell 501 mutagenicity of oxygenated, nitrated and unsubstituted polycyclic aromatic hydrocarbons 502 associated with urban aerosols. Mutation Research/Genetic Toxicology 371, 123-157.
- 503 European Environment Agency, 2014. Costs of air pollution from European industrial
- 504 facilities 2008–2012 an updated assessment.
- 505 Flament, P., Mattielli, N., Aimoz, L., Choël, M., Deboudt, K., Jong, J.d., Rimetz-Planchon, J.,
- 506 Weis, D., 2008. Iron isotopic fractionation in industrial emissions and urban aerosols. 507 Chemosphere 73, 1793-1798.
- 508 Furutani, H., Jung, J., Miura, K., Takami, A., Kato, S., Kajii, Y., Uematsu, M., 2011. Single-509 particle chemical characterization and source apportionment of iron-containing atmospheric 510 aerosols in Asian outflow. Journal of Geophysical Research: Atmospheres 116.
- 511 Gard, E., Mayer, J.E., Morrical, B.D., Dienes, T., Fergenson, D.P., Prather, K.A., 1997. Real-512 time analysis of individual atmospheric aerosol particles: Design and performance of a portable 513 ATOFMS. Analytical Chemistry 69, 4083-4091.
- 514 Gard, E.E., Kleeman, M.J., Gross, D.S., Hughes, L.S., Allen, J.O., Morrical, B.D., Fergenson,
- 515 D.P., Dienes, T., Galli, M.E., Johnson, R.J., Cass, G.R., Prather, K.A., 1998. Direct observation 516 of heterogeneous chemistry in the atmosphere. Science 279, 1184-1187.
- Gross, D.S., Atlas, R., Rzeszotarski, J., Turetsky, E., Christensen, J., Benzaid, S., Olsen, J.,
 Smith, T., Steinberg, L., Sulman, J., Ritz, A., Anderson, B., Nelson, C., Musicant, D.R., Chen,
 L., Snyder, D.C., Schauer, J.J., 2010. Environmental chemistry through intelligent atmospheric
 data analysis. Environmental Modelling & Software 25, 760-769.
- Gross, D.S., Galli, M.E., Silva, P.J., Prather, K.A., 2000a. Relative Sensitivity Factors for Alkali
 Metal and Ammonium Cations in Single-Particle Aerosol Time-of-Flight Mass Spectra.
 Analytical Chemistry 72, 416-422.
- 524 Gross, D.S., Galli, M.E., Silva, P.J., Wood, S.H., Liu, D.-Y., Prather, K.A., 2000b. Single
- 525 Particle Characterization of Automobile and Diesel Truck Emissions in the Caldecott Tunnel.
- 526 Aerosol Science & Technology 32, 152-163.

- 527 Guazzotti, S.A., Suess, D.T., Coffee, K.R., Quinn, P.K., Bates, T.S., Wisthaler, A., Hansel, A.,
- Ball, W.P., Dickerson, R.R., Neusüß, C., Crutzen, P.J., Prather, K.A., 2003. Characterization of
 carbonaceous aerosols outflow from India and Arabia: Biomass/biofuel burning and fossil fuel
 combustion. J. Geophys. Res. 108.
- Harrison, R.M., Yin, J., 2000. Particulate matter in the atmosphere: which particle properties are
 important for its effects on health? Science of The Total Environment 249, 85-101.
- 533 Healy, R.M., Evans, G.J., Murphy, M., Sierau, B., Arndt, J., McGillicuddy, E., O'Connor, I.P.,
- 534 Sodeau, J.R., Wenger, J.C., 2015. Single-particle speciation of alkylamines in ambient aerosol at
- 535 five European sites. Analytical and Bioanalytical Chemistry 407, 5899-5909.
- 536 Healy, R.M., Hellebust, S., Kourtchev, I., Allanic, A., O'Connor, I.P., Bell, J.M., Healy, D.A.,
- Sodeau, J.R., Wenger, J.C., 2010. Source apportionment of PM2.5 in Cork Harbour, Ireland
 using a combination of single particle mass spectrometry and quantitative semi-continuous
 measurements. Atmos. Chem. Phys. 10, 9593-9613.
- 540 Healy, R.M., O'Connor, I.P., Hellebust, S., Allanic, A., Sodeau, J.R., Wenger, J.C., 2009.
- 541 Characterisation of single particles from in-port ship emissions. Atmospheric Environment 43,
- 542 6408-6414.
- Healy, R.M., Sciare, J., Poulain, L., Crippa, M., Wiedensohler, A., Prévôt, A.S.H.,
 Baltensperger, U., Sarda-Estève, R., McGuire, M.L., Jeong, C.H., McGillicuddy, E., O'Connor,
 I.P., Sodeau, J.R., Evans, G.J., Wenger, J.C., 2013. Quantitative determination of carbonaceous
 particle mixing state in Paris using single-particle mass spectrometer and aerosol mass
 spectrometer measurements. Atmos. Chem. Phys. 13, 9479-9496.
- Healy, R.M., Sciare, J., Poulain, L., Kamili, K., Merkel, M., Müller, T., Wiedensohler, A.,
 Eckhardt, S., Stohl, A., Sarda-Estève, R., McGillicuddy, E., O'Connor, I.P., Sodeau, J.R.,
 Wenger, J.C., 2012. Sources and mixing state of size-resolved elemental carbon particles in a
 European megacity: Paris. Atmosperic Chemistry & Physics 12, 1681-1700.
- 552 Hleis, D., Fernandez-Olmo, I., Ledoux, F., Kfoury, A., Courcot, L., Desmonts, T., Courcot, D.,
- 553 2013. Chemical profile identification of fugitive and confined particle emissions from an 554 integrated iron and steelmaking plant. Journal of Hazardous Materials 250-251, 246-255.
- Hu, X., Zhang, Y., Ding, Z., Wang, T., Lian, H., Sun, Y., Wu, J., 2012. Bioaccessibility and
 health risk of arsenic and heavy metals (Cd, Co, Cr, Cu, Ni, Pb, Zn and Mn) in TSP and PM2.5
 in Nanjing, China. Atmospheric Environment 57, 146-152.
- 558 Ito, A., Shi, Z., 2016. Delivery of anthropogenic bioavailable iron from mineral dust and 559 combustion aerosols to the ocean. Atmos. Chem. Phys. 16, 85-99.
- 560 Jeong, C.H., McGuire, M.L., Godri, K.J., Slowik, J.G., Rehbein, P.J.G., Evans, G.J., 2011.
- Quantification of aerosol chemical composition using continuous single particle measurements.Atmos. Chem. Phys. 11, 7027-7044.
- Ledoux, F., Courcot, D., Courcot, L., Aboukais, A., Puskaric, E., 2009. Atmospheric aerosols behaviour at an industrial area in Northern France. Int. J. Environ. Pollut. 39, 286-305.
- 565 Ledoux, F., Laversin, H., Courcot, D., Courcot, L., Zhilinskaya, E.A., Puskaric, E., Aboukaïs,
- 566 A., 2006. Characterization of iron and manganese species in atmospheric aerosols from
- anthropogenic sources. Atmospheric Research 82, 622-632.

- Lim, J.-M., Lee, J.-H., Moon, J.-H., Chung, Y.-S., Kim, K.-H., 2010. Airborne PM10 and metals from multifarious sources in an industrial complex area. Atmospheric Research 96, 53-64.
- 570 Majestic, B.J., Schauer, J.J., Shafer, M.M., 2007. Development of a Manganese Speciation
- 571 Method for Atmospheric Aerosols in Biologically and Environmentally Relevant Fluids. Aerosol
- 572 Science and Technology 41, 925-933.
- 573 Marris, H., Deboudt, K., Augustin, P., Flament, P., Blond, F., Fiani, E., Fourmentin, M.,
- 574 Delbarre, H., 2012. Fast changes in chemical composition and size distribution of fine particles 575 during the near-field transport of industrial plumes. Science of The Total Environment 427-428,
- 576 126-138.
- Marris, H., Deboudt, K., Flament, P., Grobéty, B., Gieré, R., 2013. Fe and Mn Oxidation States
 by TEM-EELS in Fine-Particle Emissions from a Fe-Mn Alloy Making Plant. Environmental
- 579 Science & Technology 47, 10832-10840.
- 580 Mbengue, S., Alleman, L.Y., Flament, P., 2014. Size-distributed metallic elements in 581 submicronic and ultrafine atmospheric particles from urban and industrial areas in northern 582 France. Atmospheric Research 135–136, 35-47.
- 583 Mbengue, S., Alleman, L.Y., Flament, P., 2017. Metal-bearing fine particle sources in a coastal 584 industrialized environment. Atmospheric Research 183, 202-211.
- Moffet, R.C., de Foy, B., Molina, L.T., Molina, M.J., Prather, K.A., 2008a. Measurement of
 ambient aerosols in northern Mexico City by single particle mass spectrometry. Atmos. Chem.
 Phys. 8, 4499-4516.
- 588 Moffet, R.C., Desyaterik, Y., Hopkins, R.J., Tivanski, A.V., Gilles, M.K., Wang, Y.,
- 589 Shutthanandan, V., Molina, L.T., Abraham, R.G., Johnson, K.S., Mugica, V., Molina, M.J.,
- Laskin, A., Prather, K.A., 2008b. Characterization of Aerosols Containing Zn, Pb, and Cl from an Industrial Region of Mexico City. Environmental Science and Technology 42, 7091-7097.
- 592 Mohiuddin, K., Strezov, V., Nelson, P.F., Stelcer, E., 2014. Characterisation of trace metals in
- 593 atmospheric particles in the vicinity of iron and steelmaking industries in Australia. Atmospheric
- 594 Environment 83, 72-79.
- 595 Morawska, L., Johnson, G., Ristovski, Z.D., Agranovski, V., 1999. Relation between particle 596 mass and number for submicrometer airborne particles. Atmospheric Environment 33, 1983-597 1990.
- Ohlwein, S., Kappeler, R., Kutlar Joss, M., Künzli, N., Hoffmann, B., 2019. Health effects of
 ultrafine particles: a systematic literature review update of epidemiological evidence.
 International Journal of Public Health 64, 547-559.
- Osornio-Vargas Alvaro, R., Bonner James, C., Alfaro-Moreno, E., Martínez, L., García-Cuellar,
 C., Ponce-de-León Rosales, S., Miranda, J., Rosas, I., 2003. Proinflammatory and cytotoxic
 effects of Mexico City air pollution particulate matter in vitro are dependent on particle size and
 composition. Environmental Health Perspectives 111, 1289-1293.
- 605 Pekney, N.J., Davidson, C.I., Bein, K.J., Wexler, A.S., Johnston, M.V., 2006. Identification of
- sources of atmospheric PM at the Pittsburgh Supersite, Part I: Single particle analysis and filter-
- based positive matrix factorization. Atmospheric Environment 40, 411-423.

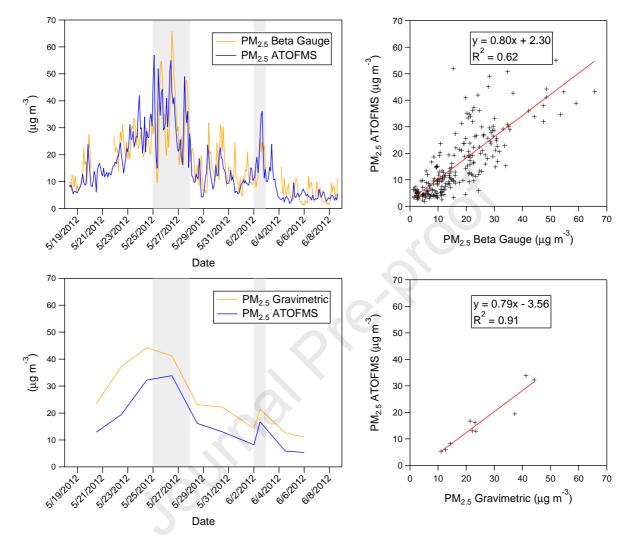
Petit, J.E., Favez, O., Albinet, A., Canonaco, F., 2017. A user-friendly tool for comprehensive
evaluation of the geographical origins of atmospheric pollution: Wind and trajectory analyses.
Environ. Modell. Softw. 88, 183-187.

- 611 Platel, A., Privat, K., Talahari, S., Delobel, A., Dourdin, G., Gateau, E., Simar, S., Saleh, Y.,
- 612 Sotty, J., Antherieu, S., Canivet, L., Alleman, L.Y., Perdrix, E., Garçon, G., Denayer, F.O., Lo
- 613 Guidice, J.M., Nesslany, F., 2020. Study of in vitro and in vivo genotoxic effects of air pollution
- 614 fine (PM2.5-0.18) and quasi-ultrafine (PM0.18) particles on lung models. Science of The Total
- 615 Environment 711, 134666.
- 616 Pratt, K.A., Prather, K.A., 2012. Mass spectrometry of atmospheric aerosols—Recent 617 developments and applications. Part II: On-line mass spectrometry techniques. Mass 618 Spectrometry Reviews 31, 17-48.
- 619 Qin, X., Bhave, P.V., Prather, K.A., 2006. Comparison of Two Methods for Obtaining 620 Quantitative Mass Concentrations from Aerosol Time-of-Flight Mass Spectrometry
- 621 Measurements. Analytical Chemistry 78, 6169-6178.
- Reinard, M.S., Adou, K., Martini, J.M., Johnston, M.V., 2007. Source characterization and
 identification by real-time single particle mass spectrometry. Atmospheric Environment 41,
 9397-9409.
- Reinard, M.S., Johnston, M.V., 2008. Ion Formation Mechanism in Laser Desorption Ionization
 of Individual Nanoparticles. Journal of the American Society for Mass Spectrometry 19, 389399.
- Riffault, V., Arndt, J., Marris, H., Mbengue, S., Setyan, A., Alleman, L.Y., Deboudt, K.,
 Flament, P., Augustin, P., Delbarre, H., Wenger, J., 2015. Fine and Ultrafine Particles in the
 Vicinity of Industrial Activities: A Review. Critical Reviews in Environmental Science and
 Technology 45, 2305-2356.
- Saleh, Y., Antherieu, S., Dusautoir, R., Y Alleman, L., Sotty, J., De Sousa, C., Platel, A.,
 Perdrix, E., Riffault, V., Fronval, I., Nesslany, F., Canivet, L., Garçon, G., Lo-Guidice, J.-M.,
- 2019. Exposure to Atmospheric Ultrafine Particles Induces Severe Lung Inflammatory Response
- 635 and Tissue Remodeling in Mice. International journal of environmental research and public
- 636 health 16, 1210.
- 637 Sanderson, P., Delgado-Saborit, J.M., Harrison, R.M., 2014. A review of chemical and physical
 638 characterisation of atmospheric metallic nanoparticles. Atmospheric Environment 94, 353-365.
- Schaumann, F., Borm, P.J.A., Herbrich, A., Knoch, J., Pitz, M., Schins, R.P.F., Luettig, B.,
 Hohlfeld, J.M., Heinrich, J., Krug, N., 2004. Metal-rich Ambient Particles (Particulate
 Matter2.5) Cause Airway Inflammation in Healthy Subjects. American Journal of Respiratory
 and Critical Care Medicine 170, 898-903.
- 643 Schroeder, W.H., Dobson, M., Kane, D.M., Johnson, N.D., 1987. Toxic Trace Elements 644 Associated with Airborne Particulate Matter: A Review. JAPCA 37, 1267-1285.
- 645 Setyan, A., Flament, P., Locoge, N., Deboudt, K., Riffault, V., Alleman, L.Y., Schoemaecker,
- 646 C., Arndt, J., Augustin, P., Healy, R.M., Wenger, J.C., Cazier, F., Delbarre, H., Dewaele, D.,
- 647 Dewalle, P., Fourmentin, M., Genevray, P., Gengembre, C., Leonardis, T., Marris, H., Mbengue,
- 648 S., 2019. Investigation on the near-field evolution of industrial plumes from metalworking
- 649 activities. Science of The Total Environment 668, 443-456.

- Silva, P.J., Liu, D.Y., Noble, C.A., Prather, K.A., 1999. Size and chemical characterization of
 individual particles resulting from biomass burning of local Southern California species.
 Environmental Science & Technology 33, 3068-3076.
- 653 Skyllakou, K., Murphy, B.N., Megaritis, A.G., Fountoukis, C., Pandis, S.N., 2014. Contributions
- of local and regional sources to fine PM in the megacity of Paris. Atmos. Chem. Phys. 14, 2343-2352.
- Snyder, D.C., Schauer, J.J., Gross, D.S., Turner, J.R., 2009. Estimating the contribution of point
 sources to atmospheric metals using single-particle mass spectrometry. Atmospheric
- 658 Environment 43, 4033-4042.
- 659 Sotty, J., Garçon, G., Denayer, F.O., Alleman, L.Y., Saleh, Y., Perdrix, E., Riffault, V., Dubot,
- P., Lo-Guidice, J.M., Canivet, L., 2019. Toxicological effects of ambient fine (PM2.5-0.18) and
 ultrafine (PM0.18) particles in healthy and diseased 3D organo-typic mucocilary-phenotype
 models. Environmental Research 176, 108538.
- 663 Spencer, M., Prather, K., 2006. Using ATOFMS to Determine OC/EC Mass Fractions in 664 Particles. Aerosol Science & Technology 40, 585-594.
- 665 Spencer, M.T., Shields, L.G., Sodeman, D.A., Toner, S.M., Prather, K.A., 2006. Comparison of
- 666 oil and fuel particle chemical signatures with particle emissions from heavy and light duty 667 vehicles. Atmospheric Environment 40, 5224-5235.
- 668 Steele, P.T., Srivastava, A., Pitesky, M.E., Fergenson, D.P., Tobias, H.J., Gard, E.E., Frank, M.,
- 669 2005. Desorption/Ionization Fluence Thresholds and Improved Mass Spectral Consistency
- Measured Using a Flattop Laser Profile in the Bioaerosol Mass Spectrometry of Single Bacillus
 Endospores. Analytical Chemistry 77, 7448-7454.
- Su, Y., Sipin, M.F., Furutani, H., Prather, K.A., 2004. Development and Characterization of an
 Aerosol Time-of-Flight Mass Spectrometer with Increased Detection Efficiency. Analytical
 Chemistry 76, 712-719.
- Taiwo, A.M., Harrison, R.M., Shi, Z., 2014. A review of receptor modelling of industrially emitted particulate matter. Atmospheric Environment 97, 109-120.
- Veron, A., Flament, P., Bertho, M.L., Alleman, L., Flegal, R., Hamelin, B., 1999. Isotopic
 evidence of pollutant lead sources in Northwestern France. Atmospheric Environment 33, 33773388.
- 680 Wang, R., Balkanski, Y., Boucher, O., Bopp, L., Chappell, A., Ciais, P., Hauglustaine, D.,
- Peñuelas, J., Tao, S., 2015. Sources, transport and deposition of iron in the global atmosphere.
 Atmos. Chem. Phys. 15, 6247-6270.
- Wenzel, R.J., Prather, K.A., 2004. Improvements in ion signal reproducibility obtained using a
 homogeneous laser beam for on-line laser desorption/ionization of single particles. Rapid
 Communications in Mass Spectrometry 18, 1525-1533.
- 686 Zhang, S., Tison, E., Dusanter, S., Beaugard, C., Gengembre, C., Augustin, P., Fourmentin, M.,
- 687 Delbarre, H., Riffault, V., 2021. Near real-time PM1 chemical composition measurements at a
- French urban background and coastal site under industrial influence over more than a year:
 Temporal variability and assessment of sulfur-containing emissions. Atmospheric Environment
- 690 244, 117960.

691 692 693	Zhang, Y., Schauer, J.J., Shafer, M.M., Hannigan, M.P., Dutton, S.J., 2008. Source Apportionment of in Vitro Reactive Oxygen Species Bioassay Activity from Atmospheric Particulate Matter. Environmental Science & Technology 42, 7502-7509.
694 695 696 697 698	Zhou, Y., Huang, X.H.H., Griffith, S.M., Li, M., Li, L., Zhou, Z., Wu, C., Meng, J., Chan, C.K., Louie, P.K.K., Yu, J.Z., 2016. A field measurement based scaling approach for quantification of major ions, organic carbon, and elemental carbon using a single particle aerosol mass spectrometer. Atmospheric Environment 143, 300-312.
699	
700	
701	
702	
703	
704	
705	
706	
707	
708	
709	
710	
711	
712	
713	
714	
715	
716	
717	

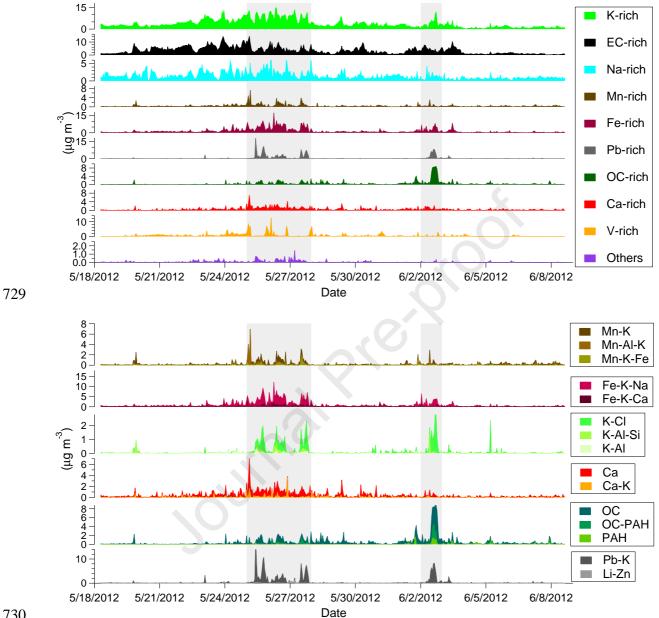
718 Figures



719

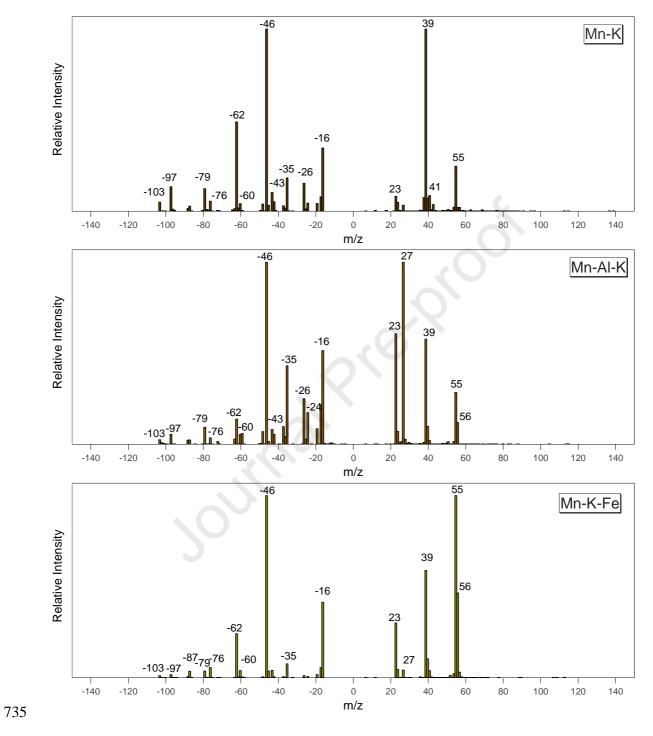
Figure 1: Top: Comparison of 2-hour mass concentrations of $PM_{2.5}$ measured by the beta gauge instrument and derived using the ATOFMS. Bottom: Comparison of 24 to 48-hour mass concentrations of $PM_{2.5}$ determined by gravimetric filter analysis and derived using the ATOFMS. Red lines represent least squares regression fits. Days when wind was predominantly from the northeast (the direction of metalworking facilities) are shaded grey.

- 725
- 726
- 727
- 728

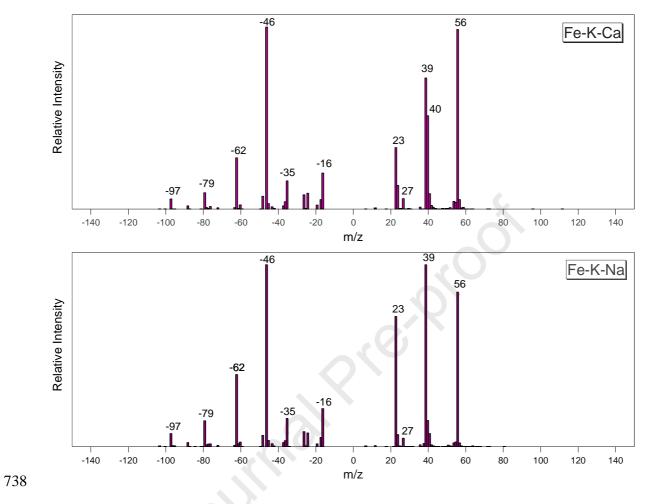


730

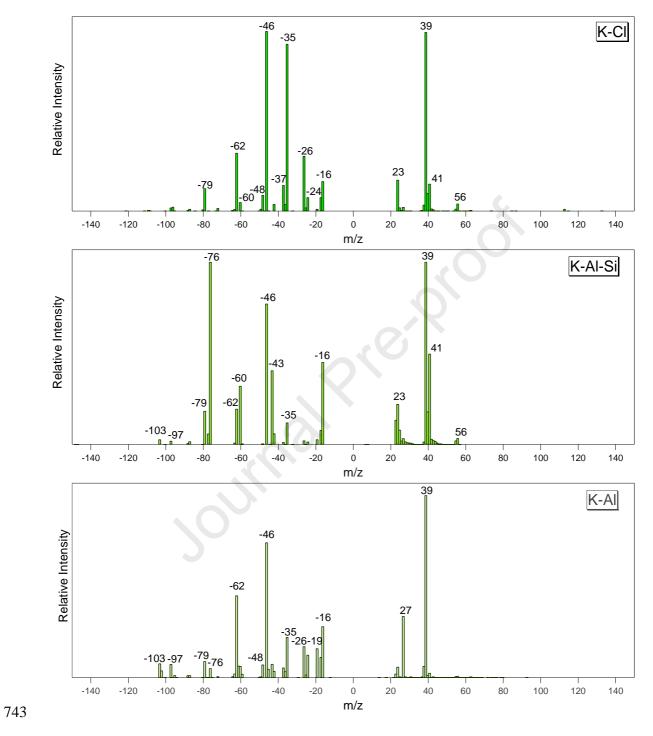
731 Figure 2: Top: Temporal trends of hourly resolution mass concentrations of the ten ATOFMS particle categories. Bottom: Temporal trends of hourly resolution mass concentrations of 732 733 metalworking ATOFMS particle classes. Days when wind was predominantly from the northeast (the direction of metalworking facilities) are shaded grey. 734



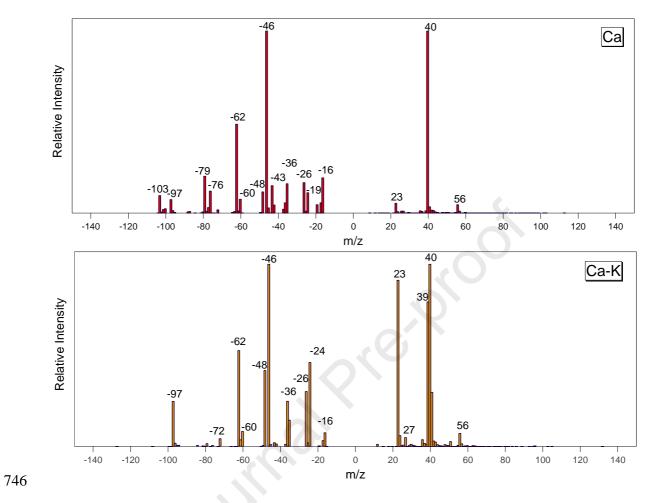
736 Figure 3: Average mass spectra for Mn-rich metalworking particle classes.



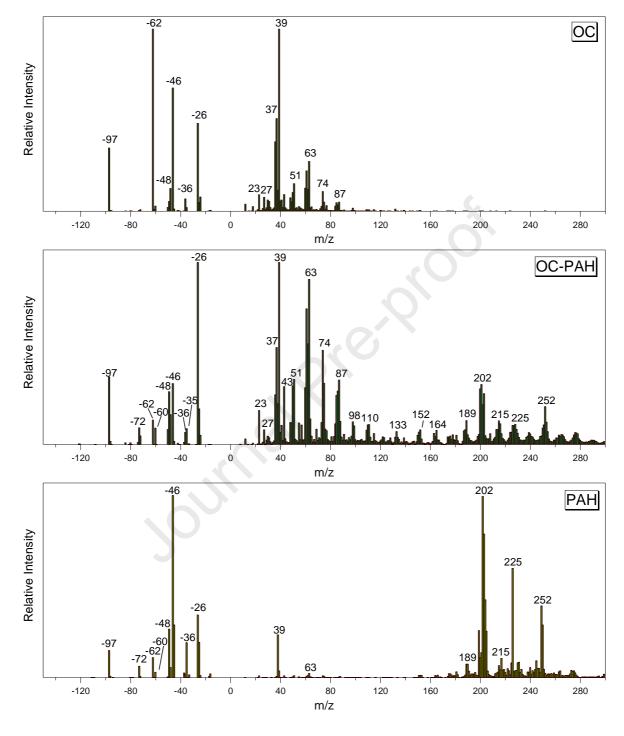
739 Figure 4: Average mass spectra for iron-rich metalworking particle classes.



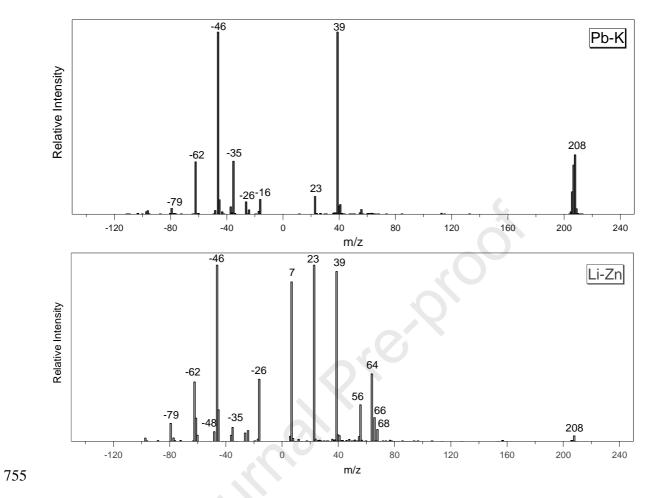
744 Figure 5: Average mass spectra for K-rich metalworking particle classes.



747 Figure 6: Average mass spectra for Ca-rich metalworking particle classes.



753 Figure 7: Average mass spectra for OC-rich metalworking particle classes.



756 Figure 8: Average mass spectra for Pb-rich and Li-rich metalworking particle classes.

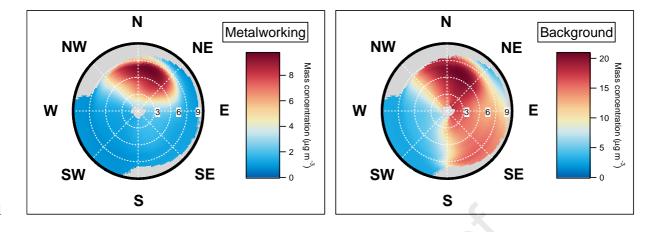




Figure 9: Dependence of concentrations of metalworking and background ATOFMS-derived PM_{2.5} mass concentrations upon local wind speed (m s⁻¹) and wind direction. Periods with wind speed < 1 m s⁻¹ are not included in the analysis. Plots generated using the Zefir Toolkit (Petit et al., 2017) running in Igor Pro v6.37 (Wavemetrics Inc.).

- 766
- 767
- 768

Highlights

Particles assigned to a ferromanganese facility and a steelworks based on composition

Metalworking particle composition and mixing state is complex and diverse

Metalworking emissions contributed 17% to PM_{2.5} on average at the receptor site

Metalworking is the dominant source of metals and polycyclic aromatic hydrocarbons

Declaration of interests

 \boxtimes The authors declare that they have no known competing financial interests or personal relationships that could have appeared to influence the work reported in this paper.

The authors declare the following financial interests/personal relationships which may be considered as potential competing interests: