

# Liming of acidified forests changes leaf litter traits but does not improve leaf litter decomposability in forest streams

J. Allen, F. Maunoury-Danger, V. Felten, M. Danger, A. Legout, F. Guérold

# ▶ To cite this version:

J. Allen, F. Maunoury-Danger, V. Felten, M. Danger, A. Legout, et al.. Liming of acidified forests changes leaf litter traits but does not improve leaf litter decomposability in forest streams. Forest Ecology and Management, 2020, 475, pp.118431. 10.1016/j.foreco.2020.118431. hal-03103970

# HAL Id: hal-03103970 https://hal.science/hal-03103970

Submitted on 22 Aug 2022

**HAL** is a multi-disciplinary open access archive for the deposit and dissemination of scientific research documents, whether they are published or not. The documents may come from teaching and research institutions in France or abroad, or from public or private research centers. L'archive ouverte pluridisciplinaire **HAL**, est destinée au dépôt et à la diffusion de documents scientifiques de niveau recherche, publiés ou non, émanant des établissements d'enseignement et de recherche français ou étrangers, des laboratoires publics ou privés.



Distributed under a Creative Commons Attribution - NonCommercial 4.0 International License

- 1 Liming of acidified forests changes leaf litter traits but does not improve leaf litter
- 2 decomposability in forest streams3
- 3 4
  - Allen, J<sup>1\*</sup>, Maunoury-Danger, F.<sup>1</sup>, Felten V.<sup>1,2</sup>, Danger, M.<sup>1,2,3</sup>, Legout, A.<sup>2,4</sup>, Guérold, F.<sup>1,2</sup>
- 5 6
- 7 <sup>1</sup>Université de Lorraine, CNRS, LIEC, F-57000 Metz, France
- 8 <sup>2</sup>LTER-"Zone Atelier Moselle", Metz, France
- <sup>9</sup> <sup>3</sup>Institut Universitaire de France (IUF), Paris, France
- <sup>4</sup> INRAE UR 1138 BEF, 54280 Champenoux, France

\*Corresponding author: joeyallen@orange.fr

#### 12 Abstract

Liming, the spreading of Ca/MgCO<sub>3</sub> on terrestrial ecosystems, is often used as a way to promote the recovery of terrestrial and aquatic ecosystems affected by anthropogenic acidification. When liming is applied to a watershed, surface waters may be improved directly through water chemistry changes but also indirectly through possible changes in the quality of terrestrial organic matter inputs to the stream. The aim of this study was to evaluate the effect of liming on leaf litter chemical and structural traits and their consequences on another trait, leaf litter decomposability, giving the potential for a leaf litter to be decomposed.

20 Beech (Fagus sylvatica, L.) leaf litter was collected in forested sites on acid bedrock 21 (granite and sandstone), limed (9 or 21 years ago) or not (controls), as well as on two 22 calcareous reference sites. Several leaf litter traits were determined for each collection site: carbon (C), nitrogen (N), phosphorous (P), calcium (Ca), magnesium (Mg), potassium (K), 23 24 lignin and cellulose content, and leaf mass area and toughness. To compare leaf litter 25 decomposability in aquatic ecosystem, leaf litters from all sites were placed in a reference 26 forested headwater stream over a 128-day period, in fine and coarse mesh litter bags, and leaf 27 mass loss dynamic as well as fungal biomass were evaluated.

Liming significantly increased leaf litter Ca and Mg contents and decreased K content while other measured traits remained unchanged. Leaf litters collected in limed sites exhibited significantly lower decomposition rates in coarse mesh bags but similar decomposition rates in fine mesh bags. Liming had no significant effect on fungal biomass. In contrast, leaf litter collected on the calcareous, reference sites, showed significantly different trait profiles (e.g. higher Ca, Mg, K and P contents), leading to up to twice higher decomposition rates and fungal development.

35 Our study shows that under our experimental conditions, increases in Ca and Mg leaf 36 litter contents arising from acidic forests liming did not improve leaf litter microbial decomposition and even tended to reduce macroinvertebrate mediated decomposability.
Concomitant changes in other leaf litter traits might be necessary to stimulate leaf litter
decomposition. Liming with Ca/MgCO<sub>3</sub> might thus not improve functional recovery of stream
ecosystems in forests affected by acidification through an increase of litter quality.

43

#### 1. Introduction

During the last decades of the 20<sup>th</sup> century, atmospheric acid deposition has strongly 44 affected terrestrial and aquatic ecosystems over large areas in the northern hemisphere and 45 46 consequently imperilled ecosystem functioning and related ecological services (Driscoll et al., 47 2001; Lawrence et al., 2016). The unanimous acknowledgment of these deleterious impacts 48 has led to the implementation of international and national agreements aiming at decreasing 49 the emissions of SO<sub>2</sub> and NO<sub>x</sub>. As a result, signs of spontaneous chemical recovery from 50 acidification have been reported in many areas throughout Europe and North America (Burns 51 et al., 2006; Driscoll et al., 2016). However, natural recovery of soils and surface waters is a 52 slow process (Lawrence et al., 2016). Liming which represents an alternative to mitigate 53 acidification and to restore acidified ecosystems has been extensively used in terrestrial and 54 aquatic ecosystems (Clair and Hindar, 2005; Lawrence et al., 2016). Lime (e.g. calcite: 55  $CaCO_3$  or dolomite:  $CaMg(CO_3)_2$ ) can be spread on a whole watershed to improve the 56 chemical quality of forest soil (Forey et al., 2015) and then water chemistry in freshwater 57 ecosystems (Clair and Hindar, 2005). Such operations are expected to improve soil properties 58 (increase of base cation contents, reduction of soil acidity) and therefore mineral nutrition and 59 growth of trees (Balland-Bolou-Bi and Poszwa, 2012; Cesarz et al., 2016; de Wit et al., 2010). 60 As a result, biological nutrient cycling may be enhanced by liming and many studies reported 61 changes in measured traits on green and senescent leaves and on leaf litter (Court et al., 2018; 62 Forey et al., 2015).

In forest headwater streams, leaf litter input from terrestrial ecosystem is considered as the major source of organic carbon (Fisher and Likens, 1973; Vannote et al., 1980; Wallace et al., 1997). It has been already demonstrated that leaf litter traits impact litter processing by detritivores and microbial decomposers (Cornwell et al., 2008; García-Palacios et al., 2016, Zhang et al. 2019). In particular, calcium (Ca) content was noted to be a major factor enhancing decomposition and impacting decomposer community composition in terrestrial
ecosystems (Cesarz et al., 2016; Ohta et al., 2014; Yue et al., 2016). Similarly, GarcíaPalacios et al. (2016) suggested that Ca and magnesium (Mg) contents are important drivers
of decomposition in streams. Other traits, principally lignin and phosphorous (P) content have
been pointed out as factors controlling inter- and intraspecific variation in leaf litter
decomposition rate in terrestrial (Aerts, 1997; Enriquez et al., 1993) and stream ecosystems
(Lecerf and Chauvet, 2008), by reducing (lignin) or increasing (P) the decomposition process.

While several studies have reported the indirect positive effect of liming on leaf litter breakdown through changes in water quality (Mckie et al., 2006; Merrix et al., 2006), potential indirect effects related to changes in leaf litter chemistry remain underinvestigated in aquatic ecosystems. In the present study, we aimed to determine to what extent acidic forests liming, performed 9 and 21 years ago, has induced changes in leaf litter quality and decomposability.

81 We hypothesized that i) liming leads to changes in key leaf litter traits, ii) liming 82 enhances leaf litter decomposability and iii) higher leaf litter decomposability is related to 83 changes in leaf litter traits (especially higher Ca and Mg contents). To test these hypotheses, 84 we collected leaf litter of beech (Fagus sylvatica, L.) growing in three strongly acidified 85 catchments and in three contiguous limed catchments. Beech leaf litter was also collected on 86 two calcareous sites, used as positive controls in the study. Then, we measured several leaf 87 litter traits selected as potentially important for determining leaf litter decomposition. Leaf 88 litter decomposability (i.e. an integrative trait giving information on the potential for a leaf 89 litter to be decomposed) was then evaluated in an oligotrophic circumneutral stream in order 90 to only evaluate the effect of leaf litter traits on decomposition and fungal development, 91 excluding potential confounding factors related to acidification effects on invertebrate

92 organisms, fungal development, and decomposition rate (Dangles & Guerold, 2000; Baudoin
93 et al., 2008).

94

# 95 **2.** Material and methods

- 96 2.1 Leaf litter
- 97 2.1.1. Litter selection

The study was conducted in the Vosges Mountains (North-eastern France) where acid deposition has strongly impacted forest ecosystems during the last century (Landmann and Bonneau, 1995). Leaf litter of beech (*Fagus sylvatica*) was chosen as it is the dominant broadleaved species in the studied area. Senescent leaves were collected during fall every two weeks on a net placed in the understorey, 1-m above the soil surface, preventing any contact with the soil.

104 To test the effect of liming on leaf litter traits and decomposition by having a potential 105 large litter trait gradient, leaf litters were collected on six sites grouped in three areas. One 106 area is located on granite bedrock (named G) and two others on sandstone bedrock (named S1 107 and S2). In each area, one site was located in a stand that was limed with dolomite lime 9 108 years (for G and S1) or 21 years (S2) before the experiment. For each limed site (L: GL, S1L, 109 S2L; table 1), a reference litter collection site, used as control, was selected in the vicinity on 110 the same bedrock but without liming treatments (NL: GNL, S1NL, S2NL; table 1). In 111 addition, leaf litters were also collected in a fourth area located on calcareous bedrock in 112 Moselle (North East France) at two sites (named Calcareous1 and Calcareous2; table 1). This 113 aimed to provide reference data for leaf litter traits found in non-acidified sites (positive 114 control), when Ca and other mineral nutrients availability in soil is high.

115 After collection, litter was air dried and stored at room temperature during approximately 116 two months in the dark in the laboratory before being used for analyses and the decomposition 117 experiment.

118 2.1.2 Leaf litter traits

Nine leaf litter traits were selected to characterize the leaf contents in some major mineral elements (carbon, nitrogen, phosphorus, calcium, magnesium and potassium content), in some major organic macromolecules (lignin and cellulose), as well as structural parameters (leaf mass area and leaf toughness). All these traits were measured before decomposition of leaf litter.

124 Leaf carbon (C) and nitrogen (N) contents were measured with a CHN elemental analyzer 125 (Carlo-Erba NA 2100). Total phosphorous (P) was measured after alkaline persulphate 126 digestion and spectrophotometric measurements using an automated analyzer (Konelab 420-127 XTi, Thermofischer). Ca and Mg concentrations were measured at the SARM mineral analyse 128 platform (Nancy, France) by atomic absorption spectroscopy after lithium metaborate alkaline 129 fusion. Potassium (K) was measured by furnace atomic absorption spectroscopy after 130 complete mineralisation at 525°C and resuspension of ashes with 50 µL of 67% HNO<sub>3</sub> in 50 131 mL deionised water. Spinach (NIST 1570a, Sigma-Aldrich, France) was used as a standard 132 for mineralization efficiency evaluation.

Lignin and cellulose contents in leaf litter were determined with the fibre forage method (Van Soest et al., 1991) as described in Gessner (2005). This method is based on the determination of residual weight after the removal of the different litter components. Firstly, soluble compounds were removed with boiling acid-detergent solution (cetyltrimethyl ammonium bromide 20 g.L-<sup>-1</sup> in a 0.5M sulphuric acid solution). In the second step of the analysis, cellulose was removed with 72% (w/w) sulphuric acid. Lignin was then removed 139 with a muffle furnace at 500°C during 6 h. After each step the remaining dry mass was140 determined.

For each leaf origin, four replicates of ten leaves were randomly chosen. Leaves were oven dried at 65°C during two days and then weighted. Leaves were rewetted, flattened and photographed for the determination of leaf area using the image analysis software ImageJ (Schneider et al., 2012). The leaf mass area was calculated as the ratio between leaf mass (g) and leaf area (m<sup>2</sup>).

Leaf toughness was measured as the strength needed to penetrate the leaf with a punch. The measure was done with a custom-made penetrometer as described by Graça & Zimmer (2005). The strength applied was progressively increased by adding water on a bottle fixed on the punch. The weight of the filled bottle and the punch was then recorded for each point and data were converted to pressure units with the equation toughness =  $m \ge g_0$  (with m the mass of the filled bottle and the punch and  $g_0$  the standard gravity).

152

# 153 2.2. Leaf-litter decomposability in stream

154 *2.2.1. Study site* 

155 The study was conducted in La Maix stream (latitude 48°29'2.1"N, longitude 156  $7^{\circ}04'8.5''E$ ), a second order stream draining a catchment lying on sandstone and located in 157 the Vosges Mountain. This study site was selected due its proximity to sandstone leaf litter 158 sampling sites and the fact that it is well known, frequently used as experimental site in many 159 studies and has a diversified community of macroinvertebrate detritivores and microbial 160 decomposers because it was not strongly impacted by acidification. The stream was 161 surrounded by a mixed forest mainly composed of beech (Fagus sylvatica), silver fir (Abies 162 alba) and norway spruce (Picea abies). Water samples were collected and analysed at the 163 beginning of the experiment and then at each sampling date. During the 128 days-experiment 164 (6 sampling dates: day 0, 21, 44, 70, 99, 128), La Maix water chemical characteristics were as 165 follows: [Mean ( $\pm$ Sd);]: pH= 7.55 ( $\pm$  0.12), conductivity = 79.2 ( $\pm$  6.2)  $\mu$ S cm<sup>-1</sup>, acid 166 neutralizing capacity (ANC) = 497.8 ( $\pm$  60.1)  $\mu$ eq L<sup>-1</sup>, [Cl<sup>-</sup>] = 1.52 ( $\pm$ 0.11) mg L<sup>-1</sup>, [NO<sub>3</sub><sup>-</sup>] = 167 2.44 ( $\pm$ 0.16) mg L<sup>-1</sup>, [SO<sub>4</sub><sup>2-</sup>] = 5.52 ( $\pm$  0.43) mg L<sup>-1</sup>, [PO<sub>4</sub><sup>3-</sup>] < 0.02 mg L<sup>-1</sup>, [Na<sup>+</sup>] = 0.84 mg 168 L<sup>-1</sup>, [Ca<sup>2+</sup>] = 6.34 ( $\pm$  0.80) mg L<sup>-1</sup>, [K<sup>+</sup>] = 1.38 ( $\pm$  0.08) mg L<sup>-1</sup> and [Mg<sup>2+</sup>] = 3.37 ( $\pm$  0.29) mg 169 L<sup>-1</sup>. Mean temperature was 7.5°C and ranged from 4.0 °C to 12.8 °C during the course of the 170 experiment.

171

# 172 2.2.2. Experimental design of the litter decomposability measurement

Three hundred and twenty litter bags [8 beech litter provenance  $\times$  5 incubation dates  $\times$  4 173 174 replicates  $\times$  2 mesh size] were filled with 3.5 (±0.005) g of air dried leaf litter. Two types of 175 bags were used: coarse-mesh bags (5mm mesh size) allowing detritivore macroinvertebrates 176 to colonize leaf litter and fine-mesh bags (0.5mm mesh size) preventing macroinvertebrate to 177 colonise the litter but allowing microbial decomposers. Litter bags were immerged in La Maix 178 stream on February in 20 blocks to integrate intra-site variation. In each block, 16 litter bags 179 were immerged (8 beech litter provenances x 2 litterbag mesh sizes): litter bags of each block 180 were thus considered as all condition replicate. Litter bags of four different blocks were 181 randomly collected after 21, 44, 70, 99 and 128 days of incubation in the stream. Each bag was then placed individually in a bag filled with stream water, placed in a cooler and rapidly 182 183 transported to the laboratory for further processing.

Litter bags were opened at the laboratory within 24 hours. Residual leaf litter was gently washed with stream water to eliminate particulate organic matter and sand. For each fine mesh bag, five leaves were randomly sampled and one 14 mm diameter disk was cut in each leaf and stored at -80°C before fungal biomass quantifications.

189 2.2.3. Measured endpoints

190 Remaining litter was dried at 65°C to constant mass (48 h), and then weighted (± 0.1 mg).
191 Ash free dry mass (AFDM) was determined after complete combustion of a sub-sample in a
192 muffle furnace (at 500°C during 6 h).

For each beech litter provenance and each mesh size, the decomposition rate (k) in fine mesh ( $k_{FM}$ ) and in coarse mesh bags ( $k_{CM}$ ) was calculated by fitting an exponential model M<sub>t</sub> = M<sub>0</sub>e<sup>-kt</sup> on the remaining AFDM data of the four replicates of each date, according to Bärlocher (2005).

197 Fungal biomass was evaluated by the quantification of the fungal sterol, ergosterol. We used a conversion factor ergosterol-to-biomass of 5.5 mg g<sup>-1</sup> (Gessner and Chauvet, 1993). 198 199 The five leaf discs cut for each fine mesh bag (see above), were freeze dried before to be 200 precisely weighted (0.1 mg). Ergosterol was extracted in 5 ml methanol-KOH solution (8 g L<sup>-</sup> 201 <sup>1</sup>) overnight at 4°C and then at 80°C for 30 min. The ergosterol concentration of the leaf litter 202 was then assessed using solid-phase extraction (Oasis HLB, 60mg; 3mL; Waters corporation, 203 Milford, Massachusetts, USA) and reversed phase high performance liquid chromatography 204 (Gessner and Schmitt, 1996).

205

206 2.3. Statistics

We performed ANOVAs followed by Tukey HSD post-hoc tests to compare leaf-litter traits between the different provenance, and ANCOVA followed by Tukey post-hoc tests for the comparison of decomposition rates. Data were log transformed when necessary to meet the assumption (normality and homoscedasticity) for ANOVA. These assumptions were met for all analyses. A principal component analysis (PCA) was used to investigate relationships among leaf litter traits and among the different batch of litter from different sites and PERMANOVA was used to test for differences in leaf quality between limed and control. For
the PERMANOVA, we used the *betadisper* function to check the equality of variance.

Effect sizes were used to determine specifically the potential effect of liming on leaf litter traits, litter decomposition and fungal biomass. Only the three couples of limed-control site were used (GL-GNL, S1L-S1NL and S2L-S2NL, table 2). Effect sizes were determined as described by Hedges et al. (1999).

Partial least square regressions (PLS) have been used to determine the importance of each leaf litter trait on tested endpoints ( $k_{CM}$ ,  $k_{FM}$  and fungal biomass at each time point). For each PLS model, traits with variable importance in the projection (VIP) <0.7 where excluded and VIP for other traits were recalculated. Model quality estimate by Q<sup>2</sup> and R<sup>2</sup> parameters based on leave-one-out cross-validation (Lê Cao et al., 2008). Data analyses were implemented within the R statistical environment (R Core Team, 2013), using the {mixOmics}and {vegan} packages for multivariate analysis. The significance threshold was set at P <0.05.

226

#### **3. Results**

#### 228 3.1. Leaf litter traits

Ca and Mg contents of leaf litter were significantly increased by liming (fig. 1) from 4.08 ( $\pm$ 1.57) mg g<sup>-1</sup> in not limed sites to 8.49 ( $\pm$ 2.49) mg g<sup>-1</sup> in limed sites (G: + 143 %; S1: + 19%; S2: +248%) and 0.47 ( $\pm$ 0.06) mg g<sup>-1</sup> in control sites to 0.93 ( $\pm$ 0.37) mg g<sup>-1</sup> in limed sites (G: + 198 %; S1: + 50%; S2: + 54%), respectively. Compared to their not limed counterpart, we also observed a significantly lower K content (G: -25 %; S1: -41 %; S2: -36 %) and a slightly higher P concentration in litter from limed site, but this difference was not significant. None of the other measured leaf litter traits were affected by liming (fig. 1).

Leaf litter traits expressed a strong variability within litter from acid bedrock sites (granite and sandstone, limed and not limed), particularly for Ca, Mg, K and P content for which we observed 5-, 3-, 3- and 2-fold variation respectively (table 2). This variability in leaf
litter traits was higher within limed sites than within control, non-limed acid-bedrock sites
(fig. 2). C and N contents expressed only very low differences between sites as well as the
C/N ratio.

242 Cellulose content was not significantly affected by litter sampling site. Lignin content 243 was impacted by litter sampling site (table 2) but not by liming (fig. 1). No significant 244 differences in leaf toughness were observed among the litter from different sites (table 2). 245 LMA values ranged from 36.1 g m<sup>-2</sup> for GL litter to 63.3 g m<sup>-2</sup> for GNL with significant 246 differences among litter from different sites but these differences were not induced by liming (fig. 1). Litter from calcareous sites (Calcareous1 and Calcareous2) were characterised by 247 high content of Ca (18.4 and 17.5 mg g<sup>-1</sup>), and Mg (1.31 and 1.49 mg g<sup>-1</sup>) but also 248 significantly higher P content (1.20 and 2.47 mg g<sup>-1</sup>), a high K content (10.3 and 9.0 mg g<sup>-1</sup>) 249 250 and lower fibre (lignin and cellulose) content (fig. 2, table 2). While liming led to higher Ca 251 and Mg contents, these contents remained below those observed in the litter from the 252 calcareous sites, except for Mg content in GL litter.

253 In the PCA, litter from limed and control sites cannot be distinguished by the leaf litter 254 traits measured (fig. 2). This was confirmed using a PERMANOVA, indicating no significant 255 differences between control and limed sites (p=0.3). The response to liming seemed different 256 at each liming site. Litter from granite and sandstone sites were clearly separated on the first 257 axis from litter from Calcareous1 and Calcareous2 sites (fig. 2). Only litter from the granite 258 limed site had intermediate traits on axis 1 between litter from control sites and calcareous 259 sites (fig. 2). However, contents of Mg and total C in leaf litter sampled in the two calcareous 260 sites were relatively similar to those observed from the granite bedrock limed site (GL) (table 261 2, fig. 2). Leaves sampled in the GL site showed significantly higher Ca content and lower 262 C:P ratio compared to those from the other sites on acid bedrock. As expected, litter Ca and Mg were strongly positively correlated. P and K contents were also positively correlated with Ca and Mg contents and negatively with lignin content. Toughness was strongly related to lignin content (fig. 2).

266

267 *3.2. Leaf litter decomposability* 

Liming had no significant effect on the rate of microbial decomposition (fine mesh litter bags;  $k_{FM}$ ) but in CM litter bags, a negative effect of liming was observed (fig. 3).. Significantly different  $k_{FM}$  between leaf origins were observed, but not linked to liming (fig. 3, 4a). Decomposition rates of leaf litter from limed and control sites expressed only a low variability.  $k_{FM}$  ranged from 0.0025 day<sup>-1</sup> to 0.0032 day<sup>-1</sup> and  $k_{CM}$  ranged from 0.0041 day<sup>-1</sup> to 0.0064 day<sup>-1</sup>.

274 In fine mesh (FM) litter bags litter from both calcareous sites had significantly higher k<sub>FM</sub> 275 than any acid site (fig. 4a). In CM, the results were more contrasted. While Calcareous2 leaf litter has a significantly higher  $k_{CM}$  (0.0112 day<sup>-1</sup>) than any other site, Calcareous1 leaf litter 276 277 has not a significantly higher k<sub>CM</sub> than most of the leaf litter from acid bedrock sites (fig. 4b). 278 Notably, Calcareous2 expressed a significantly higher k<sub>CM</sub> than all the other sites, including 279 Calcareous1 (fig. 4b). However, litter from the other calcareous site (Calcareous1) in CM 280 litter bags did not decompose significantly faster than litter from acid sites (except GL and 281 S1L, fig. 4b).

PLS regression was used to determine the importance of each trait for decomposition. When the PLS regression was done only on acid sites data, decomposition rate was best explained by positive effect of K content, C content (and the C/N) and LMA but also by negative effect of Ca, Mg, N content and leaf toughness in CM bags. In FM bags, P content, C/P, and P/lignin ratio were all important variables, with a negative effect of P content and P/lignin ratio on decomposition (table 3). However, the models for both k<sub>CM</sub> and k<sub>FM</sub> explained only 13 and 14 % of variance, respectively. When including the calcareous sites, k<sub>CM</sub> was principally driven by high P content, low cellulose content and high P/lignin ratio (table 3), while  $k_{FM}$  appears as positively related to Ca, K and P contents, P/lignin and N/lignin ratio and negatively to cellulose content (table 3). Note that more leaf traits significantly influenced  $k_{CM}$  and  $k_{FM}$  when considering calcareous sites.

293

#### 294 *3.3. Fungal biomass*

295 Liming had no significant effect on fungal biomass at any sampling time (fig. 3). For 296 most of the litters tested, the maximum fungal biomass was reached after 77 days while for 297 litter from two sites (GL and S1L) the maximal biomass was reached after 44 days (fig. 5). 298 Both leaf litters from calcareous sites reached higher values than the others (fig. 3, 5) but with 299 different dynamics since leaf litter from Calcareous2 site had strongly higher fungal biomass 300 than any other litter after 21 days while leaf litter from Calcareous1 site showed not more 301 fungal biomass than the other sites at this date. In contrast, leaf litter from Calcareous1 site 302 had more fungal biomass than Calcareous2 site after 99 days (fig. 5).

At each sampling date, PLS models have been used based on the traits measured on leaf litters (table 4). Considering only leaf litters from acid sites at 21 days, initial C/N, cellulose, P and Mg contents were positively associated with higher fungal biomass while N/lignin, toughness and C/P were negatively associated with it. After 44 days, fungal biomass was positively related to initial Ca and Mg content and C/N ratio while C and N contents, LMA, toughness and lignin content negatively affected it (table 4). At 77 and 99 days, fungal biomass was mainly negatively related to N content.

When adding data from litter from the calcareous sites, initial Ca, Mg, P, K contents and P/lignin ratio were associated with higher fungal biomass at all sampling dates. Toughness, cellulose and C/P ratio were negatively related to fungal biomass at all dates and lignin between 44 and 99 days. After 77 days, N content was also negatively associated with fungal
biomass (table 4).

315

**4. Discussion** 

317 *4.1. Liming has a limited effect on leaf litter traits.* 

318 In our experiment, we observed that liming induced a strong increase in Ca and Mg 319 contents in the collected leaf litter, supporting our first hypothesis. This is consistent with 320 literature data since previous studies have shown that liming increases Ca and Mg contents (or 321 Ca only in case of liming with calcite) of green leaves and leaf litters (Court et al., 2018; 322 Forey et al., 2015; Long et al., 2011; Moore et al., 2012). For example, Forey et al. (2015) 323 reported an increased Ca concentration in beech litter even 25 years after the liming. 324 Intraspecific variability in leaf litter traits can be due to environmental and genetic factors 325 (LeRoy et al., 2007; Ordoñez et al., 2009; Silfver et al., 2018). Our sampling sites are 326 geographically very close and we may hypothesize that traits differences between leaf litter 327 from the different sites mainly reflect differences in sites characteristics even if some 328 differences due to genetic variation cannot be excluded. Indeed, availability of soil mineral 329 nutrients is known to influence leaf litter nutrient content through a reduced foliar 330 remobilisation when nutrients are highly available in soil (Achat et al., 2018; Vergutz et al., 331 2012).

Another important trait, lignin content, may be influenced by nutrient availability sincenutrient limitation promote the production of carbon based secondary metabolites such as

lignin (Koricheva et al., 1998). Changes in lignin content might affect structural traits such as
toughness and several studies have reported relationships between LMA and soil nutrients
(Hidaka and Kitayama, 2011; Poorter et al., 2009).

337 The effect of liming on soil is more complex than just an increase of available Ca and Mg 338 (Auclerc et al., 2012; Balland-Bolou-Bi and Poszwa, 2012; Court et al., 2018; Forey et al., 339 2015) and we hypothesized that the improvement of tree mineral nutrition after liming might 340 have affected other leaf litter traits. In the present study, we observed a significant decrease of 341 leaf litter K content. Among the ten traits measured, Ca, Mg and K contents were the only 342 three leaf litter traits that were significantly impacted by liming. Neither C, N, P contents nor 343 nutrient ratios and structural traits were significantly affected by liming. A previous study has reported a decrease in litter N and K contents after liming possibly due to a dilution of these 344 345 nutrients by the high amount of Ca (Forey et al., 2015). We just observed such an effect of 346 liming for K, but not for N content. However, N and P generally show strong resorption by plants, so that little changes in nutrient availability would not strongly affect nutrient content 347 348 in litter (Vergutz et al., 2012). In contrast, Ca is nearly not resorpted and Mg resorption is low 349 (30%, decreasing with increasing soil Mg; Vergutz et al., 2012) so these traits in leaf litter 350 could be more affected by changes in soil nutrient availability.

351 Some studies have found changes in leaves lignin or cellulose contents due to liming 352 (Forey et al., 2015; Melvin et al., 2013) but very few studies have considered morphological 353 parameters of green or senescent leaves (Forey et al., 2015). Yet, such traits can strongly affect leaf litter decomposability (Pérez-Harguindeguy et al., 2000; Quinn et al., 2000) and to
our knowledge, none have reported changes after liming.

356 Leaf litter traits were also measured on litters from two calcareous (Calcareous1 and Calcareous2) sites used as high Ca-Mg references. These reference sites reveal a large 357 358 phenotypic plasticity of most of the measured traits (except cellulose and toughness, table 2). 359 Since liming aims to improve soil fertility, we expected that liming would induce changes in 360 leaf litter traits toward trait values close to those of calcareous sites. While the Mg content of 361 litter collected in the GL site approached the Mg content of litters collected on calcareous 362 sites, the Ca content in litters collected on limed sites remained 2 to 3 times lower than the Ca 363 content of litters collected on calcareous sites. The change was even in the opposite direction 364 for K content. For the other traits, leaf litter from limed sites did not exhibit intermediate 365 values between control and calcareous sites, except at the GL sites for some traits (e.g. 366 significantly higher C/P ratio in the limed plot compared to the control plot). This suggests that the response to liming can be different depending on initial site characteristics, which has 367 been clearly illustrated by Rizvi et al. (2012) that reported opposite changes in humus 368 369 thickness at granite vs. sandstone sites after liming. The nature of soil thus largely affects the 370 importance of liming effects on leaf litter traits.

371

372 4.2. Liming had no positive effect on leaf decomposability in the studied stream

373 Liming aims, among others, to improve ecological functions in streams flowing in acidified 374 forests (Lawrence et al., 2016). Liming is generally considered to affect aquatic ecosystem 375 through changes in water chemistry and in biological community composition that will, in 376 turn, modify ecosystem processes such as leaf litter decomposition (Merrix et al., 2006). Our 377 hypothesis was that it could also affect ecosystem functions through enhanced litter 378 decomposability. In our experiment, microbial decomposition (in FM litter bags) as well as 379 fungal biomass remained unaffected by liming, while we observed a slight negative effect of 380 liming on total decomposition rate (in CM litter bags). When considering all sites, including calcareous ones, we observed large differences in leaf litter decomposability, confirming the 381 382 sensitivity of the method used in this study to discriminate leaf litter qualities. However, higher leaf litter decomposability was not related to liming. Our second hypothesis is 383 384 therefore rejected. To date, liming experiments carried out in terrestrial environments have led 385 to contrasting results. For example, in a study conducted by McCay et al. (2013), liming increased leaf litter decomposability while in two other studies (Lovett et al., 2016; 386 387 Perkiömäki et al., 2004), liming did not significantly impact leaf litter decomposability. In 388 aquatic ecosystems, while some studies have investigated the effect of liming on 389 decomposition in limed vs. not limed streams, and shown a positive effect on microbial 390 decomposition (Mckie et al., 2006; Merrix et al., 2006), none have investigated if liming 391 induced changes in leaf litter decomposability. We therefore investigated the links between 392 traits and decomposability to explain why we did not observe the expected changes.

393

# 394 *4.3. Links between leaf litter traits and litter decomposability*

We hypothesised that liming can indirectly improve leaf litter decomposability through changes in key leaf litter traits (hypothesis iii). Since liming did not increase leaf litter decomposition in our study but significantly modified some leaf litter traits (increase in Ca, Mg content; decrease in K content), hypothesis iii was rejected. However, in the literature, some leaf litter traits are known to affect its decomposability, and intraspecific variations in leaf litter traits have been shown to affect decomposition process (*e.g.* Jackrel and Wootton, 2014; Lecerf and Chauvet, 2008).

402 If some leaf litter traits are often pointed out as major drivers of leaf litter decomposition 403 in aquatic ecosystem (e.g., P, lignin: Lecerf and Chauvet, 2008; Migliorini et al., 2018), none 404 of these studies have investigated the impact of leaf Ca and Mg contents. However, Ca is an 405 element of primary importance for aquatic invertebrates such as crustaceans (e.g. Gammarus fossarum, which is the main detritivore macroinvertebrate in the headwater streams of the 406 407 studied area; Dangles and Guerold, 2000; Rollin et al., 2018) and for microbial decomposers 408 (Rosset and Bärlocher, 1985). A positive effect of higher Ca and Mg could also have been 409 mitigated by the observed reduction of litter K content with liming, a covariation that had 410 already been observed by Forey et al. (2015).

411 The fact that other traits, such as lignin and P content, known for their effects on litter412 decomposition in coarse mesh and fine mesh litter bags in aquatic ecosystem (Lecerf and

413 Chauvet, 2008), remained unaffected by liming. This observation may also help explaining 414 our results. Here we used partial least square regression to identify leaf litter traits that drive 415 microbial decomposition (*i.e.* k<sub>FM</sub>), total decomposition (*i.e.* k<sub>CM</sub>) and fungal biomass at each 416 time based on litter traits. This approach showed that Ca and Mg content appeared as 417 important drivers of decomposition and fungal growth. However, this might be due only to 418 the litters from the calcareous sites where decomposition rate and fungal biomass were very 419 high, with litter traits characterised by high Ca and Mg but also high P and low lignin. GL 420 litter that has the highest Ca and Mg contents for sites underlaid by acid bedrock (table 2), has 421 relatively low k<sub>FM</sub> and k<sub>CM</sub>. When we focussed on acid sites, considering only litter from acid 422 bedrock sites (granite and sandstone, limed or not), Ca or Mg were associated with higher 423 fungal biomass until 44 days but did not appear to favour microbial decomposition. Moreover, 424 we observed a negative correlation between Ca content and  $k_{CM}$ . 425 These results are contrasting with some results observed in terrestrial ecosystems where Ca and, in a lesser extent, Mg contents in the litter have been often pointed out as important 426 factors driving decomposition (Hobbie et al., 2006; Makkonen et al., 2012; McCay et al., 427 428 2013; Yue et al., 2016). However, this positive effect of litter Ca content has been suggested 429 to be mainly linked to the high Ca demand of a major taxonomic group of leaf litter

430 consumers, earthworms (Hobbie et al., 2006), and therefore this could be specific to the 431 terrestrial environment. 432 As illustrated by the contrasting results of similar experiments carried out in terrestrial 433 environments, result of in stream decomposition can be highly dependent on environmental 434 factors. In our study, we used a circumneutral stream (pH = 7.55) with relatively high 435 concentration of Ca (6.34 mg L<sup>-1</sup>) and Mg (3.37 mg L<sup>-1</sup>) to determine the decomposability of 436 the leaf litters, without limitation due to the exclusion of acid sensitive microbial decomposers 437 and detritivores (Baudoin et al., 2008; Clivot et al., 2014). We cannot exclude that, in an 438 acidified stream with very low Ca, the increased content of Ca and Mg measured in the litter 439 from limed sites could have played a role in leaf litter decomposition dynamics. However this remains to be investigated in further research. Furthermore, in acidified stream, numerous 440 441 acid sensitive detritivores such as G. fossarum that are generally favoured by high concentrations of Ca in water (Rollin et al., 2018), are generally missing, potentially 442 precluding any stimulatory effect of higher Ca contents in leaf litter on overall litter 443 444 decomposition (Clivot et al., 2014).

Finally, K content appeared as associated with higher decomposition rate. Such association of higher K content with faster decomposition have already been suggested (Yue et al., 2016). This indicates that there is no positive effect of Ca or Mg when there is a reduction of K, low P and a high amount of poorly labile forms of carbon such as lignin (that are mostly related to nutrient poor sites; Hidaka and Kitayama, 2011; Koricheva et al., 1998). Therefore, liming forest stand where leaf litter are already poor in P, K and labile carbon will certainly not lead to an improved decomposability of leaf litters in stream. In some liming

452	experiments, N, P and K additions are combined with the liming (Court et al., 2015). Further
453	research is needed to determine whether adding N, P and/or K along with the calcareous
454	material can improve leaf litter decomposition rate compared to the simple liming.

455

#### 456 **5.** Conclusion

457 In this study, we have shown that liming (done 9 and 21 years before the present study) 458 led to changes in leaf litter traits by increasing Ca and Mg content, and by a significant 459 decrease in K content. Leaf litter decomposability, however, was not improved. A slightly 460 negative effect was observed in coarse mesh litter bags, and microbially mediated leaf litter 461 decomposability was not affected. The other tested leaf litter traits remained unchanged. Our 462 experiment thus suggests that leaf litter Ca and Mg content were not the main drivers of 463 decomposition in our experimental conditions. The low P content, the reduced K content and 464 the high amount of poorly labile forms of carbon such as lignin and cellulose in the litter from 465 limed sites could have been important factors explaining their reduced decomposition. Our 466 results do not support our initial hypothesis that the liming of sites impacted by acidification 467 will systematically improve the quality of leaf litter for decomposers. Further research should 468 be conducted on factors that can potentially affect leaf litter response to liming (initial soil 469 properties especially P content, genetic factors, lime composition and applied amounts of 470 products) and its decomposability in aquatic ecosystems.

### 472 Acknowledgments

- 473 We greatly thank P. Wagner and P. Rousselle for technical assistance. This study is part
- 474 of the project "Observatoire de l'acidification dans les Vosges" funded by the Conseil
- 475 Departmental des Vosges and the Agence de l'Eau Rhin-Meuse.

## 476

# 477 **References**

- Achat, D.L., Pousse, N., Nicolas, M., Augusto, L., 2018. Nutrient remobilization in tree
  foliage as affected by soil nutrients and leaf life span. Ecol. Monogr. 88, 408–428.
  https://doi.org/10.1002/ecm.1300
- 481 Aerts, R., 1997. Climate, leaf litter chemistry and leaf litter decomposition in terrestrial
   482 ecosystems: a triangular relationship. Oikos 439–449.
- Auclerc, A., Nahmani, J., Aran, D., Baldy, V., Callot, H., Gers, C., Iorio, E., Lapied, E.,
  Lassauce, A., Pasquet, A., Spelda, Jörg., Rossi, J.-P., Guérold, F., 2012. Changes in
  soil macroinvertebrate communities following liming of acidified forested catchments
  in the Vosges Mountains (North-eastern France). Ecol. Eng. 42, 260–269.
  https://doi.org/10.1016/j.ecoleng.2012.02.024
- Balland-Bolou-Bi, C., Poszwa, A., 2012. Effect of calco-magnesian amendment on the
  mineral weathering abilities of bacterial communities in acidic and silicate-rich soils.
  Soil Biol. Biochem. 50, 108–117. https://doi.org/10.1016/j.soilbio.2012.02.034
- Bärlocher, F., 2005. Leaf mass loss estimated by litter bag technique. Methods Study Litter
   Decompos. 37–42.
- Baudoin, J.M., Guerold, F., Felten, V., Chauvet, E., Wagner, P., Rousselle, P., 2008. Elevated
  aluminium concentration in acidified headwater streams lowers aquatic hyphomycete
  diversity and impairs leaf-litter breakdown. Microb. Ecol. 56, 260–269.
  https://doi.org/10.1007/s00248-007-9344-9
- Burns, D.A., McHale, M.R., Driscoll, C.T., Roy, K.M., 2006. Response of surface water
  chemistry to reduced levels of acid precipitation: comparison of trends in two regions
  of New York, USA. Hydrol. Process. 20, 1611–1627.
  https://doi.org/10.1002/hyp.5961
- 501 Cesarz, S., Craven, D., Dietrich, C., Eisenhauer, N., 2016. Effects of soil and leaf litter quality
  502 on the biomass of two endogeic earthworm species. Eur. J. Soil Biol. 77, 9–16.
  503 https://doi.org/10.1016/j.ejsobi.2016.09.002
- Clair, T.A., Hindar, A., 2005. Liming for the mitigation of acid rain effects in freshwaters: A
   review of recent results. Environ. Rev. 13, 91–128. https://doi.org/10.1139/a05-009
- 506 Clivot, H., Cornut, J., Chauvet, E., Elger, A., Poupin, P., Guerold, F., Pagnout, C., 2014.
  507 Leaf-associated fungal diversity in acidified streams: insights from combining
  508 traditional and molecular approaches. Environ. Microbiol. 16, 2145–2156.
  509 https://doi.org/10.1111/1462-2920.12245
- 510 Cornwell, W.K., Cornelissen, J.H.C., Amatangelo, K., Dorrepaal, E., Eviner, V.T., Godoy, O.,
  511 Hobbie, S.E., Hoorens, B., Kurokawa, H., Pérez-Harguindeguy, N., Quested, H.M.,
  512 Santiago, L.S., Wardle, D.A., Wright, I.J., Aerts, R., Allison, S.D., Bodegom, P.V.,
  513 Brovkin, V., Chatain, A., Callaghan, T.V., Díaz, S., Garnier, E., Gurvich, D.E.,

- Kazakou, E., Klein, J.A., Read, J., Reich, P.B., Soudzilovskaia, N.A., Vaieretti, M.V.,
  Westoby, M., 2008. Plant species traits are the predominant control on litter
  decomposition rates within biomes worldwide. Ecol. Lett. 11, 1065–1071.
  https://doi.org/10.1111/j.1461-0248.2008.01219.x
- Court, M., van der Heijden, G., Didier, S., Nys, C., Richter, C., Pousse, N., Saint-André, L.,
  Legout, A., 2018. Long-term effects of forest liming on mineral soil, organic layer and
  foliage chemistry: Insights from multiple beech experimental sites in Northern France.
  For. Ecol. Manag. 409, 872–889. https://doi.org/10.1016/j.foreco.2017.12.007
- Dangles, O.J., Guerold, F.A., 2000. Structural and functional responses of benthic
  macroinvertebrates to acid precipitation in two forested headwater streams (Vosges
  Mountains, northeastern France). Hydrobiologia 418, 25–31.
  https://doi.org/10.1023/A:1003805902634
- de Wit, H.A., Eldhuset, T.D., Mulder, J., 2010. Dissolved Al reduces Mg uptake in Norway
   spruce forest: Results from a long-term field manipulation experiment in Norway. For.
   Ecol. Manag. 259, 2072–2082. https://doi.org/10.1016/j.foreco.2010.02.018
- Driscoll, C.T., Driscoll, K.M., Fakhraei, H., Civerolo, K., 2016. Long-term temporal trends
  and spatial patterns in the acid-base chemistry of lakes in the Adirondack region of
  New York in response to decreases in acidic deposition. Atmos. Environ., Acid Rain
  and its Environmental Effects: Recent Scientific Advances 146, 5–14.
  https://doi.org/10.1016/j.atmosenv.2016.08.034
- Driscoll, C.T., Lawrence, G.B., Bulger, A.J., Butler, T.J., Cronan, C.S., Eagar, C., Lambert,
  K.F., Likens, G.E., Stoddard, J.L., Weathers, K.C., 2001. Acidic deposition in the
  northeastern United States: Sources and inputs, ecosystem effects, and management
  strategies. BioScience 51, 19.
- Enriquez, S., Duarte, C., Sandjensen, K., 1993. Patterns in Decomposition Rates Among
   Photosynthetic Organisms the Importance of Detritus C-N-P Content. Oecologia 94,
   457–471. https://doi.org/10.1007/BF00566960
- 541 Fisher, S.G., Likens, G.E., 1973. Energy Flow in Bear Brook, New Hampshire: An Integrative
  542 Approach to Stream Ecosystem Metabolism. Ecol. Monogr. 43, 421–439.
  543 https://doi.org/10.2307/1942301
- Forey, E., Trap, J., Aubert, M., 2015. Liming impacts Fagus sylvatica leaf traits and litter
  decomposition 25 years after amendment. For. Ecol. Manag. 353, 67–76.
  https://doi.org/10.1016/j.foreco.2015.03.050
- 547 García-Palacios, P., McKie, B.G., Handa, I.T., Frainer, A., Hättenschwiler, S., 2016. The
  548 importance of litter traits and decomposers for litter decomposition: a comparison of
  549 aquatic and terrestrial ecosystems within and across biomes. Funct. Ecol. 30, 819–829.
  550 https://doi.org/10.1111/1365-2435.12589
- Gessner, M., 2005. Proximate lignin and cellulose. Methods Study Litter Decomposition.
   115–120.
- 553 Gessner, M.O., Chauvet, E., 1993. Ergosterol-to-biomass conversion factors for aquatic 554 hyphomycetes. Appl. Environ. Microbiol. 59, 502–507.
- Gessner, M.O., Schmitt, A.L., 1996. Use of solid-phase extraction to determine ergosterol
   concentrations in plant tissue colonized by fungi. Appl Env. Microbiol 62, 415–419.
- Graça, M.A.S., Zimmer, M., 2005. Leaf Toughness, in: Methods to Study Litter
   Decomposition. Springer, Dordrecht, pp. 121–125. https://doi.org/10.1007/1-4020 3466-0\_18
- Hedges, L.V., Gurevitch, J., Curtis, P.S., 1999. The Meta-Analysis of Response Ratios in
   Experimental Ecology. Ecology 80, 1150–1156. https://doi.org/10.2307/177062
- Hidaka, A., Kitayama, K., 2011. Allocation of foliar phosphorus fractions and leaf traits of
   tropical tree species in response to decreased soil phosphorus availability on Mount

- 564Kinabalu, Borneo. J. Ecol. 99, 849–857. https://doi.org/10.1111/j.1365-5652745.2011.01805.x
- Hobbie, S.E., Reich, P.B., Oleksyn, J., Ogdahl, M., Zytkowiak, R., Hale, C., Karolewski, P.,
  2006. Tree Species Effects on Decomposition and Forest Floor Dynamics in a
  Common Garden. Ecology 87, 2288–2297. https://doi.org/10.1890/00129658(2006)87[2288:TSEODA]2.0.CO;2
- Jackrel, S.L., Wootton, J.T., 2014. Local adaptation of stream communities to intraspecific
  variation in a terrestrial ecosystem subsidy. Ecology 95, 37–43.
  https://doi.org/10.1890/13-0804.1
- Koricheva, J., Larsson, S., Haukioja, E., Keinänen, M., 1998. Regulation of woody plant
   secondary metabolism by resource availability: hypothesis testing by means of meta analysis. Oikos 212–226.
- Landmann, G., Bonneau, M. (Eds.), 1995. Forest Decline and Atmospheric Deposition Effects
   in the French Mountains. Springer-Verlag, Berlin Heidelberg.
- Lawrence, G.B., Burns, D.A., Riva-Murray, K., 2016. A new look at liming as an approach to
  accelerate recovery from acidic deposition effects. Sci. Total Environ. 562, 35–46.
  https://doi.org/10.1016/j.scitotenv.2016.03.176
- Lê Cao, K.-A., Rossouw, D., Robert-Granié, C., and Besse, P., 2008. A Sparse PLS for
   Variable Selection when Integrating Omics Data. Statistical Applications in Genetics
   and Molecular Biology 7. https://doi.org/10.2202/1544-6115.1390
- Lecerf, A., Chauvet, E., 2008. Intraspecific variability in leaf traits strongly affects alder leaf
  decomposition in a stream. Basic Appl. Ecol. 9, 598–605.
  https://doi.org/10.1016/j.baae.2007.11.003
- LeRoy, C.J., Whitham, T.G., Wooley, S.C., Marks, J.C., 2007. Within-species variation in foliar chemistry influences leaf-litter decomposition in a Utah river. J. North Am.
  Benthol. Soc. 26, 426–438. https://doi.org/10.1899/06-113.1
- Long, R.P., Horsley, S.B., Hall, T.J., 2011. Long-term impact of liming on growth and vigor
  of northern hardwoods. Can. J. For. Res.-Rev. Can. Rech. For. 41, 1295–1307.
  https://doi.org/10.1139/X11-049
- Lovett, G.M., Arthur, M.A., Crowley, K.F., 2016. Effects of Calcium on the Rate and Extent
   of Litter Decomposition in a Northern Hardwood Forest. Ecosystems 19, 87–97.
   https://doi.org/10.1007/s10021-015-9919-0
- Makkonen, M., Berg, M.P., Handa, I.T., Haettenschwiler, S., van Ruijven, J., van Bodegom,
  P.M., Aerts, R., 2012. Highly consistent effects of plant litter identity and functional
  traits on decomposition across a latitudinal gradient. Ecol. Lett. 15, 1033–1041.
  https://doi.org/10.1111/j.1461-0248.2012.01826.x
- McCay, T.S., Cardelús, C.L., Neatrour, M.A., 2013. Rate of litter decay and litter
  macroinvertebrates in limed and unlimed forests of the Adirondack Mountains, USA.
  For. Ecol. Manag. 304, 254–260. https://doi.org/10.1016/j.foreco.2013.05.010
- Mckie, B.G., Petrin, Z., and Malmqvist, B., 2006. Mitigation or disturbance? Effects of liming
  on macroinvertebrate assemblage structure and leaf-litter decomposition in the humic
  streams of northern Sweden. Journal of Applied Ecology 43, 780–791.
  https://doi.org/10.1111/j.1365-2664.2006.01196.x
- Melvin, A.M., Lichstein, J.W., Goodale, C.L., 2013. Forest liming increases forest floor
   carbon and nitrogen stocks in a mixed hardwood forest. Ecol. Appl. 23, 1962–1975.
- Merrix, F.L., Lewis, B.R., Ormerod, S.J., 2006. The effects of low pH and palliative liming
  on beech litter decomposition in acid-sensitive streams. Hydrobiologia 571, 373–381.
  https://doi.org/10.1007/s10750-006-0269-y

- Migliorini, G.H., Srivastava, D.S., Romero, G.Q., 2018. Leaf litter traits drive community
  structure and functioning in a natural aquatic microcosm. Freshw. Biol. 63, 341–352.
  https://doi.org/10.1111/fwb.13072
- Moore, J.-D., Ouimet, R., Duchesne, L., 2012. Soil and sugar maple response 15years after
  dolomitic lime application. For. Ecol. Manag. 281, 130–139.
  https://doi.org/10.1016/j.foreco.2012.06.026
- Ohta, T., Niwa, S., Agetsuma, N., Hiura, T., 2014. Calcium concentration in leaf litter alters
  the community composition of soil invertebrates in warm-temperate forests.
  Pedobiologia 57, 257–262. https://doi.org/10.1016/j.pedobi.2014.07.003
- Ordoñez, J.C., Bodegom, P.M.V., Witte, J.-P.M., Wright, I.J., Reich, P.B., Aerts, R., 2009. A
  global study of relationships between leaf traits, climate and soil measures of nutrient
  fertility. Glob. Ecol. Biogeogr. 18, 137–149. https://doi.org/10.1111/j.14668238.2008.00441.x
- Pérez-Harguindeguy, N., Díaz, S., Cornelissen, J.H.C., Vendramini, F., Cabido, M.,
  Castellanos, A., 2000. Chemistry and toughness predict leaf litter decomposition rates
  over a wide spectrum of functional types and taxa in central Argentina. Plant Soil 218,
  21–30. https://doi.org/10.1023/A:1014981715532
- Perkiömäki, J., Levula, T., Fritze, H., 2004. A reciprocal decomposition experiment of Scots
  pine needles 19 yr after wood ash fertilization. Soil Biol. Biochem. 36, 731–734.
  https://doi.org/10.1016/j.soilbio.2003.11.008
- Poorter, H., Niinemets, Ü., Poorter, L., Wright, I.J., Villar, R., 2009. Causes and
  consequences of variation in leaf mass per area (LMA): a meta-analysis. New Phytol.
  182, 565–588. https://doi.org/10.1111/j.1469-8137.2009.02830.x
- Quinn, J.M., Burrell, G.P., Parkyn, S.M., 2000. Influences of leaf toughness and nitrogen content on in-stream processing and nutrient uptake by litter in a Waikato, New Zealand, pasture stream and streamside channels. N. Z. J. Mar. Freshw. Res. 34, 253–271. https://doi.org/10.1080/00288330.2000.9516931
- Rizvi, S.H., Gauquelin, T., Gers, C., Guérold, F., Pagnout, C., Baldy, V., 2012. Calcium–
  magnesium liming of acidified forested catchments: Effects on humus morphology
  and functioning. Appl. Soil Ecol. 62, 81–87.
  https://doi.org/10.1016/j.apsoil.2012.07.014
- Rollin, M., Coulaud, R., Danger, M., Sohm, B., Flayac, J., Bec, A., Chaumot, A., Geffard, O.,
  Felten, V., 2018. Additive effect of calcium depletion and low resource quality on
  Gammarus fossarum (Crustacea, Amphipoda) life history traits. Environ. Sci. Pollut.
  Res. 25, 11264–11280. https://doi.org/10.1007/s11356-017-9390-x
- Rosset, J., Bärlocher, F., 1985. Aquatic hyphomycetes: Influence of pH, Ca2+ and HCO3- on
  growth in vitro. Trans. Br. Mycol. Soc. 84, 137–145. https://doi.org/10.1016/S00071536(85)80227-8
- Schneider, C.A., Rasband, W.S., Eliceiri, K.W., 2012. NIH Image to ImageJ: 25 years of
   image analysis [WWW Document]. Nat. Methods. https://doi.org/10.1038/nmeth.2089
- Silfver, T., Kontro, M., Paaso, U., Karvinen, H., Keski-Saari, S., Keinänen, M., Rousi, M.,
  Mikola, J., 2018. Intrapopulation genotypic variation in leaf litter chemistry does not control microbial abundance and litter mass loss in silver birch, *Betula pendula*. Plant
  Soil 426, 253–266. https://doi.org/10.1007/s11104-018-3631-8
- Van Soest, P.J., Robertson, J.B., Lewis, B.A., 1991. Methods for Dietary Fiber, Neutral
  Detergent Fiber, and Nonstarch Polysaccharides in Relation to Animal Nutrition. J.
  Dairy Sci. 74, 3583–3597. https://doi.org/10.3168/jds.S0022-0302(91)78551-2
- Vannote, R.L., Minshall, G.W., Cummins, K.W., Sedell, J.R., Cushing, C.E., 1980. The river
  continuum concept. Can. J. Fish. Aquat. Sci. 37, 130–137.

- Vergutz, L., Manzoni, S., Porporato, A., Novais, R.F., Jackson, R.B., 2012. Global resorption
  efficiencies and concentrations of carbon and nutrients in leaves of terrestrial plants.
  Ecol. Monogr. 82, 205–220. https://doi.org/10.1890/11-0416.1
- Wallace, J.B., Eggert, S.L., Meyer, J.L., Webster, J.R., 1997. Multiple Trophic Levels of a
  Forest Stream Linked to Terrestrial Litter Inputs. Science 277, 102–104.
  https://doi.org/10.1126/science.277.5322.102
- Yue, K., Yang, W., Peng, C., Peng, Y., Zhang, C., Huang, C., Tan, Y., Wu, F., 2016. Foliar
  litter decomposition in an alpine forest meta-ecosystem on the eastern Tibetan Plateau.
  Sci. Total Environ. 566–567, 279–287. https://doi.org/10.1016/j.scitotenv.2016.05.081
- 670 Zhang M., Cheng X., Geng O., Shi Z., Luo Y., Xu Y.2019. Leaf litter traits predominantly
  671 control litter decomposition in streams worldwide. Global Ecology and Biogeography
  672 8:1469–1486. https://doi.org/10.1111/geb.12966
- 673

674	
-----	--

Site	Geologic substratum	Treatment with dolimie	Time since liming	Location coordinates
Granite limed (GL)	Granite	2.8 Mg ha <sup>-1</sup>	9 years	N 47°57'22.9'', E 06°52'55.6'
Granite not limed (GNL)	Granite	acidified		N 47°58'22.4'' , E 06°53'49.5''
Sandstone site 1 limed (S1L)	Sandstone	2.5 Mg ha <sup>-1</sup>	9 years	N 48°27′58.4″, E 07°05′46.9″
Sandstone site 1 not limed (S1NL)	Sandstone	acidified		N 48°27′08.2″, E 07°04'49.5″
Sandstone site 2 limed (S2L)	Sandstone	2.4 Mg ha⁻¹	21 years	N 47°59'874", E 06°29'613"
Sandstone site 2 not limed (S2NL)	Sandstone	acidified		N 47°59'853'', E 06°29'53.9''
Calcareous1	Limestone (calcareous)	None		N 49°0.0'14.8", E 06°4,0'46.7°
Calcareous2	Limestone (calcareous)	None		N 49°0.0'44.5", E 06°5'30.9"

Table 1: Acronyms, treatment and location of the sites where leaf litters were collected.

Table 2: Mean (±sd) leaf litter traits (Mg, Ca, P, C, N, lignin and cellulose content, toughness

and LMA). C/N, C/P and N/P are molar ratio. For the labels, GL and GNL represent leaf litter

680 sampled on granite watershed limed site and his no limed control, SL and SNL represent leaf

681 litter sampled on sandstone watershed limed sites (S1L, S2L) and these no limed controls

682 (S1NL, S2NL) whereas leaves coming from calcareous bedrock (without liming) were

annotated Calcareous1 and Calcareous2. The same letter indicates no significant differences

÷

1

for a litter trait between beech litter provenance ( $\alpha$ =0,05). <sup>(log)</sup> indicates traits for which data

685 where log transformed before ANOVA.

Origin	GNL	GL	S1NL	S1L	S2NL	S2L	Calcareous 1	Calcareous 2
Mg (mg g <sup>-1</sup> ) <sup>(log)</sup>	0.45 <sup>C</sup> (±0.04)	1.34 <sup>a</sup> (±0.10)	0.42 <sup>c</sup> (±0.02)	0.63 <sup>bc</sup> (±0.04)	0.54 <sup>bc</sup> (±0.03)	0.83 <sup>b</sup> (±0.14)	1.31 <sup>a</sup> (±0.11)	1.49 <sup>a</sup> (±0.16)
Ca (mg g <sup>-1</sup> ) <sup>(log)</sup>	4.6 <sup>e</sup> (±0.2)	11.2 <sup>b</sup> (±0.3)	5.3 <sup>de</sup> (±0.5)	6.3 <sup>cd</sup> (±0.3)	2.3 <sup>f</sup> (±0.1)	8.0 <sup>c</sup> (±0.5)	18.4 <sup>a</sup> (±1.2)	17.5 <sup>a</sup> (±0.5)
K (mg g <sup>-1</sup> )	2.8 <sup>e</sup> (±0.2)	2.1 <sup>f</sup> (±0.3)	7.5 <sup>bc</sup> (±0.2)	4.4 <sup>d</sup> (±0.1)	6.2 <sup>c</sup> (±0.32)	4.0 <sup>d</sup> (±0.3)	10.3ª (±0.8)	9.0 <sup>ab</sup> (±0.8)
P (mg g <sup>-1</sup> ) <sup>(log)</sup>	0.40 <sup>cd</sup> (±0.01)	0.61 <sup>c</sup> (±0.06)	0.33 <sup>d</sup> (±0.01)	0.47 <sup>cd</sup> (±0.04)	0.57 <sup>c</sup> (±0.04)	0.41 <sup>cd</sup> (±0.05)	1.20 <sup>b</sup> (±0.15)	2.47 <sup>a</sup> (±0.21)
C (mg g <sup>-1</sup> )	500 <sup>a</sup> (±5)	471 <sup>bc</sup> (±3)	492 <sup>a</sup> (±1)	500 <sup>a</sup> (±2)	501 <sup>a</sup> (±2)	498 <sup>a</sup> (±1)	477 <sup>b</sup> (±1)	463 <sup>c</sup> (±1)
N (mg g <sup>-1</sup> )	8.8 <sup>ab</sup> (±0.2)	8.2 <sup>b</sup> (±0.1)	8.9 <sup>ab</sup> (±0.4)	9.9 <sup>a</sup> (±0.5)	8.9 <sup>ab</sup> (±0.1)	8.1 <sup>b</sup> (±0.1)	7.8 <sup>b</sup> (±0.3)	9.2 <sup>ab</sup> (±0.3)
C/P <sup>(log)</sup>	3226 <sup>ab</sup> (±92)	2054 <sup>c</sup> (±240)	3865 <sup>a</sup> (±80)	2759 <sup>abc</sup> (±196)	2290 <sup>bc</sup> (±157)	3187 <sup>ab</sup> (±377)	1043 <sup>d</sup> (±132)	493 <sup>e</sup> (±46)
C/N <sup>(log)</sup>	66.4 <sup>ab</sup> (±1.6)	66.8 <sup>ab</sup> (±1.0)	65 <sup>ab</sup> (±3.1)	59.2 <sup>b</sup> (±2.7)	65.5 <sup>ab</sup> (±1.0)	71.7 <sup>a</sup> (±0.9)	71.5 <sup>a</sup> (±2.6)	58.7 <sup>b</sup> (±2.2)
N/P <sup>(log)</sup>	22.0 <sup>ab</sup> (±0.3)	13.9 <sup>bc</sup> (±1.4)	26.9 <sup>a</sup> (±0.7)	21.0 <sup>ab</sup> (±0.7)	12.2 <sup>cd</sup> (±3.9)	20.0 <sup>ab</sup> (±2.1)	5.1 <sup>de</sup> (±1.5)	3.8 <sup>e</sup> (±0.5)
Toughness (10 <sup>3</sup> kPa)	2.68 <sup>a</sup> (±0.21)	1.75 <sup>a</sup> (±0.07)	2.35 <sup>a</sup> (±0.34)	3.16 <sup>a</sup> (±0.54)	2.31 <sup>a</sup> (±0.36)	2.59 <sup>a</sup> (±0.55)	1.70 <sup>a</sup> (±0.29)	1.82 <sup>a</sup> (±0.41)
LMA (g.m <sup>-2</sup> )	63.3 <sup>a</sup> (±2.5)	36.1 <sup>b</sup> (±1.3)	40.7 <sup>b</sup> (±1.3)	53.5 <sup>a</sup> (±2.0)	61.2 <sup>a</sup> (±2.0)	59.3 <sup>a</sup> (±3.8)	62.0 <sup>a</sup> (±2.3)	58.9 <sup>a</sup> (±3.3)
Cellulose (%)	26.70 <sup>ab</sup> (±0.42)	30.25 <sup>a</sup> (±0.01)	28.89 <sup>a</sup> (±0.02)	29.40 <sup>a</sup> (±0.01)	29.80 <sup>a</sup> (±0.04)	30.60 <sup>a</sup> (±0.01)	24.78 <sup>ab</sup> (±0.01)	18.29 <sup>b</sup> (±0.06)
Lignin (%) <sup>(log)</sup>	30.62 <sup>b</sup> (±0.67)	29.69 <sup>b</sup> (±1.45)	30.18 <sup>b</sup> (±0.33)	35.58 <sup>ab</sup> (±1.33)	37.40 <sup>a</sup> (±1.20)	35.03 <sup>ab</sup> (±1.73)	21.92 <sup>c</sup> (±1.00)	29.27 <sup>bc</sup> (±2.50)

Table 3: Results from the Partial Least Square (PLS) regression of leaf litter traits on 

decomposition rate in coarse mesh (CM) or in fine mesh (FM) litter bags. Only traits with a

variable importance in the projection (VIP) > 0.7 were kept. For each trait with VIP > 0.7, 

correlation coefficient (R) is shown.  $R^2$  indicated the  $R^2$  of the PLS model for each date.  $Q^2$ 

indicates the R<sup>2</sup> of the model applied to the test set.

		Litter fro	om acid site	es	Litter from acid and calcareous sites				
	CM $Q^2 = 0.17 R^2 = 0.13$		<b>FM</b> Q <sup>2</sup> =0.26, R <sup>2</sup> = 0.14		CM Q <sup>2</sup> = 0.53, R <sup>2</sup> = 0.34		FM Q <sup>2</sup> = 0.72 R <sup>2</sup> = 0.66		
	VIP	R	VIP	R	VIP	R	VIP	R	
P/lignin ratio			0.791	-0.585	1.173	0.906	1.154	0.875	
Cellulose P			1.078	-0.797	1.201 1.223	-0.929 0.944	1.093 1.061	-0.829 0.805	
Ca	1.305	-0.696			0.800	0.618	1.161	0.880	
C C/P ratio	0.772	0.380	1.101	0.814	0.841 0.924	-0.651 -0.714	0.931 0.862	-0.706 -0.654	
Mg	1.052	-0.561	1.101	0.814	0.924	-0.714 0.551	0.802	-0.654	
N/lignin ratio							1.016	0.770	
Lignin Toughness							0.951 0.706	-0.72 -0.53	
C/N ratio LMA	0.714	0.381							
N K	1.082	0.577			0.986	0.762	1.075	0.814	

Table 4: Results from the Partial Least Square (PLS) regression of leaf litter traits on fungal

biomass at each sampling date. Only traits with a variable importance in the projection (VIP)

> 0.7 were kept. For each trait with VIP > 0.7, correlation coefficient (R) is shown. R<sup>2</sup>

indicated the  $R^2$  of the PLS model for each date.  $Q^2$  indicates the  $R^2$  of the model applied to the test set.

706

	Litter from acid sites								
	21	d	44	44 d		77 d		d	
	Q <sup>2</sup> = 0.68 R <sup>2</sup> =0.52		Q <sup>2</sup> = 0.83	R <sup>2</sup> =0.78	Q <sup>2</sup> = 0.48	R <sup>2</sup> =0.13	Q <sup>2</sup> = 0.87	R <sup>2</sup> =0.88	
	VIP	R	VIP	R	VIP	R	VIP	R	
Mg	0.715	0.447	0.908	0.658					
Ca			1.044	0.757					
Р	0.763	0.477							
С			1.113	-0.807					
Ν			1.134	-0.823	0.974	-0.798	0.969	-0.700	
К									
Toughness	0.873	-0.546	1.015	-0.736					
LMA			0.837	-0.607			0.767	0.554	
Cellulose	1.041	0.650							
Lignin			1.040	-0.754					
C/N	1.182	0.739	0.863	0.626	1.025	0.839	1.236	0.892	
C/P	0.709	-0.443							
P/lignin									
N/lignin	1.354	-0.846					0.973	-0.703	

	Litter from acid and calcareous sites								
	21	d	44 d		77 d		99 d		
	Q <sup>2</sup> = 0.08	R <sup>2</sup> =0.02	Q <sup>2</sup> = 0.91 R <sup>2</sup> =0.91		Q <sup>2</sup> = 0.64 R <sup>2</sup> =0.50		Q <sup>2</sup> = 0.46	R <sup>2</sup> =0.20	
	VIP	R	VIP	R	VIP	R	VIP	R	
Mg	0.941	0.627	1.025	0.858	0.869	0.610	0.893	0.511	
Са	0.799	0.532	1.128	0.944	1.134	0.797	1.204	0.689	
Р	1.315	0.875	1.033	0.862	0.963	0.677	0.795	0.455	
С	0.973	-0.648	1.077	-0.898	0.906	-0.637			
Ν					0.778	-0.547	1.164	-0.665	
К	0.755	0.502	0.796	0.666	1.067	0.747	1.024	0.585	
Toughness	0.738	-0.491	0.954	-0.795	1.050	-0.738	0.970	-0.554	
LMA							0.971	0.555	
Cellulose	1.113	-0.741	0.987	-0.823	1.010	-0.710	0.807	-0.461	
Lignin			0.918	-0.765	1.122	-0.789	1.155	-0.660	
C/N							0.977	0.558	
C/P	1.026	-0.683	0.959	-0.800	0.900	-0.633	0.997	-0.569	
P/lignin	1.181	0.786	1.106	0.922	1.110	0.780	1.023	0.585	
N/lignin			0.862	0.719	0.988	0.695	0.932	0.532	

709 Figures

- 711 Fig. 1. Effect of liming on the couples of sites (GNL-GL, S1NL-S1L, S2NL-S2L) on leaf
- 712 litter traits. Error bars represent 95% confidence intervals.

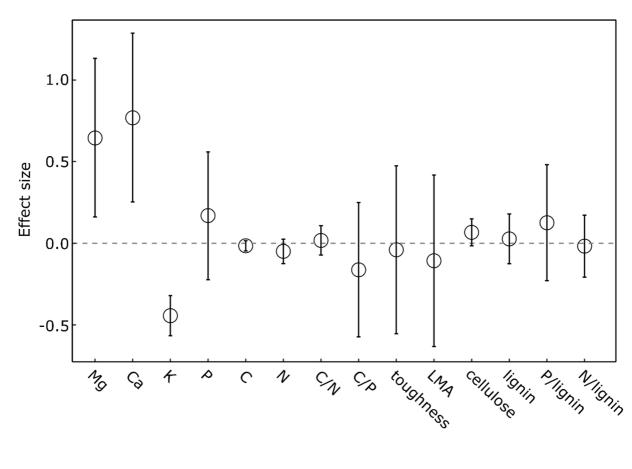
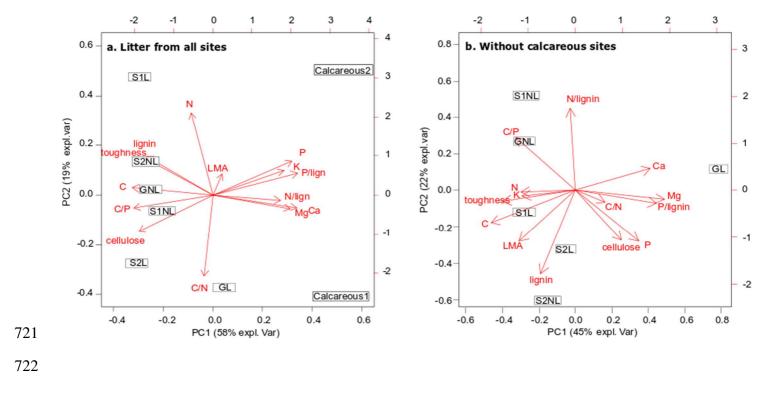
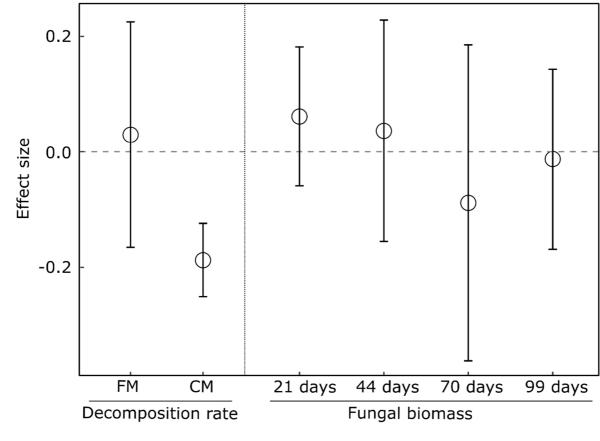


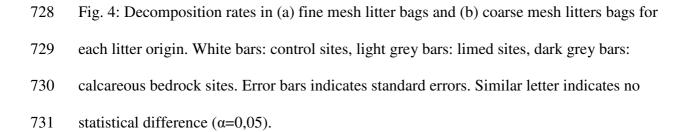
Fig. 2: Variable (litter traits) and origin sites ordination from PCA. Litter origins are in black



720 open rectangles. a: with all the sites; b: without the two calcareous sites.

Fig. 3: Effect of liming on leaf litter decomposition and fungal biomass. Error bars represent
95% confidence intervals.





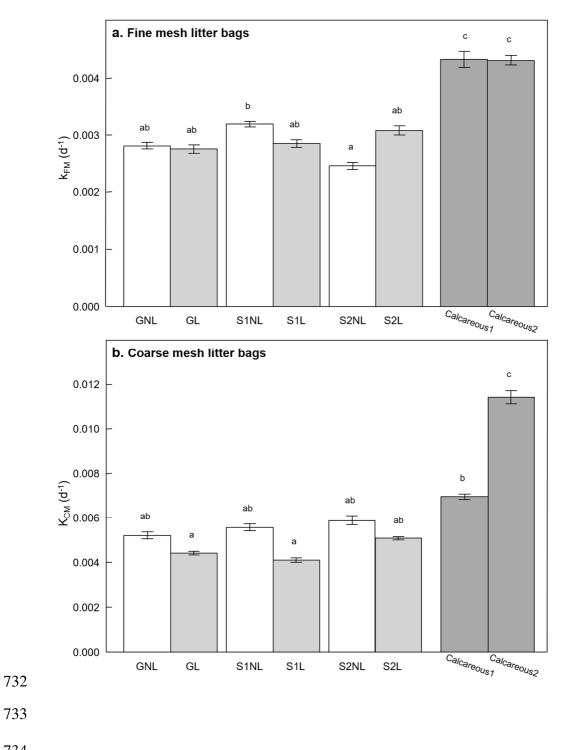


Fig. 5: Fungal biomass for each litter origin between 21 days and 99 days in the stream. 

Dashed lines and open symbols represent sites with no liming, continuous lines and closed

symbols represent sites with liming. Grey lines represent sites on calcareous bedrock, black

lines sites on acid bedrock. Squares represent granite site, triangle sandstone sites, circle

- calcareous sites.

