

"Water" abundance at the surface of C-complex main-belt asteroids

Pierre Beck, Jolantha Eschrig, Sandra Potin, Trygve Prestgard, Lydie Bonal,

Eric Quirico, B Schmitt

► To cite this version:

Pierre Beck, Jolantha Eschrig, Sandra Potin, Trygve Prestgard, Lydie Bonal, et al.. "Water" abundance at the surface of C-complex main-belt asteroids. Icarus, 2020, 354, pp.114125. 10.1016/j.icarus.2020.114125. hal-03098711

HAL Id: hal-03098711 https://hal.science/hal-03098711

Submitted on 13 Feb 2023 $\,$

HAL is a multi-disciplinary open access archive for the deposit and dissemination of scientific research documents, whether they are published or not. The documents may come from teaching and research institutions in France or abroad, or from public or private research centers. L'archive ouverte pluridisciplinaire **HAL**, est destinée au dépôt et à la diffusion de documents scientifiques de niveau recherche, publiés ou non, émanant des établissements d'enseignement et de recherche français ou étrangers, des laboratoires publics ou privés.



Distributed under a Creative Commons Attribution - NonCommercial 4.0 International License

1 2 "Water" abundance at the surface of C-complex main-belt 3 asteroids 4 5 6 7 8 9 10 Pierre Beck^{1,2,}, Jolantha Eschrig¹, Sandra Potin¹, Trygve Prestgard¹, Lydie Bonal¹, Eric 11 Quirico¹, Bernard Schmitt¹ 12 13 ¹Université Grenoble Alpes, CNRS, Institut de Planétologie et d'Astrophysique de 14 Grenoble, 15 ²Institut Universitaire de France, Paris, France 16 17 Abstract : Recently published space-based observations of main-belt asteroids with the 18 19 AKARI telescope provide a full description of the 3-µm band, related to the presence of 20 OH bearing minerals. Here, we use laboratory spectra of carbonaceous chondrites 21 obtained under controlled atmosphere (CI,CM,CO,CV,CR Tagish Lake) to derive spectral 22 metrics related to the water content in the samples. After testing several spectral 23 metrics, we use a combination of band depth at 2.75 µm and 2.80 µm that shows a 24 correlation with [H₂O] in the sample determined by TGA, though with a high uncertainty 25 (4 wt. % H₂O). This relation is used to determine water content at the surface of large C-26 complex main-belt asteroids and discuss the origin of the variability found. On average 27 C-complex Main-Belt Asteroids (MBA) have water contents of 4.5 wt.% (volume average, (1) Ceres excluded), significantly lower than average CM chondrites. The estimated 28 29 water content for the most hydrated asteroids are lower than those of the most 30 hydrated meteorites, a difference that could be attributed to space-weathering. An anti-31 correlation is also present between water content and overall spectral slope, which is 32 opposite to expectation from laboratory simulations of space weathering on dark 33 carbonaceous chondrites. This suggests that part of the variability in the surface 34 hydration among the different C-complex asteroids is not due to space-weathering, but 35 to the composition of surface material. When applied to Ceres, the hygrometer presented in this work enables us to estimate that at least 1.22 wt. % of the hydrogen is 36 37 present in the form of organics. This richness in organics strengthens the connection 38 between Ceres and cometary materials. 39

- 40
- 41
- 42
- 43

45 1. Introduction

47 The Solar System hosts a population of small objects but with large scientific value, 48 the so-called small bodies (a denomination regrouping asteroids, comets, centaurs and 49 trans-neptunian objects). Despite all these objects being small, they show a diversity of orbits, colors, densities or Vis-NIR spectra (Masiero et al. 2011, Vernazza and Beck, 50 51 2017, DeMeo and Carry, 2013, 2014; Carry, 2012). Among small bodies, main-belt 52 asteroids (MBAs) are of particular interest since they are expected to be a major source 53 of meteorites (Morbidelli and Gladman, 1998). Conversely studying meteorites may help 54 to understand the nature of the main-asteroid belt population, and overall is a gateway 55 to understanding the small bodies population as a whole. Among main-belt asteroids, 56 the so-called S spectral-type have been linked successfully to ordinary chondrites 57 (Nakamura et al., 2011), a family of meteorites that dominates the flux of meteorites 58 since at least a few million years (Drouart et al., 2019). About half of the main-belt is 59 composed of so-called C-complex asteroids (DeMeo and Carry, 2013), which have been 60 connected to the less frequent carbonaceous chondrites group. More details on the link between the two groups will be provided by the two C-complex asteroid sample-return 61 missions, Hayabusa2 (JAXA) and OSIRIS-REx (NASA). 62

63 While the S-complex asteroid / ordinary chondrites connection seems to be well established, the relation between carbonaceous chondrites and C-complex are more 64 blurred. One of the key difficulties is the lack of strong absorption in the Vis-NIR for C-65 66 complex, with the exception of the 0.7 and 0.9 µm absorption bands, that have typical 67 band depths of 5 % (Fornasier et al., 1999) and are attributed to Fe²⁺-Fe³⁺ bearing hydrated minerals. Many C-complex are devoid of these bands and their nature has been 68 69 discussed whether as geologically processed (through thermal metamorphism, Hiroi et al., 1996) or as primitive (Interplanetary Dust Particles (IDP) rich, Vernazza et al., 2015). 70 71 Because of their connection to carbonaceous chondrites, and the detection of signatures 72 of hydrated minerals on some of them, C-complex asteroids are expected to be H₂O-rich. 73 Carbonaceous chondrites do also show evidence of the presence of hydrated minerals in 74 varying amounts depending on the carbonaceous chondrite class.

75 While absorption bands are faint on **C-complex** asteroids in the Vis-NIR, deep bands 76 can be found in the 3-µm region where fundamental, harmonic and combination modes 77 of -OH occur. These bands have been used to discuss the relations between 78 carbonaceous chondrites and C-complex asteroids (Lebofsky et al., 1981, Hiroi et al.; 79 1996, Miyamoto and Zolensky, 1994, Sato et al., 1997, Osawa et al. 2005, Bates et al., 80 2020, Takir et al. 2013, Beck et al., 2010, 2018, Potin et al., 2019, 2020, Rivkin et al., 81 2003, 2015, 2019). The comparison between laboratory spectra and telescopic 82 observation has several complexities related to i) the contamination of laboratory data 83 by terrestrial water, ii) the atmospheric absorption that masks the 2.6-2.9 µm region in ground-based observations, where the maxima of -OH absorption are typically found, 84 85 iii) observation geometry effects, when comparing disk integrated observations to 86 laboratory measurements.

Here, the approach is in essence similar to Rivkin et al. (2003) but we build on
significant progress in these issues. First, reflectance of chondrite meteorites under
asteroidal conditions have been obtained for about 40 samples (Potin et al., 2020b;
Eschrig et al., 2020), and the effects of observation geometry on the 3-µm band have
been recently quantified (Potin et al., 2019). Second, recently published space-based
observations by the Akari telescope offer a full description of the 3-µm feature for

44

several tens of Main-belt asteroids. This new laboratory dataset enables us to define
metrics for remote quantification of water that are applied to derive the amount of
water present at the surface of hydrated MBAs.

96 97

99

98 2. Methods

2.1 Reflectance datasets

100 The reflectance spectra used in this work have been published in previous 101 articles. All these spectra were acquired with the same setup, the SHADOWS instrument 102 (Potin et al., 2018), coupled to the MIRAGE environmental chamber. Unlike most 103 instruments used to study reflectance in the 3-µm region, the SHADOWS system is not 104 based on FTIR but uses a monochromatic light source and an InSb detector (Potin et al., 105 2018). Also, the SHADOWS instrument measures bi-directional reflectance spectra 106 unlike most-systems that are biconical. All spectra are accessible through the SSHADE 107 database (www.shade.eu).

The spectra of the CI Orgueil, Tagish Lake and CM chondrites are taken from Potin et al. (2019) and Potin et al. (2020b). The spectra of CO and CV chondrites are taken from Eschrig et al. (2020). Spectra of the Paris meteorite were presented in Bonal et al. (2019). All samples were measured under vacuum at 80°-100°C, with the exception of a few CO chondrites and the Paris lithologies, that were measured during an early measurement campaign under vacuum and 25°C. Details are provided in Table 1.

- 114
- 115

116

2.2 Quantification of equivalent "water"

Within meteorites, "water" may occur in several forms. Firstly, water may be 117 118 present as molecules, in the form of adsorbed water, mesoporous water, structural 119 water such as in hydrated salts (sulfates for instance) or fluid inclusions. Secondly, 120 "water" may occur as -OH groups in the form of hydroxylated silicates, or hydroxides 121 (Fe or Mg). In the later case, this not really water but can be somehow considered as 122 water from a geochemical perspective, since they result from the interaction of 123 anhydrous minerals and water in the parent body, and that molecular water will be 124 released upon thermal decomposition of these minerals.

A largely used method for water and -OH quantification, used in Earth Sciences on 125 126 geological samples, is infrared spectroscopy. However, this approach is difficult to apply 127 to carbonaceous chondrites that are a complex mixture of complex phases. The 128 techniques applied to derive water abundance in carbonaceous chondrites include X-129 Ray Diffraction (XRD) to estimate the amount of phyllosilicates (Howard et al., 2009, 130 2011, King et al., 2015, 2017), pyrolysis-based mass spectrometry (Alexander et al., 131 2012, 2013), thermogravimetry (Lee et al. 2016, Garenne et al. 2014, King et al. 2015, 132 Gilmour et al. 2019, Bonal et al. 2020) as well as Karl-Fisher titration. Each of these techniques has pros and cons. The water abundances used for the present work were 133 134 derived from thermo-gravimetric analysis (TGA, Garenne et al. 2014, Bonal et al., 2020), 135 on the same sample or same batch of sample that was used for reflectance spectroscopy. 136 This is an important point since many carbonaceous chondrites are breccias (Bischoff et al., 2006), and different fragments of the same meteorites may show contrasted water 137 138 contents (Beck et al., 2014b). One of the disadvantages of TGA is that, except when it is coupled with mass spectrometry or infrared, it is not compound specific. This means 139 140 that from TGA data we do not know if the mass loss is due to water, or if other 141 compounds contribute (i.e. carbonates and organics). Still, they probably only contribute

142 in a minor way since the TGA data (Garenne et al., 2014) were found to show a good 143 correlation with H content determined independently (Alexander et al., 2012, 2013), as 144 well as with IR spectroscopy (Beck et al., 2014a, Eschrig et al., 2020). In this work we 145 used TGA data obtained in earlier studies (Garenne et al., 2014; Bonal et al., 2020). The 146 mass analyzed are typically 30 mg of samples for TGA measurements, and 30-50 mg for reflectance spectra. The H₂O content is taken as the 200-770° mass loss as used in 147 Garenne et al. (2014) for CI and CM and as the 200-900°C mass loss for CO, CV and CR as 148 149 used in Bonal et al. (2020). Note that this definition is different from that of King et al. 150 2015 that suggested to use 200-800°C for CI phyllosilicate dehydration.

151 152

153

154

3. Remote quantification

3.1 Lessons from transmission IR spectroscopy

Because OH bonds have a high dipolar moment they are active in infrared 155 156 spectroscopy. The bending mode of water has a fundamental vibration around 6 µm 157 while the OH stretching modes have fundamental vibrations around 2.7 µm for water 158 and sometimes at higher wavelength for X-OH (where X is a transition metal). 159 Combination and harmonic modes can be found in the vis-NIR (1.05, 1.4, 1.9, 2.1-2.3) 160 and around 3-µm. The so-called 3-µm band is a composite feature extending from 2.7 to 161 about 4-µm with contributions from fundamental, harmonic and combination of 162 stretching and bending vibration.

163 Transmission spectroscopy is sensitive to water related absorptions and can be 164 used to quantify water abundance down to ppm levels (for example in tektite; Beran and 165 Koeberl, 1997). In previous works, we studied water "speciation" and abundance of OH/H₂O within carbonaceous chondrites (bulk sample: Beck et al., 2010, 2014, matrix: 166 Bonal et al., 2016, 2020) and micrometeorites (Battandier et al., 2018). These works 167 revealed that under ambient conditions adsorbed terrestrial water contributes 168 169 significantly and contaminates the 3-µm region (Beck et al. 2010). They also showed a 170 change of the position of the absorption maximum (Beck et al. 2010) for CM chondrites 171 and a correlation between the intensity of the 3-µm band (normalized to the silicate 172 feature intensity) and hydrogen content (Beck et al., 2014).

- 173 174
- 3.2 Complexities associated with reflectance

While transmission infrared is efficient to quantify water content, the use of the 3-μm band in reflectance is more challenging. Reflectance spectroscopy involves both absorption and reflection, and the resulting spectrum is controlled by composition (absorption properties) and physical properties (refractive index, grain sizes, porosity) and observation geometry. Detailed work by Milliken and Mustard (2005) has revealed some of the complexities in defining a unique water abundance calibration curves based on the 3-μm band.

182 To illustrate some of the difficulties, synthetic mixtures of an -OH bearing phase 183 with a dark component were modeled using Hapke (2012) theory. A dark and spectrally 184 flat component was mixed with a brighter component to which an -OH absorption 185 feature was added in the form of an exponentially modified Gaussian (Potin et al., 2020a) (Fig. 1). Simulations were run so that the volume fraction of the -OH free and -186 187 OH bearing compounds were kept constant, implying that the amount of water in the 188 mixture was constant. However, the relative grain size between the two constituents 189 was changed. Calculations showed that the band depth could vary by a factor of ten, in 190 the grain size range investigated (diameter ratio varying between 0.05 and 500, and the diameter of the bright grain being 10-µm). When the dark grains are large, the mixture
is relatively bright and the dependence of band depth on the size of the dark grains is
modest. When the size of the dark grains is smaller than the size of the bright grains,
then the mixture is dark and the dependence of band depth to the size of the dark grains
is high. Note that these calculations do not apply to grain sizes that are much smaller
than wavelength and should follow a different regime of radiative transfer.

197 In this model case, the band depth alone is found to be a degenerated parameter, 198 which will fail in retrieving water content: samples with the same water content have 199 different band depth. Applying radiative transfer models that try to reproduce not only 200 band depth but also absolute reflectance may help in this matter, since they can provide 201 constraints on grain size and remove some of the degeneracy. However, they rely on a 202 certain number of parameters (nature and intensity of the opposition effect, shape of the 203 single particle phase function, optical constants,...) that may be difficult to constrain and 204 often need an a priori hypothesis. Another approach that may be used is to analyze 205 samples that can be seen as simulants of asteroids surfaces, namely meteorites.

206 207

208

209

3.3 Calibration curve

Using meteorites as simulant of asteroidal surfaces has shown great success in predicting the composition of S and V type asteroid (Nakamura et al. 2011; DeSanctis et al. 2012). Even if the meteorite is not exactly made of the same material as the surface of the asteroids, it may provide a good analogue in terms of grain size, texture and mineralogy, and can then release some of the degeneracies associated with reflectance spectroscopy.

216 Several metrics to quantify water abundance from reflectance spectra have been defined and investigated in the past, in particular in Milliken and Mustard (2005) and 217 218 Pommerol and Schmitt (2008). Metrics specific to carbonaceous chondrites have been 219 discussed in Rivkin et al. (2003), Kaplan et al. (2019), Garenne et al. (2016) and Beck et 220 al. (2018). The specificity of the work discussed in the present article is to try to define metrics that are applicable to different classes of carbonaceous chondrites, and to use 221 222 newly acquired spectra on CR, CO and CV chondrites. Here, we tested several of those 223 metrics. We will discuss them in the next paragraph.

224 One of the difficulties in ground-based investigations of small bodies in the 3-µm 225 region is the presence of water-vapor and ice in the earth-atmosphere that mask a 226 significant portion of the absorption, including the absorption maximum for most 227 phyllosilicates. A method that has been used to circumvent this problem is to use a 228 combination of band depth at 2.9 and 3.2 µm (Sato al., 1997; Rivkin et al., 2002), outside 229 of the Earth's atmospheric absorption. A good correlation between these two band 230 depths was found previously (Sato et al., 1997, Takir et al., 2019) as well as in our 231 dataset obtained on carbonaceous chondrites (Figure 2). Within this array the CM 232 chondrites appear to define a line offset from that defined by CV, CO and CR chondrites, 233 which can be explained by different shapes of the 3-µm band. The CM chondrite (as well 234 as the CR1 GRO 95577) have a band with a maximum of absorption around 2.7-2.80 µm 235 while CO, CV and CR tend to have an absorption maxima in the 2.85-3.0 µm range 236 (Eschrig et al., 2020). Figure 3 presents the relation between carbonaceous chondrites 237 water content and the band depth at 2.9 µm. This graph shows a strong dispersion in the 238 dataset and that the different classes of carbonaceous chondrites show different 239 relations between water-content and band depth at 2.9 µm. More specifically the slope

240 of the band depth vs H₂O content seems to be lower in the case of CM chondrites than in 241 the case of CV-CO chondrites. This can be explained by the fact that OH may be present 242 in the form of oxides in some of the samples (CV) rather than in phyllosilicates. These 243 distinct behaviors may also be related to the fact that the petrographic constituents 244 (Chondrules, matrix, metal, CAI) are not distributed in the same way between those 245 various meteorite groups and are not of the same size (Krot et al., 2006). Post-accretion thermal history may also have played a role in shaping the reflectance spectra of these 246 247 samples.

248 Because the energy of the absorption is spread among the whole band, band 249 areas or integrated band depths are criteria often used in spectroscopy. In figure 4, we 250 present the integrated 3- μ m band depth (between 2.6 and 3.8 μ m) as a function of the 251 water content, and a behavior similar to the 2.90 µm band depth is seen. After testing 252 several metrics, the sum of the 2.75 and 2.80 µm band depths was found to correlate 253 best with water content (Figure 5). Still, the quality of the correlation is modest. Such a 254 combination of band depth was already tested in previous studies (Garenne et al., 2016; 255 Beck et al., 2018), with the idea to define a criteria that would be specific to CM 256 chondrites phyllosilicate, that tend to have band maxima in the 2.75-2.80 µm range, at 257 shorter wavelength than adsorbed water (2.85 μ m) or water ice (3.1 μ m). The fact that 258 this criterion shows the best correlation with water content when considering 259 carbonaceous chondrites in general appears somehow fortuitous given the difference in 260 3-µm band shape between CM, CR, CV and CO. The difference in band shape implies 261 different mineral host of -OH groups, which a priori should have different molar 262 absorption coefficient at a given wavelength. To explain this improved correlation, one 263 may then invoke that molar absorption coefficient are about the same at 2.75 and 2.80 264 μm for all these samples, which could in principle be tested but not simply (this may 265 need transmission measurement of samples of well controlled thicknesses). The other 266 possibility is that because CO and CV chondrites are brighter than CM chondrites, for a 267 given water content, band depth are smaller for CM chondrites than CO and CV, as found 268 in our simulations (part 3.2 and figure 1). By using a wavelength which in the case of CV 269 and CO chondrite is on the wing of the absorption band, this effect is somehow 270 compensated.

271 Still overall, the correlation in Figure 5 is not great which may be due to errors on 272 the measurements of water content. This error can be estimated by comparing the water 273 content measured with TGA to that measured by mass spectrometry, and should be of 274 the order of 2 wt.% H₂O. This is not enough to explain the spread observed in figure 5, 275 which is rather attributed to a true spectral diversity, in relation with grain sizes, 276 mineralogy, which themselves are related to the often-complex accretion and 277 metamorphic history of these samples. Still, this trend enables us to remotely infer 278 water content for samples expected to be "similar" to carbonaceous chondrites, though 279 with large error. Errors on the retrieved amount of water content were estimated by 280 calculating confidence bands to the linear regression of the whole dataset presented in 281 figure 5. This resulted in typical errors of +/- 4 wt.% for a 90 percent confidence.

- 282
- 283
- 284 285

3.4 Temperature, grain size and observation geometry effects

Some limitations apply to the "hygrometer" proposed above, which was
 defined using powders (typical grain size 50-150 μm, Garenne et al., 2016) measured
 under standard observation geometry, under vacuum and 80C.

289 3.4.1 Effect of temperature

291 Temperature has an effect on the 0.4-2.5 µm reflectance spectra of ordinary 292 chondrites (Hinrich and Lucey, 2002), and corrections need to be applied to determine 293 remotely the composition of S-type asteroids (Dunn et al. 2013, Burbine et al. 2002). 294 Less is known in the case of carbonaceous chondrites, and the change of the 3-um band 295 of carbonaceous chondrites when exposed to low-temperature has not been studied to 296 our knowledge. While molecular water in the form of ice or hydrated minerals has a 3-297 um band that will change with temperature because of slight re-organization in the 298 crystal structures, metal-OH in phyllosilicates are not expected to show a strong 299 variation of their absorption when exposed at main-belt asteroid temperature as was 300 observed for the Ceres simulants measured under Ceres-like temperature (Galliano et 301 al., 2020).

302 303

304

290

3.4.2 Powder vs rock

305 Because of collisions occurring on their surfaces, a layer of fine powder, 306 analogue to the lunar regolith is likely to cover large main-belt asteroids. Typical grain 307 size determined for lunar soils is of 0.1 mm (Carrier, 1973). On the contrary small near-308 earth asteroids, and to some extent possibly small main-belt asteroids, appear to be 309 rubble-piles, and therefore may have a surface covered by rocks rather than by fine 310 particulate materials, as observed for asteroid Bennu (DellaGiustina et al., 2019). This 311 difference in texture is reflected in the difference in thermal inertia between small and 312 large asteroids (Delbo et al., 2015). In order to investigate the difference between the 313 hydration signatures of powder and rocks, fragments of the CM fall Aguas Zarcas were measured before and after grinding (Fig. 6). Results showed systematic differences 314 between rock and powder including, a change of slope from blue to red, more 315 316 pronounced 0.7 and 0.9 µm feature in the case of the powder, and a deeper 3-µm band 317 for powders than for rocks. Because the measurements were not obtained under 318 vacuum, the exact shape of the 3-µm band cannot be compared to the rest of the dataset. Still, when considering absorption depth at 2.75 µm (where adsorbed water 319 320 contribution should be more limited) the band depth is typically 35 to 60 % larger in the 321 case of powder than rocks. This analysis suggests that applying the calibration defined 322 in figure 5 to an asteroid covered by rocks rather than regolith will result in an 323 underestimation of the water content. Note also that differences in the spectral 324 signatures of CM powders and thin section were also observed by Hanna et al. (2020).

325 326

327

3.4.3 Observation geometry

328 Reflectance spectra of meteorites are often measured in the laboratory under 329 "standard" geometry, i.e. with a phase angle of 30° and a usually low-incidence angle. 330 Ground-based observations of main-belt asteroids are obtained at phases ranging from 331 0 to 30° and are integrated over a whole hemisphere. As a consequence, the phase angle 332 is usually different between laboratory data and ground-based observations but incidence and emergence as well. Meteorite powders and rocks do not behave as 333 334 lambertian surfaces (Gradie et al., 1980, Capaccioni et al., 1986, Beck et al., 2012, Potin et al., 2019), which can have an impact on band depth. Typically, if we exclude extreme 335 336 observation geometries (incidence and emergence above 50°) the variation of the 2.75µm band depth of a powdered CM chondrites was found to be of the order of 20% within 337

the range of geometry studied by Potin et al. (2019). While it may be worth modeling the effect of observation geometry on the band depth for an asteroid with topography, it may not impact the remote estimate of water content too significantly.

- 341
- 342 343

344

346

4. Application to C-complex MBAs

345 4.1 The amount of water

347 The new combined band depth parameter we defined was applied to space-based 348 observations of C-complex main-belt asteroids from Usui et al. (2018) and to orbit-based 349 observation of Ceres (DeSanctis et al., 2015; Marchi et al., 2018) (Table 2). The shape of 350 the 3-µm band varies among the studied objects (see Table 1). For most C-complex the 351 band shape resembles that of CM chondrites (sharp-type, Usui et al., 2018; Potin et al., 352 2020) but for a few asteroids the band shape is different. Two objects (Ceres, Hygiea) 353 have a small absorption at 3.06 µm interpreted by ammonium ions in phyllosilicates 354 (King et al., 1992), and a few asteroids have a broader feature with a maxima at 3.1 µm 355 that has been interpreted by a thin layer of water-ice (Rivkin and Emery, 2010; Campins 356 et al., 2010), goethite (Beck et al., 2011), or ammonium-salts (Poch et al., 2020). Given 357 the fact that our criteria uses a lower wavelength (2.75-2.80 µm) than where ammonium 358 ion or thin layer of water-ice absorb, it should not be too much perturbated by the 359 presence of these compounds, and will enable to retrieve the amount of "water" present 360 in a same form as in carbonaceous chondrites. Water ice will not be accounted for with 361 our criteria.

The band depth at 2.75 and 2.80 microns were calculated (with a continuum at 362 363 2.6μ m), summed and converted into water content using the regression line in figure 5. The values found are between 0 and 10.3 wt. % for the studied dataset. Water contents 364 365 for some of the asteroids investigated with Akari (Usui et al., 2018) were also determined by Rivkin et al. (2003). The values derived in the present work are slightly 366 367 lower than those found in Rivkin et al. (2003) with the exception of 2-Pallas for which 368 the estimate in the present work is higher than their value. Note that within the limit of 369 the calibration errors presented earlier the estimates from this work and those of Rivkin 370 et al. (2003) agree.

371 In figure 7, the water content derived for C-complex is plotted against the asteroid 372 diameter. This graph does not reveal obvious relations between the derived amount of 373 water and the size of the asteroid. Comparison of the derived water content also reveals 374 that at present there are no large asteroids that are a match to the water-rich CI 375 chondrite Orgueil. This is somewhat paradoxal since, among meteorites, CI chondrites 376 have the chemical composition that is closest to the solar photosphere, suggesting that 377 CI-precursor like material should have been the dominant dust within the solar 378 protoplanetary disk. Two propositions can explain this paradox: whether CI-precursor 379 like material did not accrete onto small bodies, or the small bodies that accreted CI-380 precursor like material only rarely experienced aqueous alteration.

This graph also confirms the observations previously noted by Rivkin et al. (2003) and Hiroi et al. (1996) that C-complex asteroids appear less hydrated than the most hydrated carbonaceous chondrites. As studied by several authors, aqueous alteration has been found to be variable among carbonaceous chondrites, and the definition of an extent of aqueous alteration has been debated (Rubin et al., 2007, Alexander et al., 2013, Howard et al., 2009, Beck et al., 2014). Generally, the total amount of OH/H₂O present in carbonaceous chondrites appear to vary in the order CI > CM >CV-CO-CR. Some
exceptions to this trend have been found. Some CO or CR can show unusually large
amount of water (the CR1 GR095577 or the CO MIL 07687). Also, an important fraction
of CM chondrites has been classified as thermally metamorphosed, and contain lower
amount of water than "normal" CM (Nakamura et al., 2005, Alexander et al., 2012,
Garenne et al., 2014, Quirico et al., 2018).

When comparing the water content derived from B&C objects observed by Usui et al. (2018), it is found that their water content are more similar to those derived for CO-CV-CR, and lower that non-metamorphosed CM. However, the position of the maxima of absorption is generally at shorter wavelengths than that measured for CO-CV-CR (Eschrig et al., 2020).

398 399

400

4.2 The hydration-dehydration trend

401 There are three hypotheses that have been formulated to explain the distribution
402 of water observed for C-complex: space weathering, thermal metamorphism, and the
403 presence of unlithified IDP-related objects.
404

405 Space weathering can be described as the ensemble of processes acting at the 406 surface of an airless body (Pieters and Noble, 2016). These processes include irradiation 407 by the solar wind and galactic cosmic rays, as well as impacts by micrometeorites. Space 408 weathering has been shown to significantly modify the optical properties of ordinary 409 chondrites and S-type asteroids (Chapman, 2004). A number of recent studies have 410 investigated the impact of both processes on carbonaceous chondrites-like surfaces by 411 ion or laser irradiation to simulate solar wind effects and micrometeorite impacts 412 respectively (Matsuoka et al., 2020; Lantz et al., 2017). Both processes were found to 413 induce a progressive but moderate bluing of the spectra as well as a progressive 414 decrease in the 3-µm band, with increasing irradiation dose or laser intensity. In order 415 to search for these signatures of space weathering on large C-complex asteroids, the 416 intensity of hydration is plotted against the spectral slope (R2.45.R0.55) in figure 8. 417 This graph reveals however an increase of slope with decreasing hydration, which is the 418 opposite of the trend observed in space weathering experiments. This observation does 419 not mean that space weathering is not active on C-complex. Indeed, the difference 420 between CM chondrites and the most altered C-complex asteroids observed in figure 8 421 could be explained by space weathering. However, the observed trend suggests that the 422 variability among C-complex main-belt asteroids is not due to different intensities of 423 space weathering but rather to variable compositions.

424 Thermal metamorphism has been proposed as a mechanism to explain the 425 general depletion of C-complex asteroids in water when compared to CM chondrites 426 (Hiroi et al., 1996). Thermal metamorphism may have occurred at the surface of small 427 bodies as a consequence of radioactive decay in the first tens of millions of years of the 428 Solar System, or as impact-induced heating over a longer period of time. The 429 identification of heated CM chondrites supports the idea that the surface of C-types may 430 have been thermally dehydrated. This view if supported by observations of the NEA Ryugu by the Hayabusa-2 spacecraft (Kitazato et al., 2019). In the case of MBAs, several 431 432 challenges to this hypothesis have been discussed in Vernazza et al. (2015). They 433 include observation in the 10-µm region, the overall low-density of C-complex and the 434 proportion of heated CM among CM chondrites. The favored hypothesis in Vernazza et al. (2015), discussed also in Rivkin et al. (2019), is rather that the non-hydrated C-435

complex are primitive bodies that rather deliver samples to Earth in the form of
interplanetary dust particles. Because heated CMs tend to have noticeable water content
and 3-μm band depths, the presence of water-poor C-complex would tend to favor the
hypothesis of Vernazza et al. (2015).

The reader should also keep in mind that present-day delivery of carbonaceous
chondrites is unlikely to be samples directly ejected from the large C-complex asteroids
discussed here. The

443 A last possibility, that has not been formulated previously, is that the amount of terrestrial water present in carbonaceous chondrites is underestimated. and 444 445 subsequently that the amount of asteroidal water in carbonaceous chondrites is 446 overestimated. Recent analysis of Vacher et al. (2020) may support this hypothesis. 447 Indeed, the amount of hydrogen derived for CM samples exposed to 120°C and vacuum 448 for 48h were significantly lower than those estimated by Alexander et al. (2012). This is 449 of particular interest for Orgueil, the sample that shows the largest change in the shape 450 of the 3-µm band when exposed to vacuum and moderate heating (Beck et al., 2014; 451 Potin et al., 2020). The spectral slope of powders from the fresh fall Aguas Zarcas were 452 not found to be significantly bluer that other CM chondrites (1.32;1.38;1.57). This means 453 that if terrestrial oxidation occurs and modifies mineralogy and water content of CM 454 chondrites powders, this may be a quasi-immediate effect. Samples from Bennu and 455 Ryugu will certainly be beneficial in understanding possible issues with contamination 456 by terrestrial water, if they can remain unexposed to terrestrial water before reflectance spectra measurements and water abundance estimates. 457

458 459

460

4.3 The Ceres case

461 Ceres is the largest main-belt asteroid and is now considered as a past ocean 462 world. As observed from orbit and by the Dawn mission, Ceres is covered by dark 463 hydrated material (Lebofksy et al., 1981; DeSanctis et al., 2015). The 3-μm region of 464 Ceres is distinct from most C-complex asteroids, since signatures of ammonia have been 465 observed, suggesting an outer Solar System signature (DeSanctis et al., 2015) and a 466 connection to comets (Poch et al., 2020). Only a few asteroids share this peculiar 467 signature (Takir et al., 2013; Rivkin et al., 2019).

In addition to a detailed mapping of the surface of Ceres in the Vis and IR, the Dawn mission also remotely determined the amount of hydrogen present in the top first meter of Ceres (Prettyman et al., 2016). These measurements revealed the presence of "permafrost" in the high latitude regions of Ceres and a typical hydrogen content of 1.9 wt.% (±0.2) in equatorial regions (Prettyman et al. 2016, Marchi et al., 2018).

473 By applying the calibration of water content presented here, it is possible to 474 estimate how much water is present at the surface of Ceres, and therefore how much 475 hydrogen detected by GRaND is related to -OH in phyllosilicates. Using typical 476 reflectance spectra of Ceres in the 3-µm region (Marchi et al., 2018) the water content 477 derived for Ceres equatorial region is 5.2 wt. % (±4), which converts into a [H wt.%] of 0.58 wt. % (±0.44). This means that at least 1.32 wt. % (±0.44) of hydrogen in the 478 479 equatorial regions of Ceres is present in other forms than hydrated minerals, the 480 candidates being NH₄⁺ and H-bearing organics as observed by the VIR instrument 481 (DeSanctis et al., 2015). In order to estimate how much hydrogen may be present in the 482 form of NH₄+, we used the experimental reproduction of Ceres spectra presented in 483 Galiano et al., (2020). The best match to Ceres average spectra was obtained with a 484 mixture using 28 wt. % of NH4+-montmorillonite. Within NH4+-montmorillonite,

485 hydrogen present in NH₄⁺ is estimated to be around 0.3 wt. % (Pironon et al., 2003), 486 which converts into an estimated abundance of hydrogen contained in ammonium ions 487 of around 0.1 wt. % of the equatorial material of Ceres. The hydrogen content remaining 488 for organic compounds is therefore 1.22 wt.% (±0.44). If the organic compounds are 489 similar to CM chondrite insoluble organic matter (IOM) with an H/C close to 0.65 this 490 converts into a carbon content of 22.5 wt. % (±8.1). This is slightly higher but in 491 reasonable agreement with one of the models proposed for Ceres surface composition 492 (20.2 wt. %, Marchi et al., 2019). Such very high values have also been proposed by 493 Kaplan et al., 2018 but for the organic hotspots. If the organic carbon is present in the 494 form of less refractory organics, similar to the soluble organic compounds encountered 495 in meteorites then its H/C may be much higher and the carbon content on the surface of 496 Ceres lower (for instance, with H/C =1.55 for methanol extract in Schmitt-Kopplin et al., 497 2010, the carbon content would be around 9.4 wt. $\%(\pm 3.4)$. 498

499 It is important to stress that these estimates of organic content at the surface of 500 Ceres (as well as the ones of Marchi et al., 2018) rely on several hypothesis, one of the 501 strongest being that the surface of Ceres is vertically homogeneous within the depth 502 probed by both infrared and neutron. This hypothesis is reasonable since it is probable 503 that similarly to the Moon surface, gardening induces some level of mixing in the top 504 meter at geological timescales. Under the hypothesis that Ceres' organics are similar to 505 meteorite IOM or soluble organic matter (SOM), the amount of carbon obtained here is 506 much higher than the C-content of bulk carbonaceous chondrites (at. C/Si about 0.8), but in the range of values found for IDPs (at. C/Si around 2) or similar to values derived for 507 508 comet 67P (at. C/Si=5.5) (Bardyn et al., 2017, Herique et al., 2018). In addition to the identification of ammonium ion on both Ceres and comets (Poch et al., 2020; Altwegg et 509 510 al. 2020), the richness in carbon strengthens the connection between Ceres and 511 cometary materials.

512 513

514

4.4 Total amount of water in the B&C reservoir

515 The volume average for the studied asteroids is 5.0 wt.% (4.5 wt. %, excluding 516 Ceres). Under the hypothesis that this value is representative of the bulk material 517 constituting the C-type population of asteroids, we can use the mass of this population 518 by DeMeo and Carry (2013) to estimate the amount of water they represent (this 519 calculation neglects the possible presence of ice in their interior). This is certainly a 520 strong assumption but at the moment there is little evidence for internal heterogeneity 521 for C-complex (at least for Ch-Cgh). First a Vis-NIR survey of Vernazza et al. (2016) 522 revealed that Cgh-Ch asteroids of different sizes show very little spectral diversity with 523 the exception of a change of slope that can be attributed to a change of grain size. Second 524 in the case of (41) Daphne, one of the few C-complex asteroids with constrain on the 525 internal structure, observation of its shape and determination of its density do not 526 support differentiation (Carry et al., 2019).

527 The assumption that the $[H_2O]$ value derived is representative of the object as a 528 whole implies that exogeneous process do not modify the water content. If we make the 529 hypothesis that the C-complex richest in $[H_2O]$ is a space-weathered version of the most 530 altered CM, this means that we underestimate water content of C-complex by 20-30 %. 531 Also, impact may produce dehydration of surface material, but at least in the case of 532 Ceres the 2.7 µm band depth shows limited variability across the surface, and the 533 variability does not seem to be related to cratering (Ammannito et al., 2017). Also note that when making the estimate of total amount of water in the C-type reservoir, we neglect the present of water-ice in theire interior. Water-ice is suspected to be a major constituent of Ceres interior, and may also be present in the interior of C-type asteroids in general. However, it is difficult at the moment to estimate how much water ice (and possibly also other type of ices) is present within C-type.

539 With the above-mentioned limitations in mind, the value obtained for the amount of 540 water in the C-complex reservoir is of 7.1 x 10^{19} kg, i.e. 3/4 of the mass of Enceladus. As a whole, the C-complex reservoir only represents 0.5 % of the total amount of water 541 542 present on Earth (Marty, 2012). Note that the fact that this amount of water derived is 543 much lower than that found on Earth does not preclude the fact that C-complex 544 asteroids may have been a major source of volatiles in the inner Solar System 545 (Alexander et al., 2012). Main-belt C-complex asteroids are thought to be implanted 546 from a more distant source region (beyond Jupiter), as a consequence of the dynamical 547 evolution of the Solar System (Raymond and Izodoro, 2017; Walsh et al., 2012). In other 548 words, the initial mass of the C-complex reservoir was probably several orders of 549 magnitude higher than what can be weighted today in the main-belt. 550

5. Conclusions

In this work we discuss an approach to quantify the equivalent water abundance at the surface of main-belt asteroids from space-based observations of the $3-\mu m$ absorption band in comparison to laboratory measurements on carbonaceous chondrites obtained under a controlled atmosphere. From this work, the following conclusions can be drawn.

When using band depths above 2.9 μm (i.e. outside of the atmospheric vapor
absorption), there is no unique relation between band depth and water content that is
valid for all classes of carbonaceous chondrites studied here (CI, CM, CO, CV, CR).

 $\begin{array}{rl} \mbox{-} A \mbox{ metric is defined that appears to work for all classes of carbonaceous} \\ \mbox{562} \mbox{ chondrites studied, using a combination of band depths at 2.75 and 2.80 μm. A \\ \mbox{significant error on the estimate exists (typically 4 wt. %), that is inherent to the \\ \mbox{complexity of radiative transfer in a complex media like carbonaceous chondrites.} \end{array}$

565 - This metric is used to infer the water content on large B & C types, which were 566 investigated in the 3-µm region by Usui et al. (2018) using the Akari space telescope. In 567 the case of asteroids which were also studied in Rivkin et al. (2003) using ground-based 568 observations, the derived values are in agreement within the error. The derived values 569 for water content range between 0 and 11.5 wt. % (+/- 4 wt.%, 90 % confidence). The 570 average value for the 20 objects investigated is 5.0 wt % (4.5 wt. % if Ceres is excluded). 571 If this value is taken as a representative of the whole population, the C-complex "water" 572 reservoir is of 7.1×10^{19} kg, which is about the mass of Enceladus or 0.05 Earth oceans.

573 - The water content calculated for the most hydrated asteroids are lower than 574 those of the most hydrated meteorites including Orgueil. This difference may be 575 attributed to space weathering or to an underestimated contribution of terrestrial water 576 to the carbonaceous chondrites water budget.

577 - An anticorrelation is found between the water content and the vis-NIR slope for
578 B & C type MBA. This is opposite to the expected space weathering trends and appears
579 to reflect a continuous mixing between two styles of materials.

- Applying this water quantification tool to Ceres enables the estimation of the amount of hydrogen present in the form of organics, within the equatorial region. At

least 1.22 wt. % of hydrogen is expected to be present in the form of organics. This
richness in organics strengthens the connection between Ceres and cometary materials.

588 ACKNOWLEDGMENTS:

This work was funded by the European Research Council under the H2020 framework program/ERC grant agreement no. 771691 (Solarys). Additional support by the Progamme National de Planétologie and the Centre National d'Etude Spatiale is acknowledged. Comments by Ashley King and an anonymous reviewer greatly improved the manuscript. Vincent Jacques and Emmanuel Jehin are acknowledged for providing the Aguas Zarcas samples.

- 595
- 596
- 597
- 598 REFERENCES:
- Alexander, C.M.O. 'D, Bowden, R., Fogel, M.L., Howard, K.T., Herd, C.D.K., Nittler, L.R.,
 2012. The provenances of asteroids, and their contributions to the volatile
 inventories of the terrestrial planets. Science 337, 721.
- Alexander, C.M.O. 'D, Howard, K.T., Bowden, R., Fogel, M.L., 2013. The classification of CM
 and CR chondrites using bulk H, C and N abundances and isotopic compositions.
 Geochimica et Cosmochimica Acta 123, 244–260.
- Altwegg, K., Balsiger, H., Hänni, N., Rubin, M., Schuhmann, M., Schroeder, I., Sémon, T.,
 Wampfler, S., Berthelier, J.-J., Briois, C., Combi, M., Gombosi, T.I., Cottin, H., De
 Keyser, J., Dhooghe, F., Fiethe, B., Fuselier, S.A., 2020. Evidence of ammonium salts
 in comet 67P as explanation for the nitrogen depletion in cometary comae. Nature
 Astronomy 4, 533.
- Ammannito, E., DeSanctis, M.C., Ciarniello, M., Frigeri, A., Carrozzo, F.G., Combe, J.-P.,
 Ehlmann, B.L., Marchi, S., McSween, H.Y., Raponi, A., Toplis, M.J., Tosi, F., CastilloRogez, J.C., Capaccioni, F., Capria, M.T., Fonte, S., Giardino, M., Jaumann, R.,
 Longobardo, A., Joy, S.P., Magni, G., McCord, T.B., McFadden, L.A., Palomba, E.,
 Pieters, C.M., Polanskey, C.A., Rayman, M.D., Raymond, C.A., Schenk, P.M., Zambon,
 F., Russell, C.T., 2016. Distribution of phyllosilicates on the surface of Ceres. Science
 353, aaf4279.
- Bardyn, A., Baklouti, D., Cottin, H., Fray, N., Briois, C., Paquette, J., Stenzel, O., Engrand, C.,
 Fischer, H., Hornung, K., Isnard, R., Langevin, Y., Lehto, H., Le Roy, L., Ligier, N.,
 Merouane, S., Modica, P., Orthous-Daunay, F.-R., Rynö, J., Schulz, R., Silén, J.,
 Thirkell, L., Varmuza, K., Zaprudin, B., Kissel, J., Hilchenbach, M., 2017. Carbon-rich
 dust in comet 67P/Churyumov-Gerasimenko measured by COSIMA/Rosetta.
 Monthly Notices of the Royal Astronomical Society 469, S712.
- Bates, H.C., King, A.J., Donaldson Hanna, K.L., Bowles, N.E., Russell, S.S., 2020. Linking
 mineralogy and spectroscopy of highly aqueously altered CM and CI carbonaceous
 chondrites in preparation for primitive asteroid sample return. Meteoritics and
 Planetary Science 55, 77.
- Battandier, M., Bonal, L., Quirico, E., Beck, P., Engrand, C., Duprat, J., 2016.
 Characterization of the Organic Matter and Hydration State of a Series of Antarctic
 Micrometeorites, in: Lunar and Planetary Science Conference. p. 1475.
- Beck, P., Garenne, A., Quirico, E., Bonal, L., Montes-Hernandez, G., Moynier, F., Schmitt, B.,
 2014a. Transmission infrared spectra (2-25 mu m) of carbonaceous chondrites (CI,
 CM, CV-CK, CR, C2 ungrouped): Mineralogy, water, and asteroidal processes. Icarus
 229, 263–277. https://doi.org/10.1016/j.icarus.2013.10.019

- Beck, P., Maturilli, A., Garenne, A., Vernazza, P., Helbert, J., Quirico, E., Schmitt, B., 2018.
 What is controlling the reflectance spectra (0.35-150 μm) of hydrated (and dehydrated) carbonaceous chondrites? Icarus, Volume 313, p. 124-138. 313, 124-138. https://doi.org/10.1016/j.icarus.2018.05.010
- Beck, P., Pommerol, A., Thomas, N., Schmitt, B., Moynier, F., Barrat, J.-A., 2012.
 Photometry of meteorites. Icarus 218, 364–377.
- Beck, P., Quirico, E., Garenne, A., Yin, Q.-Z., Bonal, L., Schmitt, B., Montes-Hernandez, G.,
 Montagnac, G., Chiriac, R., Toche, F., 2014b. The secondary history of Sutter's Mill
 CM carbonaceous chondrite based on water abundance and the structure of its
 organic matter from two clasts. Meteoritics & Planetary Science 49, 2064–2073.
 https://doi.org/10.1111/maps.12273
- Beck, P., Quirico, E., Montes-Hernandez, G., Bonal, L., Bollard, J., Orthous-Daunay, F.-R.,
 Howard, K.T., Schmitt, B., Brissaud, O., Deschamps, F., Wunder, B., Guillot, S., 2010.
 Hydrous mineralogy of CM and CI chondrites from infrared spectroscopy and their
 relationship with low albedo asteroids. Geochimica et Cosmochimica Acta 74,
 4881–4892.
- Beck, P., Quirico, E., Sevestre, D., Montes-Hernandez, G., Pommerol, A., Schmitt, B., 2011.
 Goethite as an alternative origin of the 3.1 mu m band on dark asteroids.
 Astronomy & Astrophysics 526, A85. https://doi.org/10.1051/00046361/201015851
- Beran, A., Koeberl, C., 1997. Water in Tektites and Impact Glasses by FTIR Spectrometry.
 Meteoritics and Planetary Science 32, 211.
- Bischoff, A., Scott, E.R.D., Metzler, K., Goodrich, C.A., 2006. Nature and Origins of
 Meteoritic Breccias, in: Meteorites and the Early Solar System II. p. 679.
- Bonal, L., Beck, P., Nakamura, T., Enokido, Y., Gattacceca, J., Eschrig, J., 2019. A Complex
 Interplay of Heat and Aqueous Alteration Experienced by the Paris CM Chondrite,
 in: 82nd Annual Meeting of The Meteoritical Society. p. 6298.
- Bonal, L., Gattacceca, J., Garenne, A., Eschrig, J., Rochette, P., Krämer Ruggiu, L., 2020.
 Water and heat: New constraints on the evolution of the CV chondrite parent body.
 Geochimica et Cosmochimica Acta 276, 363.
- Burbine, T.H., McCoy, T.J., Meibom, A., Gladman, B., Keil, K., Cellino, A., Paolicchi, P.,
 Binzel, R.P., 2002. Meteoritic Parent Bodies: Their Number and Identification, in:
 Bottke, W.F. (Ed.), Asteroids III. pp. 653–667.
- 667 Campins, H., Hargrove, K., Pinilla-Alonso, N., Howell, E.S., Kelley, M.S., Licandro, J., Mothé668 Diniz, T., Fernández, Y., Ziffer, J., 2010. Water ice and organics on the surface of the
 669 asteroid 24 Themis. Nature 464, 1320–1321.
- 670 Carrier, W.D., 1973. Lunar Soil Grain Size Distribution. Moon.
- 671 Capaccioni, F., Cerroni, P., Barucci, M.A., Fulchignoni, M., 1990. Phase curves of
 672 meteorites and terrestrial rocks Laboratory measurements and applications to
 673 asteroids. Icarus 83, 325–348.
- 674 Carry, B., 2012. Density of asteroids. Planetary and Space Science 73, 98–118.
- 675 Carry, B., Vachier, F., Berthier, J., Marsset, M., Vernazza, P., Grice, J., Merline, W.J., 676 Lagadec, E., Fienga, A., Conrad, A., Podlewska-Gaca, E., Santana-Ros, T., Viikinkoski, 677 M., Hanuš, J., Dumas, C., Drummond, J.D., Tamblyn, P.M., Chapman, C.R., Behrend, R., Bernasconi, L., Bartczak, P., Benkhaldoun, Z., Birlan, M., Castillo-Rogez, J., Cipriani, 678 679 F., Colas, F., Drouard, A., Ďurech, J., Enke, B.L., Fauvaud, S., Ferrais, M., Fetick, R., 680 Fusco, T., Gillon, M., Jehin, E., Jorda, L., Kaasalainen, M., Keppler, M., Kryszczynska, 681 A., Lamy, P., Marchis, F., Marciniak, A., Michalowski, T., Michel, P., Pajuelo, M., 682 Tanga, P., Vigan, A., Warner, B., Witasse, O., Yang, B., Zurlo, A., 2019. Homogeneous

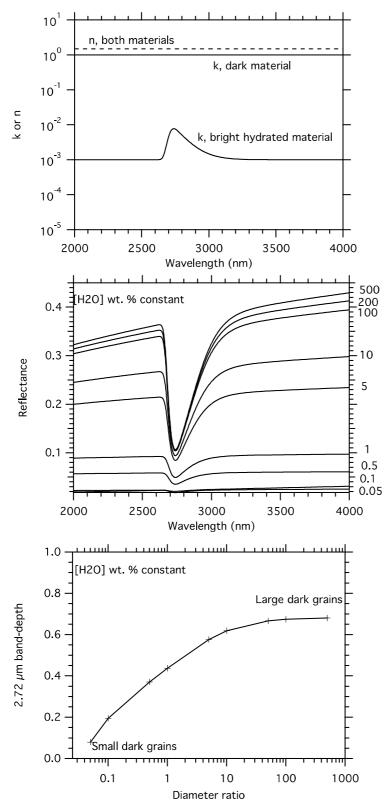
- 683 internal structure of CM-like asteroid (41) Daphne. Astronomy and Astrophysics684 623, A132.
- 685 Chapman, C.R., 2004. Space Weathering of Asteroid Surfaces. Annual Review of Earth
 686 and Planetary Sciences.
- Dellagiustina, D.N., Emery, J.P., Golish, D.R., Rozitis, B., Bennett, C.A., Burke, K.N., Ballouz,
 R.-L., Becker, K.J., Christensen, P.R., Drouet D'Aubigny, C.Y., Hamilton, V.E., Reuter,
- 689 D.C., Rizk, B., Simon, A.A., Asphaug, E., Bandfield, J.L., Barnouin, O.S., Barucci, M.A.,
- 690 Bierhaus, E.B., Binzel, R.P., Bottke, W.F., Bowles, N.E., Campins, H., Clark, B.C., Clark,
- 691 B.E., Connolly, H.C., Daly, M.G., Leon, J.D., Delbo', M., Deshapriya, J.D.P., Elder, C.M.,
- 692 Fornasier, S., Hergenrother, C.W., Howell, E.S., Jawin, E.R., Kaplan, H.H., Kareta, T.R.,
- Le Corre, L., Li, J.-Y., Licandro, J., Lim, L.F., Michel, P., Molaro, J., Nolan, M.C., Pajola,
- 694 M., Popescu, M., Garcia, J.L.R., Ryan, A., Schwartz, S.R., Shultz, N., Siegler, M.A.,
- 695 Smith, P.H., Tatsumi, E., Thomas, C.A., Walsh, K.J., Wolner, C.W.V., Zou, X.-D.,
- 696Lauretta, D.S., Team, O.-R., 2019. Properties of rubble-pile asteroid (101955)
- 697Bennu from OSIRIS-REx imaging and thermal analysis. Nature Astronomy.
- De Sanctis, M.C., Ammannito, E., Capria, M.T., Tosi, F., Capaccioni, F., Zambon, F., Carraro,
 F., Fonte, S., Frigeri, A., Jaumann, R., Magni, G., Marchi, S., McCord, T.B., McFadden,
 L.A., McSween, H.Y., Mittlefehldt, D.W., Nathues, A., Palomba, E., Pieters, C.M.,
 Raymond, C.A., Russell, C.T., Toplis, M.J., Turrini, D., 2012. Spectroscopic
 Characterization of Mineralogy and Its Diversity Across Vesta. Science 336, 697.
- De Sanctis, M.C., Ammannito, E., Raponi, A., Marchi, S., McCord, T.B., McSween, H.Y.,
 Capaccioni, F., Capria, M.T., Carrozzo, F.G., Ciarniello, M., Longobardo, A., Tosi, F.,
 Fonte, S., Formisano, M., Frigeri, A., Giardino, M., Magni, G., Palomba, E., Turrini, D.,
 Zambon, F., Combe, J.-P., Feldman, W., Jaumann, R., McFadden, L.A., Pieters, C.M.,
 Prettyman, T., Toplis, M., Raymond, C.A., Russell, C.T., 2015. Ammoniated
 phyllosilicates with a likely outer Solar System origin on (1) Ceres. Nature 528,
 241–244.
- DeMeo, F.E., Carry, B., 2014. Solar System evolution from compositional mapping of the
 asteroid belt. Nature 505, 629–634.
- 712DeMeo, F.E., Carry, B., 2013. The taxonomic distribution of asteroids from multi-filter all-713skyphotometricsurveys.Icarus226,723-741.714https://doi.org/10.1016/j.icarus.2013.06.027
- Drouard, A., Gattacceca, J., Hutzler, A., Rochette, P., Braucher, R., Bourlès, D., Gounelle, M.,
 Morbidelli, A., Debaille, V., Van Ginneken, M., Valenzuela, M., Quesnel, Y., Martinez,
 R., 2019. The meteorite flux of the past 2 m.y. recorded in the Atacama Desert.
 Geology 47, 673.
- Dunn, T.L., Burbine, T.H., Bottke, W.F., Clark, J.P., 2013. Mineralogies and source regions
 of near-Earth asteroids. Icarus 222, 273.
- Fornasier, S., Lazzarin, M., Barbieri, C., Barucci, M.A., 1999. Spectroscopic comparison of
 aqueous altered asteroids with CM2 carbonaceous chondrite meteorites.
 Astronomy and Astrophysics Supplement Series 135, 65–73.
- Galliano, A., Diri, F., Palomba, E., Longobardo, A., Schmitt, B., Beck, P., 2020. Spectral
 investigation of Ceres analogue mixtures: in-depth analysis of crater central peak
 material (ccp) on Ceres. Icarus.
- Garenne, A., Beck, P., Montes-Hernandez, G., Chiriac, R., Toche, F., Quirico, E., Bonal, L.,
 Schmitt, B., 2014. The abundance and stability of "water" in type 1 and 2
 carbonaceous chondrites (CI, CM and CR). Geochimica Et Cosmochimica Acta 137,
 93–112. https://doi.org/10.1016/j.gca.2014.03.034

- Gilmour, C.M., Herd, C.D.K., Beck, P., 2019. Water abundance in the Tagish Lake
 meteorite from TGA and IR spectroscopy: Evaluation of aqueous alteration.
 Meteoritics and Planetary Science 54, 1951–1972.
- Gradie, J.C., Veverka, J., Buratti, B.J., 1980. The Effects of Photometric Geometry on
 Spectral Reflectance, in: Lunar and Planetary Science Conference. p. 357.
- Hanna, R.D., Hamilton, V.E., Haberle, C.W., King, A.J., Abreu, N.M., Friedrich, J.M., 2020.
 Distinguishing relative aqueous alteration and heating among CM chondrites with
 IR spectroscopy. Icarus.
- Hapke, B., 2012. Theory of reflectance and emittance spectroscopy.
- 740 Herique, A., Agnus, B., Asphaug, E., Barucci, A., Beck, P., Bellerose, J., Biele, J., Bonal, L., Bousquet, P., Bruzzone, L., Buck, C., Carnelli, I., Cheng, A., Ciarletti, V., Delbo, M., Du, 741 742 J., Du, X., Eyraud, C., Fa, W., Gil Fernandez, J., Gassot, O., Granados-Alfaro, R., Green, 743 S.F., Grieger, B., Grundmann, J.T., Grygorczuk, J., Hahnel, R., Heggy, E., Ho, T.-M., 744 Karatekin, O., Kasaba, Y., Kobayashi, T., Kofman, W., Krause, C., Kumamoto, A., Küppers, M., Laabs, M., Lange, C., Lasue, J., Levasseur-Regourd, A.C., Mallet, A., 745 746 Michel, P., Mottola, S., Murdoch, N., Mütze, M., Oberst, J., Orosei, R., Plettemeier, D., Rochat, S., RodriguezSuguet, R., Rogez, Y., Schaffer, P., Snodgrass, C., Souvris, J.-C., 747 748 Tokarz, M., Ulamec, S., Wahlund, J.-E., Zine, S., 2018. Direct observations of asteroid 749 interior and regolith structure: Science measurement requirements. Advances in 750 Space Research, Volume 62, Issue 8, p. 2141-2162. 62, 2141-2162. 751 https://doi.org/10.1016/j.asr.2017.10.020
- Hinrichs, J.L., Lucey, P.G., 2002a. Temperature-Dependent Near-Infrared Spectral
 Properties of Minerals, Meteorites, and Lunar Soil. Icarus 155, 169–180.
- Hinrichs, J.L., Lucey, P.G., 2002b. Temperature-Dependent Near-Infrared Spectral
 Properties of Minerals, Meteorites, and Lunar Soil. Icarus 155, 169–180.
- Hiroi, T., Zolensky, M.E., Pieters, C.M., Lipschutz, M.E., 1996. Thermal metamorphism of
 the C, G, B, and F asteroids seen from the 0.7 micron, 3 micron and UV absorption
 strengths in comparison with carbonaceous chondrites. Meteoritics and Planetary
 Science 31, 321–327.
- Howard, K.T., Benedix, G.K., Bland, P.A., Cressey, G., 2011. Modal mineralogy of CM
 chondrites by X-ray diffraction (PSD-XRD): Part 2. Degree, nature and settings of
 aqueous alteration. Geochimica et Cosmochimica Acta 75, 2735–2751.
- Howard, K.T., Benedix, G.K., Bland, P.A., Cressey, G., 2010. Modal mineralogy of CV3
 chondrites by X-ray diffraction (PSD-XRD). Geochimica et Cosmochimica Acta 74,
 5084–5097.
- Howard, K.T., Benedix, G.K., Bland, P.A., Cressey, G., 2009. Modal mineralogy of CM2
 chondrites by X-ray diffraction (PSD-XRD). Part 1: Total phyllosilicate abundance
 and the degree of aqueous alteration. Geochimica et Cosmochimica Acta 73, 4576–
 4589.
- Kaplan, H.H., Milliken, R.E., Alexander, C.M.O., Herd, C.D.K., 2019. Reflectance
 spectroscopy of insoluble organic matter (IOM) and carbonaceous meteorites.
 Meteoritics and Planetary Science 54, 1051.
- King, A.J., Schofield, P.F., Russell, S.S., 2017. Type 1 aqueous alteration in CM
 carbonaceous chondrites: Implications for the evolution of water-rich asteroids.
 Meteoritics and Planetary Science.
- King, A.J., Solomon, J.R., Schofield, P.F., Russell, S.S., 2015. Characterising the CI and CIlike carbonaceous chondrites using thermogravimetric analysis and infrared
 spectroscopy. Earth, Planets, and Space.

- King, T.V.V., Clark, R.N., Calvin, W.M., Sherman, D.M., Brown, R.H., 1992. Evidence for
 ammonium-bearing minerals on Ceres. Science 255, 1551–1553.
- Kitazato, K., Milliken, R.E., Iwata, T., Abe, M., Ohtake, M., Matsuura, S., Arai, T., Nakauchi,
 Y., Nakamura, T., Matsuoka, M., Senshu, H., Hirata, N., Hiroi, T., Pilorget, C.,
- Brunetto, R., Poulet, F., Riu, L., Bibring, J.-P., Takir, D., Domingue, D.L., Vilas, F.,
 Barucci, M.A., Perna, D., Palomba, E., Galiano, A., Tsumura, K., Osawa, T., Komatsu,
- 785 M., Nakato, A., Arai, T., Takato, N., Matsunaga, T., Takagi, Y., Matsumoto, K.,
- 786 Kouyama, T., Yokota, Y., Tatsumi, E., Sakatani, N., Yamamoto, Y., Okada, T., Sugita, S.,
- 787 Honda, R., Morota, T., Kameda, S., Sawada, H., Honda, C., Yamada, M., Suzuki, H.,
- 788 Yoshioka, K., Hayakawa, M., Ogawa, K., Cho, Y., Shirai, K., Shimaki, Y., Hirata, N.,
- Yamaguchi, A., Ogawa, N., Terui, F., Yamaguchi, T., Takei, Y., Saiki, T., Nakazawa, S.,
 Tanaka, S., Yoshikawa, M., Watanabe, S., Tsuda, Y., 2019. The surface composition
 of asteroid 162173 Ryugu from Hayabusa2 near-infrared spectroscopy. Science.
- Krot, A.N., Keil, K., Scott, E.R.D., Goodrich, C.A., Weisberg, M., n.d. Classification of
 meteorites, in: Treatise on Geochemistry. Elsevier.
- Lantz, C., Brunetto, R., Barucci, M.A., Fornasier, S., Baklouti, D., Bourçois, J., Godard, M.,
 2017. Ion irradiation of carbonaceous chondrites: A new view of space weathering
 on primitive asteroids. Icarus 285, 43–57.
- Lebofsky, L.A., Feierberg, M.A., Tokunaga, A.T., Larson, H.P., Johnson, J.R., 1981. The 1.7to 4.2-micron spectrum of asteroid 1 Ceres Evidence for structural water in clay
 minerals. Icarus 48, 453–459.
- Lee, M.R., Lindgren, P., King, A.J., Greenwood, R.C., Franchi, I.A., Sparkes, R., 2016.
 Elephant Moraine 96029, a very mildly aqueously altered and heated CM
 carbonaceous chondrite: Implications for the drivers of parent body processing.
 Geochimica et Cosmochimica Acta 187, 237.
- Marchi, S., Raponi, A., Prettyman, T.H., De Sanctis, M.C., Castillo-Rogez, J., Raymond, C.A.,
 Ammannito, E., Bowling, T., Ciarniello, M., Kaplan, H., Palomba, E., Russell, C.T.,
 Vinogradoff, V., Yamashita, N., 2019. An aqueously altered carbon-rich Ceres.
 Nature Astronomy 3, 140.
- Marty, B., 2012. The origins and concentrations of water, carbon, nitrogen and noble
 gases on Earth. Earth and Planetary Science Letters 313, 56.
- Masiero, J.R., Mainzer, A.K., Grav, T., Bauer, J.M., Cutri, R.M., Dailey, J., Eisenhardt, P.R.M.,
 McMillan, R.S., Spahr, T.B., Skrutskie, M.F., Tholen, D., Walker, R.G., Wright, E.L.,
 DeBaun, E., Elsbury, D., Gautier, T., Gomillion, S., Wilkins, A., 2011. Main Belt
 Asteroids with WISE/NEOWISE. I. Preliminary Albedos and Diameters. The
 Astrophysical Journal 741, 68.
- Matsuoka, M., Nakamura, T., Hiroi, T., Okumura, S., Sasaki, S., 2020. Space Weathering
 Simulation with Low-energy Laser Irradiation of Murchison CM Chondrite for
 Reproducing Micrometeoroid Bombardments on C-complex Asteroids. The
 Astrophysical Journal 890, L23.
- Milliken, R.E., Mustard, J.F., 2005. Quantifying absolute water content of minerals using
 near-infrared reflectance spectroscopy. Journal of Geophysical Research (Planets)
 110.
- Miyamoto, M., Zolensky, M.E., 1994. Infrared Diffuse Reflectance Spectra of
 Carbonaceous Chondrites: Amount of Hydrous Minerals. Meteoritics 29, 849.
- Morbidelli, A., Gladman, B., 1998. Orbital and temporal distributions of meteorites
 originating in the asteroid belt. Meteoritics and Planetary Science 33, 999.
- Nakamura, T., 2005. Post-hydration thermal metamorphism of carbonaceous chondrites.
 Journal of Mineralogical and Petrological Sciences 100, 260–272.

- Nakamura, T., Noguchi, T., Tanaka, M., Zolensky, M.E., Kimura, M., Tsuchiyama, A.,
 Nakato, A., Ogami, T., Ishida, H., Uesugi, M., Yada, T., Shirai, K., Fujimura, A., Okazaki,
 R., Sandford, S.A., Ishibashi, Y., Abe, M., Okada, T., Ueno, M., Mukai, T., Yoshikawa,
 M., Kawaguchi, J., 2011. Itokawa Dust Particles: A Direct Link Between S-Type
 Asteroids and Ordinary Chondrites. Science 333, 1113-.
- Osawa, T., Kagi, H., Nakamura, T., Noguchi, T., 2005. Infrared spectroscopic taxonomy for
 carbonaceous chondrites from speciation of hydrous components. Meteoritics and
 Planetary Science.
- Pieters, C.M., Noble, S.K., 2016. Space weathering on airless bodies. Journal of
 Geophysical Research (Planets) 121, 1865.
- Pironon, J., Pelletier, M., de Donato, P., Mosser-Ruck, R., 2003. Characterization of
 smectite and illite by FTIR spectroscopy of interlayer NH4+cations. Clay Minerals
 38, 201.
- Poch, O., Istiqomah, I., Quirico, E., Beck, P., B., Schmitt, B., Theulé, P., Faure, A., Hily-Blant,
 P., Rousseau, B., Potin, S., Brissaud, O., Flandinet, L., Bonal, L., Raponi, A., Ciarniello,
 M., Filacchione, G., Pommerol, A., Thomas, N., Kapel, D., Mennella, V., Moroz, L.,
 Vinogradoff, V., Arnold, G., Bockelee-Morvan, Capaccioni, F., De Sanctis, M.C., Erard,
 S., Leyrat, C., Longobardo, A., Palomba, E., Tosi, F., 2020. First detection of
 ammonium salts on a cometary nucleus, revealing a new reservoir of nitrogen.
 Science.
- Pommerol, A., Schmitt, B., 2008. Strength of the H2O near-infrared absorption bands in
 hydrated minerals: Effects of particle size and correlation with albedo. Journal of
 Geophysical Research (Planets) 113.
- Potin, S., Beck, P., Schmitt, B., Moynier, F., 2019. Some things special about NEAs:
 Geometric and environmental effects on the optical signatures of hydration. Icarus
 333, 415.
- Potin, S., Beck, P., Usui, F., Bonal, L., Vernazza, P., Schmitt, B., 2020a. Style and intensity of
 hydration among C-complex asteroids: A comparison to desiccated carbonaceous
 chondrites. Icarus 348, 113826.
- Potin, S., Brissaud, O., Beck, P., Schmitt, B., Magnard, Y., Correia, J.-J., Rabou, P., Jocou, L.,
 2018. SHADOWS: a spectro-gonio radiometer for bidirectional reflectance studies
 of dark meteorites and terrestrial analogs: design, calibrations, and performances
 on challenging surfaces. Applied Optics, vol. 57, issue 28, p. 8279 57, 8279.
 https://doi.org/10.1364/A0.57.008279
- Potin, S., Manigand, S., Beck, P., Wolters, C., Schmitt, B., 2020b. A model of the 3-μm
 hydration band with Exponentially Modified Gaussian (EMG) profiles: Application
 to hydrated chondrites and asteroids. Icarus 343, 113686.
- Prettyman, T.H., Yamashita, N., Toplis, M.J., McSween, H.Y., Schörghofer, N., Marchi, S.,
 Feldman, W.C., Castillo-Rogez, J., Forni, O., Lawrence, D.J., Ammannito, E., Ehlmann,
 B.L., Sizemore, H.G., Joy, S.P., Polanskey, C.A., Rayman, M.D., Raymond, C.A., Russell,
 C.T., 2017. Extensive water ice within Ceres' aqueously altered regolith: Evidence
 from nuclear spectroscopy. Science 355, 55.
- Quirico, E., Bonal, L., Beck, P., Alexander, C.M.O., Yabuta, H., Nakamura, T., Nakato, A.,
 Flandinet, L., Montagnac, G., Schmitt-Kopplin, P., Herd, C.D.K., 2018. Prevalence and
 nature of heating processes in CM and C2-ungrouped chondrites as revealed by
 insoluble organic matter. Geochimica et Cosmochimica Acta, Volume 241, p. 17-37.
 241, 17–37. https://doi.org/10.1016/j.gca.2018.08.029
- Raymond, S.N., Izidoro, A., 2017. The empty primordial asteroid belt. Science Advances
 3, e1701138.

- Rivkin, A.S., Davies, J.K., Johnson, J.R., Ellison, S.L., Trilling, D.E., Brown, R.H., Lebofsky,
 L.A., 2003. Hydrogen concentrations on C-class asteroids derived from remote
 sensing. Meteoritics and Planetary Science 38, 1383–1398.
- Rivkin, A.S., Howell, E.S., Emery, J.P., 2019. Infrared Spectroscopy of Large, Low-Albedo
 Asteroids: Are Ceres and Themis Archetypes or Outliers? Journal of Geophysical
 Research (Planets) 124, 1393.
- Rivkin, A.S., Campins, H., Emery, J.P., Howell, E.S., Licandro, J., Takir, D., Vilas, F., DeMeo,
 F.E., Bottke, W.F., 2015. Astronomical Observations of Volatiles on Asteroids, in:
 Michel, P. (Ed.), Asteroids IV. pp. 65–87.
- Rivkin, A.S., Emery, J.P., 2010. Detection of ice and organics on an asteroidal surface.
 Nature 464, 1322–1323.
- Rubin, A.E., Trigo-Rodríguez, J.M., Huber, H., Wasson, J.T., 2007. Progressive aqueous
 alteration of CM carbonaceous chondrites. Geochimica et Cosmochimica Acta 71,
 2361–2382.
- Sato, K., Miyamoto, M., Zolensky, M.E., 1997. Absorption bands near 3 (m in diffuse
 reflectance spectra of carbonaceous chondrites: Comparison with asteroids.
 Meteoritics and Planetary Science 32.
- Takir, D., Emery, J.P., McSween, H.Y., Hibbitts, C.A., Clark, R.N., Pearson, N., Wang, A.,
 2013. Nature and degree of aqueous alteration in CM and CI carbonaceous
 chondrites. Meteoritics and Planetary Science 48, 1618–1637.
- Takir, D., Stockstill-Cahill, K.R., Hibbitts, C.A., Nakauchi, Y., 2019. 3-μm reflectance
 spectroscopy of carbonaceous chondrites under asteroid-like conditions. Icarus
 333, 243.
- 900 Usui, F., Hasegawa, S., Ootsubo, T., Onaka, T., 2019. AKARI/IRC near-infrared asteroid
 901 spectroscopic survey: AcuA-spec. Publications of the Astronomical Society of Japan
 902 71.
- Vacher, L.G., Piani, L., Rigaudier, T., Thomassin, D., Florin, G., Piralla, M., Marrocchi, Y.,
 2020. Hydrogen in chondrites: Influence of parent body alteration and
 atmospheric contamination on primordial components. Geochimica et
 Cosmochimica Acta 281, 53.
- 907 Vernazza, P., Beck, P., 2017. Composition of Solar System small bodies, in: Planetesimals.
 908 Cambridge Univ. Press.
- Vernazza, P., Marsset, M., Beck, P., Binzel, R.P., Birlan, M., Brunetto, R., Demeo, F.E.,
 Djouadi, Z., Dumas, C., Merouane, S., Mousis, O., Zanda, B., 2015. Interplanetary
 Dust Particles as Samples of Icy Asteroids. The Astrophysical Journal 806.
- Walsh, K.J., Morbidelli, A., Raymond, S.N., O'Brien, D.P., Mandell, A.M., 2012. Populating
 the asteroid belt from two parent source regions due to the migration of giant
 planets—"The Grand Tack". Meteoritics and Planetary Science 47, 1941–1947.
- 915



Diameter ratio
FIGURE 1: Mixing model of hydrated material with a dark component, using synthetic
optical constants. Top) Optical constants used for these calculations. Middle) Modeled
reflectance for changes in the grain size ratio. Bottom) 2.72 µm band depth calculated
for the various mixtures. Note that the water content of the mixture is constant but the
relative grain size of the two constituents is changed.

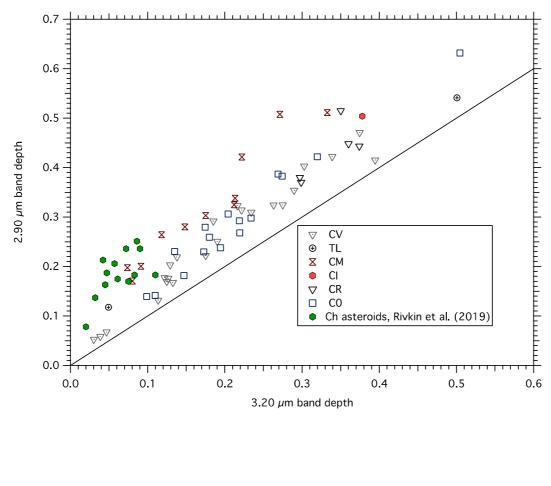


FIGURE 2: Band depth at 2.90 μm against band depth at 3.20 μm of meteorite powders
of different classes measured under simulated asteroidal conditions. The black line is
y=x. The two Tagish Lake measurements correspond to two different lithologies.

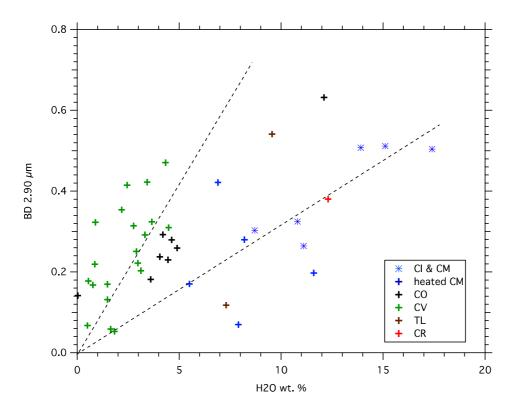
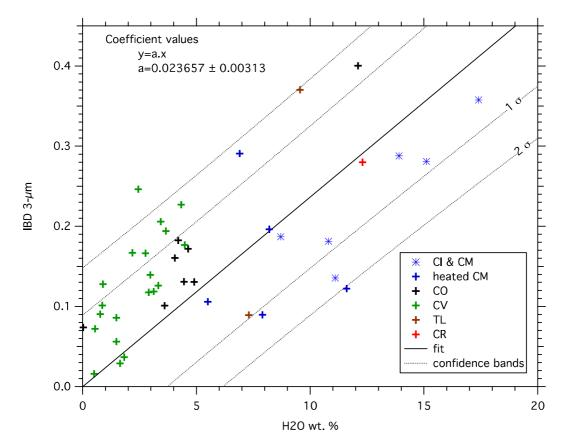


FIGURE 3: The 2.90 µm band depth as a function of water content (TGA analysis) for
different classes of carbonaceous chondrites. Two distinct trends appear for CI & CM

and CO-CV. A unique quantification scheme for carbonaceous chondrites is not possible.



941 FIGURE 4: The integrated 3-μm band depth as a function of water contents (TGA

- 942 analysis) for different classes of carbonaceous chondrites. Two distinct trends appear
- 943 for CI & CM and CO-CV. A unique quantification scheme for carbonaceous chondrites is
- 944 not possible.
- 945

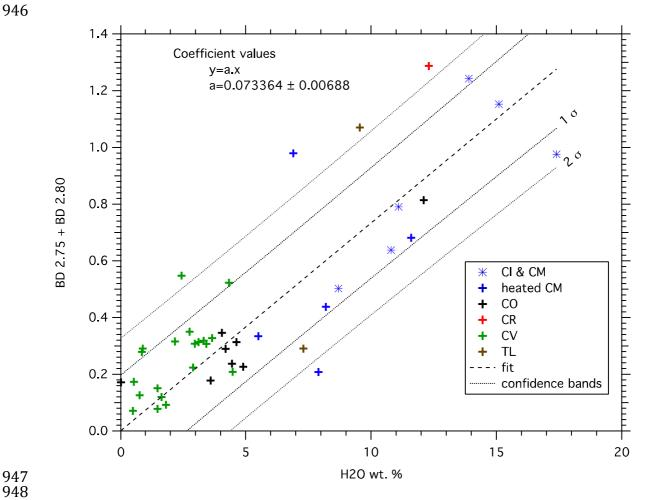
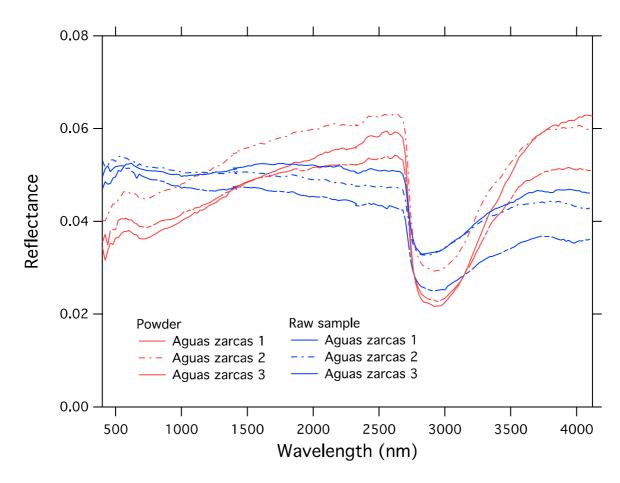


FIGURE 5: Spectral criterion used for the remote quantification of water compared to

the water content (measured by TGA) of different classes of carbonaceous chondrites. W



952

955 FIGURE 6: The effect of texture (rock vs powder) on the reflectance spectra of CM

956 chondrites. Note that these spectra were not measured under vacuum. The three

957 different samples correspond to three different lithologies from a large piece of the958 meteorite.

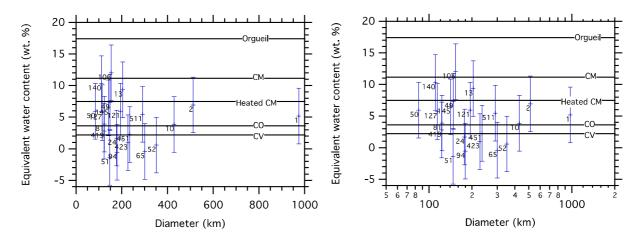


FIGURE 7: Equivalent water content estimated for large C-complex asteroids. The water 962 content were estimated from reflectance spectra obtained from AKARI (Usui et al., 963 2018) with the exception of Ceres (Marchi et al., 2018). The horizontal lines are 964

965 averaged for a given group, but note that there is important variability within each 966 group (Table 1).

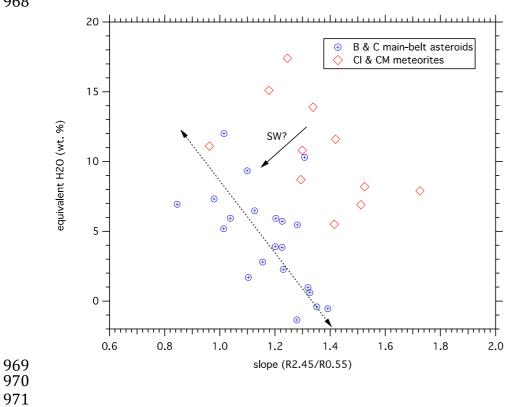


FIGURE 8: Vis-IR spectral slope as a function of equivalent water content C-complex
main-belt asteroids and CI &CM meteorites. SW=Solar Wind.

976 Table 1: List of samples that were used in this study and the corresponding band depth 977 at selected wavelength. The H2O estimated from TGA are taken from Garenne et al. 978 (2014) and Bonal et al. (2020). Note that they correspond to the 200-770° mass loss as 979 used in Garenne et al. for CI and CM and to the 200-900°C mass loss for CO, CV and CR 980 (Bonal et al., 2020). *The star symbol denotes samples that were measured under 981 vacuum at 25°C, unlike others that were measured under vacuum at 80-100°C. **The 982 mass loss for Tagish Lake lithologies is from Gilmour et al. (2019)(200-700°C, average of 983 two aliquotes). Paris lithologies were studied in Bonal et a. (2019) and Tagish Lake 984 lithologies are described in Gilmour et a. (2020). 985

Group	Name	H2O from ne TGA Band (wt. %) 2750 2800		depth wavelength 2750+2800 2900 3200				
CI	Orgueil		17.4	0.491	0.485	0.976	0.504	0.378
СМ	ALH 83100		13.9	0.612	0.631	1.242	0.508	0.271
CM heated	ALH 84033		6.9	0.493	0.486	0.979	0.421	0.222
	DOM							
CM	08003		15.1	0.571	0.582	1.153	0.511	0.333
CM heated	EET 96029		8.2	0.255	0.182	0.438	0.28	0.148
CM heated	MAC 88100		11.6	0.297	0.385	0.682	0.198	0.074
CM	MET 01070		11.1	0.361	0.429	0.79	0.264	0.118
CM heated	MIL 07700		5.5	0.182	0.152	0.334	0.17	0.08
CM	Murchison		10.8	0.361	0.277	0.638	0.325	0.212
CM	QUE 97990		8.7	0.308	0.195	0.503	0.303	0.175
CM heated	WIS 91600		7.9	0.105	0.103	0.208	0.07	-0.004
CM	Paris B1-4B	*		0.372	0.243	0.615	0.338	0.213
СМ	Paris B2-3D Paros B2-	*		0.051	0.038	0.089	0.032	-0.003
CM	3B	*		0.182	0.122	0.303	0.201	0.091
CO	ALH 77003 DOM		3.6	0.113	0.064	0.178	0.182	0.147
CO	08006		4.5	0.219	0.127	0.346	0.238	0.194
CO	MIL 05024		4.4	0.161	0.077	0.238	0.23	0.135
СО	MIL 07193		4.6	0.21	0.103	0.314	0.279	0.174
CO	ALH 83108	*		0.138	0.045	0.182	0.23	0.173
CO	EET 092126	*		0.155	0.045	0.2	0.298	0.234
CO	MET 00737	*		0.179	0.052	0.231	0.306	0.204
CO	MIL 05104	*	4.2	0.193	0.097	0.29	0.293	0.219
CO	MIL 07687	*	12.1	0.539	0.275	0.814	0.632	0.504

CO	MIL 07709	*		0.267	0.091	0.358	0.387	0.269
CO	MIL 07709	*	<0.1	0.112	0.059	0.172	0.142	0.11
CO	Moss	*	• • -	0.067	0.023	0.09	0.139	0.099
CO	Kainsaz	*		0.282	0.11	0.392	0.383	0.274
CO	LAP 031117	*		0.278	0.119	0.397	0.422	0.32
CO	QUE 97416	*		0.164	0.064	0.228	0.268	0.219
CO	ALH 85003		4.9	0.168	0.059	0.227	0.259	0.18
				0.200		•	0.200	0.20
CR	EET 92042			0.335	0.189	0.524	0.38	0.297
CR	GRA 95229			0.377	0.2	0.577	0.443	0.374
CR	GRO 95577		12.3	0.615	0.673	1.288	0.515	0.35
CR	LAP 04720			0.307	0.157	0.464	0.37	0.299
CR	MIL 090657			0.369	0.221	0.59	0.448	0.36
CV	ALH 81033			0.093	0.023	0.115	0.176	0.127
CV	ALH 85006			0.265	0.122	0.387	0.403	0.303
CV	Allende		0.8	0.102	0.024	0.126	0.168	0.133
CV	Axtell		2.4	0.339	0.209	0.548	0.415	0.395
CV	Efremovka			0.224	0.088	0.311	0.324	0.263
CV	GRA 06101		0.5	0.113	0.06	0.173	0.178	0.122
CV	GRO 95652		3.7	0.225	0.103	0.328	0.324	0.275
CV	Grosnaja		2.9	0.157	0.067	0.224	0.251	0.19
CV	Kaba		4.5	0.168	0.041	0.209	0.31	0.234
CV	LAP 02206		0.5	0.037	0.034	0.071	0.068	0.047
CV	LAR 06317		3.4	0.242	0.066	0.307	0.422	0.339
CV	MCY 05219		1.5	0.061	0.017	0.078	0.132	0.114
CV	MET 00761		2.2	0.226	0.089	0.316	0.354	0.29
CV	MIL 07002		0.9	0.212	0.078	0.291	0.323	0.216
CV	MIL 07277		1.5	0.11	0.04	0.151	0.17	0.125
CV	MIL 07671		0.9	0.174	0.105	0.279	0.219	0.138
CV	MIL 091010		3.3	0.222	0.096	0.318	0.292	0.185
CV	Mokoia		1.8	0.051	0.042	0.092	0.053	0.03
CV	QUE 94688		4.3	0.358	0.165	0.523	0.471	0.374
CV	RBT 04302		2.8	0.234	0.116	0.35	0.314	0.222
CV	Leoville		3.0	0.212	0.096	0.308	0.222	0.175
CV	Vigarano		3.1	0.189	0.125	0.314	0.203	0.129
CV	MET 01074		1.6	0.065	0.055	0.12	0.059	0.039
Tagish Lake	TL 11h	**	9.6	0.538	0.533	1.070	0.541	0.500
Tagish Lake	TL4	**	7.3	0.143	0.147	0.290	0.118	0.049
	164		7.5	0.140	0.14/	0.230	0.110	0.049

#	Name	D	pv	Tax.	Tax.	3-µm shape	BD Combo	H ₂ O	slope	Ref
		km		(B&D)	(Bus)			wt. %		
1	Ceres	974	0.087	С	С	Ceres-like	0.39	5.18	1.01	1
2	Pallas	512	0.150	В	-	sharp	0.75	6.94	0.85	2
10	Hygiea	429	0.066	С	-	Ceres-like	0.15	3.86	1.23	2
13	Egeria	203	0.086	Ch	-	sharp	0.67	9.34	1.10	2
24	Themis	177	0.084	С	С	rounded	0.53	1.70	1.10	2
49	Pales	148	0.061	Ch	-	sharp	0.85	7.32	0.98	2
50	Virginia	84	0.050	Ch	С	sharp	0.43	5.94	1.04	2
51	Nemausa	147	0.094	Cgh	-	sharp	0.79	0.00	1.28	2
52	Europa	350	0.043	С	-	Europa-like	-0.37	0.60	1.33	2
65	Cybele	301	0.044	Xk	С	rounded	-0.18	0.00	1.35	2
81	Terpsichore	123	0.048	С	-	sharp	0.32	3.90	1.20	2
94	Aurora	179	0.053	С	-	-	-0.10	0.00	1.39	2
								12.0		
106	Dione	153	0.084	Cgh	Cgh	sharp	0.80	1	1.02	2
121	Hermione	194	0.058	Ch	-	sharp	0.48	5.93	1.20	2
127	Johanna	114	0.065	Ch	Ch	sharp	0.46	5.73	1.23	2
								10.3		
140	Siwa	111	0.067	Хс	Cb	-	-0.05	1	1.31	2
145	Adeona	141	0.050	Ch	Ch	sharp	0.40	6.47	1.13	2
419	Aurelia	122	0.051	С	Cb	-	0.12	2.79	1.16	2
423	Diotima	227	0.049	C	-	sharp?	0.23	0.97	1.32	2
451	Patientia	235	0.071	С	Cb	Europa-like	-0.16	2.26	1.23	2
511	Davida	291	0.070	С	Х	sharp	0.44	5.46	1.28	2

989 Table 2: List of asteroids used in this study. Albedo and band shape were compiled in

990 Usui et al., 2019. 1=DeSanctis et al., 2015: 2=Usui et al., 2018. B&D=Bus -DeMeo

991 taxonomy, B : Bus taxonomy