

Low-phase spectral reflectance and equivalent "geometric albedo" of meteorites powders

P. Beck, B Schmitt, S. Potin, A. Pommerol, O. Brissaud

▶ To cite this version:

P. Beck, B Schmitt, S. Potin, A. Pommerol, O. Brissaud. Low-phase spectral reflectance and equivalent "geometric albedo" of meteorites powders. Icarus, 2021, 354, pp.114066. 10.1016/j.icarus.2020.114066 . hal-03096605

HAL Id: hal-03096605 https://hal.science/hal-03096605

Submitted on 21 Sep 2022

HAL is a multi-disciplinary open access archive for the deposit and dissemination of scientific research documents, whether they are published or not. The documents may come from teaching and research institutions in France or abroad, or from public or private research centers. L'archive ouverte pluridisciplinaire **HAL**, est destinée au dépôt et à la diffusion de documents scientifiques de niveau recherche, publiés ou non, émanant des établissements d'enseignement et de recherche français ou étrangers, des laboratoires publics ou privés.



Distributed under a Creative Commons Attribution - NonCommercial 4.0 International License

Version of Record: https://www.sciencedirect.com/science/article/pii/S0019103520304152 Manuscript_cc77a511fa5ea4dcb6d6bde2869413b7

Low-phase spectral reflectance and equivalent "geometric albedo" of meteorites powders

- 4 P. Beck^{1,2}, B. Schmitt¹, S. Potin¹, A. Pommerol³, O. Brissaud¹
- 5

3

- 6 ¹Institut de Planetologie et d'Astrophysique de Grenoble, UGA-CNRS
- 7 ²Institut Universitaire de France, Paris, France
- 8 ³Physikalisches Institute, Universität Bern, Sidlerstrasse 5, CH-3012 Bern, Switzerland
- 9

10

Abstract: Generally, the reflectance of a particulate surface depends on the phase angle 11 12 at which it is observed. This is true for laboratory measurements on powders of natural 13 materials as well as remote observations of Solar System surfaces. Here, we measured the dependences of reflectance spectra with phase angles, of a suite of 72 meteorites in 14 the 400-2600 nm range. The 10-30° phase angle range is investigated in order to study 15 the contribution of Shadow Hiding Opposition Effect (SHOE) to the phase behavior. The 16 behavior is then extrapolated to phase angle of 0° using a polynomial fit, in order to 17 18 provide grounds for comparison across meteorite groups (enabling to remove the contribution of shadows to reflectance) as well as to provide "equivalent albedo" values 19 20 that should be comparable to geometric albedo values derived for small bodies. We find a general behavior of increasing strength of the SHOE with lower reflectance values 21 22 (whether between samples or for a given samples with absorption features). This trend 23 provides a first order way to correct any reflectance spectra of meteorite powders 24 measured under standard conditions (g=30°) from the contribution of shadows. The 25 g=0° calculated reflectance and equivalent albedos are then compared to typical values 26 of albedos for main-belt asteroids. This reveals that among carbonaceous chondrites 27 only Tagish Lake group, CI, and CM chondrites have equivalent albedo compatible with 28 C- and D-type asteroids. On the other hand equivalent albedo derived with CO, CR and 29 CK chondrites are compatible with L- and K-type asteroids. The equivalent albedo derived for ordinary chondrites is related to petrographic types, with low-grade 30 31 petrographic type (type 3.6 and less) being generally darker that higher petrographic

types. This works provides a framework for further understanding of the asteroidsmeteorite linkage in particular when combining with colors and spectroscopy.

- 34
- 35
- 36
- 37

38 1. Introduction

39

Solar System small bodies are a make-up of heterogeneous objects in term of size, 40 41 orbit and colors. Observations available are much more numerous and detailed for the 42 largest members, while for the smallest - and faintest - objects, orbit is generally the only 43 available information. Still, there are 10 000s of objects for which, size, colors and 44 albedo have been determined in addition to orbit (Izevic et al., 2001, Mainzer et al., 2011, Usui et al., 2019). Albedo is then one of the properties that is known for the largest 45 46 number of small bodies and, combined with colors, could in principle be used to help 47 mapping the composition distribution of small bodies across the solar system. However, 48 the interpretation of albedo in term of composition is degenerate; the brightness of a 49 material can be related to chemistry (the presence of Fe-related absorption features, the 50 presence of opaque phases, metals, oxides, organics,...) as well as to physical properties 51 such as grain size. Still, albedo has been used as a zero order connection between 52 asteroid classes to meteorites groups by qualitatively comparing albedos to reflectance 53 levels measured on meteorites: the dark asteroid families are often named C-complex, 54 where C refers to "carbonaceous", by analogy to the dark carbonaceous chondrites. This has so far remained a qualitative comparison since reflectance levels cannot be 55 56 compared to albedos: they are not the same physical quantity by definition, which 57 forfeits a direct comparison.

There are multiple types and definitions of albedo. In the case of large asteroid surveys, the geometric albedo in the visible, p_{v} , is determined on the basis of midinfrared observations coupled with a thermal model and visible observations (Lebofsky et al., 1986). The geometric albedo is defined as the brightness ratio between the reflected sunlight (averaged spectrally over the visible range) to that of a perfectly lambertian disk with the same cross-section, everything being observed at a phase angle of g=0°. This quantity is therefore different from laboratory measurements obtained on 65 meteorite samples, which typically provide biconical or bidirectional reflectance spectra in a phase angle range around 30°. While the definition of p_v is at zero phase angle, note 66 67 that asteroid observations are essentially conducted at low phase angles but only rarely obtained at exactly $g=0^\circ$. They are extrapolated to $g=0^\circ$ using measurements (or 68 69 guesses) of the phase coefficient (the dependence of brightness on phase angle). This 70 approach is complicated by the fact that the opposition effect, the strong increase of 71 reflectance towards 0° phase, shows variability in both its magnitude and shape 72 depending on the composition and physical properties of the surface material.

73 Here, we present an attempt to provide laboratory measurements that can in 74 principle be used to compare with the geometric albedo of a smooth-surfaced asteroid, 75 covered by particulate meteorite-like material. Previous investigations have looked at 76 some aspects of this topic on extra-terrestrial samples (Gradie et al., 1980; Gradie and 77 Veverka, 1986; Capaccioni et al., 1990), but the originality of our approach is to focus on 78 the low phase angle range and to sample a large diversity of samples. For that we 79 present multispectral measurements on a suite of 72 meteorite samples belonging to 10 80 different classes, with a special emphasis on carbonaceous chondrites. For each sample, 81 multispectral measurements were obtained in the 400-2500 nm spectral range, at phase 82 angles of 10, 20 and 30°. This enables to extrapolate the reflectance spectra at 0° phase 83 angle for each sample, and to calculate the reflectance at 0° phase angle averaged over 84 the Solar spectrum, two quantities that can be seen as equivalent to p_v and p. We then 85 compare these values to albedo values derived for various asteroids classes, and discuss 86 the connection between meteorite classes and asteroid families.

87

88

89 2. Samples & Method

- 90
- 91 2.1 Samples

A suite of 72 meteorite samples was analyzed for this study. We particularly focused on carbonaceous chondrites, which have been related in the past to C-type asteroids. Samples from the CI, CM, CR, CO and CV groups were analyzed together with ungrouped C2 chondrites. Many of these samples were provided through the Antarctic meteorite research program. Meteorites were grinded in an agate mortar, in order to obtain a particulate sample. Previous samples prepared with the same protocol resulted in typical grain size in the range 30-200 µm (Beck et al., 2012). A list of samples used in
this study and their reflectance values is provided in supplementary materials.

100

101 2.2 Bidirectional reflectance measurements

102

The reflectance measurements were obtained with the SHADOWS spectro-gonio radiometer (Potin et al., 2018). For each sample, we measured the reflectance between 400 nm and 2500 nm, every 100 nm at a spectral resolution of around 4 nm in the 360-670 nm range, 8 nm in the 680-1420 nm range and 16 nm in the 1430-2640 nm range (Figure 1). This wavelength range was measured in order to cover a significant fraction (88%) of the solar energy spectral distribution.

109 The SHADOWS instrument enables to measure bi-directional reflectance over a range of incidence and emergence angles, down to phase angles of 5°. For this work 110 111 spectra of each sample were measured at 10, 20 and 30° phase angle for nadir incidence 112 (0°). The instrument was used in standard mode with a spot size of 5.2 mm (much larger 113 than the grain size) and the typical sample mass used was around 50 mg. Spectra were obtained under ambient conditions and calibrated using SpectralonTM and infragoldTM. 114 115 The system used a 20mm diameter diaphragm placed in front of the optics of both 116 detectors to increase the bidirectionality (i.e. the angular resolution) of the observation to $\pm 0.8^{\circ}$ (therefore the angular resolution of the system is of 3°, constrained by 117 118 incidence).

119 For each sample, the reflectance values obtained are extrapolated to zero phase 120 angle using a second order polynomial fit of the measurements at 10, 20 and 30°. This is 121 possible in the 400-1000 nm range measured by a silicon detector with a high signal to 122 noise ratio (SNR). This is not possible in the near-IR range where the SNR of the InSb 123 detector was not sufficient to enable a reliable extrapolation to zero-phase. The 124 significance of the 3-points polynomial approach is investigated in the case of four 125 samples (1 CO, 1 CV, 1 CR, and one ordinary chondrite) by measuring the phase-curve 126 every two degrees from g=8 to $g=40^{\circ}$ (Fig. 2) and comparing the interpolated values to 127 g=0° using either the 3-point approach or the full dataset (second-order polynomial fit 128 of the 17 data points). This test reveals that using 3 points or 17 points does not change 129 the zero-phase interpolated value by more than a few percent (<0.005 in absolute 130 reflectance) (Fig. 2).

131 Astronomical observations of small bodies, and derivation of zero-phase magnitude from phase curves are generally performed by using an exponential fit to the 132 133 magnitude vs. phase angle relation. We chose not to use the same analytical formalism 134 because these observations are not directly analogous to our laboratory measurements. 135 Indeed the phase curves of small bodies are a combination of photometric behavior of 136 the surface, and the fraction of the objet that is illuminated when seen from the 137 observer. As a consequence, the polynomial approach was used since it provided a 138 simple and satisfactory fits to the 17 points curves.

- 139
- 140

141 **3. Calculation of « albedo » and zero phase reflectance.**

142 3.1 Method

143 At present, the SHADOWS instrument does not allow to perform measurement at 144 zero phase angle. Therefore, for each wavelength the reflectance at zero phase angle is obtained by extrapolating the reflectance at 10°, 20°, 30° to a phase of 0° using a second 145 order polynomial. At low phase angle (g<30°), two contributions result in an increase of 146 reflectance with decreasing phase angle (Hapke, 2012). First, the shadow-hiding 147 opposition effect (SHOE) that typically occurs below 30° is related to the fact that at 148 149 lower phase, there are less shadows at grain scale, and then the surface is brighter. It is a 150 geometrical effect although its magnitude may depend on the scattering properties of 151 the grains. A second contribution is the coherent back-scattering opposition effect 152 (CBOE), which is related to additive or destructive interactions of photons and occurs 153 for phase angles typically below 2° for many particulate samples and for the lunar 154 surface (Hapke, 2012).

In the case of small bodies observations, the geometric albedo that was computed is based on thermal modeling of mid-IR thermal emission observations as well as on the values of the visible absolute magnitude (H) and phase slope parameter (G). The latter is measured from telescopic observations that are only rarely obtained at very low phase angle (Harris, 1989) and therefore may not take into account the CBOE. This is why we prefer in this work not to use zero-phase angle measurements directly but rather to use an interpolation approach.

162 Two quantities are calculated that could in principle be used for comparison with 163 small bodies observations. The first one is the 550 nm reflectance at zero-phase angle, which is calculated by averaging the 500 and 600 nm zero-phase reflectances, that are estimated using the polynomial interpolation. This quantity can in principle be compared to the visible geometric albedo p_v and may be called *calculated zero-phase reflectance* or *equivalent visible geometric albedo*.

168

A second quantity that is calculated is the solar-spectrum averaged zero-phase reflectance. For each sample and each phase angle, the spectral integral of a black body spectrum at 5500°C multiplied by the reflectance spectrum of the sample is divided by the spectral integral of the same blackbody multiplied by the spectrum of a lambertian surface (reflectance of 1).

174

175
$$A_{Lab}^{g} = \frac{\int_{\lambda=400}^{2500} R_{\lambda} \times BB_{\lambda} d\lambda}{\int_{\lambda=400}^{2500} BB_{\lambda} d\lambda} \qquad (eq. 1)$$

176

This calculated quantity represents the ratio between the solar radiation reflected by the sample surface at a given phase angle to that reflected by a lambertian surface. This quantity was calculated for g=10, 20 and 30° and then interpolated to g=0°using a second order polynomial fit, in order to estimate the fraction of solar radiation reflected by the surface at zero-phase angle. This quantity is somehow analogous to the geometric albedo *p* and may be called *equivalent geometric albedo*.

183

184 3.2 Cautions and underlying hypothesis

185

When comparing calculated zero-phase reflectance and equivalent geometric albedo from our work to asteroid observations, there are some strong underlying hypotheses that the reader needs to keep in mind:

189

Photometric properties are hypothesized to be dependent on phase angle only,
while in reality incidence and emergence angles also have an independent role (see for
instance Beck et al., 2012 or Potin et al., 2019), an observation also noted at larger
phase angles and having led to the weighting of measurements made at high incidence
angles in the photometric inversion procedures (e.g., Souchon et al., 2011).

The contribution from the CBOE is not taken into account. The zero-phase
reflectance derived here cannot be used to compare with observations obtained at verylow phase angles (<2°). For low-albedo samples (i.e. carbonaceous chondrites) the CBOE
might be moderate (Skhuratov and Helfenstein, 2001) but detailed investigations of
CBOE on carbonaceous chondrites are not available at present.

201

The impact of large-scale shadows is not taken into account when comparing
disk-integrated observation to laboratory measurements. The effects of large-scale
shadows are expected to be modest at low phase making this hypothesis reasonable
(Hapke et al., 2012).

206

A particulate material with a wide range of particle sizes is covering asteroids
surfaces. The measurements in this work were obtained on fine powders and the
behavior of a surface covered by large particles (>1 cm) could differ from that of a
surface covered by smaller ones (especially for weakly absorbing materials). Grain
shape as well as the style of topography at all scales may also play a role (e.g., Shepard
and Campbell, 1998; Helfenstein and Shepard, 1999; Cord et al., 2003; Skhuratov et al.,
2005; Souchon et al., 2011).

214

We did not carry out any measurement on pure Fe-metal, so this work does notapply to metal dominated surfaces.

- 217
- 218

219 **4.** The scattering behavior of meteorites at low phase angle

220

4.1 A back-scattering behavior at low phase angle

222

All 72 meteorite samples analyzed in this study reveal a similar behavior of increasing reflectance at low phase angle. We quantify the relative magnitude of the opposition effect as the ratio between the extrapolated reflectance at zero phase angle and the reflectance in standard geometry ($i=0^\circ$, $e=30^\circ$). Note that this definition is close but slightly different from that in Beck et al. (2012) ($i=3^\circ$, $e=30^\circ$). In figure 3, the relative intensity of the opposition effect is shown as a function of the reflectance at standard geometry for the six wavelengths measured below 1 μm (zero-phase angle reflectance could not be extrapolated for the near-IR range due to the lower SNR). This graph reveals a general behavior among all samples and wavelengths, namely that the relative magnitude of the opposition effect is greater for darker surfaces. The values found in this work are in fair agreement with previous results we obtained on 6 samples (Beck et al., 2012, Fig. 3,5).

235 For asteroid observations this translates into the fact that darker asteroids 236 should present higher phase coefficient values, which is indeed the case (Belskaya and 237 Shevchenko, 2000; Longobardo et al., 2014, 2016). This increased back-scattering 238 behavior for low-reflectance surfaces can be explained by the shadow-hiding opposition 239 effect (SHOE). Indeed darker materials have a steeper phase slope due to a combination 240 of surface texture and radiative transfer effects. When grain sizes are of the order of the 241 surface roughness length scale, multiple scattering dilutes the effect of shadowing for 242 transparent materials (i.e. bright surfaces). In the case of more opaque materials, the 243 effect of shadowing is more pronounced compared to the reduced multiple scattering 244 contribution (Skhuratov et al., 2005).

245

246 Several analytical functions were tested in order to model the distribution 247 observed in figure 3. Among those investigated, the function that resulted in the best 248 quality of fit is a log-normal distribution, that is expressed as:

249

250
$$\frac{R_{\lambda,g=0^{\circ}}}{R_{\lambda,g=30^{\circ}}} = C_1 + C_2 \exp\left(-\left[\frac{\ln\left(\frac{R_{\lambda,g=30^{\circ}}}{C_3}\right)}{C_4}\right]^2\right) \quad (eq. 2)$$

251

252 with $C_1=5.48 \pm 1.14$, $C_2=-4.40 \pm 1.14$, $C_3=0.388 \pm 0.019$, $C_4=6.08 \pm 0.95$

253

This law should in principle enable to calculate a low phase reflectance from a reflectance value measured under standard conditions. Note that this law does not take into account the CBOE, and should not be used to compare laboratory data to observations at very low-phase angle ($g<2^\circ$) where the CBOE starts to play a significant role. Note also that this law was obtained for powders and should not be applied to bulk samples (i.e. not powdered) until it is proven valid for such samples as well (which is most likely not the case). law also only applies to reflectance lower than 0.5 which is the range investigated here (this is fortuitous, only related to the arbitrary choice of a mathematical description of this dataset, which is not a bijection in the range of value investigated here). Conversely, this law may enable to convert asteroid albedo values into reflectance under standard laboratory conditions, for comparison with laboratory data measured under "standard" conditions.

266

267 4.2 The low-phase relative blueing

268

The behavior observed in figure 3 could also be modeled by a law f(x)=x/(a+x),
but with a slightly lower quality of the fit. This means somehow that the shadow-hiding
opposition effect studied here is close to being an additive contribution:

- 272
- 273
- 274

 $R_{\lambda,a=0^{\circ}} \approx C + R_{\lambda,a=30^{\circ}}$ with C a constant value

275 This means that in relative intensity the effect will appear stronger for darker 276 samples. Another consequence is that when working in relative reflectance, which is a 277 common way to analyze ground-based observations, phase angle can have an effect on 278 the calculated spectral slope. To illustrate this point, the spectra obtained for 4 279 meteorite samples at different phase angles are normalized at 500 nm and displayed in 280 figure 1. These graphs reveal that a red sample will appear bluer at low phase angle if 281 the slope is calculated after spectral normalization, and particularly in the case of dark 282 meteorites (see the CV chondrite LAP 02206 in figure 1). Such a behavior is also 283 revealed when the visible slope is calculated for each meteorite in absolute and relative 284 reflectance, at g=0 and g=30° (Figure 4). This is due to the fact that the SHOE behaves 285 almost like an additive contribution, because it is only due to external reflections on the 286 grains, therefore without absorption. This also means that at low-phase a spectrally flat 287 sample will not become blue, but that a sample with a spectral slope will have a decreasing spectral slope at decreasing phase angle, if the slope is calculated in 288 289 normalized reflectance. The redder the spectra, the more pronounced the low-phase 290 blueing (Figure 4). Note that, at least in the case of S-type asteroids, these effects appear 291 minor when compared to the magnitude of space weathering effects (Vernazza et al., 292 2009).

293

4.3 The opposition effect as a function of meteorites groups in carbonaceous chondrites

275

296 In figure 5, the same data as figure 3 are shown but each meteorite group is color 297 coded, in order to investigate differences in magnitudes of SHOE among the various 298 groups investigated. Within that plot, meteorites groups with particular high opposition 299 effect will appear above the average trend (the global fit presented in Figure 3) while 300 meteorites groups with relatively low opposition effect will appear below. This graph 301 reveals that among carbonaceous chondrites, some CV chondrites appear to have an 302 unusually pronounced SHOE. On the other hand heavily aqueously altered meteorites 303 (C2, CI and CM) appear to have a relatively less pronounced SHOE, and meteorites from 304 the CO and CR groups appear to be in between.

305 The existence of these group behaviors may be related to different mineralogy (optical properties of grains), grain sizes and grain shapes. It is certainly difficult to 306 307 disentangle which property is responsible for these contrasted behaviors. The first observation that should be made is that meteorites groups that experienced the 308 309 strongest aqueous alteration tend to lie below the global fit. Aqueous alteration has 310 mineralogical consequences, since it induces the hydrolysis of primary phases and the 311 production of phyllosilicates and secondary opaques. Aqueous alteration has also 312 physical consequences, for instance to increase porosity (Britt and Consolmagno, 2000) 313 or decrease strength of the samples (personal experience of the authors with grinding 314 such samples).

The presence of a significant amount of metal may produce a peculiar behavior, but metal abundance varies in the order CM-C2-CI < CV < CO < CR (Krot et al., 2006). Also note that the only metal rich meteorites studied here (mesosiderite) tend to show a rather low SHOE. The presence of an elevated amount of CAI in CV could provide a lead to explain the unusually strong opposition effect observed, but CAI are abundant in CO as well.

- 321
- 322

323 **5. Low-phase reflectance and equivalent geometric albedos among meteorite**

- 324 families
- 325
- 326

327 5.1 Comparison to RELAB data

328

329 Several parameters may in principle impact the reflectance value measured for a 330 given sample. These include grain size, sample heterogeneity (meteorites are often 331 breccia), as well as measurement uncertainty. Also, because the final goal of this work is 332 to provide a way to compare laboratory data to observations, it is important to assess 333 how laboratory measurements may differ between different laboratories. In order to 334 investigate interlaboratory variability, we chose to compare to data from the RELAB 335 facility since it provides at the moment the most extensive suite of measurements on 336 extra-terrestrial materials. In figure 6 we present the range of reflectance values at 550 337 nm for different classes of meteorites using the IPAG setup (SHADOWS, this study and 338 Eschrig et al., submitted) and data obtained on meteorite powders with the RELAB setup 339 (Brown University). This graph shows a good agreement for all classes of meteorite 340 studied here. The only difference found is for type 3 ordinary chondrites (OC), which 341 appear to show a globally lower reflectance in the dataset measured with SHADOWS, 342 but this difference may be related to the different definition of the petrographic types 343 used at IPAG (based on Raman studies, Bonal et al. 2018).

- 344
- 345

346 5.2 Equivalent albedo values

- 347
- 348 5.2.1 Carbonaceous chondrites
- 349

350 The equivalent albedo values derived for our suite of meteorites vary 351 significantly from family to family (Fig. 7). In the case of carbonaceous chondrites, the 352 average equivalent albedo decreases in the order CK > CR > CV > CO > CM > CI > TL. A 353 first explanation for this variation could be the different amount of carbonaceous 354 compounds in those meteorite samples. In figure 7, the average equivalent albedo per 355 meteorite class is plotted against the average carbon content. The carbon content was 356 calculated using data in Alexander et al. (2012, 2013) as well as Jarosewich (1990) and 357 Pearson et al. (2006). As can be seen in Fig. 7 a rough correlation exists between carbon 358 content and equivalent albedo but correlation does not imply causality. Indeed, the 359 carbon content in carbonaceous chondrites is a proxy for the amount of matrix and this 360 correlation might also be explained by the fact that meteorites rich in carbon also tend
361 to have an elevated amount of dark matrix, which is enriched in iron-rich opaque
362 minerals.

- 363
- 364

5.2.2 The impact of thermal processing on carbonaceous chondrites

365

366 A significant fraction of CM chondrites has experienced a post-aqueous alteration 367 heating process (Nakamura et al., 2005). The measurements obtained here on heated 368 CM chondrites enable to assess the impact of thermal processing on equivalent albedo of 369 primitive carbonaceous chondrites. Results show that on average heated CM chondrites 370 are not darker than more primitive CM chondrites, but they show more variability in 371 equivalent albedo values (see supplementary table). This variability was explained in 372 Beck et al. (2018) by the fact that upon heating CM chondrites first become darker due 373 to modifications of organic compounds, and then become brighter upon more intense 374 thermal processing, as a consequence of the recrystallization of the matrix.

- 375
- 376

377 5.2.3 Ordinary chondrites

378

Our dataset contains mostly ordinary chondrites of low petrographic types since we focus here on "primitive meteorite samples". It is therefore important to remark that this dataset is not representative of the average of the whole range of metamorphic grades of ordinary chondrites.

We find that primitive ordinary chondrites of petrologic type 3, with an average pof 0.154 +/-0.024 (1 sigma, n=6), appear darker than petrologic types > 4. This difference can be explained by the fact that small opaque phases that are present in low petrographic grade meteorites tend to coalesce during the metamorphic process, and becomes less efficient in darkening the sample. Low-metamorphic grade ordinary chondrites have a higher equivalent albedo than CI and CM chondrites, but their equivalent albedo values are in the range of CO, CV and CR chondrites.

- 390
- 391 5.2.4 HED meteorites
- 392

Values derived for HED meteorites vary typically in the 0.2-0.5 range (see supplementary table). Within this suite the howardite sample has the lowest albedo when compared to eucrite and diogenite but the dataset is too small to address whether this is a general behavior.

397

398 5.3 p vs pv

399

400 When asteroid albedo values are determined, an assumption often made is that 401 p/pv=1 (Lebofsky et al., 1986). In Figure 8, we present the values of the ratio of 402 equivalent albedos to equivalent visible albedos, which can be considered as analogous 403 to p/pv. The values found range from 0.85 to 1.25 with an average of 1.04. The values 404 are mostly above 1 except for HED meteorites and type 4-5 ordinary chondrite. The 405 specificity of these meteorites is the presence of a strong absorption band around 850 406 nm that absorbs a significant fraction of the solar energy. On the other hand, most 407 samples studied have a red slope, which may explain the overall values above 1.

- 408
- 409 **6. Comparison to small bodies**
- 410

In figure 9 we present a comparison of equivalent albedo values derived for our series of meteorites, to the asteroid family modal distribution albedos as obtained by DeMeo and Carry (2013). The DeMeo and Carry (2013) data were obtained by mapping DeMeo et al. (2009) spectral endmembers on multi-filter sky surveys, enabling to study objects down to diameters as low as 5 km and providing the most detailed taxonomy of main-belt objects. The values used for comparison are the modes of the albedo value distribution for each taxonomic group (Table 4 in DeMeo and Carry, 2013,).

418

419 6.1 "Carbonaceous" asteroids vs carbonaceous chondrites

420

While the denomination "C"-type asteroid initially stands for carbonaceous, a first important observation is that only a fraction of carbonaceous chondrites appears compatible with C-type asteroids. The CO, CV, CR and CK chondrites have albedos significantly higher than CM chondrites and are too bright to be related to C-type. These 425 meteorites classes represent about 50% of the carbonaceous chondrite falls and their426 possible parent bodies will be discussed in sections 6.3-6.4 and 6.5.

Among C-type asteroids, a significant fraction ($\frac{1}{3}$ to $\frac{1}{2}$) is hydrated and shares very strong spectral similarities with CM chondrites (Vernazza et al., 2015, 2016; Vernazza and Beck, 2017). The average albedo value derived for CM chondrite (including heated samples) is 0.066 ± 0.019 which is in good agreement with C-complex asteroid (0.054 ± 0.023, DeMeo and Carry, 2013; Fig. 9). This good agreement reinforces the connection between hydrated C-complex asteroids (Ch, Cgh) and CM chondrites.

433 The rest of the C-complex that do not show evidences of hydration remains 434 puzzling and there are at present two competing hypothesis. The first one is that they 435 represent thermally metamorphosed CM chondrites (Hiroi et al., 1993). From an albedo 436 perspective this hypothesis remains valid since heated CM chondrites have albedo 437 values consistent with C-type asteroids (Table 1) except for those that have been the 438 most extensively thermally processed (Beck et al., 2018). However, this hypothesis is 439 challenged by the fact that heated CM chondrites do show evidence of hydration at 3-µm 440 (Garenne et al., 2016; Beck et al., 2018) and they often show olivine feature in their mid-441 infrared spectra (Beck et al., 2014) unlike "non-hydrated" C-type (Vernazza et al., 2015). 442 An alternative interpretation is that these objects may represent loosely consolidated 443 material related to Interplanetary Dust Particles (Vernazza et al., 2015).

444

445 6.2 S-type: the scarcity of low-metamorphic grade objects

- 446
- 447

The albedo values calculated for type 3 ordinary chondrites are much lower than 448 449 those obtained for the LL4-5 chondrites, as well as values found for type 4 and above 450 ordinary chondrites measured under low phase angles (Capaccioni et al., 1990). Type 3 451 ordinary chondrites escaped the thermal metamorphism event experienced by most 452 ordinary chondrites (Bonal et al., 2016). The thermal metamorphism process is 453 explained by the build-up of heat within the parent body due to decay of short and long-454 lived radionuclides, and type 3 ordinary chondrites are thus expected to have been at 455 some point the surficial lithology of their parent bodies.

456

457 The albedo values of S-type (0.247 ± 0.084, DeMeo and Carry, 2013) is 458 significantly higher than values obtained for type 3 ordinary chondrites (Fig. 9). This 459 difference cannot be attributed to space weathering that tends to darken asteroid 460 surfaces with time (Pieters and Noble., 2016). This observation suggests that the surface 461 of S-type asteroids is not covered by material analogue to type 3 chondrites, but rather 462 by more thermally processed material analogous to type 4 or above. Such an 463 observations is in agreement with a fast accretion of S-type parent bodies, followed by 464 fragmentation and surface brecciation (Vernazza et al., 2014).

- 465
- 466 6.3 K -and L-types
- 467

468 L-type asteroids are a peculiar class of objects with an absorption band above 2-469 μm, which has been explained by the presence of FeO bearing spinel (Burbine et al., 470 1991) in excess of what is observed in carbonaceous chondrites (Sunshine et al., 2008). 471 This led to the idea that they could represent a reservoir of early solar system material 472 not sampled by meteorites, enriched in refractory inclusions (Sunshine et al., 2008). 473 Another peculiarity of L-type asteroids is the presence of unusual polarimetric curves 474 (Devogèle et al., 2018; Cellino et al., 2005) with an inversion angle much larger than other asteroid taxonomic types (i.e. > 25°). 475

K-type asteroids are characterized by the presence of a red-slope and a moderate
1-μm silicate band (olivine). K-type asteroids are distributed among the entire mainbelt according to multi-color surveys but a large number of K-type objects are found
among the EOS family (Mothes-Diniz et al., 2008; DeMeo and Carry, 2013).

K-type objects can be distinguished from the L-type by the presence of a weaker
2 μm band and a stronger 1-μm band. The average albedos derived for K- and L-type by
DeMeo and Carry (2013) are similar (so it is difficult to distinguish between the two
types in multicolor surveys). Among the meteorites studied, only CO, CK and CV groups
appear consistent with a connection to L and K-types based on their low-phase
reflectance (Fig. 9); L- and K-type are thus very likely related to carbonaceous
chondrites but not all types of carbonaceous chondrites.

487 Since albedo does not discriminate between CO, CK and CV, to further investigate
488 the nature of L- and K-types, it is necessary to turn to spectroscopy. Spectroscopic
489 surveys of the EOS family have revealed the presence of a strong 1-μm band but only

weak 2-μm features (Mothes-Diniz et al., 2008). These spectral characteristics are
typically found in laboratory spectra of CK meteorites, while spectra obtained for CO and
CV tend to show a lot a variability from featureless spectra, to spectra containing both a
1- and a 2-μm band. Therefore, some CO and CV chondrites have affinities with L-type
asteroids but not all meteorites of these groups.

495

496 6.4 D-type vs Tagish Lake group

497

498 The Tagish Lake meteorite was the first identified as having a reflectance 499 spectrum similar to D-type asteroids (Hiroi et al., 2011). Since then, a few other 500 meteorites have been recognized as having spectra similar to Tagish Lake and D-types. 501 From an albedo perspective, the connection between D-type and Tagish Lake appears 502 reinforced (Fig. 9) given the similarities found in "albedo" values. The spectra similarity 503 and the albedo similarity are therefore making a strong case for a meteorite-parent body 504 relation, but there are some major difficulties in this connection. A first one is the 505 difference in mid-IR emissivity spectra that was noticed by Vernazza et al. (2011), which 506 suggests a very fine-grained surface (not lithified) similar to comets. The second one is 507 the lack of a strong 3-µm band on the only D-type object visited by a spacecraft, comet 508 67P/CG (Cappaccioni et al., 2015; Quirico et al., 2016), while all Tagish Lake samples 509 show the presence of abundant hydrated minerals, leading to a well-defined 3-µm band 510 (Gilmour et al., 2019). Therefore Tagish Lake has strong affinities to D-type asteroids 511 when looking at the VNIR, but its mineralogy appears to be different from D-type surface 512 when looking at the 3- an 10-µm regions.

513 An explanation to reconcile these observations is that Tagish Lake arises from the 514 interior of a D-type object where sufficient heat enabled to transform primary phases 515 into phyllosilicates but without strongly altering its VNIR properties (and then its 516 spectrum and low-phase reflectance). If the D-type population accreted late, ²⁶Al decay 517 was insufficient to induce a total differentiation of 100 km sized objects (Neveu and 518 Vernazza, 2019), and while a muddy interior may have existed, their surface may have 519 remained pristine. The remaining difficulty is to explain how aqueous alteration may 520 have produced abundant phyllosciliates, without changing the VNIR spectra. One 521 possibility is that the peculiar spectrum of Tagish Lake is related to the abundant 522 macromolecular organics, (Herd et al., 2011) and that they were not modified during 523 aqueous alteration. Experiments on soluble organics mixed with phyllosilicates under 524 hydrothermal conditions reveal that they experience important transformations (Vinogradoff et al., 2018; Vinogradoff et al., 2020). In the case of more refractory 525 526 organics (IOM, insoluble organic matter), the impact of hydrothermal alteration is less 527 understood, in particular due to difficulties in generating a valuable laboratory 528 analogue. An approach to investigate the impact of aqueous alteration on the D-type 529 signature that can be pursued, is to look at the VNIR signature of different lithologies of 530 Tagish Lake, that experienced different level of aqueous alteration. Such an approach was started in Gilmour et al. (2019), and showed that all lithologies investigated have a 531 532 D-type signature, while they experienced different levels of aqueous alteration. 533

534

535 7. Summary and conclusions

536

537 The results and conclusions can be summarized as follows:

538

539 An approach is proposed using low-phase angle measurements of meteorites to 540 provide observable quantities analogous to geometric albedo for meteorites powders. 541 This is done under a number of hypotheses listed in 3.2.

542

There appears to be a general trend in the low-g behavior of meteorite powders. The increase of reflectance due to the shadow-hiding opposition effect (SHOE) is an almost additive contribution. A relation is derived to obtain the zero-phase angle reflectance from standard geometry observations (Fig. 3). Note that this relation (eq. 2) does not take into account the coherent back-scattering opposition effect.

548

Albedo values derived for Tagish-Lake lithologies and "Tagish-Lake group" meteorites are in agreement with D-type asteroids. We propose that they represent samples from the interior of a D-type or a piece of D-type asteroid that experienced heating and hydrothermal alteration.

553

Albedos values derived for CM chondrites are in good agreement with values found for C-type asteroids. Heated CM chondrites tend to show more variability in albedo with both brighter and darker samples when compared to "standard" CM
chondrites. This reinforces the relation between CM chondrites and hydrated C-complex
asteroids.

559

560 Carbonaceous chondrites from the CO, CV, CR and CK groups are brighter than those from the CI, CM and Tagish Lake groups. The derived albedo values are higher 561 562 than for C-type asteroids, while in the range of K and L-type. This confirms that a 563 significant fraction of carbonaceous chondrites does not originate from C-type. 564 Combined with spectroscopic observations, this also reinforces the relation between K-565 type (mostly EOS family) and CK meteorites. This dataset further delves into the 566 mystery of the parent bodies of CO-CV-CR meteorites for which there are no well-567 identified parent bodies that match the spectra and albedo of these meteorites.

568

569 Acknowledgements

570 This work was funded the European Research Council under the H2020 framework

571 program/ERC grant agreement no. 771691 (Solarys). Comments by Patrick Pinet greatly

572 improved the manuscript. Additional support by the Progamme National de Planétologie

and the Centre National d'Etude Spatiale is acknowledged.

- 574 ***
- 575
- 576

577

578 References

579

590

- Alexander, C.M.O. 'D, Bowden, R., Fogel, M.L., Howard, K.T., Herd, C.D.K., Nittler, L.R.,
 2012. The provenances of asteroids, and their contributions to the volatile
 inventories of the terrestrial planets. Science 337, 721.
 Alexander, C.M.O. 'D, Howard, K.T., Bowden, R., Fogel, M.L., 2013. The classification of
- Alexander, C.M.O. 'D, Howard, K.T., Bowden, R., Fogel, M.L., 2013. The classification of
 CM and CR chondrites using bulk H, C and N abundances and isotopic
 compositions. Geochimica et Cosmochimica Acta 123, 244–260.
- Beck, P., Garenne, A., Quirico, E., Bonal, L., Montes-Hernandez, G., Moynier, F., Schmitt,
 B., 2014. Transmission infrared spectra (2-25 mu m) of carbonaceous
 chondrites (CI, CM, CV-CK, CR, C2 ungrouped): Mineralogy, water, and
 asteroidal processes. Icarus 229, 263–277.
 - https://doi.org/10.1016/j.icarus.2013.10.019
- Beck, P., Maturilli, A., Garenne, A., Vernazza, P., Helbert, J., Quirico, E., Schmitt, B., 2018.
 What is controlling the reflectance spectra (0.35-150 μm) of hydrated (and dehydrated) carbonaceous chondrites? Icarus, Volume 313, p. 124-138. 313, 124–138. https://doi.org/10.1016/j.icarus.2018.05.010
- Beck, P., Pommerol, A., Thomas, N., Schmitt, B., Moynier, F., Barrat, J.-A., 2012.
 Photometry of meteorites. Icarus 218, 364–377.
 https://doi.org/10.1016/j.icarus.2011.12.005
- 598 Belskaya, I.N., Shevchenko, V.G., 2000. Opposition Effect of Asteroids. Icarus 147, 94– 599 105.
- Bonal, L., Quirico, E., Flandinet, L., Montagnac, G., 2016. Thermal history of type 3
 chondrites from the Antarctic meteorite collection determined by Raman
 spectroscopy of their polyaromatic carbonaceous matter. Geochimica et
 Cosmochimica Acta 189, 312–337.
- 604Britt, D.T., Consolmagno S. J., G.J., 2000. The Porosity of Dark Meteorites and the605Structure of Low-Albedo Asteroids. Icarus 146, 213.
- Burbine, T.H., Gaffey, M.J., Bell, J.F., 1991. S Asteroids 387 Aquitania and 980 Anacostia:
 Possible Fragments of the Breakup of a Spinel-Rich Parent Body, in: Bulletin of
 the American Astronomical Society. p. 1142.
- Capaccioni, F., Cerroni, P., Barucci, M.A., Fulchignoni, M., 1990. Phase curves of
 meteorites and terrestrial rocks Laboratory measurements and applications to
 asteroids. Icarus 83, 325–348.
- 612 Capaccioni, F., Coradini, A., Filacchione, G., Erard, S., Arnold, G., Drossart, P., De Sanctis,
 613 M.C., Bockelee-Morvan, D., Capria, M.T., Tosi, F., Leyrat, C., Schmitt, B., Quirico, E.,
 614 Cerroni, P., Mennella, V., Raponi, A., Ciarniello, M., McCord, T., Moroz, L.,
- 615 Palomba, E., Ammannito, E., Barucci, M.A., Bellucci, G., Benkhoff, J., Bibring, J.P.,
- 616 Blanco, A., Blecka, M., Carlson, R., Carsenty, U., Colangeli, L., Combes, M., Combi,
- 617 M., Crovisier, J., Encrenaz, T., Federico, C., Fink, U., Fonti, S., Ip, W.H., Irwin, P., 618 Jaumann, R., Kuehrt, E., Langevin, Y., Magni, G., Mottola, S., Orofino, V., Palumbo,
- 619 P., Piccioni, G., Schade, U., Taylor, F., Tiphene, D., Tozzi, G.P., Beck, P., Biver, N.,
- 620 Bonal, L., Combe, J.-P., Despan, D., Flamini, E., Fornasier, S., Frigeri, A., Grassi, D.,
- 621 Gudipati, M., Longobardo, A., Markus, K., Merlin, F., Orosei, R., Rinaldi, G.,
- 622 Stephan, K., Cartacci, M., Cicchetti, A., Giuppi, S., Hello, Y., Henry, F., Jacquinod, S.,
- 623 Noschese, R., Peter, G., Politi, R., Reess, J.M., Semery, A., 2015. The organic-rich

624 625	surface of comet 67P/Churyumov-Gerasimenko as seen by VIRTIS/Rosetta. Science 347.
626	Cellino, A., Hutton, R.G., Di Martino, M., Bendjoya, P., Belskaya, I.N., Tedesco, E.F., 2005.
627	Asteroid polarimetric observations using the Torino UBVRI photopolarimeter.
628	Icarus 179, 304–324.
629	Cord, A.M., Pinet, P.C., Daydou, Y., Chevrel, S.D., 2003. Planetary regolith surface
630	analogs:. optimized determination of Hapke parameters using multi-angular
631	spectro-imaging laboratory data. Icarus.
632	DeMeo, F.E., Binzel, R.P., Slivan, S.M., Bus, S.J., 2009. An extension of the Bus asteroid
633	taxonomy into the near-infrared. Icarus 202, 160–180.
634	https://doi.org/10.1016/j.icarus.2009.02.005
635	DeMeo, F.E., Carry, B., 2014. Solar System evolution from compositional mapping of the
636	asteroid belt. Nature 505, 629–634.
637	DeMeo, F.E., Carry, B., 2013. The taxonomic distribution of asteroids from multi-filter
638	all-sky photometric surveys. Icarus 226, 723–741.
639	https://doi.org/10.1016/j.icarus.2013.06.027
640	Devogèle, M., Tanga, P., Cellino, A., Bendjoya, P., Rivet, JP., Surdej, J., Vernet, D.,
641	Sunshine, J.M., Bus, S.J., Abe, L., Bagnulo, S., Borisov, G., Campins, H., Carry, B.,
642	Licandro, J., McLean, W., Pinilla-Alonso, N., 2018. New polarimetric and
643	spectroscopic evidence of anomalous enrichment in spinel-bearing calcium-
644	aluminium-rich inclusions among L-type asteroids. Icarus 304, 31–57.
645	Garenne, A., Beck, P., Montes-Hernandez, G., Brissaud, O., Schmitt, B., Quirico, E., Bonal,
646	L., Beck, C., Howard, K.T., 2016. Bidirectional reflectance spectroscopy of
647	carbonaceous chondrites: Implications for water quantification and primary
648	composition. Icarus 264, 172–183.
649	Gilmour, C.M., Herd, C.D.K., Beck, P., 2019. Water abundance in the Tagish Lake
650	meteorite from TGA and IR spectroscopy: Evaluation of aqueous alteration.
651	Meteoritics and Planetary Science 54, 1951–1972.
652	Gradie, J., Tedesco, E., 1982. Compositional structure of the asteroid belt. Science 216,
653	1405–1407.
654	Gradie, J., Veverka, J., Buratti, B., 1980. The effects of scattering geometry on the
655	spectro-photometric properties of powdered material. Lunar and Planetary
656	Science Conference Proceedings 1, 799.
657	Hapke, B., 1993. Theory of reflectance and emittance spectroscopy.
658	Helfenstein, P., Shepard, M.K., 1999. Submillimeter-Scale Topography of the Lunar
659	Regolith. Icarus.
660	Herd, C.D.K., Blinova, A., Simkus, D.N., Huang, Y., Tarozo, R., Alexander, C.M.O. 'D,
661	Gyngard, F., Nittler, L.R., Cody, G.D., Fogel, M.L., Kebukawa, Y., Kilcoyne, A.L.D.,
662	Hilts, R.W., Slater, G.F., Glavin, D.P., Dworkin, J.P., Callahan, M.P., Elsila, J.E., De
663	Gregorio, B.T., Stroud, R.M., 2011. Origin and Evolution of Prebiotic Organic
664	Matter As Inferred from the Tagish Lake Meteorite. Science.
665	Hiroi, T., Zolensky, M.E., Pieters, C.M., 2001. The Tagish Lake Meteorite: A Possible
666	Sample from a D-Type Asteroid. Science 293, 2234–2236.
667	Hiroi, T., Zolensky, M.E., Pieters, C.M., Lipschutz, M.E., 1996. Thermal metamorphism of
668	the C, G, B, and F asteroids seen from the 0.7 mu m, 3 mu m, and UV absorption
669	strengths in comparison with carbonaceous chondrites. Meteoritics & Planetary
670	Science 31, 321–327.
671	Ivezić, Ž., Tabachnik, S., Rafikov, R., Lupton, R.H., Quinn, T., Hammergren, M., Eyer, L.,
672	Chu, J., Armstrong, J.C., Fan, X., Finlator, K., Geballe, T.R., Gunn, J.E., Hennessy,

673	G.S., Knapp, G.R., Leggett, S.K., Munn, J.A., Pier, J.R., Rockosi, C.M., Schneider, D.P.,
674	Strauss, M.A., Yanny, B., Brinkmann, J., Csabai, I., Hindsley, R.B., Kent, S., Lamb,
675	D.Q., Margon, B., McKay, T.A., Smith, J.A., Waddel, P., York, D.G., Collaboration, S.,
676	2001. Solar System Objects Observed in the Sloan Digital Sky Survey
677	Commissioning Data. The Astronomical Journal 122, 2749–2784.
678	Jarosewich, E., 1990. Chemical analyses of meteorites - A compilation of stony and iron
679	meteorite analyses. Meteoritics 25, 323–337.
680	Lebofsky, L.A., Sykes, M.V., Tedesco, E.F., Veeder, G.J., Matson, D.L., Brown, R.H., Gradie,
681	J.C., Feierberg, M.A., Rudy, R.J., 1986. A refined ``standard" thermal model for
682	asteroids based on observations of 1 Ceres and 2 Pallas. Icarus 68, 239–251.
683	Longobardo, A., Palomba, E., Capaccioni, F., De Sanctis, M.C., Tosi, F., Ammannito, E.,
684	Schröder, S.E., Zambon, F., Raymond, C.A., Russell, C.T., 2014. Photometric
685	behavior of spectral parameters in Vesta dark and bright regions as inferred by
686	the Dawn VIR spectrometer. Icarus 240, 20–35.
687	Longobardo, A., Palomba, E., Ciarniello, M., Tosi, F., De Sanctis, M.C., Capaccioni, F.,
688	Zambon, F., Ammannito, E., Filacchione, G., Raymond, C.A., 2016. Disk-resolved
689	photometry of Vesta and Lutetia and comparison with other asteroids. Icarus
690	267, 204–216.
691	Mainzer, A., Grav, T., Bauer, J., Masiero, J., McMillan, R.S., Cutri, R.M., Walker, R., Wright,
692	E., Eisenhardt, P., Tholen, D.J., Spahr, T., Jedicke, R., Denneau, L., DeBaun, E.,
693	Elsbury, D., Gautier, T., Gomillion, S., Hand, E., Mo, W., Watkins, J., Wilkins, A.,
694	Bryngelson, G.L., Del Pino Molina, A., Desai, S., Gómez Camus, M., Hidalgo, S.L.,
695	Konstantopoulos, I., Larsen, J.A., Maleszewski, C., Malkan, M.A., Mauduit, JC.,
696	Mullan, B.L., Olszewski, E.W., Pforr, J., Saro, A., Scotti, J.V., Wasserman, L.H., 2011.
697	NEOWISE Observations of Near-Earth Objects: Preliminary Results. The
698	Astrophysical Journal 743.
699	Mothé-Diniz, T., Carvano, J.M., Bus, S.J., Duffard, R., Burbine, T.H., 2008. Mineralogical
700	analysis of the Eos family from near-infrared spectra. Icarus 195, 277–294.
701	Nakamura, T., 2005. Post-hydration thermal metamorphism of carbonaceous
702	chondrites. Journal of Mineralogical and Petrological Sciences 100, 260–272.
703	Neveu, M., Vernazza, P., 2019. IDP-like Asteroids Formed Later than 5 Myr After Ca-Al-
704	rich Inclusions. The Astrophysical Journal.
705	Pearson, V.K., Sephton, M.A., Franchi, I.A., Gibson, J.M., Gilmour, I., 2006. Carbon and
706	nitrogen in carbonaceous chondrites: Elemental abundances and stable isotopic
707	compositions. Meteoritics and Planetary Science 41, 1899–1918.
708	Pieters, C.M., Noble, S.K., 2016. Space weathering on airless bodies. Journal of
709	Geophysical Research (Planets) 121, 1865–1884.
710	Potin, S., Beck, P., Schmitt, B., Moynier, F., 2019. Some things special about NEAs:
711	Geometric and environmental effects on the optical signatures of hydration.
712	Icarus 333, 415–428.
713	Potin, S., Brissaud, O., Beck, P., Schmitt, B., Magnard, Y., Correia, JJ., Rabou, P., Jocou, L.,
714	2018. SHADOWS: a spectro-gonio radiometer for bidirectional reflectance
715	studies of dark meteorites and terrestrial analogs: design, calibrations, and
716	performances on challenging surfaces. Applied Optics, vol. 57, issue 28, p. 8279
717	57, 8279. https://doi.org/10.1364/A0.57.008279
718	Quirico, E., Moroz, L.V., Schmitt, B., Arnold, G., Faure, M., Beck, P., Bonal, L., Ciarniello,
719	M., Capaccioni, F., Filacchione, G., Erard, S., Leyrat, C., Bockelee-Morvan, D., Zinzi,
720	A., Palomba, E., Drossart, P., Tosi, F., Capria, M.T., De Sanctis, M.C., Raponi, A.,
721	Fonti, S., Mancarella, F., Orofino, V., Barucci, A., Blecka, M.I., Carlson, R., Despan,

722	D., Faure, A., Fornasier, S., Gudipati, M.S., Longobardo, A., Markus, K., Mennella,
723	V., Merlin, F., Piccioni, G., Rousseau, B., Taylor, F., 2016. Refractory and semi-
724	volatile organics at the surface of comet 67P/Churyumov-Gerasimenko: Insights
725	from the VIRTIS/Rosetta imaging spectrometer. Icarus 272, 32–47.
726	https://doi.org/10.1016/j.icarus.2016.02.028
727	Shepard, M.K., Campbell, B.A., 1998. Shadows on a Planetary Surface and Implications
728	for Photometric Roughness. Icarus.
729	Shkuratov, Y.G., Helfenstein, P., 2001. The Opposition Effect and the Quasi-fractal
730	Structure of Regolith: I. Theory. Icarus 152, 96–116.
731	Shkuratov, Y.G., Stankevich, D.G., Petrov, D.V., Pinet, P.C., Cord, A.M., Daydou, Y.H.,
732	Chevrel, S.D., 2005. Interpreting photometry of regolith-like surfaces with
733	different topographies: shadowing and multiple scattering. Icarus 173, 3–15.
734	Souchon, A.L., Pinet, P.C., Chevrel, S.D., Daydou, Y.H., Baratoux, D., Kurita, K., Shepard,
735	M.K., Helfenstein, P., 2011. An experimental study of Hapke's modeling of
736	natural granular surface samples. Icarus.
737	Sunshine, J.M., Connolly, H.C., McCoy, T.J., Bus, S.J., La Croix, L.M., 2008. Ancient
738	Asteroids Enriched in Refractory Inclusions. Science 320, 514.
739	Usui, F., Hasegawa, S., Ootsubo, T., Onaka, T., 2019. AKARI/IRC near-infrared asteroid
740	spectroscopic survey: AcuA-spec. Publications of the Astronomical Society of
741	Japan 71.
742	Vernazza, P., Binzel, R.P., Rossi, A., Fulchignoni, M., Birlan, M., 2009. Solar wind as the
743	origin of rapid reddening of asteroid surfaces. Nature 458, 993–995.
744	Vernazza, P., Marsset, M., Beck, P., Binzel, R.P., Birlan, M., Brunetto, R., Demeo, F.E.,
745	Djouadi, Z., Dumas, C., Merouane, S., Mousis, O., Zanda, B., 2015. Interplanetary
746	Dust Particles as samples of icy asteroids. Astrophysical Journal 806, 204.
747	https://doi.org/10.1088/0004-637X/806/2/204
748	Vernazza, P., Marsset, M., Beck, P., Binzel, R.P., Birlan, M., Cloutis, E.A., DeMeo, F.E.,
749	Dumas, C., Hiroi, T., 2016. Compositional omogeneity of CM parent bodies. The
750	Astronomical Journal 152.
751	Vinogradoff, V., Bernard, S., Le Guillou, C., Remusat, L., 2018. Evolution of interstellar
752	organic compounds under asteroidal hydrothermal conditions. Icarus 305, 358–
753	370. https://doi.org/10.1016/j.icarus.2017.12.019
754	Vinogradoff, V., Le Guillou, C., Bernard, S., Viennet, J.C., Jaber, M., Remusat, L., 2020.
755	Influence of phyllosilicates on the hydrothermal alteration of organic matter in
756	asteroids: Experimental perspectives. Geochimica et Cosmochimica Acta 269,
757	150–166. https://doi.org/10.1016/j.gca.2019.10.029
758	

Figure captions

Figure 1: Multispectral observations of powdered meteorites (LL4, CO, CR, CV) at phase angles ranging from 8 to 40° (incidence=0°). Spectra are shown in reflectance factor (left graphs) or in relative reflectance normalized at 500 nm (right graphs). The black line is the extrapolated reflectance at $g=0^\circ$ using a polynomial fit of the data (see Fig. 2).

Figure 2: Examples of fits of the phase curve for the extrapolation of the reflectance at $g=0^{\circ}$ using a 2^{nd} order polynomial. The graphs show the reflectance at 500 nm as a function of phase angle for the same samples as in figure 1 and compare the extrapolated value at $g=0^{\circ}$ using a 3-point interpolation (all 72 samples from this study) against a 17-points interpolation (tested only for these 4 samples). The difference between the two extrapolated values at $g=0^{\circ}$ is less than 0.005.

Figure 3: « Relative magnitude » of the opposition effect as a function of the reflectance at standard geometry. This magnitude is defined as the ratio between the extrapolated reflectance at $g=0^{\circ}$ and the reflectance in standard geometry.

Figure 4: The effect of phase angle (g=0 or g=30°) on the 400-900 nm visible spectral slope (in μ m⁻¹) whether calculated in reflectance or in relative reflectance. In the case of reflectance, a slight redening is present for low-phase angle. When slope are calculated for relative reflectance sectra, a significant blueing is observed at low phase angle for the spectra with initially red slopes.

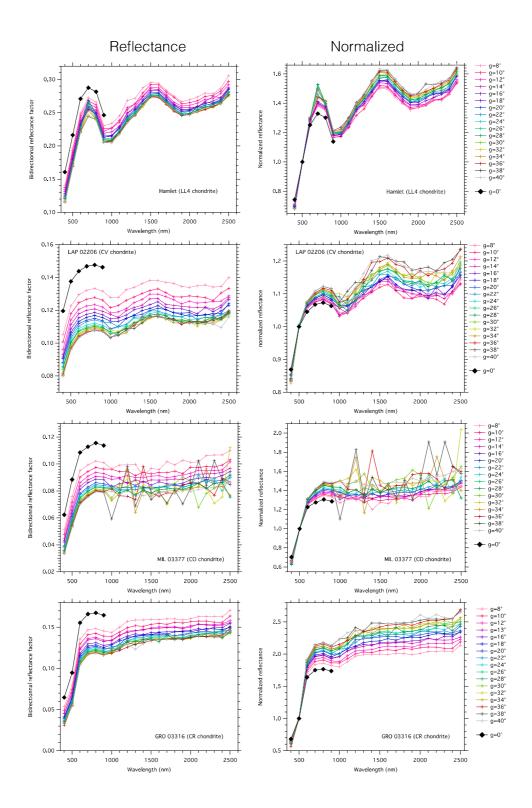
Figure 5: « Relative magnitude » of the opposition effect as a function of the reflectance measured under standard geometry. This graph shows the same data as figure 3, but color- and symbol-coded according to meteorite groups. The data from Beck et al. (2012) is also shown (circles) with the same color code.

Figure 6: Comparison of the reflectance at 550 nm for meteorite powders of carbonaceous chondrites measured at IPAG and at RELAB for different meteorite groups. This graph shows that while some variability is present for each meteorite group, the range of value is in agreement for measurements obtained in two different laboratories.

Figure 7 : Relation between meteorite equivalent albedo and average carbon content for different meteorite groups. Carbon contents are from Alexander et al. (2012), Jarosewich (1990) and Pearson et al. (2006)

Figure 8: Ratio between equivalent geometric albedos and equivalent visible geometric albedos for different meteorites belonging to different classes.

Figure 9: Comparison of the reflectance at 550 nm from this work for different meteorites groups, the calculated equivalent geometric albedo, and geometric albedos of asteroids for different taxonomical families (DeMeo and Carry, 2013). Top: linear scale. Bottom: logarithmic scale.





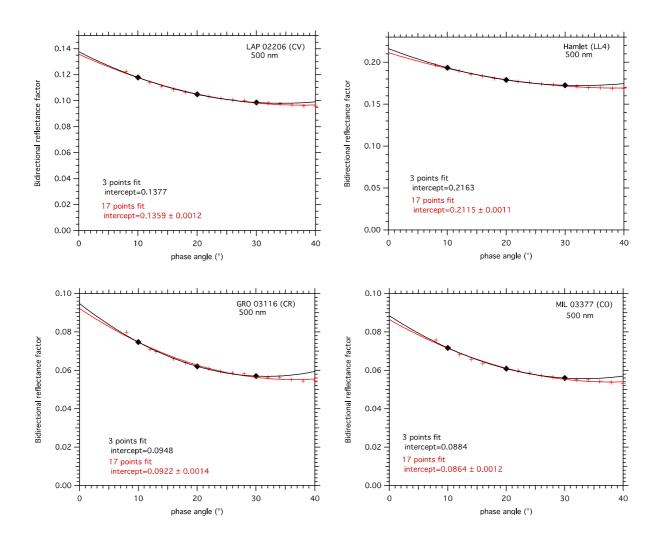


FIGURE 2

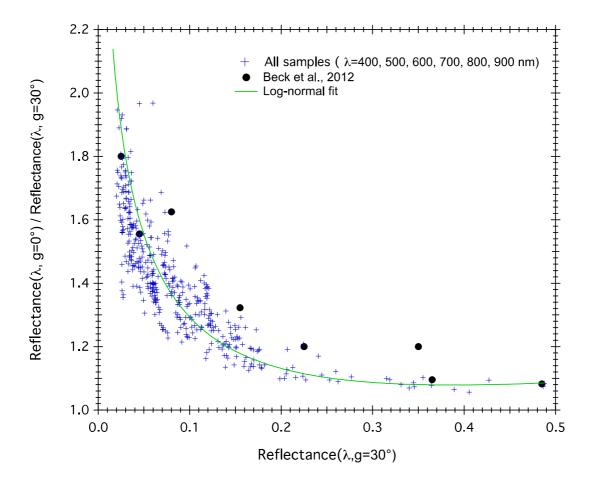
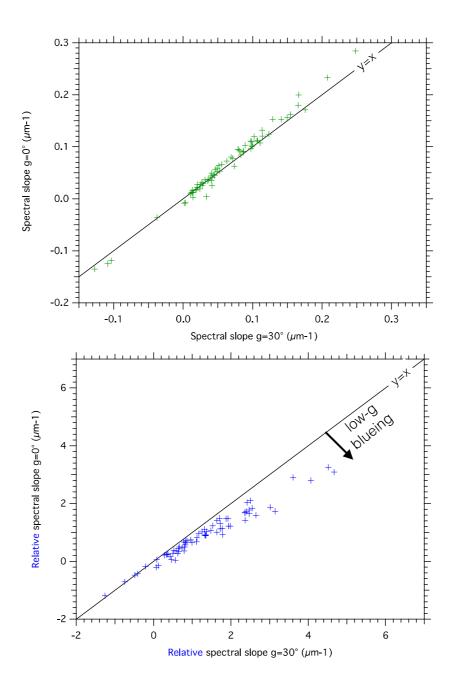


FIGURE 3



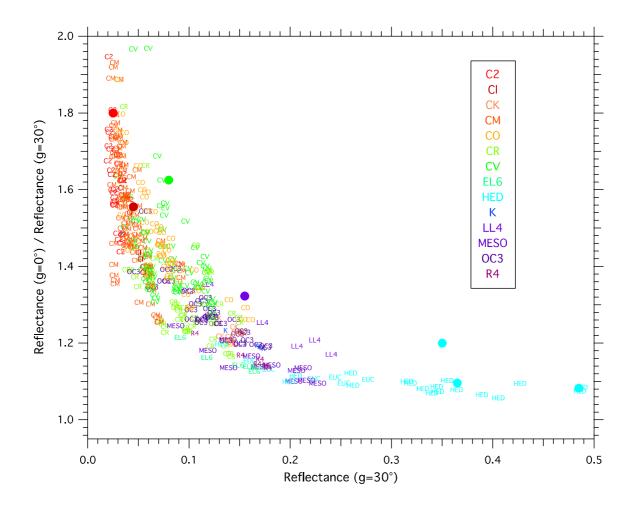


FIGURE 5

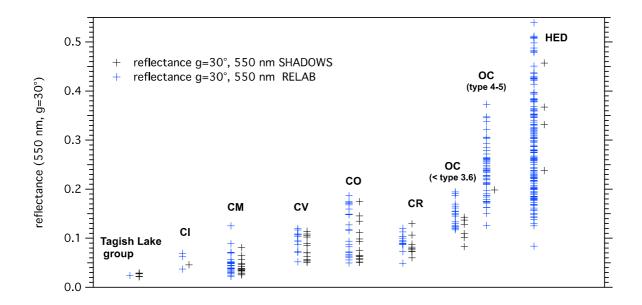


FIGURE 6

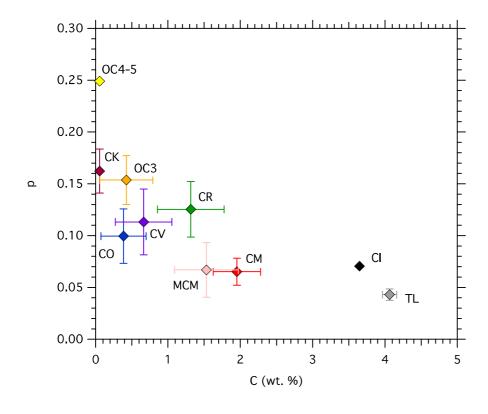


FIGURE 7

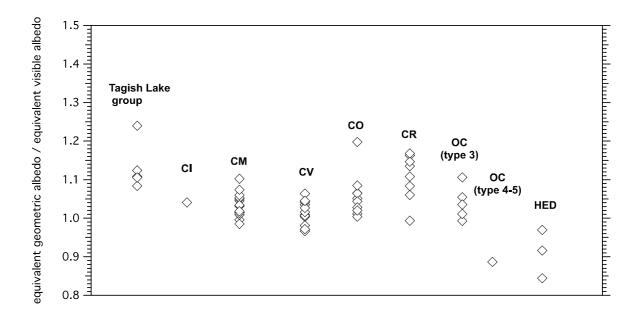


FIGURE 8

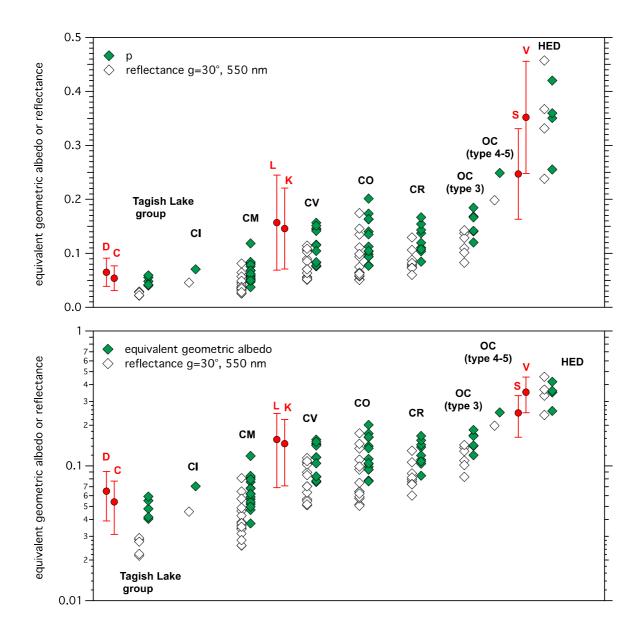


FIGURE 9

		rofloatonco	rofloctopoo	rofloctonco	rofloctonco	rofloatopoo	roflactance	"albaa		flaatanaa	roflootopoo	rofloctonco	rofloctonco	rofloatonco	roflactance	rofloctopoo
		reflectance 400 nm	reflectance 500 nm	reflectance 600 nm	reflectance 700 nm	reflectance 800 nm	reflectance 900 nnm	"albec 550 n		flectance 550 nm	reflectance 400 nm	reflectance 500 nm	reflectance 600 nm	reflectance 700 nm	reflectance 800 nm	reflectance 900 nm
		g=30°	g=30°	g=30°	g=30°	g=30°	g=30°	g=0	0	g=0°	g=0°	g=0°	g=0°	g=0°	g=0°	g=0°
Class	Name															
C2	MET 00432	0.0268	0.0276	0.0292	0.0306	0.0325	0.0335	0.048	31 (0.0434	0.043	0.0433	0.0434	0.045	0.0467	0.0489
C2	Tagish Lake 5b	0.0247	0.0278	0.0305	0.0341	0.0339	0.0349	0.055	52 (0.0491	0.0429	0.0473	0.0509	0.0506	0.0551	0.0568
C2	Tagish Lake 11i	0.0208	0.0246	0.0302	0.0344	0.0386	0.0414	0.059	93 (0.0478	0.0405	0.0444	0.0511	0.0565	0.0612	0.0652
C2	Tagish Lake 4	0.0199	0.0208	0.0223	0.0238	0.0256	0.0265	0.040)5 (0.0373	0.0334	0.0366	0.038	0.039	0.0408	0.0418
C2	WIS 91600	0.0206	0.0215	0.023	0.0244	0.026	0.0266	0.041	L7 (0.0378	0.0352	0.0376	0.038	0.039	0.0405	0.0415
CI	Orgueil	0.0325	0.0414	0.0501	0.0523	0.0543	0.0545	0.070	06 (0.0678	0.0522	0.0637	0.0719	0.0742	0.0759	0.0754
СК	ALH 85002	0.1309	0.1399	0.1419	0.1434	0.1426	0.1362	0.165		0.1704	0.1593	0.1702	0.1705	0.173	0.1707	0.1643
СК	EET 92002	0.1282	0.1448	0.15	0.1528	0.1516	0.1459	0.177		0.1817	0.162	0.1798	0.1835	0.1871	0.1866	0.1792
CM CM	ALH 83100 ALH 84033	0.0239 0.0321	0.033 0.0433	0.0358 0.0544	0.034 0.059	0.0362 0.0604	0.0373 0.0598	0.05 0.079		0.0522 0.0737	0.0385 0.0505	0.0513 0.0672	0.0531 0.0802	0.051 0.084	0.0532 0.0844	0.0543 0.0837
CM	ALH 84044	0.0258	0.0435	0.0344	0.0364	0.0388	0.0401	0.056		0.0556	0.0303	0.0541	0.0802	0.084	0.0844	0.0837
CM	Cold Bokkeveld	0.0298	0.0431	0.0492	0.0491	0.052	0.0542	0.075		0.0735	0.0522	0.0703	0.0767	0.0736	0.0763	0.0785
CM	DOM 03183	0.0309	0.0348	0.0358	0.0348	0.0367	0.038	0.061		0.0597	0.0582	0.0599	0.0596	0.0559	0.0581	0.0598
CM	EET 96029	0.0253	0.0333	0.042	0.0464	0.0482	0.0479	0.067		0.0616	0.0486	0.0561	0.0671	0.0712	0.0726	0.071
CM	LEW 87022	0.0304	0.0374	0.0394	0.0387	0.0408	0.0424	0.062		0.0595	0.0527	0.0589	0.06	0.0579	0.0597	0.0622
CM	LEW 90500	0.0274	0.0332	0.0346	0.0335	0.0353	0.0363	0.058		0.057	0.0487	0.0569	0.0571	0.0543	0.056	0.0572
CM	MAC 88100	0.025	0.0299	0.033	0.0338	0.0347	0.035	0.053		0.0534	0.0434	0.052	0.0547	0.0548	0.0551	0.0543
СМ	MET 00761	0.0506	0.0619	0.0672	0.0691	0.0707	0.0704	0.081		0.083	0.0661	0.0806	0.0855	0.0875	0.0888	0.0882
CM	MET 01070	0.0424	0.0544	0.0597	0.0593	0.0618	0.0634	0.084		0.0801	0.0641	0.0777	0.0824	0.0815	0.0834	0.0848
СМ	MET 01072	0.0263	0.0255	0.0257	0.0265	0.0276	0.0279	0.047	72 (0.0448	0.0509	0.0451	0.0445	0.0449	0.0455	0.0471
СМ	MET 01075	0.0264	0.0258	0.0257	0.026	0.027	0.0273	0.037		0.0368	0.0414	0.0376	0.0361	0.0358	0.0365	0.0372
СМ	MIL 07700	0.0227	0.0264	0.0298	0.0305	0.0303	0.0298	0.049		0.0492	0.0429	0.0474	0.051	0.0509	0.0497	0.0488
СМ	Murchison	0.0325	0.0408	0.0447	0.044	0.0463	0.0481	0.068	32 (0.0644	0.0496	0.0627	0.0661	0.0638	0.0665	0.068
CM	PCA 02012	0.0488	0.0721	0.0902	0.0916	0.0925	0.0921	0.118	34 (0.1163	0.0805	0.1057	0.1269	0.1286	0.1285	0.1262
СО	ALH 77003	0.0577	0.0821	0.1052	0.1114	0.1113	0.1075	0.135	51 (0.1336	0.0919	0.1209	0.1463	0.1497	0.1497	0.1436
СО	DOM 08006	0.0372	0.0461	0.0572	0.0606	0.0625	0.0617	0.077	79 (0.0731	0.0537	0.0669	0.0792	0.0835	0.0846	0.0833
СО	MIL 03377	0.0362	0.056	0.073	0.0783	0.0816	0.0809	0.103	35 (0.0985	0.0623	0.0885	0.1086	0.1128	0.1156	0.1138
CO	MIL 03442	0.0357	0.0604	0.0892	0.097	0.101	0.1001	0.112	25 (0.1057	0.0527	0.0901	0.1213	0.1287	0.1307	0.1292
CO	MIL 05013	0.0363	0.0562	0.0721	0.077	0.0802	0.0793	0.098	33 (0.0942	0.0634	0.0851	0.1033	0.1077	0.1102	0.1085
CO	MIL 05024	0.0337	0.045	0.0562	0.0589	0.0603	0.0594	0.076	59 (0.0766	0.0516	0.0696	0.0836	0.0847	0.0843	0.0834
CO	MIL 09001	0.0307	0.0498	0.0648	0.0693	0.072	0.0713	0.093		0.0914	0.0579	0.0827	0.1	0.1035	0.1048	0.104
CO	MIL 090038	0.0335	0.0521	0.0659	0.0705	0.0735	0.073	0.093		0.092	0.0566	0.0844	0.0996	0.1026	0.1049	0.1041
CO	MIL 090073	0.0326	0.0539	0.0706	0.0773	0.0813	0.0818	0.104		0.0961	0.0586	0.0862	0.106	0.1122	0.115	0.1134
CO	MIL 090785	0.0294	0.0582	0.1394	0.1558	0.1609	0.1535	0.163	34 (0.1364	0.0515	0.0898	0.183	0.2012	0.2028	0.1936
CR	EET 92042	0.0444	0.0627	0.0903	0.0971	0.0993	0.0976	0.110		0.0992	0.0644	0.0846	0.1138	0.1195	0.1221	0.12
CR	EET 92159	0.0407	0.0654	0.1103	0.1212	0.1254	0.1235	0.137		0.1182	0.0644	0.0929	0.1434	0.1444	0.1581	0.1544
CR	GRA 95229	0.0461	0.0627	0.0956	0.1053	0.1077	0.1031	0.119		0.1053	0.0678	0.087	0.1236	0.1333	0.135	0.1281
CR	GRO 03116	0.0356	0.057	0.1069	0.1195	0.121	0.1187	0.143		0.1251	0.0647	0.0948	0.1555	0.166	0.1674	0.1646
CR	LAP 04720	0.0464	0.0618	0.0848	0.0891	0.0898	0.086	0.103		0.0978	0.0637	0.0847	0.1108	0.1151	0.1154	0.1112
CR	MET 00426	0.0422	0.0591	0.087	0.0943	0.096	0.0932	0.107		0.0972	0.0587	0.0812	0.1132	0.1202	0.1206	0.1185
CR	MIL 90657	0.038	0.0493	0.0712	0.0759	0.0762	0.0736	0.084		0.078	0.0529	0.0664	0.0896	0.0944	0.0936	0.0919
CR	PRE 95411	0.0962	0.1237	0.1354	0.1402	0.1416	0.1377	0.154		0.1556	0.1192	0.1497	0.1614	0.1642	0.1649	0.1613
CR	QUE 99177	0.046	0.0826	0.1302	0.1423	0.1493	0.1499	0.166		0.1428	0.0715	0.1163	0.1694	0.1817	0.1891	0.188
CV	ALH 81003	0.0966	0.1118	0.1169	0.1185	0.1196	0.1173	0.156		0.1597	0.1466	0.1575	0.1618	0.1621	0.1629	0.1594
CV	ALH 85006	0.0444	0.0542	0.0587	0.0604	0.0626	0.0625	0.07		0.0776	0.0651	0.0754	0.0798	0.081	0.0837	0.0837
CV	Axtell	0.045	0.0729	0.106	0.1159	0.118	0.1157	0.144		0.136	0.0884	0.1184	0.1536	0.1623	0.1647	0.1649
CV CV	Efremovka Grosnaja	0.0737 0.0741	0.096 0.0837	0.1162 0.0872	0.1212 0.0884	0.123 0.0893	0.1224 0.0878	0.146 0.115		0.1403 0.12	0.1069 0.1047	0.1295 0.1188	0.1512 0.1211	0.1573 0.1198	0.1578 0.1196	0.1552 0.1177
CV	Kaba	0.0475	0.0531	0.0565	0.0586	0.0606	0.06	0.082		0.0825	0.0721	0.0809	0.0841	0.0858	0.0874	0.0858
CV	LAP 02206	0.0824	0.0987	0.1059	0.1084	0.1099	0.1087	0.082		0.1407	0.1196	0.1376	0.1438	0.1468	0.0874	0.1463
CV	LAR 06317	0.0369	0.0481	0.0539	0.0568	0.0594	0.06	0.075		0.0732	0.0555	0.0698	0.0767	0.0796	0.0824	0.0838
CV	MET 00430	0.0569	0.0622	0.0647	0.066	0.0674	0.0665	0.083		0.086	0.0779	0.0847	0.0873	0.075	0.0824	0.0858
CV	MIL 07671	0.0735	0.1004	0.1165	0.1217	0.1238	0.123	0.151		0.1472	0.11	0.1388	0.1556	0.1601	0.1617	0.1603
CV	Mokoia	0.0597	0.0688	0.0724	0.0756	0.0767	0.0765	0.115		0.1144	0.1175	0.116	0.1128	0.1159	0.1191	0.1197
CV	RBT 04133	0.0382	0.0573	0.0833	0.0877	0.0885	0.0869	0.104		0.0998	0.0604	0.0853	0.1142	0.118	0.118	0.1159
CV	RBT 04302	0.0292	0.0442	0.0594	0.0627	0.0643	0.0637	0.077	74 (0.0762	0.0477	0.0674	0.085	0.0878	0.0882	0.0879
EL6	Khaipur	0.0914	0.1176	0.1485	0.1593	0.1644	0.1662	0.171	16 (0.1531	0.1109	0.1367	0.1696	0.1813	0.1851	0.1888
HED	Howardite	0.1786	0.2236	0.2528	0.2768	0.2443	0.1598	0.255	54 (0.2622	0.2022	0.2475	0.2769	0.3058	0.2713	0.1843
HED	Millbbillilie	0.2597	0.3188	0.3446	0.3643	0.331	0.2054	0.350		0.3617	0.2913	0.3491	0.3742	0.3925	0.3577	0.2289
HED	NWA 5356	0.2621	0.3455	0.3891	0.4055	0.34	0.1984	0.359		0.3927	0.2856	0.3709	0.4144	0.4285	0.3638	0.218
HED	Tatahouine	0.355	0.427	0.4875	0.4863	0.3152	0.1319	0.420)4 (0.4979	0.3911	0.4673	0.5286	0.5225	0.3467	0.1579
К	LEW 87232	0.0346	0.0612	0.1362	0.1671	0.1737	0.1696	0.162	23 (0.1267	0.0514	0.0855	0.1679	0.1995	0.2059	0.2019
OC	Hamlet	0.1188	0.1726	0.2243	0.2583	0.2407	0.2067	0.24	9 (0.2436	0.1607	0.2163	0.2709	0.2551	0.2817	0.2463
MESO	CMS 04021	0.1385	0.1817	0.2061	0.2126	0.1616	0.0868	0.195	51	0.22	0.1674	0.2076	0.2325	0.2413	0.1884	0.108
MESO	LEW 87006	0.1186	0.1698	0.2158	0.2269	0.2035	0.139	0.207	75 (0.2156	0.14	0.1932	0.2379	0.2484	0.2239	0.1578
OC	ALH 76004	0.0751	0.0982	0.1206	0.1247	0.1205	0.1064	0.140)7	0.142	0.1023	0.1309	0.1531	0.1595	0.1553	0.1385
OC	EET 83248	0.0454	0.0636	0.1022	0.1131	0.112	0.1022	0.120		0.1086	0.0629	0.0856	0.1315	0.1425	0.1404	0.1289
OC	LEW 87248	0.0999	0.1261	0.148	0.1508	0.1504	0.1367	0.168		0.1694	0.1335	0.1577	0.181	0.1808	0.1799	0.1648
OC	MET 00489	0.078	0.1127	0.1445	0.1545	0.1516	0.1315	0.166		0.1649	0.1085	0.1476	0.1822	0.1896	0.1866	0.1645
OC	RBT 04251	0.0803	0.1196	0.166	0.1762	0.1752	0.1576	0.184		0.1751	0.1093	0.1516	0.1985	0.2101	0.2082	0.1903
OC	TIL 82048	0.0571	0.0863	0.1164	0.1219	0.1229	0.1125	0.141	L/ (0.1369	0.0882	0.1203	0.1534	0.1551	0.1557	0.142
R4	LAP 03639	0.1059	0.151	0.1702	0.178	0.1761	0.1676	0.184	17 (0.1867	0.1297	0.1764	0.197	0.202	0.2012	0.1919