

# Solving large permutation flow-shop scheduling problems on GPU-accelerated supercomputers

Jan Gmys

## ▶ To cite this version:

Jan Gmys. Solving large permutation flow-shop scheduling problems on GPU-accelerated supercomputers. 2021. hal-03079700

## HAL Id: hal-03079700 https://hal.science/hal-03079700

Preprint submitted on 17 Dec 2020

**HAL** is a multi-disciplinary open access archive for the deposit and dissemination of scientific research documents, whether they are published or not. The documents may come from teaching and research institutions in France or abroad, or from public or private research centers. L'archive ouverte pluridisciplinaire **HAL**, est destinée au dépôt et à la diffusion de documents scientifiques de niveau recherche, publiés ou non, émanant des établissements d'enseignement et de recherche français ou étrangers, des laboratoires publics ou privés.

### Solving large permutation flow-shop scheduling problems on GPU-accelerated supercomputers

Jan Gmys

Inria Lille Nord Europe

#### Abstract

Makespan minimization in permutation flow-shop scheduling is a well-known hard combinatorial optimization problem. Among the 120 standard benchmark instances proposed by E. Taillard in 1993, 23 have remained unsolved for almost three decades. In this paper, we present our attempts to solve these instances to optimality using parallel Branch-and-Bound tree search on the GPU-accelerated *Jean Zay* supercomputer. We report the exact solution of 11 previously unsolved problem instances and improved upper bounds for 8 instances. The solution of these problems requires both algorithmic improvements and leveraging the computing power of peta-scale high-performance computing platforms. The challenge consists in efficiently performing parallel depth-first traversal of a highly irregular, fine-grained search tree on distributed systems composed of hundreds of massively parallel accelerator devices and multi-core processors. We present and discuss the design and implementation of our permutation-based B&B and experimentally evaluate its parallel performance on up to 384 V100 GPUs (2 million CUDA cores) and 3840 CPU cores. The optimality proof for the largest solved instance requires about 64 CPU-years of computation —using 256 GPUs and over 4 million parallel search agents, the traversal of the search tree is completed in 13 hours, exploring 339 × 10<sup>12</sup> nodes.

*Keywords:* Permutation flow-shop scheduling, Branch-and-Bound, Supercomputing, GPU computing

#### 1. Introduction

Many combinatorial optimization problems (e.g. scheduling, assignment or routing problems) can be modeled by using permutations to represent candidate solutions. In this work, we focus on the Permutation Flowshop Scheduling Problem (PFSP) with makespan criterion. The problem consists in scheduling n jobs in identical order on m machines, given the processing times  $p_{jk}$  for job  $J_j$  on machine  $M_k$  and the constraint that a job can only start on machine  $M_k$  if it is completed on all upstream machines  $M_1, M_2, \ldots, M_{k-1}$ . The goal is to find a permutation (a processing order) that minimizes the completion time of the last job on the last machine, called makespan.

The problem is NP-hard for  $m \geq 3$  (Garey et al., 1976) and exact algorithms like Branch-and-Bound (BB) can only solve small-sized instances within a reasonable amount of time. BB performs an implicit enumeration of all possible solutions by dynamically constructing and exploring a tree. This is done using four operators: branching, bounding, selection and pruning. For larger problem instances, the exhaustive exploration of the search space becomes practically infeasible on a sequential computer. In this article, we present PBB@Cluster, a permutation-based BB (PBB) algorithm for heterogeneous clusters composed of multi-core processors and GPU accelerator devices. Scaling PBB@Cluster on hundreds of GPUs of the *Jean Zay* supercomputer (#57 in the Top500 ranking, Nov. 2020), we aim at solving hard PFSP benchmark instances to optimality that remained open for almost three decades.

Our motivation is twofold. On the one hand, the knowledge of exact optimal solutions for benchmark instances is highly valuable, as they provide a baseline for assessing the quality of metaheuristics and other approximate methods. In the case of the PFSP, the set of 120 benchmark instances proposed by E. Taillard in 1993 (Taillard, 1993) is the most frequently used. While instances defined by less than 20 machines are relatively easy to solve (Gmys et al., 2020), most of Taillard's instances with m = 20 machines and  $n \ge 50$  jobs are very hard and optimal solutions for 23 of them remain unknown 27 years after their introduction.

On the other hand, the efficient parallel design and implementation of backtracking/BB algorithms is challenging, mainly because this "computational dwarf" (Asanovic et al., 2009) is highly irregular. Moreover, the efficient design of parallel BB is strongly influenced by the tackled problem (search space, goal and granularity) and on the targeted compute platform Bader et al. (2005). The potential for exploiting parallelism in BB has been recognized as early as 1975 and research activity started to intensify ten years later, as parallel processing capabilities became practically available Pruul et al. (1988). A survey which covers the main research lines on parallel BB from 1975 to 1994 may be found in Gendron and Crainic (1994). To place this article in a historical context, it could be useful to point out two particularly fruitful research phases.

In the early 1990s, the design of massively parallel tree-search algorithms on top of SIMD supercomputers (MasPar, CM-2, Intel Hypercube, etc.) has attracted much attention (Rao and Kumar, 1987; Karypis and Kumar, 1994), with research interests focusing on data-parallel load balancing strategies (Fonlupt et al., 1994; Reinefeld and Schnecke, 1994). Frequently used applications include puzzles (e.g. 15-puzzle) and games (e.g. Othello), which are characterized by regular fine-grained evaluation functions and highly irregular search trees. Notably, backtracking and BB algorithms for modern GPUs are designed similarly, and many GPU-based parallel tree-search algorithms target fine-grained applications as well (Pessoa et al., 2016; Rocki and Suda, 2010; Jenkins et al., 2011).

A decade later, with the emergence of cluster and grid computing, research focus shifted towards the design of parallel BB algorithms on top of distributed, heterogeneous and volatile platforms, targeting more coarse-grained applications of BB (Crainic et al., 2006). The use of well-engineered grid-enabled BB algorithms has led to breakthroughs such as the resolution, in 2002, of quadratic assignment problem (QAP) instances which had remained unsolved for over three decades (including the notorious nug30 instance) (Anstreicher et al., 2002). Solving nug30 to optimality involved 7 days of computation using 650 CPUs on average and explored  $12 \times 10^9$  tree nodes. The design of a BB algorithm using a new, stronger lower bound (LB) and its parallel implementation—based on Condor and Globus—on a large computational grid were vital in bringing about this achievement. About 15 years later, Date and Nagi (2019) used an even stronger LB to re-solve nug30 on a GPU-powered cluster (Blue Waters@Urbana-Champaign) within 4 days and successfully solve QAP instances with up to 42 facilities. Their approach uses GPUs to accelerate the computation of strong LBs which require solving  $O(n^4)$  independent linear assignment problems. Compared to the first exact solution in 2002, their algorithm explores a search tree several orders of magnitude smaller (~  $10^6$  nodes).

The PBB@Cluster approach presented in this work can be viewed as a combination of concepts

developed for grids and clusters of mono-core CPUs on the one hand and fine-grained massively parallel backtracking on the other. For the PFSP, the largest attempt to exactly solve hard problem instances has been carried out by Mezmaz et al. (2007), who designed and deployed a grid-enabled PBB algorithm on more than 1000 processors. This effort has led to the exact resolution of instance Ta056 in 25 days (22 CPU-years), exploiting 328 processors on average. Attempts of similar scale to solve other open instances from Taillard's benchmark have been unfruitful, indicating that their solution would require algorithmic advances and/or much more processing power. Following the work of Mezmaz et al. (2007), the PFSP has been used as a test-case for several PBB algorithms targeting heterogeneous distributed systems combining multi-core CPUs and GPUs (Chakroun and Melab, 2015; Vu and Derbel, 2016; Gmys et al., 2017). However, despite reaching speed-ups between two and three orders of magnitude over sequential execution, no new solutions for the remaining Taillard benchmark instances were reported.

BB algorithms compute lower bounds (LB) on the optimal cost reachable by further exploring a partial solution to avoid unnecessary enumeration of the corresponding subspaces. The tradeoff between the computational complexity of a LB and its potential to reduce the size of the explored tree is crucial. For the PFSP, the strongest LB is the one proposed by Lageweg et al. (1978) and the latter is used in almost all parallel BB approaches. However, we have shown in (Gmys et al., 2020) that using a weaker, easy-to-compute LB from one of the first BB algorithms (Ignall and Schrage, 1965) allows to solve large PFSP instances more efficiently, if this LB is combined with bi-directional branching. Although weakening the LB increases the size of the explored search tree, empirical results indicate that a better overall tradeoff is achieved. Therefore, instead of strengthening the LB—as for the QAP—we take a step in the opposite direction, i.e. compared to previous approaches, our PBB algorithm uses a weaker, more fine-grained LB. To give an idea of scale, with the LB used in this work, a single node evaluation can be performed in less than  $10^{-6}$ seconds, and trees are composed of up to ~  $10^{15}$  nodes.

#### 1.1. Contributions and related works

The main result of this work can be summarized as follows:

• 11 out of 23 open PFSP instances from Taillard's benchmark are solved to optimality using a scalable GPU-accelerated PBB algorithm on up to 96 quad-GPU nodes (3840 CPU cores and nearly 2 million CUDA cores) of the *Jean Zay* supercomputer.

Moreover, the best-known solutions for 8 of Taillard's instances are improved. For the VFR benchmark (Vallada et al., 2015), 38 instances are solved for the first time and additionally 75 best-known upper bounds are improved. Scalability experiments show that PBB@Cluster achieves a parallel efficiency of  $\sim 90\%$  on 16, 64 and 128 GPUs for problem instances requiring respectively 1, 4 and 27 hours of processing on a single GPU. The largest solved instance requires over 13 hours of processing on 256 V100 GPUs, i.e. a total of 3400 GPU-hours—which amounts to an estimated equivalent CPU time of 64 years.

Although our work is the first to solve PFSP instances on a peta-scale system, we should point out that the presented results are not "simply" a matter of brute force. Instead, PBB@Cluster builds upon research efforts that stretch over several years and deal with the following challenging issues, many of which stem from the highly irregular nature of the algorithm.

• A key component of each search algorithm is the underlying **data structure**. PBB@Cluster performs up to 10<sup>10</sup> node decompositions per second, so it is essential to define an efficient

data structure for the storage and management of this "tsunami" of subproblems, dynamically generated at runtime. With a very fine-grained LB it is crucial to keep the overhead of search tree management and work distribution low, because the cost of these operations cannot be neglected (compared to node evaluations) like in coarse-grained BB algorithms. Therefore, PBB@Cluster is based on an innovative data structure, called IVM (Mezmaz et al., 2014), which is dedicated to permutation problems. A crucial advantage of IVM, compared to conventional linked-list-based data structures, lies in its compact and constant memoryfootprint, which is well-suited for GPU-based PBB implementations (PBB@GPU, (Gmys et al., 2016)).

- As the search tree is highly irregular, the scalability of parallel tree-exploration with millions of concurrent explorers essentially depends on the efficiency of **load balancing** mechanisms—which in turn rely on a suitable definition of work units. In PBB@Cluster, a hierarchical load balancing scheme (on the GPU and inter-node levels) with an interval-based encoding of work-units ensures that exploration-agents are kept busy. The encoding of work units as intervals has been developed and experimented in the context of an IVM-based multi-core PBB using work-stealing with intervals of factoradics (Mezmaz et al., 2014), and successfully used in work-stealing schemes for PBB@GPU (Gmys et al., 2017). The PBB@Grid approach of Mezmaz et al. (2007) uses a similar interval-encoding of work units with conventional linked-list-based data structures.
- The algorithm is also irregular on the level of individual exploration-agents. In particular, the node evaluation function is characterized by irregular memory access patterns and diverging control flow. This makes it difficult to take advantage **low-level parallelism** and impedes SIMD/SIMT execution efficiency. For the PFSP makespan and LB evaluation functions, vectorization approaches have been proposed in (Bożejko, 2009; Melab et al., 2018). Mapping strategies for reducing thread divergence in PBB@GPU were investigated in (Gmys et al., 2016). In this work, we revisit the vectorization of the fine-grained LB used by PBB@Cluster to speed up node evaluation and exploit warp-level parallelism.
- PBB prunes subproblems whose LB is greater than the best found solution so far. Therefore, it is important to **discover optimal solutions** quickly and thereby maximize the pruning rate. Any improvement of the incumbent solution may dramatically accelerate the exploration process and lead to superlinear speedups (de Bruin et al., 1995; Gmys et al., 2020). Therefore, as depth-first search (DFS) alone fails in general to find high-quality solutions, the hybridization of PBB@Cluster with approximate search methods is a key element for the solution of open instances. PBB@Cluster uses metaheuristic searches, running on CPU processing cores, to discover high-quality solutions in parallel to and in cooperation with the GPU-based exhaustive search.
- **Communication** patterns in PBB@Cluster are irregular as well: several unpredictable events (new best solutions, work exhaustion, checkpointing, termination detection) trigger threads and processes to exchange messages of different kinds and sizes. Moreover, early preliminary experiments show that, to be scalable, inter-node communications should be asynchronous on the worker-side, i.e. a primary design goal is to interrupt the GPU-based tree-traversal as little as possible. PBB@Cluster uses pthreads mutual exclusion primitives for shared-memory communication and MPI at the inter-node level. While the inter-node level of

PBB@Cluster is conceptually similar to the coordinator-worker approach in BB@Grid (Mezmaz et al., 2007), the latter is designed for mono-core processors and uses C++ socket programming. Switching to GPU-based workers and to MPI motivated us to revisit the design of the coordinator in depth, redefining work units, in particular.

• A reliable global **checkpointing** mechanism is an indispensable component of PBB@Cluster. On the one hand, as the time required for solving a particular instance is unpredictable, node reservations may expire before the exploration is completed. On the other hand, the mean time between failure (MTBF) on large supercomputers keeps decreasing as we're entering the exascale era (Cappello, 2009). Therefore, a minimum requirement is to be able to re-start the exploration process from the last global checkpoint without impeding correctness.

The remainder of this paper is organized as follows. First, in Section 2 we define the search space and goal associated with the PFSP, followed by a presentation of the sequential algorithm design, the IVM data structure and work units. Section 3 presents PBB@GPU, the GPU-based PBB algorithm at the core of worker processes in PBB@Cluster. In Section 4 we describe the design and implementation of PBB@Cluster's coordinator and worker processes. Experimental results are reported in Section 5 and finally, some conclusions are drawn in Section 6. Improved upper bounds and new optimal schedules for benchmark instances are provided in Appendix A.

#### 2. Branch-and-Bound for the PFSP

#### 2.1. Problem formulation

The flowshop scheduling problem (FSP) can be formulated as follows. Each of n jobs  $J = \{J_1, J_2, \ldots, J_n\}$  has to be processed on m machines  $M_1, M_2, \ldots, M_m$  in that order. The processing of job  $J_j$  on machine  $M_k$ , takes an uninterrupted time  $p_{jk}$ , given by a processing time matrix. Each machine can process at most one job at a time and jobs cannot be processed simultaneously on different machines.

A common simplification is to consider only permutation schedules, i.e. to enforce an identical processing order on all machines, which reduces the size of the search space from  $(n!)^m$  to n!. Considering minimization of the completion time of the last job on the last machine, called *makespan*, the resulting problem is the permutation flow-shop problem (PFSP) with makespan criterion, denoted  $F_m |prmu|C_{\text{max}}$ . Formally, denoting  $\pi = (\pi(1), \ldots, \pi(n)) \in S_n$  a permutation of length n, and  $C_{j,k}$  the completion time of job  $J_j$  on machine  $M_k$ , the goal is to find an optimal permutation  $\pi^*$  such that

$$C_{\max}(\pi^{\star}) = \min_{\pi \in S_n} C_{\max}(\pi)$$

where  $C_{\max}(\pi) = C_{\pi(n),m}$ .

For m = 2, the problem can be solved in  $O(n \log n)$  steps by sorting the jobs according to Johnson's rule Johnson (1954); for  $m \ge 3$  it is shown to be NP-hard Garey et al. (1976). The completion times  $C_{\pi(j),k}$  can be obtained recursively by

$$C_{\pi(j),k} = \max\left(C_{\pi(j),k-1}, C_{\pi(j-1),k}\right) + p_{\pi(j),k} \tag{1}$$

where  $p_{\pi(0),k} = p_{j,0} = 0$  by convention. Thus, for a given schedule  $\pi$ , the makespan  $C_{\max}(\pi) = C_{\pi(n),m}$  can be computed in O(mn) time.

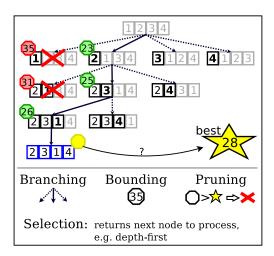


Figure 1: Illustration of a simple Branch-and-Bound algorithm for a permutation problem of size four.

#### 2.2. Branch-and-Bound for permutation problems

BB performs an implicit enumeration of the search space by dynamically constructing and exploring a tree. The root node represents the initial problem, internal nodes represent subproblems (partial solutions) and leaves are feasible solutions (permutations). The algorithm starts by initializing the best solution found so far (also called the incumbent) and the data-structure used for storing the tree such that it contains only the root node. Then, the search space is explored by using four operators: selection, branching, bounding, and pruning.

Figure 1 shows an illustration of the four BB-operators for a permutation problem of size four. At each iteration, the **selection** operator returns the next subproblem to explore, starting with the root node. The **branching** operator decomposes the subproblem into smaller disjoint subproblems. The **bounding** operator computes lower bounds (LB) on the optimal cost of these subproblems, in the sense that no arrangement of unscheduled jobs can yield a smaller makespan than this LB. Based on these LBs, the **pruning** operator discards subproblems from the search that cannot lead to an improvement of the incumbent solution. All non-pruned subproblems are inserted into the data structure for further exploration. In the following subsections we specify the branching and bounding operators used in the work, as well as the data structure used for storing subproblems.

#### 2.3. Branching rule

In the example of Figure 1, permutations are built from left to right, meaning that a node of depth d can be represented by a prefix partial schedule  $\sigma_1$  of d jobs. The *forward* branching operation consists in generating n - d child subproblems as follows:

Forward-Branch : 
$$\sigma_1 \mapsto \{\sigma_1 j, j \in J \setminus \sigma_1\}$$
.

A second branching type is *backward* branching, which prepends unscheduled jobs to a postfix partial schedule  $\sigma_2$ , i.e.

Backward-Branch : 
$$\sigma_2 \mapsto \{j\sigma_2, j \in J \setminus \sigma_2\}.$$

Our PBB algorithm uses a *dynamic* branching rule, which decides dynamically, for each decomposed node, which of the two branching types is applied.

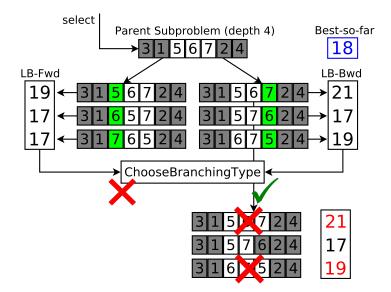


Figure 2: Illustration of a subproblem decomposition using dynamic branching

With dynamic branching, subproblems are represented in the form  $(\sigma_1, \sigma_2)$  and are decomposed as follows

Dyna-Branch : 
$$(\sigma_1, \sigma_2) \mapsto \begin{cases} \{(\sigma_1 j, \sigma_2), j \in J \setminus (\sigma_1, \sigma_2)\} & \text{if Fwd-Branch} \\ \{(\sigma_1, j\sigma_2), j \in J \setminus (\sigma_1, \sigma_2)\} & \text{if Bwd-Branch} \end{cases}$$

In order to make the branching decision, both possible children sets are generated and a heuristic chooses the one which is more likely to minimize the size of the search tree. In this work, the branching heuristic, called *MinMin*, chooses the set in which the minimal LB (among both sets) is realized less often. Equality ties are broken by choosing the set where the sum of LBs is higher, and *forward* if the sums are equal as well.

Figure 2 illustrates the complete node decomposition procedure, involving branching, bounding and pruning. In the example, the decomposed subproblem is  $(\sigma_1, \sigma_2) = ((3, 1), (2, 4))$ , where jobs  $\{5, 6, 7\}$  remain to be scheduled and the best makespan found so far is 18. Both children sets are evaluated, yielding LB<sub>Fwd</sub> =  $\{19, 17, 17\}$  for *forward* and LB<sub>Bwd</sub> =  $\{21, 17, 19\}$  for *backward*. The smallest LB (17) occurs less frequently in LB<sub>Bwd</sub>, so the *MinMin* heuristic chooses *backward* branching. The computed LBs are reused by the pruning operator, which, in the example, eliminates two subproblems (instead of one in the alternative branch).

#### 2.4. Lower Bound

The LB used in this work comes for the pioneering algorithms proposed independently by Lomnicki (1965) and Ignall and Schrage (1965). The so-called one-machine bound (LB1), was initially developed for BB algorithms using only forward branching, but it can be extended to the bidirectional subproblem representation, as proposed by Potts (1980).

The computation of LB1 for a subproblem  $(\sigma_1, \sigma_2)$  can be divided into four steps, illustrated in Figure 3. We denote  $|\sigma_1| = d_1$  and  $|\sigma_2| = d_2$  the number of jobs scheduled in the prefix and suffix partial schedules respectively.

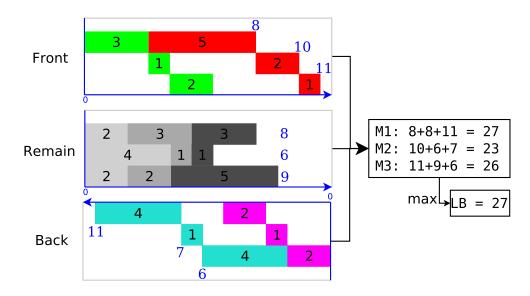


Figure 3: Lower bound computation for a subproblem ( $\sigma_1 = (\text{green}, \text{red}), \sigma_2 = (\text{cyan}, \text{magenta})$ ) with 3 unscheduled jobs (gray). No arrangement of the unscheduled jobs can give a better makespan than LB = max{8 + 8 + 11, 10 + 6 + 7, 11 + 9 + 6} = 27.

- 1. For the front, compute  $C_{\sigma_1(d_1),k}$ , the completion time of the last job in  $\sigma_1$  on each machine, i.e. the earliest possible starting time for unscheduled jobs, given  $\sigma_1$ .
- 2. For the unscheduled jobs, compute  $p(k) = \sum_{j \in J \setminus (\sigma_1, \sigma_2)} p_{j,k}$ , the total remaining processing time on each machine.
- 3. For the back, compute  $C_{\sigma_2(d_2),k}$ , the minimum time required between starting the first job in  $\sigma_2$  on machine  $M_k$  and the end of operations on the last machine. These values are obtained by scheduling  $\sigma_2$  in reverse order in front, using Equation (1) and the reversibility property of the PFSP (Potts, 1980).
- 4. Finally, LB1 is obtained by

$$LB1(\sigma_1, \sigma_2) = \max_{k=1,\dots,m} C_{\sigma_1(d_1),k} + p(k) + \bar{C}_{\sigma_2(d_2),k}.$$

Clearly, LB1 has the same time complexity as a makespan evaluation, i.e. O(mn). However, reusing the quantities computed for  $(\sigma_1, \sigma_2)$ , it is possible to deduce LB1 for a child subproblem in O(m) steps. Therefore, the computation of LB1 for all  $2 \times (n - d_1 - d_2)$  children of  $(\sigma_1, \sigma_2)$  also requires O(mn) steps. Moreover, this incremental evaluation of the children requires only O(1)additional memory per child.

LB1 is dominated by the two-machine bound LB2, proposed by Lageweg et al. (1978), which relies on the exact resolution, for different machine-pairs, of two-machine problems using Johnson's rule. In addition to the front/back computations, the different variants of LB2 require between m and m(m-1)/2 evaluations of (pre-sorted) two-machine Johnson schedules for each child node. Therefore, LB2 requires between  $O(mn^2)$  and  $O(m^2n^2)$  time for the evaluation of all child nodes in a decomposition step. In (Gmys et al., 2020) we found that, in combination with dynamic branching and especially for large problem instances, LB1 provides a better tradeoff between sharpness and computational effort. To give an approximate measure of comparison, using dynamic branching

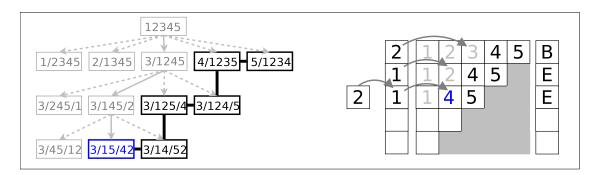


Figure 4: Tree and IVM-based representation of the search state, solving a permutation problem of size 5.

and LB1, Taillard's Ta56 instance can be solved in 33 hours on a dual-socket Intel Xeon node (~ 600 CPU-hours)—with LB2 and the same branching scheme, the required CPU-time is 22 years (300× more) (Mezmaz et al., 2007).

#### 2.5. Search strategy and data structure

The next node to be decomposed is chosen according to a predefined selection strategy. In this work, we consider only depth-first search (DFS), because memory requirements of best-first and breadth-first search grow exponentially with the problem size <sup>1</sup>. The data structure used for storing generated subproblems is closely related to the choice of the search strategy. In this work, we use the Integer-Vector-Matrix (IVM) data structure proposed in (Mezmaz et al., 2014). It is dedicated to permutation problems and provides a memory-efficient alternative to stacks, which are conventionally used for DFS. The working of the IVM data structure is best introduced with an example.

Figure 4 illustrates a pool of subproblems that could be obtained when solving a permutation problem of size n = 5 with a DFS-PBB algorithm using bi-directional branching. On the left-hand side, Figure 4 shows a tree-based representation of this pool. The parent-child relationship between subproblems is represented by dashed gray arrows. The jobs before the first "/" symbol form the initial sequence  $\sigma_1$ , the ones behind the second "/" symbol form the final sequence  $\sigma_2$  and jobs between the two "/" symbols represent the set of unscheduled jobs in arbitrary order.

On the right-hand side, IVM indicates the next subproblem to be solved. The integer I of IVM gives the level of this subproblem, using 0-based counting (at level 0 one job is scheduled). In this example, the level of the next subproblem is 2. The vector V contains, for each level up to I, the position of the selected subproblem among its sibling nodes in the tree. In the example, jobs 3, 2 and 4 have been scheduled at levels 0, 1 and 2 respectively. The matrix M contains the jobs to be scheduled at each level: all the n jobs (for a problem with n jobs) for the first row, the n - 1 remaining jobs for the second row, and so on. The data structure is completed with a binary array of length n that indicates the branching type for each level. In the example, job 3 is scheduled at the beginning, jobs 2 and 4 are scheduled at the end. Thus, the IVM structure indicates that 3/15/42 is the next subproblem to be decomposed.

<sup>&</sup>lt;sup>1</sup>For example, solving Ta058 (n = 50), the critical tree (composed of nodes with LBs smaller than the optimal cost) contains  $339 \times 10^{12}$  nodes, so there exists at least one level with more than  $6.7 \times 10^{12}$  open subproblems. Assuming that each subproblem is stored as a sequence of n = 50 32-bit integers, breadth-first exploration would require  $6.7 \times 10^{12} \times 50 \times 4$  B = 1.4 PB of memory.

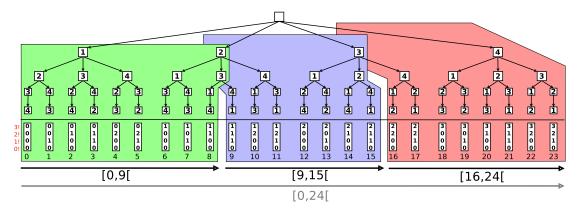


Figure 5: Illustration of the search space encoded as the integer-interval [0, 4!], for a permutation problem of size n = 4. In this example, the search space is partitioned into three work units : [0, 9], [9, 15], [16, 24] (equivalently, in factoradic notation : [0000, 1100], [1110, 2110], [2200, 3210]).

The IVM-based BB operators work as follows:

- To **branch** a selected subproblem, the remaining unscheduled jobs are copied to the next row of M and the current level I is incremented. The branching vector is set according to the branching decisions.
- To **prune** a subproblem, the corresponding cell in M should be ignored by the selection operator. To flag a cell as "pruned" its value is multiplied by -1. With this convention the branching actually consists in copying absolute values to the next row, i.e. the flags of remaining jobs are removed as they are copied to the next row.
- To select the next subproblem, the values of I and V are modified such that they point to the deepest leftmost non-negative cell in M: the vector V is incremented at position I until a non-pruned cell is found or the end of the row is reached. If the end of the row is reached (i. e. V[I] = n I), then the algorithm "backtracks" to the previous level by decrementing I and again incrementing V.

#### 2.6. Work units

Throughout the depth-first exploration, the vector V behaves like a counter. In the example of Figure 4, V successively takes the values 00000, 00010, 00100, ..., 43200, 43210, skipping some values due to pruning. These 120 values correspond to the lexicographic numbering of the 5! solutions in the *factorial* number system (Knuth, 1997). In this mixed-radix number system, the weight of the position k = 0, 1, ..., is equal to k! and the digits allowed for the  $k^{th}$  position are 0, 1, ..., k.

For a problem of size n, each valid value of V corresponds uniquely to an integer in the interval [0, n!]. Converting the position-vector V to its decimal form allows to interpret the search as an exploration, from left to right, of the integer interval [0, n!]. Moreover, an initialization procedure allows to start the search at any position  $a \in [0, n!]$ , and by comparing the position-vector  $V_a$  to an end-vector  $V_b$ , the search can be restricted to arbitrary intervals  $[a, b] \subseteq [0, n!]$ .

In PBB, work units are intervals, that can be either represented in factoradic form  $[V_a, V_b] \subseteq [(0, 0, ..., 0), (n - 1, n - 2, ..., 2, 1, 0)]$  or, equivalently, in decimal form  $[a, b] \subseteq [0, n!]$ . Figure 5 illustrates, for a problem of size n = 4, the partition of the search space [0, 4!] into three work units.

A parallel PBB algorithm is obtained as follows. The search space [0, n!] is partitioned into K distinct subintervals  $[a_i, b_i] \subset [0, n!]$ , i = 1, ..., K to be explored by K workers. As the distribution of work in [0, n!] is highly irregular, a work stealing approach is used (Mezmaz et al., 2014). When a worker i finishes the exploration of its interval  $[a_i, b_i]$  (i.e. when  $a_i = b_i$ ), it chooses a victim worker j and "steals" the right half  $[\frac{a_j+b_j}{2}, b_j]$ . The work stealing victim j continues to explore the interval  $[a_j, \frac{a_j+b_j}{2}]$ .

#### 2.7. Parallel models for Branch-and-Bound

The most frequently used models for the parallelization of PBB are: (1) parallel tree exploration, (2) parallel evaluation of bounds and (3) parallelization of the bounding function Gendron and Crainic (1994).

Model (1) consists in exploring disjoint parts of the search space in parallel using multiple independent BB processes. For large trees this model yields a practically unlimited degree of parallelism (DOP). It requires efficient dynamic load balancing mechanisms to deal with the irregularity of the search tree, sharing of the best-found solution and a mechanism for termination detection. Model (1) can be implemented either synchronously or asynchronously. In model (2), the children nodes generated at a given iteration are evaluated in parallel. The DOP is variable throughout the search as it depends on the depth of the decomposed subproblem. Model (3) strongly depends on the bounding function and may be nested within models (1) and (2). For the PFSP, model (3) refers to a low-level vectorization of the LB function.

In this work, model (1) is used hierarchically: on the first level the search space is distributed among asynchronous worker processes hosted on different compute nodes; on the second level, each worker process consists of several GPU-based, synchronous PBB sub-workers. On both levels, the tree is dynamically balanced among workers, best-found solutions are shared and termination conditions are handled. On the GPU-level, each independent PBB explorer is mapped onto a CUDA warp (currently 32 threads) and exploits warp-level parallelism through a combination of models (2) and (3).

#### 3. GPU-based Branch-and-Bound algorithm(PBB@GPU)

The originality of our PBB@GPU algorithm is that all four BB operators, including work stealing, are performed on the GPU. This differs from the other approaches that can be found in the literature, notably the offloading of (costly) node evaluations to GPUs (Vu and Derbel, 2016; Chakroun et al., 2013), and the generation of an initial *Active Set* on the host, used as roots for concurrent GPU-based searches (Rocki and Suda, 2010; Carneiro et al., 2011).

#### 3.1. Outline of PBB@GPU

The IVM data structure allows to bypass a major roadbloack for GPU-based tree search algorithms : the lack or poor performance of dynamic data structures (linked-lists, stacks, priority queues, etc.) in the CUDA environment. IVM has a small and constant memory footprint therefore, thousands of IVMs can be allocated in device memory, providing an efficient way to

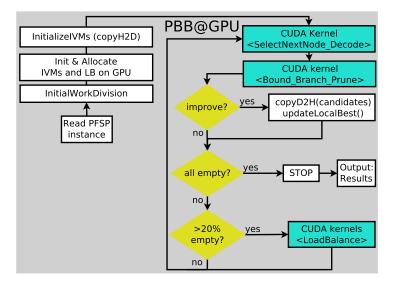


Figure 6: Outline of GPU-based PBB algorithm (PBB@GPU.

perform parallel DFS on the GPUs. Moreover, the encoding of work units as factoradic intervals allows to implement low-overhead data-parallel work-stealing mechanisms on the GPU.

Figure 6 shows a flowchart outlining the PBB@GPU algorithm. After reading problem-specific input data, K IVM structures are allocated in GPU memory and constant data (matrix of processing times,  $n,m,\ldots$ ) is copied to the device. Then, a collection of (at most K) intervals is initialized on the host—for instance with a single interval [0, n!] or an initial partitioning of the search space  $\{[\frac{j \times n!}{K}, \frac{(j+1) \times n!}{K}], j = 0, 1, \ldots, K-1\}$ . If created in decimal form, the intervals are converted to factoradics in order be used as initial position- and end-vectors on the device. After this operation, PBB@GPU enters the main exploration-loop, which consists of a series of CUDA kernels and a few auxiliary operations. In Figure 6, some details, such as kernel configurations, have been spared out. A more detailed description of the kernels is provided in the following subsections.

The first kernel concurrently modifies the IVM structures such that they point to the next subproblem to be decomposed as described in Section 2.5. Then, the IVM structure is decoded, producing one subproblem of the form  $[\pi, d_1, d_2]$  per IVM, where  $\pi$  is a schedule with fixed jobs at positions  $1, \ldots, d_1$  and  $d_2, \ldots, n$ . The second kernel performs the decomposition step, as shown in Figure 2, for all selected parent nodes. IVM structures are modified in parallel to apply pruning decisions. If, during the execution of these two kernels an improving solution is found, then a device flag newBest is set. Moreover, a global device counter  $0 \leq nbActive \leq K$  keeps track of the number of IVMs with non-empty intervals. Both are copied to the host at each iteration. If the newBest flag is set, then the candidate solutions are copied to the host and the best solution is updated. If the current activity level is equal to zero, then PBB@GPU returns the optimal solution and exploration statistics, before shutting down. If the current activity level is below  $0.8 \times K$ , i.e. if more than 20% of IVMs are inactive, then a work stealing phase is triggered. The goal of this trigger-mechanism is to keep the load balancing overhead low.

#### 3.2. Selection kernel

As explained in Section 2.5, the selection of the next subproblem consists in scanning through the IVM structure until the next non-eliminated node is found. This requires a variable amount of operations per IVM. Moreover, IVMs can be in different states (empty, active or initializing) that are treated differently in the selection kernel. Decoding the IVM data structure also requires a variable amount of operations, depending on the depth of the current subproblem.

Mapping each IVM to exactly one GPU thread causes control flow divergence for threads within the same warp and therefore, serialized execution of divergent branches. Experiments have shown that it is preferable to map IVMs to full warps Gmys et al. (2016)—even if that means that all threads except the warp-leader (lane 0) are mostly inactive. The selection kernel is thus launched with  $K \times$  warpSize threads, grouped in blocks of 4 warps. Besides reducing thread divergence, spacing the mapping increases the amount of shared memory available per IVM, allowing to bring parts of the data structure closer to the ALUs. The 32 (warpSize) available threads per IVM are used for loading data to shared memory. Moreover, despite the sequential nature of the selection operator, some sub-operations (e.g. generating a new line in the IVM matrix) benefit from parallel processing.

#### 3.3. Bounding kernel

In Gmys et al. (2016) we have presented a GPU-based PBB approach for the PFSP using the heavier bound LB2 (cf. Section 2), which consumes about 99% of the computation time in sequential implementations. In that situation, it is natural to focus performance optimization in the bounding kernel. To deal with the variable number of child nodes per IVM, the LB2-based algorithm introduces an auxiliary *mapping* kernel, which uses a parallel prefix sum computation to build a compact mapping of threads onto children subproblems. Experiments show that the increased efficiency of the bounding kernel offsets the overhead incurred by the mapping kernel by far.

This design is not suitable for the more fine-grained LB1 evaluation function. Contrary to LB2, children nodes do not need to be fully evaluated, as the LB1 values for children nodes are obtained incrementally from the partial costs of the parent. Moreover, the computational cost of LB1 is too low to justify regularizing the workload with complex overhead operations. As for the selection kernel, using a compact one-thread-per-IVM mapping results in thread divergence issues and requires a very large K (number of IVMs) in order to reach good device occupancy levels.

Therefore, the bounding kernel also uses a one-warp-per-IVM mapping and we extract as much low-level parallelism as possible from the LB1 evaluation function. Like the selection kernel, the bounding kernel relies heavily on warp-synchronous programming<sup>2</sup>. The implementation uses warplevel primitives and *explicit* synchronization (\_\_\_syncwarp()) provided by the CUDA Cooperative Groups API (available since CUDA 9).

For each parent subproblem  $(\sigma_1, \sigma_2)$  of depth  $d_1 + d_2 = d$  there are n - d unscheduled jobs and thus  $2 \times (n - d)$  subproblems to evaluate. As explained in Section 2, the evaluation of children nodes involves: (1) the computation of partial costs for the parent subproblem and (2) the incremental evaluation of LB1 for each child subproblem. Despite the data dependencies in Equation 1,

<sup>&</sup>lt;sup>2</sup>Before the introduction of the \_\_\_syncwarp() primitive in CUDA 9, the warp-synchronous programming style relied on the assumption that threads within a warp are *implicitly* synchronized (i.e. re-converge after possible thread divergence). Recent versions of the CUDA documentation state that codes which rely on this implicit behavior are unsafe and must use explicit synchronization via the \_\_syncwarp() primitive introduced in CUDA 9

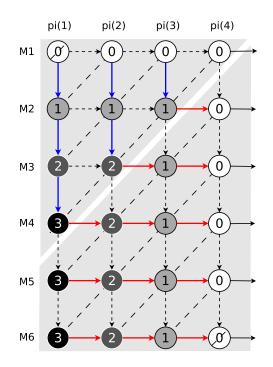


Figure 7: Illustration of a parallel makespan evaluation for a four-job (partial) schedule and m = 6 machines.

step (1) can be parallelized as proposed by Bożejko (2009) for MMX vector instructions. Step (2) is embarrassingly parallel.

Figure 7 illustrates the warp-parallel evaluation of a prefix schedule of length  $d_1 = 4$  on m = 6 machines. Each circle represents one max-add operation (as in Equation 1), and the shades of (and labels inside) the circles indicate the lane (thread index within the warp) performing the operation. Operations connected by dashed diagonal lines are done in parallel. The horizontal and vertical arrows represent data dependencies of two types: a thin dashed arrow indicates that the lane already holds the required value from the previous iteration, a solid arrow indicates that the required value is transferred from a neighboring lane using a warp-level shfl\_up (blue) or shfl\_down (red) operation. These built-in warp-synchronous functions allow to bypass shared memory and perform the (partial) makespan evaluation using only per-thread registers. Finally, the solid arrows on the right represent the storage of per-machine completion times in a (shared or global memory) array of length m.

In the example shown in Figure 7, the  $6 \times 4 = 24$  operations are performed in 4 + 6 - 1 = 9 iterations, so the theoretical speedup in this case is  $\frac{24}{9} = 2.7 \times$ . For a detailed theoretical speedup analysis we refer the reader to Bożejko (2009). The complete node decomposition, as illustrated in Figure 2, is performed as follows (we assume that warpSize is equal to  $32^3$ ).

1. Evaluate  $C_{\sigma_1(d_1),:}$  in  $\tau(m+d_1-1)$  steps using min $(m, d_1, 32)$  threads, where  $\tau = \left\lceil \frac{\min(m, d_1)}{32} \right\rceil$ . 2. Evaluate  $\bar{C}_{\sigma_2(d_2),:}$  in  $\tau(m+d_2-1)$  steps using min $(m, d_2, 32)$  threads, where  $\tau = \left\lceil \frac{\min(m, d_2)}{32} \right\rceil$ .

<sup>&</sup>lt;sup>3</sup>as it has always been the case until now, but it might change in the future

- 3. \_\_syncwarp()
- 4. Compute n d Forward-LBs in  $\tau m$  steps using min(n d, 32) threads, where  $\tau = \left\lceil \frac{n d}{32} \right\rceil$ .
- 5. Compute n d Backward-LBs in  $\tau m$  steps using min(n d, 32) threads, where  $\tau = \left\lceil \frac{n-d}{32} \right\rceil$ .
- 6. \_\_syncwarp()
- 7. Use warp-parallel min-reduce and CUDA warp-level primitives to compute the branching direction
- 8. Apply pruning decisions for n d subproblems in parallel.

The computation of remaining processing time per machine is performed by subtracting from the per-machine total and integrated into steps 1 and 2. The parent subproblem  $[\pi, d_1, d_2]$  and *m*-element arrays representing the front, back and remaining times (see Figure 3) are placed in shared memory. The processing time matrix is placed in constant memory at initialization. The branching decision and pruning operations are carried out at full warp size modulo the depth of the subproblem.

#### 3.4. Work Stealing kernels

As mentioned, a work stealing (WS) operation consists in taking the right half from a nonempty interval and assigning it to an idle worker. To perform this operation on the GPU, device functions for elementary operations  $(+, -, \div$  by scalar) on factoradic numbers are implemented. The more challenging part is to build a mapping of empty IVMs onto exploring IVMs, such that (1) no WS victim is selected twice, (2) larger intervals are preferred and (3) the mapping is build in parallel on the device.

The K IVM are seen as vertices of a hypercube, in which all empty IVMs successively poll their neighbors to acquire new work units. For illustrative purposes, let's suppose that  $K = 2^{14} = 16384$ . The indices of the K IVMs can be written as  $(\alpha_7 \dots \alpha_1)$  in base 4. Connecting all IVMs whose base-4 indices differ in exactly one digit, a 4-ary 7-cube is obtained, where each IVM has  $7 \times (4-1) = 21$ neighbors. The victim selection is carried out in 21 iterations during which each empty IVM tries to select  $(\alpha_7 \dots (\alpha_i - j) \pmod{4} \dots \alpha_1)$ ,  $i = 1, \dots, 7, j = 1, 2, 3$  as a work stealing victim. A nonempty IVM can be selected if and only if (1) it is not yet selected and (2) its interval is larger than (a) the average interval-length and (b) a minimum length, fixed arbitrarily to 8!. Prior to the victim selection phase, a helper kernel computes the average interval-length. A more detailed description of the GPU-based WS mechanism can be found in Gmys et al. (2017).

#### 4. Distributed GPU-based algorithm (PBB@cluster)

#### 4.1. PBB@Cluster : Coordinator process

For the inter-node level of PBB@Cluster, we revisit the PBB@Grid framework of Mezmaz et al. (2007) to enable the use of GPU-based (or multi-core) worker processes, instead of single-threaded workers. Our algorithm is implemented with MPI and uses a static number of worker processes  $(n_p)$ —contrary to PBB@Grid, which uses socket programming for inter-node communication and shell-scripts to discover available resources and launch worker processes via **ssh**.

PBB@Cluster is based on an asynchronous coordinator-worker model with worker-initiated communications. At each point in time, the coordinator keeps a list of *unassigned* work units and an *active* list, containing copies of the work units explored by different workers. As each worker is composed of multiple sub-workers, a cluster-level **work unit** is defined as a collection of intervals

Algorithm 1 PBB@Cluster : Coordinator	
1: procedure PBB-Coordinator	
2: /* not shown: allocations; initialize, build and broad	cast initial solution;*/
3: $\mathcal{W}_{unassigned} \leftarrow GetInitialWorks()$	$\triangleright$ e.g. $[0, n![, readFromFile(),$
4: $n_{\text{terminated}} \leftarrow 0$	
5: while $n_{\text{terminated}} < n_{\text{proc}} \mathbf{do}$	
6: $\operatorname{src}, \operatorname{tag} \leftarrow \operatorname{MPLPROBE}(\operatorname{ANY})$	▷ wait for any message from any source
7: switch tag do	$\triangleright$ discriminate message types
8: case WORK: /* worker checkpoint */	
9: $W_i \leftarrow \text{ReceiveWork(src)}$	$\triangleright$ wrapper for MPI_Recv and Unpack
10: $W_{tmp} \leftarrow WorkerCheckpoint(W_i)$	$\triangleright$ pseudo-code provided below
11: <b>if</b> $\mathcal{W} = \emptyset \land \mathcal{W}_{unassigned} = \emptyset$ <b>then</b>	
12: SENDEND(src)	$\triangleright$ no more work : send termination signal
13: else if $W_{tmp} \neq W_i$ then	
14: SENDWORK $(W_{tmp}, \operatorname{src})$	$\triangleright$ send new or modified $W_i$ to worker
15: else	
16: SENDBEST(src)	$\triangleright$ acknowledge reception / send global best
17: end if	
18: case BEST: /* candidate for improved global best	solution */
19: $S \leftarrow \text{ReceiveSolution}(\text{src})$	
20: TRYIMPROVEGLOBALBEST(S)	
21: SENDBEST(src)	
22: <b>case</b> END: /* worker has left computation */	
23: $S \leftarrow ReceiveSolution(src)$	
24: TryImproveGlobalBest(S)	
25: $n_{\text{terminated}} + +$	
26: end switch	
27: <b>if</b> DoglobalCheckpoint() <b>then</b>	$\triangleright$ global checkpoint interval elapsed?
28: SAVETODISK( $\mathcal{W}, \mathcal{W}_{unassigned}$ )	
29: end if	
30: end while	
31: end procedure	
32: procedure WORKERCHECKPOINT $(W_i)$	
33: $W_i^c \leftarrow \text{FINDCOPY}(W_i, \mathcal{W})$	
34: $W_{tmp} \leftarrow \text{INTERSECT}(W_i, W_i^c)$	
35: if $W_{tmp} = \emptyset$ then	
36: $W_{tmp} \leftarrow \text{STEAL}(i, \mathcal{W})$	
$\begin{array}{ccc} 37: & \mathbf{end} & \mathbf{if} \\ 28: & W \\ \end{array}$	
$\begin{array}{llllllllllllllllllllllllllllllllllll$	
39: return $W_{tmp}$	
40: end procedure	

contained in [0, n!]. More precisely, we define a work unit  $W_i$  as a finite union of  $K_i$  non-overlapping intervals

$$W_i = \bigcup_{j=0}^{K_i} [A_j, B_j[ \quad \text{, where } \forall j : [A_j, B_j[\subseteq [0, n![ \text{ and } [A_j, B_j[\cap [A_k, B_k[=\emptyset, j \neq k \quad (2)$$

In this definition, index *i* is the identifier of the work unit, and  $K_i < K_i^{\max}$  the number of intervals, limited by a maximum capacity  $K_i^{\max}$ . The coordinator maintains (1) a list of unassigned work units  $\mathcal{W}_{\text{unassigned}}$  and (2) a list of active work units  $\mathcal{W} = \{W_1^c, W_2^c, \ldots\}$ , where  $W_i^c$  is the coordinator's copy of the work unit  $W_i$ , currently assigned to a worker.

A pseudo-code of the PBB@Cluster coordinator is shown in Algorithm 1. After broadcasting an initial solution (computed or read from a file), the coordinator fills  $\mathcal{W}_{\text{unassigned}}$  with the initial work, e.g. the complete interval [0, n!], an initial decomposition, or a list of intervals read from a file (Line 3). Then, the coordinator starts listening for incoming messages (Line 6). Under certain conditions, that will be detailed later, workers send checkpoint messages to the coordinator, containing

- the number of nodes decomposed since the last checkpoint,
- $K_i^{\max}$  the maximal number of intervals the worker can handle and
- a work unit  $W_i$  containing  $K_i$  intervals and tagged with a unique identifier *i*.

After receiving a checkpoint message, the coordinator intersects the work unit  $W_i$  with the copy  $W_i^c$  (resulting in an empty list if  $W_i^c$  doesn't exist in W). If the result of the intersection is empty, a new work unit of at most  $K_i^{\text{max}}$  intervals is generated, if possible, by taking intervals from  $W_{\text{unassigned}}$  or by splitting a work unit from W, otherwise. The work unit  $W_{\text{tmp}}$  resulting from the intersection and/or splitting operations is placed in W, replacing  $W_i^c$  if the latter exists. These operations are shown as the workerCheckpoint operation in Algorithm 1 (Lines 10 and 32). If  $W_{\text{tmp}}$  differs from the received work unit  $W_i$ , then  $W_{\text{tmp}}$  is sent back to the worker to replace  $W_i$ . If  $W_{\text{tmp}}$  is identical to the received  $W_i$ , then there is no need to send any work back and the coordinator replies only by sending the best-found global upper bound (Line 16). The remaining tasks of the coordinator, shown in Lines 18 to 29, deal with termination detection, management of the global best solution and global checkpointing.

The sending/receiving of work units and the intersection procedure are the most timeconsuming operations of the coordinator. We should note that it is not the MPI\_Recv and MPI\_Send calls in the work communication that are most time-consuming, but the message unpacking. A worker checkpoint message is of type MPI\_PACKED and consists of a metadata header and a list of  $K_i$  intervals. As these intervals are represented by two integers of the order  $\sim n!$ , the GNU Multiple Precision Arithmetic Library (GMP) is used. While the coordinator could as well work with factoradic numbers (i.e. integer arrays of length n), it is more convenient and faster to perform arithmetic operations (subtraction, division, addition, comparison) in decimal form. However, due to the lack of native MPI support for GMP integers, packing intervals to the communication buffer requires converting them to raw binary format and back to mpz\_t at the receiving end. We observed that these conversions cause significant overhead. Messages of type BEST are smaller and occur less frequently. Messages of type END occur only at shutdown and their only purpose is to guarantee that the coordinator doesn't exit the main loop before the termination of all workers. All received messages, except for the last one, are answered.

Work unit intersection. The intersection of two intervals  $[a_1, b_1]$  and  $[a_2, b_2]$  is done by considering the maximum between both start points and the minimum between both end points, as shown in Equation 3.

$$[a_1, b_1[\cap[a_2, b_2] = [\max(a_1, a_2), \min(b_1, b_2)]$$
(3)

The intersection of two work units  $W_1$  and  $W_2$  requires pairwise intersection of the intervals contained in both sets, as shown in Equation 4.

$$\left(\bigcup_{i=1}^{K_1} [a_i^1, b_i^1[\right) \cap \left(\bigcup_{j=1}^{K_2} [a_j^2, b_j^2[\right) = \bigcup_{i=1}^{K_1} \bigcup_{j=1}^{K_2} [\max(a_i^1, a_j^2), \min(b_i^1, b_j^2)] \right)$$
(4)

For arbitrary sets of intervals,  $K_1 \times K_2$  elementary intersections are required to compute the intersection of two interval-lists. However, using the fact that each interval in  $W_1$  intersects with at most one interval in  $W_2$ , and sorting intervals in increasing order, the operation in Equation 4 can

be carried out in  $O(K_1+K_2)$  time. The computational cost of work unit intersections can be further reduced by taking advantage of the following observation. If a copy  $W_i^c$  hasn't been stolen from since the last worker-checkpoint, then the intersection operation becomes trivially  $W_i^c \cap W_i = W_i$ . Thus, the coordinator maintains a flag for each work unit in  $\mathcal{W}$  to indicate whether it has been modified since the last worker checkpoint.

Work unit division. When no more unassigned works are available, the coordinator generates a new work unit by splitting the largest work unit from  $\mathcal{W}$ . For that purpose, the coordinator keeps track of the sizes of work units, defined as

$$||W_i|| = \sum_{j=1}^{K_i} (b_j^i - a_j^i).$$

Let  $W_v^c$  be the work unit selected for splitting and  $K_i^{\max}$  the maximum number of intervals the requesting worker *i* can handle. The new work unit is generated by taking the right halves of the first  $K_{new} = \min(K_i^{\max}, K_v)$  intervals from  $W_v^c$ . The latter is

$$W_{new} = \bigcup_{j=1}^{K_{new}} \left[\frac{a_v^j + b_v^j}{2}, b_v^j\right]$$

and the victim's copy of the work unit becomes

$$W_v^c = \left(\bigcup_{j=1}^{K_{new}} [a_v^j, \frac{a_v^j + b_v^j}{2}]\right) \cup \left(\bigcup_{j=K_{new}+1}^{K_v} [a_v^j, b_v^j]\right)$$

As mentioned above, after this operation, the victim's work unit is flagged as "modified" to make sure that the impacted worker performs a full intersection at the next checkpoint and updates its work unit.

Global checkpointing. Periodically, the coordinator saves the complete lists of unassigned and active work units,  $\mathcal{W}_{\text{unassigned}}$  and  $\mathcal{W}$ , to a file. The total size of this file can be estimated as follows: For a problem instance with n = 100 jobs, the size of a work unit of  $K_i = 16384$  intervals is approximately

$$16384 \times 2 \times \frac{\log_2(100!)}{8}B = 2.1 \text{ MB}$$

so with  $n_p = 256$  workers the size of the checkpoint file grows to ~ 500 MB. In addition, the global checkpoint must contain the best found solution. When restarting PBB@Cluster from a global checkpoint, the coordinator reads the file and places the work units in  $\mathcal{W}_{\text{unassigned}}$ .

#### 4.2. PBB@Cluster : Worker process

Figure 8 shows a flowchart of a worker process, composed of a PBB@GPU thread (controlling the GPU), a dedicated communication thread and multiple metaheuristic threads. The worker process is implemented using POSIX threads (pthreads) and the different worker components communicate through shared memory using mutexes and condition variables. For the sake of readability, details regarding synchronization and mutual exclusion primitives are spared out in Figure 8. Like PBB@GPU, the worker process starts by allocating and initializing data structures on the CPU and GPU. The initial best-found solution is received from the coordinator.

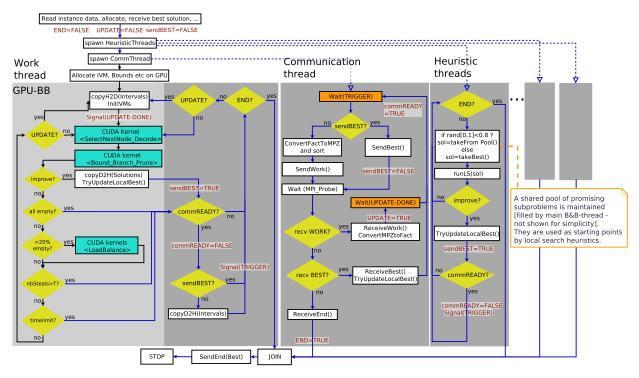


Figure 8: PBB GPU-Worker Process

*PBB*@*GPU thread.* The left part of Figure 8 corresponds to the PBB@GPU algorithm presented in Section 3, including a few modifications. Instead of stopping when all work units are empty, a checkpoint communication is initiated to acquire new work. The following states also trigger communications with the coordinator:

- If the local best solution has been improved, then it should be send to the coordinator as it might improve the global best.
- If a fixed amount of GPU-based load balancing operations were successful, the coordinator's copy of the work unit should be updated to avoid redundant exploration. This threshold is set to 1/5 of the sub-workers.
- If a fixed amount of time has elapsed since the last worker-checkpoint. The purpose of this time-limit is to ensure that the global state of the search, kept by the coordinator, is updated regularly. By default, we set this value to 30 seconds.

As shown in Figure 8, a dedicated thread (described below) is in charge of communicating with the coordinator. The worker and communication threads basically interact in a producer-consumer pattern with single-item buffers. If the communicator thread is not ready (buffers are full), then the worker checks for global termination and pending updates before resuming to exploration work. Indeed, if no more local work is available, the worker thread quickly returns to the point where it checks the readiness of the communicator thread, effectively busy-waiting for the buffer to become free. Otherwise, appropriate flags are set for the communicator thread, intervals are copied from the GPU to a send-buffer, and the worker returns to the PBB@GPU main-loop. The objective of this approach is that checkpoint operations or sending a new solution do not prevent the worker from making progress in the interval exploration.

*Communication thread.* There are several reasons that motivate the use of a dedicated communication thread.

- As mentioned in the previous section, the communicator handles intervals in decimal form, i.e. GMP integers, and interval-lists should be sorted to simplify the intersection operation. Using a separate communication thread, this burden of pre- and post-processing work unit communications is taken off the critical path.
- Using a dedicated communication thread is one way to actually progress the message passing asynchronously. Similar approaches have been proposed in the literature (Vaidyanathan et al., 2015; Hoefler and Lumsdaine, 2008).
- Although quite few best solutions are discovered throughout the search, new best solutions can be found by the PBB@GPU thread or by heuristic search threads. Offloading all communication to a single dedicated thread allows to use the MPI\_THREAD\_SERIALIZED thread-level instead of MPI\_THREAD\_MULTIPLE.
- Each message to the coordinator should be matched by an answer. In particular, if no more work is available, sending multiple subsequent work requests would cause multiple answers by the coordinator, overwriting each other. In our opinion, from a programming point of view, assuring this constraint with conventional non-blocking routines (e.g. MPI\_Isend and MPI\_IProbe) is at least as difficult as correctly synchronizing pthreads.

On the downside, one less CPU thread is available for computations—however, on most current systems this should be negligible. The flowchart of the communication thread is shown in the middle of Figure 8. In its default state, the communication thread waits on a condition variable to be triggered. If triggered, it then either sends the local best solution or the interval-list (after converting it from factoradic to decimal and sorting it). Then, the communicator thread waits for an answer from the coordinator.

If a WORK message is received, then the interval-list is converted to the factoradic form and the availability of an update is signaled to the work-thread. As shown in the left part of Figure 8, the work-thread checks at each iteration whether an update is available. To ensure that the buffer can be safely reused, the communication thread blocks until the work-thread has copied the intervals to the device. Upon reception of a BEST message, which is the default answer from the coordinator, the thread attempts to update the local best solution. From coordinator to worker, BEST messages contain only the best makespan—not the corresponding schedule which is not needed by workers. The third possible message type is a termination message: it causes the communication thread to set the shared termination flag and join with the other worker-threads. Before shutting down, each worker sends a last message to the worker, containing the local best solution.

*Heuristic threads.* The PBB@Cluster design presented up to this point leaves the computing power of additional CPU cores unused. For instance, each GPU-accelerated compute node on *Jean Zay* is composed of two 20-core CPUs and 4 GPUs, meaning that 32 additional CPU cores per node can be exploited. Preliminary experiments show that CPU-based BB-threads running on those cores

only reach a fraction of the processing speed provided by the GPUs. PBB@cluster therefore uses remaining CPU cores to run heuristic search algorithms.

The exact BB search and heuristic searches cooperate in the following way. Periodically, the current subproblems of all IVMs are promoted to solutions (by fixing the unscheduled jobs according to their order in the incumbent solution), their makespans are evaluated and the best resulting schedules are added to a buffer (containing up to twice as many solutions as the number of heuristic threads). The main purpose of this list of solutions is to provide diversified starting points for local searches that are allowed a fixed amount of time.

In principle, any kind of heuristic search can be used. However, two aspects are particularly important. Firstly, the heuristic searches should either be stochastic or depend rather strongly on the starting solution. Otherwise, heuristic searches will end up finding identical solutions. Secondly, for solving very hard instances, it is important that the searches are able to find very high-quality solutions if a long enough running time is allowed—rather than the ability to find good solutions very quickly. Investigating the performance of different heuristic methods in the context of the hybridized PBB@Cluster algorithm goes beyond the scope of this paper.

In our attempts to solve hard problem instances, we mainly use an iterated local search (ILS) algorithm (Ruiz and Stützle, 2007) using the k-insert recursive neighborhood proposed in (Deroussi et al., 2010). We have also used a truncated best-upper-bound-first BB search (with stack-size-and time-limits), that prunes on LB1 *and* generates upper bounds from partial solutions by fixing unscheduled jobs in the order of appearance in the IVM-matrix. The behavior of this approach is biased by arranging jobs the first-row of the matrix according to the starting solution. Moreover, for each visited subproblem of a predefined depth, the beam-search algorithm recently proposed by (Libralesso et al., 2020) is applied on partial solutions, leaving prefix and postfix partial schedules unchanged.

Both approaches have shown good results, but no clear pattern has emerged regarding the better heuristic search to use. Moreover, different methods for extracting solutions from the BB search should be investigated and the running time allowed for a heuristic search is fixed at 5 minutes. The hybridization of PBB@Cluster with approximate methods is still an experimental feature that requires more attention—we should note, however, that the hybridization allowed to solve instances whose resolution couldn't be achieved by the PBB algorithm alone.

#### 5. Experimental evaluation

First, in Section 5.1 some details regarding the experimental environment are provided. In Subsection 5.2 we experimentally evaluate the performance of the single-GPU implementation on different GPUs and compare it to a multi-core approach. In Subsection 5.4 we study the scalability of PBB@cluster on up to 384 GPUs. In Subsection 5.6 we report on the attempted resolution of the remaining open Taillard instances and discuss the results. New best known solutions and proofs of optimality for the VFR benchmark are given in the Appendix.

#### 5.1. Experimental platform

Most experiments are carried out on the GPU-accelerated partition of the Jean Zay supercomputer hosted at  $IDRIS^4$ . The system has two partitions (accelerated and non-accelerated), ranked

<sup>&</sup>lt;sup>4</sup> Institute du développement et des ressources en informatique scientifique (national computing centre for the French National Centre for Scientific Research (CNRS))

Table 1: Instances used for single-GPU performance evaluation. The search is initialized with "initial-UB" ( $\leq C_{\max}^{\star}$ ) and explores a tree of size "tree-size", composed of nodes {LB(node) < initial-UB}

Instance	initial-UB	$n \times m$	tree-size
Ta021	2297	$20 \times 20$	$495~\mathrm{G}$
Ta056	3666	$50 \times 20$	$1444 { m G}$
Ta081	6115	$100 \times 20$	282  G
Ta101	11156	$200 \times 20$	$371~\mathrm{G}$

#64 and #108 respectively in the Top500 (November 2020). Accelerated nodes are equipped with **two** Intel Xeon Gold 6248 (Cascade Lake) processors and **four** Nvidia V100 SMX2 (32 GB) GPUs. Each V100 GPU has 80 streaming multiprocessors (SMs) for a total of 5120 FP32 Cuda cores clocked at 1.53 GHz (Boost Clock rate). *Jean Zay* is a HPE SGI 8600 System with Intel Omni-Path 100 GB/s interconnect. The OS is a Red Hat 8.1 Linux distribution and the job scheduler Slurm 18.08.8. For our experiments, we are able to reserve up to 384 GPUs (or 96 nodes) with a maximum duration of 20 hours for a single job. For development, testing and medium-scale experiments we also used the GPU-equipped clusters of Grid'5000, a large-scale and flexible testbed for experiment-driven research  $^{5}$ .

#### 5.2. Evaluation of single-GPU performance

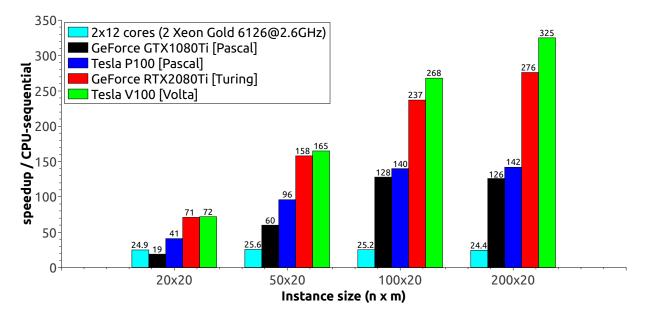


Figure 9: Performance of PBB@GPU compared to sequential and multi-core CPU implementations, using the benchmark instances shown in Table 1.

In this first experiment, the performance of PBB@GPU is evaluated and compared to an equivalent CPU-based PBB@multi-core implementation. For the purpose of this experiment, PBB is initialized with an initial upper bound (UB) that is *smaller* than the optimum—this ensures

 $<sup>^{5}</sup>$ https://www.grid5000.fr/

that the size of search trees is fixed, and small enough to be explored in 10-60 minutes on a single CPU-core. Instances defined by m = 20 machines and n = 20, 50, 100 and 200 jobs are considered. The selected instances, initial UBs and the corresponding tree sizes are shown in Table 1. The evaluation is performed with different GPUs available in the Grid'5000 testbed: two gaming devices, GTX1080Ti and RTX2080Ti, based on the Pascal and Turing microarchitectures respectively; and two data-center GPUs (previously named Tesla), the Pascal P100 and Volta V100 (PCIe versions). For all four, version 10.1 of the CUDA toolkit is used.

Figure 9 shows the relative speed-up of multi-core and GPU-based PBB compared to a sequential execution using a single-core CPU-core. The parallel multi-core version runs on a dual-socket NUMA system composed of two Intel Gold 6126 CPUs (2x12 cores) and uses all 48 logical cores. The implementation uses pthread-based work stealing for load balancing between asynchronous exploration threads. In preliminary experiments, we determined that K = 16384 is a suitable value for the number of IVMs per GPU.

One can see in Figure 9 that the multi-core B&B reaches speed-ups approximately equal to the number of physical CPU cores. The dual-socket 24-core system performs better than PBB@GPU only for the small  $20 \times 20$  instance and the weakest of the four GPUs. In all other cases, PBB@GPU clearly outperforms PBB@multi-core, reaching speed-ups between  $41 \times$  (for the  $20 \times 20$  instance using a P100 device) and  $325 \times$  (for  $200 \times 20$  instances on a V100 device) over sequential CPU execution. In other words, for instances of size  $100 \times 20$  or  $200 \times 20$ , over 1000 CPU cores are needed to equal the processing power provided by a single quad-GPU node of Jean Zay.

One can notice a significant performance gap between the Pascal P100 and Volta V100 GPUs, and also between the Pascal- and Turing-based GeForce devices. To better understand the reasons for this improvement we profiled PBB@GPU executions on the four different devices using the **nvprof** command-line profiling tool. Table 2 details the per-iteration execution time for the two main kernels (see Figure 6) and overhead operations (mainly load balancing kernels and data movement between host and device). The timing of the two kernels corresponds to the average kernel execution time obtained by the **nvprof** command-line profiler. The overhead time is obtained by dividing the total remaining walltime—excluding the two kernels—by the number of iterations.

The performance gain on the more recent GPUs mainly comes from a faster execution of the two main kernels—the V100 doubles performance compared to the P100. The  $2-3\times$  acceleration factors observed between the Pascal and Volta/Turing devices exceeds significantly what could be expected from higher core-counts and slightly increased clock speeds. An in-depth analysis of this performance boost goes beyond the scope of this paper—however, our best guess is that PBB@GPU benefits substantially from the improved SIMT execution model, introduced in the Volta microarchitecture. The latter features four warp schedulers per multiprocessor instead of two, and introduces independent thread scheduling Choquette et al. (2018), which should significantly reduce execution divergence overheads and improve fine-grained synchronization.

#### 5.3. Illustration of a PBB@Cluster run

Before analyzing the scalability of PBB@Cluster on *Jean Zay*, it could be useful to graphically illustrate a distributed execution of PBB@Cluster. We record timestamps together with the activity level of each GPU (share of IVMs with non-empty intervals) during two runs with 7 GPUs. Figure 10 shows the activity level of GPUs throughout the resolution of instance Ta021 (< 8 seconds) and Figure 11 corresponds the a resolution of Ta056 in about 15 minutes. The activity level

	1 1	time/iteration ( $\mu s$ )					% of walltime			
size	kernel	GTX1080	P100	V100	RTX2080	GTX1080	P100	V100	RTX2080	
	LB	925	331	147	161	75	58	46	48	
$20 \times 20$	selectBranch	155	148	86	93	13	26	27	28	
	WS/other	151	96	90	78	12	17	28	24	
	Tot	1230	575	<b>324</b>	332					
	LB	872	388	194	220	70	50	43	47	
$50 \times 20$	selectBranchLB	311	290	170	181	25	38	38	38	
	WS/other	64	94	85	70	5	12	19	15	
	Tot	1248	772	449	471					
	LB	1074	578	298	342	62	47	46	47	
$100 \times 20$	selectBranch	553	523	230	280	32	42	36	38	
	WS/other	98	130	115	107	6	11	18	15	
	Tot	1726	1232	642	729					
	LB	1315	954	473	568	47	38	43	44	
$200 \times 20$	selectBranch	1320	1365	465	564	47	55	43	44	
	WS/other	162	179	151	149	6	7	14	12	
	Tot	2798	2498	1089	1282					

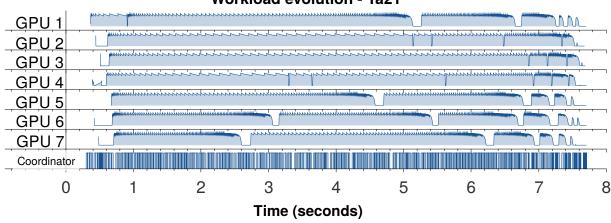
Table 2: Breakdown of PBB@GPU execution time per iteration (in microseconds per BB iteration)

of each GPU corresponds to the number of active explorers (non-empty intervals), between 0 and 16384 (100%). The last row in Figure 10 corresponds to the activity of the coordinator, alternating between idle (0) and active (1) states. In Figure 11, the last row shows the total remaining work of the coordinator, decreasing from  $50! \approx 3 \times 10^{64}$  to 0

The small spikes in GPU-activity correspond to local work stealing operations, which are triggered when the ratio of active explorers decreases below 80%. In turn, each of these operations triggers a worker-checkpoint. The fact that the frequency of these spikes varies throughout the exploration illustrates the irregularity of the search space. One can notice several sharp decreases of the activity level to zero, causing workers to remain idle until they receive new work units or the global termination signal. The response time of the coordinator is critical for the parallel efficiency of PBB@Cluster. One can also see that the relative worker idle time is much larger for the small Ta021 instance (~8 seconds) than for Ta056 (~15 minutes). Notably, although the solution of Ta056 lasts about 100 times longer than Ta021, the total number of global load balancing operations (idle workers acquiring new work) is approximately the same. Worker idle time occurs mainly in the initial work distribution phase (because the work-intensive parts of the search space are not yet detected) and in the final phase of the exploration (because overall available work is getting scarcer). These ramp-up and shut-down phases are limiting scalability for smaller instances, while they are negligible for large enough instances.

#### 5.4. Scalability experiments on Jean Zay

In this subsection we experimentally evaluate the scalability of our approach on Jean Zay. To perform a meaningful scalability analysis, we need to choose problem instances which are small enough to be solved within a reasonable amount of time on a single device and large enough to justify the use of multiple GPUs (single-GPU execution time between 1 hour and 1 day). Moreover,



#### Workload evolution - Ta21

Figure 10: Evolution of workload during resolution of instance Ta021 (461M explored nodes) on 7 GPUs. The horizontal axis represents the elapsed time (in seconds).

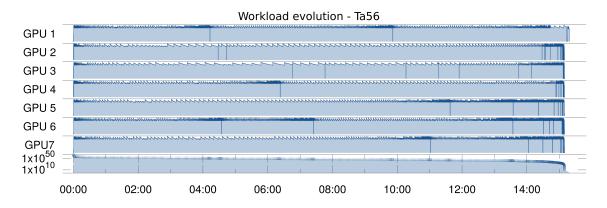
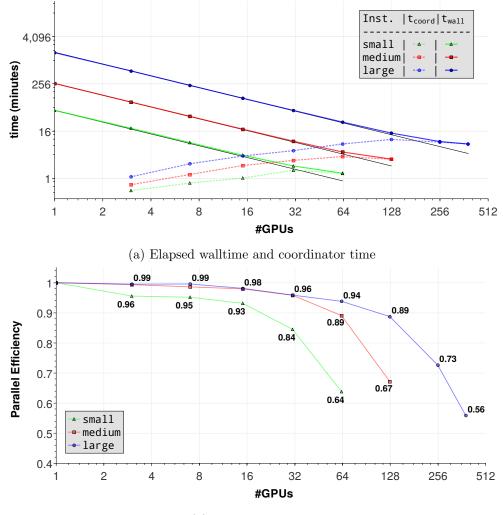


Figure 11: Evolution of workload during resolution of instance Ta56 (175G explored nodes) on 7 GPUs. The horizontal axis represents the elapsed time (in minutes).

Table 3: Summary of  $30 \times 15$  VFR instances used for scalability experiments on *Jean Zay*. For each instance the table gives the optimal makespan, size of the critical tree, exploration time on one V100 device and the corresponding single-GPU processing speed.

shorthand name	name	$C^{\star}_{\max}$	NN	$T_{1 \text{ GPU}}$ (hh:mm)	NN/s
small	30_15_2	2317	122 G	$0:54 \\ 4:22 \\ 27:23$	37.6 M
medium	30_15_5	2421	564 G		35.8 M
large	30_15_9	2259	3660 G		37.1 M

the selected benchmark instances should be associated with different total workloads (tree sizes), but the granularity of the workload should be the same (i.e. the number of jobs and machines defining the instances should be identical). Taillard's benchmark instances (except Ta056) are either too small or too large, so we selected instances  $30_{-}15_{-}2$ ,  $30_{-}15_{-}5$  and  $30_{-}15_{-}9$  from the VFR benchmark, defined by n = 30 jobs and m = 15 machines.



(b) Parallel efficiency

Figure 12: Evaluation of scalability on Jean Zay

To avoid speedup anomalies, PBB@Cluster is initialized with the optimal solutions determined in preliminary runs. The sizes of explored critical trees (decomposed nodes) and corresponding single-GPU walltimes are shown in Figure 3. To simplify the presentation of results, we refer to these instances as *small, medium* and *large*. The critical tree of the *small* instance is composed of 122 billion nodes and its exploration requires 54 minutes of processing on a single V100, which corresponds to an average processing speed of  $37.6 \times 10^6$  nodes per second (NN/s). The *large* instance is 30 times larger, requiring over 27 hours of processing at approximately the same speed. For each of the three instances, runs are performed with  $1, 2, 4, \ldots, 2^k$  quad-GPU nodes until

Ref.	Year	LB/branching	tree size	Platform	walltime	kWh
(Mezmaz et al., 2007)	2006	LB2/dyn(MinSum)	$175 \times 10^9$	Avg. 328 CPUs (max. 1195), Grid'5000/ULille	25 d	6000
(Gmys, 2017)	2015	LB2/dyn(MinSum)	$175 \times 10^9$	$4 \times GTX980$ (8k Cuda cores), Univ. Mons	9 d	190
(Gmys, 2017)	2017	LB2/dyn(MinSum)	$175 \times 10^9$	$36 \times P100$ (130k Cuda cores), Ouessant, IDRIS	9 h	110
(Gmys et al., 2020)	2020	LB1/dyn(MinBranch)	$330 \times 10^9$	$2 \times E2630v3$ (32 threads), Univ. Mons	33 h	5.6
[this $]$	2020	LB1/dyn(MinMin)	$270 \times 10^9$	$128 \times V100$ (650k Cuda cores), Jean Zay, IDRIS	170s	2

Table 4: Summary of exact resolutions of Ta56, starting from initial solution 3680 ( $C_{\max}^{\star}+1$ ). The energy consumption is estimated as (aggregated TDP)×(walltime).

the observed parallel efficiency drops below 70%. Four MPI processes are mapped to each node and worker processes map to GPU devices via MPI\_Rank (mod 4) and the cudaSetDevice API function. As the master process occupies one slot on node 0, the corresponding number of GPUs is respectively  $3, 7, 15, \ldots, 2^{k+2} - 1$ .

For the three instances and an increasing number of GPUs, Figure 12a (on top) shows the elapsed walltime  $(t_{wall})$  with solid lines and the total active time of the coordinator  $(t_{coord})$  with dotted lines. The coordinator is considered "active" when it is not waiting on MPI\_Probe, i.e.  $t_{coord}$  includes the time process 0 spends receiving messages, converting intervals and processing worker requests. The linear scaling curve with respect to a single-GPU execution (no coordinator) is represented by black solid lines. However, as Figure 12a is drawn in log – log-scale, deviations from the ideal linear case are hard to see. Therefore, Figure 12b (below) shows the corresponding parallel efficiency.

Parallel efficiency of at least 90% is achieved with up to 16, 32, 64 GPUs for the *small, medium* and *large* instances respectively; with 32, 64 and 128, PBB@Cluster runs with efficiencies of .84, .89 and .89 respectively. For a larger number of GPUs the parallel efficiency drops off sharply, due to saturation of the coordinator process. Indeed, one can notice in Figure 12a that for  $\geq 32$ ,  $\geq 64$ and  $\geq 128$  GPUs,  $t_{coord}$  is close to  $t_{wall}$ , meaning that the coordinator is active nearly 100% of the time and becomes a sequential bottleneck. However, with 384 GPUs PBB@Cluster still reaches a speedup of 215× for the *large* instance, reducing the execution time from over 27 hours to about  $7^{1/2}$  minutes. The results of this experiment indicate that for larger instances (> 30 hours on a single device), PBB@Cluster can efficiently exploit this degree of parallelism, involving over 6 million independent tree exploration agents (K = 16384 per GPU).

#### 5.5. Comparison with previous solutions of instance Ta56

As mentioned in Section 1, the optimal makespan (3679) for the  $50 \times 20$  instance Ta056 is known since 2006. The solution was first obtained and proven optimal by a 25-day run of PBB@Grid (Mezmaz et al., 2007), exploiting on average 328 CPUs. Over the last 5 years, we have re-solved Ta056 several times on different platforms and with different sequential designs—but with the same initial condition, that is, initialized at 3680 (optimum-plus-one). For the purpose of comparing PBB@Cluster with existing large-scale parallel approaches, Table 4 shows a summary of those runs, indicating the used bounding/branching operator, the approximate number of explored nodes, computing platform and walltime, as well as an estimation of the corresponding energy consumption. Using the same LB and branching rule as PBB@Grid, Ta056 was solved in 9 days on a single quad-GPU node (Maxwell) and in 9 hours on a GPU-accelerated cluster of 9 IBM "Minsky" nodes  $(2 \times \text{IBM Power8} + / 4 \times \text{P100})$ . The improved sequential algorithm presented in Gmys et al. (2020) allows to re-solve Ta056 on a much smaller platform  $(2 \times 8\text{-core CPU})$  in just 33 hours, despite exploring a larger search tree. The PBB@Cluster approach presented in this work uses the same fine-grained LB (with a slightly different branching rule) and reduces the wallclock time to less than 3 minutes on 128 V100 GPUs.

Although we did not perform any exact measurements with wattmeters, an estimation of energy-consumption using TDP values provided by vendors shows the progress in terms of energy-consumption. About 2/3 of the processor pool exploited by PBB@Grid in 2006 are AMD Opteron dual-core CPUs and the remaining 1/3 are mono-core Intel Pentium 4 or Celeron CPUs, mostly at 90nm feature size. The high-efficiency Opterons are listed at TDPs of about 60W and the Pentium 4 and Celerons are listed even higher. Assuming a TDP of 30W per core, we can estimate the total energy consumption of the PBB@Grid resolution of Ta56 at 328 × 30W × 25 days × 24 h/day  $\approx$  6,000 kWh. With the same lower bound and initial conditions, Ta56 was solved on the *Ouessant* prototype cluster in 9 hours, using 9 nodes (2 Power8 CPUs + 36 P100 GPUs). The energy consumption for this run can be estimated at  $(2 \times 225W + 4 \times 300W) \times 9$  nodes  $\times 9$  h  $\approx 140$  kWh. The same estimation for the improved LB1-based algorithm using 32 nodes of *Jean Zay* gives  $(2 \times 150W + 4 \times 300W) \times 32$  nodes  $\times \frac{170}{3600}$  h  $\approx 2$  kWh. Compared to the first resolution of Ta56, the energy consumption has been reduced by three orders of magnitude.

#### 5.6. Resolution of open PFSP instances

In this subsection, we give feedback on our attempts to solve instances from the Taillard benchmark for which optimal solutions are unknown. There are 9 such instances in the 50-job/20-machine class, 9 in the  $100 \times 20$  group and 5 in the  $200 \times 20$  group. For the sake of clarity in the following presentation of results, let us briefly recall the possible outcomes of a PBB execution:

- A solution π with a better cost than the initial UB is found, but the algorithm does not terminate ⇒ no proof of optimality, improved UB
- A solution  $\pi$  with a better cost than the initial UB is found and the algorithm terminates  $\Rightarrow$  proof of optimality and improved UB
- The algorithm terminates but the initial UB is not improved ⇒ the optimal solution is larger or equal to the initial UB
- The algorithm does on terminate and the initial UB is not improved  $\Rightarrow$  no information

50-job, 20-machine instances (Ta051-Ta060). Table 5 summarizes the execution statistics for the 9 unsolved instances of the 50 × 20 class—4 of them are solved to optimality for the first time. The results show that, even when optimal makespans for instances in this class are available, their optimality is very hard to prove. In all cases, the algorithm is initialized with the best-known solution from the literature. Taking for example Ta058, proving that no better solution than 3691 exists required over 13 hours of processing on 256 GPUs, performing 339 × 10<sup>12</sup> node decompositions. Based on the CPU-GPU comparison shown in Figure 9, this corresponds to 64 CPU-years of sequential processing. For instances Ta057 and Ta053, the best-known UB is also proven optimal, exploring search trees that are 240 (resp. 540) times larger than for Ta056.

Table 5: Summary of solution attempts for benchmark instances Ta051-Ta060 (50 × 20). Out of 9 open instances, 4 are solved exactly for the first time, 1 best-known upper bound is improved, but not proven optimal.

				-solved-						
Instance	$\# \mathrm{GPUs}$	$t_{\rm elapsed}$	$\operatorname{GPUh}$	NN	$\sim\!\mathrm{CPU}\text{-time}$	known UB	$C_{\max}^{\star}$			
Ta058	256	13h17	3399	339T	64 y	3691	3691			
Ta053	128	7h59	1022	95T	19 y	3640	3640			
Ta052	384	1h54	729.6	68T	14 y	3704	3699			
Ta057	384	1h11	454.4	42T	8.5 y	3704	3704			
	—remain open—									
	Best i	found	Comment							
Ta051	38	46	equal to UB from (Ravetti et al., 2012)							
Ta054	37	19	equal to UB from (Pan et al., 2008), Kizilay et al. (2019							
Ta055	a055 3610		equal to UB from (Deroussi et al., 2006)							
Ta059	3741		equal to UB from (Pan et al., 2008)							
Ta060	3755		improved upper bound							

Table 6: Summary of solution attempts for benchmark instances in the Ta081-Ta090 class (100 × 20). Out of 9 open instances, 3 are solved exactly for the first time, 6 best-known solutions are improved.

			—se	olved—			
Instance	$\# \mathrm{GPUs}$	$t_{\rm elapsed}$	GPUh	NN	$\sim\!\!\mathrm{CPU}\text{-time}$	known UB	$C_{\max}^{\star}$
Ta083	64	0h24	25.8	2.2T	290 d	6271	6252
Ta084	32	0h16	8.5	427G	$95 \mathrm{d}$	6269	6254
Ta090	128	78s	3	168G	31 d	6434	6404
			—rema	ain open-			
	old LB	new LB	$\Delta LB$	-	old UB	new UB	$\Delta UB$
Ta081	6106	6135	+0.47%		6202	6173	-0.47%
Ta085	6262	6270	+0.13%		6314	6286	-0.44%
Ta086	6302	6310	+0.13%		6364	6331	-0.52%
Ta087	6184	6210	+0.42%		6268	6224	-0.70%
Ta088	6315	6327	+0.19%		6401	6372	-0.45%
Ta089	6204	6224	+0.32%		6275	6247	-0.44%
Avg			+0.28%				-0.50%

In order to confirm the existence of a schedule with these optimal makespans, Ta057 is solved a second time, finding the same optimal solution when initialized at  $C^{\star}_{\max} + 1$ . For Ta058 and Ta053, additional explorations with the support of heuristic searches are performed until an optimal schedule is discovered. For Ta052, PBB@Cluster finds an improved schedule and proves its optimality in less than 2 hours, using 384 GPUs. Optimal permutations for these instances are given in Appendix A.

Instances Ta051, Ta054, Ta055, Ta59 and Ta060 remain open, despite using 3-5k GPUh per instance in solution attempts. PBB@Cluster improves the initial UB provided for instance Ta060by one unit to 3755. For the remaining instances, PBB@Cluster is restarted with a larger initial UB and stopped when it finds the best-known UB. Enabling heuristic searches in PBB@Cluster, these solutions are found relatively quickly (usually within less than 1 hour). The goal of these additional runs is to confirm the existence of best-known solutions reported in the literature. For the sake of completeness, corresponding permutation schedules are shown in Appendix A. Considering these observations, we can conjecture that the best-known UBs for the  $50 \times 20$  are optimal, but proofs of optimality are very hard to obtain. 100-job, 20-machine instances (Ta081-Ta090). For the 100-job instances Ta081-Ta090, prior to this work the exact solution was only known for Ta082. We add three instances to this list : Ta083, Ta084 and Ta090. Solution statistics and improved upper bounds are summarized in Table 6. After initial, inconclusive solution attempts—without using heuristic search threads—we try to tackle instances in this group in two ways:

- 1. Using the best-known *lower bound* (as reported on E. Taillard's website <sup>6</sup> as initial UB, PBB@Cluster proves that no better solution exists, i.e. returns without discovering a better schedule. Then, the initial UB is incremented by +1 and the search is restarted. Iterating over runs with an increasing initial UB, the best known lower bound is improved. This process is stopped when the algorithm finds and proves the optimality of a solution or when a fixed amount of time is elapsed.
- 2. The exploration is initialized with the best-known UB and heuristic searches are used to discover better solutions.

The first approach leads to the resolution of Ta083, for which the previously best-known LB (6252) is optimal. Starting from one unit above the best-known LB (6253), an optimal schedule for Ta083 was found and proven optimal in 24 minutes using 64 GPUs. The explored search tree is composed of  $2.2 \times 10^{12}$  nodes, which is much smaller than the trees explored for the 50  $\times$  20 instances. Notably, once the optimal solution of Ta083 is found, the search terminates almost instantly—indeed, initialized with the optimum 6252, the exploration of the critical tree can be completed within a few seconds by a sequential PBB algorithm.

The second approach provides improved solutions for all remaining instances of this group. However, the exact PBB search alone is not able to find these solutions and best-found solutions strongly depend on the quality of the search heuristic. Optimality proofs are produced for two instances, Ta084 and Ta090, and in both cases the optimal makespan is equal to the best-known LB! The solution statistics shown in Table 6 correspond only to the run that resulted in the solution of the instance. For Ta084 and Ta090, several PBB@Cluster executions were performed prior to that final run (decreasing the initial upper bound and restarted from previous checkpoints)—unfortunately, exploration statistics were lost when restarting the algorithm from a global checkpoint.

The fact that the search completes relatively quickly (for the solved instances) suggests that some of the remaining instances of the  $100 \times 20$  class may be solved exactly, if heuristic searches are capable of finding an optimal solution. Indeed, contrary to the  $50 \times 20$  class, the hardness of the three solved  $100 \times 20$  instances stems from the difficulty of finding an optimal solution, while the optimality of the latter is relatively easy to prove.

For the six remaining instances, the exploration could not be completed within about 2-10k GPUh of computation per instance. Although the required remaining time is by nature unpredictable, we used the total remaining work and LB-UB gaps as indicators for the hardness of an instance, and focused efforts on more reachable instances. For all unsolved instances, improved upper and lower bounds on the optimal makespan are reported in Table 6. One can see that for these instances, the previously best-known LB is not optimal (all best-known LBs are improved, on average by 0.32%). Taking for example Ta081, we have  $6135 \leq C_{\text{max}}^* \leq 6173$ , which narrows down the previous LB-UB interval 6106—6202. On average, best-known UBs for the remaining

<sup>&</sup>lt;sup>6</sup>http://mistic.heig-vd.ch/taillard/problemes.dir/ordonnancement.dir/flowshop.dir/best\_lb\_up.txt

				—solv	ed—		
Instance	$\# \mathrm{GPUs}$	$t_{\rm elapsed}$	GPUh	NN	$\sim\!\mathrm{CPU}\text{-time}$	known UB	$C^{\star}_{\max}$
Ta101	32	0h18	9.6	225G	130 d	11195	11158
Ta107	32	0h06	3	41G	41 d	11360	11337
Ta109	32	100s	1	10G	4 d	11192	11146
Ta108	32	28s	<1	2G	80 h	11334	11301
			_	-remain	open—		
	old LB	new LB	$\Delta LB$		old UB	new UB	$\Delta$ UB
Ta102	11143	11154	+0.10%		11203	11160	-0.38%

Table 7: Summary of solution attempts for benchmark instances in the Ta101-Ta110 class ( $200 \times 20$ ). Out of 5 open instances, 4 are solved exactly for the first time, 1 best-known solution is improved.

 $100\times20$  instances are improved by -0.50%. Permutation schedules for all improved UBs are provided in Appendix A.

It should be noted that for the  $100 \times 20$  class, ARPD values (with respect to best-known UBs) of best-performing metaheuristics reported in the literature are in the order of +0.5% Dubois-Lacoste et al. (2017); Kizilay et al. (2019). Our results show that, taking into account the improved UBs, actual optimality gaps of these methods are closer to +1.0%.

200-job, 20-machine instances (Ta101-Ta110). In the  $200 \times 20$  class of Taillard's benchmark, 5 instances remain open, prior to this work. Four of them are solved exactly and the UB of the remaining instance is improved by 0.38%. All four solved instances are solved by running PBB@Cluster successively with increasing initial UBs. The exploration statistics shown in Table 7 correspond only to the last run which results in the instance's solution. The largest of these instances, Ta101, is solved in 18 minutes using 32 GPUs. Compared to the 50-job instances, most  $200 \times 20$  instances are "rather easy" to solve—although 18 minutes on 32 V100 GPU still correspond to an estimated computing time of 130 CPU-days). For two of the four solved instances the best-known LB is optimal (Ta107, Ta108). Instance Ta102 is much harder to solve. The range of possibly optimal makespan values was narrowed down to 11154–11160 (from 11143–11203), but multiple attempts consuming several thousands of GPU-hours were unsuccessful in further increasing (resp. decreasing) the lower (resp. upper) bound.

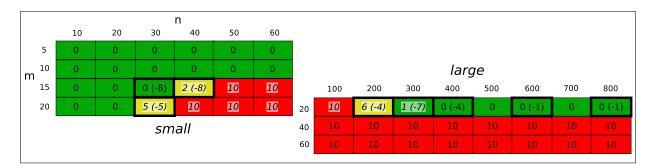


Figure 13: Summary of remaining open VFR instances. In parentheses: number of optimal solutions reported in this work. In italics: instance class for which improved upper bounds are found.

VFR instances. We also run PBB@Cluster on unsolved VFR instances (Vallada et al., 2015), although less computing time per instance is spend on these attempts. We only attempt the resolution of instances with m = 20 machines as the quality of LBs degrades too quickly with a higher number of machines. In Appendix A, optimality proofs and improved UBs are summarized. Overall, 38 instances are solved exactly for the first time and 75 improved best-known solutions are reported. Figure 13 summarizes, for each of the 48 instance classes, the number of remaining open instances and the number of optimal solutions provided in this paper. One can see that the unsolved instances with m = 15-20 machines are centered around n = 50-100, which is consistent with the results obtained for Taillard's benchmark.

#### 6. Conclusions and future works

In this article, we have presented a hybrid Branch-and-Bound algorithm for exactly solving permutation-based combinatorial optimization problems on clusters composed of GPU-accelerated multi-core nodes (PBB@Cluster). The permutation flow-shop scheduling problem (PFSP) is used as a test-case. Our approach solves 11 of Taillard's benchmark instances to optimality for the first time, which is nearly half of the 23 instances that remained open for 27 years. Moreover, best-known upper bounds are improved for 8 remaining instances. PBB@Cluster solves instance Ta056 in less than 3 minutes on the Jean Zay supercomputer, which is a four orders-of-magnitude improvement over the first exact solution in 2006, that required 25 days of computation, using a grid-enabled algorithm exploiting 328 CPUs on average.

This is not achieved through a one-shot research effort, nor by sheer brute-force computing power. In this paper we tried to give a synthetic overview of the key building blocks and successive contributions that have led to this breakthrough, while diving into details when the latter are critical. We have presented the design and implementation of PBB@Cluster, addressing challenging issues that occur at different levels, from low-level thread divergence to asynchronous inter-node communication and global checkpointing. Starting from the best available sequential design, we have proposed solutions for mapping a highly irregular and fine-grained tree-search algorithm to modern GPU-accelerated HPC clusters, exploiting all available sources of parallelism.

We have demonstrated the efficiency of the approach through computational experiments. Using a single V100 GPU, we observe speed-up factors up to  $325 \times$  compared to a single-threaded CPU-based implementation. The scalability of PBB@Cluster, using millions of GPU-based concurrent tree searches on up to 384 V100 GPUs (2 million CUDA cores) has been evaluated experimentally. An instance requiring 27 hours on a single GPU, is solved in 14 minutes on 32 quad-GPU nodes, i.e. with 90% effiency. The largest instance tackled in this paper (Ta058) requires an equivalent computing power of 64 CPU-years—it is solved in 13 hours, exploring a tree composed of  $340 \times 10^{12}$  nodes, which is  $2000 \times$  more than the largest previously solved instance Ta056.

In the short term we plan to investigate the hybridization of exact PBB and approximate search methods, which has shown promising results. We will also investigate the use of high-productivity PGAS-based parallel computing environments, such as Chapel, that could greatly simplify the implementation of PBB@Cluster and parallel tree-search algorithms in general.

#### Acknowledgements

This work was granted access to the HPC resources of IDRIS under the allocation 2020-A0070611107 made by GENCI. Some of the experiments presented in this paper were carried out using the Grid'5000 testbed, supported by a scientific interest group hosted by Inria and including CNRS, RENATER and several Universities as well as other organizations (see https://www.grid5000.fr). Also, helpful advice by N. Melab, M. Mezmaz and D. Tuyttens on the presentation of this paper is gratefully acknowledged.

#### References

- M. R. Garey, D. S. Johnson, R. Sethi, The Complexity of Flowshop and Jobshop Scheduling, Mathematics of Operations Research 1 (1976) pp. 117–129.
- E. Taillard, Benchmarks for basic scheduling problems, European Journal of Operational Research 64 (1993) 278

   285. URL: http://www.sciencedirect.com/science/article/pii/037722179390182M. doi:https://doi.org/
   10.1016/0377-2217(93)90182-M, project Management and Scheduling.
- J. Gmys, M. Mezmaz, N. Melab, D. Tuyttens, A computationally efficient branch-and-bound algorithm for the permutation flow-shop scheduling problem, European Journal of Operational Research 284 (2020) 814 - 833. URL: http://www.sciencedirect.com/science/article/pii/S037722172030076X. doi:https://doi.org/10.1016/j. ejor.2020.01.039.
- K. Asanovic, R. Bodik, J. Demmel, T. Keaveny, K. Keutzer, J. Kubiatowicz, N. Morgan, D. Patterson, K. Sen, J. Wawrzynek, D. Wessel, K. Yelick, A view of the parallel computing landscape, Commun. ACM 52 (2009) 56–67. URL: https://doi.org/10.1145/1562764.1562783. doi:10.1145/1562764.1562783.
- D. A. Bader, W. E. Hart, C. A. Phillips, Parallel algorithm design for branch and bound, in: Tutorials on Emerging Methodologies and Applications in Operations Research, Springer, 2005, pp. 5–1.
- E. Pruul, G. Nemhauser, R. Rushmeier, Branch-and-bound and parallel computation: A historical note, Operations Research Letters 7 (1988) 65 69. URL: http://www.sciencedirect.com/science/article/pii/0167637788900673. doi:https://doi.org/10.1016/0167-6377(88)90067-3.
- B. Gendron, T. G. Crainic, Parallel branch-and-bound algorithms: Survey and synthesis, Operations Research 42 (1994) 1042–1066. URL: http://www.jstor.org/stable/171985.
- V. N. Rao, V. Kumar, Parallel depth first search. part i. implementation, Int. J. Parallel Program. 16 (1987) 479–499. URL: https://doi.org/10.1007/BF01389000. doi:10.1007/BF01389000.
- G. Karypis, V. Kumar, Unstructured tree search on simd parallel computers, IEEE Trans. Parallel Distributed Syst. 5 (1994) 1057–1072.
- C. Fonlupt, P. Marquet, J.-L. Dekeyser, A data-parallel view of the load balancing experimental results on maspar mp-1, in: W. Gentzsch, U. Harms (Eds.), High-Performance Computing and Networking, Springer Berlin Heidelberg, Berlin, Heidelberg, 1994, pp. 338–343.
- A. Reinefeld, V. Schnecke, Work-load balancing in highly parallel depth-first search, in: Proceedings of IEEE Scalable High Performance Computing Conference, IEEE, 1994, pp. 773–780.
- T. C. Pessoa, J. Gmys, N. Melab, F. H. de Carvalho Junior, D. Tuyttens, A gpu-based backtracking algorithm for permutation combinatorial problems, in: J. Carretero, J. Garcia-Blas, R. K. Ko, P. Mueller, K. Nakano (Eds.), Algorithms and Architectures for Parallel Processing, Springer International Publishing, Cham, 2016, pp. 310–324.
- K. Rocki, R. Suda, Parallel minimax tree searching on gpu, in: R. Wyrzykowski, J. Dongarra, K. Karczewski, J. Wasniewski (Eds.), Parallel Processing and Applied Mathematics, Springer Berlin Heidelberg, Berlin, Heidelberg, 2010, pp. 449–456.
- J. Jenkins, I. Arkatkar, J. D. Owens, A. Choudhary, N. F. Samatova, Lessons learned from exploring the backtracking paradigm on the gpu, in: E. Jeannot, R. Namyst, J. Roman (Eds.), Euro-Par 2011 Parallel Processing, Springer Berlin Heidelberg, Berlin, Heidelberg, 2011, pp. 425–437.
- T. G. Crainic, B. Le Cun, C. Roucairol, Parallel Branch-and-Bound Algorithms, John Wiley & Sons, Ltd, 2006, pp. 1– 28. URL: https://onlinelibrary.wiley.com/doi/abs/10.1002/9780470053928.ch1. doi:https://doi.org/10. 1002/9780470053928.ch1. arXiv:https://onlinelibrary.wiley.com/doi/pdf/10.1002/9780470053928.ch1.
- K. Anstreicher, N. Brixius, J.-P. Goux, J. Linderoth, Solving large quadratic assignment problems on computational grids, Mathematical Programming 91 (2002) 563–588.
- K. Date, R. Nagi, Level 2 reformulation linearization technique-based parallel algorithms for solving large quadratic assignment problems on graphics processing unit clusters, INFORMS Journal on Computing 31 (2019) 771-789. URL: https://doi.org/10.1287/ijoc.2018.0866. doi:10.1287/ijoc.2018.0866. arXiv:https://doi.org/10.1287/ijoc.2018.0866.
- M. Mezmaz, N. Melab, E. Talbi, A grid-enabled branch and bound algorithm for solving challenging combinatorial

optimization problems, in: 2007 IEEE International Parallel and Distributed Processing Symposium, 2007, pp. 1–9. doi:10.1109/IPDPS.2007.370217.

- I. Chakroun, N. Melab, Towards a heterogeneous and adaptive parallel branch-and-bound algorithm, Journal of Computer and System Sciences 81 (2015) 72 - 84. URL: http://www.sciencedirect.com/science/article/pii/ S0022000014000993. doi:https://doi.org/10.1016/j.jcss.2014.06.012.
- T.-T. Vu, B. Derbel, Parallel branch-and-bound in multi-core multi-cpu multi-gpu heterogeneous environments, Future Generation Computer Systems 56 (2016) 95 - 109. URL: http://www.sciencedirect.com/science/article/ pii/S0167739X15003222. doi:https://doi.org/10.1016/j.future.2015.10.009.
- J. Gmys, M. Mezmaz, N. Melab, D. Tuyttens, Ivm-based parallel branch-and-bound using hierarchical work stealing on multi-gpu systems, Concurrency and Computation: Practice and Experience 29 (2017) e4019. URL: https://onlinelibrary.wiley.com/doi/abs/10.1002/cpe.4019. doi:https://doi.org/10.1002/ cpe.4019. arXiv:https://onlinelibrary.wiley.com/doi/pdf/10.1002/cpe.4019, e4019 cpe.4019.
- B. J. Lageweg, J. K. Lenstra, A. H. G. R. Kan, A General Bounding Scheme for the Permutation Flow-Shop Problem, Operations Research 26 (1978) 53-67. doi:10.1287/opre.26.1.53. arXiv:http://dx.doi.org/10.1287/opre.26.1.53.
- E. Ignall, L. Schrage, Application of the branch and bound technique to some flow-shop scheduling problems, Oper. Res. 13 (1965) 400-412. URL: http://dx.doi.org/10.1287/opre.13.3.400. doi:10.1287/opre.13.3.400.
- E. Vallada, R. Ruiz, J. M. Framinan, New hard benchmark for flowshop scheduling problems minimising makespan, European Journal of Operational Research 240 (2015) 666 - 677. URL: http://www.sciencedirect.com/science/ article/pii/S0377221714005992. doi:https://doi.org/10.1016/j.ejor.2014.07.033.
- M. Mezmaz, R. Leroy, N. Melab, D. Tuyttens, A multi-core parallel branch-and-bound algorithm using factorial number system, in: 2014 IEEE 28th International Parallel and Distributed Processing Symposium, 2014, pp. 1203–1212. doi:10.1109/IPDPS.2014.124.
- J. Gmys, M. Mezmaz, N. Melab, D. Tuyttens, A gpu-based branch-and-bound algorithm using integer-vector-matrix data structure, Parallel Comput. 59 (2016) 119–139. URL: https://doi.org/10.1016/j.parco.2016.01.008. doi:10.1016/j.parco.2016.01.008.
- W. Bożejko, Solving the flow shop problem by parallel programming, Journal of Parallel and Distributed Computing 69 (2009) 470 - 481. URL: http://www.sciencedirect.com/science/article/pii/S0743731509000215. doi:https://doi.org/10.1016/j.jpdc.2009.01.009.
- N. Melab, J. Gmys, M. Mezmaz, D. Tuyttens, Multi-core versus many-core computing for many-task branch-andbound applied to big optimization problems, Future Generation Computer Systems 82 (2018) 472 - 481. URL: http://www.sciencedirect.com/science/article/pii/S0167739X16308706. doi:https://doi.org/10.1016/j. future.2016.12.039.
- A. de Bruin, G. A. P. Kindervater, H. W. J. M. Trienekens, Asynchronous parallel branch and bound and anomalies, in: A. Ferreira, J. Rolim (Eds.), Parallel Algorithms for Irregularly Structured Problems, Springer Berlin Heidelberg, Berlin, Heidelberg, 1995, pp. 363–377.
- F. Cappello, Fault tolerance in petascale/exascale systems: Current knowledge, challenges and research opportunities, The International Journal of High Performance Computing Applications 23 (2009) 212–226.
- S. M. Johnson, Optimal two- and three-stage production schedules with setup times included, Naval Research Logistics Quarterly 1 (1954) 61–68. doi:10.1002/nav.3800010110.
- Z. A. Lomnicki, A "branch-and-bound" algorithm for the exact solution of the three-machine scheduling problem, Journal of the Operational Research Society 16 (1965) 89–100. URL: https://doi.org/10.1057/jors.1965.7. doi:10.1057/jors.1965.7.
- C. Potts, An adaptive branching rule for the permutation flow-shop problem, European Journal of Operational Research 5 (1980) 19 25. URL: http://www.sciencedirect.com/science/article/pii/0377221780900697. doi:https://doi.org/10.1016/0377-2217(80)90069-7.
- D. Knuth, The Art of Computer Programming, Volume 2: Seminumerical Algorithms, Reading, Ma (1997) 192. ISBN=9780201896848.
- I. Chakroun, N. Melab, M. Mezmaz, D. Tuyttens, Combining multi-core and gpu computing for solving combinatorial optimization problems, Journal of Parallel and Distributed Computing 73 (2013) 1563 - 1577. URL: http://www.sciencedirect.com/science/article/pii/S0743731513001615. doi:https://doi.org/10.1016/j. jpdc.2013.07.023, heterogeneity in Parallel and Distributed Computing.
- T. Carneiro, A. Muritiba, M. Negreiros, G. L. de Campos, A new parallel schema for branch-and-bound algorithms using gpgpu, in: Computer Architecture and High Performance Computing, Symposium on, IEEE Computer Society, Los Alamitos, CA, USA, 2011, pp. 41–47. URL: https://doi.ieeecomputersociety.org/10.1109/SBAC-PAD. 2011.20. doi:10.1109/SBAC-PAD.2011.20.

- K. Vaidyanathan, D. D. Kalamkar, K. Pamnany, J. R. Hammond, P. Balaji, D. Das, J. Park, B. Joó, Improving concurrency and asynchrony in multithreaded mpi applications using software offloading, in: SC '15: Proceedings of the International Conference for High Performance Computing, Networking, Storage and Analysis, 2015, pp. 1–12. doi:10.1145/2807591.2807602.
- T. Hoefler, A. Lumsdaine, Message progression in parallel computing to thread or not to thread?, in: 2008 IEEE International Conference on Cluster Computing, 2008, pp. 213–222. doi:10.1109/CLUSTR.2008.4663774.
- R. Ruiz, T. Stützle, A simple and effective iterated greedy algorithm for the permutation flowshop scheduling problem, European Journal of Operational Research 177 (2007) 2033 – 2049. URL: http://www.sciencedirect. com/science/article/pii/S0377221705008507. doi:https://doi.org/10.1016/j.ejor.2005.12.009.
- L. Deroussi, M. Gourgand, S. Norre, Une adaptation efficace des mouvements de lin et kernighan pour le flow-shop de permutation, in: 8eme Conférence Internationale de MOdélisation et SIMulation: MOSIM, Tunisie, 2010. URL: http://citeseerx.ist.psu.edu/viewdoc/download?doi=10.1.1.167.2662&rep=rep1&type=pdf.
- L. Libralesso, P. A. Focke, A. Secardin, V. Jost, Iterative beam search algorithms for the permutation flowshop, 2020. URL: https://hal.archives-ouvertes.fr/hal-02937115, working paper or preprint.
- J. Choquette, O. Giroux, D. Foley, Volta: Performance and programmability, IEEE Micro 38 (2018) 42–52. doi:10.1109/MM.2018.022071134.
- J. Gmys, Heterogeneous cluster computing for many-task exact optimization Application to permutation problems, Ph.D. thesis, Université de Mons / Université de Lille, 2017. URL: https://hal.inria.fr/tel-01652000.
- M. G. Ravetti, C. Riveros, A. Mendes, M. G. Resende, P. M. Pardalos, Parallel hybrid heuristics for the permutation flow shop problem, Annals of Operations Research 199 (2012) 269–284.
- Q.-K. Pan, M. F. Tasgetiren, Y.-C. Liang, A discrete differential evolution algorithm for the permutation flowshop scheduling problem, Computers & Industrial Engineering 55 (2008) 795–816.
- D. Kizilay, M. F. Tasgetiren, Q.-K. Pan, L. Gao, A variable block insertion heuristic for solving permutation flow shop scheduling problem with makespan criterion, Algorithms 12 (2019) 100.
- L. Deroussi, M. Gourgand, S. Norre, New effective neighborhoods for the permutation flow shop problem, Technical Report LIMOS/RR-06-09, LIMOS, Université Clermont Auvergne, 2006. URL: https://hal. archives-ouvertes.fr/hal-00678053/.
- J. Dubois-Lacoste, F. Pagnozzi, T. Stützle, An iterated greedy algorithm with optimization of partial solutions for the makespan permutation flowshop problem, Computers & Operations Research 81 (2017) 160 - 166. URL: http://www.sciencedirect.com/science/article/pii/S030505481630329X. doi:https://doi.org/10.1016/j. cor.2016.12.021.

#### Appendix A. Solutions for benchmark instances

Table A.8: Best-known solutions for instances Ta051-Ta060 (50 jobs / 20 machines). Makespans shown in a box  $(C_{\text{max}})$  are optimal. Bold-faced instance-names indicate that the upper bound is improved and/or that the instance is solved for the first time in this paper.

Inst	old LB-UB $^7$	best $C_{\max}$	Permutation schedule
Ta051	3771-3846	3846	$\begin{array}{cccccccccccccccccccccccccccccccccccc$
Ta052	3668-3704	3699	33 20 41 43 32 38 36 18 39 29 42 17 11 16 13 31 1 50 46 47 37 40 28 14 49 12 45 5 2 23 4 25 15 35 44 19 48 26 24 10 21 30 6 3 8 22 34 7 27 9
Ta053	3591-3640	3640	$\begin{array}{c} 24 \ 4 \ 10 \ 28 \ 21 \ 8 \ 37 \ 46 \ 16 \ 22 \ 31 \ 5 \ 39 \ 2 \ 32 \ 11 \ 25 \ 49 \ 47 \ 20 \ 15 \ 48 \ 26 \ 3 \ 35 \ 17 \ 14 \ 43 \ 27 \ 45 \ 9 \ 1 \ 19 \ 50 \ 30 \ 6 \ 36 \ 34 \\ 29 \ 42 \ 23 \ 33 \ 41 \ 12 \ 7 \ 18 \ 40 \ 44 \ 13 \ 38 \end{array}$
Ta054	3635-3719	3719	$5\ 21\ 11\ 14\ 36\ 30\ 13\ 24\ 12\ 7\ 45\ 19\ 35\ 20\ 31\ 25\ 37\ 3\ 44\ 33\ 32\ 50\ 48\ 43\ 49\ 29\ 46\ 23\ 10\ 40\ 15\ 38\ 9\ 17\ 42\ 22\ 6\ 39\ 26\ 47\ 4\ 27\ 18\ 8\ 2\ 41\ 34\ 1\ 16\ 28$
Ta055	3553-3610	3610	$\begin{array}{c} 40\ 48\ 4\ 2\ 19\ 31\ 50\ 28\ 20\ 49\ 34\ 5\ 23\ 21\ 32\ 25\ 43\ 45\ 44\ 18\ 26\ 36\ 33\ 42\ 27\ 16\ 41\ 14\ 8\ 47\ 39\ 38\ 10\ 6\ 22\ 17\ 30\\ 12\ 13\ 3\ 37\ 9\ 7\ 1\ 46\ 24\ 15\ 29\ 35\ 11 \end{array}$
<i>Ta056</i>	3679	3679	14 37 3 18 8 50 5 42 33 40 4 45 17 27 20 21 13 49 43 11 10 41 24 15 16 19 44 32 26 28 46 1 36 39 47 25 30 7 2 31 23 6 48 22 29 34 9 35 38 12

<sup>&</sup>lt;sup>7</sup>http://mistic.heig-vd.ch/taillard/problemes.dir/ordonnancement.dir/flowshop.dir/best\_lb\_up.txt and other sources.

Ta057	3672-3704	3704	$4\ 23\ 15\ 1\ 12\ 10\ 13\ 20\ 17\ 38\ 2\ 49\ 19\ 8\ 33\ 45\ 11\ 31\ 41\ 22\ 50\ 47\ 21\ 14\ 34\ 30\ 48\ 27\ 39\ 32\ 5\ 29\ 46\ 35\ 40\ 28\ 37\ 25\ 24\ 3\ 7\ 9\ 18\ 42\ 36\ 44\ 6\ 26\ 43\ 16$
Ta058	3627-3691	3691	$\begin{array}{c} 39 \ 32 \ 18 \ 7 \ 4 \ 20 \ 29 \ 31 \ 6 \ 8 \ 48 \ 19 \ 33 \ 12 \ 27 \ 30 \ 38 \ 26 \ 15 \ 36 \ 47 \ 21 \ 35 \ 10 \ 2 \ 17 \ 41 \ 5 \ 9 \ 28 \ 3 \ 25 \ 16 \ 1 \ 24 \ 37 \ 49 \ 42 \\ 45 \ 22 \ 11 \ 50 \ 40 \ 46 \ 13 \ 43 \ 14 \ 44 \ 34 \ 23 \end{array}$
Ta059	3645-3741	3741	$3\ 14\ 8\ 37\ 22\ 32\ 12\ 46\ 16\ 9\ 41\ 30\ 38\ 24\ 10\ 1\ 18\ 17\ 34\ 50\ 28\ 36\ 40\ 29\ 26\ 47\ 6\ 7\ 13\ 27\ 33\ 39\ 23\ 11\ 49\ 45\ 4\ 5\\ 43\ 48\ 21\ 31\ 42\ 19\ 25\ 2\ 20\ 15\ 44\ 35$
Ta060	3696-3756	3755	$\begin{array}{cccccccccccccccccccccccccccccccccccc$

Table A.9: Best-known solutions for instances Ta081-Ta090 (100 jobs / 20 machines). Makespans shown in a box  $(\boxed{C_{\text{max}}})$  are optimal. Bold-faced instance-names indicate that the upper bound is improved and/or that the instance is solved for the first time.

Inst	old LB-UB <sup>8</sup>	LB-UB	Permutation schedule
Ta081	6106-6202	6134- <b>6173</b>	$\begin{array}{c} 54 & 78 & 59 & 74 & 79 & 1 & 83 & 89 & 31 & 3 & 51 & 50 & 80 & 99 & 61 & 25 & 9 & 35 & 76 & 40 & 82 & 70 & 12 & 85 & 5 & 16 & 91 & 81 & 6 & 60 & 56 & 33 & 22 & 10 & 44 & 100 \\ 63 & 65 & 21 & 96 & 28 & 55 & 62 & 86 & 94 & 18 & 24 & 30 & 53 & 20 & 2 & 45 & 47 & 48 & 23 & 27 & 4 & 11 & 41 & 92 & 29 & 88 & 46 & 73 & 64 & 71 & 36 & 57 & 93 & 32 & 67 & 98 \\ 90 & 77 & 37 & 87 & 42 & 26 & 66 & 39 & 95 & 52 & 68 & 58 & 72 & 84 & 34 & 38 & 43 & 69 & 19 & 15 & 14 & 75 & 17 & 97 & 8 & 49 & 13 & 7 \end{array}$
Ta082	6183	6183	$50\ 49\ 95\ 65\ 32\ 27\ 87\ 66\ 80\ 52\ 69\ 90\ 35\ 82\ 72\ 89\ 19\ 31\ 10\ 40\ 14\ 96\ 62\ 79\ 78\ 2\ 33\ 59\ 75\ 93\ 48\ 77\ 13\ 71\ 9\ 70\\ 54\ 22\ 1\ 36\ 5\ 7\ 34\ 84\ 91\ 46\ 68\ 100\ 61\ 98\ 53\ 20\ 47\ 76\ 92\ 58\ 43\ 15\ 45\ 99\ 26\ 23\ 55\ 42\ 73\ 38\ 11\ 4\ 85\ 37\ 86\ 97\\ 74\ 8\ 41\ 51\ 3\ 63\ 64\ 60\ 83\ 30\ 24\ 25\ 56\ 16\ 88\ 67\ 28\ 17\ 6\ 44\ 18\ 21\ 12\ 94\ 29\ 81\ 39\ 57$
Ta083	6252-6271	6252	$\begin{array}{c} 10 \ 41 \ 54 \ 87 \ 67 \ 56 \ 11 \ 86 \ 29 \ 51 \ 76 \ 24 \ 64 \ 42 \ 8 \ 57 \ 37 \ 58 \ 31 \ 23 \ 48 \ 1 \ 4 \ 50 \ 97 \ 63 \ 94 \ 61 \ 88 \ 80 \ 5 \ 46 \ 33 \ 98 \ 28 \ 32 \\ 43 \ 36 \ 47 \ 78 \ 9 \ 40 \ 44 \ 77 \ 2 \ 70 \ 22 \ 72 \ 84 \ 20 \ 81 \ 49 \ 90 \ 91 \ 35 \ 26 \ 69 \ 6 \ 52 \ 21 \ 66 \ 25 \ 7 \ 39 \ 17 \ 85 \ 73 \ 53 \ 12 \ 89 \ 34 \ 3 \ 55 \\ 96 \ 59 \ 27 \ 82 \ 79 \ 75 \ 68 \ 18 \ 15 \ 19 \ 99 \ 71 \ 30 \ 100 \ 13 \ 60 \ 62 \ 16 \ 74 \ 95 \ 38 \ 93 \ 65 \ 45 \ 83 \ 14 \ 92 \end{array}$
Ta084	6254-6269	6254	$\begin{array}{c} 74 \ 98 \ 45 \ 44 \ 25 \ 79 \ 38 \ 57 \ 58 \ 23 \ 67 \ 89 \ 43 \ 29 \ 90 \ 51 \ 88 \ 60 \ 84 \ 50 \ 69 \ 65 \ 1 \ 15 \ 5 \ 71 \ 92 \ 46 \ 95 \ 26 \ 56 \ 96 \ 52 \ 8 \ 7 \ 91 \\ 16 \ 55 \ 86 \ 77 \ 22 \ 78 \ 54 \ 87 \ 64 \ 63 \ 76 \ 32 \ 41 \ 68 \ 11 \ 99 \ 13 \ 59 \ 72 \ 3 \ 47 \ 28 \ 37 \ 70 \ 30 \ 93 \ 31 \ 62 \ 85 \ 6 \ 4 \ 9 \ 73 \ 2 \ 61 \ 81 \ 39 \\ 17 \ 20 \ 35 \ 34 \ 19 \ 94 \ 100 \ 24 \ 42 \ 83 \ 21 \ 10 \ 75 \ 82 \ 66 \ 27 \ 18 \ 12 \ 49 \ 97 \ 48 \ 14 \ 40 \ 53 \ 33 \ 80 \ 36 \end{array}$
Ta085	6262-6314	6270- <b>6285</b>	$\begin{array}{c} 64 \ 10 \ 98 \ 51 \ 50 \ 97 \ 12 \ 32 \ 16 \ 56 \ 14 \ 11 \ 72 \ 30 \ 38 \ 61 \ 70 \ 74 \ 33 \ 85 \ 76 \ 58 \ 62 \ 1 \ 53 \ 69 \ 41 \ 28 \ 37 \ 3 \ 57 \ 52 \ 95 \ 15 \ 17 \ 39 \\ 90 \ 88 \ 94 \ 65 \ 18 \ 2 \ 20 \ 9 \ 46 \ 87 \ 60 \ 71 \ 5 \ 84 \ 58 \ 9 \ 6 \ 4 \ 23 \ 31 \ 21 \ 92 \ 40 \ 86 \ 22 \ 93 \ 82 \ 36 \ 26 \ 63 \ 25 \ 99 \ 55 \ 80 \ 44 \ 66 \ 29 \\ 34 \ 35 \ 49 \ 68 \ 59 \ 42 \ 54 \ 81 \ 13 \ 27 \ 96 \ 7 \ 77 \ 48 \ 100 \ 75 \ 78 \ 84 \ 24 \ 91 \ 83 \ 79 \ 73 \ 43 \ 19 \ 47 \ 67 \end{array}$
Ta086	6302-6364	6307- <b>6331</b>	$\begin{array}{c} 83 \ 32 \ 2 \ 12 \ 21 \ 33 \ 39 \ 92 \ 37 \ 69 \ 1 \ 86 \ 31 \ 82 \ 88 \ 95 \ 67 \ 2 \ 38 \ 25 \ 80 \ 76 \ 71 \ 9 \ 65 \ 55 \ 7 \ 34 \ 10 \ 66 \ 94 \ 23 \ 75 \ 52 \ 58 \ 26 \ 8\\ 99 \ 63 \ 40 \ 60 \ 100 \ 98 \ 81 \ 95 \ 68 \ 48 \ 97 \ 16 \ 45 \ 77 \ 17 \ 20 \ 91 \ 84 \ 6 \ 5 \ 14 \ 62 \ 3 \ 87 \ 35 \ 15 \ 28 \ 57 \ 30 \ 79 \ 46 \ 4 \ 67 \ 13 \ 64 \ 24\\ 36 \ 85 \ 78 \ 27 \ 50 \ 54 \ 74 \ 93 \ 41 \ 70 \ 44 \ 18 \ 53 \ 22 \ 49 \ 11 \ 51 \ 73 \ 19 \ 43 \ 61 \ 29 \ 59 \ 47 \ 96 \ 42 \ 90 \end{array}$
Ta087	6184-6268	6216- <b>6223</b>	$\begin{array}{c} 93\ 85\ 62\ 96\ 95\ 67\ 94\ 32\ 49\ 73\ 27\ 88\ 60\ 19\ 20\ 53\ 16\ 23\ 64\ 84\ 14\ 51\ 98\ 39\ 45\ 48\ 89\ 57\ 33\ 28\ 59\ 12\ 78\ 13\ 42\\ 29\ 43\ 69\ 22\ 90\ 31\ 34\ 91\ 8\ 55\ 36\ 61\ 21\ 77\ 17\ 41\ 52\ 79\ 80\ 65\ 3\ 82\ 71\ 24\ 47\ 11\ 38\ 50\ 72\ 40\ 58\ 100\ 97\ 99\ 9\ 4\\ 7\ 66\ 46\ 6\ 54\ 87\ 18\ 10\ 56\ 30\ 70\ 81\ 15\ 63\ 37\ 25\ 5\ 2\ 1\ 92\ 26\ 74\ 35\ 44\ 83\ 68\ 86\ 76\ 75\\ \end{array}$
Ta088	6315-6401	6331- <b>6385</b>	$\begin{array}{cccccccccccccccccccccccccccccccccccc$
Ta089	6204-6275	6232- <b>6247</b>	$\begin{array}{cccccccccccccccccccccccccccccccccccc$
Ta090	6404-6434	6404	$\begin{array}{c} 83 \ 11 \ 54 \ 1 \ 67 \ 6 \ 24 \ 48 \ 52 \ 77 \ 51 \ 62 \ 100 \ 26 \ 90 \ 3 \ 87 \ 12 \ 38 \ 35 \ 96 \ 20 \ 92 \ 40 \ 60 \ 34 \ 70 \ 43 \ 21 \ 27 \ 78 \ 36 \ 84 \ 10 \ 65 \ 47 \\ 14 \ 81 \ 94 \ 32 \ 74 \ 31 \ 25 \ 98 \ 69 \ 86 \ 95 \ 56 \ 46 \ 15 \ 37 \ 89 \ 99 \ 4 \ 68 \ 72 \ 5 \ 82 \ 75 \ 80 \ 88 \ 29 \ 50 \ 97 \ 13 \ 71 \ 7 \ 19 \ 2 \ 59 \ 41 \ 91 \\ 61 \ 9 \ 23 \ 45 \ 42 \ 33 \ 22 \ 85 \ 49 \ 18 \ 58 \ 39 \ 16 \ 30 \ 17 \ 79 \ 64 \ 57 \ 76 \ 8 \ 55 \ 63 \ 44 \ 66 \ 73 \ 28 \ 53 \ 93 \end{array}$

Table A.10: Best-known solutions for instances Ta101-Ta110 (200 jobs / 20 machines). Makespans shown in a box  $(\boxed{C_{\text{max}}})$  are optimal. Bold-faced instance-names indicate that the upper bound is improved and/or that the instance is solved for the first time.

Inst	old LB-UB	LB-UB	Permutation schedule
Ta101	11152-11195	11158	$\begin{array}{c} 83 \ 151 \ 170 \ 94 \ 138 \ 89 \ 78 \ 137 \ 163 \ 152 \ 166 \ 140 \ 124 \ 61 \ 95 \ 42 \ 111 \ 19 \ 121 \ 62 \ 76 \ 24 \ 198 \ 33 \ 188 \ 26 \ 131 \ 96 \ 109 \\ 160 \ 126 \ 120 \ 59 \ 69 \ 113 \ 56 \ 136 \ 123 \ 93 \ 66 \ 22 \ 81 \ 13 \ 144 \ 67 \ 146 \ 178 \ 150 \ 28 \ 57 \ 103 \ 130 \ 48 \ 9 \ 125 \ 14 \ 187 \ 105 \\ 133 \ 85 \ 184 \ 5 \ 147 \ 194 \ 27 \ 135 \ 49 \ 186 \ 46 \ 7 \ 107 \ 142 \ 148 \ 162 \ 36 \ 79 \ 129 \ 88 \ 158 \ 2 \ 143 \ 91 \ 122 \ 80 \ 155 \ 47 \ 34 \ 12 \\ 54 \ 40 \ 35 \ 182 \ 25 \ 44 \ 106 \ 72 \ 100 \ 101 \ 156 \ 51 \ 43 \ 39 \ 102 \ 52 \ 180 \ 149 \ 189 \ 153 \ 168 \ 173 \ 157 \ 139 \ 70 \ 3 \ 119 \ 169 \ 77 \\ 32 \ 199 \ 175 \ 16 \ 134 \ 41 \ 18 \ 184 \ 176 \ 29 \ 110 \ 41 \ 71 \ 171 \ 116 \ 18 \ 164 \ 127 \ 38 \ 161 \ 73 \ 102 \ 0 \ 98 \ 177 \ 74 \ 50 \ 6 \ 31 \\ 21 \ 58 \ 190 \ 158 \ 77 \ 195 \ 104 \ 91 \ 81 \ 172 \ 37 \ 128 \ 132 \ 155 \ 197 \ 30 \ 179 \ 23 \ 112 \ 55 \ 167 \ 141 \ 97 \ 196 \ 108 \ 200 \ 92 \ 63 \\ 53 \ 68 \ 118 \ 45 \ 90 \ 191 \ 159 \ 185 \ 117 \ 114 \ 115 \ 154 \ 193 \ 65 \ 174 \ 60 \ 145 \ 86 \ 183 \ 44 \ 192 \ 82 \end{array}$

<sup>&</sup>lt;sup>8</sup>http://mistic.heig-vd.ch/taillard/problemes.dir/ordonnancement.dir/flowshop.dir/best\_lb\_up.txt and other sources.

Ta102	11143-11203	11152-11160	$\begin{array}{c} 56 \ 184 \ 171 \ 11 \ 25 \ 163 \ 54 \ 169 \ 50 \ 118 \ 149 \ 132 \ 60 \ 91 \ 19 \ 94 \ 179 \ 151 \ 119 \ 155 \ 92 \ 45 \ 176 \ 13 \ 49 \ 26 \ 57 \ 74 \ 32 \ 168 \\ 48 \ 128 \ 16 \ 28 \ 113 \ 159 \ 178 \ 173 \ 138 \ 31 \ 105 \ 197 \ 52 \ 156 \ 146 \ 111 \ 58 \ 96 \ 15 \ 122 \ 47 \ 144 \ 134 \ 30 \ 182 \ 103 \ 152 \ 69 \ 38 \\ 185 \ 150 \ 5 \ 77 \ 116 \ 183 \ 187 \ 100 \ 174 \ 88 \ 181 \ 8 \ 43 \ 84 \ 162 \ 41 \ 170 \ 108 \ 59 \ 193 \ 4 \ 23 \ 115 \ 107 \ 20 \ 17 \ 148 \ 80 \ 78 \ 104 \\ 35 \ 157 \ 186 \ 166 \ 70 \ 29 \ 120 \ 175 \ 136 \ 114 \ 97 \ 65 \ 114 \ 93 \ 24 \ 9 \ 66 \ 51 \ 192 \ 195 \ 42 \ 142 \ 95 \ 129 \ 39 \ 135 \ 154 \ 188 \ 14 \\ 190 \ 167 \ 68 \ 137 \ 193 \ 193 \ 130 \ 189 \ 34 \ 71 \ 76 \ 158 \ 99 \ 10 \ 161 \ 147 \ 62 \ 143 \ 75 \ 124 \ 172 \ 177 \ 36 \ 121 \ 98 \ 64 \ 72 \\ 191 \ 6 \ 125 \ 2 \ 110 \ 160 \ 21 \ 55 \ 63 \ 102 \ 79 \ 85 \ 131 \ 200 \ 27 \ 164 \ 123 \ 101 \ 22 \ 199 \ 81 \ 40 \ 141 \ 126 \ 90 \ 165 \ 61 \ 86 \ 83 \ 18 \\ 127 \ 117 \ 196 \ 109 \ 145 \ 73 \ 7 \ 37 \ 153 \ 12 \ 140 \ 82 \ 106 \ 194 \ 133 \ 87 \ 89 \ 53 \ 67 \ 3 \ 44 \ 180 \end{array}$
Ta107	11337-11360	11337	$\begin{array}{c} 168\ 200\ 190\ 66\ 175\ 10\ 44\ 109\ 65\ 161\ 23\ 141\ 102\ 193\ 182\ 27\ 125\ 166\ 68\ 140\ 28\ 9\ 59\ 3\ 99\ 83\ 165\ 89\ 57\ 159\\ 90\ 163\ 149\ 171\ 111\ 117\ 18\ 154\ 25\ 194\ 98\ 131\ 87\ 64\ 136\ 4\ 196\ 138\ 169\ 164\ 75\ 19\ 91\ 80\ 129\ 181\ 62\ 45\ 124\\ 137\ 110\ 74\ 100\ 17\ 47\ 50\ 156\ 184\ 143\ 70\ 84\ 56\ 37\ 78\ 14\ 32\ 142\ 35\ 72\ 86\ 77\ 105\ 42\ 112\ 157\ 151\ 167\ 123\ 67\\ 20\ 33\ 95\ 144\ 51\ 76\ 63\ 183\ 8\ 144\ 85\ 24\ 128\ 6\ 82\ 46\ 153\ 39\ 31\ 88\ 93\ 61\ 81\ 145\ 54\ 162\ 197\ 52\ 107\ 172\ 139\ 58\\ 133\ 81\ 18\ 158\ 189\ 94\ 134\ 185\ 179\ 71\ 01\ 150\ 11\ 91\ 180\ 177\ 11\ 135\ 127\ 178\ 60\ 148\ 96\ 195\ 115\ 69\ 119\ 30\\ 147\ 73\ 15\ 49\ 1\ 48\ 55\ 130\ 132\ 13\ 176\ 40\ 53\ 113\ 121\ 41\ 92\ 188\ 198\ 5\ 34\ 71\ 170\ 79\ 104\ 186\ 36\ 106\ 174\ 155\\ 152\ 16\ 97\ 160\ 26\ 146\ 126\ 187\ 12\ 43\ 22\ 122\ 173\ 29\ 103\ 2\ 199\ 116\ 108\ 192\ 120\\ \end{array}$
Ta108	11301-11334	11301	$ \begin{array}{c} 52 \ 192 \ 105 \ 39 \ 30 \ 196 \ 76 \ 6 \ 121 \ 136 \ 112 \ 157 \ 21 \ 11 \ 200 \ 10 \ 191 \ 91 \ 73 \ 102 \ 155 \ 61 \ 24 \ 174 \ 142 \ 167 \ 28 \ 119 \ 129 \\ 96 \ 126 \ 62 \ 182 \ 87 \ 149 \ 44 \ 74 \ 86 \ 194 \ 32 \ 133 \ 26 \ 115 \ 139 \ 54 \ 188 \ 114 \ 88 \ 137 \ 154 \ 148 \ 98 \ 27 \ 95 \ 124 \ 64 \ 198 \ 17 \ 72 \\ 123 \ 199 \ 146 \ 7 \ 93 \ 122 \ 55 \ 56 \ 173 \ 140 \ 164 \ 42 \ 2 \ 49 \ 165 \ 18 \ 92 \ 159 \ 63 \ 29 \ 153 \ 113 \ 107 \ 111 \ 169 \ 131 \ 67 \ 8 \ 47 \ 179 \\ 187 \ 117 \ 82 \ 75 \ 15 \ 71 \ 162 \ 104 \ 145 \ 161 \ 1 \ 41 \ 181 \ 48 \ 90 \ 100 \ 13 \ 79 \ 180 \ 183 \ 20 \ 77 \ 59 \ 40 \ 189 \ 166 \ 135 \ 84 \ 118 \ 178 \\ 35 \ 147 \ 32 \ 35 \ 154 \ 120 \ 133 \ 154 \ 120 \ 133 \ 154 \ 161 \ 131 \ 158 \ 170 \ 101 \ 51 \ 66 \\ 134 \ 193 \ 65 \ 89 \ 43 \ 168 \ 153 \ 37 \ 177 \ 138 \ 25 \ 147 \ 78 \ 03 \ 83 \ 68 \ 45 \ 53 \ 116 \ 69 \ 57 \ 94 \ 168 \ 160 \ 60 \ 58 \\ 185 \ 4 \ 109 \ 197 \ 33 \ 176 \ 186 \ 110 \ 106 \ 14 \ 190 \ 97 \ 108 \ 156 \ 127 \ 81 \ 150 \ 80 \ 152 \ 99 \ 70 \end{array}$
Ta109	11145-11192	11146	$\begin{array}{c} 55\ 10\ 166\ 190\ 32\ 199\ 19\ 23\ 25\ 101\ 108\ 77\ 106\ 72\ 111\ 37\ 170\ 176\ 57\ 4\ 91\ 6\ 21\ 100\ 70\ 29\ 123\ 16\ 17\ 79\ 121\\ 41\ 198\ 27\ 103\ 47\ 194\ 120\ 74\ 69\ 186\ 113\ 38\ 61\ 196\ 175\ 116\ 68\ 181\ 76\ 177\ 126\ 185\ 86\ 136\ 28\ 83\ 197\ 132\ 3\\ 112\ 167\ 75\ 154\ 54\ 139\ 169\ 163\ 12\ 60\ 153\ 80\ 157\ 9\ 109\ 89\ 133\ 39\ 155\ 178\ 141\ 88\ 191\ 43\ 44\ 125\ 59\ 53\ 137\\ 31\ 81\ 118\ 149\ 48\ 143\ 7\ 127\ 182\ 97\ 193\ 33\ 62\ 35\ 49\ 90\ 52\ 200\ 195\ 184\ 104\ 102\ 188\ 95\ 46\ 187\ 159\ 66\ 15\ 42\\ 140\ 147\ 65\ 128\ 51\ 83\ 138\ 56\ 32\ 61\ 179\ 212\ 9\ 156\ 115\ 142\ 34\ 24\ 144\ 161\ 192\ 165\ 22\ 127\ 24\ 57\ 31\ 89\ 162\\ 131\ 150\ 107\ 138\ 105\ 8\ 180\ 171\ 51\ 18\ 119\ 87\ 96\ 146\ 78\ 99\ 82\ 36\ 114\ 67\ 56\ 164\ 98\ 122\ 14\ 93\ 134\ 64\ 94\ 1\ 152\\ 110\ 160\ 151\ 168\ 158\ 174\ 84\ 173\ 50\ 71\ 145\ 30\ 130\ 40\ 124\ 148\ 20\ 117\ 58\ 92\ 135\\ \end{array}$

Table A.11: Improved upper bounds and optimal makespans for VFR-small instances. Makespans shown in a box  $(C_{max})$  are optimal. Bold-faced instance-names indicate that the upper bound is improved and/or that the instance is solved for the first time (reference UB (Vallada et al., 2015))

Instance	$C_{\max}$	Instance	$C_{\max}$	Instance	$C_{\max}$	Instance	$C_{\max}$
$30_{-}15_{-}1$	2378	40_15_1	3004	$50_{-}15_{-}1$	3305	60_15_1	3926
$30_{-}15_{-}2$	2317	$40_{-15_{-2}}$	2816	$50_{-1}5_{-2}$	3342	$60_{-15_{-2}}$	3865
30_15_3	2304	40_15_3	2904	50_15_3	3292	60_15_3	3859
$30_{-}15_{-}4$	2444	$40_{-15_{-4}}$	2915	$50_{-}15_{-}4$	3510	$60_{-15}_{-4}$	3692
$30_{15}5$	2421	40_15_5	2941	$50_{-}15_{-}5$	3332	$60_{15}5$	3858
30_15_6	2306	40_15_6	2804	$50_{-}15_{-}6$	3341	60_15_6	3868
$30_{-}15_{-}7$	2316	40_15_7	2863	$50_{-1}5_{-7}$	3475	$60_{-}15_{-}7$	3791
30_15_8	2366	40_15_8	2896	50_15_8	3420	60_15_8	3727
30_15_9	2259	40_15_9	2705	$50_{-}15_{-}9$	3194	60_15_9	3784
30_15_10	2385	40_15_10	2945	$50_{-}15_{-}10$	3394	60_15_10	3882
30_20_1	2643	40_20_1	3317	50_20_1	3683	60_20_1	4144
30_20_2	2835	40_20_2	3224	50_20_2	3704	60_20_2	4274
30_20_3	2783	40_20_3	3224	50_20_3	3773	60_20_3	4341
$30_20_4$	2680	$40_{-2}0_{-4}$	3227	$50_{-2}0_{-4}$	3702	$60_20_4$	4175
30_20_5	2672	40_20_5	3050	50_20_5	3622	60_20_5	4180
30_20_6	2715	40_20_6	3184	50_20_6	3779	60_20_6	4184
30_20_7	2712	40_20_7		50_20_7	3689	60_20_7	4251
30_20_8	2812	40_20_8	3261	50_20_8	3775	60_20_8	4171
30_20_9	2795	40_20_9	3332	50_20_9	3799	60_20_9	4198
30_20_10	2805	40_20_10	3115	$50_{-20_{-}10}$	3756	60_20_10	4186

Table A.12: Improved upper bounds and optimal makespans for VFR-large instances. Makespans shown in a box  $(C_{max})$  are optimal. Bold-faced instance-names indicate that the upper bound is improved and/or that the instance is solved for the first time (reference UB from (Vallada et al., 2015))

Instance	$C_{\max}$	Instance	$C_{\max}$	Instance	$C_{\max}$	Instance	$C_{\max}$
100_20_1	6121	200_20_1	11181	300_20_1	15996	400_20_1	20952
$100_{2}0_{2}$	6224	200_20_2	11254	300_20_2	16409	400_20_2	21346

$100_{-20_{-3}}$	6157	$200_{-}20_{-}3$	11233	300_20_3	16010	400_20_3	21379	
$100_{2}0_{4}$	6173	200_20_4	11090	300_20_4	16052	400_20_4	21125	
$100_{2}0_{5}$	6221	$200_{-}20_{-}5$	11076	300_20_5	21399	400_20_5	16245	
$100_{-20_{-5}}$	6247	200_20_6	11208	300_20_6	16021	400_20_6	21075	
100_20_7	6358	200_20_7	11266	300_20_7	16188	400_20_7	21507	
100_20_8	6023	200_20_8	11041	300_20_8	16287	400_20_8	21198	
100_20_9	6286	200_20_9	11008	300_20_9	16203	400_20_9	21236	
100_20_10	6048	200_20_10	11193	300_20_10	16780	400_20_10	21456	
600_20_5	31323	800_20_7	41342					_