

Diversity dynamics of Devonian terrestrial palynofloras from China: Regional and global significance

Zhen Shen, Claude Monnet, Borja Cascales-Miñana, Yiming Gong, Xianghong

Dong, David M Kroeck, Thomas Servais

▶ To cite this version:

Zhen Shen, Claude Monnet, Borja Cascales-Miñana, Yiming Gong, Xianghong Dong, et al.. Diversity dynamics of Devonian terrestrial palynofloras from China: Regional and global significance. Earth-Science Reviews, 2020, 200, pp.102967. 10.1016/j.earscirev.2019.102967. hal-03034272

HAL Id: hal-03034272 https://hal.science/hal-03034272

Submitted on 2 Sep 2021

HAL is a multi-disciplinary open access archive for the deposit and dissemination of scientific research documents, whether they are published or not. The documents may come from teaching and research institutions in France or abroad, or from public or private research centers. L'archive ouverte pluridisciplinaire **HAL**, est destinée au dépôt et à la diffusion de documents scientifiques de niveau recherche, publiés ou non, émanant des établissements d'enseignement et de recherche français ou étrangers, des laboratoires publics ou privés.

Diversity dynamics of Devonian terrestrial palynofloras from China: Regional and global significance

- 3
- 4 Zhen Shen^{a, b}, Claude Monnet^b, Borja Cascales-Miñana^b, Yiming Gong^{a,*}, Xianghong Dong^c, David M. Kroeck^b, Thomas Servais^b

6

- 7 ^a State Key Laboratory of Biogeology and Environmental Geology, School of Earth Sciences,
- 8 China University of Geosciences, Wuhan 430074, China
- 9 ^bUniversité de Lille, CNRS, UMR 8198 Evo-Eco-Paleo, F-59000 Lille, France
- 10 c State Key Laboratory of Freshwater Ecology and Biotechnology, Institute of Hydrobiology,
- 11 Chinese Academy of Sciences, Wuhan 430072, China
- 12
- 13 *Corresponding author.
- 14 *Email address*: <u>ymgong@cug.edu.cn</u>(Y.M. Gong)

15

16 Abstract

18	The microfossil-based pattern of the Devonian land plants of China is revised and discussed based
19	on a newly comprehensive dataset. Such dataset compiles the chronostratigraphical distribution of
20	1677 species belonging to190 genera of spores and pollen from the primary literature, which
21	recovers the fossil history of Chinese terrestrial palynofloras. From this, we describe the patterns
22	and biodiversity dynamics using both range-based and occurrence-based data to illustrate the main
23	fluctuations of Devonian taxonomic richness, including rarefaction for filtering out uneven
24	sampling. Results show that the apparent terrestrial palynofloral diversity of China increases

25	progressively from the early to mid-Devonian, with a genuine Givetian peak followed by a plateau
26	persisting during the Late Devonian. Results further suggest that sampling effects may strongly
27	influence the perception of biodiversity trends of China, as well as that the observed Late
28	Devonian taxonomic diversification may have been greatly overestimated. Compiled evidence is
29	discussed on the light of the global evolution of marine-terrestrial ecosystems. We hypothesize
30	that the rise of Devonian floras may have played a remarkable role in an oceanic oxygenation
31	event during this Period.
32	
33 34	Keywords: Miospores, Palaeobiodiversity, China, Devonian, Climate change
35 36	1. Introduction
37	
38	The approximately 60 million years long Devonian Period is characterized by
39	major changes in both terrestrial and marine biospheres (Algeo and Scheckler, 1998;
40	Cohen et al., 2013). Such changes were triggered possibly by the appearance and the
41	diversification of earliest forests, which has been considered as the 'greening of Earth
42	surface' (Giesen and Berry, 2013), and by the blooms of nektonic animals (e.g. free-
43	swimming cephalopods) in the oceans, which have been related to the 'mid-
44	Palaeozoic predator revolution' (Signor and Brett, 1984; Brett, 2003) or the
45	'Devonian Nekton Revolution' (Klug et al., 2010).
46	The Devonian Period was also crucial time of plant evolution, with plant
47	palynomorph diversities (see e.g. Fig. 1) increasing steadily during the entire
48	Devonian (see e.g. Traverse, 2007 and references therein). The land plant
49	microfossils, which are much more abundant and widespread than land plant

megafossils, are generally found not only in terrestrial deposits but also in near shore marine strata, and there, mixed with other palynomorphs and also with marine macrofossils, allowing accurate dating (e.g. Streel et al., 2000). This evidence has proven to be extremely useful in solving palaeogeographical, palaeoenvironmental, and biostratigraphical questions, particularly in Palaeozoic strata (e.g. Streel et al., 2000).

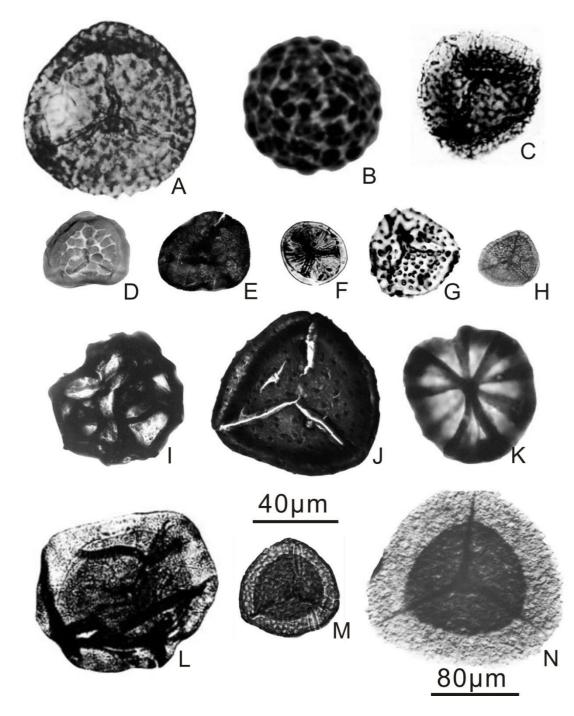


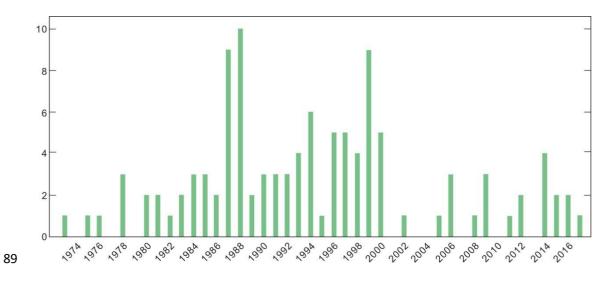
Fig. 1 Photomicrographs of some Devonian spores. Magnification for (A)–(M) indicated by scale
bar under 40μm, and the (N) indicated by scale bar under 80μm. A, *Cymbosporites magnificus*(McGregor) McGregor and Camfield, 1982, Givetian to Frasnian. B, *Verrucosisporites nitidus*Playford, 1964, Famennian. C, *Cristatisporites triangulates* (Allen) McGregor and Camfield,
1982, Famennian. D, *Clivosispora verrucata* McGregor, 1973, Pragian to Emsian. E,

63 Apiculiretusispora plicata (Allen) Streel, 1967, Emsian. F, Emphanisporites epicautus Richardson and Lister, 1969, Lochkovian. G., Streelispora newportensis (Chaloner and Streel) Richardson and 64 65 Lister, 1969, Lochkovian. H, Rugospora flexuosa (Juschko) Streel in Becker et al., 1974, 66 Famennian. I, Knoxisporites literatus (Waltz) Playford, 1963, Famennian. J, Indotriradiates explanatus (Luber) Playford, 1991, Famennian. K, Emphanisporites annulatus McGregor, 1961, 67 Emsian. L, Rhabdosporites langii (Eisenack) Richardson, 1960, Eifelian/Givetian. M, Retispora 68 lepidophyta (Kedo) Playford, 1976, Famennian. N, Grandispora velata (Eisenack) Playford, 1971, 69 70 Eifelian. See Appendix B for the source of each image.

71

Although the first paper concerning palynology in China was already published in 72 73 the 1930s (Ding, 1938), more intense palynological investigations were not performed before the 1950s (Hsü, 1950; Wang, 2009). Since then, especially after the early 74 1970s, more than 100 scientific articles dealing with Devonian palynomorphs in 75 China have been published. It should be noted that most results on Devonian 76 microfossils from China were published in Chinese, with only very few papers 77 submitted to international journals. The period between the 1970s to the 1990s was 78 the most active interval for Devonian palynological research in China (Fig. 2). 79 Although the taxonomic investigation and/or the biostratigraphical use of Devonian 80 81 palynolomorphs from China were extensively reported, very few studies summarized systematically such records (e.g. Gao, 1981; Xiong et al., 2013; Ouyang et al., 2017). 82 In additions, discussions of the relationships between plant megafossil and/or 83 microfossil diversity trajectories as well as the biotic-abiotic factors remain rare. More 84

recently, a monograph on Late Palaeozoic spores and pollen from China has been
published by Ouyang et al. (2017). This latter work is a compilation of the taxonomic
information extracted from the literature and it provides an essential synthesis for
Upper Palaeozoic palynological research of China.



90 Fig. 2 Publication rate of articles (between 1970 and 2017) used herein for the diversity analysis
91 of Devonian terrestrial palynofloras of China.

92

Although a number of papers have been published in recent years concerning the plant diversity dynamics of Devonian megafossils and spores (Knoll et al., 1984; Raymond and Metz, 1995; Wang et al., 2010; Gutak et al., 2011; Xiong et al., 2013), there are only few studies that have corrected the effects of sampling bias. Furthermore, a debate of the evolution of Devonian terrestrial biodiversities is still ongoing (see e.g. Cascales-Miñana, 2016, references included).

In addition to a detailed overview on the progress of Chinese studies on Devonian
terrestrial palynofloras, the present work is mainly focused on the plant microfossilbesed diversity patterns via a sample-based rarefaction analysis. The new compilation

102 of terrestrial palynofloras presented herein, contains all spore and pollen data recorded 103 between the latest Silurian and the earliest Carboniferous from different regions of 104 China. This survey has yielded an inventory of 84 selected publications that 105 demonstrated sufficient chronostratigraphical information to calibrate the occurrences 106 of terrestrial palynofloral at the stage level, in order to identify the main biodiversity 107 changes and outline their interactions with biotic and abiotic factors.

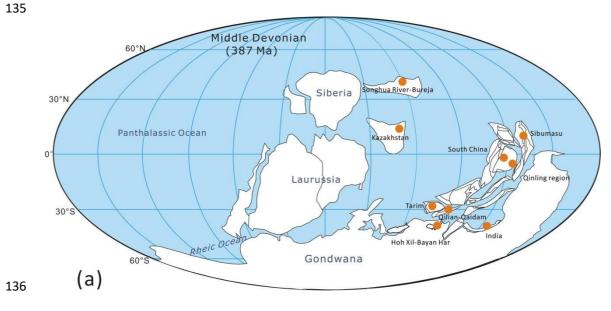
108108

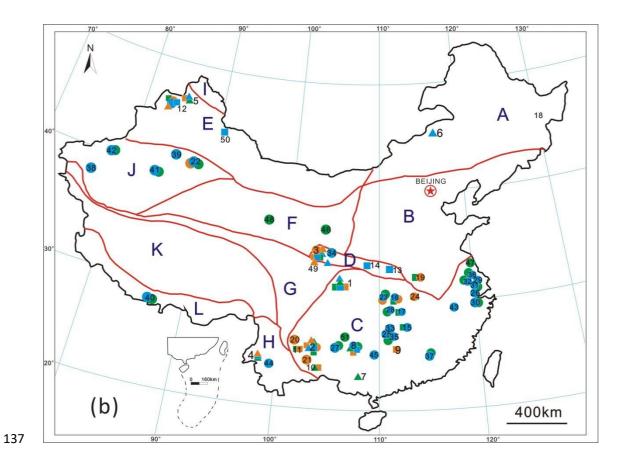
109 2. The latest Silurian–earliest Carboniferous terrestrial palynofloras of China 110110

Currently, China is an amalgam of terranes (Fig. 3a) that during the Devonian 111 were spreaded across the Palaeo-Asian Ocean, including a series of volcanic arcs that 112 were intermittently linked through Siberia and Kazakhstan (Xiao and Santosh, 2014). 113 Many Devonian outcrops are widely exposed in South China, NW China, and NE 114 China, but not in the North China Platform that was uplifted between the Middle 115 116 Ordovician and the Early Carboniferous, with only scattered marine records in its southern margin (Ma et al., 2009). On the basis of tectonic, stratigraphical and 117 118 palaeontological informations, the following regions of China can be recognized during the Devonian (Fig. 3b; Liao and Ruan, 2003) : (1) Junggar region (Kazakhstan 119 120 plate), (2) Hinggan region (Songhua River-Bureja plate), (3) Tarim region (Tarim 121 plate), (4) Qilian-Qaidam region (Qilian-Qaidam plate), (5) Qinling region, (6) South 122 China region (South China plate), (7) Western Yunnan region (Sibumasu plate) and (8) Himalaya region (India plate). From all these areas, South China has provided the 123

124 large majority of published studies on Devonian palynomorphs (Appendix A).

125 Figure 4 depicts the Devonian stratigraphical framework of selected areas of China. In addition to the 84 references (Fig. 5) used for the miospore diversity 126 127 analysis, other references without detailed statistical significance are also listed in the present study. These publications provide a mass of supplementary information, from 128 numerous additional fossil localities (Bharadwoj et al., 1973; Lu, 1980b, 1994b; Gao, 129 1981, 1987, 1988c, 1988d, 1988e, 1989b, 1991b, 1991c, 1999b; Ye, 1986; Gao and 130 131 Liu, 1988; Ouyang and Chen, 1989; Pei, 1992; Zhu and Zhan, 1996; Zhu and Zhao, 1998; Zhu et al., 1999; Ouyang, 2000; Su and Huang, 2000; Wang, 2001; Zhang, 132 2006; Zhu et al., 2015). 133





138 Fig. 3 (a) Devonian palaeogeographical map (modified from Boucot et al., 2013) showing the 139 location of the plates where Chinese terrestrial palynofloras have been recorded. (b) Reported 140 terrestrial palynofloral localities from the Pridolian to the Tournaisian on the map of China, 141 superimposed by the palaeoplate boundaries (modified from Ma et al., 2009). A: Songhua River-142 Bureja plate; **B**: North China plate; **C**: South China plate; **D**: Qinling Region; **E**: Kazakhstan plate; 143 F: Qilian-Qaidam plate; G: Hoh Xil-Bayan Har plate; H: Sibumasu plate; I: Siberia plate; J: Tarim 144 plate; K: Tibet plate; L: India plate. Various symbols represent the stages from the Pridolian to the 145 Tournaisian (see Appendix B for detail).

System		Series	Stage	South central Guangxi (7)	Eastern Yunnan (2)	Jia	uth of ngsu 31)	Western Hubei,(16) Northwest Hunan(17)	Zhejiang	Southern Guizhou (8)	Western Yunnan (4)	Central Hunan (33)	Jiangxi (37)	Heilong -jiang (18)	Western Qinling (3,34)	Tarim, Xinjiang (38,42)	Jungar, Xinjiang (5,12)	Inner- Mongolia (6)	Nyalam, Tibet (40)	Series	Sichuan (1)
Ca	N	Иi.	Γou.																		
			Fa.	Rongxian	Zhaijieshan	Б	Leigu- tai	Tizikou Xiejingsi	Xihu	g Yaoleng a ae ng ae				9	Doushi -shan	Bachu Ganmu -like Qizilafu Dong- hetang	Honggu leleng	Angeeryin -wula	Zhangdong	per	Maoba Shawozi
	3	Upper	Fr.	Gubi	? Yidade	Wutong	Guan shan	and the second second		Nangcheng po Zhewang	Heyuan	-shan Shetian -qiao	Zhongpeng	1	Cakuo -tai		Zhulu -mute	Cailun -guoshao		Idn	Xiaolingpo Tuqiaozi
evonian		e	Gi.	Mintang	etuo -tss Shuang shuanghe Haikou			Yuntaiguan		Dushan	-zhai Malutang	Qiziqiao Tiaoma	Yunshan	Taotudingz Upper	Xiawu Xiat		Hujiersaite Zhifang	Taerba -gete	Boqu group	Middle	Guanwu -shan Jinbaoshi
Devi		Middle	Ei.	Najiao	Chuan -dong					Bangzhai Longdong	Xibiantang	-jian Banshan		Heitai Lower Upi	Lure	2	Chagan -shan Wuersu	Wenduer aobaote			Yangmaba Ertaizi
	F		Em.	Yujiang	Pojiao D group (ujia hong nghua an					Shujiaping Upper	Shabajiao	Yuankou		Xinzhong-	Dangduo Gala		Leies Mang	Aobaoting	au	ower	Xiejiawan Ganxi Bailiuping
		Lower	Pr.	Nagaoling Lianhua- shan	Posongchong P Cuifengshan gru Cuifengshan gru Min n- Min n					a lower	Wangjiacun Xiangyangsi				Upper Putonggou Lower Putonggou		Hebukes Wutu 6 M	Barun tehua	Liangquan	Lo	Guanshanpo Guanyinmiao Muerchang Guixi
.46 ^{si}		Pri			III Foun																

Fig. 4 Devonian stratigraphical framework of selected section areas from China. The 147 148 representative locality numbers are the same as used in Fig. 3b. Stratigraphical information from: 149 South central Guangxi (Cheng and Hou, 2000; Pan et al., 1978); Eastern Yunnan (Xu and Gao, 150 1991, 1994; Wang, 1994); South of Jiangsu (Cheng and Hou, 2000); Western Hubei and Northeast 151 Hunan (Pan et al., 1978; Feng, 1984; Gao and Zhong, 1984); Western Zhejiang (Cheng and Hou, 152 2000); Southern Guizhou (Pan et al., 1978; Gao and Hou, 1975); Western Yunnan (Gao, 1999a); 153 Central Hunan (Wang, 1996; Geology and mineral bureau of Hunan, 1988); Jiangxi (Pan et al., 154 1978; Wen and Lu, 1993); Heilongjiang (Ouyang, 1984); Western Qinling (Cao et al., 1984; Su and Huang, 2000); Tarim, Xinjiang (Zhu, 1998; Zhu et al., 2000); Junggar, Xinjiang (Gong and 155 156 Zong, 2015; Geology and mineral bureau of Xinjiang Uygur autonomous region, 1982); Inner 157 Mongolia (Gao, 1996a); Nyalam, Tibet (Gao, 1983a, 1986); Longhuashan, Sichuan (Hou et al., 158 1988). Si.: Silurian; Pri.: Pridoli Series (Pridolian stage). 159159 160160 161 2.1. Pridoli (Late Silurian) 162162

Six papers concern spore taxa from the Pridolian stage (latest Silurian Pridoli
Series) (Gao, 1993, 1996b; Gao and Ye, 1987; Fang et al., 1994; Tian and Zhu, 2009;

Tian et al., 2011). In Junggar, Gao (1993) reported Late Silurian–Early Devonian 165 miospores, together with few acritarchs and chitinozoans from the Shaerbuerti 166 mountain, Western Junggar (Fig. 3b, location 12). Four miospore zones were 167 established on the basis of the distribution regularities and evolutionary features. In 168 ascending order, they are Synorisporites dittonensis-Apiculiretusispora spicula (DS); 169 170 *Emphanisporites micronatus–Streelispora newportensis* (MN); Chelinospora cassicula–Perotriletes subitus (CS); Grandispora sp.–Apiculatasporites microconus 171 (CM), the Silurian-Devonian boundary (SDB) being placed between the DS and MN 172 miospore zones. In western Yunnan, Gao (1996b) described sixty-five spore and 173 acritarch species from Silurian-Early Devonian levels from the Niushiping, 174 Xiangyangsi, and Wangjiacun formations in Shidian, west Yunnan (Fig. 3b, location 175 4). Three spore assemblage zones were established in ascending order: 176 (SN. 177 Apiculiretusispora spicula–Emphanisporites neglectus Late Silurian), Synorisporites verrucatus-Streelispora newportensis (VN, Early Devonian), and 178 179 Breconisporites breconensis-Cymbosporites dittonensis (BD, Early Devonian). In western Qinling, Gao and Ye (1987) documented the first time the spore assemblages 180 181 from the Late Silurian-Devonian time interval, including 47 spore genera and a few acritarchs and scolecodonts from Diebu, Gansu and Ruoergai, Sichuan. In eastern 182 183 Yunnan (Fig. 3b, location 2), Fang et al. (1994) identified some spore taxa from the Yulongsi Formation and discussed the geological age of this formation from Qujing, 184 185 Yunnan. The authors argued that the SDB should be at the top of the Yulongsi Formation or at the base of the Xiaxishancun Formation. Subsequently, Tian and Zhu 186

(2009) and Tian et al. (2011) reported the new discoveries of the Late Silurian–Middle 187 188 Devonian interval from eastern Yunnan. Four spore assemblage zones from the Late Silurian to the Early Devonian were proposed in ascending stratigraphical order: 189 190 Ambitisporites dilutus-Apiculiretusispora synorea (DS; late Ludfordian to early Pridolian); Synorisporites verrucatus–Apiculiretusispora plicata (VP; Pridolian); 191 192 *Apiculiretusispora minuta–Leiotriletes* (MO; Lochkovian), and ornatus 193 Verrucosisporites polygonalis–Dibolisporites wetteldorfensis (PW; Pragian) (Tian et al., 2011). 194

195

100	\mathbf{r}	E	D	
196	$\angle . \angle .$	Early	ν	evonian

197

There are a total of 22 papers discussing Early Devonian spores from China (e.g. Gao and Hou, 1975; Lu and Ouyang, 1976; Gao, 1978, 1983b, 1984, 1988a, 1993, 1996a, 1996b, 1997; Pan et al., 1978; Lu, 1980a; Gao and Ye, 1987; Gao and Wang, 1990; Fang et al., 1994; Wang, 1994; Tian and Zhu, 2005, 2009; Huang, 2009; Tian et al., 2011; Wellman et al., 2012; Huang et al., 2016). The records that have been mentioned above are no longer discussed in detail in the following paragraphs.

205 2.2.1. South China region

A total of 17 publications deal with Early Devonian miospore assemblages. The research area concentrates on the Guizhou, Yunnan, Guangxi, Sichuan, and Hunan provinces. In Guizhou, two papers were published: Gao and Hou (1975) and Gao (1983b) studied the Lower to the Middle Devonian spore assemblages from southern Guizhou (Fig. 3b, locations 8 and 27), and distinguished four assemblage zones. As a
result, the Danlin Formation was considered Pragian-Emsian in age, and the
Longdongshui Formation was attributed to the early Middle Devonian.

213 The Lower Devonian strata of eastern Yunnan have received wide attention for their non-marine to marine sediments. The studied strata dealing with Lower 214 Devonian spore assemblages are as follows: Xujiachong Formation (Lu and Ouyang, 215 1976; Lu, 1980a; Gao, 1983b; Wellman et al., 2012), Cuifengshan Group (Pan et al., 216 217 1978), Guijiatun Formation (Gao, 1984), Xiaxishancun Formation (Fang et al., 1994; Gao, 1983b), and Pojiao Formation (Gao, 1983b). Wang (1994) studied the spore taxa 218 from Wenshan, Yunnan (Fig. 3b, location 10) and established two palynomorph 219 assemblage zones in the Posongchong (Pragian) and Pojiao formations (Emsian), i.e., 220 221 Apiculiretusispora plicata–Dictyotriletes emsiensis (PE), and *Dibolisporites* eifeliensis-Camarozonotriletes sextantii (ES), respectively. Tian and Zhu (2005) 222 investigated the spore assemblages and the biozones from the Longhuashan 223 224 (Xujiachong), and Xichong formations in Qujing, Yunnan, with two spore assemblage zones proposed in ascending order, i.e., Retusotriletes rotundus-Apiculiretusispora 225 plicata (RP; Longhuashan Formation), and Archaeozonotriletes variabilis-226 Cymbosporites magnificus (VM; Xichong Formation). Tian and Zhu (2005) placed 227 the Longhuashan Formation between the middle Pragian and the lower Emsian, while 228 229 the upper member of the Xichong Formation was thought to belong to the late Givetian to early Frasnian interval. Based on the dispersed spore assemblages 230 recovered from the Xujiachong Formation in Qujing, Yunnan, Wellman et al. (2012) 231

discussed the age, palaeoenvironment, as well as the biotas, and considered that the
assemblages approximately correspond to the early Pragian–Emsian *Verrucosisporites polygonalis–Dictyotriletes emsiensis* assemblage zone of the Old Red Sandstone
continent and adjacent regions (Richardson and McGregor, 1986).

236 In the Longmenshan area, Sichuan (Fig. 3b, location 1), three studies have mentioned Early Devonian spores. Gao (1988a) summarized the characteristics of a 237 total of 148 species (including 32 new species and seven new combinations) assigned 238 239 to 35 genera from the Pingyipu Group and the Bailiuping Formation. Huang (2009) explored the spores records from the Lower Devonian Guixi Formation and suggested 240 that they might belong to the 'Gedinnian' establishing the Acinosporites 241 acanthomammillatus-Dictyotriletes gorgoneus (AG) Biozone. More recently, Huang 242 243 et al. (2016) investigated the spore assemblages from the Lower Devonian Guixi, 244 Muerchang, Guanyinmiao, Guanshanpo formations, and from the Middle Devonian Jinboshi Formation, and established three spore assemblages in ascending order: 245 246 Retusotriletes rotundus–Calamospora panacea (RP; Lochkovian), Synorisporites downtoniensis-Verrucosisporites scurrus (DS; Pragian–early 247 Emsian). and 248 Densosporites inaequus–Grandispora inculta (II; Eifelian–early Givetian).

In addition to the areas discussed above, palynomorphs were also reported from Hunan and Guangxi. In southern Hunan (Fig. 3b, location 9), Gao and Wang (1990) examined the spore assemblages from the Lower Devonian Yuankou Formation, in which 22 genera and 44 species and variations were figured in a stratigraphical column. The authors believed that the age of the assemblage would be 'Siegenian.' In

254	Guangxi (Fig. 3b, location 7), Gao (1978) documented the spore assemblages and a
255	small number of acritarchs from Hengxian County, and compared the spore
256	composition to those of European and north African countries. Finally, Gao (1978)
257	determined the age of the spore assemblages based on other fossil groups, such as
258	brachiopods, coral reefs, and fish.

260 2.2.2. Western Yunnan region

In western Yunnan (Fig. 3b, location 4), only a single report has been published by 261 Gao (1996b), who analyzed the spore assemblages of the Late Silurian to the Early 262 Devonian from Shidian County, and who established the Apiculiretusispora spicula-263 *Synorisporites* 264 *Emphanisporites* neglectus (SN), verrucatus–Streelispora newportensis (VN), and Breconisporites breconensis–Cymbosporites dittonensis (BD) 265 zones from the Niushiping (Pridolian), Xiangyangsi (Lochkovian), and Wangjiacun 266 267 formations (?Pragian), respectively.

268

269 2.2.3. Junggar region270 See above.

271

272 2.2.4. Hinggan region

Only a single paper has been published from this region. Gao (1996a) studied the palynomorph assemblages including spores, acritarchs, and scolecodonts from the Baruntehua Formation in Wuzhumunqi Qi, Inner Mongolia. He considered the palynomorphs of the lower part of the Baruntehua Formation to be very similar to those from the 'Gedinnian' of Europe and North America.

279 2.2.5. Qinling region

280	Gao and Ye (1987) described taxonomically the Early to Late Devonian
281	palynomorphs of the Dangduogou section of Diebu County (Fig. 3b, location 3) and
282	established six spore assemblage zones, in ascending order: Streelispora
283	newportensis-Ambitisporites dilutus (ND), Reticulatisporites emsiensis-Clivosispora
284	verrucata (EV), Rhabdosporites langii-Grandispora velata (LV), Densosporites
285	devonicus, and Convolutispora crenata, Archaeozonotriletes spp.
28628	36
287	2.3. Middle Devonian
28828	38
20020	
289	21 references so far have recovered spores of the Middle Devonian in China (e.g.
289	21 references so far have recovered spores of the Middle Devonian in China (e.g.
289 290	21 references so far have recovered spores of the Middle Devonian in China (e.g. Gao and Hou, 1975; Lu and Ouyang, 1978; Lu, 1980a, 1988, 1997b; Gao, 1983b,
289 290 291 292	21 references so far have recovered spores of the Middle Devonian in China (e.g. Gao and Hou, 1975; Lu and Ouyang, 1978; Lu, 1980a, 1988, 1997b; Gao, 1983b, 1989a; Gao and Zhong, 1984; Ouyang, 1984; Gao and Ye, 1987; Xu and Gao, 1991,
289 290 291 292	21 references so far have recovered spores of the Middle Devonian in China (e.g. Gao and Hou, 1975; Lu and Ouyang, 1978; Lu, 1980a, 1988, 1997b; Gao, 1983b, 1989a; Gao and Zhong, 1984; Ouyang, 1984; Gao and Ye, 1987; Xu and Gao, 1991, 1994; Tian and Zhu, 2005, 2009; Gao et al., 2006, 2009; Zhu et al., 2008; Xu et al.,
289 290 291 292 293 2	21 references so far have recovered spores of the Middle Devonian in China (e.g. Gao and Hou, 1975; Lu and Ouyang, 1978; Lu, 1980a, 1988, 1997b; Gao, 1983b, 1989a; Gao and Zhong, 1984; Ouyang, 1984; Gao and Ye, 1987; Xu and Gao, 1991, 1994; Tian and Zhu, 2005, 2009; Gao et al., 2006, 2009; Zhu et al., 2008; Xu et al.,

concentrated in eastern Yunnan, from the counties of Luquan (Marshall et al., 2017)

and Zhanyi (Lu and Ouyang, 1978; Lu, 1988). In eastern Yunnan, Xu and Gao (1991,

299 1994) studied the miospores and megaspores and their stratigraphical significance of

- 300 the Middle and Late Devonian time interval, with four spore assemblage zones
- 301 established in ascending order: Calyptosporites velatus-Rhabdosporites langii (VL;
- 302 Chuandong Formation; Eifelian), Archaeozonotriletes variabilis-Calyptosporites

303 proteus (VP; Haikou Formation; Givetian), Geminospora lemurata-Cristatisporites

304 triangulatus (LT; Haikou Formation; Givetian), and Archaeoperisaccus ovalis-

305 *Lagebicula bullosum* (OB; Yidade Formation; Frasnian).

The Middle Devonian miospores are known also in other regions, for instance, from the Hunan and Hubei provinces. The spore assemblages from the Yuntaiguan, Huangjiadeng (Fig. 3b, locations 16 and 28), and Tizikou formations (Fig. 3b, locations 16 and 28) were discussed by Gao and Zhong (1984) and Gao (1989a). The Yuntaiguan Formation (Fig. 3b, location 16) was later attributed to the Givetian by Gao (1989a).

312

313 2.3.2. Qinling

Only two papers have been published from this area. In addition to Gao and Ye (1987) (see above), Gao et al. (2009) discussed the age of the spores that he collected from the Sanhuashi and Xixiang groups, Shaanxi Province (Fig. 3b, location 14). The fossil assemblages of possible Middle Devonian age can be roughly correlated with the spores in regions of South China, Europe, and North America.

319319

320 2.3.3. Junggar

In addition to the literature mentioned above (e.g. Xu et al., 2014), Xu et al. (2012) reported Middle Devonian megaspores collected from both northern Xinjiang (Fig. 3b, location 12) and eastern Yunnan (Fig. 3b, location 2) and discussed their palaeogeographical and palaeoenvironmental significance. The discovery of *Verrucisporites* in both northern Xinjiang and eastern Yunnan indicates that a migration path may have been present for plants between South China and Laurasia. By recording the newly collected 36 genera and 83 spore species from the Hujieersite Formation in Hoboksar (see above), and from western Junggar, Xinjiang, Lu (1997b) indicated that the spore assemblages belonged to Givetian. More recently, acritarch and miospore assemblages from the Ulusubasite Formation (Eifelian) in eastern Junggar (Fig. 3b, locality 50) were described and their biostratigraphical and palaeogeographical implications were discussed by Zhu et al. (2008).

333333

334 2.3.4. Hinggan region

Ouyang (1984) studied the spore microfloras collected from the upper part of the Heitai Formation in Mishan County (Fig. 3b, location 18), Heilongjiang, and considered that the upper part of this formation belonged to the Givetian, while the lower part might be Eifelian in age.

339339

340 2.4. Late Devonian-Tournaisian (earliest Carboniferous)

341341

The publications concerning the Late Devonian-Early Carboniferous interval are 342 343 the most abundant, accounting for more than half of the total of all investigations. 52 reports of Chinese terrestrial palynofloras have been published (Lu, 1981, 1994a, 344 1995, 1997a, 1999; Hou, 1982; Gao, 1980, 1983a, 1985, 1988b, 1990a, 1990b, 1991a, 345 1992, 2015; Gao and Zhong, 1984; Liu and Gao, 1985; Chen and Ouyang, 1985, 346 347 1987; Gao and Ye, 1987; Li et al., 1987; Ouyang and Chen, 1987a, 1987b; Wang et al., 1987; Yan, 1987; Yang, 1987; Cai et al., 1988; Lu and Wicander, 1988; Gao et al., 348 1991; Xu and Gao, 1991, 1994; Gao and Ji, 1992; Yan, 1992; Fang et al., 1993; He 349

and Ouyang, 1993; Wen and Lu, 1993; Gao and Zhan, 1994; Steemans et al., 1996;
Wang, 1996; Zhu, 1996, 1999a, 1999b, 2000; Zhu et al., 1998; Yang and Neves, 1997;
Gao and He, 1998; Zhu and Zhao, 1999; Yang, 1999; Zhu et al., 2000; Li, 2000;
Ouyang, 2003; Yang, 2003; Tian and Zhu, 2005; Gao et al., 2014; Xu et al., 2014).

355 2.4.1. South China

The large majority of the studies, with more than 50% of the literature on Devonian land plant microfossils, are focused on the assemblages from South China. In addition to the above-mentioned publications, that documented Lower and/or Middle Devonian sections, other extended also into the Upper Devonian (Gao and Zhong, 1984; Xu and Gao, 1991, 1994; Tian and Zhu, 2005; Xu et al., 2014), with a total of more than thirty references reporting the Late Devonian–Early Carboniferous palynofloras of South China.

In Jiangsu, the occurrences of spores (including miospores and megaspores) were 363 reported by Chen and Ouyang (1985, 1987) and Ouyang and Chen (1987a, 1987b). 364 365 Other papers covering the spores of this region include Yan (1987), Cai et al. (1988), 366 and Li et al. (1987). In the 1990s, Lu (1994a) studied the spore assemblages from the Wutong Formation from Nanjing, Jiaingsu, and established four spore assemblage 367 368 zones, in ascending order: Aneurospora asthenolabrata-Radiizonates longtanensis 369 (AL; Famennian), Retusotriletes-Cymbosporites (RC; Famennian), Knoxisporites-Densosporites (KD; Tournaisian), and Leiotriletes crassus–Laevigatosporites vulgaris 370 (CV; Tournaisian). It is important to note that Yang's (2003) paper was the first to 371 research the miospores from a borehole in the Lower Carboniferous from northern 372

Jiangsu (Fig. 3b, location 47), and that this area may have been at the junction of theSouth China and North China plates.

In Zhejiang, He and Ouyang (1993) presented the spore floras from Devonian-375 376 Carboniferous transitional beds of the Xihu Formation in Fuyang, Zhejiang, from where two spore zones were built, in ascending order: Retispora lepidophyta-377 Apiculiretusispora hunanensis (LH; Famennian), and Dibolisporites distinctus-378 Cordylosporites papillatus (DP; Tournaisian). In addition, Yan (1992) introduced the 379 380 microfloras from the Tangjiawu Formation (Wenlockian) and Xihu Formation 381 (Famennian) in Zhejiang and their stratigraphical division and correlation. Recently, the spore assemblage zones of the Lower Yangtze Valley area (including Anhui, 382 Jiangsu, and Zhejiang) were systematically investigated by Gao (2015). In ascending 383 384 order, they can be divided into the following zones: Rugospora flexuous-Grandispora 385 cornuta (FC; Famennian), Vallatisporites pusillites-Retispora lepidophyta (PL; Famennian), Retispora lepidophyta-Verrucosisporites nitidus (LN; Famennian), 386 387 Vallatisporites verrucosus–Retusotriletes incohatus (VI; Tournaisian), Spelaeotriletes pretiosus–Cingulizonates bialatus (PB; Tournaisian), *Schopfites* claviger-388 Auroraspora macra (LN; Tournaisian), and Lycospora pusilla (PU; Visean). 389 From the Hubei and Hunan provinces, a considerable amount of literature on the 390 391 palynofloral assemblages and biostratigraphy has been published (e.g. Hou, 1982; Liu and Gao, 1985; Wang et al., 1987; Yang, 1987; Gao, 1990a; Fang et al., 1993; Wang, 392

from the Devonian-Carboniferous Boundary (DCB) of the Xikuangshan district in the

1996; Lu, 1995, 1997a; Li, 2000). The pioneering work of the spore assemblages

Hunan province was published by Hou (1982). Subsequently, Wang (1996) discussed 395 the DCB and spore floras from the Shaodong (Famennian) and Menggong'ao 396 formations (Famennian and Tournaisian) in Hunan, from where four spore assemblage 397 zones were established in ascending order: Retispora lepidophyta-Apiculiretusispora 398 fructicosa(LF), cf. 399 Rugospora flexuosa–Retispora lepidophyta (FL), Lophozonotriletes excises-Retispora lepidophyta (EL; Tournaisian), and Crassispora 400 cf. kosankei–Lycospora denticulata (KD; Tournaisian). 401

402 In Jiangxi, Wen and Lu (1993) examined the Devonian–Carboniferous miospore assemblages from the Xiaomu section, Jiangxi. These authors established three spore 403 404 zones in ascending order: Acanthotriletes denticulatus-Apiculiretusispora rarissima (DR; Sanmentan Formation; Famennian), Leiotriletes macrothelis-Grandispora 405 406 xiamuensis (MX; Fanxia Formation; Famennian), and Apiculiretusispora tenera-407 Lycospora cf. tenuispinosa (TT; Huangtang Formation-Liujiatang Formation; Tournaisian). In addition, similar reports have been published from other regions, for 408 409 instance Guangxi (Yang and Neves, 1997), Sichuan (Lu, 1981), and Guizhou (Gao, 1991a). 410

411

412 2.4.2. Western Yunnan

The miospore assemblages of western Yunnan were roughly distinguished from the uppermost Devonian and Lower Carboniferous sediments of Gengma County by Yang (1999). In ascending order, they are the *Retispora lepidophyta*, *Grandispora spiculifera*, and *Lycospora pusilla* zones.

418 2.4.3. Tarim

The majority of the terrestrial palynofloras from the Late Devonian and earliest 419 Carboniferous from Tarim were studied by Huaicheng Zhu and his colleagues. The 420 reported strata encompass the Qizilafu (Famennian) and Bachu formations 421 (Famennian) in the southern Tarim Basin (Fig. 3b, location 38) (Gao and Zhan, 1994; 422 Zhu, 1996, 1999b; Zhu et al., 2000), the Bacan borehole 1 from Bachu County in the 423 western Tarim Basin (Fig. 3b, location 42) (Gao and He, 1998), the Donghetang 424 425 Formation from the northern Tarim Basin (Fig. 3b, locations 22 and 39) (Zhu, 1999a, 2000), and the Bachu Formation of the central Tarim Basin (Fig. 3b, location 41) (Zhu 426 427 et al., 1998). Zhu and Zhao (1999) reported the progress of palynological studies of 428 the Devonian-Carboniferous in the Tarim Basin, and established seven spore assemblage zones in ascending order: Apiculiretusispora hunanensis-Ancyrospora 429 furcula (HF; Famennian), Cymbosporites spp.-Retusotriletes incohatus (SI; 430 431 Tournaisian), Verrucosisporites nitidus–Dibolisporites distinctus (ND; Tournaisian), Spelaeotriletes balteatus-Rugospora polyptycha (BP; Tournaisian), Lycospora-432 433 Grumosisporites (LG; Visean), Cyclogranisporites pressoides-Florinites spp. (PS; 434 Visean), and Schulzospora campyloptera-Schulzospora ocellata (CO; Visean-435 Namurian).

436436

2.4.4. Qinling
The terrestrial palynofloras from this region remain poorly known compared to
other regions. In addition to Gao and Ye's (1987) study mentioned above, Gao
(1990b) described the palynomorphs (including spore assemblages, a small number of

acritarchs and scolecodonts) from the Wangjiadian Formation in Zhangxian, Gansu
(Fig. 3b, location 32), with two spore assemblage zones established, in ascending
order: *Retispora lepidophyta–Knoxisporites literatus* (LL; Famennian), and *Retispora lepidophyta–Hymenozonotriletes explanatus* (LE; Famennian).

445445

446 2.4.5. Junggar

In addition to Xu et al. (2014), Lu and Wicander (1988) recovered diverse 447 palynofloras containing the spores and acritarchs from the Upper Devonian 448 Hongguleleng Formation, Hefeng District (Fig. 3b, location 12), Xinjiang. 449 Subsequently, Lu (1999) systematically described the diverse material from the 450 451 Heishantou Formation and discussed the DCB of this area. The monograph published by Ouyang (2003) included numerous plates of the Carboniferous-Permian plant 452 microfossils from northern Xinjiang, that are of great value for the understanding of 453 plant microfossil evolution during this period. 454

455455

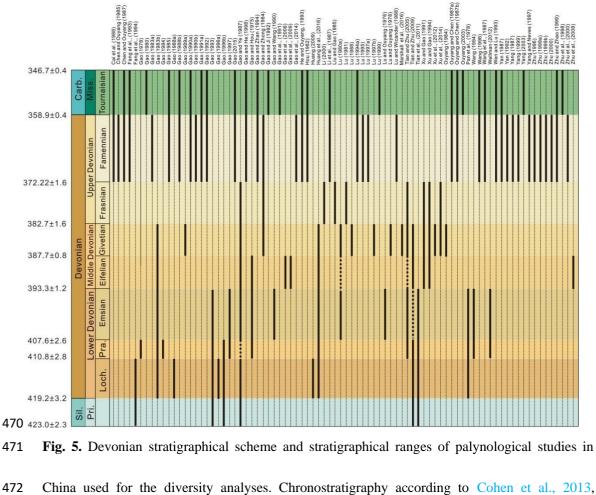
456 2.4.6. *Himalaya*

Gao (1983a, 1988b) investigated the Late Devonian spores and the DCB of
Nyalam (Fig. 3b, location 40) in Tibet, and attributed the upper strata of the Boqu
Group to the Late Devonian (Famennian). Moreover, a small number of acritarchs and
scolecodonts have also been described.

461461

*2.4.7. Qilian–Qaidam Region*On the basis of the samples collected from the Qianheishan Formation
(Tournaisian) of Jingyuan (Fig. 3b, location 46), Gansu, Gao (1980) described the

spore assemblages including 33 genera and 69 species, that include 14 new species and 14 new combinations. In the 1990s, Gao and Ji (1992) reported the palynomorphs from the Chuanshan (early Tournaisian) and the Qianggou Formation (middle to late Tournaisian) and considered that they could be correlated with palynomorphs of western Europe, Russia, North America, and other regions.



472 China used for the diversity analyses. Chionostratigraphy according to Cohen et al., 2015

473 updated. Carb.= Carboniferous. Loch.= Lochkovian. Miss.= Mississipian. Pri.= Pridoli. Pro.=

474 Pragian. Sil.= Silurian.

475475

476 3. New microfossil-based database of the Devonian plant diversity of China 477477

478 A comprehensive database (Appendix C) of the Pridolian-Tournaisian time interval of all terrestrial palynofloral occurrences of China is presented here. 479 Taxonomic information in the database includes the genus name, species epithet, 480 qualifiers of open nomenclature (such as '?', 'cf.', 'aff.'), and locality. The time 481 482 calibration of the stages used for the biodiversity analysis is based on the framework 483 established by Cohen et al. (2013, updated). Concerning data include plant microfossils recorded in different regions of China, including South China, Hinggan, 484 Qinling, Junggar, Qilian-Qaidam, Western Yunnan, Tarim, and Himalaya region (Fig. 485 486 3b). The Devonian palynological researchers in China have generally correlated their spore assemblages with each other and with those in Europe and North America; 487 hence in the present study, the original biostratigraphical data (Fig. 4) are used for the 488 489 database. Some species names in the original publications were harmonized to remove 490 nomenclatural errors that might impede accurate measures of spore species-level 491 diversity. For example, spelling mistakes in the original literature have been corrected, 492 such as Triletes langii, that is here attributed to Rhabdosporites langii (see Xu and Gao, 1994). The final database contains 1677 species belonging to 190 genera from 493 494 China. It is worth pointing out that most of the records in the Devonian database from China are concentrated in the South China plate, comprising 1285 species belonging to 495 496 175 genera. The studies from other regions, such as those from Western Yunnan and Hinggan, are still relatively sparse. 497

498498

499 4 Processing methods

We have measured the diversity changes over time using both range-based data, 501 which simply record the synthetic presence (incidence) of each taxon through the 502 successive ordered chronostratigraphical units (i.e. a range chart), and sample-based 503 data, which, are an exhaustive record of all taxa within all samples/beds/collections of 504 505 the studied time interval. Various methods therefore have been developed (for both these range-based and sample-based data) to overcome or compensate for these 506 biases. Nowadays, the sample-based estimators are preferred to range-based 507 508 estimators for palaeobiodiversity analyses, because they allow correcting (at least 509 partly) the predominant and unavoidable sampling bias by means of resampling 510 (rarefaction) methods. Data analysis is run at the species and genus ranks. Such 511 analysis is computed at the chronostratigraphical rank of the Devonian stages (Cohen 512 et al. 2013, updated) and was performed by using the free, popular, scientific 513 environment R (R Core Team 2018) version 3.3.3 and with the package 'ePaleo' (Monnet C, unpublished, University of Lille; for applications using this package, see 514 Nowak et al. 2015, Amberg et al. 2016, or Tetard et al. 2017) version 0.7.37. Size-515 516 based rarefaction was computed with Palaeontological Statistics (PAST) v.3.06 517 (Hammer et al., 2001).

The total number of taxa of a given rank of a fossil group known from each of several successive intervals of geological time is commonly used as a measure of the relative taxonomic diversity of the group during the respective time intervals (Raup, 1972; Sepkoski, 1975). On the basis of synthetic range data, taxa are regarded as present in a stratigraphical interval in one of four possible mutually exclusive, fundamental classes (Foote, 2000; Alroy, 2010): as crossovers ranging throughout the entire interval (sampled or not in it); ranging into and going extinct in that interval (bottom boundary crossers); originating within the interval and ranging beyond its upper boundary (top boundary crossers); and as single-interval, with a range confined to an interval, meaning that they originate and go extinct within the interval.

Then again, depending on the relative weights according to each class of range 528 529 with regard to their occurrence in and around a stratigraphical interval, several taxonomic richness indices can be calculated (Fig. 6). 1) The sampled-in-bin diversity 530 (D_{sib}) is the most straightforward index by providing the total count of taxa actually 531 532 documented from a given stratigraphical interval, but it commonly underestimates 533 diversity due to the incompleteness of the fossil record and sampling bias. 2) The 534 range-through or total diversity (D_{rt-}: rang-through diversity; Appendix D) is the most 535 traditional approach by counting all actual and inferred occurrences of the considered 536 stratigraphical bin. 3) The single-interval diversity (D_{sgl}) counts the taxa documented in a single bin. 4) The crossover diversity (Dover), in contrast to the single-interval 537 538 diversity, counts taxa that are documented both before and after the considered stratigraphical interval and can be considered to roughly represent the diversity of 539 long-ranging taxa. 5) The normalized diversity (D_{norm}) is considered a good 540 approximation of the mean standing diversity in a stratigraphical bin (Cooper, 2004) 541 by summing the taxa ranging from the interval below to the interval above, plus half 542 the number of taxa originating and/or becoming extinct within the interval, plus half 543

of those that are confined to the interval itself (Sepkoski, 1975). 6) The estimated mean standing diversity (D_{emsd}) is similar to D_{norm} , except that this method excludes the count of single-interval taxa (see Cooper, 2004). 7) Finally, the boundary crosser diversity (D_{btr}) is also calculated.

It is now well-known that the number of recovered taxa within samples highly 548 depends on the number of collected individuals leading to the sampling bias. Unequal 549 sample sizes can lead to an effect similar to unequal time intervals: the more sampled 550 551 the interval, the higher the diversity (everything else being equal). In order to partly 552 overcome the biases of sampling and binning and the pitfall of single-interval taxa, 553 some diversity indices focus only on the boundary crossers (see Foote, 2000). The 554 boundary crosser diversity straightforward counts the number of common taxa 555 between two successive stratigraphical intervals. Since several years, the 556 reconstruction of palaeobiodiversity trajectories emphasized the need to use samplebased over range-based data. The former data enable using resampling techniques to 557 558 correct the overwhelming sampling bias. The classical approach to tackle the sampling bias was to use rarefaction (Hurlbert, 1971) to subsample all of the samples 559 560 and calculate their richness at the same number of individuals (i.e. same sample size). The sample-based rarefaction analysis (Raup, 1975) was considered to be one of the 561 562 best methods which have been used by many palaeontologists (e.g. Miller and Foote, 563 1996; Shen and Shi, 2002). This method can compare the fossils of sampling size of different intervals on the same scale. We used a series of species/genus rarefaction 564 analyses to evaluate the actual effects of sampling intensities in the different intervals, 565

and to verify the variation patterns of Devonian terrestrial palynofloral diversity dynamics of China and South China. The database of the plant microfossils contains 190 genera, 4568 occurrences in China, and 175 genera, 3363 occurrences in South China, respectively. The Devonian diversity trajectories were recast based on rarefaction estimates of genus richness for each time interval at a sample size of 230 and 120 genus occurrences from China (Fig. 7A) and South China databases (Fig. 7B).

Indices of origination and extinction represent, respectively, the number of species/genera originating and becoming extinct in a stratigraphical interval. The turnover in an interval is measured by the sum of origination and extinction values. These indices of taxonomic change can be calculated as including or excluding singletons, while the presence of a mass of single-interval taxa is the main cause of the diversity deviation (Chen et al., 2012). In Fig. 8, the singletons are excluded.

The use of stages as the stratigraphical intervals in this analysis implies that they are 579 inevitable of different durations, which may cause partial bias, i.e., longer bins may 580 581 have a higher taxonomic richness than shorter bins simply, for instance, the duration 582 of Famennian (13.3 Myr) is over four times that of Pragian (3.2 Myr) (Cohen et al., 583 2013, updated). To correct for a possible bias resulting from these unequal interval lengths, rates of origination, extinction, and turnover have also been computed. They 584 are equal to the origination, extinction and turnover indices divided by the stage 585 586 duration in Myr (from Cohen et al., 2013, updated).

5. Main diversity fluctuations detected in the Devonian plant microfossil recordof China

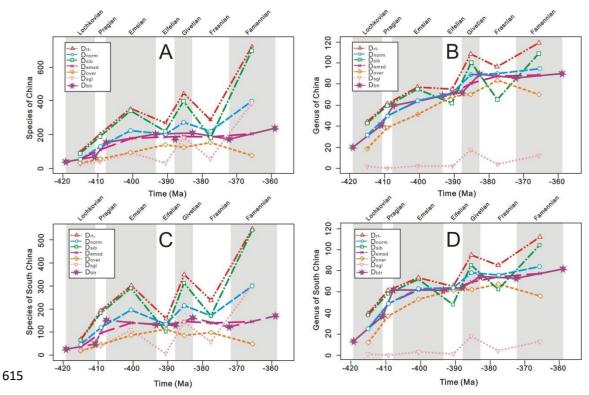
590590

The Devonian taxonomic diversity curves for the Chinese plant microfossils are 591 shown in Fig. 6. We see a regular increase of taxonomic richness throughout the entire 592 Devonian (D_{rt}-, D_{sib}). However, this pattern is strongly influenced by the concomitant 593 594 increase of single-interval taxa (D_{sgl}) and may also be biased by a time-dependent sampling effort (see time-ratios). Discarding these potential biases, the pattern is 595 rather of a sudden strong increase of richness in the Pragian (not at the 596 597 Silurian/Devonian boundary) (see D_{btr}) followed by a plateau of richness, whereas the size-based rarefaction (Fig. 7) shows another pattern with an increasing trend until the 598 Givetian, followed by a plateau. 599

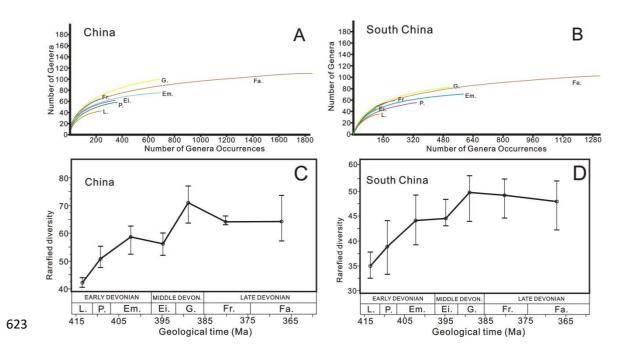
Moreover, regarding origination/extinction values the trend of the origination index in both China and South China is quite similar to that of the turnover indices, with three peaks occurring in the Early Devonian, Givetian and Famennian (Fig. 8; GO3 Appendix E). Relatively higher values appear in the Emsian when using the raw taxonomic indices, but they disappear when conducting the rate of taxonomic change For Myr. Otherwise, the extinction indices have higher values in the Emsian and For Famennian from both rates of taxonomic change per Myr and raw indices.

In terms of the comparison of the diversity of the individual terranes, in addition 608 to the Junggar region (Fig. 9B), it is impossible for us to obtain more objective and 609 realistic curves for the time being in other terranes such as Western Yunnan (Fig. 9A), 610 Qinling (Fig. 9C), and Hinggan (Fig. 9D) region, due to lack of data.

The correlation of rarefaction estimated genus diversity and monographic 611 (references per stage) richness in China gets the lowest value of such four methods 612 613 (D_{sib}, D_{norm}, D_{emsd}, and rarefaction) and is not significant (Fig. 10; Appendix B).



616 Fig. 6 Taxonomic diversity curves of Devonian terrestrial palynofloras. A, species-level diversity in China. **B**, genus-level diversity in China. **C**, species-level diversity in South China. **D**, genus-level 617 diversity in South China. Legends: D_{rt}= the range-through or total diversity; D_{norm}= the 618 619 normalized diversity; D_{sib} = the sampled-in-bin diversity; D_{emsd} = the estimated mean 620 standing diversity; D_{over} = the crossover diversity; D_{sgl} = the single-interval diversity; D_{btr}= the boundary crosser diversity. 621 622



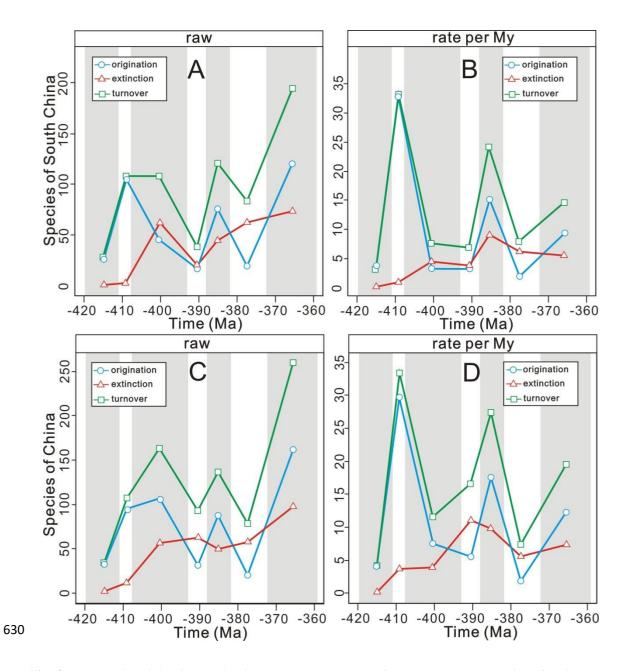
625 China and South China database of genus occurrences, respectively. C–D: Devonian diversity
626 trajectories based on rarefaction estimates of genus richness for each stage at the sample sizes of 253
627 and 137 genus occurrences of China and South China, respectively. Error bars depict 95%

Fig. 7 A–B: comparative rarefaction curves for the seven Devonian stages based on analysis of the

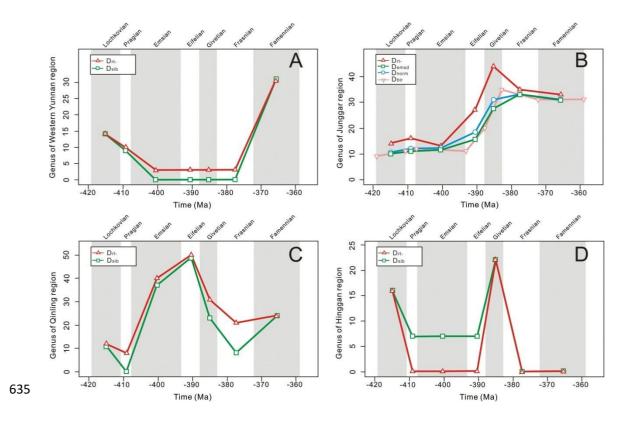
confidence intervals around the estimates. Abbreviations: L.= Lochkovian; P.= Pragian;

629 Em.=Emsian; Ei.= Eifelian; G.= Givetian; Fr.= Frasnian; Fa.= Famennian.

624



631 Fig. 8 Taxonomic origination, extinction and turnover rates of spore genus and species of China and
632 South China. A, B: species from South China; C, D: species from China; A, C: raw data. B, D: rates
633 of taxonomic changes per stage duration.



636 Fig. 9 Taxonomic diversity curves of Western Yunnan (A), Junggar (B), Qinling region (C), and

637 Hinggan (**D**) regions. The legends here are the same as in Fig. 6.

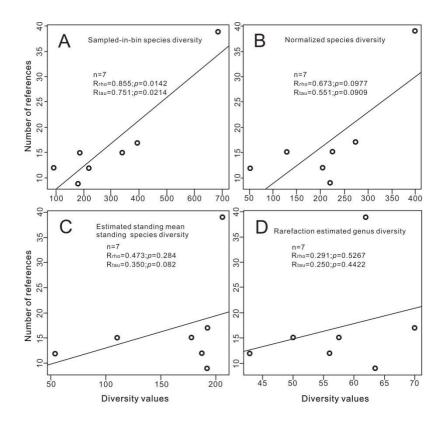




Fig. 10 Correlation (R_{rho} and R_{tau}) of taxonomic (D_{sib}, D_{nor}, D_{emsd}, and rarefaction) and
monographic diversity (number of references per stage).

643 6. Discussion

644

645 6.1. Devonian diversity pattern of observed palynofloras according to different646 measurement parameters

647

Land plant microfossils, that are much more abundant and widespread than land plant megafossils. They can supply reliable quantitative data to better understanding binks between early land plant evolution and geological or palaeoenvironmental changes, even at the global level. Various indices, including D_{sib} , D_{rt-} , D_{nor} , D_{emsd} , D_{btr} , and sample-based rarefaction analysis, have been used for discussing the diversity trajectories of Devonian plant microfossils (Fig. 6; Fig. 7). Interestingly, the correlation of D_{emsd} (species level) and monographic (references per stage) richness is 655 low and not significant (Fig. 10C), which means that the D_{emsd} index may be more 656 qualified for reducing the effect of sampling bias. Chen et al. (2012) analyzed the 657 applicability of various diversity statistic methods, such as D_{rt-} , D_{rt-}/my , D_{nor} , and D_{emsd} , 658 and found out that the D_{emsd} is not affected by the uneven duration of each time bin 659 when the proportion of the singleton is moderate. Although D_{btr} is still prone to the 660 sampling bias, the D_{btr} index is often preferred to D_{emsd} and D_{sib} indices. Thus, when 661 both D_{emsd} and D_{btr} are used at the same time, the conclusion may be more realistic to 662 represent a general tendency of taxonomic diversity when sample-based data cannot 663 be achieved.

The taxonomic raw data-based diversity pattern of plant microfossils through the 664 665 Devonian in China is not only fairly similar to the plant megafossil and/or microfossil record at the global level (Fig. 11B; Knoll et al., 1984; Cascales-Miñana, 2016), but 666 667 also to the regional patterns of mega/macrofossils from Laurussia (Raymond and 668 Metz, 1995, fig. 2), and South China (Fig. 11C, E; Wang et al., 2010; Xiong et al., 669 2013). Overall, the various diversity curves produced in the present study have a similar rising tendency (Fig. 6) on the basis of the range-based data, with an 670 interruption by two major decreases that can be observed in the Eifelian and in the 671 672 Frasnian. However, when these trajectories (especially the D_{sib}, D_{rt}-) are compared 673 with the adjusted results from sample-based rarefaction analysis, it becomes visible 674 that they are quite different, especially during the Late Devonian. Results from 675 rarefaction analysis suggest that a substantial portion of the increase for the Late 676 Devonian may be a consequence of increased sample size of the fossil record. The

677 discordance between raw diversity and more robust taxonomic diversity metrics suggests that sampling effects may strongly influence the perception of biodiversity 678 679 trends. Genus diversity reached a peak in the later part of the Middle Devonian (Givetian), followed by a plateau persisting through the Late Devonian (Fig. 7). It is 680 681 noteworthy that this result is in agreement with the classic studies of the apparent trend of plant megafossil diversity (e.g. Knoll et al., 1984). When we look at the 682 683 diversity curves of the Junggar region (Fig. 9B), although these diversity patterns are 684 very similar to the result of the rarefaction analysis, i.e., the apparent terrestrial 685 palynofloral diversities progressively increased through the Early to Middle Devonian 686 time interval, with a peak reached towards the latter part of the Middle Devonian (Givetian) followed by a plateau persisting through the Late Devonian, we should be 687 688 careful because this can be caused by incomplete microfossil record.

Furthermore, the reported plateau of Late Devonian in the Chinese pattern of plant 690 microfossil diversity also confirms previous observations concerning the absence of a 691 Frasnian-Famennian depletion of diversity like those occurred in marine realms in one 692 of the recognized " Big Five" mass extinction (e.g. Bambach et al., 2004; Cascales-693 Miñana et al., 2018; Percival et al., 2018). This trend is observed in both plant mega-694 and micro fossil diversity patterns at global and regional scales (Fig. 11), which 695 suggests a solid pattern of vegetation diversification towards the end-Devonian.

696

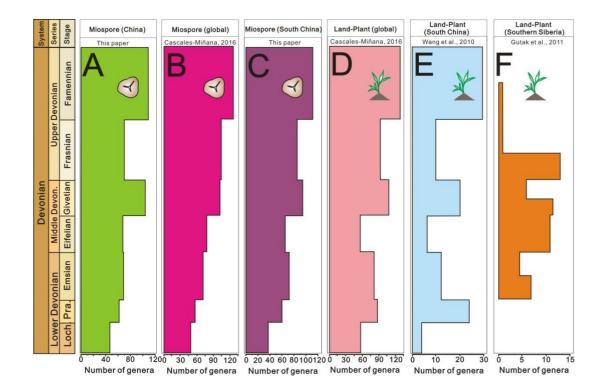


Fig. 11 Comparative diagram showing relationships among the raw diversity of Devonian miospores and the megafossil pattern of land plants from China and other regions. **A**, plant microfossil data from all areas of China (**D**_{rt-}); **B**, global plant microfossil data (modified from **Cascales-Miñana**, 2016); **C**, plant microfossil data from South China; **D**, global data from all land modified from Cascales-Miñana, 2016); **E**, data of land-plants from South China (modified from Gutak et al., 2010); **F**, data of land plants from southern Siberia (modified from Gutak et al., **704** 2011).

705

697

706 6.2. Diversity of Devonian plant microfossils and its possible relationship to marine707 oxygenation

708

The analysis of oxygen levels during the history of the Earth's have received much attention and is a subject of continuous debate among palaeontologists and modelling scientists (e.g. Berner et al., 2006; Dahl et al., 2010; Sperling et al., 2015). It is generally hypothesized that the evolution of land plants is intimately linked to the 713 oxygenation of the oceans and the atmosphere but also to the decrease of carbon 714 dioxide (e.g. Le Hir et al., 2011; Lenton et al., 2016). Most probably first nonvascular 715 plants colonized the land somewhere during the Middle to Late Ordovician (~470-716 445 Ma), followed probably by the first vascular plants in latest Ordovician or the 717 Silurian (~445–420 Ma), before becoming abundant and widespread during the Early Devonian (~420-390 Ma) (Rubinstein et al., 2010; Wellman et al., 2013; Edwards et 718 719 al. 2015; Gerrienne et al., 2016). By the end of the Middle Devonian, forests with trees exceeding 8 m in height had evolved in several independent clades (Kenrick et 720 721 al., 2012). It appears therefore evident that significant changes in terms of weathering 722 processes, as well as oxygen and carbon dioxide concentrations could have took place during the Devonian due to the colonization of land plants. This was already 723 suggested two decades ago by Algeo and Scheckler (1998) and Algeo et al. (2001). 724 725 More recently, additional papers have also mentioned global oxygenation events in the Devonian (e.g. Wallace et al., 2017). The question if these models are consistent 726 727 with the data must be raised.

The atmospheric oxygen levels are controlled in large part by the extent of organic carbon burial (e.g. Watson et al., 1978; Berner, 2003, 2006). In existing models (see e.g. Bergman et al., 2004; Berner and Canfield, 1989; Berner, 2006), the evolution of trees starting ~385 Ma is assumed to have led to the burial of high C/P organic material, which is considered in these models to be much more significant than that from marine primary producers (Kump, 1988), potentially augmented by increased phosphorus weathering rates (Lenton et al., 2016), although this is part of an ongoing debate. Some authors consider that it is reasonable to consider that the oxygen did not
rise until the advent of forests starting at ~385 Ma (Givetian) (Lenton et al., 2016).

737 The evidence from the isotopic composition and concentration of molybdenum (Mo) indicates a fundamental shift in the redox state of the deep ocean from 738 widespread anoxia to widespread oxygenation sometime during the time interval from 739 435 to 392 Ma (between the Early Silurian and the Middle Devonian) (Lenton et al., 740 741 2016). This ocean oxygenation is also supported by a shift in iron speciation data 742 sometime during a time interval from 435 to 387 (Sperling et al., 2015). Wallace et al. (2017) have recently tracked the sea-water oxygen levels of the Neoproterozoic and 743 744 early Phanerozoic by using the relative abundance of cerium (Ceanom) in marine 745 carbonates. Wallace et al.'s (2017) results indicate an apparent high pO_2 increase 746 through the Early Devonian to Middle Devonian, but that it was not until the Late 747 Devonian that oxygenation levels are comparable to the modern world (Wallace et al., 2017). The increase of cerium anomaly closely coincides with the Middle Devonian 748 749 (Givetian, Stein et al., 2007; Wallace et al., 2017). Interestingly, our results have 750 shown that the plant microfossil diversity in China has been rising gradually from the 751 Early Devonian to Middle Devonian (Givetian), followed by a plateau during the 752 Givetian to Late Devonian (Fig. 7). So, the known geochemical pattern of Mo and 753 Ce_{anom} seem to be consistent with the land plant microfossil diversity trajectory, which 754 could suggest that the Devonian evolution of a forested vegetation played a significant role in influencing the carbon cycle and atmospheric oxygen levels (Edwards et al., 755 2015). The present study therefore provides additional evidence that the rise of land 756

757 plants appeared to have been essential for a possible oceanic oxygenation event 758 during the mid-Devonian, instead of the Late Devonian as proposed by Wallace et al. 759 (2017).

760

6.3.Devonian marine animal diversity, plant microfossil diversity and palaeoclimate
762

763 In the past decades, many works have discussed about Devonian climate changes 764 (e.g. Streel et al., 2000; Van Geldern et al., 2006; Joachimski et al., 2009). Joachimski 765 et al. (2009) reconstructed the sea surface palaeotemperature (SST) history of the 766 Devonian. In their view, the earliest Devonian, the late Frasnian, and most of the 767 Famennian are relatively warm periods, whereas the Middle Devonian represents a relatively cooler period (Joachimski et al., 2009; Hearing et al., 2018, fig. 3). 768 769 Although the Middle Devonian cooling remains debated, it was possibly linked to the 770 plant evolution and also resulted in the long-term weathering of terrestrial ecosystems, 771 and the reduction of atmospheric pCO_2 (e.g. Algeo and Scheckler, 1998). Le Hir et al. (2011) considered that the drift of palaeocontinents, together with the impact of the 772 terrestrialisation by land plants, can explain the climate changes. Le Hir et al. (2011) 773 applied modeling data simulating a drop of pCO_2 from 6300 to 2100 ppmv from the 774 775 Early to the Late Devonian. The massive terrestrialisation by Devonian land plants rresponse surely must have had an impact on global pCO_2 levels and climate changes, but what 777 is its proportion to global tectonic changes or the evolving marine ecosystems?

Klug et al., (2010) displayed the diversification of various higher rank taxa ofphytoplankton, zooplankton, demersal and pelagic nekton of the Devonian and Early

Carboniferous. The three curves (Klug et al., 2010, fig. 4), which contain the 780 integrated benthic genera, nektonic genera and marine genera with singletons, 781 respectively, get strikingly high biodiversity values in the late Early to Middle 782 Devonian. For example, as a well-preserved fossil group, bryozoans have important 783 784 environmental significance, and their diversity displays a persistent rise from the Pragian to the early Givetian, before a significant drop from the late Givetian to the 785 786 Famennian (Horowitz et al., 1996; Ernst, 2013; Fig. 12C). A notable peak of marine 787 animal diversity can be observed in South China during the late Early Devonian to Middle Devonian, representing highest levels that are recognized through the entire 788 Devonian Period (Rong et al., 2007; Fig. 12A). In addition, the diversity curves from 789 790 other marine invertebrates, such as coral-stromatoporoid reefs (Flügel and Kiessling, 2002; Kiessling, 2002; Liao, 2006; Fig. 12B), tentaculitoids (Fig. 12D), brachiopods 791 792 (Harper Jr, 1996; Chen, 2006) and trilobites (Richard and Robert, 1997; Fig. 12E) 793 highlight also relatively high diversity values over the Middle Devonian period. Alroy 794 et al. (2008) used genus-level diversity measures during the Phanerozoic, based on 795 sampling-standardized analysis of the Paleobiology Database. Placed in 48 temperal 796 bins of a length averaging 11 Myr, global marine diversity indicates a steady increase from the early Cambrian to the Early Devonian, with a rapid decrease in the Middle 797 798 Devonian before a rise in the Late Devonian.

The diversity pattern of terrestrial palynofloras is notably different from that of contemporaneous marine animals, at a global level, especially in the Late Devonian. The diversity trajectory of terrestrial palynofloras from China reaches a peak in the 802 Givetian, followed by a plateau (with a slight decrease in the Frasnian and a slight rise in the Famennian) (see D_{btr} in Fig. 6) extended to the Late Devonian. The taxonomic 803 804 diversity in the Late Devonian was obviously higher than during the Early Devonian (Fig. 7), which is quite similar to the trends observed in Euramerica. On the basis of 805 806 Richardson and McGregor's (1986) Euramerican data, Boulter et al. (1988), Raymond 807 and Metz (1995, fig. 3), and McGhee (1996) analyzed the Devonian diversity of 808 miospore species, and indicated that the results clearly show a maximum during the Givetian-middle Frasnian and a rather dramatic drop from the late Frasnian to the 809 810 middle Famennian in low latitude regions (see Streel et al., 2000). Streel et al. (2000) 811 suggested that a rather hot climate culminated during the latest Frasnian, when 812 equatorial miospore assemblages reached their maximum distribution range, with the 813 homogeneity of miospore assemblages presented from palaeo-tropical to palaeosubpolar regions during the Frasnian (Streel et al., 1990, 2000). The low latitude 814 815 warming during the middle to late Frasnian and early Famennian was later confirmed 816 by the Devonian climate model of Joachimski et al. (2009). If correct, the relatively 817 mild climate characteristic of the Givetian, with a less marked climatic gradient, 818 would have played a significant role in the enhancement of plant microfossil diversity, 819 while the rather hot climate during the latest Frasnian in the low latitudes, to some 820 extent, may have limited the plant diversity increase. This can also be used to 821 illustrate the relatively low levels of diversity during the Early Devonian. Similarly, the slight decrease of the temperature during the Famennian (375-359 Ma) may have 822 823 contributed to the diversity increase (Joachimski et al., 2009). It is noteworthy that the

Devonian of China, in the eastern margin of the Palaeo-Tethys Ocean, displays a
similar diversity pattern than that of Euramerica, located in similar latitudes at the
western margin of the Palaeo-Tethys Ocean. However, these trends from China and
Euramerica are significantly different from that of the Siberian landmass (Gutak et al.,
2011; Fig. 11F). According to modern global plate tectonic reconstructions (e.g.
Boucot et al., 2013), Siberia was an isolated landmass located in mid-high latitudes
during the Devonian. The different plant diversity dynamics exhibited between the
Siberian landmass and China may have been affected by temperature variations
controlled by latitude and/or oceanic currents (i.e. warm and cold currents).

It is likely that the diversities of marine animals and plant microfossils during the B34 Devonian Period have strongly interacted with the contemporaneous climate changes, B35 i.e., the comfortable climate of the late Early to Middle Devonian time interval, which B36 is comparable to the present day, may have played a role in promoting the increases in B37 biodiversities that characterized that time interval.

838

839 6.4. Plant microfossil diversity and sea-level changes

840

Although the relationships between sea-level changes and marine biodiversity Although the relationships between sea-level changes and marine biodiversity Have been abundantly discussed (Algeo, 2001; Falkowski et al., 2004; Gutak et al., 2011; Katz et al., 2004; Li et al, 2008; Ma et al., 2009, 2016; McGhee, 1992; Martin, Katz et al., 2005; Servais et al., 2008, 2016; Strother, 2008), no consistent Conclusion has been reached so far, although it becomes clear that at the long term, i.e. the Phanerozoic scale, a tendency can be observed. Katz et al. (2004) discussed 847 the links between Mesozoic calcareous nannoplankton, dinoflagellates, diatoms, and 848 sea-level changes, and indicate that the diversity of calcareous nannoplankton and 849 dinoflagellates has good correspondence with the change of sea-level. Servais et al. (2008) suggested that the Early Palaeozoic phytoplankton (acritarch) radiation 850 paralleled a long-term rising of sea level between the early Cambrian and the Late 851 Ordovician, while the highest phytoplankton diversity of the Palaeozoic was possibly 852 853 the result of greatest continental dispersal and major orogenic and volcanic activity, which provided maximum ecospace and large amounts of nutrients. It thus appears 854 that both major marine radiations in the Early Palaeozoic and in the Early Mesozoic 855 856 are linked to the strong increase of sea-level that are accompanied by the 857 diversification of the phytoplankton that most probably fueled the marine 858 diversification (Martin and Servais, 2019).

Increasing sea level floods more of the continental cratonic area, but also leads to an increase in the surface area of rock ultimately preserved at the outcrop (Smith, Knoll et al. (1979) discovered that a strong correlation existed between the outcrop area of nonmarine rocks deposited during a given geologic time interval and the observed vascular plant diversity for the same period. In fact, both the amount of sedimentary rock preserved and the nature of sedimentary environments have fluctuated significantly over time, and this has had a major effect on observed patterns of diversification and extinction (Peters and Foote, 2001; Smith, 2001; Kenrick et al., 2012). While sea-level is posited as a driver of terrestrial diversity, it is not clear how the volume of terrestrial clastic sediment could relate to sea-level (Butler et al., 2011; 869 Benton et al., 2011).

It is now widely appreciated that the global sea level is generally considered to 871 have risen throughout the Devonian (e.g. Johnson et al., 1985; McGee, 1992; Miller et 872 al., 2005; Ma et al., 2009, 2016). In South China, there are two large transgressive-873 regressive cycles recorded, i.e., in the Lochkovian to Eifelian, and in the late Eifelian 874 to about the end of the Devonian Period (Ma et al., 2009; Fig. 12I).

Another important parameter to consider is sediment facies. Carbonate deposits 875 876 are widely developed in South China throughout the Devonian Period, especially 877 during the late Middle Devonian to the Late Devonian interval (Zeng et al., 1993). However, although some can and do contain some beautifully (three dimensionally) 878 preserved palynomorphs, carbonate sediments are prevailingly non-clastic, and most 879 880 of them are relatively poor in palynomorphs. This is the main reason why most 881 palynologists study fine-grained clastic sediments (i.e. siltstones) that contain high 882 amounts of spores and pollen derived from land plants and not carbonate rocks 883 (Traverse, 2007). The transgression events of the later Frasnian caused an extension of 884 the carbonate platform belt in the low latitude regions, with a large dominance of carbonate versus clastic sediments in the geological successions. Consequently, only 885 886 very few studies concerned palynomorphs in such strata deposited during the Frasnian 887 and early Famennian in China. However, there have been a large number of publications at the global level, with more abundant records of Frasnian 888 889 palynomorphs (Wicander and Playford, 1985 and references therein). The limited 890 number of research may therefore explain at least partly the diversity decrease during

891 the Frasnian in China. Subsequently, the progressive regression during the Devonian–
892 Carboniferous transition increased the volume of terrestrial clastic sediments, with a
893 much higher number of terrestrial palynofloral studies published concerning this time
894 interval.

In the longer term, the sea-level rise increased the accumulation of terrigenous clastic sediments, which was crucial to the discovery of the Devonian terrestrial palynofloras. Over shorter timescales, however, the sea-level rise and the accumulation of carbonate platforms in low latitudes may have, in turn, caused an habitat and diversity loss of the terrestrial palynofloras.

900

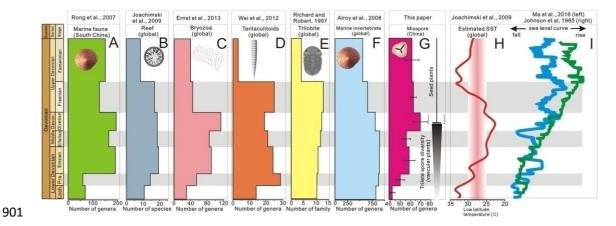


Fig. 12 Comparative view of the main diversity fluctuations of important taxonomic groups and
the variations of the palaeotemperature and sea-level curves. A, genus-level diversity of marine
fauna from South China (modified from Rong et al., 2007); B, species-level diversity of coralstromatoporoid reefs (modified from Joachimski et al., 2009); C, genus-level diversity of
bryozoans (modified from Ernst et al., 2013); D, genus-level diversity of tentaculitoids (modified
from Wei et al., 2012); E, family-level diversity of trilobites (modified from Richard and Robert,
1997); F, genus-level diversity of all global marine invertebrates from the Paleobiology Database

909 (modified from Alroy et al., 2008). G, genus-level diversity of plant microfossils from China from
910 rarefaction estimated genus richness with error bars depict 95% confidence interval; H, estimated
911 Devonian sea surface palaeotemperature record (Joachimski et al., 2009), the red band represents
912 the modern equatorial sea surface temperature range (Trotter et al., 2008); I, sea-level curves of
913 South China (Ma et al., 2016) and Euramerica (Johnson et al., 1985).

914

915 7. Conclusion

916

This paper reviews the research progress on Devonian terrestrial palynofloras 918 from China in the frame of Devonian plant micro- and megafossil diversity dynamics. 919 The research on many of the regions, except from South China, remains still very 920 sparse. In addition, only a very small number of papers included discussions 921 concerning palaeoclimate, palaeoecology, and palaeogeography and further work is 922 needed to provide more comprehensive well-dated collections in some of the 923 insufficiently studied regions.

Based on a newly compiled large-scale dateset (more than 1600 species and nearly 925 200 genera), a multimethodological statistical approach has been carried out. Resulted 926 patterns have shown how the Devonian diversity patterns of plant microfossils from 927 China are characterized by progressive increase in diversity through the Early and 928 Middle Devonian, with a peak reached in the Givetian, followed by a plateau 929 persisting through the Late Devonian. Interestingly, the genus/species level 930 microfossil-based total diversity curve of land plants from China is quite similar to 931 that of the global record. Robust taxonomic diversity metrics via sample-based 932 rarefaction analysis have suggested that sampling effects may have strongly933 influenced our perception of biodiversity trends of China and that the Late Devonian934 taxonomic richness may have been greatly overestimated. Moreover, a new evidence935 seems to support that land plants appear to have been important contributors for a936 possible oceanic oxygenation event. Terrestrial and marine diversity trends can937 tentatively be compared, with increasing trends of diversity up to the Middle938 Devonian for both realms.

939

940 Acknowledgments

941 This work was financially supported by the Natural Science Foundation of China
942 [grant numbers 41872034, 41290260] and China scholarship council (CSC). The
943 authors are very grateful to Dr. Catherine Crônier (University of Lille, France),
944 Huiping Peng and Junjun Song (Nanjing Institute of Geology and Palaeontology,
945 Chinese Academy of Sciences) for offering some research materials.

946

951

947 **References**

948 Algeo, T.J., Scheckler, S.E., 1998. Terrestrial-marine teleconnections in the Devonian: links
949 between the evolution of land plants, weathering processes, and marine anoxic events.
950 Philosophical Transactions of the Royal Society B Biological Sciences 353, 113–130.

Algeo, T.J., Scheckler, S.S., Maynard, J.B., 2001. Effects of the Middle to Late Devonian spread

- 952 of vascular land plants on weathering regimes, marine biotas and global climate In: Gensel, P.
- 953 G., Edwards, D. (Eds.) Plants Invade the Land: Evolutionary and Environmental
- 954 Perspectives. . Columbia University Press, New York, 213–236.
- Alroy, J., 2010. Fair sampling of taxonomic richness and unbiased estimation of origination and
- 956 extinction rates. In: Alroy, J. Hunt, G. (Eds.), Quantitative Methods in Paleobiology.
- 957 Paleontol. Soc. Papers Vol. 16. pp. 55–80.
- 958 Alroy, J., Aberhan, M., Bottjer, D.J., Foote, M., Fürsich, F.T., Harries, P. J., Hendy, A.J., Holland,
- S.M., Ivany, L.C., Kiessling, W., Kosnik, M.A., Marshall, C.R., McGowan, A. I., Miller, A.I., 960
 Olszewski, T.D., Patzkowsky, M.E., Peters, S.E., Villier, L., Wagner, P.J., Bonuso, M., 961
 Borkow, P.S., Brenneis, B., Clapham, M.E., Fall, L.M., Ferguson, C.A., Hanson, V.L., Krug, 962
 A.Z., Layou, K.M., Leckey, E.H., Nürnberg, S., Powers, C.M., Sessa, J.A., Simpson, C., 963
 Tomašových, A., Visaggi., C.C. 2008. Phanerozoic trends in the global diversity of marine 964
 invertebrates. Science 321, 97-100.
- 965 Amberg, C.E.A., Collart, T., Salenbien, W., Egger, L.M., Munnecke, A., Nielsen, A.T., Monnet,
- 966 C., Hammer, Ø., Vandenbroucke, T.R.A., 2016. The nature of Ordovician limestone-marl
- 967 alternations in the Oslo-Asker district (Norway): witnesses of primary glacio-eustasy or
- 968 diagenetic rhythms? Sci Rep 6, 1–13.
- Bambach, R.K., Knoll, A.H. Wang, S.C., 2016. Origination, extinction, and mass depletions of
 marine diversity. Paleobiology 30(4): 522-542.
- 971 Benton, M.J., Dunhill, A.M., Lloyd, G.T., Marx, F.G., 2011. Assessing the quality of the fossil
- 972 record: insights from vertebrates. In: McGowan A.J., Smith A.B., Comparing the geological
- and fossil records: implications for biodiversity studies. London: Geological Society 358, 63–
- 974 94.

- 975 Bergman, N.M., Lenton, T.M., Watson, A.J., 2004. COPSE: a new model of biogeochemical
- 976 cycling over Phanerozoic time. Am. J. Sci. 304, 397–437.
- Berner, R.A., 2003. The long-term carbon cycle, fossil fuels and atmospheric composition. Nature
 426(6964), 323-326.
- 979 Berner, R.A., 2006. GEOCARBSULF: A combined model for Phanerozoic atmospheric O2 and
- 980 CO2. Geochimica et Cosmochimica Acta 70(23), 5653–5664.
- 981 Berner R.A., Canfield D.E., 1989. A new model for atmospheric oxygen over Phanerozoic time.
- 982 Am. J. Sci. 289(4), 333–361.
- 983 Bharadwaj, D.C., Tiwari, R.S., Venkatachala, B.S., 1973. Devonian mioflora from P'oshi District,
- 984 (Yunnan) China. Palaeobotanist 22, 152–169.
- 985 Brett, C.E., 2003. Durophagous predation in Paleozoic marine benthic assemblages. In: Kelley, P.,
- 986 Kowalewsky, M., Hansen, T. (Eds.), Predator—Prey Interactions in the Fossil Record,
- 987 Springer, Boston, MA., pp. 401–432.
- 988 Boucot, A.J., Chen, X., Scotese, C.R., Morley, R.J., 2013. Phanerozoic Paleoclimate: AnAtlas of
- 989 Lithologic Indicators of Climate. SEPM Concepts in Sedimentology and Paleontology No. 11.
- 990 SEPM (Society for Sedimentary Geology), Tulsa (478 p.).
- 991 Boulter, M.C., Spicer, R.A., Thomas, B.A., 1988. Patterns of plant extinction from some
- 992 palaeobotanical evidence. In: Larwood, G.P. (Ed.), Extinction and survival in the fossil record.
- 993 Systematics Association Special Volume 34, 1–36.
- 994 Butler, R.J., Benson, R.J., Carrano, W.T., Mannion, P.D., Upchurch, P., 2011. Sea level, dinosaur
- diversity and sampling biases: investigating the 'commoncause' hypothesis in the terrestrial
- realm. Proceedings of the Royal Society 278, 1165–1170.
- 997 Cai, C.Y., Lu, L.C., Wu, X.Y., Zhang, G.F., 1988. The Devonian biostratigraphy in Jiangsu, the
- 2018 Lower Yangtze Platform. p. 169–217. In: Institute of Geology, Jiangsu Petroleum and Nanjing

- 999 Institute of Geology and Palaeontology, Academia Sinica (Eds.), The Stratigraphy and
- 1000 Paleontology of Jiangsu Province, 1. Sinian–Triassic biostratigraphy of the Lower Yangtze
- 1001 Peneplatform in Jiangsu Region. Nanjing, Nanjing University Press. (in Chinese)
- 1002 Cao, X.Z., Zhou, Z.Q., Zhang, Y., Ye, X.R., 1984. Lithostratigraphy. In: Late Silurian and Devonian
- stratigraphy and palaeontology from west Qinling MTS. Xi'an Institute of geology and mineral
- 1004 resources of Ministry of geology and mineral resources, Nanjing Institute of Geology and
- 1005 Palaeontology, Nanjing: Nanjing University Press, 39–49.
- 1006 Cascales-Miñana, B., 2016. Apparent changes in the Ordovician–Mississippian plant diversity.
- 1007 Review of Palaeobotany and Palynology 227, 19–27.
- 1008 Cascales-Miñana, B., Servais T., Cleal, C.J., Gerrienne, P., Anderson J., 2018. Plants-the great
- 1009 survivors! The Geologists' Association & The Geological Society of London, Geology Today
 1010 34, 224–229.
- 1011 Chen, Q., Fan, J.X., Melchin, M.J., 2012. Methods for paleobiodiversity measurement and case
- studies of their applicability. Acta Palaeontologica Sinica 51, 445–462. (in Chinese with
 English summary)
- 1014 Chen, X.Q., 2006. The diversity and evolvement characteristics of the brachiopods in South
- 1015 China. In: Rong J.Y., Fang Z.J., Zhou Z.H., Zhan, R.B., Wang, X.D., Yuan, X.L.,
- 1016 Originations, Radiations and Biodiversity Changes—Evidences from the Chinese Fossil
- 1017 Record. Beijing, Science Press, 429–446, 891–892. (in Chinese with English abstract)
- 1018 Chen, Y.X., Ouyang, S., 1985. Discovery of megaspores from the upper part of the Leigutai
- 1019 Formation in Juyong of Jiangsu and its stratigraphical significance. Acta Palaeontologica
- 1020 Sinica 24, 267–274. (in Chinese with English abstract)
- 1021 Chen, Y.X., Ouyang, S., 1987. A complementary study on megaspores from Devonian-

- 1022 Carboniferous transition in Jurong, Jiangsu. Acta Palaeontologica Sinica 26, 435–448. (in
- 1023 Chinese with English abstract)
- 1024 Cheng, Y.Q., Hou, H.F., 2000. China stratigraphy, Devonian. Geology press, 12–16. (in Chinese)
- 1025 Cohen, K.M., Finney, S.C., Gibbard, P.L., Fan, J.X., 2013 (updated). The ICS International
- 1026 Chronostratigraphical Chart. Episodes 36, 199–204.
- 1027 Cooper, R.A., 2004. Measures of diversity. In: Webby, B.D., Paris, F., Droser, M.L., Percival, I.G.
- 1028 (Eds.), The Great Ordovician Biodiversification Event. Columbia University Press, New
 1029 York, pp. 52–57.
- 1030 Dahl, T.W., Hammarlund, E.U., Anbar, A.D., Bond, D.P.G., Gill, B.C., Gordon, G.W., Knoll,
- 1031 A.H., Nielsen, A.T., Schovsbo, N.H. Canfield, D.E., 2010. Devonian rise in atmospheric
- 1032 oxygen correlated to the radiations of terrestrial plants and large predatory fish. Proceedings
- 1033 of the National Academy of Sciences 107(42), 17911–17915.
- 1034 Ding, S., 1938. Method in pollen analysis and its application. Geological Review 3, 611–621. (in
 1035 Chinese)
- 1036 Edwards, D., Cherns, L., Raven, J.A., 2015. Could land-based early photosynthesizing ecosystems
- have bioengineered the planet in mid-Palaeozoic times? Palaeontology 58, 803–837.
- 1038 Ernst, A., 2013. Diversity dynamics and evolutionary patterns of Devonian Bryozoa.
- 1039 Palaeobiodiversity and Palaeoenvironments 93, 45–63.
- 1040 Falkowski P.G., Katz M.E., Knoll A.H., Quigg A., Raven J.A., Schofield O., Taylor F. J.R., 2004.
- 1041 The evolution of modern eukaryotic phytoplankton. Science 305, 354–360.
- 1042 Fang, X.S., Steemans, P., Streel, M., 1993. A New Advancement of the Devonian–Carboniferous
- boundary in Central Hunan Province, China. Chinese Science Bulletin 38, 1990–1994.
- 1044 Fang, Z.J., Cai, C.Y., Wang, Y., Li, X.X., Gao, L.D., Wang, C.Y., Geng, L.Y., Wang, S.Q., Wang,

1045	N.Z., Li, D.	Y., 1994.	New	advance	in	the	study	of	the	Silurian-	-Devonian	boundary	in
------	--------------	-----------	-----	---------	----	-----	-------	----	-----	-----------	-----------	----------	----

- 1046 Qujing, East Yunnan. Journal of Stratigraphy 18, 81–90. (in Chinese with English abstract)
- 1047 Feng, S.N., 1984. Chapter two: The Devonian. In: Feng et al., 1984. The biostratigraphy of the
- 1048 Three Gorges area, 3, the fascicle of the Late Palaeozoic. Geological Publishing House, 6–30.
- 1049 (in Chinese)
- 1050 Flügel, E., Kiessling, W., 2002. Patterns of Phanerozoic reef crises. In: Kiessling, W., Flügel, E.,
- 1051 Golonka, J. (Eds.), Phanerozoic Reef Patterns: SEPM Spec. Pub., vol. 72, pp. 691–733.
- 1052 Foote, M., 2000. Origination and Extinction Components of Taxonomic Diversity: General
- 1053 Problems. Paleobiology 26, 74–102.
- 1054 Gao, L.D., 1978. The Early Devonian spores and acritarchs in Liujing, Guangxi. p. 346–358. In:
- 1055 The Institute of Geology, Chinese Academy of Geological Sciences (Eds.), Proceedings of
- 1056 the National Conferences on Devonian of South China. Beijing, Geological Publishing
- 1057 House. (in Chinese)
- 1058 Gao, L.D., 1980. Lower Carboniferous spore assemblage from the Qianheishan formation of
- 1059Jingyuan County, Kansu and its age. Bulletin of the Chinese academy of geological sciences
- 1060 1, 49–75. (in Chinese with English summary)
- 1061 Gao, L.D., 1981. Devonian spore assemblages of China. Review of Palaeobotany and Palynology
 1062 34, 11–23.
- 1063 Gao, L.D., 1983a. Discovery of Late Devonian spore assemblage from Nyalam County, Xizang
- 1064 (Tibet) and their stratigraphic significance. Contribution to the Geology of the Qinghai-
- 1065 Xizang (Tibet) Plateau 8, 183–217. (in Chinese)
- 1066 Gao, L.D., 1983b. Devonian and Carboniferous spores. In: Chengdu Institute of Geology and
- 1067 Mineral Resources (Eds.) Paleontological atlas of southwestern China (Microfossils).

- 1068 Beijing, Geological Publishing House, 481–520. (in Chinese)
- 1069 Gao, L.D., 1984. Early Devonian spores and acritarches from the Guijiatun Formation of Qujing,
- 1070 Yunnan. Bulletin of the Institute of Geology, Chinese Academy of Geological Sciences 9,
- 1071 125–136. (in Chinese with English summary)
- 1072 Gao. L.D., 1985. The Late Devonian-Early Carboniferous spore assemblages from Muhua,
- 1073 Guizhou. In: Hou, H.F., Ji, Q., Wu, X.H., Xiong, J.F., Wang, S.T., Gao, L.D., Sheng, H.B.,
- 1074 Wei, J.Y., Turner, S.(Eds.), 1985. Devonian–Carboniferous boundary in Muhua section,
- 1075 Guizhou. Geological Press, 50–85. (in Chinese)
- 1076 Gao, L.D., 1986. Late Devonian and Early Carboniferous acritarchs from Nyalam County, Xizang
- 1077 (Tibet), China. Review of Palaeobotany and Palynology 47, 17–30.
- 1078 Gao, L.D., 1987. Late Devonian and Early Carboniferous Miospore Zonations and the boundary
- 1079 of Devonian–Carboniferous in China. C.R.11 Congr. Int. Geol. Strat. Carboniferous (Beijing)
- 1080 3, 165–181.
- 1081 Gao, L.D., 1988a. Spore-palyno-stratigraphy. In: Hou, H.F., Wan, Z.Q., Xian, S.Y.(Eds.), Chengdu
- 1082 Institute of Geology and Mineral Resources, CAGS, Institution of Geology. Stratigraphy,
- 1083 palaeontology and sedimental facies of Devonian in Longmenshan, Sichuan. Beijing,
- 1084 Geological Publishing House, 99–105. (in Chinese)
- 1085 Gao, L.D., 1988b. Late Devonian and Early Carboniferous miospores zones from Nyalam County,
- 1086 Xizang (Tibet) and the boundary of Devonian–Carboniferous. In: Tectonic evolution of the
- 1087 Lithosphere of the Himalyas-Professional Papers of Xizang (Tibet) Palaeotology, 181–247
- 1088 (in Chinese with English abstract)
- 1089 Gao, L.D., 1988c. Recent advance in the study of sporopollen of the Devonian–Carboniferous
- 1090 boundary from South China. Geology in China 6, 25–26. (in Chinese)

- 1091 Gao, L.D.,1988d. Archaeoperisaccus in China: its stratigraphic and palaeogeographical
 1092 significance. Pollen et Spore 30, 461–470.
- 1093 Gao L.D., 1988e. Palynostratigraphy at the Devonian–Carboniferous boundary in the Himalayan
- 1094 region, Xizang (Tibet), China. The Second Intern. Symposium on the Devonian System 3,
- 1095 159–170.
- 1096 Gao, L.D., 1989a. The miospore assemblage from Yuntaiguan Formation in northwestern Hunan
- and western Hubei and its stratigraphical significance. Hunan Geology 8, 1–12. (in Chinesewith English abstract)
- 1099 Gao, L.D., 1989b. Geological range and geographical distribution of Archaeoperisaccus. Acta

1100 Micropalaeontologica Sinica 6, 197–206. (in Chinese with English abstract)

- 1101 Gao, L.D., 1990a. Miospore zones in the Devonian–Carboniferous boundary beds in Hunan and
- their stratigraphical significance. Geological Review 36, 58-68. (in Chinese with English
- abstract)
- 1104 Gao, L.D., 1990b. Spore assemblages from the Wangjiadian Formation in Zhangxian County,
- 1105 Gansu and their age. Gansu Geology 11, 1–12. (in Chinese with English abstract)
- 1106 Gao, L.D., 1991a. Late Devonian and Early Carboniferous miospore zones from southeastern
- 1107 Guizhou and the boundary of the Devonian And Carboniferous. Guizhou Geology 8, 59–69.
- 1108 (in Chinese with English abstract)
- 1109 Gao, L.D., 1991b. New discovery of spores from the Nanwan Formation of the Xinyang group,
- 1110 Henan, and its geology significance. Bulletin of the Chinese Academy of Geological Sciences
- 1111 24, 85–99. (in Chinese with English abstract)
- 1112 Gao, L.D., 1991c. Recent advance in the study of the Late Devonian-Early Carboniferous
- palynostratigraphy from the lower Yangtze region. Geology in China 8, 28–29. (in Chinese)

- 1114 Gao, L.D., 1992. Palynostratigraphy at the Devonian–Carboniferous boundary in West Hubei and
- 1115 northwest Hunan Provinces. Bulletin of the Institute of Geology, Chinese Academy of
- 1116 Geological Sciences 23, 171–192. (in Chinese with English abstract)
- 1117 Gao, L.D., 1993. Late Silurian–Early Devonian spores and acritarchs from west Junggar. Xinjiang
- 1118 Geology 11, 192–206. (in Chinese with English abstract)
- 1119 Gao, L.D., 1996a. Palynomorphs from Baruntehua Formation at West Hills, east Wuzhumuqin Qi,
- 1120 Inner Mongolia and their age. Jour Geol and Min Res North China, 24–30. (in Chinese with1121 English abstract)
- 1122 Gao, L.D., 1996b. Late Silurian–Early Devonian spores, acritarchs from Shidian, West Yunnan.
- 1123 Acta Geoscientia Sinica (Bulletin of the Chinese Academy of Geological Sciences) 17, 105–
- 1124 114. (in Chinese with English abstract)
- 1125 Gao, L.D., 1997. Acritarchs from Lower Devonian Ganxi and Xiejiawan formations in
- 1126Longmenshan mountain, Sichuan. Acta Geologica Gansu 6, 16–24. (in Chinese with English
- abstract)
- 1128 Gao, L.D., 1999a. Acritarchs of Devonian from Shidian, West Yunnan and their
- palaeoenvironments. Journal of Palaeogeography 1, 35–44. (in Chinese with English abstract)
- 1130 Gao, L.D., 1999b. Recent advance in the study of the Late Devonian and early Carboniferous in
- the Lower Yangtze Valley, China. Newsletter on Carboniferous Stratigraphy, IUGS 17, 26–28.
- 1132 Gao, L.D., 2015. The Late Devonian–Early Carboniferous miospore zonation in the lower Yangtze
- 1133 Valley, China and the Devonian–Carboniferous boundary. Acta Geoscientica Sinica 36, 7–21.
- (in Chinese with English abstract)
- 1135 Gao, L.D., He, Z.S., 1998. Late Devonian of Sporopollen Bacan well 1 in West Tarim Basin and
- its stratigraphic significance. Regional Geology of China 17, 147–148. (in Chinese with

- 1137 English abstract)
- 1138 Gao, L.D. He, Z.S., Wang, H., Zhong, H.M., 1991. The discovery of early Early Carboniferous
- 1139 miospore in northern Tarim and its geological significance. Geology in China 12, 27–28. (in
- 1140 Chinese)
- 1141 Gao, L.D., Hou, J.P., 1975. The Early-Middle Dovenian spores and their stratigraphical
- significance in Dushan and Duyun, Guizhou. Professional Papers of Stratigraphy and
 Palaeontology 1, 170–232. (in Chinese)
- 1144 Gao, L.D., Liu, Z.G., 1988. The discovery of the microfossils in Xinyang group, Henan, and the
- 1145 geological significance. Geological Review 5, 412. (in Chinese)
- 1146 Gao, L.D., Ji, L.X., 1992. Carboniferous sporopollen from Qinghai and its stratigraphic
- significance. Qinghai geology 1, 1–10. (in Chinese with English abstract)
- 1148 Gao, L.D., Wang, G.X., 1990. Early Devonian miospore assemblage from the Yuankou Formation
- 1149 in southern Hunan and its stratigraphical significance. Hunan Geology 9, 1–9. (in Chinese with
- 1150English abstract)
- 1151 Gao, L.D., Wang, T., Wang, Z.Q., Bai, Y.L., Zhao, L.L., 2014. Discovery of spores from the
- epimetamorphic rocks in southern Anhui and its geological significance. Geological Bulletin
- of China 33, 1267–1273. (in Chinese with English abstract)
- 1154 Gao, L.D., Wang, Z.Q., Wang, T., Jiang, C.F., Yan, Z., Yan, Q.R., 2009. Discovery of the Middle
- 1155 Devonian spores from Baimianxia Formaion of Sanhuashi Group, Xixiang-Shiquan region,
- 1156 South Qinling, China and its geological significance. Geological Bulletin of China 28, 403–
- 1157 411. (in Chinese with English abstract)
- 1158 Gao, L.D., Wang, Z.Q. Wang, T., Yan, Q.R., Yan, Z., Li, Q.G., 2006. Discovery of Devonian
- spores in the Huoshenmiao Formation of the Erlangping Group in the Xixia area, Henan,

- 1160 China. Geological Bulletin of China 25, 1287–1294. (in Chinese with English abstract)
- 1161 Gao, L.D., Ye, X.R., 1987. Late Silurian and Devonian spores from west Qinling MTS., China. In:
- 1162 Late Silurian and Devonian stratigraphy and palaeontology from west Qinling MTS. Xi'an
- 1163 Institute of geology and mineral resources of ministry of geology and mineral resources,
- 1164 Nanjing Institute of Geology and Palaeontology, Nanjing, Nanjing University Press, 379–
- 1165 450. (in Chinese)
- 1166 Gao, L.D., Zhan, J.Z, 1994. Discovery and significance of *Retispora lepidophyta* from Qizilafu
- 1167 group, Yecheng County, Xinjiang. Regional Geology of China 3, 286. (in Chinese)
- 1168 Gao, L.D., Zhong, G.F., 1984. The Devonian miospore from the Three Gorges area. In: Feng, S.N.
- et al., 1984. The biostratigraphy of The Three Gorges area, 3, the fascicle of the Late

1170 Palaeozoic. Geological Publishing House, 306–317. (in Chinese)

1171 Geology and mineral bureau of Xinjiang Uygur Autonomous region, 1982. Regional geology of

1172 Xinjiang Uygur Autonomous region, Geology Press, 112–135.

- 1173 Geology and mineral bureau of Hunan Province, 1988. Regional geology of Hunan Province,
- 1174 Geology Press, 100–134.
- 1175 Gerrienne, P., Servais, T. Vecoli, M., 2016. Plant evolution and terrestrialization during Palaeozoic

times—The phylogenetic context. Review of Palaeobotany and Palynology 227, 4–18.

- 1177 Giesen, P., Berry, C.M., 2013. Reconstruction and growth of the early tree Calamophyton
- 1178 (Pseudosporochnales, Cladoxylopsida) based on exceptionally complete specimens from
- 1179 Lindlar, Germany (Mid–Devonian): organic connection of Calamophyton branches and
- 1180 Duisbergia trunks. International Journal of Plant Sciences 174, 665–686.
- 1181 Gong Y.M, Zong R.W., 2015. Paleozoic Stratigraphic Regionalization and Paleogeographic
- 1182 Evolution in Western Junggar, Northwestern China. Earth Science- Journal of China

- 1183 University of Geosciences 40, 461–484. (in Chinese with English abstract)
- 1184 Gutak, J.M., Antonova, V.A., Ruban, D.A., 2011. Diversity and richness of the Devonian
- terrestrial plants in the Southeastern Mountainous Altay (Southern Siberia): Regional versus
- global patterns. Palaeogeography, Palaeoclimatology, Palaeoecology 299, 240–249.
- 1187 Hammer, Ø., Harper, D.A.T., Ryan, P.D., 2001. PAST: Paleontological Statistics Software
- 1188 Package for Education and Data Analysis. Palaeontologia Electronica 4, 1–9.
- 1189 Harper Jr, C.W., 1996. Patterns of diversity, extinction and origination in the Ordovician-
- 1190 Devonian stropheodontacea. Historical Biology 11, 267–288.
- 1191 He, S.C., Ouyang, S., 1993. Spore assemblages from Devonian–Carboniferous transitional beds of
- Hsihu Formation, Fuyang, W. Zhejiang. Acta Palaeontologica Sinica 32, 31–48. (in Chinesewith English abstract)
- 1194 Hearing, T.W., Harvey, T.H.P., Williams, M., Leng, M.J., Lamb, A.L., Wilby, P.R., Gabbott, S.E.,
- Pohl, A. Donnadieu, Y., 2018. An early Cambrian greenhouse climate. Science Advances4, eaar5690.
- 1197 Hou, H.F., Wan, Z.Q., Xian, S.Y., 1988. Chengdu Institute of Geology and Mineral Resources,
- CAGS, Institution of Geology. Stratigraphy, palaeontology and sedimental facies of
 Devonian in Longmenshan, Sichuan. Beijing, Geological Publishing House, 7–35. (in
- 1200 Chinese)
- 1201 Hou, J.P., 1982. Some spore assemblages of the Devonian-Carboniferous transition from
- 1202 Xikuangshan District, central Hunan. Bulletin of the Institute of Geology, Chinese Academy
- 1203 of Geological Sciences 5, 81–92. (in Chinese)
- 1204 Hsü J., 1950. Devonian spores from Yunnan. China. Proceedings on the 7th International Botanical
- 1205 Congress. Stockholm, 888.

1206	Huano M	2009	The first	exploration	of the	Lower	Devonian	Spore	Assemblages	in	Guixi
1200	muang, wi.,	2007.	THE HIST	CAPIOI atton	or the	LUWU	Devoluan	Spore	Assemblages	111	Ouini

- 1207 formation from Longmen Mountains, Sichuan Province. The abstracts of the 10th national
- 1208 congress of the Chinese paleontological society and the 25th annual academic annual
- 1209 conference, 77. (in Chinese)
- 1210 Huang, M., Zhu, H.C., Liu, F., Peng, H.P., 2016. Lower and Middle Devonian Spore Assemblages
- 1211 from Longmen Mountains, Sichuan Province. Geological Review 62, 1533-1548. (in
- 1212 Chinese with English abstract)
- 1213 Hurlbert, S.H, 1971. The non concept of species diversity: a critique and
- alternativeparameters. Ecology52, 577–586.
- 1215 Horowitz, A.S., Pachut, J.F., Anstey, R.L., 1996. Devonian Bryozoan Diversity, Extinctions, and
- 1216 Originations. Journal of Paleontology 70, 373–380.
- 1217 Joachimski, M.M., Breisig, S., Buggisch, W., Talent, J.A., Mawson, R., Gereke, M., Morrow,
- 1218 J.R., Day, J., Weddige, K., 2009. Devonian climate and reef evolution: Insights from oxygen
- isotopes in apatite. Earth & Planetary Science Letters 284, 599–609.
- 1220 Johnson, J.G., Klapper, G., Sandberg, C.A., 1985. Devonian eustatic fluctuations in Euramerica.
- 1221 Geological Society of American Bulletin 96, 567–587.
- 1222 Katz, M.E., Finkel, Z.V., Grzebyk, D., Knoll, A.H., Falkowski, P.G., 2004. Evolutionary
- 1223 Trajectories and Biogeochemical Impacts of Marine Eukaryotic Phytoplankton. Annual
- 1224 Review of Ecology Evolution & Systematics 35, 523–556.
- 1225 Kenrick, P., Wellman, C.H., Schneider, H. Edgecombe, G.D., 2012. A timeline
- 1226 forterrestrialization: consequences for the carbon cycle in the Palaeozoic. Philosophical
- 1227 Transactions of the Royal Society B: Biological Sciences, 367(1588): 519–536.
- 1228 Kiessling, W., 2002. Secular variations in the Phanerozoic reef ecosystem. Spec. Publ. -Soc. Econ.

- 1229 Paleontol. Mineral. 72, 625–690.
- 1230 Klug, C., Kroger, B., Kiessling, W., Mullins, G.L., Servais, T., Fryda, J., Korn, D., Turner, S.,
- 1231 2010. The Devonian nekton revolution. Lethaia 43, 465–477.
- 1232 Knoll, A.H., Niklas, K.J., Gensel, P.G., Tiffney, B.H., 1984. Character Diversification and Patterns
- 1233 of Evolution in Early Vascular Plants. Paleobiology 10, 34–47.
- 1234 Knoll, A.H., Niklas, K.J., Tiffney, B.H., 1979. Phanerozoic land-plant diversity in north america.
- 1235 Science 206, 1400–1402.
- 1236 Kump, L.R., 1988. Terrestrial feedback in atmospheric oxygen regulation by fire and phosphorus.
- 1237 Nature 335, 152–154.
- 1238 Le Hir, G., Donnadieu, Y., Goddéris, Y., Meyer-Berthaud, G., Ramstein, G., Blakey, R., 2011.
- 1239 The climate change caused by land-plant invasion. Earth and Planetary Science Letters 310,1240 203-221.
- 1241 Lenton, T.M., Dahl, T.W., Daines, S.J., Mills, B.J.W., Ozaki, K., Saltzman, M.R. Porada, P.,
- 1242 2016. Earliest land plants created modern levels of atmospheric oxygen. Proceedings of the
- 1243 National Academy of Sciences 113(35), 9704–9709.
- 1244 Lerosey-Aubril, R., Feist, R., 2012. Quantitative approach to diversity and decline in Late
- 1245 Palaeozoic trilobites, Earth and life. Springer, pp. 535–555.
- 1246 Li, C.S., 2000. Devonian plants and stratum in Wuhan, Hubei Province, China. Chinese Bulletin of
- 1247 Botany 17 (Suppl.), 1–10. (in Chinese with English abstract)
- 1248 Li, H.M., Zhang, Y., Ying, Z.E., Zhang, X.D., Liu, W.H., 1987. Cishan Formation-Early
- Aikuanian strata in the Nanjing region. Journal of Stratigraphy11, 116–119. (in Chinese withEnglish abstract)
- 1251 Li, J., Servais, T., Yan, K., Su, W.B., 2008. Chinese Ordovician acritarch diversity curves. Acta

- 1252 Micropalaeontologica Sinica 25, 215–224. (in Chinese with English abstract)
- 1253 Liao, W.H., 2006. Diversity of Devonian Rugose in South China. In: Rong J.Y., Fang Z.J., Zhou
- 1254 Z.H., Zhan, R.B., Wang, X.D., Yuan, X.L., Originations, Radiations and Biodiversity
- 1255 Changes—Evidences from the Chinese Fossil Record. Beijing: Science Press, 417–428, 889–
- 1256 890. (in Chinese with English abstract)
- 1257 Liao, W.H., Ruan, Y.P., 2003. Devonian Biostratigraphy of China. In: Zhang, W.T., Chen, P.J.,
- 1258 Palmer, A.R. (Eds.) Biostratigraphy of China. Beijing: Science Press, 237–279. (in Chinese)
- 1259 Liu, S.W., Gao, L.D., 1985. Conchostracans and spores of Upper Devonian Huangjiadeng
- 1260 Formation in Hubei Province. Bulletin of the Chinese Academy of Geological Sciences 11,
- 1261 113–125. (in Chinese)
- 1262 Lu, L.C., 1980a. Devonian miospores from the Longhuashan section in Zhanyi of Yunnan and
- their stratigraphic significance. Memoirs of Nanjing Institute of Geology and Palaeontology,

1264 Academia Sinica 14, 1–62. (in Chinese with English abstract)

- 1265 Lu, L.C., 1980b. On the occurrence of Archaeoperisaccus in E. Yunnan. Acta Palaeontologica
- 1266 Sinica 19, 500–504. (in Chinese with English abstract)
- 1267 Lu, L.C., 1981. Upper Devonian (Frasnian) sporopollen assemblage from the Damaidi area of
- 1268 Dukou, Sichuan Province. Bulletin of Nanjing Institute of Geology and Palaeontology 3, 91–
- 1269 130. (in Chinese)
- 1270 Lu, L.C., 1988. Middle Devonian microflora from Haikou Formation at Shijiaopo in Zhanyi of
- 1271 Yunnan, China. Memoirs of Nanjing Institute of Geology and Palaeontology, Academia
- 1272 Sinica 24, 109–222. (in Chinese with English abstract)
- 1273 Lu, L.C., 1994a. Devonian–Carboniferous miospore assemblages from the Wutung Formation in
- 1274 Longtan near Nanjing, Jiangsu. Acta Micropalaeontologica Sinica 11, 153–199. (in Chinese

- 1275 with English abstract)
- 1276 Lu, L.C., 1994b. A restudy of "Retispora lepidophyta" in China. Acta Micropalaeontologica Sinica
- 1277 11, 469–478. (in Chinese with English abstract)
- 1278 Lu, L.C., 1995. Miospores from Shaodong Member at Jieling Section of Hunan, China and their
- 1279 geological age. Acta Palaeontologica Sinica 34, 40–52. (in Chinese with English summary)
- 1280 Lu, L.C., 1997a. Microflora from Shaodong Member at Jieling section, Hunan, China. Acta
- 1281 Palaeotologica Sinaca 36, 187–206. (in Chinese with English abstract)
- 1282 Lu, L.C., 1997b. Miospores from the Hujiersite Formation at Aherbruckomha in Hoboksar,
- 1283 Xinjiang. Acta Micropalaeontologica Sinica 14, 295–314. (in Chinese with English abstract)
- 1284 Lu, L.C., 1999. On the miospore assemblages of the heishantou formation at aherbruckomha in
- 1285 Horboksar, Xinjiang, with additional reference to the transition stratum from Devonian to
- 1286 Carboniferous. In: Palaeozoic fossils in northern Xinjiang, Nanjing university press, 1–141. (in
- 1287 Chinese with English summary)
- 1288 Lu, L.C., Ouyang, S., 1976. The Early Devonian spore assemblage from the Xujiachong
- 1289 Formation at Cuifengshan, in Quijng of Yunnan. Acta Palaeontologica Sinica 15, 21–40. (in
- 1290 Chinese with English summary)
- Lu, L.C., Ouyang, S., 1978. Devonian megaspores from the Zhanyi district, E. Yunna. Acta
 Palaeontologica Sinica 17, 69–82. (in Chinese with English summary)
- Lu, L.C, Wicander, R., 1988. Upper Devonian acritarchs and spores from the Hongguleleng
 Formation, Hefeng district in Xinjiang, China. Revista Española de Micropaleontología 20,
 109–148.
- 1296 Ma, X.P., Gong, Y.M., Chen, D.Z., Racki, G., Chen, X.Q., Liao, W.H., 2016. The Late Devonian
- 1297 Frasnian–Famennian Event in South China–Patterns and causes of extinctions, sea level

- 1298 changes, and isotope variations. Palaeogeography Palaeoclimatology Palaeoecology 448, 224–
- 1299 244.
- 1300 Ma, X.P., Liao, W.H., Wang, D.M., 2009. The Devonian System of China, with a discussion on
- sea-level change in South China. Geological Society London 314, 241–262.
- 1302 Marshall, J.E.A., Zhu, H.C., Wellman, C.H., Berry, C.M., Wang, Y., Xu, H.H., Breuer, P., 2017.
- 1303 Provincial Devonian spores from South China, Saudi Arabia and Australia. Revue De
 1304 Micropaléontologie 60, 403–409.
- 1305 Martin, R.E., Servais, T., 2019. Did the evolution of the phytoplankton fuel the diversification of
- the marine biosphere? Lethaia (in press). DOI 10.1111/let.12343.
- 1307 Martin, R.E., Quigg, A., Podkovyrov, V., 2008. Marine biodiversification in response to evolving
- phytoplankton stoichiometry. Palaeogeography Palaeoclimatology Palaeoecology 258, 277–
 291.
- 1310 McGhee, G.R., 1996. The Late Devonian mass extinction the Frasnian/Famennian crisis. Critical
- Moments in Paleobiologyand Earth History Series. Columbia University Press, NewYork,303.
- 1313 Miller, A.I. Foote, M., 1996. Calibrating the Ordovician Radiation of marine life: implications for
- 1314 Phanerozoic diversity trends. Paleobiology 22, 304–309.
- 1315 Miller, K.G., Kominz, M.A., Browning, J.V., Wright, J.D., Mountain, G.S., Katz, M.E.,
- 1316Sugarman, P.J., Cramer, B.S., Christieblick, N., Pekar, S.F., 2005. The Phanerozoic
- 1317 record of global sea-level change. Science 310, 1293–1298.
- 1318 Nowak, H., Servais, T., Monnet, C., Molyneux, S.G. Vandenbroucke, T.R.A., 2015. Phytoplankton
- 1319 dynamics from the Cambrian Explosion to the onset of the Great Ordovician
- 1320 Biodiversification Event: A review of Cambrian acritarch diversity. Earth-Science

- 1321 Reviews 151, 117–131.
- 1322 Ouyang, S., 1984. Microfossils from the Devonian Heitai formation of Mishan County,
- 1323 Heilongjiang Province. Acta Palaeontologica Sinica 23, 69–84. (in Chinese with English
- 1324 summary)
- 1325 Ouyang, S., 2000. Succession of Late Palaeozoic palynological assemblages in Jiangsu. Journal of
- 1326 Stratigraphy 24, 230–235. (in Chinese with English abstract)
- 1327 Ouyang, S., 2003. The study of Carboniferous Permian palynofloras in N. Xinjiang, NW China.
- 1328 University of science and technology of China press, 143–426. (in Chinese with English
- summary)
- 1330 Ouyang, S., Chen, Y.X., 1987a. Miospore assemblages from the Devonian-Carboniferous
- transition in Jurong of southern Jiangsu with special reference to the geological age of the
- 1332 Wutung Group. Memoirs of Nanjing Institute of Geology and Palaeontology, Academia
- 1333 Sinica 23, 1–92. (in Chinese)
- 1334 Ouyang, S., Chen, Y.X., 1987b. Miospores of the Famennian and Tournaisian deposits from a
- borehole in the Baoying District, central Jiangsu. Acta Micropalaeontologica Sinica 4, 195–
- 1336 215. (in Chinese with English abstract)
- 1337 Ouyang, S., Chen, Y.X., 1989. Palynology of Devonian–Carboniferous transition sequences of
- 1338 Jiangsu, E. China. Palaeontologia Cathayana 4, 439–473.
- 1339 Ouyang, S., Lu, L.C., Zhu, H.C., Liu, F., 2017. The Late Paleozoic spore and pollen of China.
- 1340 Press of University of Science and Technology of China, 1–1092. (in Chinese with English1341 abstract)
- 1342 Pan, J., Wang, S.T., Gao, L.D., Hou, J.P., 1978. The Devonian continental facies of South China.
- 1343 p. 240–269. In: The Institute of Geology, Chinese Academy of Geological Sciences (Eds.),

- 1344 Proceedings of the National Conferences on Devonian of South China. Beijing, Geological
- 1345 Publishing House. (in Chinese)
- 1346 Pei, F., 1992. The discovery of the Devonian–Carboniferous spores in Nanzhao, Henan. Regional
- 1347 Geology of China 1, 97. (in Chinese)
- 1348 Percival, L.M.E., Davies, J.H.F.L., Schaltegger, U., De Vleeschouwer, D., Da Silva, A.C. Föllmi,
- 1349 K.B., 2018. Precisely dating the Frasnian–Famennian boundary: implications for the
- 1350 cause of the Late Devonian mass extinction. Scientific Reports 8(1): 9578.
- 1351 Peters, S.E., Foote, M., 2001. Biodiversity in the Phanerozoic: a reinterpretation. Paleobiology 27,
- 1352 583-601.
- 1353 R Core Team, 2018. R: A language and environment for statistical computing. R Foundation for
- 1354 Statistical Computing, Vienna, Austria. ([WWW Document]. URL <u>https://www.r-project.org/</u>.
- 1355 Accessed:04/01/2019).
- 1356 Raup, D.M., 1972. Taxonomic diversity during the Phanerozoic. Science 177, 1065–1071.
- 1357 Raup, D.M., 1975. Taxonomic diversity estimation using rarefaction. Paleobiology 1, 333–342.
- 1358 Raymond, A. Metz, C., 1995. Laurussian Land-Plant Diversity During the Silurian and Devonian:
- 1359 Mass Extinction, Sampling Bias, or Both? Paleobiology 21, 74–91.
- 1360 Richard A.F., Robert M.O., 1997. Evolutionary History. In: Whittington, H.B., Chatterton, B.D.E.,
- 1361 Speyer, S.E., Fortey, R.A., Owens, R.M., Chang, W.T., Dean, W.T., Jell, P.A., Laurie,
- 1362 J.R., Palmer, A.R., Repina, L.N., Rushton, A.W.A., Shergold, J.H., Clarkson, E.N.K.,
- 1363 Wilmot, N.V., and Kelly, S.R.A. (Eds.). Treatise on Invertebrate Paleontology. Part O.
- 1364 Arthropoda 1. Trilobita, Revisited. The Geological Society of America and the University
- 1365 of Kansas, Boulder and Lawrence. pp. 249–282.
- 1366 Richardson, J.B., McGregor, D.C. 1986. Silurian and Devonia spore zones of the Old Red

1367 Sandstone continent and adjacent regions. Geological Survey of Canada Bulletin, 36	4, 79	۶ŗ	эp.
---	-------	----	-----

- 1368 Rong, J.Y., Fan, J.X., Miller, A.I., Li, G.X., 2007. Dynamic patterns of latest Proterozoic-
- Palaeozoic–early Mesozoic marine biodiversity in South China. Geological Journal 42, 431–
 454.
- 1371 Rubinstein, C.V., Gerrienne, P., De La Puente, G.S., Astini, R.A., Steemans, P., 2010. Early
- 1372 Middle Ordovician evidence for land plants in Argentina (eastern Gondwana). New1373 Phytologist 188, 365–369.
- 1374 Sepkoski Jr., J.J., 1975. Stratigraphic biases in the analysis of taxonomic
 1375 survivorship.Paleobiology 1, 343–355.
- 1376 Servais, T., Lehnert, O., Li, J., Mullins, G.L., Munnecke, A., Nützel, A., Vecoli, M., 2008. The
- 1377 Ordovician Biodiversification: revolution in the oceanic trophic chain. Lethaia 41, pp. 99–109.
- 1378 Servais, T., Martin, R.E., Nutzel, A., 2016. The impact of the 'terrestrialisation process' in the late
- Palaeozoic: pCO2, pO2, and the 'phytoplankton blackout'. Review of Palaeobotany and
 Palynology 224, 26–37.
- 1381 Shen, S.Z., Shi, G.R., 2016. Paleobiogeographical extinction patterns of Permian brachiopods in
- the Asian–western Pacific region. Paleobiology 28(4), 449-463.
- 1383 Signor, P.W., Brett, C.E., 1984. The mid-Paleozoic precursor to the Mesozoic marine revolution.
 1384 Paleobiology 10, 229–245.
- 1385 Smith, A.B., 2001. Large-scale heterogeneity of the fossil record: implications for Phanerozoic
- diversity studies. Philosophical Transactions of the Royal Society, Series B 356, 351–
 367.
- 1388 Sperling, E.A., Wolock, C.J., Morgan, A.S., Gill, B.C., Kunzmann, M., Halverson, G.P.,
- 1389 Macdonald, F.A., Knoll, A.H. Johnston, D.T., 2015. Statistical analysis of iron

- 1390 geochemical data suggests limited late Proterozoic oxygenation. Nature 523(7561), 451.
- 1391 Steemans, P., Fang, X.S., Streel, M., 1996. Retizonomonoletes hunanensis Fang et al., 1993 and

1392 the *lepidophyta* morphon. *Mém. Inst. géol. Univ. Louvain* 36, 73–88.

- 1393 Stein, W.E., Mannolini, F., Hernick, L.V., Landing, E., Berry, C.M., 2007. Giant cladoxylopsid
- trees resolve the enigma of the Earth's earliest forest stumps at Gilboa. Nature 446, 904–
- **1395** 907.
- 1396 Streel, M., Fairon-Demaret, M., Loboziak, S., 1990. Givetian–Frasnian phytogeography
- 1397 of Euramerica and western Gondwana based on miospore distribution. In: McKerrow,
- 1398 W.S., Scotese, C.R. (Eds.), Palaeozoic Paleogeography and Biogeoraphy. Geol. Soc.
- 1399 Mem. 12, pp. 291–296.
- 1400 Streel, M., Caputo, M.V., Loboziak, S., Melo, J.H.G., 2000. Late Frasnian-Famennian climates
- based on palynomorph analyses and the question of the Late Devonian glaciations. Earth
- 1402 Science Reviews 52, 121–173.
- 1403 Strother, P.K., 2008. A speculative review of factors controlling the evolution of phytoplankton
- during Paleozoic time. Revue De Micropaléontologie 51, 9–21.
- 1405 Su, J.P., Huang, W.T., 2000. The features and time-discussion of the spore assemblages from
- Shujiaba formation in west Qinling area. Acta Geologica Gansu 9, 16–22. (in Chinese withEnglish abstract)
- 1408 Tetard, M., Monnet, C., Noble, P.J. Danelian, T., 2017. Biodiversity patterns of Silurian Radiolaria.
- Earth-Science Reviews 173, 77–83.
- 1410 Tian, J.J., Zhu, H.C., 2005. Devonian miospore biostratigraphy of the Longhuashan and Xichong
- 1411 Formations in Zhanyi of Yunnan. Journal of Stratigraphy 29, 311–312. (in Chinese with
- 1412 English abstract)

- 1413 Tian, J.J., Zhu, H.C., 2009. The Late Silurian–Middle Devonian miospore biostratigraphy from
- 1414 eastern Yunnan. The abstracts of the 10th national congress of the Chinese paleontological
- society and the 25th annual academic annual conference, 77. (in Chinese)
- 1416 Tian, J.J., Zhu, H.C., Huang, M., Liu, F., 2011. Late Silurian to Early Devonian Palynomorphs
- 1417 from Qujing, Yunnan, Southwest China. Acta Geologica Sinica (English Edition) 85, 559–568.
- 1418 Traverse, A., 2007. Paleopalynology, second ed. Springer, Netherlands.
- 1419 Trotter, J.A., Williams, I.S., Barnes, C.R., Lécuyer, C. Nicoll, R.S., 2008. Did cooling oceans
- 1420 trigger Ordovician biodiversification? Evidence from conodont thermometry. Science
- **1421 321**, 550–554.
- 1422 Van Geldern, R., Joachimski, M.M., Day, J., Jansen, U., Alvarez, F., Yolkin, E.A., Ma, X.P.,
- 1423 2006. Carbon, oxygen and strontium isotope records of Devonian brachiopod shell calcite.
- 1424 Palaeogeogr. Palaeoclimatol. Palaeoecol. 240, 47–67.
- 1425 Wallace, M.W., Hood, A.V., Shuster, A., Greig, A., Planavsky, N.J. Reed, C.P., 2017.
- 1426 Oxygenation history of the Neoproterozoic to early Phanerozoic and the rise of land plants.
- Earth & Planetary Science Letters 466, 12–19.
- 1428 Wang, G.X., Jing, Y.J., Zhuang, J.L., Zhang, C.F., 1987. The Devonian–Carboniferous boundary
- of benthonic facies in central Hunan. Geological Review 33, 299–309. (in Chinese withEnglish abstract)
- 1431 Wang, Y., 1994. Lower Devonian miospores from Gumu in the Wenshan District, southeastern
- 1432 Yunnan. Acta Micropalaeontologica Sinica 11, 319–332. (in Chinese with English abstract)
- 1433 Wang, Y., 1996. Miospore assemblages from the Shaodong and Mengkung'ao Formations at
- 1434 Xikuangshan, central Hunan with discussion on Devonian–Carboniferous boundary. Acta
- 1435 Micropalaeontologica Sinica 13, 13–42. (in Chinese with English abstract)

- 1436 Wang, Y., 2001. A new lycopsid megaspore cone from the Upper Devonian of Chaohu, China.
- 1437 Botanical Journal of the Linnean Society 136, 439–448.
- 1438 Wang, W.M., 2009. Progress and prospect of studies on palynology in China. Acta
- 1439 Palaeontologica Sinica 48, 338–346. (in Chinese with English abstract)
- 1440 Wang, Y., Wang, J., Xu, H.H., He, X.Z., 2010. The evolution of Paleozoic vascular land plant
- 1441 diversity of South China. Science China-Earth Sciences 53, 1828–1835.
- 1442 Watson, A., Lovelock, J.E., Margulis, L., 1978. Methanogenesis, fires and the regulation of
- 1443 atmospheric oxygen. Biosystems 10, 293–298.
- 1444 Wei, F., Gong, Y., Yang, H., 2012. Biogeography, ecology and extinction of Silurian and
- 1445 Devonian tentaculitoids. Palaeogeography, Palaeoclimatology, Palaeoecology 358–360, 40–
- 1446 50.
- 1447 Wellman, C.H., Zhu, H., Marshall, J.E.A., Wang, Y.I., Berry, C.M., Honghe, X.U., 2012. Spore
- assemblages from the Lower Devonian Xujiachong Formation from Qujing, Yunnan, China.
- 1449 Palaeontology 55, 583–611.
- 1450 Wellman, C.H., Steemans, P., Vecoli, M., 2013. Palaeophytogeography of Ordovician-Silurian
- 1451 land plants. In: Harper, D., Servais, T. (Eds.), Early Palaeozoic Biogeography and
- 1452 Palaeogeography. Vol. 38. London: Memoirs of the Geological Society, p. 461–476.
- 1453 Wen, Z.C., Lu, L.C., 1993. Devonian–Carboniferous miospore assemblages from Xiaomu Section
- of Quannan, Jiangxi, China. Acta Palaeontologica Sinica 32, 295–327. (in Chinese with
 English abstract)
- 1456 Wicander, R., Playford, G., 1985. Acritarchs and spores from the Upper Devonian Lime Creek
- 1457 Formation, Iowa, U.S.A. Micropaleontology 31, 97–138.
- 1458 Xiao, W., Santosh, M., 2014. The western Central Asian Orogenic Belt: A window to accretionary

- 1459 orogenesis and continental growth. Gondwana Research 25, 1429–1444.
- 1460 Xiong, C.H., Wang, D.M., Wang, Q., Benton, M.J., Xue, J.Z., Meng, M.C., Zhao, Q., Zhang, J.,
- 1461 2013. Diversity Dynamics of Silurian–Early Carboniferous Land Plants in South China. Plos1462 One 8, e75706.
- 1463 Xu, H.H., Marshall, J.E.A., Berry, C.M., Wang, Y., Zhu, H.C., Wellman, C.H., 2012. Mid
- 1464 Devonian megaspores from Yunnan and North Xinjiang, China: Their palaeogeographical and
- 1465 palaeoenvironmental significances. Palaeoworld 21, 11–19.
- 1466 Xu, H.H., Marshall, J.E.A., Wang, Y., Zhu, H.C., Berry, C.M., Wellman, C.H., 2014. Devonian
- 1467 spores from an intra-oceanic volcanic arc, West Junggar (Xinjiang, China) and the
- 1468 palaeogeographical significance of the associated fossil plant beds. Review of Palaeobotany &
- 1469 Palynology 206, 10–22.
- 1470 Xu, R., Gao, L.D., 1991. Middle and early Upper Devonian miospore zonations in eastern Yunnan
- 1471 and the significance their stratigraphy. Acta Botanica Sinica 33, 304–313. (in Chinese with
- 1472 English abstract)
- 1473 Xu, R., Gao, L.D., 1994. Middle and early Late Devonian megaspores from eastern Yunnan.
- 1474 Bulletin of the Chinese Academy of Geological Sciences 29, 119–132. (in Chinese)
- 1475 Yan, Y.Y., 1987. Lower Carboniferous in the Lower Yangtze Region. Bulletin of the Nanjing
- 1476 Institute of Geology and Mineral Rescources, Chinese Academy of Geological Sciences 8, 3–
- 1477 26. (in Chinese)
- 1478 Yan, T.Z., 1992. The microflora of the Tangjiawu and Xihu Formations in Zhejiang and their
- stratigraphical division and correlation. Regional Geology of China 2, 111–117. (in Chinese
- 1480 with English abstract)
- 1481 Yang, W.P., 1999. Stratigraphic and phytogeographic palynology of late Paleozoic sediments in

- 1482 western Yunnan, China. Science reports of Niigata University. (Geology) 14, 15–99.
- 1483 Yang, W.P., Neves, R., 1997. Palynological study of the Devonian–Carboniferous boundary in the
- 1484 vicinity of the International Auxiliary Stratotype Section, Guilin, China. In Proceedings of the
- 1485 30th International Geological Congress 12, pp. 95–107.
- 1486 Yang, X.Q., 2003. The discovery of lower Carboniferous miospores assemblages from a borehole in
- the Binhai district, north Jiangsu. Acta micropalaeontologica sinica 20, 270–278. (in Chinese
 with English abstract)
- 1489 Yang, Y.C., 1987. Spores. In: Regional Geological Surveying Party, Bureau of Geology and
- 1490 Mineral Resources of Hunan Province (Eds.) The Late Devonian and Early Carboniferous
- 1491 strata and palaeobiocoenosis of Hunan. Beijing: Geological Publishing House, 147–156. (in
- 1492Chinese)
- 1493 Ye, X.R., 1986. On the occurrence of spore assemblages from the Shujiaba region of Tianshui
- 1494 County, Gansu and their stratigraphical significance. Bull. Xi'an Inst. Geol. Min. Res.,
- 1495 Chinese Acad. Geol. Sci. 13, 89–98. (in Chinese with English abstract)
- 1496 Zeng, Y.F., Zhang, J.Q., Liu, W.J., Zhou, H.L., Chen, H.D., Xu, X.H., Mao, X.D., Yang, D.L.,
- 1497 1993. Devonian lithofacies, paleogeography and mineralization in South China.
- 1498Geology Publishing House, 1–123.(in Chinese with English abstract)
- 1499 Zhang, G.Y., 2006. Features of the strata for Devonian Queershan group in Hongshishan area of
- 1500 Beishan's northern belt, Gansu. Northwestern Geology 39, 83–88. (in Chinese with English1501 abstract)
- 1502 Zhu, H.C., 1996. Discovery of Late Devonian spores from the Southwestern margin of Tarim
- basin and their significance. Journal of Stratigraphy 20, 252–257. (in Chinese with English
- abstract)

- 1505 Zhu, H.C., 1998. On the age of spore assemblage from Donghe sandstone in well Cao-2 of North
- 1506 Tarim basin, Acta Micropalaeontologica Sinica 15, 395–403. (in Chinese with English1507 abstract)
- 1508 Zhu, H.C., 1999a. Miospores from the Donghetang Formation, North Tarim Basin, NW China.
- 1509 Acta Palaeontologica Sinica 38, 327–345. (in Chinese with English abstract)
- 1510 Zhu, H.C., 1999b. Late Devonian spore assemblages from the Qizilafu formation of Shache
- 1511 County, southern Xinjiang and their palynofacies analysis. Acta Palaeotologica Sinica 38, 57–
- 1512 75. (in Chinese with English abstract)
- 1513 Zhu, H.C., 2000. Upper Devonian spores from the North Tarim Basin, NW China. Acta
- 1514 Palaeontologica Sinica 39, 159–176. (in Chinese with English abstract)
- 1515 Zhu, H.C., Gao, Q.Q., Wang, Q.F., Huang, Z.B., Du, P.D., 2000. Discovery of Late Devonian
- 1516 spores of the Bachu formation from the South of Xinjiang, and their stratigraphical
- 1517 significance. The "Nine Five" anthology of important achievements in national geological
- 1518 science and technology, Geological Society of China 4, 5–8. (in Chinese)
- 1519 Zhu, H.C., Marshall, J.E.A., Wellman, C.H., Wang, Y., Xu, H.H., Liu, F., Berry, C.M., Breuer, P.,
- 1520 2015. Some specific Devonian spores from China, Saudi Arabia and Australia. Abstracts from
- the 9th annual academic annual meeting of the society of palynology, Chinese paleontological
- society, 93. (in Chinese)
- 1523 Zhu, H., Wicander, R., Marshall, J.E.A., 2008. Biostratigraphic and paleogeographic significance
- 1524 of a palynological assemblage from the Middle Devonian Ulusubasite Formation, eastern
- 1525 Junggar Basin, Xinjiang, China. Review of Palaeobotany and Palynology 152, 141–157.
- 1526 Zhu, H.C., Zhan, J.Z., 1996. Devonian–Carboniferous miospore assemblages from the Tarim basin
- and their biostratigraphical implications. Acta Palaeontologica Sinica 35, 139–164. (in Chinese

- 1528 with English abstract)
- 1529 Zhu, H.C., Zhao, Z.X., 1998. On the age of the Donghetang formation in the Tarim basin with the
- discussion on the Devonian/Carboniferous boundary.Earthquake publishing house, 396–408.
- 1531 (in Chinese with English abstract)
- 1532 Zhu, H.C., Zhao, Z.X., 1999. Advances on studies of Devonian-Carboniferous sporopollen in
- 1533 Tarim basin. Xinjiang Petroleum Geology 20, 248–251. (in Chinese with English abstract)
- 1534 Zhu, H.C., Zhao, Z.X., Liu, J.J., 1999. Notes on the Devonian-Carboniferous boundary in the
- 1535 Tarim Basin. Geological Review 45, 125–128. (in Chinese with English abstract)
- 1536 Zhu, H.C., Zhao, Z.X., Liu, J.J., Zhang, Z.L., 1998. Discovery of the earliest Carboniferous spores
- 1537 from the Tarim basin. Journal of stratigraphy 22, 295–298. (in Chinese with English abstract)