29 October 2020 Shared mobility | Mobilité partagée



Ridesharing in all its forms!

Eléonore PIGALLE & Anne AGUILERA

Laboratoire Ville Mobilité Transport

Université Gustave Eiffel - École des Ponts ParisTech

MT

Laboratoire-Ville Mobilité Transport





Université Gustave Eiffel

BACKGROUND

Ridesharing (carpooling) is very popular among policymakers

- Environmental benefits (car use and ownership)
- Social benefits (accessibility)

Few national studies on ridesharing

- % of ridesharers? % of trips?
- Individual characteristics? Motivations?



Laboratoire-Ville Mobilité Transport

LITERATURE REVIEW

Over-representation of:

- Case studies (app, firm, campus, city...)
- Commuting and long distance ridesharing
- App-based ridesharing (such as Blablacar)
- Studies on intentions (potential determinants)

Influential factors

- Socio-economic (Age, gender...)
- **Spatial** (Density, mobility, accessibility...)
- Attitudinal/Subjective (Trust in strangers, ecological awareness, role of the entourage...)

Neoh, J. G., Chipulu, M., & Marshall, A. (2017). What encourages people to carpool? An evaluation of factors with metaanalysis. *Transportation*, 44(2), 423-447.

Olsson, L. E., Maier, R., & Friman, M. (2019). Why do they ride with others? Meta-analysis of factors influencing travelers to carpool. *Sustainability*, *11*(8), 2414.

Laboratoire Ville Mobilité Transport



Characteristics and determinants of ridesharing in France?



Long distance



Commuting



Other purposes

App-based **and** informal ridesharing Relationship with the sharing economy



Laboratoire-Ville Mobilité Transport

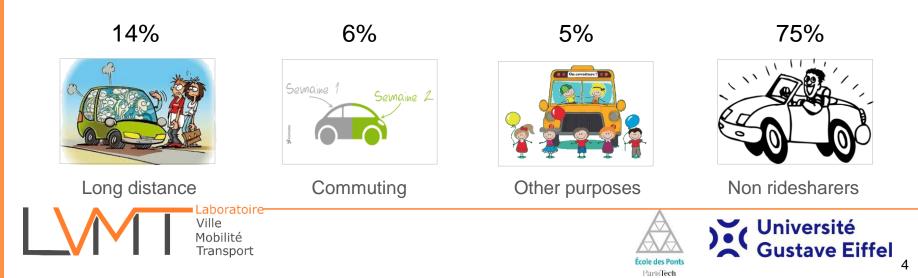


METHODOLOGY

Survey on the sharing economy in France (GIS Marsouin)

- Practices and representations (alternative model of society)
- Representative sample of 2,000 adults
- Questions on ridesharing (frequency, app-based or informal, main motivations, sharing of costs, ...)

Sample = 1,025 individuals (262 regular and exclusive ridesharers)



CHARACTERISTICS OF RIDESHARING

Informality prevails

Long distance

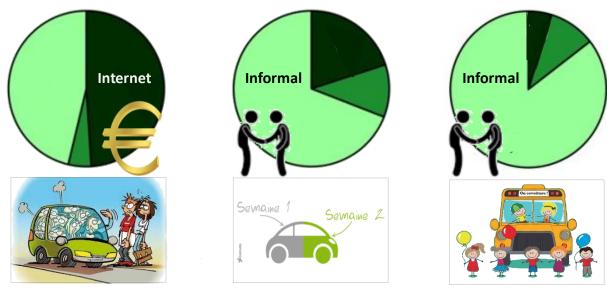
• 60% but 85% for other purposes

63% of ridesharers share costs

• 75% for long distance trips

Saving money (38%) and social support (29%) are the main motivations

- Social support prevails for other purposes trips (43%)
- Reducing pollution = only 13% of ridesharers



Commuting

Other purposes

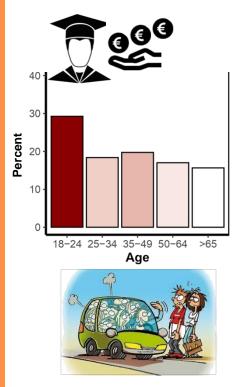
DETERMINANTS OF RIDESHARING

Socio-economic variables

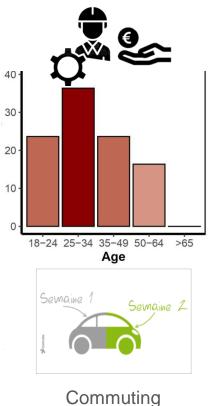
• Age, education, social status, household composition, income

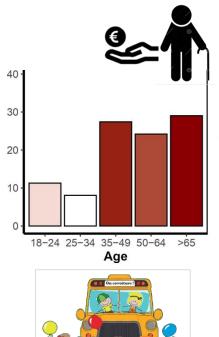
Spatial variables

- Density and size of the municipality of residence
- Car use and accessibility by public transport

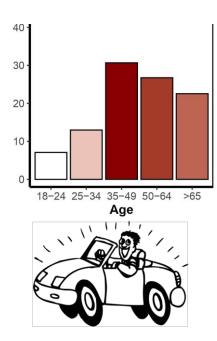


Long distance





Other purposes

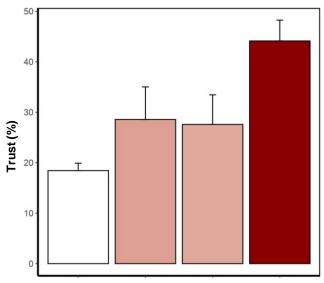


Non ridesharers

DETERMINANTS OF RIDESHARING

Subjective variables

- Perception of public transport
- Trust in strangers
- Practice of volunteer work
- Role of the entourage
- Representations of the sharing economy



Non ridesharers Commuting Other purposes Long distance



Long distance



Commuting



Other purposes



Non ridesharers

Specificities of each form of ridesharing

Differences across ridesharers are primarily socio-economic and spatial

Differences between ridesharers and non ridesharers are socio-economic, spatial and attitudinal (subjective values)

Ridesharers share attitudes, especially regarding the sharing economy

Ridesharing as a practice for staying in the automobility



Long distance



Commuting



Other purposes



Non ridesharers

Whether you are a passenger or a driver, ridesharing allows you to stay in (or access) the car while reducing its financial and organizational costs

Ridesharing seems rather a kind of acceptable compromise that allows individuals to feel that they are in line with a certain number of environmental values, but not only



Long distance



Commuting



Other purposes



Non ridesharers