

A Decade with VAMDC: Results and Ambitions

Damien Albert, Bobby K Antony, Yaye Awa Ba, Yuri L Babikov, Philippe Bollard, Vincent Boudon, Franck Delahaye, Giulio Del Zanna, Milan S Dimitrijević, Brian J Drouin, et al.

▶ To cite this version:

Damien Albert, Bobby K Antony, Yaye Awa Ba, Yuri L Babikov, Philippe Bollard, et al.: A Decade with VAMDC: Results and Ambitions. Atoms, 2020, 8 (4), pp.76. 10.3390/atoms8040076. hal-03030550

HAL Id: hal-03030550 https://hal.science/hal-03030550

Submitted on 30 Nov 2020

HAL is a multi-disciplinary open access archive for the deposit and dissemination of scientific research documents, whether they are published or not. The documents may come from teaching and research institutions in France or abroad, or from public or private research centers. L'archive ouverte pluridisciplinaire **HAL**, est destinée au dépôt et à la diffusion de documents scientifiques de niveau recherche, publiés ou non, émanant des établissements d'enseignement et de recherche français ou étrangers, des laboratoires publics ou privés.



Article A Decade with VAMDC: Results and Ambitions

Damien Albert⁸, Bobby K. Antony², Yaye Awa Ba¹, Yuri L. Babikov^{3,4}, Philippe Bollard¹⁰, Vincent Boudon⁶, Franck Delahaye¹, Giulio Del Zanna⁹, Milan S. Dimitrijević^{1,11}, Brian J. Drouin¹³, Marie-Lise Dubernet¹, Felix Duensing³⁴, Masahiko Emoto¹², Christian P. Endres¹⁴, Alexandr Z. Fazliev³, Jean-Michel Glorian¹⁹, Iouli E. Gordon¹⁶, Pierre Gratier³⁵, Christian Hill⁷, Darko Jevremović¹¹, Christine Joblin¹⁹, Duck-Hee Kwon⁴⁰, Roman V. Kochanov^{3,4}, Erumathadathil Krishnakumar²¹, Giuseppe Leto²², Petr A. Loboda^{15,23}, Anastasiya A. Lukashevskaya³, Oleg M. Lyulin³, Bratislav P. Marinković²⁵, Andrew Markwick²⁶, Thomas Marquart¹⁷, Nigel J. Mason²⁷, Claudio Mendoza²⁸, Tom J. Millar²⁹, Nicolas Moreau¹, Serguei V. Morozov¹⁵, Thomas Möller⁴¹, Holger S. P. Müller⁴¹, Giacomo Mulas^{19,30}, Izumi Murakami^{12,20}, Yury Pakhomov³¹, Patrick Palmeri³², Julien Penguen³⁶, Valery I. Perevalov³, Nikolai Piskunov¹⁷, Johannes Postler³⁴, Alexei I. Privezentsev³, Pascal Quinet^{32,37}, Yuri Ralchenko³⁹, Yong-Joo Rhee⁴⁴, Cyril Richard⁶, Guy Rixon³⁸, Laurence S. Rothman¹⁶, Evelyne Roueff¹, Tatiana Ryabchikova³¹, Sylvie Sahal-Bréchot¹, Paul Scheier³⁴, Peter Schilke⁴¹, Stephan Schlemmer⁴¹, Ken W. Smith²⁹, Bernard Schmitt¹⁰, Igor Yu. Skobelev^{23,24}, Vladimir A. Srecković²⁵, Eric Stempels¹⁷, Serguey A. Tashkun³, Jonathan Tennyson¹⁸, Vladimir G. Tyuterev^{4,42}, Charlotte Vastel¹⁹, Veljko Vujčić^{11,43}, Valentine Wakelam³⁵, Nicholas A. Walton³⁸, Claude Zeippen¹ and Carlo Maria Zwölf¹

- LERMA, Observatoire de Paris, PSL Research University, CNRS, Sorbonne University, UPMC Univ Paris 06, 5 Place Janssen, 92190 Meudon, France
- ² Indian Institute of Technology (Indian School of Mines) Dhanbad, India
- ³ V.E. Zuev Institute of Atmospheric Optics, Siberian Branch, Russian Academy of Sciences, Zuev Sq. 1, Tomsk 634055, Russia
- ⁴ Tomsk State University, Tomsk 634050, Russia
- ⁵ Department of Physics and Astronomy, Drake University, Des Moines, Iowa 50311, USA
- ⁶ Laboratoire Interdisciplinaire Carnot de Bourgogne, UMR 6303 CNRS-Univ. Bourgogne Franche-Comté, 9 Avenue Alain Savary, BP 47 870, F-21078 DIJON Cedex, France
- ⁷ Nuclear Data Section, Division of Physical and Chemical Sciences, International Atomic Energy Agency (IAEA), Vienna International Centre, A-1400 Vienna, Austria
- ⁸ Université Grenoble Alpes, CNRS, OSUG, F-38000 Grenoble, France
- ⁹ DAMTP, Centre for Mathematical Sciences, Wilberforce Road, Cambridge CB3 0WA, UK
- ¹⁰ Université Grenoble Alpes, CNRS, IPAG, F-38000 Grenoble, France
- ¹¹ Astronomical Observatory, Volgina 7, 11060 Belgrade, Serbia
- ¹² National Institute for Fusion Science, National Institutes of Natural Sciences, Toki, Gifu 509-5292, Japan
- ¹³ California Institute of Technology, Jet Propulsion Laboratory, 4800 Oak Grove Dr. Pasadena, CA 91109, USA
- ¹⁴ Max-Planck-Institut für extraterrestrische Physik, Giessenbachstrasse, 85748 Garching, Germany
- ¹⁵ Russian Federal Nuclear Centre All-Russian Institute of Technical Physics (RFNC VNIITF), Snezhinsk, 456770 Russia
- ¹⁶ Center for Astrophysics | Harvard & Smithsonian, Atomic and Molecular Physics Division, MS50, 60 Garden St, Cambridge MA 02138-1516 USA
- ¹⁷ Department of Physics and Astronomy, Uppsala University, Box 516, 751 20 Uppsala, Sweden
- ¹⁸ Department of Physics and Astronomy, University College London, London WC1E 6BT, UK
- ¹⁹ Institut de Recherche en Astrophysique et Planétologie, Université de Toulouse (UPS), CNRS, CNES, 9 Av. du Colonel Roche, 31028 Toulouse Cedex 4, France
- ²⁰ Department of Fusion Science, The Graduate University for Advances Studies, SOKENDAI, Toki, Gifu 509-5292, Japan
- ²¹ Raman Research Institute, C V Raman Avenue, Bangalore 560080, India
- ²² INAF Osservatorio Astrofisico di Catania, Via S. Sofia 78, I-95123 Catania, Italy
- ²³ National Research Nuclear University Moscow Engineering Physics Institute (MEPhI), Moscow, 115409 Russia

- ²⁴ Joint Institute for High Temperatures, Russian Academy of Sciences, Moscow, 141570 Russia
- ²⁵ Institute of Physics Belgrade, University of Belgrade, P.O. Box 57, 11001 Belgrade, Serbia
- ²⁶ Jodrell Bank Centre for Astrophysics, School of Physics and Astronomy, University of Manchester, Oxford Road, Manchester M13 9PL, UK
- ²⁷ School of Physical Sciences, Ingram Building, University of Kent, Canterbury CT2 7NH, United Kingdom
- ²⁸ Department of Physics, Western Michigan University, Kalamazoo, MI 49008, USA
- ²⁹ School of Mathematics and Physics, Queen's University Belfast, University Road, Belfast BT7 1NN, Northern Ireland
- ³⁰ Istituto Nazionale di AstroFisica Osservatorio Astronomico di Cagliari, via della Scienza 5, 09047 Selargius (CA), Italy
- ³¹ Institute of Astronomy Russian Academy of Sciences, Pyatnitskaya 48, 119017 Moscow, Russia
- ³² Physique Atomique et Astrophysique, Université de Mons, B-7000 Mons, Belgium
- ³³ ABB Corporate Research, Segelhofstrasse 1K, 5405 Baden-Dättwil, Switzerland
- ³⁴ Institute for Ion Physics and Applied Physics, University of Innsbruck, Technikerstr. 25/3, A-6020 Innsbruck, Austria
- ³⁵ Laboratoire d'astrophysique de Bordeaux, Univ. Bordeaux, CNRS, B18N, allée Geoffroy Saint-Hilaire, 33615 Pessac, France
- ³⁶ POREA, Observatoire Aquitain des Sciences de l'Univers, Univ. Bordeaux, CNRS, IRSTEA, Univ. La Rochelle, B18N, allée Geoffroy Saint-Hilaire, 33615 Pessac, France
- ³⁷ IPNAS, Université de Liège, B-4000 Liège, Belgium
- ³⁸ Institute of Astronomy, University of Cambridge, Madingley Road, Cambridge, CB3 0HA, UK
- ³⁹ Atomic Spectroscopy Group, National Institute of Standards and Technology, Gaithersburg, MD 20899, USA
- ⁴⁰ Nuclear Data Center, Korea Atomic Energy Research Institute, Daejeon, 34057, Republic of Korea
- ⁴¹ I. Physikalisches Institut, Universität zu Köln, Zülpicher Str. 77, 50937 Köln, Germany
- ⁴² GSMA, UMR CNRS 7331, Université de Reims, France
- ⁴³ Faculty of Organizational Sciences, University of Belgrade, Jove Ilića 33, 11000 Belgrade, Serbia
- ⁴⁴ Center for Relativistic Laser Science, Institute for Basic Science, Gwang-Ju 61005 Republic of Korea

Version October 2, 2020 submitted to Atoms

- Abstract: This paper presents an overview of the current status of the VAMDC e-infrastructure
- ² including the current status of the VAMDC connected (or to be connected) databases, updates on the
- ³ latest technological development within the infrastructure and a presentation of some application
- 4 tools that make use of the VAMDC e-infrastructure. We analyse the past 10 years of VAMDC
- ⁵ development and operation, and assess their impact both on the field of atomic and molecular
- 6 (A&M) physics itself and on heterogeneous data management in international cooperation. The
- highly sophisticated VAMDC infrastructure and the related databases developed over this long term
- make them a perfect resource of sustainable data for future applications in many fields of research.
- However, we also discuss the current limitations that prevent VAMDC from becoming the main
- ¹⁰ publishing platform and the main source of A&M data for user communities, and present possible
- solutions under investigation by the consortium. Several user applications examples are presented,
- ¹² illustrating the benefits of VAMDC in current research applications, which often need the A&M data
- ¹³ from more than one database. Finally, we present our vision for the future of VAMDC.

Keywords: scientific databases; atomic and molecular data; interoperability; FAIR principles; open
 access

16 1. Introduction

The Virtual Atomic and Molecular Data Centre (VAMDC) has been developed to interconnect atomic and molecular databases, thus providing a single location where users can access atomic and molecular (A&M) data. The VAMDC portal currently provides access to 38 databases containing a wide range of data from atomic spectroscopy (VALD, section 2.1.2) to PAH theoretical data (PAH, section 2.2.2). The paper presents the current status of the VAMDC project and its underlying databases,
and gives some examples of the exploitation of VAMDC by some exemplar user communities; we
describe open issues in the project and our vision for future developments.

The VAMDC project¹ originated as a European Union framework 7 (FP7) research infrastructure 24 project [1] that was funded between 2009 and 2012, and subsequently extended through the 25 SUP@VAMDC project² [2] between 2012 and 2014. Since 2014 the VAMDC Consortium has operated as 26 an independent body comprising some 35 research groups. This consortium has continued to operate 27 and develop the data centre, as well as pursuing other related objectives in data science. The VAMDC 28 consortium published its original aims in 2010 [1], which were updated in 2016 following the formal 29 launch of the independent consortium [3]. The public entry of the VAMDC consortium is its public 30 website³ that provides an access to data and documentation, as well as consortium-related information 31 such as current membership and how to join us 4 . 32

2. Current Status of VAMDC Connected Databases

The VAMDC nodes are distributed such that they are located at the members' and partners' sites. 34 At present most of the databases included in the VAMDC e-infrastructure are databases used primarily 35 in astrophysics. The common output format is the XML Schema for Atoms, Molecules and Solids 36 (XSAMS) (see section 3.1.1) that uses the tree-structured form of the data model. All of the current 37 VAMDC databases are listed on the VAMDC portal⁵ which also provides a short introduction to the 38 database, a link to its public graphical interface and contact details of a member of that database team 39 to whom inquiries may be directed. In addition, it is possible to list the atoms and the molecules that 40 can be queried from those databases. 41 Table 1 provides a summary of the 38 databases currently accessible via VAMDC. It includes eight

databases that are in the process of joining the consortium. It should be noted that a database might be
 off-line for a period of time due to maintenance issues.

Among the databases already present in the VAMDC e-infrastructure in 2016 and cited in our last publication [3], some have evolved with respect to their data content, functionalities and internal structure, and improved their interoperability with the VAMDC ecosystem. Some of them have not evolved, and two have been disconnected from the VAMDC ecosystem. Ten databases have been added. Among these new databases is a new node at NIFS in Japan.

50 2.1. Evolution of VAMDC Nodes/Connected Databases since 2016

Each individual database incorporated in VAMDC will now be discussed highlighting recent developments and improvements.

53 2.1.1. NIFS Databases

The National Institute for Fusion Science (NIFS) has compiled and developed an extensive atomic and molecular numerical database on collision processes which has been open for public access⁶ since 1997. A data compilation on collisional cross sections for hydrogen, its isotopes and helium [41,42] was initiated by a collaborative working group of atomic and plasma researchers from Japanese universities, organised at the Institute of Plasma Physics, Nagoya University, in 1973. Subsequent compilations were published in IPPJ-AM reports in 1977–1989 and as NIFS-DATA reports since 1989

¹ http://www.vamdc-project.vamdc.eu/

² http://www.sup-vamdc.vamdc.org/

³ http://www.vamdc.org

⁴ http://www.vamdc.org/structure/how-to-join-us/

⁵ https://portal.vamdc.eu/vamdc_portal/nodes.seam

⁶ http://dbshino.nifs.ac.jp

Table 1. Table of databases connected to VAMDC (C) and to be connected (TC). User fields are labelled as follows for applications in astrophysics and planetary science: stellar physics (STEL), solar physics (SOL), interstellar medium (ISM), earth (E), planets (PL), exoplanets (EXO), brown dwarfs (BDW), comets (C). Partnerships are indicated as Full Members (FM) according to the VAMDC Consortium MoU and partners following the VAMDC technical quality chart only (P).

| Database | Data Classification | Applications |
|------------------------------------|--|---------------------------------------|
| NIFS Database ^c | atomic, molecular processes [4,5] | STEL, SOL, plasma, fusion |
| $VALD^b$ | atomic, molecular linelists [6] | STEL, SOL |
| VALD-Moscow ^b | atomic, molecular linelists [6] | STEL, SOL (subset) 2.1.2 |
| NIST ASD ^c | atomic lineslists [7] | STEL, ISM |
| Spectr-W ³ ^c | atomic lineslists and collisions [8] | STEL, SOL, plasma, fusion |
| CHIANTI ^b | atomic lineslists and collisions [9] | SOL |
| TIPbase ^b | atomic linelists and collisions [10] | STEL, SOL, plasma |
| TOPbase ^b | atomic linelists and collisions [11] | STEL, SOL, plasma |
| Stark-B ^b | atomic line shifts, broadening [12,13] | STEL, plasma |
| $CDMS^b$ | molecular linelists [14] | ISM, E, C |
| JPL ^c | molecular linelists [15] | ISM, E, C |
| HITRAN ^c | molecular linelists, broadening coefficients [16] | E, PL, EXO |
| S&MPO ^b | O ₃ linelists [17] | E, EXO |
| MeCaSDa ^b | CH ₄ linelists [18] | E, EXO, PL, DBW |
| ECaSDa ^b | Ethene calculated linelists [18] | E, PL |
| TFMeCaSDa ^b | Tetrafluoro-Methane calculated linelists [18] | Е |
| SHeCaSDa ^b | Sulfur Hexafluoride calculated linelists [18] | E |
| GeCaSDa ^b | GeH ₄ linelists [18] | PL |
| RuCaSDa ^b | RuO_4 linelists [18] | Nuclear industry |
| TFSiCaSDa ^b | SiF ₄ linelists [18,19] | E |
| UHeCaSDa ^b | UF_6 line lists (^{<i>a</i>}) | Nuclear industry |
| $CDSD-296^{b}$ | CO_2 linelists [3,20] | E, PL, EXO, BDW |
| CDSD-1000 ^b | CO ₂ linelists [3] | E, PL, EXO, BDW |
| CDSD-4000 ^b | CO ₂ linelists [21] | E, PL, EXO, BDW |
| NOSD-1000 ^b | N ₂ O linelists [22] | E, PL, EXO |
| NDSD-1000 ^b | NO ₂ linelists [23] | E, PL, EXO |
| ASD-1000 ^b | C_2H_2 linelists [24] | E, PL, EXO |
| SESAM ^b | VUV small molecules linelists [13] | ISM, STELL |
| W@DIS ^b | atmospheric molecule data sources [25] | E, PL |
| KIDA ^b | chemical kinetics [26,27] | ISM, PL |
| UDfA ^b | chemical kinetics [28] | ISM, PL |
| BASECOL ^b | molecular collisions [29,30] | ISM, C |
| MOLD ^b | photo-dissociation cross sections [31,32] | STEL |
| BeamDB ^c | molecule/atom-electron cross-sections [33] | Plasma, radiation damage |
| IDEADB ^c | dissociative electron collisions [34] | PL, EXO, ISM, radiation damage |
| GhoSSt ^b | solid spectroscopy data [35] | ISM, PL |
| $LASp^{b}$ | solid spectroscopy data [3] | ISM, PL |
| PAH^b | PAH theoretical Data [3,36] | ISM, PL, E |
| ExoMolOP ^e | molecular opacities [37] | EXO, DBW, STEL, E |
| SSHADE ^e | solid spectroscopy data [35] | E, C, EXO, ISM, PL |
| AMBDAS ^d | collisions in plasmas (bibliography) (^{<i>a</i>}) | Nuclear Fusion |
| DESIRE ^d | radiative data for sixth row elements [3,38] | STEL, SOL, plasmas |
| $DREAM^d$ | radiative data for rare earths [39] | STEL, SOL, plasmas, lighting industry |
| IAMDB ^d | A+M spectroscopy, atomic collision (^{<i>a</i>}) | Astrophysics, other |
| PEARL ^d | atomic processes [40] | STEL, SOL, plasma, fusion |
| Clusters ^d | cluster size distributions, condensation (^a) | ISM, P, biology |
| | | , -,0, |

^{*a*} Paper in preparation ^{*b*} (FM, C) ^{*c*} (P, C) ^{*d*} (P, TC) ^{*e*} (FM, TC)

covering electron-impact ionisation and excitation cross sections, heavy-particle collision cross sections
 and plasma-wall interaction properties.

The first retrieval and display database system, the Atomic and Molecular Data Interactive System (AMDIS), was constructed in a mainframe computer for electron-impact ionisation and excitation cross

sections of atoms and atomic ions in 1981 [43], with the database system being subsequently extended
to include other collision processes. Currently the database system consists of eight sub-databases

accessible via internet, full details are described by Murakami et al. [44].

Numerical data of collision cross sections and rate coefficients of various collision processes are
 compiled mainly from the published literature as well as bibliographic data and additional information

⁶⁰ such as experimental or theoretical methods used to derive the data are attached. Initially, data were

⁷⁰ collected for elements that were important mainly for fusion science; later the database was extended

⁷¹ to include many more atoms and molecules applicable to various plasma applications.

Usually, several data sets obtained from different publications are stored for the same collision
processes. Users can compare those data sets to check their reliability. Data can be queried by elements,
charge states or various other query fields such as initial and final states, author, published year, and
retrieved data are displayed as a numerical table or as a graph.

76 One of the sub-databases, AMDIS-IONIZATION has been available from the VAMDC portal with

⁷⁷ search functionality by element since 2017 [4]. AMDIS-IONIZATION has electron-impact ionisation
⁷⁸ cross sections and rate coefficients for atoms and atomic ions. Data sets of cross sections with collision
⁷⁹ energy or rate coefficients with electron temperature for single or multiple ionisation processes are
⁸⁰ available. Sometimes initial and final electronic states are available according to the original data
⁸¹ source. In the future it is planned to add AMDIS-EXC (electron-impact excitation cross sections and

⁸² rate coefficients for atoms and atomic ions) to the VAMDC portal.

83 2.1.2. VALD

The Vienna Atomic Line Database (VALD) compilation is a critically assessed collection of radiative transition data aimed primarily at the stellar astrophysics community. VALD contains data on energy levels, wavelengths, oscillator strengths and line broadening parameters for nearly all stable elements in the periodic table and for a few simple molecules. For atoms, VALD includes 6 ionisation stages. The VALD interface allows a search of the whole data collection or on a restricted subset that is based on high-precision laboratory measurements. The Moscow VAMDC node serves high-precision data only, while the Uppsala VAMDC node provides the most complete VALD data set.

VALD also includes atomic data for individual rare-earth elements/ions, also provided by the
 DREAM database⁷ [45] (see Section 2.3.4). These atomic data are extracted via VALD extraction tools
 following an adopted quality ranking. Therefore, only a part of DREAM data collection is accessible
 through the VALD-VAMDC nodes.

VALD is under continuous development both in terms of functionality and data content. New 95 data sets are systematically compared with existing ones and with experimental data in order to 96 establish data quality ranking. For any given transition, all data elements are merged according to the ranking offering the best quality result for the end user while preserving all relevant bibliographic 98 references. Recent developments include the gradual introduction of energy level and spectral line 99 data for individual isotopes and isotopologues. Currently the work is complete for Li, Ca, Ti, Cu, Ga, 100 Ba, Eu atoms and for isotopologues of CN, TiO, C₂, CH, CO, OH, MgH and SiH. VALD now also 101 provides data for the hyperfine-structure splitting of ${}^{6}LiI$, ${}^{7}LiI$, ${}^{23}NaI$, ${}^{27}AlI$, ${}^{27}AlII$, ${}^{39}KI$, ${}^{40}KI$, ${}^{41}KI$, 102 ⁴⁵Sc I, ⁴⁵Sc II, ⁴⁷Ti I, ⁴⁹Ti I, ⁴⁷Ti II, ⁴⁹Ti II, ⁵⁰V I, ⁵¹V I, ⁵¹V II, ⁵⁵Mn I, ⁵⁵Mn II, ⁵⁷Fe I, ⁵⁹Co I, ⁵⁹Co II, ⁶¹Ni I, 103 ⁶³Cu I, ⁶⁵Cu I, ⁶⁷Zn I, ⁶⁷Zn I, ⁶⁹Ga I, ⁶⁹Ga I, ⁷¹Ga I, ⁷¹Ga II, ⁸⁵Rb I, ⁸⁷Rb I, ⁸⁷Sr II, ⁸⁹Y II, ⁹³Nb II, ⁹⁵Mo II, 104 ⁹⁷Mo II, ¹²⁷I I, ¹²⁷I I, ¹³⁵Ba II, ¹³⁷Ba II, ¹³⁹La II, ¹⁴¹Pr I, ¹⁴¹Pr II, ¹⁵¹Eu II, ¹⁵³Eu II, ¹⁵⁵Gd II, ¹⁵⁷Gd II, ¹⁵⁷Tb II, 105

⁷ https://hosting.umons.ac.be/html/agif/databases/dream.html

¹⁶⁵Ho I, ¹⁶⁵Ho II, ¹⁷¹Yb II, ¹⁷³Yb II, ¹⁷⁵Lu I, ¹⁷⁵Lu II, ¹⁷⁶Lu I, ¹⁸¹Ta I, ¹⁸¹Ta II, ¹⁹¹Ir I, ¹⁹³Ir I, ²⁰³Tl I, ²⁰⁵Tl I
 ¹⁰⁷and ²⁰⁹Bi III. The latest developments of VALD and its interface to VAMDC have been presented in
 ¹⁰⁸several refereed publications [46–49] and conference proceedings [50–52]. It should be noted that the
 ¹⁰⁹VALD database is linked to the VAMDC Query Store (see Section 3.2.2).

110 2.1.3. NIST ASD

The Atomic Spectra Database (ASD) [7] at the National Institute of Standards and Technology (USA) contains critically evaluated atomic data including energy levels, radiative transition 112 probabilities and oscillator strengths, ionisation potentials, and observed and accurately calculated 113 wavelengths of spectral lines between the hard X-ray and infrared regions of spectra. As of July 2020, 114 ASD provides data on more than 112,000 energy levels, 280,000 spectral lines and 118,000 radiative 115 transition probabilities for elements from H (Z = 1) to Ds (Z = 110). The majority of the data on energies and spectral lines were collected and evaluated from experimental papers, and in most cases 117 realistic uncertainties are provided as well. ASD is directly linked to the set of the NIST Atomic 118 Spectroscopy Bibliographic Databases [53], which allows an immediate access to the original sources of 119 data. In addition to a tabular output of data in various formats, ASD also offers rich graphical services, 120 e.g. online-generated Grotrian diagrams of levels and transitions. ASD serves as the basis for the NIST 121 LIBS (Laser-Induced Breakdown Spectroscopy) Database [54], which allows on-the-fly generation of 122 realistic spectra for Saha–Boltzmann plasmas that are used for analysis of elemental abundances and 123 diagnostics of terrestrial and astrophysical plasmas. 124

125 2.1.4. Spectr-W³

The Spectr-W³ project⁸ is a long-term collaboration between the Russian Federal Nuclear Centre – 126 All-Russian Institute of Technical Physics (RFNC-VNIITF) and the Joint Institute for High Temperatures 127 of the Russian Academy of Sciences (JIHT RAS) [8]. At present, Spectr-W³ is the largest available 128 database providing information on spectral properties of multicharged ions. The database contains 129 over 450,000 records of experimental, theoretical and compiled numerical data on ionisation potentials, 130 energy levels, wavelengths, radiative and autoionisation widths, satellite-line intensity factors for free 131 atoms and ions and also fitting parameters, and analytic formulae to represent electron-collisional cross 132 sections and rates (optional). References to the original sources and comments on the methods of data acquisition, etc. are also provided. Since 2016, a new section of Spectr-W³ providing graphical data on 134 X-ray emission spectra (densitograms) recorded from various plasma sources has been made available 135 to users. Densitogram graphic images are characterised with a set of fields enabling one to perform 136 queries specifying the shortest and longest wavelengths of interest, the identification of up to five 137 chemical elements and ionic isosequences, emission from which contributes to the recorded spectra, the upper and lower principal quantum numbers of optical single-electron transitions corresponding 139 to the spectral lines pictured and the reference to the relevant publication. Densitogram database 140 records are also supplied with comments elucidating details of the experimental measurements. 141

142 2.1.5. CHIANTI

CHIANTI⁹, first released in 1996 [55], is a well-established atomic database and modelling code
 for optically thin plasmas. For a recent overview of the status of the database and future plans, see [9].
 The database consists of a series of ASCII files with all the relevant atomic collisional and radiative
 rates (collisional excitation rates by electron and proton impact, transition probabilities, as well as
 theoretical/experimental wavelengths) required to calculate spectral line emissivities. The database

⁸ http://spectr-w3.snz.ru

⁹ www.chiantidatabase.org

originally only included ions of astrophysical importance but in recent versions data for minor ionsand some neutrals have also been added.

Radiative transition rates and wavelengths from CHIANTI versions 6 and 7.1 were included in VAMDC. The CHIANTI database also has ionisation/recombination rates and various other types 151 of data that are specific for the modelling codes but these were not included in VAMDC. CHIANTI 152 version 8 [56] included new atomic rates for ions in the Li, B and Ne isoelectronic sequences, plus 153 atomic data for several iron ions participating in emission of light from the solar corona. Excitation 154 rates among all states have been included (for modeling of high-density plasma), which has increased the size of the database significantly. Version 8 also changed the format of some of the main ASCII files. 156 CHIANTI version 9 [57] then introduced a significant change in the structure of the data for several 157 ions to allow the calculation of the emissivities of satellite lines, with autoionising states and rates 158 having been added to those of the bound levels. 159

These changes mean that a straightforward update to include all the changes of CHIANTI version 8 onwards within VAMDC could not be carried out, so at present the VAMDC portal only accesses CHIANTI version 7.1. CHIANTI version 10 is now in development and it is planned to integrate this version with the latest CHIANTI data into VAMDC.

164 2.1.6. TIPbase-TOPbase

The Iron Project (IP) and The Opacity Project (OP) databases provide energy levels/terms, 165 radiative transitions probabilities, photoionisation cross sections and collision strengths for a large 166 selection of ions in the range H to Ni. The TOPbase contains the OP data for radiative processes 167 [11,58,59], and the TIPbase the IP data for collisional and radiative processes [10]. The data have 168 been calculated using state-of-the-art computer programs developed and maintained by the IP-OP 169 members including the *R*-matrix suite of codes [60,61] and the AUTOSTRUCTURE code [62]. These 170 data are relevant for experiment analysis, theoretical comparisons and for various astrophysical or 171 laboratory experimental applications. The OP radiative data are used to calculate monochromatic and 172 mean opacities [63] required in stellar codes and for the analysis of experiments. The TOPbase and 173 TIPbase are hosted at the University of Strasbourg in France ¹⁰. Sets of new (there were no data of 174 that type in the database before) and recalculated data (with a better methodology) for existing data 175 are being implemented in TOPbase for Fe I (new), Fe II (new) and Fe XVII (recalculated) as well as 176 all the Ni ions (new); other recalculated ions will follow. A new service for opacity table is available 177 on the TIPTOP webserver [64] (but not yet accessible through VAMDC). It should be noted that the 178 TIPbase-TOPbase databases are linked to the VAMDC Query Store (see Section 3.2.2). 179

180 2.1.7. Stark-B

Stark-B [12,65–67] is devoted to the modelling and spectroscopic diagnostics of various plasmas 181 in astrophysics, laboratory experiments, laser equipment design, laser produced plasma analysis 182 and inertial fusion research. It contains Stark widths and shifts of isolated lines of atoms and ions due to collisions with electrons, protons, ionised helium (the most important colliders for stellar 184 atmospheres) and other ions. The data are calculated using the semi-classical perturbation [68] and 185 modified semi-empirical methods [69]. Stark-B is continuously updated by adding new data and 186 by introducing new facilities for their use. Under the website option "Data history" there are "New 187 datasets" and "Updated datasets", which make available a description of newly added data including the date of import and details of the modifications for revised data. In order to enable inclusion of 189 data from Stark-B in the computer codes used for stellar atmospheres modelling and other numerical 190 calculations, it is possible to fit tabulated data with temperature. In particular, a fitting formula for 191 interpolation of the displayed data for different temperatures has been derived [70]. Thus, to each 192

¹⁰ http://cdsweb.u-strasbg.fr/OP.htx

table of Stark widths and shifts, an additional table has been added with the coefficients needed for the
fitting formula. The latest updates are further described in the current issue [13]. It should be noted
that the Stark-B database is linked to the VAMDC Query Store (see Section 3.2.2).

2.1.8. CDMS and JPL Spectral Line Catalog

Both these databases¹¹ provide spectral data for molecular species, which are or may be observed 197 in various astronomical sources (usually) by radio astronomical means or for use in remote sensing The JPL catalog [15,71,72] and the CDMS [14,72–74] have been previously described to some extent in 199 the literature. Briefly, the database content is generally restricted to effective Hamiltonian predictions 200 and associated assigned experimental data for quantum transitions with entry fields including line 201 position with accuracy, intensity, lower state energy and quantum numbers. These restrictions facilitate 202 transfer of high-precision laboratory data into comprehensive predictions within the associated range of quantum numbers, and reconciliation and/or extension of models from multiple laboratory studies. 204 Separate entries exist for different isotopic species and usually also for different vibrational states. 205 Updates and new entries to the spectral data are performed aperiodically, with focus on detection in 206 the interstellar medium as well as candidates for terrestrial remote sensing target molecules. 207

The incorporation of these two databases in VAMDC, and thus the application of its standards (see Section 3.1.1), not only greatly simplified the interoperability between the databases and improved the readability of the content (e.g. quantum number format), but also provided additional features and 210 information. A listing of energy levels as well as all files that have been used to generate the data are 211 commonly provided. Partition functions are now tabulated for 110 temperatures up to 1000 K. In the 212 context of VAMDC, a Python library (vamdclib) has been developed that allows queries of data via 213 VAMDC protocols with the information being stored in a local SQLITE3 database for use in third-party 214 applications (e.g. XCLASS, see below in the section of use cases). Both databases are linked to the 215 VAMDC Query Store (Section 3.2.2), and thus support VAMDC's generation of digital object identifiers 216 (DOIs) for individual queries that can be used to cite this data in publications. 217

Creating new entries or updating existing ones is an important part of the work for the CDMS. As 218 of July 2020, there are 1020 entries in the CDMS, up from 808 four years ago. Recent activities have 219 emphasised species that are or may be observable with the Atacama Large Millimeter/submillimeter 220 Array (ALMA), the Northern Extended Millimeter Array (NOEMA) and similar facilities. Examples 221 include metal-containing di- and triatomics, which are relevant for the circumstellar envelopes of 222 late-type stars, small to moderately sized organics, including cyclic molecules, which were or may be 223 detected in star-forming regions, and several radicals or cations. Some effort has been made to make 224 vibrationally excited state data available since transitions pertaining to low-lying excited vibrational 225 states have been observed for several small to mid-sized organics (< 15 atoms) in the dense and warm 226 parts of star-forming regions. Very highly excited states of diatomics and some larger molecules, such 227 as HCN, have been detected in particular in the envelopes of C- and O-rich late-type stars. A detailed 228 account of these activities is planned in the near future. 229

230 2.1.9. HITRAN

The HITRAN molecular spectroscopic database [16] is a canonical compilation of molecular spectroscopic parameters that are required for the input into the radiative-transfer codes. HITRAN provides the best unique parameter values assimilated from both experimental and theoretical studies. Before adapting data to the database, the HITRAN group performs independent evaluations (controlled laboratory, atmospheric retrievals and theoretical analyses) wherever possible. While the target audience of HITRAN are scientists that study terrestrial and planetary atmospheres, the applications of HITRAN span a great many fields of science, engineering and medicine. The database

¹¹ https://cdms.astro.uni-koeln.de,https://spec.jpl.nasa.gov

was first established several decades ago [75] and has been under continuous development since 238 then [16,76–83]. The latest edition of the database is HITRAN2016 [16] and is distributed through 239 HITRANonline [84] that is accessible through the VAMDC portal. The VAMDC portal provides access to a traditional line-by-line high-resolution section of HITRAN, which contains spectral parameters 241 for 49 molecules along with their significant isotopologues appropriate for terrestrial and planetary 242 atmospheric applications. HITRAN provides references to the original sources for the majority of the 243 parameters for every transition. The details of how such referencing was incorporated is described 244 by Skinner et al. [85] in this special issue. It is worth pointing out that with an exception of some diatomic molecules (including hydrogen halides) for which the line lists can be used at temperatures 246 up to 5000 K or higher, the majority of the HITRAN line lists are intended to be used at the lower 247 temperatures encountered in the terrestrial atmosphere. 248

For higher temperature applications, it is recommended to use the HITEMP database [86], which mimics the format of HITRAN but contains a substantially larger amount of lines. However, at the present time, the HITEMP database provides data for only eight molecules [86–89], and is not currently accessible through VAMDC due to the large number of transitions it contains.

HITRAN also provides a section that contains high-resolution experimental cross sections for 253 molecules with very dense spectra that are not amenable to a full quantum-mechanical description. A 254 recent update [90] provided spectra of almost 300 molecules at various pressures and temperatures. 255 There is also a section of the compilation that provides collision-induced absorption cross sections, 256 which has been updated recently [91]. These data are not accessible through VAMDC yet but can 257 be accessed through HITRANonline¹² or through the HITRAN Application Programming Interface 258 (HAPI) [92]. A very extensive effort is currently underway to release the new HITRAN2020 edition of 259 the database. 260

261 2.1.10. S&MPO

S&MPO (Spectroscopy and Molecular Properties of Ozone) is an information system [17] jointly 262 developed by Reims University (France), Institute of Atmospheric Optics (Russia) and Tomsk State 263 University (Russia). The line-by-line list of vibration-rotation transitions, energy levels, transition 264 moments and other related information can be requested from S&MPO via the VAMDC portal. Since the previous edition of VAMDC [3], considerable new spectroscopic information has been 266 included using experimental data and extended analysis of ozone bands in the infrared [93] and 267 isotopic spectra enriched by ¹⁷O and ¹⁸O oxygen [94,95]. Supplementary information concerning 268 theoretical spectra simulation, comparisons with experimental records, dipole moment functions [96] 269 and *ab initio* intensities for strong lines [97] can be accessed via the Reims¹³ and Tomsk¹⁴ sites. The 270 S&MPO interactive software was completely rewritten to make it relevant to current trends in internet 271 application development. A new version 3.0 of the S&MPO relational database and information 272 system is now operational and provides supplementary functionalities for the fully updated graphical 273 interface. More information about the version 3.0 S&MPO information system can be found on its 274 public website¹⁵. Applications of the S&MPO may include education/training in molecular and atmospheric physics, studies of radiative processes and spectroscopic analysis. 276

217 2.1.11. MeCaSDa, ECaSDa, TFMeCaSDa, SHeCaSDa, GeCaSDa, RuCaSDa, TFSiCaSDa, UHeCaSDa

These databases contain calculated rovibrational transitions (mostly infrared absorption and also some Raman scattering lines) for highly symmetrical molecules. They result from the analysis

¹² https://hitran.org

¹³ http://smpo.univ-reims.fr

¹⁴ http://smpo.iao.ru

¹⁵ https://smpo.univ-reims.fr/news/en_2019-09-25_02-22-19

and fit of effective Hamiltonian and transition moments using experimental spectra recorded at high
resolution. The calculation uses a model [98] and programs [99] developed by the group at the
Laboratoire Interdisciplinaire Carnot de Bourgogne, Dijon, France, and based on group theory and
tensorial formalism [100].

The MeCaSDa database [101] contains methane (CH₄) lines, which constitutes the main research subject of the Dijon group. It is Dijon's biggest database and is of importance for atmospheric and planetary applications. Its contents have recently been updated, and it now has more than 16 million lines [18].

Other databases for several molecules of either atmospheric, planetological or industrial applications have been significantly updated recently [18]: ECaSDa (C_2H_4 found in Earth's and planetary atmospheres [101]), TFMeCaSDa (CF₄ found in Earth's atmosphere), SHeCaSDa (SF₆ found in Earth's atmosphere), GeCaSDa (GeD₄ found in giant planets' atmospheres) and RuCaSDa (RuO₄ important for the nuclear industry).

Two new databases have been added recently: TFSiCaSDa [19] concerning the SiF₄ molecule with applications to volcanic gases and UHeCaSDa (UF₆) for applications for the nuclear industry. This latter database is an exception: no experimental data are publicly available for this peculiar radioactive molecule and calculations are only based on literature data [102,103]. More databases of such highly symmetrical molecules maybe developed in the near future. The databases SHeCaSDa, MeCaSDa, GeCaSDa, TFMeCaSDa and RuCaSDa are linked with the Query Store service (Section 3.2.2), while the databases ECaSDa, TFSiCaSDa and UHeCaSDa are currently being connected to the Query Store.

2.1.12. CDSD-296, CDSD-1000, CDSD-4000, ASD-1000, NOSD-1000 and NDSD-1000

Six molecular databanks in VAMDC of atmospheric and astrophysical interest have been provided 30: by the Laboratory of Theoretical Spectroscopy, V.E. Zuev Institute of Atmospheric Optics, Siberian 302 Branch, Russian Academy of Sciences, Russia. These include three versions of the Carbon Dioxide 303 Spectroscopic Databank (CDSD-296, CDSD-1000, CDSD-4000), the Acetylene Spectroscopic Databank 304 (ASD-1000), the Nitrous Oxide Spectroscopic Databank (NOSD-1000) and the Nitrogen Dioxide 305 Spectroscopic Databank (NDSD-1000). These databanks provide positions, intensities, air- and 306 self-broadened half-widths, coefficients of temperature dependence of the half-widths and quantum numbers associated with the transitions. The line positions and intensities are calculated within the 308 framework of the method of effective operators. The line shape parameters are calculated using 309 different theoretical approaches or empirical equations in terms of the rotational quantum numbers. 310

CDSD-296 and CDSD-1000 have been described in our previous paper [3]. CDSD-296 has been 311 updated recently [20] to improve the line parameters accuracy. CDSD-4000 contains more than 628 312 million lines of the four most abundant isotopologues of carbon dioxide and covers the 226-8310 313 $\rm cm^{-1}$ wavenumber range [21]. The reference temperature is $T_{\rm ref} = 296$ K and the intensity cutoff 314 is 10^{-27} cm⁻¹/(molecule cm⁻²) at 4000 K. ASD-1000 has more than 30 million lines of the principal 315 isotopologue of acetylene in the 3–10000 cm⁻¹ spectral range [24]. The database is adopted for the 316 temperatures up to 1000 K with an intensity cutoff 10^{-27} cm⁻¹/(molecule cm⁻²). The line intensities and pressure broadening coefficients are given for $T_{ref} = 296$ K. NOSD-1000 contains more than 1.4 318 million lines of the principal isotopologue of nitrous oxide and covers the $260-8310 \text{ cm}^{-1}$ region [22]. 319 The intensity cutoff is at 10^{-25} cm⁻¹/(molecule cm⁻²) at $T_{ref} = 1000$ K. Finally, the NDSD-1000 has 320 more than 1 million lines in the 466–4776 cm^{-1} wavenumber range [23]. The intensity cutoff is at 321 10^{-25} cm⁻¹/(molecule cm⁻²) at $T_{ref} = 1000$ K. The broadening parameters are given for two reference 322 temperatures: $T_{ref} = 296$ K and $T_{ref} = 1000$ K. 323

Currently, the above mentioned databanks are presented in VAMDC as separate nodes with a similar basic set of "restrictables" ¹⁶ parameters (wavenumber, wavelength, line strength, InChIKey

¹⁶ Restrictables refer to the type of data queried by VAMDC (https://standards.vamdc.eu/dictionary/restrictables.html).

and state energies). The common set of returnable entities includes radiative transitions, sources,
isotopic species, environment signatures and function descriptions for the temperature and pressure
dependencies of line shape parameters. The parametric content of these returnables however, depends
on the original structure of the particular databank. Unification of these databanks, which is a step
necessary for their merging into a single VAMDC node, is subject of future work.

Besides being available through VAMDC, the databanks can be downloaded from the IAO ftp server¹⁷ where they are presented in the original tabular format.

333 2.1.13. SESAM

SESAM¹⁸ is restricted to the electronic spectra of molecular hydrogen and its deuterated 334 substitutes, as well as CO. The hydrogen spectra includes the Lyman and Werner band systems as well 335 as B'-X, D-X electronic bands. The SESAM database allows queries, within a specific wavelength range, of the properties of available transitions of a selected molecule. The transitions are in the Vacuum 337 Ultra Violet (VUV) range. It is also possible to download the full range of data for a particular goal. 338 Different additions are considered, e.g. the query of these molecular transitions at any redshift, which 339 can be interesting for extragalactic observations where the spectrum is shifted in the visible. Since 2016 340 the CO molecule has been added. Further information and the latest updates are described in this Special Issue [13]. It should be noted that the SESAM database is linked to the VAMDC Query Store 342 (Section 3.2.2). 343

344 2.1.14. W@DIS

The W@DIS databases are part of the information system [25] designed to provide access to 345 both tabular and graphical data, as well as information $[104]^{19}$ and ontologies [105] for quantitative 346 molecular spectroscopy necessary for solving fundamental and applied problems in a number of subject 347 areas: atmospheric spectroscopy of planets and exoplanets, astronomy, etc. The semantic information 348 system W@DIS is the next-generation molecular spectroscopy information system, based on application 349 of Semantic Web technologies to its tabular and graphical information resources [106,107]. The W@DIS 350 information system is available and hosted at the V.E. Zuev Institute of Atmospheric Optics in Tomsk, 351 Russia²⁰. This system can be a prototype for semantic information systems in the atomic, ionic 352 and solid-state spectroscopy to be used by the VAMDC consortium. Meanwhile some data such as 353 transitions are accessible from the VAMDC portal; they can be displayed via the "Molecular XSAMS to 354 HTML" visualisation tool. 35!

356 2.1.15. KIDA

The KInetic Database for Astrochemistry (KIDA²¹) [26,27] is a compilation of kinetic data 357 (chemical reactions and associated rate coefficients) used to model chemistry in astrophysical 358 environments (interstellar medium, protoplanetary disks, planetary atmospheres, etc.). In addition 359 to detailed information on each reaction (e.g. temperature range of validity of the rate coefficients, 360 reference and uncertainty), particular attention is given to the quality of the data, which is evaluated 361 by a group of experts in the field. Since 2016, KIDA also compiles data used to compute chemical 362 reactions occurring on the surface of interstellar dust grains (branching ratios, activation energies 363 and barrier width) and desorption/diffusion of species on these surfaces (desorption and diffusion energies). 365

²⁰ http://wadis.saga.iao.ru

¹⁷ ftp://ftp.iao.ru/pub/

¹⁸ http://sesam.obspm.fr/

¹⁹ "information" is interpreted in accordance with the same term defined in the given reference

²¹ http://kida.astrophy.u-bordeaux.fr

366 2.1.16. UDfA

The UMIST Database for Astrochemistry (UDfA), first released to the public in 1991 [108], contains 367 basic chemical kinetic data and associated software codes and documentation for modelling the 368 chemical evolution of interstellar clouds and the circumstellar envelopes of evolved AGB stars. The 369 core of the data, which can be accessed via its website²² in addition to VAMDC, consists of reaction 370 rate coefficients of several thousand gas-phase reactions and is supplemented by more restricted 371 data sets concerning the chemistry of deuterium fractionation. The database does not contain any 372 surface chemistry but a file of surface binding energies, which allows processes such as reaction and 373 desorption to be taken into account, is supplied. Where possible, and in line with VAMDC policy, 374 a great deal of effort has been made to identify the precise source of each datum entry through the 375 application of its DOI, in particular for those rate coefficients measured experimentally. Software codes 376 for calculating the chemical evolution of interstellar and circumstellar regions are also provided as 377 are codes that generate UDfA output files in the form needed for radiative transfer codes such as 378 RADEX ²³, RATRAN ²⁴ and RADMC-3D ²⁵ used to calculate emergent molecular line profiles from 379 these regions. A major revision of the 2013 release [28], including the review of current data and the 380 identification of new reactions, particularly those associated with chlorine chemistry and with the 381 formation of metal oxides, hydroxides and chlorides in oxygen-rich AGB stars, is underway with a 382 public release due by the end of 2020. 383

384 2.1.17. BASECOL

The BASECOL database collects, from the refereed literature, the rate coefficients for the excitation 385 of rotational, vibrational and rovibrational levels of molecules by atoms, molecules and electrons. The 386 processes are described in the temperature ranges relevant to the interstellar medium, to circumstellar 38 atmospheres and to cometary atmospheres. The BASECOL database is currently the sole VAMDC connected database that implements the Java version of the node software²⁶. It can be displayed 389 from the VAMDC portal with the "Collisional data XSAMS to HTML" processor and is accessible 390 from the SPECTCOL tool [109,110]. Since its last review paper in 2013 [29] the scientific content of 391 the database is updated with published data. Since the last VAMDC review paper in 2016 [3], the 392 technical components of the database have been entirely replaced [30] with the internal structure of the database, and the data ingestion files have been made compliant with the metadata necessary for 394 VAMDC interoperability. The public graphical interface has been changed to a simpler system. The 395 connection of BASECOL with the Query Store (Section 3.2.2) is in a final testing phase. A complete 396 description of the new BASECOL technical design and updates can be found in this Special Issue [30]. 397

398 2.1.18. MOID

The MolD VAMDC node [31,32] provides data for plasma modelling, e.g. for modelling different stellar atmospheres, early Universe chemistry and analysis of the kinetics of laboratory plasma. MolD contains photodissociation cross sections for individual rovibrational states of diatomic molecular ions as well as corresponding data on molecular species and molecular state characterisations calculated using a quantum mechanical method described in [111]. Since the previous VAMDC review [3] large amounts of new data concerning alkali molecular ions have been included from reference [112].

The node is hosted at the Belgrade Astronomical Observatory²⁷. It has enabled fairly easy access to data (in tabulated and graphical form) of thermally averaged photodissociation cross sections

²² http://www.udfa.net

²³ https://personal.sron.nl/~vdtak/radex/index.shtml

²⁴ https://personal.sron.nl/~vdtak/ratran/frames.html

²⁵ www.ita.uni-heidelberg.de/~dullemond/software/radmc-3d/

²⁶ www.vamdc.org/activities/research/software/java-nodesoftware/

²⁷ http://servo.aob.rs/mold

across the available spectrum at a requested temperature in order to facilitate atmospheric modelling
and other numerical calculations [113]. Future plans are to include new (i.e. complex) molecules of
astrophysical importance. The MolD database is linked to the Query Store service (Section 3.2.2).

410 2.1.19. BeamDB

BeamDB (the Belgrade electron-atom/molecule DataBase) is a collisional database, in which 411 electrons are projectiles while targets are considered to be atoms and molecules [33]. Interactions of electrons with atoms and molecules are presented as both differential and integral cross sections 413 for processes such as elastic scattering, excitation and ionisation [114]. Since the previous review of 414 VAMDC [3] a considerable volume of new collisional data on metal atom targets have been included 415 from the published sources (e.g. for bismuth [115] or zinc [116]) and selected molecules (e.g. for 416 methane [113] or nitrous oxide [32]). Curation and maintenance of electron collisional data is relevant in many research areas such as astrophysics [117], plasma [118], radiation damage [119] or in lighting 418 applications [120]. The plan for the future expansion of the database is to include ions as new 419 targets [121]. BeamDB²⁸ is hosted at the Belgrade Astronomical Observatory and is linked to the Query 420 Store service (Section 3.2.2). 421

422 2.1.20. IDEADB

The Innsbruck Dissociative Electron Attachment (DEA) database node collects relative partial 423 cross sections for dissociative electron attachment processes of the form: $AB + e^- \rightarrow A^- + B$, where AB 424 is a molecule. Queried identifiers are searched in both products and reactants of the processes. XSAMS 425 files (see Section 3.1.1) are then returned which describe the processes found including numeric values 426 for the relative partial cross sections of the dissociative electron attachment reactions. Additionally, a 427 visual representation of the cross sections can be viewed on the web site. Since 2016 the possibility to 428 add cross sections for cationic products and resolution of several minor issues have been addressed. It 429 is planned to modify the database structure, so that measurements in matrices such as water or helium 430 nanodroplets can be added. The node²⁹ is hosted and maintained by the group of Paul Scheier at the 431 University of Innsbruck, Austria. 432

433 2.2. VAMDC Data Nodes that Have not Evolved since 2016

There have been no changes to some databases and nodes since 2016. These will be described in this section, and more information can be found in our previous publication [3]. It should be noted that these databases contain quite unusual species and processes for the VAMDC e-infrastructure, for which the current VAMDC visualisation tools and even the current VAMDC standards lack features that would allow a full display of the databases contents. Therefore at present VAMDC mainly provides only a simple view of those databases.

440 2.2.1. LASp

The LASp (Laboratorio di Astrofisica Sperimentale) database is hosted at the Catania Astrophysical Observatory in Italy³⁰ and additional information can be found at its URL³¹. LASp spectra are taken by using *in situ* techniques and equipment especially developed to analyse the effects of irradiation (ion and/or UV photons) and thermal cycling (down to 10 K) by infrared, Raman and UV-VIS-NIR spectroscopy. Analysed materials include frozen gases, solids samples and meteorites.

²⁸ http://servo.aob.rs/emol

²⁹ https://ideadb.uibk.ac.at/

³⁰ http://vamdclasp.oact.inaf.it/GUI/index

³¹ http://www.oact.inaf.it/weboac/labsp/index.html

The main application field up until now has been in astrophysics, and over the years many hundredsof ice mixtures of various compositions and of solids have been studied.

Through the VAMDC portal, transmission and optical depth data for water-ice experiments are available [122,123]. The public database also includes optical constants of solid-state CO, CO_2 and CH₄ deposited at various temperatures.

451 2.2.2. PAH

The Cagliari–Toulouse PAH theoretical spectral database [36] is a joint effort by the groups of 452 G. Mulas (INAF-OAC) and C. Joblin (Univ. Toulouse III/CNRS-IRAP) aimed at providing all the 453 "ingredients" needed for modelling the photophysics of individual polycyclic aromatic hydrocarbons 454 (PAHs) in space, mainly in photon-dominated interstellar and circumstellar environments. It includes 455 basic structural properties of PAHs in four charge states (-1, 0, +1 and +2), ionisation potentials and electron affinities, harmonic vibrational analyses and vertical photoabsorption electronic spectra. The 457 link to the "old" database with flat files, which includes more data than available through VAMDC, is 458 still online³². The web interface to the relational database, holding the data available through VAMDC, 459 is hosted at the Cagliari Observatory in Italy³³. An effort is underway to develop import tools that will 460 feed the relational database, and we expect some substantial changes within a year's time. Currently, from the VAMDC portal it is possible to obtain molecular structures, corresponding energies and vibrational analyses for a number of PAHs in different ionisation states. The electronic photoabsorption 463 spectra are not available yet through VAMDC but will be in the near future. 464

465 2.3. Databases in the Process of Being Connected to VAMDC

466 2.3.1. ExoMolOP

The ExoMol project provides molecular line lists for exoplanet and other atmospheres [124] with 467 a particular emphasis on studies of hot atmospheres. Besides line lists, which are stored as states 468 and transitions files [125], the ExoMol database³⁴ stores a variety of other associated data including 469 partition functions, state lifetimes, cooling functions, Landé g-factors, temperature-dependent cross 470 sections, opacities, pressure broadening parameters, k-coefficients and transition dipoles. These data 471 and the associated data structure are described in the database release papers [126,127]. The line 472 lists provided by ExoMol are huge and are too big to be handled by the VAMDC portal; this issue is 473 described below. 474

Recently a new offshoot of the ExoMol project called ExoMolOP has been created, which contains
opacity cross sections and *k*-tables [128] for molecules of astrophysical interest [37]. This database
is built on ExoMol data but contains input from HITRAN [16], the empirical MolList database of
Bernath [129] and NIST for selected atoms. ExoMolOP provides data on a grid of 22 pressures and 27
temperatures on a grid of wavelengths for each species. By comparison with the unprocessed ExoMol
data, these provide a comparatively compact representation of the absorption property of each species.
An implementation of the ExoMolOP data within the VAMDC portal is currently in progress.

482 2.3.2. SSHADE in VAMDC

Currently VAMDC allows access to the original GhoSST database³⁵(Grenoble astropHysics and planetOlogy Solid Spectroscopy and Thermodynamics) to search for a few pure and mixed molecular solids through their constituent species and to retrieve their infrared spectra, either as

³² https://astrochemistry.oa-cagliari.inaf.it/database/

³³ https://qchitool-pah-dev.oa-cagliari.inaf.it/

³⁴ http://www.exomol.com

³⁵ https://ghosst.osug.fr/

absorption coefficients or as optical constants. SSHADE³⁶ [35] is a database infrastructure of solid-state 486 spectroscopy that hosts spectral data of many different types of solids including ices, snows, minerals, carbonaceous matters, meteorites, interplanetary dust particles and other cosmo-materials covering 488 a wide range of wavelengths: from X-rays to millimeter wavelengths. The data are collected from a 489 consortium of partners³⁷, which provide their data in their own database of the SSHADE infrastructure. 490 Currently a "band list" database of molecular solids is under development in the frame of the 491 Europlanet-2024 research infrastructure program. It will host critical compilations of the position, 492 intensity, width and vibration modes of absorption bands (visible-infrared or Raman active) of pure and mixed molecular solids as well as for several types of molecular compounds such as hydrates 494 and clathrate hydrates. Both the SSHADE spectral databases and the band list database will be linked 495 to VAMDC, but this will require an upgrade of the XSAMS data model (see Section 3.1.1) in order to 496 describe the fundamental solid constituents better. With such databases, VAMDC will allow the user 497 to retrieve and compare the band parameters of molecular species in both gaseous and solid states, 498 and therefore, will allow them to determine which one does actually contribute to observed absorption 499 features. This capability is particularly useful in environments where both phases coexist, such as 500 planetary atmospheres with aerosols. 501

2.3.3. AMBDAS 502

AMBDAS (Atomic and Molecular Bibliographic Data System)³⁸ is a library of around 50,000 503 references to publications in the scientific literature concerning collisional and plasma-material 504 interactions of relevance to nuclear fusion energy research. An online, browser-based searchable 505 interface allows the database to be queried by reactant species, charge state and process type as well as 506 by author, journal and title keyword. 507

Integration of AMBDAS within the VAMDC infrastructure is planned for release in 2020 as part 508 of an upgrade to the database software, which includes a recently developed DOI-centred reference 509 management library [85] and an updated classification of plasma processes [130]. In addition to a new 510 search interface, VSS2 queries and XSAMS output (see Section 3.1.1) are supported. The AMBDAS 511 system will be queried by species and processes, and so will be accessible from the species database. 512 In addition, since the AMBDAS system is a bibliographic database, it will be queried through the new 513 bibliographic service described in Section 6.5. 514

2.3.4. DREAM-DESIRE 515

The Database of Rare Earths At Mons University (DREAM) contains information concerning 516 the radiative parameters (wavelengths, transition probabilities and oscillator strengths) for more than 517 72,000 spectral lines belonging to the lower ionisation stages of lanthanide elements (Z = 57 to 71), 518 from neutral to triply ionised species. This database, originally created by Biémont et al. [131] and 519 recently updated by Quinet and Palmeri [39], is hosted by Mons University³⁹. All the data tabulated in 520 DREAM have been determined from detailed pseudo-relativistic Hartree–Fock calculations including core-polarisation effects [132,133] carried out by the Atomic Physics and Astrophysics group at Mons 522 University, Belgium. The accuracy of the theoretical results have been assessed through comparisons 523 with experimentally measured radiative lifetimes using laser-induced fluorescence spectroscopy. The 524 Database on Sixth Row Elements (DESIRE) contains the same type of information as DREAM, but is 525 dedicated to the elements of the sixth row elements of the periodic table (Z = 72 to 86). This database⁴⁰ is described in [38]. 527

³⁶ http://www.sshade.eu

³⁷ https://wiki.sshade.eu/sshade/databases

³⁸ https://amdis.iaea.org/databases/

³⁹ http://hosting.umons.ac.be/html/agif/databases/dream.html 40

http://hosting.umons.ac.be/html/agif/databases/desire.html

528 2.3.5. IAMDB

The volume of high-precision data generated by the Indian atomic and molecular community is quite substantial. This is evident from the number of articles published by various groups. However, such data are not well organised and, hence, very difficult to retrieve for further use. This is the reason for the requirement of an atomic and molecular data repository in India, which has been envisaged for many years now. The Indian Atomic and Molecular DataBase (IAMDB⁴¹) is the outcome of such an effort. With the help of the VAMDC interface, the data generated and gathered in IAMDB can be easily retrieved by any user.

In the last few years a great deal of electron scattering data has been produced in India. In 536 particular, partial and total electron ionisation cross sections have been measured over an extended 537 energy regime for about two dozen organic molecules important to radiation biology [134,135]. Since 538 many of these systems are in solid form at room temperature, a new experimental technique was 539 employed for the measurements. The result of some important ones like DNA and RNA bases are 540 reported in [134,135]. The same group has also measured dissociative electron attachment cross 54: sections for several organic molecules [136]. On the other hand, Antony and coworkers have produced 542 a large quantity of electron scattering data, in particular for those molecules and radicals which are 543 difficult to measure [137,138]. Recent calculations from this group include positron scattering from a 544 variety of atoms and molecules [139,140] and photoionisation cross sections for polyatomic molecules 545 [141,142]. Once these electron/positron/photon collision data are incorporated into IAMDB, it will be 546 integrated with VAMDC.

548 2.3.6. PEARL

The PEARL (Photonic Electronic Atomic Reaction Laboratory) database in the Korea Atomic 549 Energy Research Institute (KAERI) includes electron impact ionisation (EII), recombination and photoionisation for atoms and ions. The EII [143] and the dielectronic recombination (DR) [144] have 551 been calculated using a relativistic distorted wave approximation, and the photoionisation [145] has 552 been calculated using a non-iterative eigenchannel R-matrix method for the ground and lower excited 553 levels of atomic ions below Z = 30, which are of interest in astrophysics. The EII [146] and the DR [147] 554 calculations have also been performed for tungsten (W, Z = 74) ions, which are essential in fusion tokamak research. The calculated cross section data can be graphically displayed on the PEARL web 556 site⁴², together with other available experimental and theoretical data for comparison, the numerical 557 data can be also downloaded. Recently a collisional-radiative model (CRM) for low-temperature 558 plasma has been developed and the electron impact excitation (EIE) data for the levels considered in 559 the model have been calculated and compiled. The calculated line ratios of He I can be displayed as a 560 function of the electron temperature and density on the website. CRM results for Ar I [148] will be 561 uploaded in the near future. 562

563 2.3.7. Clusters

Clusters are complexes of two up to several million atoms and/or molecules which bridge the gap between molecular physics and solid-state physics. The addition or removal of a single atom or molecule from a cluster may dramatically change its properties. Interesting attributes in cluster physics are e.g. cluster structures, bond lengths and bond dissociation energies. These properties can be extracted by combining experimental techniques such as mass spectrometry and/or spectroscopy in combination with quantum chemical simulations.

⁴¹ www.iamdb.org.in

⁴² http://pearl.kaeri.re.kr

Clusters are not yet addressed by VAMDC. Inclusion of clusters in VAMDC requires the addition 570 of a section to the schema of VAMDC to describe the cluster data. We propose to develop a two-layer 571 implementation of the node. The first layer – which will be available in the portal as well – is for selecting the dominant species of interest (for example " $(CO_2)(H_2O)$ "). This will return all datasets 573 with clusters of " $(CO_2)_n(H_2O)_m$ ", (m, n > 0). Often, the produced mass spectra display features of 574 many different cluster ions, because impurities are attached to the clusters of interest. Fragmentation 575 of larger molecules may also display features of further non-stoichiometric cluster progressions. Thus, 576 different queries return the same dataset. On the website of the node itself we will offer more filter options: 578

- Method of cluster formation (supersonic expansion, seeded beam, gas aggregation, electrospray
 ionization, helium nanodroplets, ...)
- Method of ionization (electrospray ionization, matrix-assisted laser desorption/ionization, electron impact, photo ionization, ...)
- Steps in between (tandem mass spectrometry, collision-induced dissociation, ...)
- Analysis method (time-of-flight, quadrupole, ion cyclotron resonance, ...)
- Environment (temperature, pressure, ...)
- Others (evaluation of data, publication, magic numbers, solvation-effect, ...)

The most important returned data will be mass spectra (which can also be visualized in a browser). Published papers related to the species asked for as well as possible evaluation programs [149] and their output will be made available. Larger files will be available by a download link found in the XSAMS data file (see par. 3.1.1). Since 1986 a group in Innsbruck [150,151] has been producing mass spectra of clusters via different approaches. These results are planned to be made available in this database.

593 3. Current Status of VAMDC e-Infrastructure

⁵⁹⁴ 3.1. Overview of the VAMDC e-Infrastructure Components

The e-infrastructure currently connects, in an interoperable way, 38 heterogeneous databases with 595 atomic and molecular data. By providing data producers and compilers with a large dissemination 596 platform for their work, VAMDC successfully removes the bottleneck between data producers and 597 the wide community of atomic and molecular data users. The "V" of VAMDC stands for "virtual" 598 in the sense that the e-infrastructure itself does not contain the data: it is a wrapper that exposes the 599 heterogeneous databases in a unified way. The wrapping software, called the node-software [152], 600 integrates a stand-alone database into a VAMDC federated database to become a data-node. Each 601 data-node accepts queries submitted in a standard grammar (see Section 3.1.1) and provides output in 602 a standard format. Each data-node is entered into the VAMDC registry (see Section 3.1.2) that enables 603 a standardised application programming interface (API) to discover the available resources. 604

605 3.1.1. Data Nodes, Query Language and Data Formats

A data-node is a database, either pre-existing or created for the purpose of VAMDC, wrapped in the node-software that implements the web-service⁴³ protocol VAMDC-TAP, which is derived from the International Virtual Observatory Alliance (IVOA)⁴⁴ Table Access Protocol (TAP).⁴⁵

- All VAMDC-TAP services support a common data model, query language and output format.
- The data model, expressed in the VAMDC Dictionary, represents the data both in a tree structure and

⁴³ In this context, a *web service* is a data source on the WWW designed for access by application software. C.f. a *web page* designed to be interpreted by a human intellect.

⁴⁴ http://ivoa.net/

⁴⁵ http://www.ivoa.net/documents/TAP/20190927/ TAP enables an application to query a remote database.

as a standardised set of virtual tables. The query language VAMDC SQL Subset 2 (VSS2)⁴⁶ operates on
these virtual tables. The common output format is the XML Schema for Atoms, Molecules and Solids
(XSAMS)⁴⁷ [153] that uses the tree-structured form of the data model. All VAMDC-TAP services
allow XSAMS output while the nodes may optionally support other formats. XSAMS is highly flexible
and expressive, but other formats may be preferred for compactness.

Libraries in Python of the node software are provided by the VAMDC consortium. The node owner configures these libraries for the database of choice by adding small translation-functions from VSS2 to SQL operating on the actual database, and from the query results to XSAMS or other formats. Additional information and examples of best practices were described by Regandell et al. [152].

620 3.1.2. Registry

The VAMDC metadata registry⁴⁸ lists the details of the VAMDC data-nodes. Applications use the registry to decide which databases should be queried and to locate the services for those databases on the internet. The VAMDC registry is based on the work of Astrogrid, which was the UK's Virtual Observatory development project from 2001 to 2010 [154]. They developed a registry whose interface is based on the then-current IVOA standard. To simplify the access to this registry, the VAMDC consortium provides Java and Python libraries that are used by the VAMDC portal, among other applications.

628 3.1.3. The Portal

The VAMDC portal⁴⁹ [155] relies on the infrastructure elements previously described in this section to provide seamless access to the inter-connected VAMDC databases. Through this unique interface a user can query any database member of the VAMDC infrastructure and can retrieve data in the common shared file format VAMDC-XSAMS (see Section 3.1.1). The page displaying the resulting data recalls the exact query processed by the infrastructure to produce the data (for example, see Fig. 1).

⁴⁶ http://vamdc.eu/documents/standards/queryLanguage/vss2.html

⁴⁷ https://standards.vamdc.eu/#data-access-protocol-query-language-and-dictionaries

⁴⁸ http://registry.vamdc.eu/registry-12.07/main/index.jsp

⁴⁹ https://portal.vamdc.eu/vamdc_portal/home.seam

| Query Execution | | | | isclaimer C | itation policy | Privacy | policy | Info T | ools | Login | n Regi |
|---|-----------|--------|----------|-----------------------------------|---------------------|--------------|----------------|-------------------|-------------------|------------|------------------|
| Jery Execution | | Your n | equest | | | | | | | | |
| omments | | | | | | | | | | | |
| | | | | | | | | 1 | | | |
| esults by node | | | | Leet | | | | | | | |
| suits by node Name | View data | | Response | <u>Last</u> database update | Download | Species | States | Processes | Radiative | Collisions | Non Radiative |
| - Name | View data |) | Response | database | Download XSAMS file | Species 1 | States 1459 | Processes 2000 | Radiative 2000 | Collisions | |
| esuits by node Name SpEctroScopy of Atoms and Molecules Vater internet Accessible Distributed nformation System | | | | database update 11/04/2019 | | | | | | | Radiative |

Figure 1. Example of the displayed results by the VAMDC portal after performing a given query. The processed query is highlighted in the *Your Request* box

The portal embeds processors to convert data from the XSAMS format into several formats (chosen by user) and has several graphical tools to visualise the extracted data. Moreover, the portal implements the IVOA-SAMP protocol [156] created to connect scientific tools when working with multiple data types. VAMDC data can be directly piped from the portal into any tool implementing the SAMP protocol, e.g. TOPCAT⁵⁰.

3.2. Services Built over Existing VAMDC Infrastructure since 2016

⁶⁴¹ 3.2.1. The Species Database

To overcome the problem of species identification, the VAMDC consortium created in 2016 a 642 centralised chemical-species repository called the species database. Updated daily by automated 643 collation of data from the VAMDC data-nodes, it contains the list of all the species in each VAMDC 644 database. Every species is identified uniquely by an InChIKey [157], a hash code generated from an 645 InChI description⁵¹. In the species database each InChiKey is associated with the different ways of 646 identifying a species; e.g. their chemical names, formula, stoichiometic formula and CAS number. By 647 adding a REST API and a web graphical interface to this species database⁵², we provide a versatile 648 tool to explore the species content of the atomic and molecular VAMDC connected databases. Using 649 this REST API⁵³ of the species database, the VAMDC portal provides both an autocomplete suggestion 650 for species names and identifiers and a feature to discover the isotopologues of a species. Thus, it is 651 possible to specify, very precisely, which species is the most relevant to a user's search. 652

⁵⁰ http://www.star.bris.ac.uk/~mbt/topcat/

⁵¹ https://iupac.org/who-we-are/divisions/division-details/inchi/, https://iupac.org/who-we-are/divisions/division-details/inchi/

⁵² https://species.vamdc.eu

⁵³ A RESTful API is a interface between a web-based client and a server that exploits representational state transfer (REST) constraints.

⁶⁵³ 3.2.2. The Query Store

By using the VAMDC facilities, scientists can easily discover the atomic and molecular resources and access their data in a unique and practical way. However, as VAMDC has been adopted by a larger range of communities it has revealed a new set of challenging issues linked with citation and data reuse:

• The VAMDC infrastructure data are dynamic. A database displayed through the VAMDC infrastructure may evolve over time: the most recent and precise version of given data may replace old ones. We therefore needed mechanisms to allow the citation of dynamic data.

• The data set provided by the VAMDC infrastructure always contains the references of the papers used for compiling the data sets. However, the citation process may become cumbersome when the extracted data sets come from many sources.

VAMDC is addressing these issues at the data-community level and in 2014 VAMDC joined the Research Data Alliance. The RDA, through its Data Citation Working Group and RDA/WDS Scholarly Link Exchange (Scholix) Working Group, has defined new citation models in the digital era. We succeeded in implementing the RDA recommendations to provide the VAMDC users with a Query Store [158], a tool to facilitate citation of the data extracted from VAMDC for scientific reproducibility and for giving due credits to data producers. Through the Query Store:

• each query served by the infrastructure is identified by a persistently unique resolvable identifier;

• the query-produced data may be assigned a DOI⁵⁴;

• data become directly citable by their DOI.

When registering a DOI, the authors of the papers used for compiling the data appear in the "references" part of the DOI-metadata schema. The data-set sources become the references of the DOI. The authors/papers referenced in the VAMDC extracted data set will automatically get credit when the data set is cited (using the DOI) into a paper.

Table 2 lists the VAMDC databases currently integrated with the Query Store service, whose queries may be discovered by accessing the URL⁵⁵; this service is the most complete collection of VAMDC queries that may be cited as example of the queries performed through the infrastructure.

Table 2. List of databases connected with the Query Store service. The databases marked with a star (*) are currently being connected to the Query Store and the test phase is in progress.

| VALD | Topbase | Tipbase |
|-----------|---------|------------|
| SHeCaSDa | MeCaSDa | GeCaSDa |
| TFMeCaSDa | RuCaSDa | TFSiCaSDa* |
| UHeCaSDa* | ECaSDa* | Stark-B |
| CDMS | JPL | BeamDB |
| Mold | SeSAM | Basecol* |

3.3. Pending Technical Issues

In addition to all of the advancements of the individual databases and VAMDC as a whole, there are still technical issues that need to be addressed in the future.

3.3.1. Treatment of Big Data

The growth in large data sets, which is common to all areas of science, is also true in A&M physics. VAMDC uses a tightly defined and rigorous data structure that is also, as a result, relatively

⁵⁴ DOI: Digital Object Identifier, a formal name for a document or data-set in a standard format intelligible by software.

⁵⁵ https://cite.vamdc.eu

686

68

689

690

691

verbose. This means that the data returned by queries to some databases such as VALD and KIDA are already limited by the software so as not to cause problems. Moreover, if many current VAMDC molecular spectroscopic databases contain data with a relatively limited amount of spectral lines for each molecule (HITRAN, JPL, CDMS, ...), some others (MeCaSDa,...) contain extensive calculated line lists, and in this case, their number for a given species can be very large (several millions of spectral lines at least) and could increase even more with subsequent updates. At present there is a limit within

the VAMDC data retrieval volume. Queries producing large data extracts time out or are truncated by
the data-nodes to avoid timeouts. This prevents downloads of line lists over a wide spectral range or
for many molecules at once. The actual limits vary from node to node according to the computing
resources invested and the details of the database.

For example, when asked for all data connected with lines between 150 nm and 800 nm, seven nodes produced a complete result, three produced a truncated result, two failed and one timed out; the others quickly reported that they had no relevant data. The largest response was for 67 million lines in 218MB of XSAMS, and this is close to the practical limit of the system. For this data-set, three of the recommended displays and format-converters were able eventually to process the data, one failed and one produced no results within 10 minutes.

This is a problem for applications in atmospheric planetary physics and exoplanet studies. A solution currently under investigation is the possibility of asynchronous queries that run slowly in the background and leave their results cached and accessible by an ephemeral URL.

There are also whole databases that are currently really too big to be usefully probed via the VAMDC portal. A particular area that produces very large data sets is the provision of molecular line 706 lists for studies of hot atmospheres. The ExoMol [126,127], TheoReTS [159] and the NASA Ames group 707 (e.g. [160]) all employ theoretical methods to compute very extensive lists of molecular transitions 708 particularly for high-temperature applications in astrophysics. Many of these line lists are huge; 709 for example, the ExoMol line list CH₃Cl contains 166 billion transitions for each of the two main 710 isotopologues [161]. Even at room temperature, complete line lists for relatively heavy long-lived 711 greenhouse molecules with low-frequency vibrations like CF_4 [162] or NF_3 [163] require billions of 712 transitions to converge opacity calculations over infrared wavelengths. Data sets of this size are 713 completely outside the current capabilities of the VAMDC project. 714

Some work has been performed on data compacting, in particular using the so-called super-lines approach [164,165]. Another method of big-data compression is to use "effective" lines as implemented 716 in a recent addition of methane [89] to the HITEMP database [86]. Use of these protocols can lead to a 717 very significant reduction in the size of the effective line list, but these compressed lists still contain 718 many millions of lines making it difficult for the current VAMDC infrastructure to process or download 719 the full line list even after it is compacted. We note that the ExoMol line lists have recently been used to generate a set of temperature and pressure dependent opacities [37] creating the so-called ExoMolOP 721 database. These opacity functions provide a much more compact representation of the molecular 722 data, and an implementation of the ExoMolOP database within VAMDC is currently being explored. 723 A similar direction is currently being followed for the TheoReTS information system⁵⁶ containing a 724 theoretical and experimental atlas of methane absorption/emission cross sections [166] up to 1000 K. 725

726 3.3.2. Selection and Comparison of Atomic States

It is a long-standing goal of VAMDC to be able to combine data from different databases that
relate to a given state or energy level of an atom or molecule. This allows comparison of measurements
or theoretical values from different sources, and also permits a fuller set of data to be built up: e.g.
energies for radiative transitions from one database combined with broadening values from another.
This comparison needs a common labelling-scheme for states and energy levels.

⁵⁶ http://theorets.univ-reims.fr, http://theorets.tsu.ru

This common labelling is already achieved for simple molecules in the "case by case" formalism of XSAMS. The tool SPECTCOL [109,110], which takes spectral data from CDMS and collisional excitation rates from BASECOL, exploits this. The labelling of states simplifies the current, theoretical understanding of the molecules sufficiently for the software to suggest states that *might* be treated as equivalent: i.e. it performs a "fuzzy" match from which an expert user can pick states to treat as true matches.

It is currently much harder to combine data on atomic states and levels. This part of the XSAMS data-model allows greater precision and flexibility in the description of a level at the cost of easy matching between databases. We hope to retain the current accuracy of the data model while augmenting it with extra notations that are less precise but more consistent between databases. Thus we may recover the ability to make "fuzzy" matches between databases. The restricted notations introduced by the PyValem software-package⁵⁷ may be relevant here.

We emphasize that we are not seeking exact and complete, quantum-mechanical descriptions of all states. We understand that such a description may not be possible with the current, theoretical 745 models of atoms, which are themselves approximate and incomplete (except for the simplest atoms). 746 Furthermore, state descriptions precise to the limits of current theory may not be unique e.g. due to 747 underlying assumptions about coupling and state mixing. Thus, the VAMDC consortium is exploring 748 hierarchical structures for describing atomic terms and electronic configurations. At the highest, 749 most-precise level, these would describe the atoms to the full extent allowed by current theory. At the 750 lower, more-approximate levels, they would allow automatic matching of data that probably describe 751 the same states, leaving final interpretation to expert users. As a bonus, we hope to make it possible to 752 select from the databases just the data relating to particular atomic levels and states. 753

754 3.3.3. Update of Node-Software

The common Python software on which most data-nodes are built relies on a small suite of third-party libraries. We wish to keep this infrastructure baseline constant as long as possible to enhance stability and reduce maintenance for the node operators. However, it is now necessary to upgrade to newer versions of the libraries. Notably, Django⁵⁸ v2, which is no longer supported, must be replaced with v3. This may force some changes in the customisation of each node since Django upgrades are rarely compatible in all APIs.

Provided that old and new versions of the node-software support the same version of VAMDC
standards, we do not require all the data-nodes to be upgraded at the same time.

763 4. Applications and User Case Studies

Any database lives from the use of its data, the more the better. Many applications need concerted access to different databases, just what is provided through VAMDC. Here, we present a few of these applications that demonstrate the use and benefit of VAMDC.

767 4.1. CASSIS Software

CASSIS⁵⁹ (Centre d'Analyse Scientifique de Spectres Instrumentaux et Synthétiques) is a
 standalone software written in Java, freely delivered to the community for help in visualising, analysing
 and modelling observations from ground or space-based observatories. It has been developed at IRAP
 since 2005 and is part of the OVGSO data centre that aims at promoting VO technology. It displays
 any spectra (ASCII, FITS or GILDAS/CLASS format or the result from a query to any SSAP⁶⁰ VO or

⁵⁷ https://github.com/xnx/pyvalem

⁵⁸ https://www.djangoproject.com/

⁵⁹ http://cassis.irap.omp.eu

⁶⁰ http://www.ivoa.net/documents/SSA/20120210/

EPN-TAP[167] VO service from IVOA registries) and identifies atomic and molecular species through
its link to databases such as JPL [15] and CDMS [74] via a SQLite database. Species identification may
also proceed via a direct access to VAMDC for any available spectroscopic database using TAP (the
Table Access Protocol), which is based on the IVOA format.

Modelling is performed in Kelvin units, and a conversion tool for Jansky units is available. LTE 777 (Local Thermodynamic Equilibrium) and non-LTE modelling tools are provided. CASSIS gives ~ 80 778 collision files constructed from the LAMDA [168] and BASECOL [29,30] databases, as well as from local 779 files, such that their quantum numbers, Einstein coefficients, upper energy levels and rest frequencies 780 match the request made within CASSIS. Indeed, some molecular species appear both in JPL and CDMS 781 with sometimes different spectroscopic parameters, hindering the request for the modelling of line 782 profiles. In the near future CASSIS will use the SPECTCOL tool [109,110], developed by the VAMDC 783 consortium, to associate spectroscopic data provided by spectroscopic databases with collisional data 784 provided by collisional databases to obtain the most up-to-date rate coefficients. Analysis modules for 785 line and baseline fitting, resampling, rotational diagram analysis and χ^2 minimisation with Jython⁶¹ 786 scripts are available to find best-fit model parameters such as column density, T_k (or T_{ex}), $n(H_2)$ or 787 source size. 788

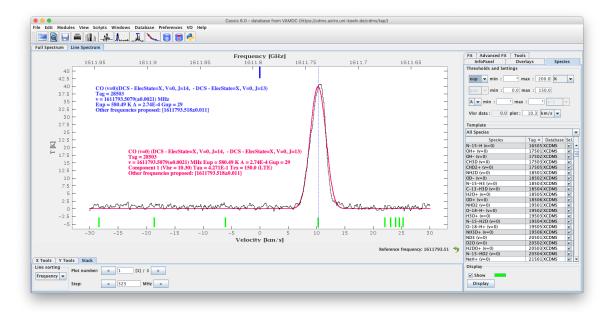


Figure 2. Example of a request made within CASSIS for an observed transition of CO (black) using the CDMS node of VAMDC for the line identification and LTE modelling (red) (see text). The right side of the figure shows the species available in the database and the possible thresholds on the Einstein coefficients and upper energy levels. The V_{LSR} is also given for the shift applied to the databases' frequencies, and the green bars below the spectrum correspond to the possible transitions within the frequency range.

Fig. 2 shows an example of an observed spectrum (in black) of a CO transition compared with LTE modelling (red) of the CO transition using the CDMS node in VAMDC. The vertical blue bar corresponds to the requested CO transition unshifted for the V_{LSR} (velocity in the standard of rest). The vertical green bars correspond to the transitions that appear in VAMDC with the thresholds on the upper energy levels and Einstein coefficients, and shift in V_{LSR} (right side of the Figure). The spectroscopic parameters are listed in blue for the observations and in red for the model with the

⁶¹ https://www.jython.org



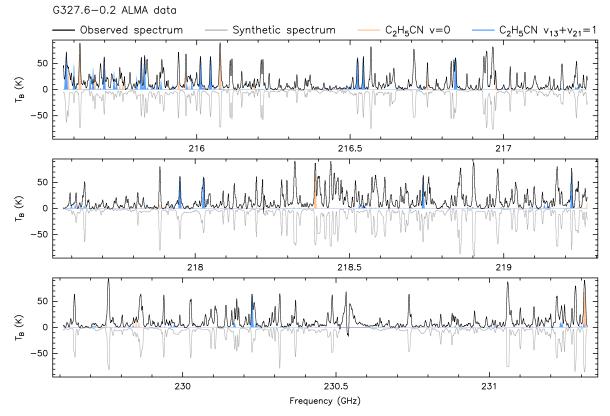


Figure 3. Spectra towards the high-mass star-forming region G327.3–0.6, with the intensity in brightness temperature unit (T_B) observed with the Atacama Large Millimeter/submillimeter Array (ALMA). The myCLASSFit function was used to model the observational data shown in black. Synthetic spectrum including all identified molecular species are shown in grey, and has the intensity multiplied by a factor -1. This study aimed at finding and quantifying ethylcyanide (C_2H_5CN) in these dense spectra. The contribution from $C_2H_5CN v = 0$ and $C_2H_5CN v_{13} + v_{21} = 1$ transitions are highlighted in orange and blue, respectively (Reproduced from [169], Copyright Elsevier (2020)).

resulting opacity and excitation temperature values. When VAMDC proposes different frequencies for
 a given transition (derived, predicted, experimental values) that may even originate from the same
 database, CASSIS selects the frequency with the minimum uncertainty.

798 4.2. XCLASS - eXtended CASA Line Analysis Software Suite

XCLASS⁶² [170] is a full message passing interface (MPI) parallelised toolbox for the Common 799 Astronomy Software Applications package (CASA), aimed at fitting spectral line data from 800 astronomical sources observed both with interferometers or single dish telescopes. XCLASS models a 801 synthetic spectrum that is automatically compared to the data with the aim of providing a measurement 802 of physical quantities, such as the temperature, molecular abundance and velocity. Molecular 803 data required by XCLASS are taken from an embedded SQLite3 database containing entries from 804 CDMS [74] and JPL [15] that is populated and updated via the Python library VAMDCLIB, which queries 805 the data directly from the VAMDC nodes. XCLASS offers the possibility of describing molecules 806 and radio recombination lines (RRLs) in LTE and non-LTE conditions using the RADEX ⁶³ formalism. 807 Hereby, local overlap of lines can be taken into account as well. Furthermore, non-Gaussian line 808

⁶² https://xclass.astro.uni-koeln.de/

⁶³ https://personal.sron.nl/~vdtak/radex/index.shtml

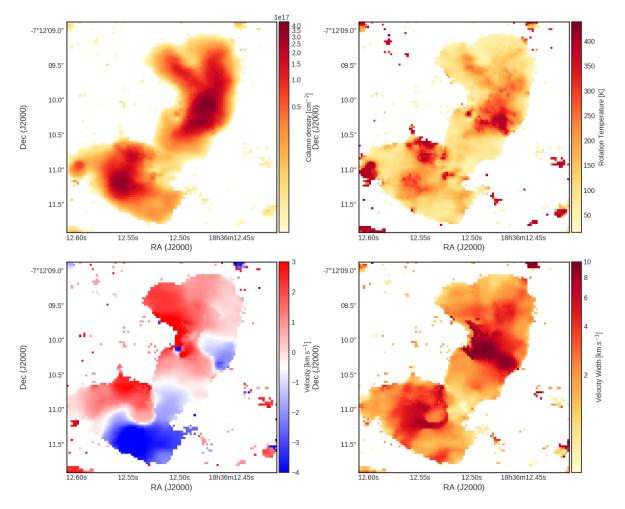


Figure 4. Example of parameter maps created by the myXCLASSMapFit function using nine transitions of CH₃OCHO simultaneously, taken from an ALMA data set of the core of G24.78 [172].

profiles such as Lorentzian, Voigt (including pressure broadening for RRLs) and Horn can be used.
Different continuum contributions like dust, free-free and synchrotron emissions can also be modelled.
Finally, complex source structures can be described by using sub-beam descriptions and component
stacking. The toolbox contains an interface for the model optimiser package MAGIX (Modelling and
Analysis Generic Interface for eXternal numerical codes) [171], which helps to find the best description
of the data using a certain model; i.e. finding the parameter set that most closely reproduces the data.
XCLASS can also automatically identify the molecules producing a given spectrum.

In XCLASS, the myXCLASSFit function can be used to fit multiple spectra, i.e. to fit multiple frequency ranges simultaneously in multiple files (see Fig. 3). The function returns the optimised model parameters and the corresponding modelled spectra.

In addition, the XCLASS interface contains the myXCLASSMapFit function that fits one or more 819 complete (FITS) data cubes. For this the myXCLASSMapFit function reads in the data cube(s), extracts 820 the spectra for each pixel and fits each spectrum separately. At the end of the whole fitting procedure, 821 the myXCLASSMapFit function creates FITS images for each free parameter of the best fit, where each 822 pixel corresponds to the value of the optimised parameter taken from the best fit for that pixel (see 823 Fig. 4). Some applications of this include temperature maps, as well as first and second moment maps, 824 which are based on the simultaneous fitting of many lines and are fairly robust against line confusion 825 and blending of single lines—this can be a severe issue in many ALMA data sets with line-rich sources. 826 The new CubeFit function is an extension to the myXCLASSMapFit function, and can be used to 827 describe data cubes by physical models. 828

4.3. Use of Stark-B Data

From an analysis of applications of Stark broadening parameters [173], calculated with a 830 semi-classical perturbation method [68], it was shown that the main users of Stark-B data are 831 astronomers, who use them for investigation of A and B type stars, white dwarfs and hot stars 832 in late evolution stages, as for example PG1159 type stars⁶⁴ [174]. The data most often used for this 833 purpose primarily concern He I and Si II. Additional usage of these data is for plasma modelling in 834 physics and technology, primarily for laser produced plasma with some emphasis on Stark broadening 835 parameters of Zn I. An analysis of the citations to the Stark-B database shows that its data are also 836 used for different analyses of regularities and systematic trends, as a source of a large number of 837 homogeneous data obtained in the same way [175]. The Stark-B database is often cited in studies of 838 spectral lines within laboratory plasma. 839

840 4.4. Examples of Concrete User Issues

Through the federation of resources and the adoption of common standards, the key features of 841 the VAMDC e-infrastructure are its ability to query all resources with the same type of queries and to 842 retrieve data identified with the same metadata. Theoretically this is a very big step towards speeding 843 the retrieval of data in a safe and secure way. As an example, through VAMDC it is impossible to 844 make a mistake when querying a given atomic species with its given ionisation stage: all databases 845 will return data concerning that specific query. On the other hand, it is easy to query the wrong ionisation stage by going directly to the different databases. For example, a question from a user was: 847 "I searched Ca $^+$ in the wavelength range from 4800 Å to 4950 Å directly from NIST, from VALD, and 848 from VAMDC/NIST and VAMDC/VALD. None of the transition wavelengths seem to be identical, 849 what shall I take?" It turned out that the user had in fact queried Ca^+ in NIST and Ca in VALD. The 850 VAMDC query was obviously the same both for VAMDC/NIST and VAMDC/VALD, but the values seemed to differ between NIST and VAMDC/NIST. It turned out that VAMDC transfers by default 852 wavelengths in vacuum while a direct request to NIST provides wavelengths in air and direct request 853 to VALD provides wavelengths in vacuum. This simple example shows the difficulty that users might 854 encounter. 855

In spite of major advances developed by the VAMDC federation, we have identified several user issues of such an e-infrastructure, which in turn might prevent its wider adoption by several 857 communities. Users have their habits with queries and output formats; to a lesser extent, they question 858 the data directly obtained from the long-established databases. Databases sometimes offer science 859 services that facilitate the users' work; for example, helping the user to choose the right set of the 860 database's data for their application. Other databases may include recommendations of their own data whenever, for identical processes, the database contains different values. For example, the BASECOL 862 database keeps historical collisional sets even when new data sets are included for the same process, 863 and data sets are labelled as recommended or not. This local feature is not currently transferred 864 through VAMDC. 865

Some knowledgeable users would like that the VAMDC portal provide the functionality to choose
 the databases prior to specific queries on species and processes, thus avoiding unnecessary waiting
 time. Users deploying applications such as CASSIS (Section 4.1) would appreciate the option to make
 total or partial copies of the databases locally in order to speed up their application. Such copies would
 be coupled to a rapid search for the availability of updates. Some users would appreciate a lighter
 format than the XSAMS format.

We can therefore identify the following non-exhaustive and general issues to address in the future: (i) trust in a new numerical environment; (ii) the ability to quickly understand and compare data;

⁶⁴ It is the prototype of stars with a hydrogen-deficient atmosphere that is in transition between being the central star of a planetary nebula and a hot white dwarf, named after their prototype, PG1159-035.

(iii) the ability to choose the right data for its own usage and improvement/development of tools.
Some of the future lines of work are outlined in Section 6. Closer collaborations between the VAMDC
community and different user communities will be addressed through a VAMDC users committee
whose representative will be part of our boards.

878 5. Current Impact of VAMDC on the Community

5.1. Node Data Standardisation and Quality Control

An interesting impact that VAMDC has on participating databases is the pressure to introduce 880 accurate and complete descriptions of data elements stored on individual nodes. Such descriptions 881 are necessary for uniform representation of A&M data in XSAMS. In practice the construction of the translation dictionary between the local node and XSAMS requires unambiguous interpretation of 883 data elements. While this sounds trivial for physical parameters like energy and frequency, the task 884 becomes increasingly more difficult when dealing with energy level classification, quantum numbers, 885 mixed states, etc. For the nodes that store data compilations from different sources and authors (e.g. 886 VALD) the connection to VAMDC provides a good motivation for setting internal standards. Without it, researchers maintaining the local node would be much less interested in spending time, for example, on 888 converting or creating atomic energy level descriptions in the appropriate coupling scheme following 889 the format that is unique and can be automatically analysed to get the main quantum numbers. Once 890 this work is done, the XSAMS description of energy levels becomes straightforward. Standardisation 891 also opens opportunities for verification of the basic QM selection rules, cross-comparison between data from different authors or/and data between nodes as well as trust assessment of expert data [176]. 893 Mistakes, typos and misinterpretations discovered in this process significantly improve the quality 894 of the data products and reduce the amounts of errors introduced between data production and its 895 extraction through the VAMDC portal. Standards introduced by VAMDC play a decisive role in this 896 improvement, while the practical work of course falls on the shoulders of people maintaining local 897 nodes.

5.2. VAMDC and the FAIR Principles

906

VAMDC experts have been involved for several years in international data-sharing organisations (see Section 5.5) and have anchored *ante-litteram*⁶⁵ the FAIR Principles [177] into the design of the VAMDC infrastructure. The FAIR principles are implemented with a fine-grained granularity:

- Findable: data coming from the infrastructure are assigned persistently unique identifiers (Section 3.2.2), are described by rich metadata schemes and are indexed into public registries (Section 3.1.2).
 - Accessible: the extraction query relies on open, documented standards (Section 3.1.1).
- Interoperable: the data extracted from VAMDC are formatted using the XSAMS standard
- (Section 3.1.1). Moreover VAMDC implements widely adopted international data-interoperability
 standards (Sections 3.1.3 and 3.2.2).
- Re-usable: the provenance and sources of all the data are documented in each data set extracted from VAMDC. Data tools are provided to convert VAMDC data into widely adopted community data formats (Section 3.1.3).

⁶⁵ An early definition of the Findable, Accessible, Interoperable and Reusable (FAIR) principles was given by Larry Lannon from CNRI in 2012 when he introduced the DAIR principles: the D standing for Discoverable will be replaced by the F for Findable.

5.3. Development of New Software, Databases and Portal

914 5.3.1. GrafOnto Collection of Scientific Plots

The construction of databases, extracted from tabular resources in spectroscopy, required VAMDC 915 to pay attention to the spectral functions presented in the form of plots and figures. The basis for 916 creating a database of spectral functions was a digital library of more than a thousand articles with 917 plots and figures, containing spectral functions for the problem of continuum absorption [178], the 918 properties of weakly bounded complexes, including atmospheric molecules [179] and the absorption 919 cross sections in the near and far ultraviolet ranges. In these subject domains the amount of graphical 920 information is much larger than the amount of tabular information. We identified typical examples of 921 plots and figures under study and created ontologies [105] of graphical resources, tools for integrating 922 plots and means for citation quality assessment [107]. 923

At present the collection contains about 3500 original and 1055 cited primitive plots combined into 980 composite plots and 166 composite figures. The uploaded plots describe the properties of 19 molecules, 44 complexes and 66 mixtures. 2338 primitive plots characterise the properties of a water molecule and water dimer. The GrafOnto graphics system is available at its URL⁶⁶.

⁹²⁸ 5.3.2. New On-Line Databases and Community Portal

The VAMDC project has directly stimulated the creation of new online databases such as 929 TFSiCaSDa and UHeCaSDa [19], and the deployment of the theoretical PAH database within VAMDC 930 [3,36] while motivating the development of an experimental databases for PAHs. The VAMDC 931 infrastructure deployment also encouraged a similar strategy for experimental databases for solid-state 932 data in SSHADE (Section 2.3.2). Collaborations with VAMDC directly led to a renewed effort to compile 033 local data in India (see Section 2.3.5). The RADAM collaboration adopted the VAMDC standards and 934 designed a RADAM portal⁶⁷ that offers access to the VAMDC connected databases in addition to some 935 other databases to their community. 936

The Belgian repository of fundamental atomic data and stellar spectra (BRASS) [180]—which aims to provide the largest systematic and homogeneous quality assessment of atomic data to date in terms of wavelength, atomic and stellar parameter coverage—retrieved atomic data from various repositories and cross-matched these data. The majority of repositories were queried using the VAMDC e-infrastructure and the BRASS consortium thus acknowledged the efforts of the VAMDC team in homogenising the repositories as this has helped to expedite their comparisons and cross-match work.

943 5.4. Sustainability Issues

Today's science often seeks to treat complex applications such as the modelling of planetary atmospheres. The large amount of data needed to make realistic simulations is in sharp contrast to what a single researcher or institution is able to collect. Therefore, there is a common need and interest for large repositories of data and their accessibility by the community. Thus the need of sustainability of scientific data has been understood also by funding agencies and, on a larger scale, by science policy makers. All national and international calls for scientific projects now routinely demand that applicants provide a sustainable way to make validated scientific data from the project available to the general community for the long term, often specifying open access.

The sustainability issue occurs on different levels. At the lowest level, original data from laboratory measurements, computations or field measurements, e.g. astronomical observation data, are stored in a repository such that at least their validity can be checked after many years. The next level concerns

⁶⁶ http://wadis.saga.iao.ru/rdf/plot/plot.rdf/

⁶⁷ http://radamdb.mbnresearch.com/#

processed data being kept in a certain format to become available for later analysis to avoid unnecessary 955 repetitions of work. All this requires a minimum level of documentation in order to retrieve the data. 956 In that respect, association of data with a DOI or other identifiers is currently being developed and becoming available on national and international levels, but it requires infrastructure and organisation 958 down to the level of individual institutions. Common standards such as the DOI are important means 959 to reach a reasonable level of documentation and accessibility. 960

Databases connected to VAMDC offer a reliable and established way of supplying even further 961 processed data, and therefore, are one of the most advanced answers to the concern of sustainability. The VAMDC consortium has agreed common standards and descriptions, which serve as a one-shop 963 place for a plethora of atomic and molecular data. By defining common schemes for the data stored in 964 the various databases, VAMDC has reached an invaluable level of interoperability and, therefore, a 965 unique level of sophistication. VAMDC is an open platform that welcomes databases from all over 966 the world and, as such, provides a focal point of atomic and molecular data. As a result, VAMDC serves as a role model to structure research data on international, national and local levels. We can cite, 968 for instance, the DAT@OSU portal that gathers metadata for all research databases in the Bourgogne 969 Franche-Comté region in France [181]. 970

Sustainability issues are also related to human training and capabilities. In that respect, VAMDC 971 has trained engineers and post-docs who are still involved in the fields of software developments, 972 database management, development of standards for the benefit of the public sector in the VAMDC 973 collaboration and in other domains, as well as in the private sector. 974

5.5. Impact on Open Science Initiatives and International Data Alliances 975

VAMDC delegates are active and have a high reputation in international data alliances, where they bring the VAMDC requirements and expertise about open-data sharing: 977

• VAMDC has been active in the Research Data Alliance since 2014 (Section 3.2.2), when 978 VAMDC became an early pilot for the *data-citation recommendation*. Starting from 2016 979 VAMDC took a leading role in the RDA-Federated Identity management Interest Group: the RDA-recommendations produced by this interest Group [182] incorporate ideas and needs coming from the Authentication, Authorisation and Accounting strategy we developed for the 982 VAMDC Consortium [183]. 983

 Since 2016, we have worked with the IVOA on converging VAMDC and the IVOA atomic and molecular standards⁶⁸. 085

The current *Executive Director* of the Consortium represents VAMDC in the Group of European Data 986 Experts in RDA (GEDE-RDA), and is one of the two co-chairs of this group. The aim of GEDE-RDA 987 is to promote, foster and drive the discussions and consensus forming on creating guidelines, core components and concrete data fabric configuration building based on a bottom-up process. To achieve 989 these goals, GEDE-RDA is composed of a group of European data professionals appointed by invitation 990 from various European Research Infrastructures and some specialists from the Research Data Alliance. 991 The core group includes delegates from 47 European research infrastructures. The chairs from the 992 European Strategy Forum on Research Infrastructures (ESFRI) and the e-Infrastructures Reflection Group (eIRG) agreed to take an observation role. Through our participation in GEDE-RDA, the 994 VAMDC experience and vision directly contribute to the definition of international standards [184] 995 and to the definition of the European Open Science agenda [185]. Since November 2019, the VAMDC 996 Portal, the Species Database and the Query Store (see, respectively, Sections 3.1.3, 3.2.1 and 3.2.2) have 997 been registered as parts of the European Open Science Cloud (EOSC) hub and VAMDC is a service

provider for the EOSC Market-Place. 999

http://www.ivoa.net/documents/SLAP/, http://www.ivoa.net/documents/SLAP/

Our involvement in *Open Science* has been acknowledged at the French National level, where the VAMDC executive director has been invited to join the The Research Data College, which is responsible for defining and implementing the French Open Science data agenda.

1003 6. Visions of the Future

1004

When the VAMDC project was first conceived the thinking was that if we could introduce a strict and complete standard for describing atomic and molecular data, work out the transport protocol, 1006 the (standard) interface to the individual nodes and the common user portal, it would solve most 1007 of the problems limiting user access to the variety of data collections and data formats available on 1008 the web. VAMDC has made enormous progress in establishing the XSAMS standard for describing 1009 energy levels in atomic and molecular species, the node-software with its dictionaries for quick and 1010 reliable interfacing to the individual nodes and the portal. VAMDC introduced a registry for the 1011 regular indexing of node status and data content, publishing tools to encourage data providers to 1012 publish new data in VAMDC, query storage and many other tools. Essentially all the initial goals 1013 have been achieved and we have demonstrated all the functionality and reliability aspects of the new 1014 infrastructure. 1015

Now, after several years of using and promoting VAMDC to other users, we see that our original goals, while ambitious, were not sufficient to make VAMDC the ultimate source of A&M data. The list of problems that an average VAMDC user is facing includes difficulties in automatically analysing XSAMS files, restriction on their size, complications in cross-identification between XSAMS generated by different nodes, and some missing functionality offered by the nodes through their native interfaces, etc. Thus, the work on VAMDC is far from complete, but it has a strong foundation and an extensive toolbox that can be built upon in the future.

In order to enhance the usefulness of the VAMDC system in the delivery of A&M data to a wider community of users, VAMDC needs a more "understanding" interface, much more flexible means for extracted data manipulation and new complex data selection constraints, for example, based on models of the environment. In the following sections we discuss our plans to develop VAMDC in the future.

1028 6.1. User Interface

Our attempts to be very precise in describing atomic and molecular configurations with XML 1029 schema have had an unexpected adverse effect on the user interface implemented in the portal. At 1030 first sight the portal seems to have an amazing flexibility: one can start from specific energy levels 1031 or processes, but the flexibility is massively reduced by the rigidity of the XSAMS requirements 1032 and "restrictables" ⁶⁹ supported by each node. The only field that has some rudimentary attempt in 1033 translating user input into alternative representations is the field "species" that allows auto-completion. 1034 This is made possible through the species database described in Section 3.2.1. In the future VAMDC will explore the possibility of creating/adopting an engine for interpretation of much more relaxed 1036 formulations of the user's request, using iterations gradually narrowing the requested data set to the 1037 user's needs. This more intuitive approach is complemented by the final query format available to the 1038 user (e.g. through the Query Store described in Section 3.2.2) allowing for quick automation of the 1039 process. 1040

⁶⁹ Restrictables refer to the data types for which selection criteria can be included in the VAMDC query, https://standards. vamdc.eu/dictionary/restrictables.html

1041 6.2. Complex Restrictions in VAMDC Request

Allowing for fuzzy definitions in the user interface through the portal may (and will) require 1042 additional levels of complexity in the request. For example, the interaction with the user may result in 1043 more than one complementary requests to be previewed before making a final decision. This can be 1044 further extended to the model-based selection, when constraints are set on properties sensitive to the 1045 environment, for example, spectral line strengths in the Earth atmosphere or in a given experimental 1046 or industrial setup. Estimating such derived properties requires additional information, such as the 1047 equation of state and partition functions, which at the moment are not offered through the VAMDC 1048 interface. Another example of such a complexity layer that could be useful is the ability to select 1049 multiple processes such as Raman transitions. Some molecular databases contain Raman transitions 1050 (e.g. MeCaSDa and SHeCaSDa). 1051

1052 6.3. Large Data Sets

As discussed above, the current VAMDC portal is not designed to easily handle databases with many millions or even billions of transitions. At the smaller end of these, it is possible to include the database but limit the amount of data that can be downloaded. At present really large databases are simply excluded. A possible solution could be to allow asynchronous queries followed by an e-mail sent to the user with a link to the result.

More concise data sets may require sacrificing the completeness of XSAMS. Formats that represent projections of XSAMS structure onto a single or multiple tables, independent tables such as FITS are not able to carry complex inter-relations of the data model. Indeed, FITS is an open standard mainly designed for image transport (as its name indicates). It may still be used in specific cases when requested data can be arranged in a table, for example a line list with data for computing opacity tables. In this case the FITS headers could provide the metadata explaining the meaning of numerical elements. In more general cases the complexity of relations in atomic and molecular physics calls for tree-based formats like XSAMS, that is a graph oriented data model.

Relational sets of tables could be the right compromise. The most concise but generally useful 1066 format may be an SQLite file containing the query results in the form of an independent, relational 1067 database. Supplying extracted data as miniature databases also provides an easy way to query within the data subset stored on the users' own computers. SQLite is a well-established tool with widespread 1069 support in scientific computing. Ultimately, this approach allows a user to obtain a database that is a 1070 cached copy of the data in a VAMDC node, and that can readily be refreshed from that node as data 1071 are added or changed in the node. The VAMDC infrastructure will be developed to support these 1072 cached copies and to embed them into applications, as has been demonstrated in the user case studies 1073 discussed above in Section 4. 1074

1075 6.4. XSAMS Manipulation

We have previously considered creating a library for XSAMS manipulations but we found this 1076 option to be insufficiently flexible. We will adopt a scripting language capable of handling one or 1077 several XSAMS data sets, allowing the creation of any simplified projection of XSAMS, unit conversion, 1078 cross-identification between XSAMS, formatting of the output, handling conditions, loops and data 1079 structures. The language should be simple enough for general users to learn (e.g. resembling Python 1080 or other popular programming/scripting languages). The language will be supported by a library of 108: critical functions such as automatically analysing XSAMS, unit conversion, etc. This will provide a 1082 different level of flexibility for end users that could be integrated with asynchronous queries to the 1083 VAMDC request or with automated sequences of multiple requests. 1084

1085 6.5. Prototype of a New Bibliographic Service

32 of 48

We note that all the VAMDC data have a direct reference to the publications where the data have 1087 been originally presented, described and explained. The idea behind the new bibliographic service we 1088 have designed and are now prototyping is to use this bibliographic link "in the reverse direction" and discover data through publications. The resulting digital library portal, inspired by the Astrophysics 1090 data system⁷⁰, provides the community with a unique one-stop shop for the bibliographic information 1091 contained in VAMDC; the entry point is a tool where users may look for publications. The proposed 1092 filtering criterion for the search refinement is the author(s), title and year of publication. The results 1093 corresponding to the submitted bibliographic query are displayed in a tabular form where each line corresponds to a publication. For each publication: 1095

- VAMDC provides the main bibliographic information complemented by the list of the VAMDC nodes containing data related to that particular publication;
- when supported by the node, VAMDC provides direct link(s) for extracting the XSAMS data related to the publication from the VAMDC node.

¹¹⁰⁰ This new service may be used as a tool for identifying data-set overlaps between VAMDC nodes.

1101 6.6. Semantic Search of Qualitative Tabular and Graphic Resources in Quantitative Spectroscopy

A semantic search for information resources is possible for systematic data, provided there is 1102 an explicit description of their properties in the form of ontologies (logical theories) [105]. In the 1103 Semantic Web approach [186] the rules for constructing such ontologies are defined in the languages 1104 of their specification [187]. At VAMDC the quality of spectral resources is determined by the data 1105 standardisation. This includes their analysis, validity control and trust assessment (see Section 5.1). 1106 A semantic search in molecular spectroscopy was implemented in 2007–2019 to find qualitative 1107 information resources in quantitative spectroscopy of atmospheric molecules [188], qualitative energy 1108 levels and molecular transitions ⁷¹[189,190], as well as spectral functions [191], used to solve the 1109 problems of continuum absorption and to describe the properties of weakly bounded complexes. The 1110 accumulated experience allowed systematic organisation of the semantic searches for high-quality 1111 spectral resources, states and transitions, as well as spectral functions in atomic, ionic and solid-state 1112 spectroscopy that describe the processes of absorption and emission. 1113

A crucial task in the coming years is the organisation of a semantic search for spectral data in applied fields (astronomy and atmospheric optics of exoplanets), in which atoms, ions, molecules and complexes play an important role. The systematisation of these subjects will simplify the search for necessary spectral information. The main challenge that needs to be overcome is the construction of a template that allows the user to submit their requirements to be directly implemented as a set of queries to a semantic site. For this, it is necessary to build typical ontologies [105] of applied domains. The crucial task here is a reduction problem, defining a structure for each of the applications, which requires cooperation with experts in these applied domains.

1122 6.7. Visualisation and Data Access from Python

Good data visualisation is important, particularly in data-set exploration. For larger data sets, dynamic display becomes essential, wherein the user scrolls through the data and zooms into areas of interest. Currently VAMDC provides some static displays of data (generated on the servers as web pages) and some dynamic displays (generated by a program on the user's computer using data downloaded from VAMDC). Neither of these approaches works well with large data sets; static pages are not sufficient and downloading large and rich data sets to plot only a small fraction of the data is frustratingly slow.

⁷⁰ https://ui.adsabs.harvard.edu

⁷¹ http://wadis.saga.iao.ru/saga2/ontology-3-atomic-molecules/

Plotting large data sets is a common problem in scientific computing, and in recent years some solutions have been developed. The Python libraries Bokeh⁷², Holoviews⁷³ and Datashader⁷⁴ can be combined to build plots that can be generated on a server, viewed in a web-browser and that are usefully interactive even with large data. The graphics packages also work well in Jupyter notebooks⁷⁵. To exploit this, we should provide code that allows such a notebook to extract data from VAMDC, either via a downloaded XSAMS-file or directly from data nodes.

1136 6.8. Link Data to Evaluation Ratings

We foresee handling the issue of linking data to evaluation ratings performed by review panels. The intention is to facilitate user choices among data sets provided by the various databases. This will involve a scientific organisation within VAMDC, collaborations with evaluation bodies and panels and, finally, technical developments in order to use the reviewed information.

1141 6.9. Open Science for the Future

VAMDC is collaborating with the EOSC Secretariat to study an innovative *Flexible Semantic Mapping Framework* to achieve a scientific and interdisciplinary interoperability between the services within the European Open Science Cloud. The VAMDC consortium has explored the development of innovative services for automatic data quality assessment based on the interlinking between data and scientific papers (see Section 3.2.2) in combination with Artificial Intelligence and semantic techniques. In the context of Open Science, this approach may be adopted by any other discipline. The VAMDC consortium is evaluating the opportunity to put these ideas into effect as part of a future European project proposal.

1150 6.10. Quality Status and Future

It should be stressed that the VAMDC infrastructure does not collectively address the issue of the 1151 data scientific quality. The scientific quality of the data taken from the e-infrastructure is that of the 1152 individual databases. The VAMDC infrastructure is currently a technical platform that ensures that 1153 the exchanged data are compliant with the standards, in particular with the data-format standards. 1154 As described in Section 5.1 the standardisation imposed quality/coherence checks at the individual 1155 nodes, and those checks were beneficial to the overall quality of the outputs. The data nodes must be 1156 compliant with an internal quality chart voted by the board⁷⁶. Some specific quality improvements 1157 specify that references must be attached to the data, that the transferred data are timestamped and that 1158 the various queries are stored in the "Query Store" to ensure the tracing of the data. When uncertainties 1159 are available in the databases, this information is transferred through VAMDC. 1160

In addition, as described above, it is planned to attach external rating reviews to data: rating 1161 reviews might concern comparison of several sets of data for a single range of applications or might 1162 concern a single set of data to provide its range of applicability. Obviously we should be aware that reviews are only a guide, they depend upon the group of people who performed the review, they can 1164 rapidly become out of date and should be updated. VAMDC offers an open infrastructure that allows 1165 third parties to establish some data assessment and to provide such services. VAMDC collects data and 1166 facilitates the comparison of data from different databases that might contain identical quantities: since 1167 all VAMDC nodes produce XSAMS formatted output data, it is easy for a user to identify overlaps between databases, e.g. by identifying when the same data units have different values. 1169

⁷² https://bokeh.org

⁷³ http://holoviews.org

⁷⁴ https://datashader.org

⁷⁵ https://jupyter.org/

⁷⁶ http://www.vamdc.org/structure/how-to-join-us/internal-regulations/

We would like to stress that VAMDC provides support to the work of scientists, but that users 1170 should be pro-active with VAMDC to enrich the scientific information. The system and service can be 117: steadily improved and augmented by collecting and providing more central statistics about the content of the attached databases. Currently the species database allows the display of the species contained in 1173 the individual databases, but it could additionally list the processes and their range of applicability. 1174 The bibliographic service will display the papers attached to the data from the different databases, thus 1175 providing another type of central information system. Additional useful central information would be 1176 to display what fraction of data content in each database is accessible through VAMDC (sometimes it is 100% of data, sometimes it is not). 1178

Finally some users would certainly like to have a "one-stop shop" for their application and such an 1170 effort can be made by users since VAMDC offers the technical possibility to easily build secondary data 1180 sets (see the discussion of impact on the BRASS database in Section 5.3.2). The VAMDC infrastructure 1181 could also provide the means to display such "user oriented secondary data collections" if the users 1182 wish to make them publicly available. The VAMDC consortium could also be the place where such 118 demands are made and then collaborative projects could provide such "user oriented data sets". The 1184 communities should be aware that the VAMDC effort has already been huge, that the current people 1185 maintain efficiently the databases and the infrastructure with little manpower and financial resources, 1186 and that communities must get involved/engaged with VAMDC if they want to ensure the service 1187 they want.

1189 6.11. Sustainability

The above technological and scientific innovations are driving forces for the sustainability of the VAMDC e-infrastructure. However, the VAMDC consortium must address the long-term issues of renewing the scientific and technical people involved in the curation of atomic and molecular data and of maintaining the leadership of these activities at/across institutes and in/across countries.

1194 7. Conclusions

VAMDC is a sophisticated infrastructure that makes large sets of data publicly available in a common format.

A fundamental feature of VAMDC is its ability to connect more databases from atomic and molecular domains already described in VAMDC, but also from other domains. Therefore, it serves as an ideal platform for sustainability of scientific data.

A crucial key to the evolution of VAMDC is its usage in application software and the involvement of users in the orientation of the VAMDC e-infrastructure platform and services. Here, we have presented a few user case studies to illustrate this.

A striking point in the evolution of VAMDC is its involvement in data management at the highest international level. This places the VAMDC e-infrastructure as an international prototype and example, where general concepts are developed and applied, thus providing to the international and national communities diverse high-level expertise in data management and handling.

In this paper we have demonstrated once again the strength and coherence of the VAMDC concept and the quality and the innovation in the development of the standards and software solutions that the VAMDC consortium has delivered. It summarises the advancement of a ten-year effort of a large group of leading scientists. The paper has also shown how the VAMDC continues to question the current status and to identify current weaknesses, while outlining how it will upgrade its services (Sections 4.4 and 6) and make future improvements (see Section 6). Finally, we provide help to newcomers and to users through detailed documentation and tutorials ⁷⁷. A 'helpdesk' ⁷⁸ led by experts in the VAMDC portal and tools answers questions and links the user with appropriate organisers of relevant databases as well as supports the inclusion of new nodes into VAMDC.

Author Contributions: software and standards, D. Albert, Y.A. Ba, Y.L. Babikov, P. Bollard, M.L. Dubernet, M.
Emoto, C. Endres, A. Fazliev, J.M. Glorian, I.E. Gordon, C. Hill, R. Kochanov, P.A. Loboda, A. Markwick, T.
Marquart, C. Mendoza, N. Moreau, S.V. Morozov, T. Möller, G. Mulas, Y. Pakhomov, J. Penguen, J. Postler, A.I.
Privezentsev, Y. Ralchenko, C. Richard, G. Rixon, T. Ryabchikova, P. Schilke, K. Smith, B. Schmitt, I.Y. Skobelev, C.
Vastel, Veljko Vujčić, C.M. Zwölf;

data curation, B. Antony, V. Boudon, F. Delahaye, G. del Zanna, M.S. Dimitrijeviíc, B.J. Drouin, M.L. Dubernet,
F. Duensing, A. Fazliev, I.E. Gordon, P. Gratier, C. Hill, D. Jevremović, C. Joblin, D.-H. Kwon, E. Krishnakumar, G.
Leto, P.A. Loboda, A.A. Lukashevskaya, O.M. Lyulin, B.P. Marinković, A. Markwick, N.J. Mason, C. Mendoza, T.J.
Millar, G. Mulas, I. Murakami, Y. Pakhomov, P. Palmeri, V.I. Perevalov, N. Piskunov, J. Postler, P. Quinet, Y.
Ralchenko, Y.-J. Rhee, L.S. Rothman, E. Roueff, T. Ryabchikova, S. Sahal-Bréchot, P., Scheier, S. Schlemmer, B.
Schmitt, V.A. Srecković, E. Stempels, S.A. Tashkun, J. Tennyson, V.G. Tyuterev, V. Wakelam, C. Zeippen;

writing-original draft preparation of section 2, all co-authors; writing-original draft preparation of section 3, 1228 T. Marquart, N. Moreau, G. Rixon, C.M. Zwölf ; writing-original draft preparation of section 4, M. S. Dimitrijevi, 1229 M.L. Dubernet, T. Möller, C. Vastel; writing-original draft preparation of section 5, V. Boudon, M.L. Dubernet, 1230 A. Fazliev, C. Joblin, N.J. Mason, N. Piskunov, S. Schlemmer, C.M. Zwölf; writing-original draft preparation of 1231 section 6, V. Boudon, M.L. Dubernet, A. Fazliev, N. Mason, N. Piskunov, G. Rixon, S. Schlemmer, J. Tennyson, 1232 N. Walton, C.M. Zwölf ; proof-reading; B.J. Drouin, C. Hill, N. Mason, G. Rixon, L.S. Rothman, S. Schlemmer, J. 1233 Tennyson; writing-review and editing, V. Boudon, M.L. Dubernet, C. Endres, C. Mendoza, N. Piskunov, G. Rixon, 1234 S. Schlemmer, J. Tennyson, C.M. Zwölf; funding acquisition, all co-authors; All authors have read and agreed to 1235 the published version of the manuscript. 1236

Funding: The work on the ozone data was supported by the Russian Science Foundation (project 1237 RNF-19-12-00171). Yu.L.B. acknowledges the support from the Academic D.Mendeleev program of Tomsk 1238 State University. Collaboration with A.Barbe, S.Mikhailenko and E.Starikova in spectra analyses for S&MPO is 1239 acknowledged. VB and CR wish to thank the OSU THETA of Franche-Comté Bourgogne and DatOSU project for 1240 their support. The ExoMol project has been supported by ERC Advanced Investigator Project 267219, and STFC 1241 Projects No. ST/M001334/1 and ST/R000476/1. The HITRAN database is supported through the NASA Aura 1242 and PDART grants NNX17AI78G and NNX16AG51G, respectively. The implementation of the Query Store was 1243 partially funded by the European Project RDA EU3 (funded under H2020-EINFRA-2014-2, project ID: 653194). 1244 A portion of the research described in this paper was performed at the Jet Propulsion Laboratory, California 1245 Institute of Technology, under contract with NASA, US government sponsorship acknowledged. The work on the 1246 Spectr-W³ update was supported by the Russian Foundation for Basic Research (project Nr. 14-07-00863) and the 1247 Russian Academy of Sciences Presidium Fundamental Research Program Nr. 13. Developments of the interface 1248 with the VAMDC portal to the NIFS database is partly supported by the NIFS program of Promoting Research by 1249 Networking among Institutions (grant No.01411702). EK acknowledges Raja Ramanna Fellowship from Dept. 1250 of Atomic Energy, Govt. of India. PEARL-KAERI database has been partly supported by the National Research 1251 Foundation of Korea (NRF-2019R1A2C1009529). Support for VAMDC has been provided by the UKRI/STFC 1252 under grant ST/M007731/1. The Paris team received fundings from Paris Observatory through its Paris Data 1253 Center (PADC), from CNRS through the overheads of the VAMDC project, from LERMA through the overheads 1254 of the SUP@VAMDC projects, from ASOV (Action Spécifique VO France). TJM is grateful to the STFC for support 1255 through grants ST/M007766/1 and ST/P000312/1. The SSHADE project has received funding from the European Union's Horizon 2020 research and innovation programme under grant agreements No 654208 (Europlanet 2020 1257 RI), No 871149 (Europlanet 2024 RI) and from the Observatoire des Sciences de l'Univers de Grenoble and INSU. 1258 Support for the VAMDC consortium has been provided through the VAMDC and the SUP@VAMDC projects 1259 funded under the "Combination of Collaborative Projects and Coordination and Support Actions" Funding 1260 Scheme of The Seventh Framework Program. Call topic: INFRA-2008-1.2.2 and INFRA-2012 Scientific Data 1261 Infrastructure. Grant Agreement numbers: 239108 and 313284. 1262

Acknowledgments: We wish to acknowledge all people who contributed to the management of the databases over the years and to the VAMDC e-infrastructure.

1265 **Conflicts of Interest:** "The authors declare no conflict of interest."

1266 Abbreviations

⁷⁷ http://www.vamdc.org/activities/research/

⁷⁸ email: support@vamdc.eu

1267 The following abbreviations are used in this manuscript:

| 1268 | | |
|------|----------|---|
| | A&M | Atomic and Molecular |
| | AGB | Asymptotic Giant Branch |
| | ALMA | Atacama Large Millimeter/submillimeter Array |
| | AMBDAS | Atomic and Molecular Bibliographic Data System |
| | AMDIS | Atomic and Molecular Data Interactive System |
| | API | Application Programming Interface |
| | ASCII | American Standard Code for Information Interchange |
| | ASD | Atomic Spectra Database |
| | ASD-1000 | Acetylene Spectroscopic Databank |
| | BASECOL | Rovibrational Collisional Database |
| | BeamDB | Belgrade Electron-Atom/Molecule DataBase |
| 1269 | CAS | Chemical Abstracts Service |
| | CASSIS | Centre d'Analyse Scientifique de Spectres Instrumentaux et Synthétiques |
| | CDMS | Cologne Database for Molecular Spectroscopy |
| | CDSD-x | Carbon Dioxide Spectroscopic Databank |
| | CNRS | Centre National de la Recherche Scientifique |
| | CRM | Collisional–Radiative Model |
| | DESIRE | Database on Sixth Row Elements |
| | DOI | Digital Object Identifier |
| | DR | Dielectronic Recombination |
| | DREAM | Database of Rare Earths At Mons University |
| | EII | Electron Impact Ionisation |
| | EOSC | European Open Science Cloud |
| | | |

1270

| FAIR | Findable, Accessible, Interoperable, Reusable |
|-----------------|--|
| FITS | Flexible Image Transport System |
| GEDE-RDA | Group of European Data Expert in the Research Data Alliance |
| HAPI | HITRAN Application Programming Interface |
| HITEMP | High-Temperature Molecular Database |
| HITRAN | High-resolution Transmission Molecular Absorption Database |
| HTML | Hypertext Markup Language |
| IAMDB | Indian Atomic and Molecular DataBase |
| IDEADB | Innsbruck Dissociative Electron Attachment DataBase |
| IDP | Interplanetary Dust Particle |
| INAF | Istituto Nazionale di Astrofisica |
| InChI | International Chemical Identifier |
| ISM | Interstellar medium |
| IP | Iron Project |
| IPPJ | Institute of Plasma Physics, Nagoya University, Nagoya, Japan |
| IRAP | Institut de Recherche en Astrophysique et Planétologie |
| IVOA | International Virtual Observatory Alliance |
| JIHT RAS | Joint Institute for High Temperatures of the Russian Academy of Sciences |
| JPL | Jet Propulsion Laboratory |
| KAERI | Korea Atomic Energy Research Institute |
| KIDA L A Sta | KInetic Database for Astrochemistry |
| LASp LIBS | Laboratorio di Astrofisica Sperimentale |
| MolLIST | Laser-Induced Breakdown Spectroscopy Molecular Line Lists, Intensities and Spectra |
| NDSD-1000 | Nitrogen Dioxide Spectroscopic Databank |
| NIFS | National Institute for Fusion Science |
| NIST | National Institute of Standards and Technology |
| NOEMA | Northern Extended Millimeter Array |
| NOSD-1000 | Nitrous Oxide Spectroscopic Databank |
| OAC | Osservatorio Astrofisico di Catania |
| OP | Opacity Project |
| OVGSO | Observatoire Virtuel du Grand Sud-Ouest |
| PAH | Polycyclic Aromatic Hydrocarbon |
| PEARL | Photonic Electronic Atomic Reaction Laboratory |
| QM | Quantum Mechanics |
| RADEX | Statistical Equilibrium Radiative Transfer Code |
| RADMC-3D | Multi-Purpose Radiative Transfer Tool |
| RDA | Research Data Alliance |
| RATRAN | Radiative Transfer and Excitation of Molecular Lines Code |
| RDA | Research Data Alliance |
| REST | Representational State Transfer |
| RFNC | Russian Federal Nuclear Centre |
| SAMP | Simple Application Messaging Protocol |
| SESAM | Spectroscopy Database Dedicated to Electronic Spectra of Diatomic Molecules |
| SSHADE | Solid Spectroscopy Hosting Architecture of Databases and Expertise |
| S&MPO | Spectroscopy and Molecular Properties of Ozone |
| SSAP | Simple Spectral Access Protocol, an IVOA standard |
| SQL | Structured Query Language |
| TAP | Table Access Protocol, an IVOA standard |
| UDfA | UMIST Database for Astrochemistry |
| UMIST URL | University of Manchester Institute of Science and Technology Uniform Resource Locator |
| | Vienna Atomic Line Database |
| VALD VAMDC | Vienna Atomic Line Database Virtual Atomic and Molecular Data Centre |
| VAMDC | All-Russian Institute of Technical Physics |
| VO | Virtual Observatory |
| VSS2 | VAMDC SQL Sub-set 2 |
| XSAMS | XML Schema for Atoms, Molecules and Solids |
| | ATTE OCTORING TO A WORLD, PROTOCORES AND OUTLO |

References 1271

1277

- Dubernet, M.L.; Boudon, V.; Culhane, J.L.; Dimitrijevic, M.S.; Fazliev, A.Z.; Joblin, C.; Kupka, F.; Leto, 1. 1272 G.; Le Sidaner, P.; Loboda, P.A.; Mason, H.E.; Mason, N.J.; Mendoza, C.; Mulas, G.; Millar, T.J.; Nuñez, 1273 L.A.; Perevalov, V.I.; Piskunov, N.; Ralchenko, Y.; Rixon, G.; Rothman, L.S.; Roueff, E.; Ryabchikova, T.A.; 1274 Ryabtsev, A.; Sahal-Bréchot, S.; Schmitt, B.; Schlemmer, S.; Tennyson, J.; Tyuterev, V.G.; Walton, N.A.; 1275 Wakelam, V.; Zeippen, C.J. Virtual atomic and molecular data centre. J. Quant. Spectrosc. Radiat. Transfer 1276 2010, 111, 2151-2159. doi:10.1016/j.jqsrt.2010.05.004.
- Zwolf, C.; Dubernet, M.L.; Ba, Y.A.; Moreau, N. Experience and feedbacks from the sustainability for the 2. 1278 virtual atomic and molecular data centre E-infrastructure. IST-Africa Conference Proceedings, 2014, 2014, 1279 pp. 1-9. doi:10.1109/ISTAFRICA.2014.6880621. 1280
- Dubernet, M.L.; Antony, B.; Ba, Y.A.; Babikov, Y.; Bartschat, K.; Boudon, V.; Braams, B.; Chung, H.K.; 3. 1281 Daniel, F.; Delahaye, F.; Del Zanna, G.; de Urquijo, J.; Dimitrijevic, M.; Domaracka, A.; Doronin, M.; 1282 Drouin, B.; Endres, C.; Fazliev, A.; Gagarin, S.; Gordon, I.; Gratier, P.; Heiter, U.; Hill, C.; Jevremovic, D.; 1283
- Joblin, C.; Karsprzak, A.; Krishnakumar, E.; Leto, G.; Loboda, P.A.; Louge, T.; Maclot, S.; Marinkovic, 1284 B.; Markwick Kemper, A.; Marquart, T.; Mason, H.; Mason, N.; Mendoza, C.; Mihajlov, A.; Millar, T.; 1285 Moreau, N.; Mulas, G.; Pakhomov, Y.; Palmeri, P.; Pancheshnyi, S.; Perevalov, V.I.; Piskunov, N.; Postler, 1286
- J.; Quinet, Pascaland Quintas SA;nchez, E.L.; Ralchenko, Y.; Rhee, Y.J.; Rixon, G.; Rothman, L.; Roueff, 1287
- E.; Ryabchikova, T.; Sahal-Brechot, S.; Scheier, P.; Schlemmer, S.; Schmitt, B.; Stempels, E.; Tashkun, S.; 1288 Tennyson, J.; Tyuterev, V.; Vujcic, V.; Wakelam, V.; Walton, N.; Zatsarinny, O.; Zeippen, C.; Zwölf, C.M. The 1289 Virtual Atomic and Molecular Data Centre (VAMDC) Consortium. Journal of Physics B: Atomic, Molecular and Optical Physics 2016, 49, 074003. doi:10.1088/0953-4075/49/7/074003. 1291
- Emoto, M.; Murakami, I.; Kato, D.; Yoshida, M.; Kato, M.; Imazu, S. Improvement of the NIFS Atom and 1292 4. Molecular Database. Atoms 2019, 7, 91. doi:10.3390/atoms7030091. 1293
- Murakami, I.; Kato, D.; Kato, M.; Sakaue, H.A. Atomic and molecular database and data evaluation 5. 1294 activities at the National Institute for Fusion Science. Fusion Sci. Technol. 2013, 63, 400-405. 1295 doi:10.13182/FST13-A16448. 1296
- 6. Ryabchikova, T.; Piskunov, N.; Kurucz, R.L.; Stempels, H.C.; Heiter, U.; Pakhomov, Y.; Barklem, P.S. A major 1297 upgrade of the VALD database. Physica Scripta 2015, 90, 054005. doi:10.1088/0031-8949/90/5/054005. 1298
- 7. Kramida, A.; Yu. Ralchenko.; Reader, J.; and NIST ASD Team. NIST Atomic Spectra Database (ver. 5.7.1), 1299 [Online]. Available: https://physics.nist.gov/asd [2020, July 9]. National Institute of Standards and 1300 Technology, Gaithersburg, MD., 2019. 1301
- 8. Skobelev, I.Y.; Loboda, P.A.; Gagarin, S.V.; Ivliev, S.V.; Kozlov, A.I.; Morozov, S.V.; S. A. Pikuz, J.; Pikuz, 1302 T.A.; Popova, V.V.; Faenov, A.Y. The Spectr-W³ Database on the Spectroscopic Properties of Atoms and 1303 Ions. Optics and Spectroscopy 2016, 120, 507–514. 1304
- 9. Del Zanna, G.; Young, P.R. Atomic data for plasma spectroscopy: the CHIANTI database, improvements 1305 and challenges. Submitted to Atoms 2020. 1306
- 10. Hummer, D.G.; Berrington, K.A.; Eissner, W.; Pradhan, A.K.; Saraph, H.E.; Tully, J.A. Atomic data from 1307 the IRON project. I. Goals and methods. A&A 1993, 279, 298–309. 1308
- Cunto, W.; Mendoza, C.; Ochsenbein, F.; Zeippen, C.J. TOPbase at the CDS. A&A 1993, 275, L5–L8. 11. 1309
- 12. Sahal-Bréchot, S.; Dimitrijević, M.S.; Moreau, N. Virtual Laboratory Astrophysics and the Stark-B database 1310 VAMDC node: A resource for electron and ion impact widths and shifts of isolated lines. Journal of Physics: 1311 Conference Series 2020, 1412, 132052. 1312
- 13. Roueff, E.L.; Sahal-Bréchot, S.; M., D.; Moreau, N.; Abgrall, H. The spectroscopic atomic and molecular 1313 databases at Paris Observatory. Atoms 2020, 8, 36-48. 1314
- 1315 14. Endres, C.P.; Schlemmer, S.; Schilke, P.; Stutzki, J.; Mueller, H.S.P. The Cologne Database for Molecular Spectroscopy, CDMS, in the Virtual Atomic and Molecular Data Centre, VAMDC. J. Mol. Spect. 2016, 1316 327, 95-104. 1317
- 15. Pickett, H.M.; Poynter, R.L.; Cohen, E.A.; Delitsky, M.L.; Pearson, J.C.; Müller, H.S.P. Submillimeter, 1318 millimeter and microwave spectral line catalog. J. Quant. Spectrosc. Radiat. Transfer 1998, 60, 883-890. 1319 doi:10.1016/S0022-4073(98)00091-0. 1320
- Gordon, I.E.; Rothman, L.S.; Hill, C.; Kochanov, R.V.; Tan, Y.; Bernath, P.F.; Birk, M.; Boudon, V.; Campargue, 16. 1321 A.; Chance, K.V.; Drouin, B.J.; Flaud, J.M.; Gamache, R.R.; Hodges, J.T.; Jacquemart, D.; Perevalov, V.I.; 1322

| 1323 | | Perrin, A.; Shine, K.P.; Smith, M.A.H.; Tennyson, J.; Toon, G.C.; Tran, H.; Tyuterev, V.G.; Barbe, A.; Császár, |
|--|------------|--|
| 1324 | | A.G.; Devi, V.M.; Furtenbacher, T.; Harrison, J.J.; Hartmann, J.M.; Jolly, A.; Johnson, T.J.; Karman, T.; |
| 1325 | | Kleiner, I.; Kyuberis, A.A.; Loos, J.; Lyulin, O.M.; Massie, S.T.; Mikhailenko, S.N.; Moazzen-Ahmadi, N.; |
| 1326 | | Müller, H.S.P.; Naumenko, O.V.; Nikitin, A.V.; Polyansky, O.L.; Rey, M.; Rotger, M.; Sharpe, S.W.; Sung, |
| 1327 | | K.; Starikova, E.; Tashkun, S.A.; Vander Auwera, J.; Wagner, G.; Wilzewski, J.; Wcisło, P.; Yu, S.; Zak, E.J. |
| 1328 | | The HITRAN 2016 molecular spectroscopic database. J. Quant. Spectrosc. Radiat. Transfer 2017, 203, 3–69. |
| 1329 | | doi:10.1016/j.jqsrt.2017.06.038. |
| 1330 | 17. | Babikov, Y.; Mikhailenko, S.; Barbe, A.; Tyuterev, V. S&MPO - An information system for ozone spectroscopy |
| 1331 | | on the WEB. J. Quant. Spectrosc. Radiat. Transfer 2014, 145, 169–196. doi:10.1016/j.jqsrt.2014.04.024. |
| 1332 | 18. | Richard, C.; Boudon, V.; Rotger, M. Calculated spectroscopic databases for the VAMDC portal: New molecules and improvements. <i>J. Quant. Spectrosc. Radiat Transfer</i> 2020 , <i>251</i> , 107096–1–107096–13. |
| 1333 | 19. | Boudon, V.; Manceron, L.; Richard, C. High-resolution spectroscopy and analysis of the v_3 , v_4 and $2v_4$ bands |
| 1334 1335 | 19. | of SiF ₄ in natural isotopic abundance. J. Quant. Spectrosc. Radiat Transfer 2020 , 253, 107114–1–107114–20. |
| 1336 | 20. | Tashkun, S.A.; Perevalov, V.I.; Gamache, R.R.; Lamouroux, J. CDSD-296, high-resolution carbon |
| 1337 | | dioxide spectroscopic databank: An update. J. Quant. Spectrosc. Radiat. Transfer 2019, 228, 124-131. |
| 1338 | | doi:10.1016/j.jqsrt.2019.03.001. |
| 1339 | 21. | Tashkun, S.A.; Perevalov, V.I. CDSD-4000: High-resolution, high-temperature carbon dioxide spectroscopic |
| 1340 | | databank. J. Quant. Spectrosc. Radiat. Transfer 2011, 112, 1403-1410. doi:10.1016/j.jqsrt.2011.03.005. |
| 1341 | 22. | Tashkun, S.A.; Perevalov, V.I.; Lavrentieva, N.N. NOSD-1000, the high-temperature nitrous oxide |
| 1342 | | spectroscopic databank. J. Quant. Spectrosc. Radiat. Transfer 2016, 177, 43-48. doi:10.1016/j.jqsrt.2015.11.014. |
| 1343 | 23. | Lukashevskaya, A.A.; Lavrentieva, N.N.; Dudaryonok, A.C.; Perevalov, V.I. NDSD-1000: High-resolution, |
| 1344 | | high-temperature Nitrogen Dioxide Spectroscopic Databank. J. Quant. Spectrosc. Radiat. Transfer 2016, |
| 1345 | | 184, 205–217. doi:10.1016/j.jqsrt.2016.07.014. |
| 1346 | 24. | Lyulin, O.M.; Perevalov, V.I. ASD-1000: High-resolution, high-temperature acetylene spectroscopic |
| 1347 | | databank. J. Quant. Spectrosc. Radiat. Transfer 2017, 201, 94–103. doi:10.1016/j.jqsrt.2017.06.032. |
| 1348 | 25. | Akhlyostin, A.; Apanovich, Z.; Fazliev, A.; Kozodoev, A.; Lavrentiev, N.; Privezentsev, A.; Rodimova, |
| 1349 | | O.; Voronina, S.; Császár, A.; Tennyson, J. The current status of the W@DIS information |
| 1350 | | system. 22-nd International Symposium Atmospheric and Ocean Optics: Atmospheric Physics, 2016. |
| 1351 | | doi:10.1117/12.2249235. |
| | 0(| |
| 1352 | 26. | Wakelam, V.; Herbst, E.; Loison, J.C.; Smith, I.W.M.; Chandrasekaran, V.; Pavone, B.; Adams, N.G.; |
| 1352 1353 | 26. | Bacchus-Montabonel, M.C.; Bergeat, A.; Béroff, K.; Bierbaum, V.M.; Chabot, M.; Dalgarno, A.; van |
| 1353 1354 | 26. | Bacchus-Montabonel, M.C.; Bergeat, A.; Béroff, K.; Bierbaum, V.M.; Chabot, M.; Dalgarno, A.; van Dishoeck, E.F.; Faure, A.; Geppert, W.D.; Gerlich, D.; Galli, D.; Hébrard, E.; Hersant, F.; Hickson, K.M.; |
| 1353 1354 1355 | 26. | Bacchus-Montabonel, M.C.; Bergeat, A.; Béroff, K.; Bierbaum, V.M.; Chabot, M.; Dalgarno, A.; van Dishoeck, E.F.; Faure, A.; Geppert, W.D.; Gerlich, D.; Galli, D.; Hébrard, E.; Hersant, F.; Hickson, K.M.; Honvault, P.; Klippenstein, S.J.; Le Picard, S.; Nyman, G.; Pernot, P.; Schlemmer, S.; Selsis, F.; Sims, I.R.; |
| 1353 1354 1355 1356 | 26. | Bacchus-Montabonel, M.C.; Bergeat, A.; Béroff, K.; Bierbaum, V.M.; Chabot, M.; Dalgarno, A.; van Dishoeck, E.F.; Faure, A.; Geppert, W.D.; Gerlich, D.; Galli, D.; Hébrard, E.; Hersant, F.; Hickson, K.M.; Honvault, P.; Klippenstein, S.J.; Le Picard, S.; Nyman, G.; Pernot, P.; Schlemmer, S.; Selsis, F.; Sims, I.R.; Talbi, D.; Tennyson, J.; Troe, J.; Wester, R.; Wiesenfeld, L. A KInetic Database for Astrochemistry (KIDA). |
| 1353 1354 1355 1356 1357 | | Bacchus-Montabonel, M.C.; Bergeat, A.; Béroff, K.; Bierbaum, V.M.; Chabot, M.; Dalgarno, A.; van Dishoeck, E.F.; Faure, A.; Geppert, W.D.; Gerlich, D.; Galli, D.; Hébrard, E.; Hersant, F.; Hickson, K.M.; Honvault, P.; Klippenstein, S.J.; Le Picard, S.; Nyman, G.; Pernot, P.; Schlemmer, S.; Selsis, F.; Sims, I.R.; Talbi, D.; Tennyson, J.; Troe, J.; Wester, R.; Wiesenfeld, L. A KInetic Database for Astrochemistry (KIDA). <i>Astrophys. J. Suppl.</i> 2012 , <i>199</i> , 21, [1201.5887]. doi:10.1088/0067-0049/199/1/21. |
| 1353 1354 1355 1356 1357 1358 | 26. 27. | Bacchus-Montabonel, M.C.; Bergeat, A.; Béroff, K.; Bierbaum, V.M.; Chabot, M.; Dalgarno, A.; van Dishoeck, E.F.; Faure, A.; Geppert, W.D.; Gerlich, D.; Galli, D.; Hébrard, E.; Hersant, F.; Hickson, K.M.; Honvault, P.; Klippenstein, S.J.; Le Picard, S.; Nyman, G.; Pernot, P.; Schlemmer, S.; Selsis, F.; Sims, I.R.; Talbi, D.; Tennyson, J.; Troe, J.; Wester, R.; Wiesenfeld, L. A KInetic Database for Astrochemistry (KIDA). <i>Astrophys. J. Suppl.</i> 2012, <i>199</i>, 21, [1201.5887]. doi:10.1088/0067-0049/199/1/21. Wakelam, V.; Loison, J.C.; Herbst, E.; Pavone, B.; Bergeat, A.; Béroff, K.; Chabot, M.; Faure, A.; Galli, |
| 1353 1354 1355 1356 1357 1358 1359 | | Bacchus-Montabonel, M.C.; Bergeat, A.; Béroff, K.; Bierbaum, V.M.; Chabot, M.; Dalgarno, A.; van Dishoeck, E.F.; Faure, A.; Geppert, W.D.; Gerlich, D.; Galli, D.; Hébrard, E.; Hersant, F.; Hickson, K.M.; Honvault, P.; Klippenstein, S.J.; Le Picard, S.; Nyman, G.; Pernot, P.; Schlemmer, S.; Selsis, F.; Sims, I.R.; Talbi, D.; Tennyson, J.; Troe, J.; Wester, R.; Wiesenfeld, L. A KInetic Database for Astrochemistry (KIDA). <i>Astrophys. J. Suppl.</i> 2012, 199, 21, [1201.5887]. doi:10.1088/0067-0049/199/1/21. Wakelam, V.; Loison, J.C.; Herbst, E.; Pavone, B.; Bergeat, A.; Béroff, K.; Chabot, M.; Faure, A.; Galli, D.; Geppert, W.D.; Gerlich, D.; Gratier, P.; Harada, N.; Hickson, K.M.; Honvault, P.; Klippenstein, S.J.; |
| 1353 1354 1355 1356 1357 1358 1359 1360 | | Bacchus-Montabonel, M.C.; Bergeat, A.; Béroff, K.; Bierbaum, V.M.; Chabot, M.; Dalgarno, A.; van Dishoeck, E.F.; Faure, A.; Geppert, W.D.; Gerlich, D.; Galli, D.; Hébrard, E.; Hersant, F.; Hickson, K.M.; Honvault, P.; Klippenstein, S.J.; Le Picard, S.; Nyman, G.; Pernot, P.; Schlemmer, S.; Selsis, F.; Sims, I.R.; Talbi, D.; Tennyson, J.; Troe, J.; Wester, R.; Wiesenfeld, L. A KInetic Database for Astrochemistry (KIDA). <i>Astrophys. J. Suppl.</i> 2012, 199, 21, [1201.5887]. doi:10.1088/0067-0049/199/1/21. Wakelam, V.; Loison, J.C.; Herbst, E.; Pavone, B.; Bergeat, A.; Béroff, K.; Chabot, M.; Faure, A.; Galli, D.; Geppert, W.D.; Gerlich, D.; Gratier, P.; Harada, N.; Hickson, K.M.; Honvault, P.; Klippenstein, S.J.; Le Picard, S.D.; Nyman, G.; Ruaud, M.; Schlemmer, S.; Sims, I.R.; Talbi, D.; Tennyson, J.; Wester, R. |
| 1353 1354 1355 1356 1357 1358 1359 1360 1361 | | Bacchus-Montabonel, M.C.; Bergeat, A.; Béroff, K.; Bierbaum, V.M.; Chabot, M.; Dalgarno, A.; van Dishoeck, E.F.; Faure, A.; Geppert, W.D.; Gerlich, D.; Galli, D.; Hébrard, E.; Hersant, F.; Hickson, K.M.; Honvault, P.; Klippenstein, S.J.; Le Picard, S.; Nyman, G.; Pernot, P.; Schlemmer, S.; Selsis, F.; Sims, I.R.; Talbi, D.; Tennyson, J.; Troe, J.; Wester, R.; Wiesenfeld, L. A KInetic Database for Astrochemistry (KIDA). <i>Astrophys. J. Suppl.</i> 2012, <i>199</i>, 21, [1201.5887]. doi:10.1088/0067-0049/199/1/21. Wakelam, V.; Loison, J.C.; Herbst, E.; Pavone, B.; Bergeat, A.; Béroff, K.; Chabot, M.; Faure, A.; Galli, D.; Geppert, W.D.; Gerlich, D.; Gratier, P.; Harada, N.; Hickson, K.M.; Honvault, P.; Klippenstein, S.J.; Le Picard, S.D.; Nyman, G.; Ruaud, M.; Schlemmer, S.; Sims, I.R.; Talbi, D.; Tennyson, J.; Wester, R. The 2014 KIDA Network for Interstellar Chemistry. <i>Astrophys. J. Suppl.</i> 2015, <i>217</i>, 20, [1503.01594]. |
| 1353 1354 1355 1356 1357 1358 1359 1360 1361 1362 | 27. | Bacchus-Montabonel, M.C.; Bergeat, A.; Béroff, K.; Bierbaum, V.M.; Chabot, M.; Dalgarno, A.; van Dishoeck, E.F.; Faure, A.; Geppert, W.D.; Gerlich, D.; Galli, D.; Hébrard, E.; Hersant, F.; Hickson, K.M.; Honvault, P.; Klippenstein, S.J.; Le Picard, S.; Nyman, G.; Pernot, P.; Schlemmer, S.; Selsis, F.; Sims, I.R.; Talbi, D.; Tennyson, J.; Troe, J.; Wester, R.; Wiesenfeld, L. A KInetic Database for Astrochemistry (KIDA). <i>Astrophys. J. Suppl.</i> 2012, <i>199</i>, 21, [1201.5887]. doi:10.1088/0067-0049/199/1/21. Wakelam, V.; Loison, J.C.; Herbst, E.; Pavone, B.; Bergeat, A.; Béroff, K.; Chabot, M.; Faure, A.; Galli, D.; Geppert, W.D.; Gerlich, D.; Gratier, P.; Harada, N.; Hickson, K.M.; Honvault, P.; Klippenstein, S.J.; Le Picard, S.D.; Nyman, G.; Ruaud, M.; Schlemmer, S.; Sims, I.R.; Talbi, D.; Tennyson, J.; Wester, R. The 2014 KIDA Network for Interstellar Chemistry. <i>Astrophys. J. Suppl.</i> 2015, <i>217</i>, 20, [1503.01594]. doi:10.1088/0067-0049/217/2/20. |
| 1353 1354 1355 1356 1357 1358 1359 1360 1361 | | Bacchus-Montabonel, M.C.; Bergeat, A.; Béroff, K.; Bierbaum, V.M.; Chabot, M.; Dalgarno, A.; van Dishoeck, E.F.; Faure, A.; Geppert, W.D.; Gerlich, D.; Galli, D.; Hébrard, E.; Hersant, F.; Hickson, K.M.; Honvault, P.; Klippenstein, S.J.; Le Picard, S.; Nyman, G.; Pernot, P.; Schlemmer, S.; Selsis, F.; Sims, I.R.; Talbi, D.; Tennyson, J.; Troe, J.; Wester, R.; Wiesenfeld, L. A KInetic Database for Astrochemistry (KIDA). <i>Astrophys. J. Suppl.</i> 2012, <i>199</i>, 21, [1201.5887]. doi:10.1088/0067-0049/199/1/21. Wakelam, V.; Loison, J.C.; Herbst, E.; Pavone, B.; Bergeat, A.; Béroff, K.; Chabot, M.; Faure, A.; Galli, D.; Geppert, W.D.; Gerlich, D.; Gratier, P.; Harada, N.; Hickson, K.M.; Honvault, P.; Klippenstein, S.J.; Le Picard, S.D.; Nyman, G.; Ruaud, M.; Schlemmer, S.; Sims, I.R.; Talbi, D.; Tennyson, J.; Wester, R. The 2014 KIDA Network for Interstellar Chemistry. <i>Astrophys. J. Suppl.</i> 2015, <i>217</i>, 20, [1503.01594]. doi:10.1088/0067-0049/217/2/20. McElroy, D.; Walsh, C.; Markwick, A.J.; Cordiner, M.A.; Smith, K.; Millar, T.J. The |
| 1353 1354 1355 1356 1357 1358 1359 1360 1361 1362 1363 | 27. | Bacchus-Montabonel, M.C.; Bergeat, A.; Béroff, K.; Bierbaum, V.M.; Chabot, M.; Dalgarno, A.; van Dishoeck, E.F.; Faure, A.; Geppert, W.D.; Gerlich, D.; Galli, D.; Hébrard, E.; Hersant, F.; Hickson, K.M.; Honvault, P.; Klippenstein, S.J.; Le Picard, S.; Nyman, G.; Pernot, P.; Schlemmer, S.; Selsis, F.; Sims, I.R.; Talbi, D.; Tennyson, J.; Troe, J.; Wester, R.; Wiesenfeld, L. A KInetic Database for Astrochemistry (KIDA). <i>Astrophys. J. Suppl.</i> 2012, <i>199</i>, 21, [1201.5887]. doi:10.1088/0067-0049/199/1/21. Wakelam, V.; Loison, J.C.; Herbst, E.; Pavone, B.; Bergeat, A.; Béroff, K.; Chabot, M.; Faure, A.; Galli, D.; Geppert, W.D.; Gerlich, D.; Gratier, P.; Harada, N.; Hickson, K.M.; Honvault, P.; Klippenstein, S.J.; Le Picard, S.D.; Nyman, G.; Ruaud, M.; Schlemmer, S.; Sims, I.R.; Talbi, D.; Tennyson, J.; Wester, R. The 2014 KIDA Network for Interstellar Chemistry. <i>Astrophys. J. Suppl.</i> 2015, <i>217</i>, 20, [1503.01594]. doi:10.1088/0067-0049/217/2/20. |
| 1353 1354 1355 1356 1357 1358 1359 1360 1361 1362 1363 1364 | 27. | Bacchus-Montabonel, M.C.; Bergeat, A.; Béroff, K.; Bierbaum, V.M.; Chabot, M.; Dalgarno, A.; van Dishoeck, E.F.; Faure, A.; Geppert, W.D.; Gerlich, D.; Galli, D.; Hébrard, E.; Hersant, F.; Hickson, K.M.; Honvault, P.; Klippenstein, S.J.; Le Picard, S.; Nyman, G.; Pernot, P.; Schlemmer, S.; Selsis, F.; Sims, I.R.; Talbi, D.; Tennyson, J.; Troe, J.; Wester, R.; Wiesenfeld, L. A KInetic Database for Astrochemistry (KIDA). <i>Astrophys. J. Suppl.</i> 2012, <i>199</i>, 21, [1201.5887]. doi:10.1088/0067-0049/199/1/21. Wakelam, V.; Loison, J.C.; Herbst, E.; Pavone, B.; Bergeat, A.; Béroff, K.; Chabot, M.; Faure, A.; Galli, D.; Geppert, W.D.; Gerlich, D.; Gratier, P.; Harada, N.; Hickson, K.M.; Honvault, P.; Klippenstein, S.J.; Le Picard, S.D.; Nyman, G.; Ruaud, M.; Schlemmer, S.; Sims, I.R.; Talbi, D.; Tennyson, J.; Wester, R. The 2014 KIDA Network for Interstellar Chemistry. <i>Astrophys. J. Suppl.</i> 2015, <i>217</i>, 20, [1503.01594]. doi:10.1088/0067-0049/217/2/20. McElroy, D.; Walsh, C.; Markwick, A.J.; Cordiner, M.A.; Smith, K.; Millar, T.J. The UMIST database for astrochemistry 2012. <i>A&A</i> 2013, <i>550</i>, A36, [arXiv:astro-ph.SR/1212.6362]. |
| 1353 1354 1355 1357 1358 1359 1360 1361 1362 1363 1364 1365 | 27. 28. | Bacchus-Montabonel, M.C.; Bergeat, A.; Béroff, K.; Bierbaum, V.M.; Chabot, M.; Dalgarno, A.; van Dishoeck, E.F.; Faure, A.; Geppert, W.D.; Gerlich, D.; Galli, D.; Hébrard, E.; Hersant, F.; Hickson, K.M.; Honvault, P.; Klippenstein, S.J.; Le Picard, S.; Nyman, G.; Pernot, P.; Schlemmer, S.; Selsis, F.; Sims, I.R.; Talbi, D.; Tennyson, J.; Troe, J.; Wester, R.; Wiesenfeld, L. A KInetic Database for Astrochemistry (KIDA). <i>Astrophys. J. Suppl.</i> 2012, <i>199</i>, 21, [1201.5887]. doi:10.1088/0067-0049/199/1/21. Wakelam, V.; Loison, J.C.; Herbst, E.; Pavone, B.; Bergeat, A.; Béroff, K.; Chabot, M.; Faure, A.; Galli, D.; Geppert, W.D.; Gerlich, D.; Gratier, P.; Harada, N.; Hickson, K.M.; Honvault, P.; Klippenstein, S.J.; Le Picard, S.D.; Nyman, G.; Ruaud, M.; Schlemmer, S.; Sims, I.R.; Talbi, D.; Tennyson, J.; Wester, R. The 2014 KIDA Network for Interstellar Chemistry. <i>Astrophys. J. Suppl.</i> 2015, <i>217</i>, 20, [1503.01594]. doi:10.1088/0067-0049/217/2/20. McElroy, D.; Walsh, C.; Markwick, A.J.; Cordiner, M.A.; Smith, K.; Millar, T.J. The UMIST database for astrochemistry 2012. <i>A&A</i> 2013, <i>550</i>, A36, [arXiv:astro-ph.SR/1212.6362]. doi:10.1051/0004-6361/201220465. |
| 1353 1354 1355 1357 1358 1359 1360 1361 1362 1363 1364 1365 1366 | 27. 28. | Bacchus-Montabonel, M.C.; Bergeat, A.; Béroff, K.; Bierbaum, V.M.; Chabot, M.; Dalgarno, A.; van Dishoeck, E.F.; Faure, A.; Geppert, W.D.; Gerlich, D.; Galli, D.; Hébrard, E.; Hersant, F.; Hickson, K.M.; Honvault, P.; Klippenstein, S.J.; Le Picard, S.; Nyman, G.; Pernot, P.; Schlemmer, S.; Selsis, F.; Sims, I.R.; Talbi, D.; Tennyson, J.; Troe, J.; Wester, R.; Wiesenfeld, L. A KInetic Database for Astrochemistry (KIDA). <i>Astrophys. J. Suppl.</i> 2012, <i>199</i>, 21, [1201.5887]. doi:10.1088/0067-0049/199/1/21. Wakelam, V.; Loison, J.C.; Herbst, E.; Pavone, B.; Bergeat, A.; Béroff, K.; Chabot, M.; Faure, A.; Galli, D.; Geppert, W.D.; Gerlich, D.; Gratier, P.; Harada, N.; Hickson, K.M.; Honvault, P.; Klippenstein, S.J.; Le Picard, S.D.; Nyman, G.; Ruaud, M.; Schlemmer, S.; Sims, I.R.; Talbi, D.; Tennyson, J.; Wester, R. The 2014 KIDA Network for Interstellar Chemistry. <i>Astrophys. J. Suppl.</i> 2015, <i>217</i>, 20, [1503.01594]. doi:10.1088/0067-0049/217/2/20. McElroy, D.; Walsh, C.; Markwick, A.J.; Cordiner, M.A.; Smith, K.; Millar, T.J. The UMIST database for astrochemistry 2012. <i>A&A</i> 2013, <i>550</i>, A36, [arXiv:astro-ph.SR/1212.6362]. doi:10.1051/0004-6361/201220465. Dubernet, M.L.; Alexander, M.H.; Ba, Y.A.; Balakrishnan, N.; Balança, C.; Ceccarelli, C.; Cernicharo, J.; |
| 1353 1354 1355 1357 1358 1359 1360 1361 1362 1363 1364 1365 1366 1367 | 27. 28. | Bacchus-Montabonel, M.C.; Bergeat, A.; Béroff, K.; Bierbaum, V.M.; Chabot, M.; Dalgarno, A.; van Dishoeck, E.F.; Faure, A.; Geppert, W.D.; Gerlich, D.; Galli, D.; Hébrard, E.; Hersant, F.; Hickson, K.M.; Honvault, P.; Klippenstein, S.J.; Le Picard, S.; Nyman, G.; Pernot, P.; Schlemmer, S.; Selsis, F.; Sims, I.R.; Talbi, D.; Tennyson, J.; Troe, J.; Wester, R.; Wiesenfeld, L. A KInetic Database for Astrochemistry (KIDA). <i>Astrophys. J. Suppl.</i> 2012, <i>199</i>, 21, [1201.5887]. doi:10.1088/0067-0049/199/1/21. Wakelam, V.; Loison, J.C.; Herbst, E.; Pavone, B.; Bergeat, A.; Béroff, K.; Chabot, M.; Faure, A.; Galli, D.; Geppert, W.D.; Gerlich, D.; Gratier, P.; Harada, N.; Hickson, K.M.; Honvault, P.; Klippenstein, S.J.; Le Picard, S.D.; Nyman, G.; Ruaud, M.; Schlemmer, S.; Sims, I.R.; Talbi, D.; Tennyson, J.; Wester, R. The 2014 KIDA Network for Interstellar Chemistry. <i>Astrophys. J. Suppl.</i> 2015, <i>217</i>, 20, [1503.01594]. doi:10.1088/0067-0049/217/2/20. McElroy, D.; Walsh, C.; Markwick, A.J.; Cordiner, M.A.; Smith, K.; Millar, T.J. The UMIST database for astrochemistry 2012. <i>A&A</i> 2013, <i>550</i>, A36, [arXiv:astro-ph.SR/1212.6362]. doi:10.1051/0004-6361/201220465. Dubernet, M.L.; Alexander, M.H.; Ba, Y.A.; Balakrishnan, N.; Balança, C.; Ceccarelli, C.; Cernicharo, J.; Daniel, F.; Dayou, F.; Doronin, M.; Dumouchel, F.; Faure, A.; Feautrier, N.; Flower, D.R.; Grosjean, A.; |
| 1353 1354 1355 1356 1357 1358 1359 1360 1361 1362 1364 1365 1366 1367 1368 | 27. 28. | Bacchus-Montabonel, M.C.; Bergeat, A.; Béroff, K.; Bierbaum, V.M.; Chabot, M.; Dalgarno, A.; van Dishoeck, E.F.; Faure, A.; Geppert, W.D.; Gerlich, D.; Galli, D.; Hébrard, E.; Hersant, F.; Hickson, K.M.; Honvault, P.; Klippenstein, S.J.; Le Picard, S.; Nyman, G.; Pernot, P.; Schlemmer, S.; Selsis, F.; Sims, I.R.; Talbi, D.; Tennyson, J.; Troe, J.; Wester, R.; Wiesenfeld, L. A KInetic Database for Astrochemistry (KIDA). <i>Astrophys. J. Suppl.</i> 2012, <i>199</i>, 21, [1201.5887]. doi:10.1088/0067-0049/199/1/21. Wakelam, V.; Loison, J.C.; Herbst, E.; Pavone, B.; Bergeat, A.; Béroff, K.; Chabot, M.; Faure, A.; Galli, D.; Geppert, W.D.; Gerlich, D.; Gratier, P.; Harada, N.; Hickson, K.M.; Honvault, P.; Klippenstein, S.J.; Le Picard, S.D.; Nyman, G.; Ruaud, M.; Schlemmer, S.; Sims, I.R.; Talbi, D.; Tennyson, J.; Wester, R. The 2014 KIDA Network for Interstellar Chemistry. <i>Astrophys. J. Suppl.</i> 2015, <i>217</i>, 20, [1503.01594]. doi:10.1088/0067-0049/217/2/20. McElroy, D.; Walsh, C.; Markwick, A.J.; Cordiner, M.A.; Smith, K.; Millar, T.J. The UMIST database for astrochemistry 2012. <i>A&A</i> 2013, <i>550</i>, A36, [arXiv:astro-ph.SR/1212.6362]. doi:10.1051/0004-6361/201220465. Dubernet, M.L.; Alexander, M.H.; Ba, Y.A.; Balakrishnan, N.; Balança, C.; Ceccarelli, C.; Cernicharo, J.; Daniel, F.; Dayou, F.; Doronin, M.; Dumouchel, F.; Faure, A.; Feautrier, N.; Flower, D.R.; Grosjean, A.; Halvick, P.; Kłos, J.; Lique, F.; McBane, G.C.; Marinakis, S.; Moreau, N.; Moszynski, R.; Neufeld, D.A.; |
| 1353 1354 1355 1356 1357 1358 1359 1360 1361 1362 1363 1364 1365 1366 1367 1368 1369 | 27. 28. | Bacchus-Montabonel, M.C.; Bergeat, A.; Béroff, K.; Bierbaum, V.M.; Chabot, M.; Dalgarno, A.; van Dishoeck, E.F.; Faure, A.; Geppert, W.D.; Gerlich, D.; Galli, D.; Hébrard, E.; Hersant, F.; Hickson, K.M.; Honvault, P.; Klippenstein, S.J.; Le Picard, S.; Nyman, G.; Pernot, P.; Schlemmer, S.; Selsis, F.; Sims, I.R.; Talbi, D.; Tennyson, J.; Troe, J.; Wester, R.; Wiesenfeld, L. A KInetic Database for Astrochemistry (KIDA). <i>Astrophys. J. Suppl.</i> 2012, <i>199</i>, 21, [1201.5887]. doi:10.1088/0067-0049/199/1/21. Wakelam, V.; Loison, J.C.; Herbst, E.; Pavone, B.; Bergeat, A.; Béroff, K.; Chabot, M.; Faure, A.; Galli, D.; Geppert, W.D.; Gerlich, D.; Gratier, P.; Harada, N.; Hickson, K.M.; Honvault, P.; Klippenstein, S.J.; Le Picard, S.D.; Nyman, G.; Ruaud, M.; Schlemmer, S.; Sims, I.R.; Talbi, D.; Tennyson, J.; Wester, R. The 2014 KIDA Network for Interstellar Chemistry. <i>Astrophys. J. Suppl.</i> 2015, <i>217</i>, 20, [1503.01594]. doi:10.1088/0067-0049/217/2/20. McElroy, D.; Walsh, C.; Markwick, A.J.; Cordiner, M.A.; Smith, K.; Millar, T.J. The UMIST database for astrochemistry 2012. <i>A&A</i> 2013, <i>550</i>, A36, [arXiv:astro-ph.SR/1212.6362]. doi:10.1051/0004-6361/201220465. Dubernet, M.L.; Alexander, M.H.; Ba, Y.A.; Balakrishnan, N.; Balança, C.; Ceccarelli, C.; Cernicharo, J.; Daniel, F.; Dayou, F.; Doronin, M.; Dumouchel, F.; Faure, A.; Feautrier, N.; Flower, D.R.; Grosjean, A.; Halvick, P.; Kłos, J.; Lique, F.; McBane, G.C.; Marinakis, S.; Moreau, N.; Moszynski, R.; Neufeld, D.A.; Roueff, E.; Schilke, P.; Spielfiedel, A.; Stancil, P.C.; Stoecklin, T.; Tennyson, J.; Yang, B.; Vasserot, A.M.; |

to Atoms **2020**.

- Vujčič, V.; Jevremović, D.; Mihajlov, A.; Ignjatović, L.M.; Srećković, V.; Dimitrijević, M.; Malović, M. MOL-D:
 A Collisional Database and Web Service within the Virtual Atomic and Molecular Data Center. J. Astrophys.
 Astron. 2015, 36, 0.
- 32. Jevremović, D.; Srećković, V.A.; Marinković, B.P.; Vujčić, V. Databases for collisional and radiative processes
 in small molecules needed for spectroscopy use in astrophysics. *Contrib. Astron. Obs. Skalnate Pleso* 2020,
 50, 44–54.
- Marinković, B.P.; Vujčić, V.; Sushko, G.; Vudragović, D.; Marinković, D.B.; Đorđević, S.; Ivanović, S.; Nešić,
 M.; Jevremović, D.; Solov'yov, A.V.; Mason, N.J. Development of collisional data base for elementary
 processes of electron scattering by atoms and molecules. *Nuclear Instruments and Methods in Physics Research Section B: Beam Interactions with Materials and Atoms* 2015, 354, 90 95. 26th International Conference on
 Atomic Collisions in Solids, doi:https://doi.org/10.1016/j.nimb.2014.12.039.
- Gorfinkiel, J.D.; Ptasinska, S. Electron scattering from molecules and molecular aggregates of biological relevance. *Journal of Physics B: Atomic, Molecular and Optical Physics* 2017, 50, 182001.
 doi:10.1088/1361-6455/aa8572.
- 35. Schmitt, B.; Bollard, P.; Damien, A.; Garenne, A.; Bonal, L.; Gorbacheva, M.; the SSHADE partner's consortium. SSHADE: Solid Spectroscopy Hosting Architecture of Databases and Expertise and its databases. online, 2018. database Infrastructure, publisher: OSUG Data Center, https://www.sshade.eu, doi:10.26302/SSHADE.
- Malloci, G.; Joblin, C.; Mulas, G. On-line database of the spectral properties of polycyclic aromatic hydrocarbons. *Chem. Phys.* 2007, 332, 353–359, [arXiv:astro-ph/0701254].
 doi:10.1016/j.chemphys.2007.01.001.
- 37. Chubb, K.L.; Rocchetto, M.; Yurchenko, S.N.; Min, M.; Waldmann, I.; Barstow, J.K.; Molliere, P.; Al-Refaie,
 A.F.; Phillips, M.; Tennyson, J. The ExoMolOP Database: Cross-sections and K-tables for Molecules of
 Interest in High-Temperature Exoplanet Atmospheres. A&A 2020.
- 38. Fivet, V.; Quinet, P.; Palmeri, P.; Biémont, E.; Xu, H. Transition probabilities and lifetimes for atoms and ions from the sixth row of the periodic table and the database DESIRE. *J. Electr. Spectrosc. Rel. Phen.* 2007, 250, 156–158.
- 39. Quinet, P.; Palmeri, P. Current status and developments of the Atomic Database on Rare-Earths at Mons
 University (DREAM). *Atoms* 2020, *8*, 18.
- 40. Kwon, D.H.; K.-B. Chai.; and KAERI Atomic Data Center Team. Photonic Electronic Atomic Reaction
 Laboratory database, [Online]. Available: http://pearl.kaeri.re.kr.
- Takayanagi, K.; Suzuki, H. Cross sections for Atomic Processes Vol.1. Processes Involving Hydrogen Isotopes, Their Ions, Electrons and Photons. Technical Report IPPJ-DT-48, Institute of Plasma Physics, Nagoya University, Nagoya, Japan, 1975.
- 42. Takayanagi, K.; Suzuki, H. Cross sections for Atomic Processes Vol.2. Processes Involving Hydrogen and
 Helium Isotopes, Their Ions, Electrons and Photons. Technical Report IPPJ-DT-50, Institute of Plasma
 Physics, Nagoya University, Nagoya, Japan, 1976.
- 43. Kato, T.; Itikawa, Y.; Kanada, Y.; Watanabe, R. Database and Retrieval-Display System of Atomic Data for
 Fusion. *Physica Scripta* 1981, *23*, 198–201. doi:10.1088/0031-8949/23/2/027.
- 44. Murakami, I.; Kato, M.; Emoto, M.; Kato, D.; Sakaue, H.A.; Kawate, T. NIFS Atomic and Molecular
 Database for collision processes. *submitted to Atoms* 2020.
- 45. Biémont, E.; Palmeri, P.; Quinet, P. A New Database of Astrophysical Interest. *Astrophys. Space Sci.* 1999, 269, 635–637. doi:10.1023/A:1017049314691.
- 141746.Pakhomov, Y.V.; Ryabchikova, T.A.; Piskunov, N.E.Hyperfine Splitting in the VALD Database of1418Spectral-line Parameters.Astronomy Reports 2019, 63, 1010–1021, [arXiv:astro-ph.IM/1911.03189].1419doi:10.1134/S1063772919120047.
- 47. Ryabchikova, T.; Piskunov, N.; Sitnova, T. Evaluation of the Recent Atomic Data for Fe uc(i) Lines Based
 on Solar and Stellar Spectra. *Solar Physics* 2019, 294, 156. doi:10.1007/s11207-019-1543-2.
- 142248.Pakhomov, Y.V.; Ryabchikova, T.A. Evolution of spectral line parameters database VALD. INASAN Science1423Reports 2019, 4, 79–84. doi:10.26087/INASAN.2019.4.2.014.
- 49. Ryabchikova, T.; Pakhomov, Y.; Piskunov, N. VALD: The Meeting Point of Data Producers and Data Users.
 Galaxies 2018, *5*, 93. doi:10.3390/galaxies6030093.

- Pakhomov, Y.V.; Ryabchikova, T.A. Virtual atomic and molecular data centre VAMDC. Stars and Satellites,
 Proceedings of the Memorial Conference Devoted to A.G. Masevich 100th Anniversary; Shustov, B.M.;
 Wiebe, D.S., Eds., 2018, pp. 402–408. doi:10.26087/INASAN.2018.2.2.065.
- 1429 51. Pakhomov, Y.V. Method of spectral wavelength calibration using the VALD database. Stars and Satellites,
- Proceedings of the Memorial Conference Devoted to A.G. Masevich 100th Anniversary; Shustov, B.M.;
 Wiebe, D.S., Eds., 2018, pp. 374–379. doi:10.26087/INASAN.2018.2.2.060.
- Pakhomov, Y.; Piskunov, N.; Ryabchikova, T. VALD3: Current Developments. Stars: From Collapse to Collapse; Balega, Y.Y.; Kudryavtsev, D.O.; Romanyuk, I.I.; Yakunin, I.A., Eds., 2017, Vol. 510, Astronomical Society of the Pacific Conference Series, p. 518, [arXiv:astro-ph.IM/1710.10854].
- Kramida, A. NIST Atomic Spectroscopy Bibliographic Databases, [Online]. Available: URL
 https://www.nist.gov/pml/nist-atomic-spectra-bibliographic-databases [2020, July 9]. National
 Institute of Standards and Technology, Gaithersburg, MD., 2019.
- 143854.Kramida, A.; Olsen, K.; Yu. Ralchenko.NIST LIBS Database, [Online].Available:1439https://physics.nist.gov/PhysRefData/ASD/LIBS/libs-form.html[2020, July 9].National Institute1440of Standards and Technology, Gaithersburg, MD., 2019.
- 55. Dere, K.P.; Landi, E.; Mason, H.E.; Monsignori Fossi, B.C.; Young, P.R. CHIANTI an atomic database for
 emission lines. *Astrophys. J. Suppl.* 1997, 125, 149.
- 56. Del Zanna, G.; Dere, K.P.; Young, P.R.; Landi, E.; Mason, H.E. CHIANTI An atomic database for emission
 lines. Version 8. *A&A* 2015, *582*, A56. doi:10.1051/0004-6361/201526827.
- 57. Dere, K.P.; Del Zanna, G.; Young, P.R.; Landi, E.; Sutherland, R.S. CHIANTI—An Atomic Database for
 Emission Lines. XV. Version 9, Improvements for the X-Ray Satellite Lines. *Astrophys. J. Suppl.* 2019, 241, 22.
 doi:10.3847/1538-4365/ab05cf.
- 58. Seaton, M.J. Atomic data for opacity calculations. I. General description. *J. of Phys. B Atom. Molec. Phys.* 1987, 20, 6363–6378. doi:10.1088/0022-3700/20/23/026.
- 59. Cunto, W.; Mendoza, C. The Opacity Project the Topbase Atomic Database. *Revista Mexicana de Astronomía y Astrofísica* 1992, 23, 107.
- Berrington, K.A.; Eissner, W.B.; Norrington, P.H. RMATRX1: Belfast atomic R-matrix codes. *Computer Physics Communications* 1995, 92, 290–420.
- Ballance, C.P.; Griffin, D.G. Relativistic radiatively damped R-matrix calculation of the electron-impact
 excitation of W46+. J. Phys. B 2006, 39, 3617. doi:10.1088/0953-4075/39/17/017.
- Badnell, N.R. A Breit-Pauli distorted wave implementation for AUTOSTRUCTURE. *Computer Physics Communications* 2011, 182, 1528–1535.
- Badnell, N.R.; Bautista, M.A.; Butler, K.; Delahaye, F.; Mendoza, C.; Palmeri, P.; Zeippen, C.J.; Seaton,
 M.J. Updated opacities from the Opacity Project. M. N. R. A. S. 2005, 360, 458–464, [astro-ph/0410744].
 doi:10.1111/j.1365-2966.2005.08991.x.
- 64. Delahaye, F.; Zwölf, C.M.; Zeippen, C.J.; Mendoza, C. IPOPv2 online service for the generation of opacity tables. J. Quant. Spectrosc. Radiat. Transfer 2016, 171, 66–72, [arXiv:astro-ph.SR/1511.07260].
 doi:10.1016/j.jqsrt.2015.11.010.
- 65. Sahal-Bréchot, S.; Dimitrijević, M.S.; Moreau, N.; Ben Nessib, N. The Stark-B Database as a Resource for
 "Stark" Widths and Shifts Data: State of Advancement and Program of Development. *Advances in Space Research* 2014, 54, 1148–1151.
- 66. Sahal-Bréchot, S.; Dimitrijević, M.S.; Moreau, N.; Ben Nessib, N. The Stark-B Database VAMDC node:
 a Repository for Spectral Line Broadening and Shifts Due to Collisions with Charged Particles. *Physica Scripta* 2015, *50*, 054008.
- bimitrijević, M.S.; Sahal-Bréchot, S.; Moreau, N. The Stark-B Database, A Node of Virtual Atomic and
 Molecular Data Center (VAMDC). *Publications of the Astronomical Observatory of Belgrade* 2018, *98*, 285–288.
- Sahal-Brćhot.; Dimitrijević, M.S.; Ben Nessib, N. Widths and Shifts of Isolated Lines of Neutral and Ionized
 Atoms Perturbed by Collisions With Electrons and Ions: An Outline of the Semiclassical Perturbation (SCP)
 Method and of the Approximations Used for the Calculations. *Atoms* 2014, 2, 225–252.
- 69. Dimitrijević, M.S.; Konjević, N. Stark broadening of doubly and triply ionized atoms. J. Quant. Spectrosc.
 Radiat. Transfer 1980, 24, 451–459.
- ¹⁴⁷⁷ 70. Sahal-Bréchot, S.; Dimitrijević, M.S.; Ben Nessib, N. Comparisons and comments on electron and ion
 ¹⁴⁷⁸ impact profiles of spectral lines. *Baltic Astronomy* 2011, 20, 523–530.

- Pearson, J.C.; Mueller, H.S.P.; Pickett, H.M.; Cohen, E.A.; Drouin, B.J. Introduction to submillimeter,
 millimeter and microwave spectral line catalog. *J. Quant. Spectrosc. Radiat. Transfer* 2010, 111, 1614–1616.
 doi:{10.1016/j.jqsrt.2010.02.002}.
- 1482 72. Endres, C.; Schlemmer, S.; Drouin, B.; Pearson, J.; Müller, H.S.P.; Schilke, P.; Stutzki, J. Improved
 1483 Infrastucture for Cdms and JPL Molecular Spectroscopy Catalogues. 69th International Symposium on
 1484 Molecular Spectroscopy, 2014.
- Müller, H.S.P.; Thorwirth, S.; Roth, D.A.; Winnewisser, G. The Cologne Database for Molecular
 Spectroscopy, CDMS. A&A 2001, 370, L49–L52. doi:10.1051/0004-6361:20010367.
- 74. Müller, H.S.P.; Schlöder, F.; Stutzki, J.; Winnewisser, G. The Cologne Database for Molecular Spectroscopy,
 CDMS: a useful tool for astronomers and spectroscopists. *Journal of Molecular Structure* 2005, 742, 215–227.
 doi:10.1016/j.molstruc.2005.01.027.
- McClatchey, R.; Benedict, W.; Clough, S.; Burch, D.; Calfee, R.; Fox, K.; Rothman, L.; Garing, J. AFCRL
 Atmospheric Absorption Line Parameters Compilation. Technical Report 434, Optical Physics Laboratory,
 1973.
- Rothman, L.S. Atmospheric absorption-line parameters: the HITRAN data base (A). *Journal of the Optical Society of America* (1917-1983) 1983, 73.
- Rothman, L.S.; Gamache, R.R.; Goldman, A.; Brown, L.R.; Toth, R.A.; Pickett, H.M.; Poynter, R.L.; Flaud,
 J.M.; Camy-Peyret, C.; Barbe, A.; Husson, N.; Rinsland, C.P.; Smith, M.A.H. The HITRAN database: 1986
 edition. *Applied Optics* 1987, 26, 4058. doi:10.1364/AO.26.004058.
- Rothman, L.; Gamache, R.; Tipping, R.; Rinsland, C.; Smith, M.; Benner, D.; Devi, V.; Flaud, J.M.;
 Camy-Peyret, C.; Perrin, A.; Goldman, A.; Massie, S.; Brown, L.; Toth, R. The HITRAN molecular
 database: Editions of 1991 and 1992. *Journal of Quantitative Spectroscopy and Radiative Transfer* 1992,
 48, 469–507. doi:10.1016/0022-4073(92)90115-K.
- Rothman, L.; Rinsland, C.; Goldman, A.; Massie, S.T.; D.P., E.; Flaud, J.M.; Perrin, A.; Camy-Peyret, C.;
 Dana, V.; Mandin, J.; J., S.; McCann, A.; Gamache, R.; Wattson, R.; Yoshino, K.; Chance, K.; Jucks, K.; Brown,
 L.; Nemtchinov, V.; Varanasi, P. The HITRAN Molecular Spectroscopic Database and HAWKS (HITRAN
 Atmospheric Workstation): 1996 Edition. *Journal of Quantitative Spectroscopy and Radiative Transfer* 1998,
 60, 665–710. doi:10.1016/S0022-4073(98)00078-8.
- 80. Rothman, L.; Barbe, A.; Chris Benner, D.; Brown, L.; Camy-Peyret, C.; Carleer, M.; Chance, K.; Clerbaux,
 C.; Dana, V.; Devi, V.; Fayt, A.; Flaud, J.M.; Gamache, R.; Goldman, A.; Jacquemart, D.; Jucks, K.; Lafferty,
 W.; Mandin, J.Y.; Massie, S.; Nemtchinov, V.; Newnham, D.; Perrin, A.; Rinsland, C.; Schroeder, J.; Smith,
 K.; Smith, M.; Tang, K.; Toth, R.; Vander Auwera, J.; Varanasi, P.; Yoshino, K. The HITRAN molecular
 spectroscopic database: edition of 2000 including updates through 2001. *Journal of Quantitative Spectroscopy*and Radiative Transfer 2003, 82, 5–44. doi:10.1016/S0022-4073(03)00146-8.
- 81. Rothman, L.; Jacquemart, D.; Barbe, A.; Chris Benner, D.; Birk, M.; Brown, L.; Carleer, M.; Chackerian,
 C.; Chance, K.; Coudert, L.; Dana, V.; Devi, V.; Flaud, J.M.; Gamache, R.; Goldman, A.; Hartmann, J.M.;
 Jucks, K.; Maki, A.; Mandin, J.Y.; Massie, S.; Orphal, J.; Perrin, A.; Rinsland, C.; Smith, M.; Tennyson,
 J.; Tolchenov, R.; Toth, R.; Vander Auwera, J.; Varanasi, P.; Wagner, G. The HITRAN 2004 molecular
 spectroscopic database. *Journal of Quantitative Spectroscopy and Radiative Transfer* 2005, *96*, 139–204.
 doi:10.1016/j.jqsrt.2004.10.008.
- Rothman, L.S.; Gordon, I.E.; Barbe, A.; Benner, D.C.; Bernath, P.F.; Birk, M.; Boudon, V.; Brown, L.R.; 82. 1519 Campargue, A.; Champion, J.P.; Chance, K.; Coudert, L.H.; Dana, V.; Devi, V.M.; Fally, S.; Flaud, J.M.; 1520 Gamache, R.R.; Goldman, A.; Jacquemart, D.; Kleiner, I.; Lacome, N.; Lafferty, W.J.; Mandin, J.Y.; 1521 Massie, S.T.; Mikhailenko, S.N.; Miller, C.E.; Moazzen-Ahmadi, N.; Naumenko, O.V.; Nikitin, A.V.; 1522 Orphal, J.; Perevalov, V.I.; Perrin, A.; Predoi-Cross, A.; Rinsland, C.P.; Rotger, M.; Šimečková, M.; Smith, 1523 M.A.H.; Sung, K.; Tashkun, S.A.; Tennyson, J.; Toth, R.A.; Vandaele, A.C.; Vander Auwera, J. The 1524 HITRAN 2008 molecular spectroscopic database. J. Quant. Spectrosc. Radiat. Transfer 2009, 110, 533–572. 1525 doi:10.1016/j.jqsrt.2009.02.013. 1526
- Rothman, L.S.; Gordon, I.E.; Babikov, Y.; Barbe, A.; Chris Benner, D.; Bernath, P.F.; Birk, M.; Bizzocchi,
 L.; Boudon, V.; Brown, L.R.; Campargue, A.; Chance, K.; Cohen, E.A.; Coudert, L.H.; Devi, V.M.; Drouin,
 B.J.; Fayt, A.; Flaud, J.M.; Gamache, R.R.; Harrison, J.J.; Hartmann, J.M.; Hill, C.; Hodges, J.T.; Jacquemart,
 D.; Jolly, A.; Lamouroux, J.; Le Roy, R.J.; Li, G.; Long, D.A.; Lyulin, O.M.; Mackie, C.J.; Massie, S.T.;
- Mikhailenko, S.; Müller, H.S.P.; Naumenko, O.V.; Nikitin, A.V.; Orphal, J.; Perevalov, V.; Perrin, A.;

- Polovtseva, E.R.; Richard, C.; Smith, M.A.H.; Starikova, E.; Sung, K.; Tashkun, S.; Tennyson, J.; Toon, G.C.;
 Tyuterev, V.G.; Wagner, G. The HITRAN2012 molecular spectroscopic database. J. Quant. Spectrosc. Radiat.
 Transfer 2013, 130, 4–50. doi:10.1016/j.jqsrt.2013.07.002.
- Hill, C.; Gordon, I.E.; Kochanov, R.V.; Barrett, L.; Wilzewski, J.S.; Rothman, L.S. HITRANonline: An
 online interface and the flexible representation of spectroscopic data in the HITRAN database. *Journal of Quantitative Spectroscopy and Radiative Transfer* 2016, 177, 4–14. doi:10.1016/j.jqsrt.2015.12.012.
- 85. Skinner, F.M.; Gordon, I.E.; Hill, C.; Hargreaves, R.J.; Lockhart, K.E.; Rothman, L.S. Referencing Sources
 of Molecular Spectroscopic Data in the Era of Data Science: Application to the HITRAN and AMBDAS
 Databases. *Atoms* 2020, *8*, 16. doi:10.3390/atoms8020016.
- 86. Rothman, L.; Gordon, I.; Barber, R.; Dothe, H.; Gamache, R.; Goldman, A.; Perevalov, V.; Tashkun, S.;
 Tennyson, J. HITEMP, the high-temperature molecular spectroscopic database. *Journal of Quantitative Spectroscopy and Radiative Transfer* 2010, *111*, 2139–2150. doi:10.1016/j.jqsrt.2010.05.001.
- 154487.Li, G.; Gordon, I.E.; Rothman, L.S.; Tan, Y.; Hu, S.M.; Kassi, S.; Campargue, A.; Medvedev, E.S.1545Rovibrational Line Lists for Nine Isotopologues of the CO Molecule in the X $^{1}\Sigma^{+}$ Ground Electronic1546State. The Astrophysical Journal Supplement Series 2015, 216, 15. doi:10.1088/0067-0049/216/1/15.
- Hargreaves, R.J.; Gordon, I.E.; Rothman, L.S.; Tashkun, S.A.; Perevalov, V.I.; Lukashevskaya, A.A.;
 Yurchenko, S.N.; Tennyson, J.; Müller, H.S. Spectroscopic line parameters of NO, NO₂, and N₂O
 for the HITEMP database. *Journal of Quantitative Spectroscopy and Radiative Transfer* 2019, 232, 35–53.
 doi:10.1016/J.JQSRT.2019.04.040.
- Hargreaves, R.J.; Gordon, I.E.; Rey, M.; Nikitin, A.V.; Tyuterev, V.G.; Kochanov, R.V.; Rothman, L.S. An
 Accurate, Extensive, and Practical Line List of Methane for the HITEMP Database. *Astrophys. J. Suppl.*2020, 247, 55. doi:10.3847/1538-4365/ab7a1a.
- 90. Kochanov, R.; Gordon, I.; Rothman, L.; Shine, K.; Sharpe, S.; Johnson, T.; Wallington, T.; Harrison, J.;
 Bernath, P.; Birk, M.; Wagner, G.; Le Bris, K.; Bravo, I.; Hill, C. Infrared absorption cross-sections in
 HITRAN2016 and beyond: Expansion for climate, environment, and atmospheric applications. *Journal of Quantitative Spectroscopy and Radiative Transfer* 2019, 230, 172–221. doi:10.1016/J.JQSRT.2019.04.001.
- Karman, T.; Gordon, I.E.; van der Avoird, A.; Baranov, Y.I.; Boulet, C.; Drouin, B.J.; Groenenboom, G.C.;
 Gustafsson, M.; Hartmann, J.M.; Kurucz, R.L.; Rothman, L.S.; Sun, K.; Sung, K.; Thalman, R.; Tran, H.;
 Wishnow, E.H.; Wordsworth, R.; Vigasin, A.A.; Volkamer, R.; van der Zande, W.J. Update of the HITRAN
 collision-induced absorption section. *Icarus* 2019, *328*, 160–175. doi:10.1016/J.ICARUS.2019.02.034.
- Yestimory R.; Gordon, I.; Rothman, L.; Wcisło, P.; Hill, C.; Wilzewski, J. HITRAN Application Programming Interface (HAPI): A comprehensive approach to working with spectroscopic data. *Journal of Quantitative Spectroscopy and Radiative Transfer* 2016, 177, 15–30. Symposium on High Resolution Molecular Spectroscopy (HighRus-2015), Tomsk, Russia, doi:https://doi.org/10.1016/j.jqsrt.2016.03.005.
- 156693.Mikhailenko, S.; Barbe, A.High resolution infrared spectrum of ${}^{16}O_3$: The 3600-43001567cm ${}^{-1}$ range reinvestigated.J. Quant.Spectrosc.Radiat.Transfer2020, 244, 106823.1568doi:https://doi.org/10.1016/j.jqsrt.2019.106823.
- Starikova, E.; Barbe, A.; Tyuterev, V. The v3 bands of ¹⁷O¹⁷O¹⁸O and ¹⁷O¹⁸O¹⁷O ozone isotopomers. J.
 Quant. Spectrosc. Radiat. Transfer **2019**, 232, 87–92. doi:10.1016/j.jqsrt.2019.05.002.
- 95. Barbe, A.; Starikova, E.; De Backer, M.; Tyuterev, V. Analyses of infrared FT spectra of asymmetric ozone isotopologue ¹⁶O¹⁶O¹⁸O in the range 950-3850 cm⁻¹. *J. Quant. Spectrosc. Radiat. Transfer* 2018, 218, 231–247. doi:10.1016/j.jqsrt.2018.06.022.
- 1574 96. Tyuterev, V.; Kochanov, R.; Tashkun, S. Accurate ab initio dipole moment surfaces of ozone: First principle
 1575 intensity predictions for rotationally resolved spectra in a large range of overtone and combination bands.
 1576 J. Chem. Phys. 2017, 146, 064304. doi:10.1063/1.4973977.
- 1577 97. Tyuterev, V.; Barbe, A.; Jacquemart, D.; Janssen, C.; Mikhailenko, S.; Starikova, E. Ab initio predictions and laboratory validation for consistent ozone intensities in the MW, 10 and 5μm ranges. *J. Chem. Phys.* 2019, 1579 150. doi:10.1063/1.5089134.
- 98. Boudon, V.; Champion, J.P.; Gabard, T.; Loëte, M.; Rotger, M.; Wenger, C. Spherical Top Theory and
 Molecular Spectra. In *Handbook of High-Resolution Spectroscopy*; Quack, M.; Merkt, F., Eds.; Wiley: Chichester,
 West Sussex, United Kingdom, 2011; Vol. 3, pp. 1437–1460.

| 1583 | 99. | Wenger, C.; Boudon, V.; Rotger, M.; Sanzharov, J.P.; Champion, J.P. XTDS and SPVIEW: Graphical tools for |
|------|------|--|
| 1584 | | the analysis and simulation of high-resolution molecular spectra. Journal of Molecular Spectroscopy 2008, |
| 1585 | | 251, 102–113. |
| 1586 | 100. | Boudon, V.; Champion, J.P.; Gabard, T.; Loëte, M.; Michelot, F.; Pierre, G.; Rotger, M.; Wenger, C.; Rey, |
| 1587 | | M. Symmetry-adapted tensorial formalism to model rovibrational and rovibronic spectra of molecules |
| 1588 | | pertaining to various point groups. J. Mol. Spectrosc. 2004, 228, 620–634. |
| 1589 | 101. | Ba, Y.A.; Wenger, C.; Surleau, R.; Boudon, V.; Rotger, M.; Daumont, L.; Bonhommeau, D.A.; Tyuterev, V.G.; |
| 1590 | | Dubernet, M.L. MeCaSDa and ECaSDa: Methane and ethene calculated spectroscopic databases for the |
| 1591 | | virtual atomic and molecular data centre. Journal of Quantitative Spectroscopy and Radiative Transfer 2013, |
| 1592 | | 130, 62–68. |
| 1593 | 102. | Person, W.; Krohn, B. Coriolis intensity perturbations of the v_4 band of SF ₆ . J. Mol. Spectrosc. 1983, |
| 1594 | | 98, 229–257. |
| 1595 | 103. | Aldridge, J.; Brock, E.; Filip, H.; Flicker, H.; Fox, K.; Galbraith, H.; Holland, R.; Kim, K.; Krohn, B.; |
| 1596 | | Magnuson, D.; II, W.M.; owell, R.; Patterson, C.; Person, W.; Smith, D.; Werner, G. Measurement and |
| 1597 | | analysis of the infrared-active stretching fundamental (ν_3) of UF ₆ . J. Chem. Phys. 1985 , 83, 34–48. |
| 1598 | 104. | De Roure, D.; Jennings, N.R.; Shadbolt, N.R. The Semantic Grid: A Future e-Science Infrastructure. In Grid |
| 1599 | | Computing: Making the Global Infrastructure a Reality; EPSRC/DTI Core e-Science Programme, 2001; pp. 437 |
| 1600 | | - 470. doi:10.1002/0470867167. |
| 1601 | 105. | Gruber, T. Toward principles for the design of ontologies used for knowledge sharing? International Journal |
| 1602 | | of Human-Computer Studies 1995 , 43, 907–928. doi:10.1006/ijhc.1995.1081. |
| 1603 | 106. | Lavrentiev, N.; Privezentsev, A.; Fazliev, A. Tabular and Graphic Resources in Quantitative Spectroscopy. |
| 1604 | | In Data Analytics and Management in Data Intensive Domains. DAMDID/RCDL 2018. Communications in |
| 1605 | | <i>Computer and Information Science</i> ; Springer, 2019; Vol. 1003, pp. 55–69. doi:10.1007/978-3-030-23584-0_4. |
| 1606 | 107. | Lavrentiev, N.; Privezentsev, A.; Fazliev, A. Applied Ontologies for Managing Graphic Resources in |
| 1607 | | Quantitative Spectroscopy. In Data Analytics and Management in Data Intensive Domains DAMDID/RCDL |
| 1608 | | 2019. Communications in Computer and Information Science; Springer, 2020; Vol. 1223, chapter 6. |
| 1609 | | doi:10.1007/978-3-030-51913-1_6. |
| 1610 | 108. | Millar, T.J.; Bennett, A.; Rawlings, J.M.C.; Brown, P.D.; Charnley, S.B. Gas phase reactions and rate |
| 1611 | 1001 | coefficients for use in astrochemistry - The UMIST ratefile. <i>Astron. Astrophys. Sup.</i> 1991 , <i>87</i> , 585–619. |
| 1612 | 109. | Dubernet, M.L.; Nenadovic, L. SPECTCOL: Spectroscopic and Collisional Data Retrieval. Astrophysics |
| 1613 | 1071 | Source Code Library, record ascl:1111.005, 2011, p. 11005. |
| 1614 | 110. | Ba, Y.A.; Dubernet, M.L. The VAMDC SPECTCOL tool. <i>to be submitted to Atoms</i> 2020 . |
| 1615 | 111. | Srećković, V.A.; Ignjatović, L.M.; Jevremović, D.; Vujčić, V.; Dimitrijević, M.S. Radiative and Collisional |
| 1616 | 111. | Molecular Data and Virtual Laboratory Astrophysics. <i>Atoms</i> 2017 , <i>5</i> , 31. |
| 1617 | 112. | Ignjatovic, L.M.; Sreckovic, V.; Dimitrijevic, M. Photoionization of the alkali molecular ions in geo-cosmical |
| | 112. | plasmas. Contrib. Astron. Obs. Skalnaté Pleso 2020 , 50, 187–192. |
| 1618 | 113. | Marinković, B.P.; Srećković, V.A.; Vujčić, V.; Ivanović, S.; Uskoković, N.; Nešić, M.; Ignjatović, L.M.; |
| 1619 | 115. | Jevremović, D.; Dimitrijević, M.S.; Mason, N.J. BEAMDB and MOLD—Databases at the Serbian Virtual |
| 1620 | | Observatory for Collisional and Radiative Processes. <i>Atoms</i> 2019 , <i>7</i> , 11. |
| 1621 | 114. | Marinković, B.P.; Jevremović, D.; Srećković, V.A.; Vujčić, V.; Ignjatović, L.M.; Dimitrijević, M.S.; Mason, N.J. |
| 1622 | 114. | BEAMDB and MolD – databases for atomic and molecular collisional and radiative processes: Belgrade |
| 1623 | | · · · |
| 1624 | 115 | nodes of VAMDC. The European Physical Journal D 2017, 71. doi:10.1140/epjd/e2017-70814-6. |
| 1625 | 115. | Predojević, B.; Šević, D.; Marinković, B.P.; McEachran, R.P.; Blanco, F.; García, G.; Brunger, M.J. Joint |
| 1626 | | theoretical and experimental study on elastic electron scattering from bismuth. <i>Phys. Rev. A</i> 2020, 101 022704 hi 101102 (Ph. R. A. 101 022704 |
| 1627 | 110 | 101, 032704. doi:10.1103/PhysRevA.101.032704. |
| 1628 | 116. | McEachran, R.P.; Marinković, B.P.; García, G.; White, R.D.; Stokes, P.W.; Jones, D.B.; Brunger, M.J. Integral |
| 1629 | | Cross Sections for Electron–Zinc Scattering over a Broad Energy Range (0.01–5000 eV). <i>Journal of Physical</i> |
| 1630 | 115 | and Chemical Reference Data 2020 , 49, 013102. doi:10.1063/1.5135573. |
| 1631 | 117. | Marinković, B.; Bredehöft, J.; Vujčić, V.; Jevremović, D.; Mason, N. Rosetta Mission: Electron |
| 1632 | | Scattering Cross Sections—Data Needs and Coverage in BEAMDB Database. Atoms 2017, 5, 46. |
| 1633 | | doi:10.3390/atoms5040046. |

119. Denifl, S.; Garcia, G.; Huber, B.A.; Marinković, B.P.; Mason, N.; Postler, J.; Rabus, H.; Rixon, G.; Solovyov,
 A.V.; Suraud, E.; Yakubovich, A.V. Radiation damage of biomolecules (RADAM) database development:

current status. Journal of Physics: Conference Series 2013, 438, 012016. doi:10.1088/1742-6596/438/1/012016.

- Bartschat, K.; Zatsarinny, O. Benchmark calculations of atomic data for plasma and lighting applications.
 Plasma Sources Science and Technology 2011, 20, 024012. doi:10.1088/0963-0252/20/2/024012.
- 121. Nina, A.; Radovanovic, M.; Srećković, V. Integrations of satellite and ground-based observations and multi-disciplinarity in research and prediction of different types of hazards in Solar system, Book of abstracts;
 1644 Geographical Institute "Jovan Cvijić" of Serbian Academy of Sciences and Arts, 2019, Belgrade, 2019.
- 1645 122. Baratta, G.A.; Domingo, M.; G., F.; Leto, G.; Palumbo, M.E.; Satorre, M.A.; Strazzulla, G. Ion irradiation of 1646 CH4-containing icy mixtures. *Nuclear Instruments and Methods in Physics Section B* **2003**, 209, 283.
- 1647 123. Leto, G.; Baratta, G.A. Ly-alpha photon induced amorphization of Ic water ice at 16 Kelvin. Effects and 1648 quantitative comparison with ion irradiation. *A&A* **2003**, *397*.
- 124. Tennyson, J.; Yurchenko, S.N. ExoMol: molecular line lists for exoplanet and other atmospheres. *M. N. R. A. S.* 2012, 425, 21–33. doi:10.1111/j.1365-2966.2012.21440.x.
- 1051125.Tennyson, J.; Hill, C.; Yurchenko, S.N. Data structures for ExoMol: Molecular line lists for exoplanet1052and oth er atmospheres.6th international conference on atomic and molecular data and their1053applications ICAMDATA-2012. AIP, New York, 2013, Vol. 1545, AIP Conference Proceedings, pp. 186–195.1054doi:10.1063/1.4815853.
- 126. Tennyson, J.; Yurchenko, S.N.; Al-Refaie, A.F.; Barton, E.J.; Chubb, K.L.; Coles, P.A.; Diamantopoulou, S.;
 Gorman, M.N.; Hill, C.; Lam, A.Z.; Lodi, L.; McKemmish, L.K.; Na, Y.; Owens, A.; Polyansky, O.L.; Rivlin,
- T.; Sousa-Silva, C.; Underwood, D.S.; Yachmenev, A.; Zak, E. The ExoMol database: molecular line lists for
 exoplanet and other hot atmospheres. *J. Mol. Spectrosc.* 2016, 327, 73–94. doi:10.1016/j.jms.2016.05.002.
- 127. Tennyson, J.; Yurchenko, S.N.; abd V. H. J. Clark and K. L. Chubb, A.F.A.R.; Conway, E.K.; Dewan, A.;
 Gorman, M.N.; Hill, C.; Lynas-Gray, A.E.; Mellor, T.; McKemmish, L.K.; Owens, A.; Polyansky, O.L.;
 Semenov, M.; Somogyi, W.; Tinetti, G.; y, A.U.; Waldmann, I.; Wang, Y.; Wright, S.; Yurchenko, O.P. The
 2020 release of the ExoMol database: molecular line lists for exoplanet and other hot atmospheres. *J. Quant. Spectrosc. Radiat. Transfer* 2020, 255, 107228. doi:10.1016/j.jqsrt.2020.107228.
- 1664 128. Lacis, A.A.; Oinas, V. J. Geophys. Res. 1991, 96, 9027.
- 129. Bernath, P.F. MoLLIST: Molecular Line Lists, Intensities and Spectra. J. Quant. Spectrosc. Radiat. Transfer
 2020, 240, 106687. doi:10.1016/j.jqsrt.2019.106687.
- 130. Hill, C.; Dubernet, M.L.; Endres, C.; Karwasz, G.; Marinković, B.; Marquart, T.; Heinola, K.; Zwolf, C.M.;
 Moreau, N. Classification of Processes in Plasma Physics. Technical Report INDC(NDS)-0812, IAEA, 2020.
- 131. Biémont, E.; Palmeri, P.; Quinet, P. A new database of astrophysical interest. *Astrophys. Space Sci.* 1999, 635, 269–270.
- 132. Quinet, P.; Palmeri, P.; Biémont, E.; McCurdy, M.; Rieger, G.; Pinnington, E.; Wickliffe, M.; Lawler, J.
 Experimental and theoretical lifetimes, branching fractions and oscillator strengths in Lu II. M. N. R. A. S.
 1973 1999, 307, 934.
- 133. Quinet, P.; Palmeri, P.; Biémont, E.; Li, Z.; Zhang, Z.; Svanberg, S. Radiative lifetime measurements and
 transition probability calculations in lanthanide ions. *J. Alloy. Compd.* 2002, 344.
- 134. Rahman, M.; Krishnakumar, E. Absolute partial and total electron ionization cross sections of uracil. *Int. J.* 1677 Mass Spetrom 2015, 392, 145–153. doi:10.1016/j.ijms.2015.10.003.
- 135. Rahman, M.; Krishnakumar, E. Electron ionization of DNA bases. J. Chem. Phys. 2016, 144, 161102.
 doi:10.1063/1.4948412.
- 136. Tadsare, V. Dissociative electron attachment to organic molecules. PhD thesis, Tata Institute of Fundamental
 Research, TIFR, Mumbai, India, 2018.
- 137. Sinha, N.; Gupta, D.; Antony, B. Electron impact ionisation cross sections for complex molecules. *J. Phys. B: At. Mol. Opt. Phys.* 2019, *52*, 145202. doi:10.1088/1361-6455/ab215a.
- 138. Modak, P.; Antony, B. Electron scattering from FO. J. Phys. B: At. Mol. Opt. Phys. 2019, 52, 095202.
 doi:10.1088/1361-6455/ab13d2F.

- 139. Nahar, S.; Antony, B. Review: Positron scattering from atoms and molecules. *Atoms* 2020, *8*, 29.
 doi:10.3390/atoms8020029.
- 140. Sinha, N.; Sahoo, A.; Antony, B. Positron scattering from pyridine and pyrimidine. J. Phys. Chem. A 2020, 124, 5147–5156. doi:10.1021/acs.jpca.0c02575.
- Modak, P.; Antony, B. Photoionization of CO using R-matrix theory. *Astrophys. J.* 2019, *887*, 262.
 doi:10.3847/1538-4357/ab5583.
- 142. Modak, P.; Antony, B. Probing photon interaction with H2O and D2O. J. Phys. B: At. Mol. Opt. Phys. 2020,
 53, 045202. doi:10.1088/1361-6455/ab5904.
- 143. Kwon, D.H.; Savin, D.W. Electron-impact ionization of P-like ions forming Si-like ions. *ApJ* 2014, 784:13, 1–7.
 doi:10.1088/0004-637X/784/1/13.
- 144. Kwon, D.H.; Savin, D.W. Effects of configuration interaction for dielectronic recombination of Na-like ions forming Mg-like ions. *ApJ* 2011, 734:2, 1–7. doi:10.1088/0004-637X/734/1/2.
- 145. Kim, D.S.; Kwon, D.H. Theoretical photoionization spectra for Mg-isoelectronic Cl⁵⁺ and Ar⁶⁺ ions. J.
 Phys. B: At. Mol. Opt. Phys. 2015, 48:105004, 1–11. doi:10.1088/0953-4075/48/10/105004.
- 146. Zhang, D.H.; Kwon, D.H. Theoretical electron-impact ionization of W¹⁷⁺ forming W¹⁸⁺. J. Phys. B: At.
 Mol. Opt. Phys. 2014, 47:075202, 1–6. doi:10.1088/0953-4075/47/7/075202.
- 1702 147. Kwon, D.H. Dielectronic recombination of lowly charged tungsten ions W^{q+} (q = 5 10). J. Quant. 1703 Spectrosc. Radiat. Transfer **2018**, 208, 64–70. doi:10.1016/j.jqsrt.2018.01.005.
- 148. Chai, K.B.; Kwon, D.H. Optical emission spectroscopy and collisional-radiative modeling for
 low temperature Ar plasmas. J. Quant. Spectrosc. Radiat. Transfer 2019, 227, 136–144.
 doi:10.1016/j.jqsrt.2019.02.015.
- 149. Ralser, S.; Postler, J.; Harnisch, M.; Ellis, A.M.; Scheier, P. Extracting cluster distributions from mass spectra: IsotopeFit. *International journal of mass spectrometry* 2015, *379*, 194–199. doi:10.1016/j.ijms.2015.01.004.
- 1709 150. Scheier, P.; Märk, T. Doubly charged argon clusters and their critical size. *The Journal of chemical physics* 1710 1987, *86*, 3056–3057. doi:10.1063/1.452013.
- 151. Schöbel, H.; Bartl, P.; Leidlmair, C.; Denifl, S.; Echt, O.; Märk, T.; Scheier, P. High-resolution mass
 spectrometric study of pure helium droplets, and droplets doped with krypton. *The European Physical Journal D* 2011, 63, 209–214. doi:10.1140/epjd/e2011-10619-1.
- 1714 152. Regandell, S.; Marquart, T.; Piskunov, N. Inside a VAMDC data node putting standards into practical software. *Physica Scripta* 2018, 93, 035001, [arXiv:astro-ph.IM/1803.09217]. doi:10.1088/1402-4896/aaa268.
 1716 153. Zwölf, C.M.; Moreau, N.; Dubernet, M.L. New model for datasets citation and extraction
- 1716 153. Zwölf, C.M.; Moreau, N.; Dubernet, M.L. New model for datasets citation and extraction
 reproducibility in VAMDC. *Journal of Molecular Spectroscopy* 2016, 327, 122–137, [arXiv:cs.DL/1606.00405].
 1718 doi:10.1016/j.jms.2016.04.009.
- 154. Walton, N.; Astrogrid Consortium. Meeting the User Science Challenge for a Virtual Universe. Toward an
 International Virtual Observatory; Quinn, P.J.; Górski, K.M., Eds., 2004, p. 187. doi:10.1007/10857598_29.
- 1721 155. Moreau, N.; Zwolf, C.M.; Ba, Y.A.; Richard, C.; Boudon, V.; Dubernet, M.L. The VAMDC Portal as a Major 1722 Enabler of Atomic and Molecular Data Citation. *Galaxies* **2018**, *6*, 105. doi:10.3390/galaxies6040105.
- 1723156.Taylor, M.B.; Boch, T.; Taylor, J.SAMP, the Simple Application Messaging Protocol: Letting1724applications talk to each other. Astronomy and Computing 2015, 11, 81–90, [arXiv:astro-ph.IM/1501.01139].1725doi:10.1016/j.ascom.2014.12.007.
- 157. Heller, S.; McNaught, A.; Pletnev, I.; Stein, S.; Tchekhovskoi, D. InChI, the IUPAC International Chemical
 Identifier. *J Cheminform.* 2015, pp. 7–23. doi:10.1186/s13321-015-0068-4.
- 1728 158. Zwölf, C.; Moreau, N.; Yaya-Awa, B.; Dubernet, M.L. Implementing in the VAMDC the New Paradigms for
 1729 Data Citation from the Research Data Alliance. *Data Science Journal* 2018, 1, 4. doi:10.5334/dsj-2019-004.
- 159. Rey, M.; Nikitin, A.V.; Babikov, Y.L.; Tyuterev, V.G. TheoReTS An information system for theoretical spectra based on variational predictions from molecular potential energy and dipole moment surfaces. J. Mol. Spectrosc. 2016, 327, 138–158. doi:10.1016/j.jms.2016.04.006.
- 1733160.Huang, X.; Schwenke, D.W.; Lee, T.J. Quantitative validation of Ames IR intensity and new line lists1734for ${}^{32/33/34}S^{16}O_2$, ${}^{32}S^{18}O_2$ and ${}^{16}O^{32}S^{18}O$. J. Quant. Spectrosc. Radiat. Transfer 2019, 225, 327 336.1735doi:10.1016/j.jqsrt.2018.11.039.
- 161. Owens, A.; Yachmenev, A.; Tennyson, J.; Thiel, W.; Yurchenko, S.N. ExoMol Molecular line lists XXIX:
 The rotation-vibration spectrum of methyl chloride up to 1200 K. *M. N. R. A. S.* 2018, 479, 3002–3010.
 doi:10.1093/mnras/sty1542.

- Rey, M.; Chizhmakova, I.; Nikitin, A.; Tyuterev, V. Understanding global infrared opacity and hot bands of greenhouse molecules with low vibrational modes from first-principles calculations: The case of CF₄. *Phys. Chem. Chem. Phys.* 2018, 20, 21008–21033. doi:10.1039/c8cp03252a.
- 163. Egorov, O.; Nikitin, A.; Rey, M.; Rodina, A.; Tashkun, S.; Tyuterev, V. Global modeling of NF3 line
 positions and intensities from far to mid-infrared up to 2200 cm-1. *J. Quant. Spectrosc. Radiat. Transfer* 2019,
 239, 106668. doi:10.1016/j.jqsrt.2019.106668.
- 1745 164. Rey, M.; Nikitin, A.V.; Tyuterev, V.G. Accurate Theoretical Methane Line Lists in the Infrared up to 3000 K 1746 and Quasi-continuum Abs orption/Emission Modeling for Astrophysical Applications. *ApJ* **2017**, *847*, 105.
- 1747165.Yurchenko, S.N.; Amundsen, D.S.; Tennyson, J.; Waldmann, I.P. A hybrid line list for CH_4 and hot methane1748continuum . A & A 2017, 605, A95. doi:10.1051/0004-6361/201731026.
- 1749 166. Wong, A.; Bernath, P.; Rey, M.; Nikitin, A.; Tyuterev, V. Atlas of Experimental and Theoretical High-temperature Methane Cross Sections from T = 295 to 1000 K in the Near-infrared. *Astrophys.*1751 J. Suppl. 2019, 240. doi:10.3847/1538-4365/aaed39.
- 167. Erard, S.; Cecconi, B.; Le Sidaner, P.; Berthier, J.; Henry, F.; Molinaro, M.; Giardino, M.; Bourrel, N.; André, N.; Gangloff, M.; et al.. The EPN-TAP protocol for the Planetary Science Virtual Observatory. *Astronomy* 1754 and Computing 2014, 7-8, 52–61. doi:10.1016/j.ascom.2014.07.008.
- 1755168.van der Tak, F.F.S.; Lique, F.; Faure, A.; Black, J.H.; van Dishoeck, E.F. The Leiden Atomic and
Molecular Database (LAMDA): Current Status, Recent Updates, and Future Plans. Atoms 2020, 8, 15.
doi:10.3390/atoms8020015.
- 169. Endres, C.P.; Martin-Drumel, M.A.; Zingsheim, O.; Bonah, L.; Pirali, O.; Zhang, T.; Sánchez-Monge, Á.;
 Möller, T.; Wehres, N.; Schilke, P.; McCarthy, M.C.; Schlemmer, S.; Caselli, P.; Thorwirth, S. SOLEIL and
 ALMA views on prototypical organic nitriles: C₂H₅CN. *J. Mol. Spectrosc.* 2020, *submitted*.
- 170. Möller, T.; Endres, C.; Schilke, P. eXtended CASA Line Analysis Software Suite (XCLASS). A&A 2017,
 598, A7. doi:10.1051/0004-6361/201527203.
- 1763 171. Möller, T.; Bernst, I.; Panoglou, D.; Muders, D.; Ossenkopf, V.; Röllig, M.; Schilke, P. Modeling
 and Analysis Generic Interface for eXternal numerical codes (MAGIX). A&A 2013, 549, A21.
 doi:10.1051/0004-6361/201220063.
- Moscadelli, L.; Rivilla, V.M.; Cesaroni, R.; Beltrán, M.T.; Sánchez-Monge, Á.; Schilke, P.; Mottram, J.C.;
 Ahmadi, A.; Allen, V.; Beuther, H.; Csengeri, T.; Etoka, S.; Galli, D.; Goddi, C.; Johnston, K.G.; Klaassen,
 P.D.; Kuiper, R.; Kumar, M.S.N.; Maud, L.T.; Möller, T.; Peters, T.; Van der Tak, F.; Vig, S. The feedback of an
 HC HII region on its parental molecular core. The case of core A1 in the star-forming region G24.78+0.08.
 A&A 2018, 616, A66. doi:10.1051/0004-6361/201832680.
- 1771 173. Dimitrijević, M.S.; Sahal-Bréchot, S. On the Application of Stark Broadening Data Determined with a
 1772 Semiclassical Perturbation Approach. *Atoms* 2014, 2, 357–377.
- 1773 174. Dreizler, S. HST Spectroscopy of PG 1159 Stars: the Boundary of the GW VIR Instability Strip. *Baltic* 1774 Astronomy 1998, 7, 71–82.
- 1775. Dojčinović, I.P.; Trklja, N.; Tapalaga, I.; Purić, J. Investigation of Stark line broadening within
 1776 spectral series of potassium and copper isoelectronic sequences. *M. N. R. A. S.* 2019, 489, 2997–3002.
 1777 doi:10.1093/mnras/stz2367.
- 1778 176. Lavrentyev, N.; Makogon, M.; Fazliev, A. Comparison of the HITRAN and GEISA Spectral Databases
 Taking into Account the Restriction on Publication of Spectral Data. *Atmospheric and Oceanic Optics* 2011, 24, 436–451. doi:10.1134/S1024856011050113.
- 177. Wilkinson, M.D.; Dumontier, M.; Aalbersberg, I.J.; Appleton, G.; Axton, M.; Baak, A.; Blomberg, N.;
 Boiten, J.W.; da Silva Santos, L.B.; Bourne, P.E.; Bouwman, J.; Brookes, A.J.; Clark, T.; Crosas, M.; Dillo, I.;
 Dumon, O.; Edmunds, S.; Evelo, C.T.; Finkers, R.; Gonzalez-Beltran, A.; Gray, A.J.G.; Groth, P.; Goble, C.;
 C. il. J.G. H. in J. (if Henry Mathematical Action of the problem of the proble
- Grethe, J.S.; Heringa, J.; 't Hoen, P.A.C.; Hooft, R.; Kuhn, T.; Kok, R.; Kok, J.; Lusher, S.J.; Martone, M.E.; Mons, A.; Packer, A.L.; Persson, B.; Rocca-Serra, P.; Roos, M.; van Schaik, R.; Sansone, S.A.; Schultes, E.;
- Sengstag, T.; Slater, T.; Strawn, G.; Swertz, M.A.; Thompson, M.; van der Lei, J.; van Mulligen, E.; Velterop,
 J.; Waagmeester, A.; Wittenburg, P.; Wolstencroft, K.; Zhao, J.; Mons, B. The FAIR Guiding Principles for
- scientific data management and stewardship. *Scientific Data* **2016**, *3*, 160018. doi:10.1038/sdata.2016.18.
- 1789 178. Lavrentiev, N.; Rodimova, O.; Fazliev, A. Systematization of published scientific graphics characterizing
 the water vapor continuum absorption: I. Publications of 1898-1980. 24-th International Symposium on
 Atmosperic and Oceanic Optics: Atmopheric Physics, 2018. doi:10.1117/12.2504325.

- 1792 179. Lavrentiev, N.; Rodimova, O.; Fazliev, A. Systematization of graphically plotted published spectral functions of weakly bound water complexes. 22-nd International Symposium on Atmosperic and Oceanic Optics: Atmopheric Physics, 2016. doi:10.1117/12.2249159.
- 1795 180. Laverick, M.; Lobel, A.; Merle, T.; Royer, P.; Martayan, C.; David, M.; Hensberge, H.; Thienpont, E. The
 Belgian repository of fundamental atomic data and stellar spectra (BRASS). I. Cross-matching atomic
 1797 databases of astrophysical interest. *A&A* 2018, *612*, A60. doi:10.1051/0004-6361/201731933.
- 1798 181. See http://dataosu.obs-besancon.fr.
- 182. Atherton, C.J.; Barton, T.; Basney, J.; Broeder, D.; Costa, A.; van Daalen, M.; Dyke, S.; Elbers, W.; Enell,
 C.F.; Fasanelli, E.M.V.; Fernandes, J.; Florio, L.; Gietz, P.; Groep, D.L.; Junker, M.B.; Kanellopoulos, C.;
 Kelsey, D.; Kershaw, P.; Knapic, C.; Kollegger, T.; Koranda, S.; Linden, M.; Marinic, F.; Matyska, L.;
 Nyrönen, T.H.; Paetow, S.; Paglione, L.A.D.; Parlati, S.; Phillips, C.; Prochazka, M.; Rees, N.; Short, H.;
 Stevanovic, U.; Tartakovsky, M.; Venekamp, G.; Vitez, T.; Wartel, R.; Whalen, C.; White, J.; Zwölf, C.M.
 Federated Identity Management for Research Collaborations. Standard, Research Data Alliance, 2019.
 doi:10.5281/zenodo.1307551.
- 183. Zwölf, C.M.; Rixon, G. Authentication, Authorisation and Accounting strategy. Technical delivrable,
 VAMDC Consortium, 2015. doi:10.5281/zenodo.3936606.
- 184. Wittenburg, P.; Hellström, M.; Zwölf, C.M.; Abroshan, H.; Asmi, A.; Di Bernardo, G.; Couvreur, D.; Gaizer,
 T.; Holub, P.; Hooft, R.; Häggström, I.; Kohler, M.; Koureas, D.; Kuchinke, W.; Milanesi, L.; Padfield,
 J.; Rosato, A.; Staiger, C.; van Uytvanck, D.; Weigel, T. Persistent identifiers: Consolidated assertions.
 Standard, Research Data Alliance, 2017. doi:10.5281/zenodo.1116189.
- 185. Collins, S.; Genova, F.; Harrower, N.; Hodson, S.; Jones, S.; Laaksonen, L.; Mietchen, D.; Petrauskaité, R.;
 Wittenburg, P. Turning FAIR into reality Final report and action plan from the European Commission
 expert group on FAIR data. Report, Publications Office of the European Union, 2018. doi:10.2777/1524.
- 186. Berners-Lee, T.; Hendler, J.; Lassila, O. Toward principles for the design of ontologies used for knowledge
 sharing. *The Semantic Web* 2001, 43, 907–928.
- 1817187.Group, W.O.W.OWL 2 Web Ontology Language Document Overview, W3C Recommendation 271818October 2009.The World Wide Web Consortium (W3C), https://www.w3.org/, 1 ed., 2009.1819http://www.w3.org/TR/2009/REC-owl2-overview-20091027/.
- 188. Privezentsev, A.; Tsarkov, D.; Fazliev, A.; Tennyson, J. Computed Knowledge Base for Description of
 Information Resources of Water Spectroscopy. 7th International Workshop on OWL: Experiences and
 Directions (OWLED 2010), 2010.
- 189. Fazliev, A.; Privezentsev, A.; Tsarkov, D.; Tennyson, J. Ontology-Based Content Trust Support of Expert Information Resources in Quantitative Spectroscopy. In *Knowledge Engineering and the Semantic Web, Communications in Computer and Information Science*; Springer, 2013; Vol. 394, pp. 15–28. doi:10.1007/978-3-642-41360-5_2.
- 190. Voronina, V.; Privezentsev, A.; Tsarkov, D.; Fazliev, A. An Ontological Description of States and Transitions
 in Quantitative Spectroscopy. XX-th International Symposium on Atmospheric and Ocean Optics:
 Atmospheric Physics, 2014. doi:10.1117/12.2075512.
- 191. Akhlestin, A.; Lavrentiev, N.; Rodimova, O.; Fazliev, A. The continuum absorption: trust assessment
 of published graphical information. 25-th International Symposium on Atmospheric and Ocean Optics:
 Atmospheric Physics, 2019. doi:10.1117/12.2541741.
- ¹⁸³³ © 2020 by the authors. Submitted to *Atoms* for possible open access publication under the terms and conditions
 ¹⁸³⁴ of the Creative Commons Attribution (CC BY) license (http://creativecommons.org/licenses/by/4.0/).