

Dust-to-Gas and Refractory-to-Ice Mass Ratios of Comet 67P/Churyumov-Gerasimenko from Rosetta Observations

Mathieu Choukroun, Kathrin Altwegg, Ekkehard Kührt, Nicolas Biver, Dominique Bockelée-Morvan, Joanna Drążkowska, Alain Hérique, Martin Hilchenbach, Raphael Marschall, Martin Pätzold, et al.

► To cite this version:

Mathieu Choukroun, Kathrin Altwegg, Ekkehard Kührt, Nicolas Biver, Dominique Bockelée-Morvan, et al.. Dust-to-Gas and Refractory-to-Ice Mass Ratios of Comet 67P/Churyumov-Gerasimenko from Rosetta Observations. Journal Space Science Reviews, 2020, 10.1007/s11214-020-00662-1. hal-03021621

HAL Id: hal-03021621 https://hal.science/hal-03021621

Submitted on 29 Aug 2021

HAL is a multi-disciplinary open access archive for the deposit and dissemination of scientific research documents, whether they are published or not. The documents may come from teaching and research institutions in France or abroad, or from public or private research centers. L'archive ouverte pluridisciplinaire **HAL**, est destinée au dépôt et à la diffusion de documents scientifiques de niveau recherche, publiés ou non, émanant des établissements d'enseignement et de recherche français ou étrangers, des laboratoires publics ou privés.



Distributed under a Creative Commons Attribution 4.0 International License



Dust-to-Gas and Refractory-to-Ice Mass Ratios of Comet 67P/Churyumov-Gerasimenko from Rosetta Observations

Mathieu Choukroun¹ · Kathrin Altwegg² · Ekkehard Kührt³ · Nicolas Biver⁴ · Dominique Bockelée-Morvan⁴ · Joanna Drążkowska⁵ · Alain Hérique⁶ · Martin Hilchenbach⁷ · Raphael Marschall⁸ · Martin Pätzold⁹ · Matthew G.G.T. Taylor¹⁰ · Nicolas Thomas²

Received: 17 May 2019 / Accepted: 19 March 2020 / Published online: 8 April 2020 © The Author(s) 2020

Abstract This chapter reviews the estimates of the dust-to-gas and refractory-to-ice mass ratios derived from *Rosetta* measurements in the lost materials and the nucleus of 67P/Churyumov-Gerasimenko, respectively. First, the measurements by *Rosetta* instruments are described, as well as relevant characteristics of 67P. The complex picture of the activity of 67P, with its extreme North-South seasonal asymmetry, is presented. Individual estimates of the dust-to-gas and refractory-to-ice mass ratios are then presented and compared, showing wide ranges of plausible values. *Rosetta*'s wealth of information suggests that estimates of the dust-to-gas mass ratio made in cometary comae at a single point in time may not be fully representative of the refractory-to-ice mass ratio within the cometary nuclei being observed.

Keywords Comets · 67P/Churyumov-Gerasimenko · Rosetta · Dust-to-gas ratio · Refractory-to-Ice mass ratio

Comets: Post 67P / Churyumov-Gerasimenko Perspectives Edited by Nicolas Thomas, Björn Davidsson, Laurent Jorda, Ekkehard Kührt, Raphael Marschall, Colin Snodgrass and Rafael Rodrigo

M. Choukroun mathieu.choukroun@jpl.nasa.gov

- ¹ Jet Propulsion Laboratory, California Institute of Technology, Pasadena, CA, USA
- ² University of Bern, Bern, Switzerland
- ³ DLR Institute of Planetary Research, Berlin, Germany
- ⁴ Observatoire de Paris-Meudon, Meudon, France
- ⁵ Ludwig Maximilian University of Munich, Munich, Germany
- ⁶ Université Grenoble Alpes, CNRS, CNES, IPAG, Grenoble, France
- ⁷ Max Planck Institute, Göttingen, Germany
- ⁸ Southwest Research Institute, Boulder, CO, USA
- ⁹ RIU-Planetary Research at University of Köln, Köln, Germany
- ¹⁰ ESA ESTEC, Noordwijk, Netherlands

1 Introduction

Comets are believed to be the least processed remnants of the early days of the outer Solar System because their low gravity prevented high internal pressure, and their birth place in the outer protosolar disk (with low mass densities and moderate Kepler velocities) only led to moderate modifications by collisions after their formation. Comets consist of a mixture of refractory materials in the classical sense (minerals), an organic "soup" that ranges from simple molecules more volatile than water ice, such as methane and methanol, to heavy and refractory molecules such as kerogen-like insoluble organic matter (IOM), and a number of frozen volatiles (ices) like H₂O, CO₂, CO, H₂S, NH₃, and multiple other minor species (Bockelée-Morvan et al. 2004; Mumma and Charnley 2011; Bockelée-Morvan and Biver 2017). Comet nuclei have a very low density/high porosity (Weissman et al. 2004; Weissman and Lowry 2008; Preusker et al. 2017), and the few samples available on Earth that likely originate from comets (chondritic-porous interplanetary dust particles, ultra-carbonaceous Antarctica micro-meteorites), as well as grains collected in the coma of 81P/Wild by the Stardust mission, all exhibit a very fine-grained texture (Joswiak et al. 2017). These compositional and physical characteristics point to a rather slow and gentle accretion under cold conditions $\ll 100$ K, i.e. at large heliocentric distances within the protosolar disk.

The relative proportions of ices and refractory materials within comet nuclei (the refractory-to-ice mass ratio) is important to trace how and where these objects formed and evolved early on. So far it is unclear if ice and refractories are mixed on a microscopic scale, where ice forms an ice mantle around µm-sized dust grains as suggested for the condensation sequence in a molecular cloud or the interstellar medium, or if mixing takes place at a "macroscopic" scale, i.e. independent ice grains and refractory grains mixed together, most likely in the outer disk, or a combination of both. The refractory-to-ice ratio is one indirect clue to address this, in combination with the composition of outgassed materials and refractories. It may help discriminate between comet formation models (Weissman and Lowry 2008).

Comet formation processes are still a subject of intensive research and no fully selfconsistent model is available yet. Dust delivered to the protosolar nebula from the interstellar medium was sub- µm to µm-sized. To form comet parent bodies (planetesimals), cometary dust had to accrete over many orders in magnitude in size. Dust coagulation models are based on collisional properties derived from laboratory experiments, which have been recently summarized by Blum (2018). Most of these experiments have been performed using silicate dust aggregates, which bounce at collision speeds of $\Delta v \sim 1$ cm/s and fragment at $\Delta v \sim 1$ m/s. This would suggest that no silicate aggregates larger than mm-sized were able to grow via this process (Zsom et al. 2010). Experiments including water ice suggested that it is considerably stickier, as the icy aggregates only fragment at $\Delta v \sim 10$ m/s (Aumatell and Wurm 2014; Gundlach and Blum 2014) consistent with earlier predictions of numerical models (Wada et al. 2011). However, more recent work suggests that the tensile strength of icy aggregates is lower than expected at low temperatures (Gundlach et al. 2018; Musiolik and Wurm 2019). Nevertheless, the potential impact of the refractory-to-ice ratio on the sticking properties of mixtures between ices and refractories has not been addressed by laboratory experiments to date.

Numerical experiments focused on global redistribution of dust in the protosolar disk showed that if the aggregate fragmentation threshold indeed depends on the refractory-to-ice ratio, a pile-up of solids inside of the water snow line could be triggered and planetesimals may preferentially form just outside of the snow line, where icy aggregates can grow and accumulate (Drążkowska and Alibert 2017; Schoonenberg and Ormel 2017). However, even

if the icy dust sticks very efficiently, its direct growth to km-sized bodies seems unlikely, as the growing aggregates are removed from the outer parts of the disk by inward drift (Krijt et al. 2016; Homma and Nakamoto 2018). The most widely accepted scenario of planetesimal formation is a multifaceted process, in which the µm-sized dust first grows to mmto cm-sized aggregates that subsequently undergo so-called streaming instability, forming overdense filaments that collapse to km-sized, gravitationally bound objects (Drążkowska and Dullemond 2014; Johansen et al. 2014; Lorek et al. 2018). The refractory-to-ice ratio of comets formed in this scenario would reflect that of dust aggregates participating in the streaming instability, expected from one model in the range 3-9 (Lorek et al. 2016).

The refractory-to-ice ratio has a most direct impact on the thermal properties and activity of comet nuclei. Outgassing of cometary materials is driven by sublimation of ices (H₂O and CO/CO₂ mainly), mostly from subsurface layers, which in turn accelerates particles ("dust") as they leave the nucleus. These "dust" particles may be only composed of refractory materials, or may also contain ice. In the remainder of the manuscript, we refer to ice-free particles as "dry dust". The relative proportions of ice and dust in the near-surface of the nucleus directly impact its thermal properties, as the filling of pores by water ice, either primordial or due to recondensation of sublimated ice from below, would increase the thermal conductivity of this environment, easing propagation of heat from the Sun to greater depths and mobilization of ices (Prialnik et al. 2004, 2008).

For comets observed to date, the dust-to-gas ratio that can be measured in the coma was assumed to be directly representative of the refractory-to-ice ratio within the nucleus. The dust-to-gas ratio in the coma of 1P/Halley was first determined as 1.3-3 (McDonnell et al. 1991), although a re-evaluation of the dust size distribution (Levasseur-Regourd et al. 1999) suggests much larger dust-to-gas ratio values (Fulle et al. 2000). The dust-to-gas ratio of 9P/Tempel is greater than 1 (Küppers et al. 2005). However, these estimates were derived from observations acquired at a single time along their orbit. ESA's *Rosetta* mission (Glassmeier et al. 2007) escorted comet 67P/Churyumov-Gerasimenko (hereafter 67P) through 2014-2016, and was equipped with a comprehensive suite of instruments to survey the comet surface, its interior, its activity, and evolution over time. Thus, *Rosetta* provided the first opportunity to investigate dust-to-gas and refractory-to-ice mass ratios from up close, with multiple measurements, over an extended period of time. This review summarizes pertinent results obtained to date, their uncertainties, and potential ways to investigate this in the future.

2 67P as Seen by *Rosetta*

2.1 General Characteristics

67P/Churyumov-Gerasimenko, named after the two astronomers who discovered it in 1969, is a Jupiter-Family Comet (JFC). As such, its elliptical orbit around the Sun (current orbital period 6.44 years, perihelion distance 1.24 AU, aphelion distance 5.68 AU) is controlled by gravitational interactions with the largest planet of our Solar System. Dynamical models retracing the history of 67P's orbit have shown that a close encounter with Jupiter in 1959 injected it into its current orbit, only 9 revolutions before the arrival of *Rosetta* (Krolikowska 2003; Groussin et al. 2007; Maquet 2015). However, these dynamical history computations also showed that the evolution of 67P's orbit is highly chaotic. This stochastic source of uncertainty prevents from determining whether 67P was injected into the inner Solar System for the first time after the 1959 encounter with Jupiter, or if it could have further evolved

as a JFC in the inner Solar System before that, possibly with an even closer perihelion distance than now. Nevertheless, all dynamical models agree that 67P's orbit must have been controlled by Jupiter for thousands of years, hence suggesting that it is a relatively evolved comet.

Despite 67P having likely passed through the inner Solar System multiple times in its geologically recent past, the volatiles emitted by its nucleus are consistent with their original ices being formed from outer protosolar disk and perhaps presolar materials, see hereafter and the review by Hoppe et al. (2018). Indeed, 67P exhibits the highest D/H ratio measured to date in cometary water (Altwegg et al. 2015), suggesting significant incorporation of outer protosolar disk materials. The abundances of highly volatile molecules like N₂ (Rubin et al. 2015) and O₂ (Bieler et al. 2015a, 2015b), and noble gases like Ar (Balsiger et al. 2015), are consistent with formation at extremely low temperatures found in the Kuiper Belt and beyond. The presence of sulfur allotropes and other sulfur-bearing molecules (Calmonte et al. 2016) is consistent with their formation via radiolytic processes in the presolar cloud and/or the outer protosolar disk, as shown in laboratory experiments (Mahjoub et al. 2017), prior to their incorporation in 67P. The isotopic composition of sulfur-bearing molecules (Calmonte et al. 2017) furthermore suggests a significant contribution of materials extraneous to the solar nebula. Thus, 67P appears to still retain at present-day the primordial presolar/protosolar materials from which it formed.

The 67P nucleus, revealed by the *Rosetta* mission's Optical, Spectroscopic, Infrared Remote Imaging System, OSIRIS (Keller et al. 2007), has a striking bilobate structure (Sierks et al. 2015) with a stable spin axis and strong seasonal characteristics. The high obliquity of 67P results in significant differences in insolation between the northern and southern "hemispheres" (Keller et al. 2015; Jorda et al. 2016; Keller et al. 2017). The southern regions experienced a relatively short summer around perihelion in August 2015 (with equinoxes on May 2015 and March 2016). Although the 67P spin orientation is stable, its rotation period changes over time owing to sublimation-induced torques (Kramer et al. 2018; Kramer and Läuter 2019). Hirabayashi et al. (2016) computed the stresses required to propagate a hundred-meters-long crack between the two lobes to the extent of splitting the nucleus, and found that the rotation period would need to reach values as low as ~ 7 hrs. If the rotation period maintains its linear decrease with every orbit, it would take ~ 15 orbits, almost 100 years, for 67P to reach the point where it may split into two (provided that no catastrophic events occur before that).

67P exhibits a low surface albedo $\sim 4\%$ (Sierks et al. 2015), is dominated by organic materials (Capaccioni et al. 2015; Quirico et al. 2016; Bardyn et al. 2017; Fray et al. 2017) and has an extremely high porosity (Ciarletti et al. 2015; Kofman et al. 2015; Hérique et al. 2016; Pätzold et al. 2016, 2019). These compositional and structural characteristics result in a low thermal inertia (Capaccioni et al. 2015; Choukroun et al. 2015; Gulkis et al. 2015; Schloerb et al. 2015; Marshall et al. 2018), which promotes large temperature gradients over a few cm and extreme temperature swings following rapid changes in illumination. Little to no ice is directly detected on the surface, except: 1) in specific shadowed areas where ice can remain stable for extended periods of time (Filacchione et al. 2016a), 2) as surface frost associated to a diurnal cycle where ice is mobilized from the subsurface during the day and then is recondensed on the surface during the night (De Sanctis et al. 2015), and 3) when the activity level increased enough towards perihelion for nucleus erosion to expose fresher materials (Fornasier et al. 2016).

The *Philae* lander was deployed on November 12, 2014, and bounced off its initial landing site Agilkia on a hard subsurface layer beneath $\sim 10-20$ cm of loose regolith (Biele et al. 2015), which was imaged at high resolution by the ROLIS camera (Mottola et al.

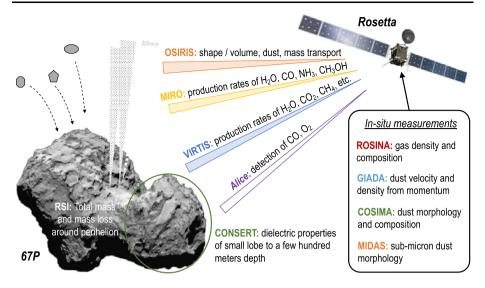


Fig. 1 Schematic overview of measurements by *Rosetta* instruments that inform the parameters needed to derive the dust-to-gas and refractory-to-ice mass ratios of 67P

2015). At Abydos, *Philae*'s final resting place on 67P, the SESAME package (Seidensticker et al. 2007) made observations compatible with a meter-scale layer of compact materials in the subsurface via SESAME-PP (Lethuillier et al. 2016) and SESAME-CASSE (Knapmeyer et al. 2018). The locally high thermal inertia of $85 \pm 35 \text{ J m}^{-2} \text{ K}^{-1} \text{ s}^{-0.5}$ ("high" by cometary standards only) measured around Abydos by the MUPUS-TM sensors (Spohn et al. 2015) suggests that this layer could be formed by sublimation and recondensation of water ice at depth within the pores, similarly to observations made in the KOmet-SImulationen (KOSI) laboratory experiments (Kochan et al. 1989; Grün et al. 1991).

2.2 Rosetta Measurements Relevant to Dust-to-Gas (Lost Materials) and Refractory-to-Ice (Nucleus) Mass Ratios

Rosetta was the first mission to Rendezvous with a Jupiter Family Comet and escort it from 3.6 AU pre-perihelion to 3.6 AU post-perihelion. It carried 11 instruments on its orbiter and deployed a fully instrumented lander on the surface of 67P. It was thus ideally equipped to study the surface, interior, and activity of 67P and their evolution through the active portion of this comet's orbit (Fig. 1).

The Radio Science Investigation, RSI (Pätzold et al. 2007), measured total mass and mass loss during the perihelion passage from radio tracking of the *Rosetta* spacecraft. OSIRIS (Keller et al. 2007) constrained the total volume of the nucleus, from which the nucleus density could be derived, and surveyed activity and mass transport processes. The Comet Nucleus Sounding Experiment by Radiowave Transmission, CONSERT (Kofman et al. 2007), used electromagnetic waves to sound the interior and derive dielectric properties of the nucleus. The Microwave Instrument on the Rosetta Orbiter, MIRO (Gulkis et al. 2007), the Visual InfraRed Thermal Imaging Spectrometer, VIRTIS (Coradini et al. 2007), and the *Alice* UV spectrograph (Stern et al. 2007) determined remotely the production rates of water and other volatiles, and their integration over the course of the mission. The Rosetta Orbiter Spectrometer for Ion and Neutral Analysis, ROSINA (Balsiger et al. 2007), monitored gas

density and volatile abundances at the location of the spacecraft throughout the mission. The Grain Impact Analyzer and Dust Accumulator, GIADA (Colangeli et al. 2007), sensed dust grains and measured their velocity, cross-section, and mass. The COmetary Secondary Ion Mass Analyzer, COSIMA (Kissel et al. 2007), collected dust particles, imaged them and measured their composition using secondary ion mass spectrometry. The Micro-Imaging Dust Analysis System for the *Rosetta* Mission, MIDAS (Riedler et al. 2007), used atomic force microscopy to image the dust particles to sub-micron scale.

All these complementary measurements, illustrated in Fig. 1, provide various pieces of information needed to determine the dust-to-gas δ_{DG} mass ratio in the coma and the refractory-to-ice δ_{RI} mass ratio within the 67P nucleus. In the subsequent sections, we present the results and discuss sources of uncertainties related to the measurements themselves (calibration over long-term mission, potential sources of instrument bias) and the models that need to be used to derive these parameters from the data. Furthermore, *Rosetta* found that 67P's activity involves nucleus-scale mass transfer processes, see next section. These processes contribute to materials being emitted and redistributed around the nucleus. All these issues may affect the determination of the δ_{DG} and δ_{RI} mass ratios if they were not adequately considered.

2.3 Mass Transport Processes on 67P

The irregular shape and very high obliquity of 55° of 67P, combined with its highly elliptical orbit, are responsible for an asymmetric distribution of illumination from the Sun. This results in extreme seasonal variations between the Northern and Southern regions, with the Northern regions being subject to a long but mild summer around aphelion, while the Southern regions conversely undergo a brief but extremely intense summer around perihelion, e.g. Choukroun et al. (2015). Smooth plains observed mainly in the northern 67P hemisphere are evidence of dust redistribution on the nucleus, referred to as "airfall" (Thomas et al. 2015) and explained as a dominant mass transfer from South to North occurring mainly around perihelion (Keller et al. 2015, 2017).

Keller et al. (2015) investigated the complex shape of the nucleus and predicted the impact of insolation over the period of the mission, providing inferences of potential water production rates and surface erosion. Fougère et al. (2016a) used a Direct Simulation Monte Carlo (DSMC) model to invert the activity distribution from ROSINA data, shape model, and illumination, and found that H_2O seemed to originate predominantly from the Northern regions, in particular Hapi, in the early phases of the mission (pre-perihelion).

As 67P approached perihelion, subsequent OSIRIS observations of the nucleus at visible wavelengths suggested a general increase in water ice content, likely associated with 67P shedding off its dust mantle and exposing fresher materials in particular in the Southern regions (Fornasier et al. 2016). This inference is consistent with previous comparisons between OSIRIS spectrophotometry data and VIRTIS-M IR spectra of exposed water ice (Filacchione et al. 2016a). These observations confirm strong erosion in the South during the perihelion passage.

The analysis of ROSINA/DFMS (Läuter et al. 2019) and MIRO (Biver et al. 2019) data throughout the *Rosetta* mission shows how the source locations of gases in the coma varied with seasons and insolation. The long-term monitoring of dust jets and their source location over the course of the mission (Shi et al. 2016; Vincent et al. 2016a; Schmitt et al. 2017; Shi et al. 2018) confirm that these features are driven by local illumination, and further supports the derivation of gas sources locations and their evolution. Violent outbursts have also been observed (Grün et al. 2016; Vincent et al. 2016b; Agarwal et al. 2017), however

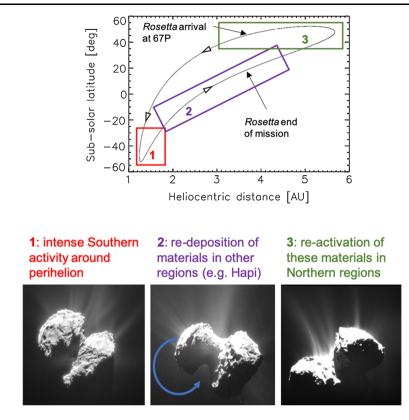


Fig. 2 Schematic evolution in activity of 67P along its orbit. *Top:* evolution in sub-solar latitude of a sphere with the same orbital parameters and spin pole orientation as 67P to illustrate the extreme seasonal variability. Modified after (Choukroun et al. 2015). *Bottom:* Images of 67P's activity at locations along the orbit representative of the three periods mentioned (Credit: ESA/NAVCAM/OSIRIS). Note that the re-deposition of dm-size particles may occur within the perihelion window (1) and up to several months after perihelion (Bertini et al. 2018) within period (2). Period (3) consists of the Northern summer around aphelion and early during 67P's next approach to the Sun for particles deposited in the Hapi region. The period for reactivation of these large particles deposited elsewhere would depend on local illumination and their ice content

these features likely originate from other processes, such as thermal cracking, rupture of a pressurized gas reservoir, and/or large-scale collapse as observed by Pajola et al. (2017).

Hapi is also suggested as a location where sublimation from airfall particles (Thomas et al. 2015) emitted near perihelion would contribute significantly to the activity in the Northern regions around aphelion, during the northern summer (Keller et al. 2015). Large dm-size "chunks" of 67P materials could be emitted from the Southern regions near perihelion (Ott et al. 2017). These boulders could be transported and redeposited in Hapi and elsewhere, retain a significant portion of their ice content, and be later on activated once the northern regions exit polar night and are illuminated during the next approach towards the Sun (Fulle et al. 2017; Keller et al. 2017; Fulle et al. 2019). The enhanced backscattering ratio observed in dust particles in the inner coma of 67P during the post-perihelion phase by Bertini et al. (2018) is interpreted as consistent with this scenario.

Thus, 67P offers a picture of the complex processes playing a role in cometary activity, with a heterogeneity that is both spatial and temporal in nature. Figure 2 illustrates the evolution in subsolar latitude with heliocentric distance (in the approximation where 67P is

a sphere, thus should not be taken literally), and evolution of activity and history of mass transport in this scenario. Potential sources of uncertainty and their impact on this scenario are discussed in Sect. 4.2.

3 Dust-to-Gas and Refractory-to-Ice Mass Ratios of Comet 67P

3.1 Derivation of the Dust-to-Gas and Refractory-to-Ice Mass Ratios

The dust-to-gas mass ratio in the lost materials of 67P, δ_{DG} , can be derived from the total mass lost by the nucleus (M_{Tot}) over the course of the *Rosetta* mission, (10.5±3.4) × 10⁹ kg (Pätzold et al. 2019) and the integrated amounts of volatiles that left the nucleus (M_{gas}) over the same timespan:

$$\delta_{\rm DG} = (M_{\rm Tot} - M_{\rm gas})/M_{\rm gas} \tag{1}$$

Or, if considering measurements conducted at specific points in time t (from instruments onboard *Rosetta* or ground- or space-based observations), then in the absence of any fallback materials $\delta_{DG}(t)$ would be related to the volatile and dust loss rates Q_V and Q_D at that time:

$$\delta_{\rm DG}(t) = Q_{\rm D}(t)/Q_{\rm V}(t) \tag{2}$$

The latter approach has been most commonly used to derive the δ_{DG} (assumed constant) of comets to date from production rates at specific times, due to the observations available (Fulle et al. 2004; Sykes et al. 2004). However, the production rate approach is likely subject to large uncertainties at comets that exhibit strong seasonal variations in insolation, as δ_{DG} could change over time.

In addition, one must note that most of these previous measurements at other comets considered that the gas phase was only composed of water vapor. *Rosetta* enabled detailed measurements of the composition of several additional volatiles in the coma. For an appropriate comparison with previous measurements, the dust-to-water $\delta_{DG}^{H_2O}$ and dust-to-all-volatiles δ_{DG}^{V} ratios are treated separately hereafter.

In an ideal case where all dust particles in a given volume of the nucleus can be lifted by the sublimation of ices within that volume, and all these materials are lost, $\delta_{RI} = \delta_{DG} = (M_{Tot} - M_{gas})/M_{gas}$. However, deriving the refractory-to-ice mass ratio of the 67P nucleus, δ_{RI} , is more difficult and prone to assumptions in the framework of a spatially and temporally varying activity. *Rosetta* showed that a substantial amount of materials emitted from the nucleus actually fall back onto the surface of 67P (Sect. 2.3).

The mass transfer processes observed by *Rosetta* at 67P strongly suggest a much more complex scenario, which is depicted in Fig. 3. We define the following sources of mass transfer (loss to space or fallback) around 67P: M_{gas}^{PE} is the mass of gas primarily emitted directly from the nucleus and lost; $M_{(d+i)}^{PE}$ is the mass of dust (potentially still containing frozen volatiles) emitted directly then lost, which would after sublimation of those volatiles equate to a mass of refractory dust M_d^{PE} and a mass of gas in extended sources M_{ext}^{PE} ; $M_{(d+i)}^{FB}$ is the mass of dust (and possibly ices) that falls back on the nucleus; M_{ext}^{FB} is the amount of gas emitted from large (~dm) particles that fall back onto the nucleus but sublimate a portion of their internal ices during their journey in the inner coma; M_{gas}^{RE} is the mass of gas re-emitted subsequently from the sublimation of ices within the particles that have fallen back on the nucleus; M_d^{RE} is the mass of refractory materials subsequently emitted upon reactivation.

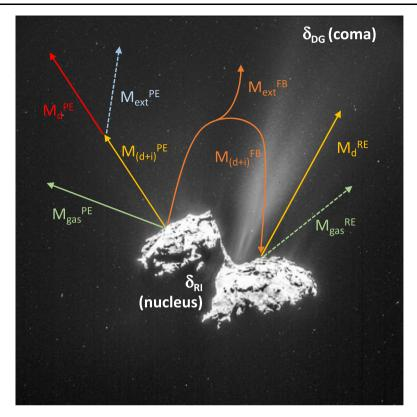


Fig. 3 Sketch of the quantities involved in mass transfer processes around 67P along its orbit. All these quantities contribute to the dust-to-gas δ_{DG} and refractory-to-ice δ_{RI} mass ratios determined in the lost materials and the nucleus, respectively. Depending on times in the mission and activity, the *Rosetta* spacecraft may be located inward or outward of the location where ice embedded in decimeter-size particles (coma boulders) would be completely sublimated, i.e. where dust particles (perhaps with ice) $M_{(d+i)}$ turn into dry dust M_d and possible extended sources M_{ext} , whether these particles are lost to space at primary emission (superscript "PE") or fall back on the nucleus and may be reactivated later (superscripts fallback "FB" and re-emitted "RE"). See text for details

None of these individual parameters are directly accessible from measurements made by *Rosetta*. What can be assessed, albeit with rather large uncertainties, is the sum of all material lost during the mission from the comet:

$$M_{\text{Tot}} = M_{\text{gas}}^{\text{PE}} + M_{\text{d}}^{\text{PE}} + M_{\text{ext}}^{\text{PE}} + M_{\text{ext}}^{\text{FB}} + M_{\text{gas}}^{\text{RE}} + M_{\text{d}}^{\text{RE}}$$
(3)

by considering the measured change in nucleus mass over the mission. In addition, the extent of fallback materials $M_{(d+i)}^{FB}$ can be estimated from the observed transport of dm-size particles around perihelion (Fulle et al. 2017; Ott et al. 2017; Fulle et al. 2019). The total mass loss and reasonable ranges of dust-to-gas and refractory-to-ice mass ratios suggest that fallback materials onto the nucleus may amount to multiple times the lost mass, see Sect. 3.2 (Pätzold et al. 2019). The total loss of volatiles (M_{gas} from Eq. (1)) can also be determined by integrating the in-situ and remote sensing measurements made throughout the 2015 apparition of 67P, see Sect. 3.4. Using production rates measured at discrete times in the mission to derive the refractoryto-ice mass ratios in the nucleus might be tempting, as suggested above for coma measurements, but this approach has the significant drawback that the respective mass contributions of fallback and re-emitted dust may take place at different times along the orbit of 67P. Thus, integrated mass losses in Eq. (3) cannot be simply replaced by production rates. However, as suggested in Fulle et al. (2019), one may do so near perihelion where most of the activity takes place, and then derive the amount of fallback materials to retrieve their refractory-toice mass fraction at that time.

3.2 Total Mass and Mass Loss Due to 2015 Perihelion Passage

67P's gravity field was measured from close distances in August-November 2014 by RSI, allowing to determine the total mass of the 67P nucleus: $(9.982 \pm 0.003) \times 10^{12}$ kg (Pätzold et al. 2016). Assuming a uniform nucleus, this mass and the 67P nucleus volume, first estimated by Preusker et al. (2015) and (Jorda et al. 2016), then refined by (Preusker et al. 2017) to 18.56 ± 0.02 km³, yield a bulk density of 537.8 ± 0.6 kg m⁻³ (Pätzold et al. 2019).

Additional RSI measurements have been conducted in July-September 2016 (after the August 2015 perihelion passage), which allow to constrain the total mass lost by the 67P nucleus over the course of the *Rosetta* mission: $(10.5 \pm 3.4) \times 10^9$ kg (Pätzold et al. 2019), i.e. 0.1% of the nucleus mass. The bulk density of the nucleus post-perihelion, 537.3 \pm 0.6 kg m⁻³, remains within errors consistent with the value determined from pre-perihelion measurements.

Pätzold et al. (2019) discuss ranges of porosity and ice contents compatible with the bulk mass and density values from RSI data. For a range of compact dust material density from 2000 to 3500 kg/m3, the porosity varies between 65%–79% when the refractory-to-ice mass ratio δ_{RI} for the nucleus lies in the range 3–7 (Pätzold et al. 2019). Values as low as 1 cannot be excluded but are not favored in their analysis. The nucleus is interpreted as a highly porous dusty body with low ice content.

By comparing the total mass loss with water production rate from ROSINA and MIRO (Sect. 3.4), Pätzold et al. (2019) suggested a dust-to-gas mass ratio of 0.5 to 1. From this dust-to-gas mass ratio and the range of refractory-to-ice mass ratios, they derived a range of plausible mass of fallback materials of 1.8 to 4.8 times the mass lost by 67P around the 2015 perihelion passage.

3.3 Dielectric Properties of the 67P Nucleus

CONSERT probed 67P's small lobe ("head") in the vicinity of Abydos up to a propagation length (along the line-of-sight *Philae-Rosetta*) of about 1 km and a penetration depth of about 100 m. The measured average dielectric permittivity $\varepsilon = 1.27 \pm 0.05$ shows a highly porous nucleus (Kofman et al. 2015).

The composition of the nucleus interior deduced from this low permittivity (Hérique et al. 2016) suggests an organic-rich refractory part of the comet, consisting of at least 75% volume fraction of organics (66% mass fraction) and of less than 25% silicates, which is consistent with surface observations from other *Rosetta* instruments (Sect. 2.1). This leads to a nucleus with an ice volume fraction ranging from 6% to 11%, a refractory volume fraction from 16% to 21% and a porosity from 73% to 76%. It is however worth noting a discrepancy between the organic matter abundance from CONSERT data and that measured in dust grains collected in the coma by COSIMA, which is around 45% by mass (Bardyn et al. 2017); Fray et al. 2017), see Sect. 3.5.

Reference	Total water	Peak production rate			
	mass loss (kg)	(molecules/s)	Method	Period	
(Hansen et al. 2016)	6.4×10^{9}	$(3.5 \pm 0.5) \times 10^{28}$	Interpolation of COPS data	18-22 days after perihelion	
(Läuter et al. 2019)	$(4.8 \pm 1.5) \times 10^9$	$(2.1 \pm 0.1) \times 10^{28}$	Analysis of DFMS data	17-28 days after perihelion	
(Marshall et al. 2017)	$(2.4\pm1.1)\times10^9$	$(1.42 \pm 0.51) \times 10^{28}$	Analysis of MIRO data	29/8/2015	
(Biver et al. 2019)	$(2.4 \pm 0.2) \times 10^9$	$(0.8-1.1) \times 10^{28}$	Analysis of MIRO data	14-20 days after perihelion	
(Shinnaka et al. 2017)	N/A	$(1.46\pm 0.47)\times 10^{28}$	Lyman α data	7/9/2015	
(Fougère et al. 2016a)	N/A	5.5×10^{27}	DSMC calcula- tions and VIRTIS-H data	9/8/2015	

Table 1 Summary of water mass loss estimates derived from instrument measurements

CONSERT measurements suggest that the refractory-to-ice mass ratio of 67P, δ_{RI} , is larger than 3. This is an average value within the portion of the 67P nucleus probed by CON-SERT and cannot constrain local variation of the ratio (Hérique et al. 2019). It constitutes a lower limit, with all uncertainties included, and results from modelling. Large refractory-toice mass ratios are required to explain the low average permittivity measured by CONSERT: the constitutive materials must fit the 1.27 value and have a high enough density for small volume fractions to fit the 67P average density as derived from RSI. It is the case for some organics ($\varepsilon \approx 2$, $\rho \approx 2$), less for silicates ($\varepsilon \approx 5 \sim 7$, $\rho \approx 3.5$), and definitively not the case for ices ($\varepsilon \approx 3.1$, $\rho \approx 1$ for H₂O ice; $\varepsilon \approx 2.7$, $\rho \approx 0.94$ for a mixture of 71% H₂O, 14% CO₂ and 15% CO in mass), as discussed in Fulle et al. (2019).

3.4 Mass Loss of Major Volatiles

$3.4.1 H_2O$

Water was directly observed throughout the mission by the MIRO, VIRTIS and ROSINA instruments. ROSINA measured local water number densities at the spacecraft, while the remote sensing instruments provided line-of-sight integrated information of the water distribution. The interpretation of these measurements is complex and the determination of water sources and total production rate requires extensive modelling (Sect. 4.1.3). We summarize in Table 1 estimates of the peak water production rate and total water mass loss obtained by these instruments.

Hansen et al. (2016) analyzed ROSINA measurements from June 2014 to May 2016 using an empirical model of the water coma derived from the Direct Simulation Monte Carlo model (DMSC) of Fougere et al. (2016b), which was constrained by a restricted set of ROSINA data. Most recently, analyses of ROSINA data identified surface location of gas sources and derived production rates from August 2014 to September 2016, encompassing the entire comet close proximity operations phase of *Rosetta* (Läuter et al. 2019; Combi et al. 2020).

Marshall et al. (2017) used MIRO observations of $H_2^{16}O$ and $H_2^{18}O$ acquired in nadir viewing from August 2014 to April 2016. The $H_2^{16}O$ line and, to a lesser extent, the $H_2^{18}O$

line observed by MIRO, are optically thick and require radiative transfer calculations. Marshall et al. (2017) relied on the $H_2^{16}O/H_2^{18}O$ line ratio as the key variable to infer the water production rate. The analysis of MIRO observations by Biver et al. (2019) uses a different approach. The ~ 100 inner coma maps obtained from July 2014 to June 2016 were analyzed using a radiative transfer model, describing the outgassing pattern by a Gaussian shape. Both the line intensity and spectral shape were combined to derive the latitude of the water emitting region and total water production rate. Water production rates derived from VIRTIS observations are still sparse and published values rely on DSMC calculations using activity maps constrained by ROSINA data (Bockelée-Morvan et al. 2015; Fougère et al. 2016a; Fougere et al. 2016b).

Remote observations from spacecraft far from the comet also constrained water mass loss rates from 67P at various points in time. *SOHO* (SOlar Heliospheric Observatory) SWAN (Solar Wind ANisotropies) Lyman α observations were presented in Bertaux (2015), and by Shinnaka et al. (2017) using *PROCYON*/LAICA (PRoximate Object Close flYby with Optical Navigation/Lyman Alpha Imaging Camera) (Funase et al. 2015).

Table 1 illustrates a disparity in water mass loss estimates, with results that appear incompatible when considering their error bars. These measurements are used to constrain the dust-to-water ratio in materials emitted by 67P in Sect. 3.4.3, after considering other volatiles, see next section. Further discussion of the approaches used to derive these values and their respective sources of uncertainties is provided in Sect. 4.1.3.

3.4.2 Other Volatiles

The analysis of ROSINA/DFMS data by Läuter et al. (2019) retrieved mission-integrated total mass losses for CO₂, CO, and O₂, amounting altogether to $(10.1 \pm 3.7) \times 10^8$ kg. These results are comparable to relative abundances to H₂O determined previously at fixed points in time (Bieler et al. 2015a, 2015b; Gasc et al. 2017). The measured relative abundances to water of sulfur-bearing molecules, 5% (Calmonte et al. 2016), hydrocarbon molecules, 5% (Schuhmann et al. 2019), CH₄, NH₃ and CH₃OH together ~2%, amount to $(5.8 \pm 1.8) \times 10^8$ kg, where the uncertainty is primarily driven by that on water production. Adding the integrated masses of CO₂, CO, and O₂ (Läuter et al. 2019) yields a mass loss of volatiles other than water of $(15.9 \pm 5.5) \times 10^8$ kg. Hence, the total mass loss of volatiles from in-situ measurements is $(6.4 \pm 1.9) \times 10^9$ kg.

The recent analysis of MIRO data throughout the 67P rendezvous phase (Biver et al. 2019) included all compounds accessible at the fixed-tuned frequencies of the MIRO Chirp Transform Spectrometer: H₂O, CH₃OH, NH₃, and CO. In addition, VIRTIS-H data allowed to determine the relative abundances to water of CO₂, CH₄, and OCS around perihelion and their variations (Bockelée-Morvan et al. 2016). CH₄ and OCS have very low abundances relative to H₂O, thus would not contribute significantly to the total volatile losses. Conversely, the CO₂ abundance relative to H₂O of ~ 15%, with a large distinction between pre-perihelion and post-perihelion, makes it the second most abundant volatile at 67P (Bockelée-Morvan et al. 2016). By combining the MIRO and VIRTIS measurements, and including relative abundances of additional species to water as done above, Biver et al. (2019) report a total mass loss of volatiles from remote sensing and MIRO map data only of $(4.2 \pm 0.2) \times 10^9$ kg, and a possible range $(4.0-5.8) \times 10^9$ kg when including MIRO nadir observations. However, greater uncertainties are associated with retrievals from nadir observations, thus the high end of the range is deemed less likely. Biver et al. (2019) also derived a dust-to-gas ratio for 67P of 1.5 ± 0.8 .

Analysis of *Alice* remote sensing UV data yielded much higher O_2 abundances relative to water (Keeney et al. 2017) than the ROSINA/DFMS analysis (Läuter et al. 2019), up to

 $60\% O_2/H_2O$. A more recent analysis of *Alice* stellar occultation data conversely yielded O_2/H_2O abundances comparable to those measured by ROSINA (Keeney et al. 2019). The source of these differences is not understood yet, although high-energy electron impact not accounted for in the original analyses has been suggested.

3.4.3 Dust-to-Water and Dust-to-Gas Ratios $\delta_{DG}^{H_2O}$ and δ_{DG}^V

We determine the dust-to-all-volatiles mass ratio δ_{DG}^{V} by combining the volatiles mass losses from in-situ measurements of $(6.4 \pm 1.9) \times 10^9$ kg, and from remote sensing of $(4.2 \pm 0.2) \times 10^9$ kg (MIRO maps) with a possible range $(4.0-5.8) \times 10^9$ kg (Biver et al. 2019), with the total nucleus mass loss of $(10.5 \pm 3.4) \times 10^9$ kg (Pätzold et al. 2019). From these values, we first derive the dry dust mass loss in the two cases, M_d (in-situ) of $(4.1 \pm 3.9) \times 10^9$ kg and M_d (remote sensing) of $(6.3 \pm 3.4) \times 10^9$ kg. Volatiles loss from remote sensing (MIRO maps) yields a δ_{DG}^{V} (remote sensing) of 1.5 for average values and a range that spans 0.7-2.3 when accounting for 1-sigma uncertainties. Including nadir observations extends the low end of the range and yields 0.2-2.3. Volatiles loss from in-situ measurements yields an average δ_{DG}^{V} (in-situ) of 0.64 and a range 0.01-1.28.

We then determine the dust-to-water mass ratio $\delta_{DG}^{H_2O}$ by combining the water mass losses from in-situ measurements of $(4.8 \pm 1.5) \times 10^9$ kg (Läuter et al. 2019) and remote sensing of $(2.4 \pm 0.2) \times 10^9$ kg (Biver et al. 2019) with the dust mass loss as calculated above for in-situ and remote sensing measurements. Water mass loss from in-situ yields a $\delta_{DG}^{H_2O}$ (in-situ) of 0.85 for average values and a range that spans 0.01–1.71 accounting for 1-sigma uncertainties. Similarly, water mass loss from remote sensing yields a $\delta_{DG}^{H_2O}$ (remote sensing) of 2.6 for average values and a range that spans 1.2–4.0 when accounting for 1-sigma uncertainties.

3.5 Dust Particles: Properties and Fallback

3.5.1 Dust Particles Characteristics

Observations of dust particles by GIADA, COSIMA, and OSIRIS yield overlapping dust size distributions up to m-sizes (Fulle et al. 2016a, 2016b; Merouane et al. 2016; Ott et al. 2017). The reader is referred to Güttler et al. (2019) for a synthesis of dust particle types, substructures, characteristics, and nomenclature.

GIADA measured directly the momentum and the speed of individual dust particles with particle sizes ranging from about 50 μ m up to about 1 mm. Combining these two measurements, the mass of each particle was derived. The cross-section of each particle was derived from calibrated optical measurements (Della Corte et al. 2016), and together with the mass measurement, the particle density was derived (Rotundi et al. 2015; Fulle et al. 2016a, 2016b; Fulle et al. 2017). In addition, the GIADA microbalance system measured the integrated mass (1 reading every 300s) of particles <5 μ m (Della Corte et al. 2019).

GIADA observations have revealed two distinct dust populations: a 'fluffy' one with size range 0.2–2.5 mm and of density $<1 \text{ kg m}^{-3}$, and more compact particles 80–800 µm of density $(1.9 \pm 1.1) \times 10^3 \text{ kg m}^{-3}$ (Della Corte et al. 2015; Rotundi et al. 2015). Following acquisition of data throughout the *Rosetta* comet operations at 67P, the bulk density of dust particles collected by GIADA was subsequently updated to $785^{+520}_{-115} \text{ kg m}^{-3}$ by Fulle et al. (2017), from which a volumetric nucleus composition of $54 \pm 5\%$ hydrocarbons, $22 \pm 2\%$ silicates, $4 \pm 1\%$ sulfides and $20 \pm 8\%$ ices was deduced.

COSIMA measured directly the composition of dust particles via secondary ion mass spectrometry (SIMS) and found average relative proportions by weight of 45% for organic and 55% for inorganic matter, or 55% and 45% by volume, respectively, with about 30% variation between individual particles (Bardyn et al. 2017). Thus, the interpretations of GI-ADA data and the measurements made by COSIMA are compatible within their uncertainties.

Langevin et al. (2016) report a detailed typology of dust particles, enabled by COSIMA/ COSISCOPE, identifying a variety of clusters or aggregates of particles in the range 10 – several 100 μ m constituting 85% of their collected particles, while the remaining 15% are made up of >100 μ m compact particles that did not fragment on impact with the collection targets. Some of these compact particles subsequently fragmented during SIMS analyses, owing to Lorentz forces caused by particle charging (Hilchenbach et al. 2017), while others were lifted and could not be analyzed.

A set of recent numerical simulations also suggested that part of the COSIMA collection is compatible with "fluffy" particle simulations, with either two populations with fractal dimensions <2 and about 2.6 and one impact velocity or one particle population with a fractal dimension of 2.6 and a spread of impact velocities on collection (Lasue et al. 2019).

The particles collected by COSIMA were assumed ice-free, as the instrument was kept at about 10 °C within the sample storage portion, and particles were analyzed days to weeks after their collection. The particles were illuminated in sequence with a red LED (640 nm) at phase angles between 72 and 84 degrees from two opposite directions. The particles showed a surprisingly diverse reflectance factor in the range 3-22% (Langevin et al. 2016, 2017). The measured reflectance, in particular the comparison between left and right illumination, was explained by scattering centers inside the agglomerate volume and an optical mean free path in the 20–25 µm range. The required porosity depends on the size of the scattering centers and is estimated to be in the 50–90% range (Langevin et al. 2017).

The aggregate nature of the particles from 67P extends below 10 µm size range according to measurements by MIDAS (Riedler et al. 2007; Bentley et al. 2016), and indicates a fractal-like structure in some particles (Mannel et al. 2016). COSIMA and MIDAS dust observations suggest similarities with IDPs (Schulz et al. 2015; Bentley et al. 2016).

3.5.2 δ_{DG} and δ_{RI} from Dust Particles

GIADA data and the derived density of dust particles have enabled several determinations of dust-to-gas and refractory-to-ice mass ratios of 67P while considering various time periods over the course of the *Rosetta* mission. Early estimates of the dust-to-water $\delta_{DG}^{H_2O}$ of 6 \pm 2 and dust-to-all-volatiles δ_{DG}^{V} of 4 \pm 2 were first derived from GIADA and MIRO measurements around 3.6 AU pre-perihelion in late 2014 (Rotundi et al. 2015). Updated dust and gas mass loss estimates from that time through perihelion suggested an average $\delta_{DG}^{H_2O}$ of 6, and a minimum value of 5 and maximum of 10 or greater (Fulle et al. 2016a, 2016b). Considering GIADA data obtained throughout the comet operations phase of *Rosetta*, Fulle et al. (2017) then derived an average refractory-to-ice mass ratio δ_{RI} of 7.5 and within the range of 3 or greater.

COSIMA measurements also enabled estimating the density of dust particles (Hornung et al. 2016), from which the potential original ice content after collection and sublimation, assumed to be representative of the refractory-to-ice mass ratio within the nucleus, can be derived. The following analysis could not be made in that publication because the density of the 67P nucleus was only constrained later in the mission (Pätzold et al. 2016, 2019).

In the COSIMA dust particle collection, all particles can be broken up by impact or electrostatic forces into elements, and can be considered as agglomerates of smaller elements shaped by hierarchical growth. The particles show sub-structures down to the instrument optical resolution limit of 14 μ m/pixel. This indicates that the sub-structures, possibly again agglomerates, stick together with higher forces than the larger-scale agglomerates. To infer mechanical properties from the impact fragmentation, Hornung et al. (2016) used this model of agglomerates and inferred the strength limits for the fragmented and non-fragmented particles. The strength limits are determined by the binding force between sub-agglomerate structures or elements, and are around 1000 Pa for elements in the 10–40 μ m size range.

A macroscopic porosity of 0.5 ± 0.1 is derived from observations of sub-structures (or elements of non-fragmented agglomerates) in the 60–300 µm size range. These elements are then assumed to be porous with the smallest solid unit of ~ 0.2 µm diameter (Greenberg and Li 1999). This is formally described by their size-dependent filling factor $\varphi \propto r^{-0.4}$, as implied by a hierarchical cascade on scales down to the solid grain. The fragmentation model constrains strength boundaries rather than void spaces.

Evaluating impact dynamics, size distribution of the fragments, and underlying hierarchical cascade of sub-structures and porosities, the density of the ice-free dust particles ρ_D collected by COSIMA is in the range 100–400 kg m⁻³ (Hornung et al. 2016). This value is lower than the mean nucleus density, $\rho_{67P} = 537.8 \pm 0.6$ kg m⁻³ (Pätzold et al. 2019).

Modeling the filling of the COSIMA dry dust particles with ice and deriving the putative refractory-to-ice mass ratio of these particles, assumed to be representative of the 67P nucleus, is relatively straightforward in that context. Assuming an average density of the monomers within dry dust particles ρ_M , which are mixtures of silicates, sulfides, and organic materials as described above, the COSIMA-scale (microscopic) porosity of the dry particles is $\phi_P = 1 - \rho^P / \rho_M$, and the volume fraction (not to be confused with the filling factor) of compact dry dust monomers is $f_M = \rho_P / \rho_M$. Given the density of compact water ice ρ_I and the density of the nucleus ρ_{67P} , the volumetric fraction of porous ice f_I that needs to be added to the pores to match the density of the 67P nucleus is: $f_I = \frac{\rho_{67P} - \rho_P}{\rho_H}$.

The refractory-to-ice ratio of the particles can then be derived in the scenario of ice filling porosity within dust particles. Indeed, the relative volumetric fractions of solid ice f_I and of dust monomers f_M that match the bulk density of the 67P nucleus are known: $\rho_{67P} = f_M \rho_M + f_I \rho_I = \rho_P + f_I \rho_I$. So are their approximate densities, of $\rho_M \sim 2500 \text{ kg m}^{-3}$ and $\rho_I \sim 920 \text{ kg m}^{-3}$. In this scenario where ice fills the porosity within dust particles, themselves consisting of aggregates of compact monomers up to the size of the nucleus (i.e. not considering any macroporosity), the refractory-to-ice mass ratio δ_{RI} is:

$$\delta_{RI} = \frac{f_M}{f_I} \cdot \frac{\rho_M}{\rho_I} = \frac{\rho_P}{\rho_{67P} - \rho_P} \tag{4}$$

Adding ice to the ice-free porous dust particles, of density in the range 100–400 kg m⁻³ (Hornung et al. 2016), results in a porosity of the icy particles in the range of 0.43 to 0.7, see Fig. 4. A direct transposition of these results to the 67P nucleus implies a refractory-to-ice mass ratio δ_{RI} in the range 0.2 to 3, in stark contrast with the estimates derived with dust densities in the mm size range larger than the mean nucleus density (Fulle et al. 2016a, 2016b; Fulle et al. 2017). The latter would then require further macroscopic porosity considerations to sizes much larger than the dust collected by COSIMA, in which case the ice content of the nucleus may not be reliably constrained from the ice-free dust particle density shown above.

The difference between the refractory-to-ice estimates from dust particles based on GI-ADA and COSIMA arises from the density of dust particles. GIADA data suggest dust particles denser than the nucleus itself (which then requires a substantial macroporosity),

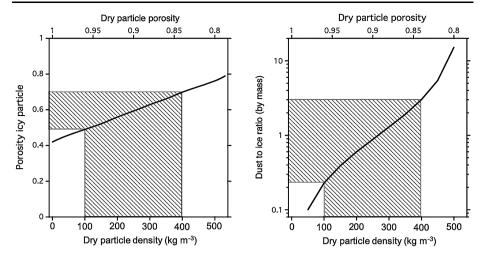


Fig. 4 Porosity of icy particles as derived from the ice-free particle density and the mean nucleus density (left), and refractory-to-ice mass ratio as function of the dry dust particle density and the mean nucleus density (right). The potential parameter ranges based on the COSIMA dust collection are indicated by the shaded areas

while COSIMA data suggest dry dust particles less dense than the nucleus. In the latter case, ice is added until the density of dust particles prior to collection is equal to that of the 67P nucleus. Possible reasons for the discrepancy between GIADA and COSIMA dust density estimates are briefly mentioned in Levasseur-Regourd et al. (2018) and Güttler et al. (2019). Further discussion on potential collection biases and uncertainties associated to the density derivation principles can be found in Sect. 4.1.4.

3.5.3 Fallback Materials and Impact on Refractory-to-Ice Mass Ratio

Early estimates of dust mass loss were around 15 kg s⁻¹ at 2.9 AU (Moreno et al. 2016), rising by a few orders of magnitude during perihelion, where dust mass loss rates of $(1.7 \pm 0.9) \times 10^3$ kg s⁻¹ (Fulle et al. 2016a, 2016b) have been reported for boulders not all on radial trajectories. Subsequently, an estimate of up to 8.3×10^3 kg s⁻¹ is found for boulders that are on radial trajectories (Ott et al. 2017). These high dust production rates are such that the total nucleus mass loss measured by RSI corresponds to 71.5 and 14.6 days of activity at the Fulle et al. (2016a, 2016b) and Ott et al. (2017) rates, respectively. The above estimates neglect any ice or water vapor emission, thus are upper bounds on the duration of the activity peak that would be commensurate with these data.

Given the commonly accepted overall activity scenario for 67P, see Fig. 2, and the OSIRIS coma dust data from Bertini et al. (2018), a significant fallback deposition that is still rich in volatiles seems needed to sustain the cometary activity of 67P (Fulle et al. 2019). One might expect the materials contained in this fallback to be partially depleted in the more volatile species, given the lower CO_2/H_2O ratio emitted from the Northern regions as seen from early parts of the mission (Bockelée-Morvan et al. 2015; Hässig et al. 2015) through perihelion (Bockelée-Morvan et al. 2016).

However, the abundances of the super volatile CO and the volatile CO_2 relative to water derived from the South pre-perihelion in May 2015 (Rubin et al. 2019), probably representative for the overall nucleus composition, are not higher than in the northern regions when

Table 2 Summary of estimates of $\delta_{DG}^{H_2O}$, δ_{DG}^{V} , and δ_{RI} for comet 67P. Values in parentheses are lower bound estimates that cannot be excluded but are not preferred in the original analyses. A "+" indicates that a higher upper bound cannot be excluded. "*N*/*A*" = not applicable. "*inf*." = results could be compatible with an infinitely high value, although a minimal fraction of ice is needed

Reference	Average	e Min	Max	Method	Period			
Dust-to-Water mass ratio in the coma								
Rotundi et al. (2015)	6	4	8	GIADA dust + MIRO gas	3.6 AU pre-perihelion			
Fulle et al. (2016)	6	5	10+	GIADA dust densities	3.6 AU through perihelion			
Remote sensing	2.6	1.2	4	Biver et al. (2019), Section 3.4	Mission-integrated			
In-situ	0.85	0.01	1.71	Section 3.4	Mission-integrated			
Dust-to-Volatiles mass ratio in the coma								
Rotundi et al. (2015)	4	2	6	GIADA dust + MIRO gas	3.6 AU pre-perihelion			
Remote sensing	1.5	0.7 (0.2)	2.3	Biver et al. (2019), Section 3.4	Mission-integrated			
In-situ	0.64	0.01	1.28	Section 3.4	Mission-integrated			
Refractory-to-Ice(s) mass ratio in the nucleus								
Hérique et al. (2016)	N/A	3 (2.2)	6+	Nucleus dielectric permittivity	Philae lander (Nov. 2014)			
Fulle et al. (2017)	7.5	3.1	inf.	GIADA dust densities	Mission-integrated			
Fulle et al. (2019)	N/A	3	N/A	"Chunks" fallback estimates	Perihelion + fallback			
Pätzold et al. (2019)	N/A	3 (1)	7	Nucleus and gas mass loss	Mission-integrated			
Alternate determination	N/A	0.2	3	COSIMA particles, Section 3.5	Mission-integrated			

far from the Sun (Le Roy et al. 2015). This suggests that either ices more volatile than water have been retained in the fallback material, or the fallback layer in the north is not thick enough to dampen the release of CO and other volatiles from below. The high CO/H₂O and CO_2/H_2O in the South early in the mission could then be explained by low water emission due to frigid polar night temperatures, as suggested from MIRO observations (Biver et al. 2015; Choukroun et al. 2015).

Fallback materials are likely dominated in mass by dm-size particles, observed in the inner coma of 67P (Rotundi et al. 2015) and suggested to settle slowly during the post-perihelion portion of the orbit (Bertini et al. 2018). This large size would allow them to preserve ices within their interior, and enable their reactivation later on (Fulle et al. 2019). Fulle et al. (2019) suggest that the inferred original composition of these "chunks" may be representative of the interior of the 67P nucleus and indicates a refractory-to-ice mass ratio of 3 or more.

3.6 67P's Dust-to-Gas and Refractory-to-Ice Mass Ratio Estimates

Table 2 summarizes published values of the dust-to-water, dust-to-gas, and refractory-toice(s) mass ratios, and adds new determinations for these parameters based on recent literature data considered in this article (see previous sections). It describes the methods used to determine these parameters and the period at which they have been conducted. The wide ranges of values of individual determinations, as well as the very restricted regions where independent determinations overlap, are quite striking. Figure 5 is a graphical representation of the data shown in Table 2, in an attempt to tease out further information from these estimates.

The top portion of Fig. 5a presents dust-to-water mass ratios in the lost materials, while its bottom portion includes all volatiles. The total mass losses, integrated over the 2015 apparition of 67P, of H_2O , other volatiles, and nucleus as a whole (Sect. 3.4), yield the lowest dust-to-water and dust-to-volatiles mass ratios.

Figure 5b shows published values of the refractory-to-ice mass ratio within 67P, based on the analyses of GIADA and OSIRIS dust data (Fulle et al. 2017, 2019), of RSI data (Pätzold et al. 2019), CONSERT data (Hérique et al. 2016), and the analysis of dry dust

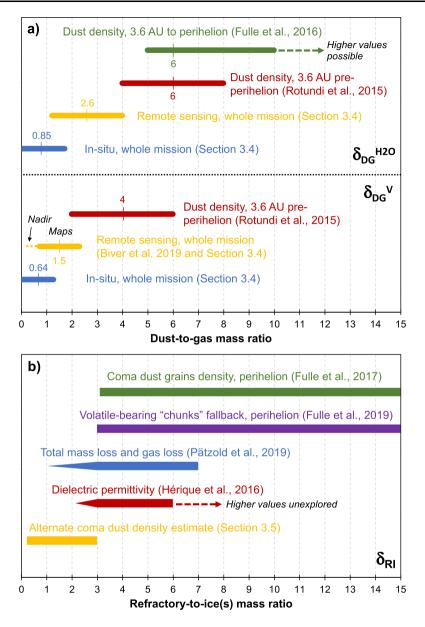


Fig. 5 Summary of ranges of plausible values derived for the dust-to-gas δ_{DG} (panel **a**) and the refractory–to-ice δ_{RI} (panel **b**) mass ratios in 67P's lost materials and nucleus, respectively. In panel **a**) the mean value of dust-to-water or dust-to-all-volatiles mass ratios is indicated numerally, in addition to entire plausible ranges based on error bars of individual parameters. In panel **b**) the triangulated ends indicate possible lower values that are not favored in the interpretations. In both panels, the X-axis scale is limited at 15 for legibility. See text for details

density from COSIMA data based on the morphology of collected particles (Hornung et al. 2016), see Sect. 3.5.2. As in the case of the dust-to-gas ratio, the individual estimates differ substantially.

The dust-to-all-volatiles mass ratio δ_{DG}^{V} is the mass ratio that would actually be expected to correspond most directly to the refractory-to-ices mass ratio within the nucleus of 67P, except if ice is largely incorporated in coma boulders that might act as extended sources of water. Indeed, it includes all the volatile species that contribute to both dielectric properties as determined by CONSERT and total mass loss around the 2015 perihelion passage measured by RSI.

Furthermore, an additional complication arises from the timing of the derived values. The 4 ± 2 value of δ_{DG}^{V} (Rotundi et al. 2015) was obtained early in the mission, and differs from the mission-integrated δ_{DG}^{V} determinations. The dust-to-gas ratio may have changed over the course of the mission (Fulle et al. 2016a, 2016b). And/or the activity of 67P and volatile-bearing fallback materials could result in different values/ranges for δ_{DG}^{V} and δ_{RI} (Fulle et al. 2019).

Presently, there are two opposed interpretations of the refractory-to-ice mass ratio estimates shown in Table 2 and Fig. 5 within the community. One interpretation is that the uncertainties in the measurements themselves and in the steps needed to derive estimates of the refractory-to-ice mass ratio of *Rosetta* data analyzed to date are too large to draw a firm conclusion. Another interpretation is that a potential bias associated to the collection principle of COSIMA (see Sect. 4.1.4) justifies discarding those results and accepting a refractory-to-ice mass ratio of 3 or greater as consistent with all other *Rosetta* analyses to date. Such a minimum value would then be consistent with model predictions of 67P formation by gravitational collapse of pebbles driven by streaming instability in the protosolar disk (Lorek et al. 2016; Blum et al. 2017), albeit with the potential caveat that no predictions of refractory-to-ice mass ratios for alternate formation models have been published to date, to the best of our knowledge.

4 Discussion

4.1 Uncertainties on Instrument Measurements and Derived Parameters

Each and every parameter involved in the estimation of δ_{DG} and δ_{RI} is derived from instrument measurements with their own individual statistical and systematic errors that may not be completely known. Furthermore, a significant *a posteriori* modeling effort is often required to derive the parameters needed to constrain the mass ratios. Therefore, uncertainties and approximations in the models used to analyze the data should be considered, as well as potential biases associated to the nature and origin of materials being measured. This translates into the wide ranges of plausible dust-to-gas and refractory-to-ice mass ratios reported in Table 2 and Fig. 5.

4.1.1 Total Mass and Mass Loss

The nucleus mass of 67P is amongst the best constrained values used in this work, because of the very low spacecraft velocity relative to 67P, high-precision X-band tracking, and extended stay at close distances that maximized spacecraft trajectory perturbations by the interactions of the gravity field of the comet with the spacecraft. The nucleus mass was determined both before and after the 2015 perihelion passage to a precision of 0.03% (Pätzold et al. 2016) and 0.01% (Pätzold et al. 2019), respectively. The mass loss due to the 2015 perihelion passage is 10.5×10^9 kg, or around 0.1% of the total nucleus mass (Pätzold et al. 2019), at an uncertainty of 32%. The total mass loss places constraints on the mass loss of volatiles determined by the other instruments.

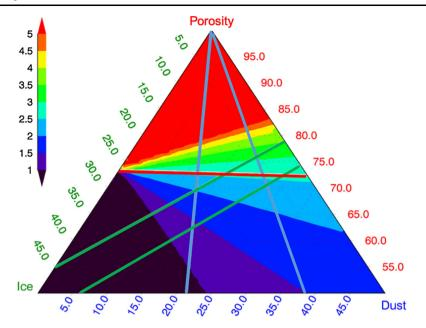


Fig. 6 Ternary diagram of the dust permittivity as a function of the volume percentages of ice, dust (i.e. carbon with silicates), and porosity, with the constraints on the average density (green lines), on the refractory to ice ratio (blues lines) and from CONSERT measurements (red lines). Refractory-Ice-Porosity volume fractions that meet the three constraints are located within the triangle defined by the upper green line, the right blue line, and the red line. Modified after Hérique et al. (2016)

4.1.2 Dielectric Properties

The composition estimation by CONSERT and, consequently, the δ_{RI} of the nucleus, are based on the modeling of the effective permittivity from models of ice and dust fractions (Hérique et al. 2016). This model uses the following physical quantities as inputs.

Density: The modelled cometary material (ice, refractory and porosity) has to be compliant with both the average permittivity and the average density which is assumed to be $\rho = 533 \pm 6 \text{ kg m}^{-3}$, derived from mass measurements obtained by the *Rosetta* Radio Science Investigation (Pätzold et al. 2016) and the observed volume of 67P nucleus based on the 67P shape model (Preusker et al. 2015). In the retrieval process, the lower limit of δ_{RI} comes from the upper limit of the density (upper green line in Fig. 6).

Refractory-to-Ice ratio: The data retrieval approach developed in Hérique et al. (2016) takes a $\delta_{RI} = 4 \pm 2$ (blue lines in Fig. 6) as input (Rotundi et al. 2015). Model calculations providing a good fit to the CONSERT data fall in the range of δ_{RI} 3–6, which implies that for pure water ice, 3 is a lower limit. Values greater than 6 cannot be excluded as they have not been included in this analysis.

Ice fraction: The ice fraction considered consists of H_2O , CO_2 and CO ices, with a maximum of 14% mass fraction of CO_2 (8% molecular abundance) and 15% CO (13% mol.), with permittivity ranging from 2.7 to 3.3 for density values of 931 to 1171 kg m⁻³. Considering the ice fraction, the main uncertainties on the retrieved δ_{RI} is from the CO_2 and CO contents: a larger fraction of CO_2 and CO, up to 30% each, would decrease the permittivity of the ice fraction, and consequently may be consistent with δ RI values as low as ~2.2.

The dielectric constant of such an ice-dust-porosity mixture remains compatible with that derived from CONSERT measurements.

The portion of the 67P nucleus probed by CONSERT appears absent of heterogeneities at the few-meters scale or more (Hérique et al. 2019). The measurement approach is not sensitive to local variability in δ RI. CONSERT measurements only allow for estimating the average δ RI value within the probed volume.

It must be noted that the analyses presented in this article assume that the whole 67P nucleus is homogeneous and that its fraction probed by CONSERT at the southern border of the Hatmehit region is truly representative of the nucleus. The composition of the nucleus surface and its interior appear homogeneous at large scales, however no *Rosetta* data can fully validate this assumption.

4.1.3 Volatiles: Production Rates, Mass Loss, Extended Sources

Uncertainties on Production Rates and Mass Loss Derivation

Deriving production rates and mass loss from measurements involves multiple modeling steps, typically with simplifying assumptions in order to keep the computation times manageable, and also calibration steps that will not be described here. Remote sensing instruments are sensitive to the molecular absorption or emission of photons at specific wavelengths (rotational modes of H₂O, NH₃, CH₃OH, and CO for MIRO, and vibrational modes excited by fluorescence for VIRTIS) along their line of sight, thus the determination of production rates relies on both coma models and excitation models. ROSINA measured in-situ, at the location of the spacecraft, the total gas density directly using its COma Pressure Sensor (COPS), and the nature and relative proportions of coma constituents ionized within the instrument for detection and counting.

Coma models are used to predict the entire outgassing pattern from the nucleus and determine the local density, temperature, and velocity of the gas within the portions of the coma probed along the line of sight for remote sensing instruments (Biver et al. 2019), or at the spacecraft for ROSINA (Bieler et al. 2015a, 2015b; Kramer et al. 2017; Läuter et al. 2019). These models typically use as basis either the physical interactions between gas molecules, such as the Direct Simulation Monte Carlo approach (Fougère et al. 2016a; Zakharov et al. 2018) or a simplified collosionless coma as used to invert source location from ROSINA/COPS (Kramer et al. 2017) and ROSINA/DFMS data (Läuter et al. 2019), or the geometric characteristics of the coma as observed (Biver et al. 2015, 2019). For all approaches, the 67P coma is found to be extremely asymmetric, with water activity originating primarily from the illuminated portions of the nucleus at any point in time, and additionally with latitudinal variability for some species (Hässig et al. 2015). The asymmetry of the coma is three dimensional, and although 1D simulations can mimic some of this complexity by adding plume contributions with very good performance (Biver et al. 2019), the actual structure of the coma may add unforeseen uncertainties.

The analysis of remote sensing spectral data requires excitation models, as well as radiative transfer models. Combined, they enable the retrieval of the column density along the line of sight of the molecule(s) of interest. When lines are optically thick, the retrievals are highly dependent on assumptions on the gas local density, temperature and velocity field. These parameters have been evaluated at best when interpreting MIRO observations (Biver et al. 2019). As far as possible, optically thin lines have been used to infer column densities and production rates from MIRO and VIRTIS data (Bockelée-Morvan et al. 2016; Biver et al. 2019).

In-situ volatile data acquired by ROSINA is also dependent on coma models and laboratory measurements. Coma models are needed to extrapolate the density of the molecule(s) of interest throughout the coma from measurements made locally (Fougère et al. 2016a) to derive production rates. Laboratory measurements are used to constrain the fragmentation pattern and ionization efficiency of these molecules (and/or their fragments) in ROSINA/DFMS and ROSINA/RTOF, and thus their individual contribution to specific peaks observed within the mass spectra obtained. Note that the analysis of ROSINA/COPS data does not require such laboratory efforts, as the COPS sensor solely measures gas density.

Lastly, all the individual sets of measurements need to be integrated over time to derive total volatile mass losses (Biver et al. 2019; Läuter et al. 2019), as was done in the initial empirical estimate by Hansen et al. (2016). This step adds further uncertainty to the results despite the high cadence of mapping measurements by MIRO and the regular acquisition of ROSINA data that have been planned throughout the comet operations phase (Taylor et al. 2017; Vallat et al. 2017).

Extended Water Sources: Hidden Ice in Escaping Boulders?

Extended sources may be associated to ice-bearing grains that start sublimating in the coma once they are beyond Rosetta's position (within the first few tens – hundreds of km around the nucleus). Such sources of gas could explain some OSIRIS dust observations (Agarwal et al. 2016; Gicquel et al. 2016). Extended sources of water are abundant at 103P/Hartley, a hyperactive comet (A'Hearn et al. 2011), and have been suggested on other comets such as 1P/Halley where distant sources of specific compounds (not water) were identified (Eberhardt 1999).

In the particular case of 67P, *Odin* (Frisk et al. 2003) conducted space-based observations of the 557 GHz rotational line of H₂O at 67P, which is amongst the lines measured by MIRO, in November 2015. The line was not detected after 40 hrs of integration time and the 3-sigma noise yields an upper limit in production rate of $<3.3 \times 10^{27}$ molecules/s (Biver et al. 2019). From the MIRO measurements at the same time, the water production rate was (2.2 ± 0.1) $\times 10^{27}$ molecules/s (Biver et al. 2019). Furthermore, the peak water production rate derived from *PROCYON* Lyman α measurements (Shinnaka et al. 2017) is also about 50% higher than determined by MIRO, see Table 1.

Even though extended sources are not required to explain the measurements, due to the measurement uncertainties it cannot be excluded that up to ~ 50% of the water production (and presumably other volatiles) could originate from coma boulders that are escaping and do not have time to fully release their volatiles while in the vicinity of the comet explored by Rosetta. Since these volatiles would be undetected by *Rosetta*, this contribution of volatiles would be part of the dry dust mass loss calculated in Sect. 3.4.3. As a consequence, the dust-to-water $\delta_{\text{DG}}^{\text{H}_2\text{O}}$ and dust-to-all-volatiles $\delta_{\text{DG}}^{\text{V}}$ mass ratios determined in the inner coma by *Rosetta* (Table 2 and Fig. 5) could be somewhat overestimated.

4.1.4 Production Rates and Mass Loss of Dust

Determining the production rate and mass loss of dust requires several elements: a good knowledge of the grain size distribution, composition and/or density, overall distribution around the nucleus to expand from local measurements to spatially-integrated production rates, and their evolution over time. The latter includes fallback materials and their uncertainties, which are discussed separately in Sect. 4.2.2.

GIADA and COSIMA used different approaches to constrain the density of dust particles. GIADA measured directly scattered light, velocity, and momentum of dust particles of a few µm to mm diameter. Particle mass and density was then derived from these measurements. COSIMA/COSISCOPE relied on optical observations to infer the properties of the particles. The density of particles collected by GIADA is on order of 800 kg m⁻³ (Fulle et al. 2017), while the density of dust particles after fragmentation within COSIMA is significantly lower, in the range 100–400 kg m⁻³ (Hornung et al. 2016).

COSIMA might have collected particles from one or two potential families, one with a fractal dimension of 2.5-3 and a spread in impact velocity, and the other <2 if all particles impacts with the same velocity (Lasue et al. 2019). A large fraction of the dust entering COSIMA is reflected, owing to a mass transfer efficiency estimated to 1 to 10% depending on size and velocity of incoming particles (Ellerbroek et al. 2019). This potential collection bias of COSIMA based on a collection or detection area suggests that a fractionation of the dust populations might be applicable. The GIADA measurement principle, which catches dust particles as they fly into the instrument, is not affected by this type of bias.

A coma model is then needed to extrapolate to the scale of the entire coma. Dust is lifted by gas drag, therefore all uncertainties on outgassing of volatiles propagate to the dust lifting, while additional sources of uncertainties exist due to the size, shape, density of the dust, potential ice content that is not measurable optically nor by any in-situ method conducted near room temperature, and processes through which it is lifted (see Vincent et al. 2019, this book).

For instance, this approach was used by Ott et al. (2017) to derive the total mass loss over 53 days around perihelion from parallax imaging of \sim 1–30 cm dust particles. The latter observations were restricted to 6 km from the Rosetta spacecraft in the few occurrences where such particles were imaged, implying that these dm-scale dust particles were on escape trajectories (radial velocity >1 m/s, 200 km distance from the nucleus). The extrapolation of the individual measurements over the 53-day period of observation yields a greater integrated amount of ejected (and lost) materials than the total 67P mass loss determined by RSI. Two lines of interpretation can explain this discrepancy. A fraction of these dm-scale coma particles, outside of the terminator plane where Rosetta was located, could fall back on the nucleus (Fulle et al. 2019). Or the sources of uncertainties associated to the derivation of volume, or subsequent extrapolation to particle mass then total mass, may be poorly constrained. These sources of uncertainties include distance/size from the parallax measurement (Drolshagen et al. 2017), density (a very high value of 1000 kg m⁻³ was used), albedo, and statistical uncertainties. Note that the density does not affect the subsequent study by Fulle et al. (2019), and the assumed albedo of these particles is consistent with that measured by Bertini et al. (2018).

4.2 Uncertainties on Materials Observed, Fallback Extent, and Activity Scenario

4.2.1 Thermal Processing, Erosion, and Water Outgassing

Often the dust-to-volatile ratio of a comet is measured in its coma, e.g. Fulle et al. (2019) and therein. But how representative is it of the refractory-to-ice ratio in the nucleus? In other words, what can we learn from coma measurements for the nucleus composition when accepting that:

- 1) The amount of hidden ice in the dm-scale escaping or falling back dust particles is widely unknown (Sect. 4.1.3). It is mostly inaccessible for remote sensing instruments and difficult to model because of the lack of detailed information on parameters needed.
- The escaping materials may have been altered by thermal processing and may not represent the original bulk properties.

Parameter	Units	Low inertia	High inertia
Thermal inertia ^a	$J m^{-2} K^{-1} s^{-0.5}$	10	170
Density ^b	$\mathrm{kg}\mathrm{m}^{-3}$	538	538
Specific heat ^c	$J kg K^{-1}$	540	540
Thermal conductivity	${ m W}{ m m}^{-1}{ m K}^{-1}$	3.4×10^{-4}	0.1
Diurnal skin depth (12.4 hours period)	m	4×10^{-3}	7×10^{-2}
Seasonal skin depth (6.44 years period)	m	0.28	4.7

Table 3 Thermal properties and corresponding thermal skin depths of the 67P surface

^aGroussin et al. (2019, this issue)

^bPreusker et al. (2017)

^cCorresponding to a dust/ice mass ratio of 2 at 120 K (Winter and Saari 1969; Herman and Weissman 1987) (Groussin et al. 2019, this issue). Higher dust/ice ratios would yield lower specific heat values and hence higher conductivity, resulting in larger skin depth values

Thermal Properties

Thermal and mechanical models can evaluate both the loss of volatiles in the escaping materials and the consequences of activity for the refractory-ice-ratio at the surface of the nucleus. For modeling such heat transfer processes, one has to know the thermal and mechanical properties of the materials involved. *Rosetta* instruments (MIRO, VIRTIS, OSIRIS, RSI, MUPUS, and SESAME) provided some physical characteristics that are related to the thermal inertia: density, strength, diurnal period, and thermal conductivity (for a review, see Marshall et al. (2018) and Groussin et al. (2019), this issue). The thermal inertia was derived from Rosetta measurements with considerable error bars. It controls the temperature profile at the surface and the thermal skin depth that characterizes the penetration depth of the diurnal and seasonal heat waves, respectively, e.g. Prialnik et al. (2004).

Table 3 offers simple calculations of the thermal conductivity of the nucleus material and the corresponding thermal skin depths for lower and upper limits of the most plausible range of thermal inertias (Groussin et al. 2019 this issue). The diurnal skin depth is extremely low, no more than a few cm, as shown from MIRO continuum observations (Schloerb et al. 2015), while the seasonal skin depth can be up to a few meters. Typically, the heat wave propagates to \sim 2-3 skin depths, as the skin depth only corresponds to a 1/e attenuation of the amplitude of temperature variations as compared to the surface.

Nucleus Erosion

These estimates of thermal processing length scale can then be compared to the length scale of nucleus erosion. Neglecting uncertainties on reported values for simplicity, the total mass loss of 67P around the 2015 perihelion passage is 10.5×10^9 kg (Pätzold et al. 2019), the nucleus volume is 18.56 km³ and its surface area is 51.7 km² (Preusker et al. 2017). If we assume the erosion to be the same everywhere on the surface, the thickness of eroded materials is 37.7 cm. Non-uniform erosion due to the extreme seasonal asymmetry may further increase the thickness of this layer in the southern regions. Since a considerable amount of material that is lifted off later falls back to the surface, a near-surface eroded/redistributed layer is likely on order of ~ a meter thick, and perhaps more in the Southern regions (about 4 m suggested by Fulle et al. 2019).

Figure 7 compares the skin depths with the thickness of the erosion layer for several values of thermal inertia and percentage of fallback materials. The higher the inertia and the lower the fallback are, the more seasonal processing of the nucleus affects the near-surface

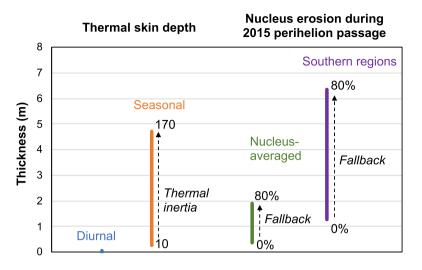


Fig. 7 Comparison of the skin depth of thermal processing for diurnal and seasonal periods of 67P with the thickness of materials eroded and redistributed by the 2015 perihelion passage

materials that are later on measured in the coma. Seasonal processing is of the same order as nucleus erosion. Therefore, even the dm-size particles found in the coma have likely been already processed to some extent, perhaps even prior to their ejection. This eventuality has been incorporated in the recent analysis of coma boulders ejection timescale and redeposition, and their implications for a possibly high (>3) refractory-to-ice mass ratio (Fulle et al. 2019).

Refractory-to-Ice Mass Ratio, Dust Mantle Thickness, and Outgassing

As illustrated in Table 2 and Fig. 5, and previously suggested (Fulle et al. 2019), the dustto-gas ratio measured in the lost materials could differ substantially from the refractory-toice ratio within the 67P nucleus. If indeed the dust-to-gas ratio of the escaping materials is continuously lower than the refractory-to-ice in the nucleus, refractories would become progressively enriched at the surface of the nucleus either by losing volatiles or by re-deposition of fallback materials processed in the coma. This would lead to the formation of a dry lag deposit that could dampen activity, at least in some regions. Then, counter processes such as outbursts excavating deep-seated fresh materials, or extreme heterogeneities in distribution of the erosion and re-deposition of fallback materials, or mass wasting processes, would be necessary to sustain the activity over geologic timescales.

Detailed thermophysical modeling efforts further investigated the joint influence of the refractory-to-ice mass ratio and the thickness of a dry surface mantle on predicted erosion and water outgassing. A study assuming mm-size pebbles, comprised of a top dehydrated single layer over a dust-ice mixture with a δ_{RI} of 7.5, found that such a near-surface structure is compatible with multiple *Rosetta* and *Philae* measurements, and supports the interpretation that 67P formed through streaming instability (Blum et al. 2017). Model calculations with dust mantle thicknesses of 5 and 10 mm over a dust-ice mixture with δ_{RI} of 10 and 100 suggest that the water activity of 67P early on, well before perihelion, can be matched with very high δ_{RI} values (Hu et al. 2017a). In a follow-on study, the analysis of OSIRIS images for erosion rates in specific regions and dust cover re-deposition suggest that extremely high δ_{RI} values up to 100 cannot be excluded, and that much lower δ_{RI} as low as 4 may

also be consistent with the results (Hu et al. 2017b). Computations using the complex *Rome* thermophysical model (Capria et al. 2017), which couples orbital evolution, starting composition, thermal properties, and mass balance for loss of volatiles and gas drag for loss of refractories, were run for two example locations that received intense insolation around the 2015 perihelion and δ_{RI} values of 4 and 10, including in the Anhur region where VIRTIS-M IR data suggested the temporary exposure of carbon dioxide ice (Filacchione et al. 2016b). These calculations suggest that a multi-decimeter erosion could occur around perihelion and preserve almost unaltered materials at relatively shallow depths <1 m after erosion (Capria et al. 2017).

Two aspects of the studies listed above are noteworthy. First, the refractory-to-ice mass ratio is an input parameter to the models, thus cannot be fully constrained by them unless inversion schemes were used to estimate sensitivity to, and uncertainties on, input parameters (which these studies did not investigate). Second, these works relied on published δ_{RI} values available at the time (Rotundi et al. 2015; Fulle et al. 2017), all of which were of 3 and above.

A recent study (Attree et al. 2019) constrains the activity of 67P by using both the ROSINA data of the water production and the non-gravitational forces derived from the spin change. They found that a complex pattern of the ice surface fraction that changes with time and surface region explains the measurements best. Further studies are needed to investigate the sensitivity of thermophysical models to their input parameters, to determine whether they could be used to reliably constrain δ_{RI} , and to investigate if low δ_{RI} values commensurate with the mission-integrated δ_{DG} can be excluded.

4.2.2 Contribution of Re-Activation of Deposited Materials to Activity

The evidence for North-South asymmetry in morphology and dust cover seems naturally related to seasonal variability in activity, as discussed in Sect. 2.3. It is an unexpected feature of 67P, with high obliquity of its spin axis together with its elliptic orbit and the specific positions of the nodes between its orbital and equatorial planes. There are however several aspects that need confirmation to validate the proposed scenario, and its implication of a possibly extremely high δ_{RI} suggested by Fulle et al. (2019).

The main line of evidence for the scenario illustrated in Fig. 2 is a combination of factors: morphology consistent with fallback of material (originating from the Southern regions at perihelion) in the Northern regions, as well as predicted fallback in the North greater than mass loss of volatiles and dust associated to native activity, and lastly activity during the Northern summer originating presumably from Hapi where this fallback may dominate. However, this combination of factors could be at least in part circumstantial.

It must be noted that the coma models used to invert ROSINA DFMS data into activity maps (Fougère et al. 2016a) do not have unique solutions (in particular because each measurement is at one specific location within the coma at a time, and coverage can only be partial due to spacecraft trajectories). Zakharov et al. (2018) have shown that multiple other solutions to the activity distribution can yield the results obtained by ROSINA, some of these solutions having little to no H_2O originating from the Hapi region itself. Furthermore, the surface activity maps recently derived from ROSINA/DFMS data (Läuter et al. 2019) show a widely varying distribution of activity, with Hapi and potential fallback materials only partially contributing to the activity in the North.

In addition, Vincent et al. (2016a) have suggested that jets observed in the northern regions during their summer are mostly consistent with activity occurring along cliffs and walls, where mass wasting would expose fresher materials and their ice content get sublimated fairly rapidly to form dust jets. A similar scenario has also been put forth to explain the large Ashwan cliff collapse (El-Maarry et al. 2017; Pajola et al. 2017). Nevertheless, some dust jets in the Northern regions clearly originate from the smooth areas within Hapi (Shi et al. 2018). Thus, the proposed re-activation of fallback material as a key contributor to the Northern activity is consistent with some observations, but may not be the only mechanism involved.

Lastly, the longevity of different ices within dm-scale particles that would be transported from the South to the North is advocated for (Fulle et al. 2019). Nevertheless, it remains to be fully evaluated, as function of the thermal and mechanical properties of these materials, the volatility of the ice species, how long their transport requires, how they rotate in the coma and are illuminated, how they lose their ices, and what conditions they experience following re-deposition.

4.3 Future Research, Instruments, and Missions

4.3.1 Future Research Using Rosetta Data

Despite more than two years spent in orbit around 67P, the analysis of *Rosetta* data to date only allows to determine the dust-to-gas and refractory-to-ice mass ratios with very low precision, see Fig. 5. Further analysis of Rosetta data may help better constrain some of the parameters involved in these estimates. A few examples follow.

1) A quantification of the distribution of erosion and the possible extent of fallback materials from OSIRIS data could shed a new light on lateral transport processes on 67P. First erosion estimates have been conducted in selected areas from shadows cast by boulders and cliffs to estimate height, and from excavation of cavities (Fornasier et al. 2019; Hasselmann et al. 2019). In addition, high-resolution local Digital Terrain Models pre- and post-perihelion can help measure surface changes. The combination of Multi-resolution StereoPhotoClinometry by Deformation MSPCD (Capanna et al. 2015) with stereophotogrammetry shape modeling (Preusker et al. 2017), can achieve much higher resolution than currently available. These new approaches will likely improve the quantification of the mass transport processes in the near future.

2) Improving our knowledge of the history and thermal properties of the dm-scale particles before ejection/during flight/after re-deposition, as well as the relative contributions of fallback materials and fresher materials exposed by mass wasting to the 67P activity, may provide additional constraints on the original δ_{RI} of these materials.

3) An extensive set of thermophysical calculations that encompasses the entire surface of 67P, and uses inversion to constrain the dust mantle thickness and the refractory-to-ice ratio over extreme ranges of possible input values, would be a necessary step towards understanding how sensitive these models are to their input parameters. They could in particular test the hypothesis that δ_{DG} and δ_{RI} differ largely, whether at single points in time and/or over extended periods of time.

4.3.2 Potential Future Instruments and Missions

Another factor that likely contributes to the low precision of the dust-to-gas and refractoryto-ice mass ratio estimates is the lack of direct observations of the deep interior and shallow subsurface of the nucleus. Onboard *Rosetta*, CONSERT probed a limited part of 67P's small lobe, while RSI did not conclusively find density differences between the two lobes. Direct observation of materials from the deep interior would be crucial to characterize the composition of pristine material and then to access directly δ_{RI} . The direct observation of the shallow subsurface is also crucial to better understand comet activity processes including re-deposition and re-condensation.

Radar is the most mature technique to probe both the pristine interior and the shallow subsurface. Two different instruments or channels can achieve these objectives: 1) A low frequency radar to probe the deep interior, which could be a monostatic radar like MARSIS onboard *Mars Express* (Picardi et al. 2005) or bistatic radar with a Lander like CONSERT onboard *Rosetta* (Kofman et al. 1998). 2) A higher frequency radar to probe the first few tens of meters of the nucleus with decimeter resolution, in order to detect layers and undergrounds structures like HFR developed in the frame of AIDA mission (Michel et al. 2016; Hérique et al. 2018).

For example, two monostatic radars have been proposed to instrument the *Castalia* mission concept to Main Belt comet 133P/Elst-Pizzaro, proposed to ESA for the recent M5 cosmic vision round (Snodgrass et al. 2018).

Future comet missions carrying such radar instruments could better understand the vertical structure of the first ten to tens of meters of the subsurface with high vertical resolution. This would help better constrain the composition of the nucleus and its gradients over the thickness most affected by cometary activity (Fig. 7), which is necessary to fully address the δ_{RI} issue of 67P and other comets. In addition, better knowledge of the fine-scale structure of the most active layer of comet nuclei would likely enhance our understanding of cometary activity.

Lastly, the ideal way to determine the refractory-to-ice ratio within the nucleus of 67P and other comets would obviously be to analyze directly representative materials sampled at depth within the nucleus. *Rosetta* was intended to be a sample return mission at its inception (following the 1986 flyby of 1P/Halley by *Giotto*), but the concept was modified into bringing a laboratory to 67P because of the technological challenges associated with sampling, returning, and curating cryogenic samples.

The NRC Planetary Decadal survey report "Visions and Voyages" for the decade 2013-2022 advocated that a cryogenic comet sample return mission would have by far the highest scientific return for the Small Bodies community. That report also acknowledged the lack of maturity for the acquisition, return and curation of a cryogenic comet sample, then advocated for the present decade for a non-cryogenic comet surface sample return mission.

Cryogenic sampling and containment systems are being developed as part of other technology development efforts, for example as suggested for the Triple-F mission concept (Küppers et al. 2009). A cryogenic comet sample return mission equipped with instruments capable of assessing heterogeneities within the nucleus may be able to identify a most volatile-rich and porous, least processed region at depth. If the deep interior is homogeneous, a sample may be representative and inform the refractory-to-ice mass ratio. If the deep interios is heterogeneous at the scale of the sample, this may not enable a determination of the refractory-to-ice ratio of the nucleus to a precision better than *Rosetta*, however the sample would retain the textural information that holds the clues as to processes through which it formed in the outer protosolar disk. More than 30 years after the flyby of 1P/Halley by *Giotto* (Reinhard 1986), further efforts by space agencies around the world are needed to turn a cryogenic comet sample return mission concept into a reality.

5 Conclusions

Rosetta data obtained at 67P enabled multiple estimates of the dust-to-gas mass ratio in the coma and the refractory-to-ice mass ratio within the nucleus. These estimates are overall of low precision, because of the uncertainties associated to individual measurements, the numerous models that need to be used to derive global production rates and mass loss from measurements made at one location and one point in time (hence large extrapolations both spatially and over time), and complications arising from the redistribution of materials around the nucleus and the poor knowledge of their composition and ice content.

The mission-integrated dust-to-gas ratio δ_{DG} , based on total mass loss of the nucleus and the total mass loss of volatiles, is probably the best constrained parameter to date. A δ_{DG} value of 2.3 or lower encompasses both remote sensing and in-situ determinations (considering the 1-sigma upper limit from the 1.5 ± 0.8 remote sensing determination, and although one cannot discard at this time the potential for systematic errors to affect this result).

However, it appears difficult to place firm lower or upper limits on the refractory-toice mass ratio. Opposing views are expressed to date on this topic within the community. Some argue that the data and analyses presently available have reached the level of maturity necessary to draw conclusions, while others caution that the numerous sources of uncertainties associated to the derivation of the refractory-to-ice mass ratio (retrievals, activity scenario, extent and composition of fallback materials, along with putative heterogeneities in composition within the nucleus and variability in comet activity through time) may not be understood and quantified well enough yet to support such conclusions.

It has been previously suggested that the dust-to-gas mass ratio measured in the coma may deviate significantly from the refractory-to-ice mass ratio in the nucleus, at least at a single point in time. One would expect that the integrated mass losses of dust and ice would help bound the refractory-to-ice mass ratio in the nucleus, but that is not the case at present.

Upcoming analyses of *Rosetta* data may shed a new light on the extent of fallback materials and erosion, and bring new quantified information on lateral transport processes. In turn, these new pieces of information may provide new constraints on the refractory-to-ice mass ratio within the 67P nucleus.

The most important lesson from *Rosetta* on the topic of dust-to-gas and refractory-to-ice mass ratios is probably that dust-to-gas mass ratio estimates from observations of cometary comae at limited points in time may not be representative of the refractory-to-ice mass ratio within the observed nuclei. This emphasizes the need for instrumentation tailored to investigating the interior and near-surface of comet nuclei and their contribution to cometary activity, and for future space missions to comets.

Acknowledgements Rosetta is an ESA mission with contributions from its Member States and NASA. Rosetta's Philae lander is provided by a consortium led by DLR, MPS, CNES and ASI. The authors are grateful to two anonymous reviewers for comments that helped improve on this manuscript, to Vincenzo Della Corte for valuable discussions of the GIADA collection and measurement principles, and to Marco Fulle for numerous discussions on determinations of the dust-to-gas and refractory-to-ice mass ratios, methods, and uncertainties. The Rosetta RSI experiment was funded by the Bundesministerium für Wirtschaft BMWi, Berlin, via the German Space Agency DLR, Bonn, under grants 50QM1401 and 50QM1802 for RIU Cologne, 50QM1302 for Max Planck Institute for Solar System Research, Göttingen, and 50QM1002 and 50QM1704 for UniBw München. The RSI team expresses deep appreciation for the critical support provided the ESTRACK and DSN ground station networks during the data acquisition periods. This project has received funding from the European Union's Horizon 2020 research and innovation program under grant agreement No 686709. This work was supported by the Swiss State Secretariat for Education, Research and Innovation (SERI) under contract number 16.0008-2. The opinions expressed and arguments employed herein do not necessarily reflect the official view of the Swiss Government. This work was supported in part by the H2020 MiARD project. Part of this work has been conducted at the Jet Propulsion Laboratory, California Institute of Technology, under contract to NASA. MC acknowledges support from the US Rosetta Project, which manages the NASA contributions to Rosetta. Government sponsorship acknowledged.

Publisher's Note Springer Nature remains neutral with regard to jurisdictional claims in published maps and institutional affiliations.

Open Access This article is licensed under a Creative Commons Attribution 4.0 International License, which permits use, sharing, adaptation, distribution and reproduction in any medium or format, as long as you give appropriate credit to the original author(s) and the source, provide a link to the Creative Commons licence, and indicate if changes were made. The images or other third party material in this article are included in the article's Creative Commons licence, unless indicated otherwise in a credit line to the material. If material is not included in the article's Creative Commons licence and your intended use is not permitted by statutory regulation or exceeds the permitted use, you will need to obtain permission directly from the copyright holder. To view a copy of this licence, visit http://creativecommons.org/licenses/by/4.0/.

References

- J. Agarwal, M. A'Hearn, J.-B. Vincent, C. Güttler, S. Höfner, H. Sierks, C. Tubiana, C. Barbieri, P. Lamy, R. Rodrigo, Acceleration of individual, decimetre-sized aggregates in the lower coma of comet 67P/Churyumov–Gerasimenko. Mon. Not. R. Astron. Soc. 462(Suppl 1), S78–S88 (2016)
- J. Agarwal, V. Della Corte, P. Feldman, B. Geiger, S. Merouane, I. Bertini, D. Bodewits, S. Fornasier, E. Grün, P. Hasselmann, Evidence of sub-surface energy storage in comet 67P from the outburst of 2016 July 03. Mon. Not. R. Astron. Soc. 469(Suppl 2), s606–s625 (2017)
- M.F. A'Hearn, M.J. Belton, W.A. Delamere, L.M. Feaga, D. Hampton, J. Kissel, K.P. Klaasen, L.A. McFadden, K.J. Meech, H.J. Melosh, EPOXI at comet Hartley 2. Science 332(6036), 1396–1400 (2011)
- K. Altwegg, H. Balsiger, A. Bar-Nun, J.-J. Berthelier, A. Bieler, P. Bochsler, C. Briois, U. Calmonte, M. Combi, J. De Keyser, 67P/Churyumov-Gerasimenko, a Jupiter family comet with a high D/H ratio. Science 347(6220), 1261952 (2015)
- N. Attree, L. Jorda, O. Groussin, S. Mottola, N. Thomas, Y. Brouet, E. Kührt, M. Knapmeyer, F. Preusker, F. Scholten, J. Knollenberg, S. Hviid, P. Hartogh, R. Rodrigo, Constraining models of activity on comet 67P/Churyumov-Gerasimenko with Rosetta trajectory, rotation, and water production measurements (2019). ArXiv:e-prints
- G. Aumatell, G. Wurm, Ice aggregate contacts at the nm-scale. Mon. Not. R. Astron. Soc. 437(1), 690–702 (2014)
- H. Balsiger, K. Altwegg, P. Bochsler, P. Eberhardt, J. Fischer, S. Graf, A. Jäckel, E. Kopp, U. Langer, M. Mildner, Rosina–Rosetta orbiter spectrometer for ion and neutral analysis. Space Sci. Rev. 128(1–4), 745–801 (2007)
- H. Balsiger, K. Altwegg, A. Bar-Nun, J.-J. Berthelier, A. Bieler, P. Bochsler, C. Briois, U. Calmonte, M. Combi, J. De Keyser, Detection of argon in the coma of comet 67P/Churyumov-Gerasimenko. Sci. Adv. 1(8), e1500377 (2015)
- A. Bardyn, D. Baklouti, H. Cottin, N. Fray, C. Briois, J. Paquette, O. Stenzel, C. Engrand, H. Fischer, K. Hornung, Carbon-rich dust in comet 67P/Churyumov-Gerasimenko measured by COSIMA/Rosetta. Mon. Not. R. Astron. Soc. 469(Suppl 2), S712–S722 (2017)
- M.S. Bentley, R. Schmied, T. Mannel, K. Torkar, H. Jeszenszky, J. Romstedt, A.-C. Levasseur-Regourd, I. Weber, E.K. Jessberger, P. Ehrenfreund, Aggregate dust particles at comet 67P/Churyumov– Gerasimenko. Nature 537(7618), 73 (2016)
- J.-L. Bertaux, Estimate of the erosion rate from H₂O mass-loss measurements from SWAN/SOHO in previous perihelions of comet 67P/Churyumov-Gerasimenko and connection with observed rotation rate variations. Astron. Astrophys. 583, A38 (2015)
- I. Bertini, F. La Forgia, M. Fulle, C. Tubiana, C. Güttler, F. Moreno, J. Agarwal, O. Muñoz, S. Mottola, S. Ivanovsky, The backscattering ratio of comet 67P/Churyumov–Gerasimenko dust coma as seen by OSIRIS onboard Rosetta. Mon. Not. R. Astron. Soc. 482(3), 2924–2933 (2018)
- J. Biele, S. Ulamec, M. Maibaum, R. Roll, L. Witte, E. Jurado, P. Muñoz, W. Arnold, H.-U. Auster, C. Casas, The landing (s) of Philae and inferences about comet surface mechanical properties. Science 349(6247), aaa9816 (2015)
- A. Bieler, K. Altwegg, H. Balsiger, A. Bar-Nun, J.-J. Berthelier, P. Bochsler, C. Briois, U. Calmonte, M. Combi, J. De Keyser, Abundant molecular oxygen in the coma of comet 67P/Churyumov–Gerasimenko. Nature 526(7575), 678 (2015a)
- A. Bieler, K. Altwegg, H. Balsiger, J.-J. Berthelier, U. Calmonte, M. Combi, J. De Keyser, B. Fiethe, N. Fougere, S. Fuselier, Comparison of 3D kinetic and hydrodynamic models to ROSINA-COPS measurements of the neutral coma of 67P/Churyumov-Gerasimenko. Astron. Astrophys. 583, A7 (2015b)
- N. Biver, M. Hofstadter, S. Gulkis, D. Bockelee-Morvan, M. Choukroun, F. Lellouch, F.P. Schloerb, L. Rezac, W.H. Ip, C. Jarchow, P. Hartogh, S. Lee, P. von Allmen, J. Crovisier, C. Leyrat, P. Encrenaz, Distribution of water around the nucleus of comet 67P/Churyumov-Gerasimenko at 3.4 AU from the Sun as seen by the MIRO instrument on Rosetta. Astron. Astrophys. 583, A3 (2015)

- N. Biver, D. Bockelée-Morvan, M. Hofstadter, E. Lellouch, M. Choukroun, S. Gulkis, J. Crovisier, F. Schloerb, L. Rezac, P. Von Allmen, Long-term monitoring of the outgassing and composition of comet 67P/Churyumov-Gerasimenko with the Rosetta/MIRO instrument. Astron. Astrophys. 630, A19 (2019)
- J. Blum, Dust evolution in protoplanetary discs and the formation of planetesimals. Space Sci. Rev. 214(2), 52 (2018)
- J. Blum, B. Gundlach, M. Krause, M. Fulle, A. Johansen, J. Agarwal, I. von Borstel, X. Shi, X. Hu, M.S. Bentley, F. Capaccioni, L. Colangeli, V. Della Corte, N. Fougere, S.F. Green, S. Ivanovski, T. Mannel, S. Merouane, A. Migliorini, A. Rotundi, R. Schmied, C. Snodgrass, Evidence for the formation of comet 67P/Churyumov-Gerasimenko through gravitational collapse of a bound clump of pebbles. Mon. Not. R. Astron. Soc. 469, S755–S773 (2017)
- D. Bockelée-Morvan, N. Biver, The composition of cometary ices. Philos. Trans. R. Soc., Math. Phys. Eng. Sci. 375(2097), 20160252 (2017)
- D. Bockelée-Morvan, J. Crovisier, M. Mumma, H. Weaver, The composition of cometary volatiles, in *Comets II*, ed. by H.U. Keller, H.A. Weaver (2004), pp. 391–424
- D. Bockelée-Morvan, V. Debout, S. Erard, C. Leyrat, F. Capaccioni, G. Filacchione, N. Fougere, P. Drossart, G. Arnold, M. Combi, First observations of H₂O and CO₂ vapor in comet 67P/Churyumov-Gerasimenko made by VIRTIS onboard Rosetta. Astron. Astrophys. 583, A6 (2015)
- D. Bockelée-Morvan, J. Crovisier, S. Erard, F. Capaccioni, C. Leyrat, G. Filacchione, P. Drossart, T. Encrenaz, N. Biver, M.-C. de Sanctis, Evolution of CO₂, CH₄, and OCS abundances relative to H₂O in the coma of comet 67P around perihelion from Rosetta/VIRTIS-H observations. Mon. Not. R. Astron. Soc. 462(Suppl 1), S170–S183 (2016)
- U. Calmonte, K. Altwegg, H. Balsiger, J.-J. Berthelier, A. Bieler, G. Cessateur, F. Dhooghe, E. Van Dishoeck, B. Fiethe, S. Fuselier, Sulphur-bearing species in the coma of comet 67P/Churyumov–Gerasimenko. Mon. Not. R. Astron. Soc. **462**(Suppl 1), S253–S273 (2016)
- U. Calmonte, K. Altwegg, H. Balsiger, J.-J. Berthelier, A. Bieler, J. De Keyser, B. Fiethe, S. Fuselier, S. Gasc, T. Gombosi, Sulphur isotope mass-independent fractionation observed in comet 67P/Churyumov–Gerasimenko by Rosetta/ROSINA. Mon. Not. R. Astron. Soc. 469(Suppl 2), S787–S803 (2017)
- F.a. Capaccioni, A. Coradini, G. Filacchione, S. Erard, G. Arnold, P. Drossart, M. De Sanctis, D. Bockelee-Morvan, M. Capria, F. Tosi, The organic-rich surface of comet 67P/Churyumov-Gerasimenko as seen by VIRTIS/Rosetta. Science 347(6220), aaa0628 (2015)
- C. Capanna, L. Jorda, G. Gesquière, O. Groussin, P. Gutiérrez, S. Hviid, P. Lamy, S. Rodionov, D. Vibert, A new 3D shape reconstruction method for celestial bodies: multi-resolution stereophotoclinometry by deformation, in *EGU General Assembly Conference Abstracts* (2015)
- M.T. Capria, F. Capaccioni, G. Filacchione, F. Tosi, M.C. De Sanctis, S. Mottola, M. Ciarniello, M. Formisano, A. Longobardo, A. Migliorini, E. Palomba, A. Raponi, E. Kührt, D. Bockelée-Morvan, S. Erard, C. Leyrat, A. Zinzi, How pristine is the interior of the comet 67P/Churyumov-Gerasimenko? Mon. Not. R. Astron. Soc. 469, S685–S694 (2017)
- M. Choukroun, S. Keihm, F.P. Schloerb, S. Gulkis, E. Lellouch, C. Leyrat, P. von Allmen, N. Biver, D. Bockelee-Morvan, J. Crovisier, P. Encrenaz, P. Hartogh, M. Hofstadter, W.-H. Ip, C. Jarchow, M. Janssen, S. Lee, L. Rezac, G. Beaudin, B. Gaskell, L. Jorda, H.U. Keller, H. Sierks, Dark side of comet 67P/Churyumov-Gerasimenko in Aug.-Oct. 2014 MIRO/Rosetta continuum observations of polar night in the southern regions. Astron. Astrophys. 583, A28 (2015)
- V. Ciarletti, A.C. Levasseur-Regourd, J. Lasue, C. Statz, D. Plettemeier, A. Hérique, Y. Rogez, W. Kofman, CONSERT suggests a change in local properties of 67P/Churyumov-Gerasimenko's nucleus at depth. Astron. Astrophys. 583, A40 (2015)
- L. Colangeli, J. Lopez-Moreno, P. Palumbo, J. Rodriguez, M. Cosi, V. Della Corte, F. Esposito, M. Fulle, M. Herranz, J. Jeronimo, The grain impact analyser and dust accumulator (GIADA) experiment for the Rosetta mission: design, performances and first results. Space Sci. Rev. 128(1–4), 803–821 (2007)
- M. Combi, Y. Shou, N. Fougere, V. Tenishev, K. Altwegg, M. Rubin, D. Bockelée-Morvan, F. Capaccioni, Y.-C. Cheng, U. Fink, The surface distributions of the production of the major volatile species, H₂O, CO₂, CO and O₂, from the nucleus of comet 67P/Churyumov-Gerasimenko throughout the Rosetta Mission as measured by the ROSINA double focusing mass spectrometer. Icarus **335**, 113421 (2020)
- A. Coradini, F. Capaccioni, P. Drossart, G. Arnold, E. Ammannito, F. Angrilli, A. Barucci, G. Bellucci, J. Benkhoff, G. Bianchini, VIRTIS: an imaging spectrometer for the Rosetta mission. Space Sci. Rev. 128(1–4), 529–559 (2007)
- M. De Sanctis, F. Capaccioni, M. Ciarniello, G. Filacchione, M. Formisano, S. Mottola, A. Raponi, F. Tosi, D. Bockelée-Morvan, S. Erard, The diurnal cycle of water ice on comet 67P/Churyumov–Gerasimenko. Nature 525(7570), 500 (2015)
- V. Della Corte, A. Rotundi, M. Fulle, E. Gruen, P. Weissman, R. Sordini, M. Ferrari, S. Ivanovski, F. Lucarelli, M. Accolla, GIADA: shining a light on the monitoring of the comet dust production from the nucleus of 67P/Churyumov-Gerasimenko. Astron. Astrophys. 583, A13 (2015)

- V. Della Corte, R. Sordini, M. Accolla, M. Ferrari, S. Ivanovski, A. Rotundi, F.J.M. Rietmeijer, M. Fulle, E. Mazzotta-Epifani, P. Palumbo, L. Colangeli, J.J. Lopez-Moreno, J. Rodriguez, R. Morales, M. Cosi, GIADA - Grain Impact Analyzer and Dust Accumulator—onboard Rosetta spacecraft: extended calibrations. Acta Astronaut. 126, 205–214 (2016)
- V. Della Corte, A. Rotundi, V. Zakharov, S. Ivanovski, P. Palumbo, M. Fulle, A. Longobardo, Z. Dionnet, V. Liuzzi, GIADA microbalance measurements on board Rosetta: submicrometer- to micrometer-sized dust particle flux in the coma of comet 67P/Churyumov-Gerasimenko. Astron. Astrophys. 630, A25 (2019)
- J. Drążkowska, Y. Alibert, Planetesimal formation starts at the snow line. Astron. Astrophys. 608, A92 (2017)
- J. Drążkowska, C.P. Dullemond, Can dust coagulation trigger streaming instability? Astron. Astrophys. 572, A78 (2014)
- E. Drolshagen, T. Ott, D. Koschny, C. Güttler, C. Tubiana, J. Agarwal, H. Sierks, C. Barbieri, P.I. Lamy, R. Rodrigo, H. Rickman, M.F. A'Hearn, M.A. Barucci, J.-L. Bertaux, I. Bertini, G. Cremonese, V. da Deppo, B. Davidsson, S. Debei, M. de Cecco, J. Deller, C. Feller, S. Fornasier, M. Fulle, A. Gicquel, O. Groussin, P.J. Gutiérrez, M. Hofmann, S.F. Hviid, W.-H. Ip, L. Jorda, H.U. Keller, J. Knollenberg, J.R. Kramm, E. Kührt, M. Küppers, L.M. Lara, M. Lazzarin, J.J. Lopez Moreno, F. Marzari, G. Naletto, N. Oklay, X. Shi, N. Thomas, B. Poppe, Distance determination method of dust particles using Rosetta OSIRIS NAC and WAC data. Planet. Space Sci. 143, 256–264 (2017)
- P. Eberhardt, Comet Halley's gas composition and extended sources: results from the neutral mass spectrometer on Giotto, in *Composition and Origin of Cometary Materials*, (Springer, Berlin, 1999), pp. 45–52
- M.R. El-Maarry, O. Groussin, N. Thomas, M. Pajola, A.-T. Auger, B. Davidsson, X. Hu, S.F. Hviid, J. Knollenberg, C. Güttler, Surface changes on comet 67P/Churyumov-Gerasimenko suggest a more active past. Science 355(6332), 1392–1395 (2017)
- L.E. Ellerbroek, B. Gundlach, A. Landeck, C. Dominik, J. Blum, S. Merouane, M. Hilchenbach, H. John, H.A. van Veen, The footprint of cometary dust analogues – II. Morphology as a tracer of tensile strength and application to dust collection by the Rosetta spacecraft. Mon. Not. R. Astron. Soc. 486(3), 3755– 3765 (2019)
- G. Filacchione, M. De Sanctis, F. Capaccioni, A. Raponi, F. Tosi, M. Ciarniello, P. Cerroni, G. Piccioni, M. Capria, E. Palomba, Exposed water ice on the nucleus of comet 67P/Churyumov–Gerasimenko. Nature 529(7586), 368 (2016a)
- G. Filacchione, A. Raponi, F. Capaccioni, M. Ciarniello, F. Tosi, M. Capria, M. De Sanctis, A. Migliorini, G. Piccioni, P. Cerroni, Seasonal exposure of carbon dioxide ice on the nucleus of comet 67P/Churyumov-Gerasimenko. Science **354**(6319), 1563–1566 (2016b)
- S. Fornasier, S. Mottola, H.U. Keller, M. Barucci, B. Davidsson, C. Feller, J. Deshapriya, H. Sierks, C. Barbieri, P. Lamy, Rosetta's comet 67P/Churyumov-Gerasimenko sheds its dusty mantle to reveal its icy nature. Science 354, aag2671 (2016)
- S. Fornasier, C. Feller, P.H. Hasselmann, M.A. Barucci, J. Sunshine, J.-B. Vincent, X. Shi, H. Sierks, G. Naletto, P.L. Lamy, R. Rodrigo, D. Koschny, B. Davidsson, J.-L. Bertaux, I. Bertini, D. Bodewits, G. Cremonese, V. Da Deppo, S. Debei, M. De Cecco, J. Deller, S. Ferrari, M. Fulle, P.J. Gutierrez, C. Güttler, W.-H. Ip, L. Jorda, H.U. Keller, M.L. Lara, M. Lazzarin, J.J. Lopez Moreno, A. Lucchetti, F. Marzari, S. Mottola, M. Pajola, I. Toth, C. Tubiana, Surface evolution of the Anhur region on comet 67P from high-resolution OSIRIS images (2019). arXiv:e-prints
- N. Fougère, K. Altwegg, J.-J. Berthelier, A. Bieler, D. Bockelee-Morvan, U. Calmonte, F. Capaccioni, M.R. Combi, J. De Keyser, V. Debout, Three-dimensional direct simulation Monte-Carlo modeling of the coma of comet 67P/Churyumov-Gerasimenko observed by the VIRTIS and ROSINA instruments on board Rosetta. Astron. Astrophys. 588, A134 (2016a)
- N. Fougere, K. Altwegg, J.-J. Berthelier, A. Bieler, D. Bockelée-Morvan, U. Calmonte, F. Capaccioni, M.R. Combi, J. De Keyser, V. Debout, et al., Direct simulation Monte Carlo modelling of the major species in the coma of comet 67P/Churyumov-Gerasimenko. Mon. Not. R. Astron. Soc. 462(1), S156–S169 (2016b)
- N. Fray, A. Bardyn, H. Cottin, D. Baklouti, C. Briois, C. Engrand, H. Fischer, K. Hornung, R. Isnard, Y. Langevin, Nitrogen-to-carbon atomic ratio measured by COSIMA in the particles of comet 67P/Churyumov–Gerasimenko. Mon. Not. R. Astron. Soc. 469(Suppl 2), S506–S516 (2017)
- U. Frisk, M. Hagström, J. Ala-Laurinaho, S. Andersson, J.-C. Berges, J.-P. Chabaud, M. Dahlgren, A. Emrich, H.-G. Florén, G. Florin, The Odin satellite-I. Radiometer design and test. Astron. Astrophys. 402(3), L27–L34 (2003)
- M. Fulle, A.C. Levasseur-Regourd, N. McBride, E. Hadamcik, In situ dust measurements from within the coma of 1P/Halley: first-order approximation with a dust dynamical model. Astron. J. 119, 1968–1977 (2000)
- M. Fulle, C. Barbieri, G. Cremonese, H. Rauer, M. Weiler, G. Milani, R. Ligustri, The dust environment of comet 67P/Churyumov-Gerasimenko. Astron. Astrophys. 422(1), 357–368 (2004)

- M. Fulle, N. Altobelli, B. Buratti, M. Choukroun, M. Fulchignoni, E. Grün, M. Taylor, P. Weissman, Unexpected and significant findings in comet 67P/Churyumov–Gerasimenko: an interdisciplinary view. Mon. Not. R. Astron. Soc. 462(Suppl 1), S2–S8 (2016a)
- M. Fulle, F. Marzari, V. Della Corte, S. Fornasier, H. Sierks, A. Rotundi, C. Barbieri, P.L. Lamy, R. Rodrigo, D. Koschny, Evolution of the dust size distribution of comet 67P/Churyumov–Gerasimenko from 2.2 AU to perihelion. Astrophys. J. 821(1), 19 (2016b)
- M. Fulle, V. Della Corte, A. Rotundi, S. Green, M. Accolla, L. Colangeli, M. Ferrari, S. Ivanovski, R. Sordini, V. Zakharov, The dust-to-ices ratio in comets and Kuiper belt objects. Mon. Not. R. Astron. Soc. 469(Suppl 2), S45–S49 (2017)
- M. Fulle, J. Blum, S. Green, B. Gundlach, A. Herique, F. Moreno, S. Mottola, A. Rotundi, C. Snodgrass, The refractory-to-ice mass ratio in comets. Mon. Not. R. Astron. Soc. 482(3), 3326–3340 (2019)
- R. Funase, T. Inamori, S. Ikari, N. Ozaki, H. Koizumi, Initial operation results of a 50 kg-class deep space exploration micro-spacecraft PROCYON. In: 29th Annual AIAA/USU Conference on Small Satellites (2015)
- S. Gasc, K. Altwegg, H. Balsiger, J.-J. Berthelier, A. Bieler, U. Calmonte, B. Fiethe, S. Fuselier, A. Galli, T. Gombosi, Change of outgassing pattern of 67P/Churyumov–Gerasimenko during the March 2016 equinox as seen by ROSINA. Mon. Not. R. Astron. Soc. 469(Suppl 2), S108–S117 (2017)
- A. Gicquel, J.-B. Vincent, J. Agarwal, M. A'Hearn, I. Bertini, D. Bodewits, H. Sierks, Z.-Y. Lin, C. Barbieri, P. Lamy, Sublimation of icy aggregates in the coma of comet 67P/Churyumov–Gerasimenko detected with the OSIRIS cameras on board Rosetta. Mon. Not. R. Astron. Soc. 462(Suppl 1), S57–S66 (2016)
- K.-H. Glassmeier, H. Boehnhardt, D. Koschny, E. Kührt, I. Richter, The Rosetta mission: flying towards the origin of the solar system. Space Sci. Rev. 128(1–4), 1–21 (2007)
- J.M. Greenberg, A. Li, Morphological structure and chemical composition of cometary nuclei and dust. Space Sci. Rev. 90(1–2), 149–161 (1999)
- O. Groussin, G. Hahn, P.L. Lamy, R. Gonczi, G.B. Valsecchi, The long-term evolution and initial size of comets 46P/Wirtanen and 67P/Churyumov-Gerasimenko. Mon. Not. R. Astron. Soc. 376, 1399–1406 (2007)
- O. Groussin, N. Attree, Y. Brouet, V. Ciarletti, B. Davidsson, G. Filacchione, H.H. Fischer, B. Gundlach, M. Knapmeyer, J. Knollenberg, R. Kokotanekova, The thermal, mechanical, structural, and dielectric properties of cometary nuclei after Rosetta. Space Sci. Rev. 215(4), 29 (2019)
- E. Grün, H. Kochan, K. Seidensticker, Laboratory simulation, a tool for comet research. Geophys. Res. Lett. 18(2), 245–248 (1991)
- E. Grün, J. Agarwal, N. Altobelli, K. Altwegg, M.S. Bentley, N. Biver, V. Della Corte, N. Edberg, P. Feldman, M. Galand, The 2016 Feb 19 outburst of comet 67P/CG: an ESA Rosetta multi-instrument study. Mon. Not. R. Astron. Soc. 462(Suppl 1), S220–S234 (2016)
- S. Gulkis, M. Frerking, J. Crovisier, G. Beaudin, P. Hartogh, P. Encrenaz, T. Koch, C. Kahn, Y. Salinas, R. Nowicki, MIRO: microwave instrument for Rosetta orbiter. Space Sci. Rev. 128(1–4), 561–597 (2007)
- S. Gulkis, M. Allen, P. von Allmen, G. Beaudin, N. Biver, D. Bockelee-Morvan, M. Choukroun, J. Crovisier, B.J.R. Davidsson, P. Encrenaz, T. Encrenaz, M. Frerking, P. Hartogh, M. Hofstadter, W.-H. Ip, M. Janssen, C. Jarchow, S. Keihm, S. Lee, E. Lellouch, C. Leyrat, L. Rezac, F.P. Schloerb, T. Spilker, Subsurface properties and early activity of comet 67P/Churyumov-Gerasimenko. Science 347(6220), aaa0709 (2015)
- B. Gundlach, J. Blum, The stickiness of micrometer-sized water-ice particles. Astrophys. J. 798(1), 34 (2014)
- B. Gundlach, K.P. Schmidt, C. Kreuzig, D. Bischoff, F. Rezaei, S. Kothe, J. Blum, B. Grzesik, E. Stoll, The tensile strength of ice and dust aggregates and its dependence on particle properties. Mon. Not. R. Astron. Soc. 479, 1273–1277 (2018)
- C. Güttler, T. Mannel, A. Rotundi, S. Merouane, M. Fulle, D. Bockelée-Morvan, J. Lasue, A.C. Levasseur-Regourd, J. Blum, G. Naletto, Synthesis of the morphological description of cometary dust at comet 67P/Churyumov-Gerasimenko. Astron. Astrophys. 630, A24 (2019)
- K.C. Hansen, K. Altwegg, J.-J. Berthelier, A. Bieler, N. Biver, D. Bockelée-Morvan, U. Calmonte, F. Capaccioni, M. Combi, J. De Keyser, Evolution of water production of 67P/Churyumov–Gerasimenko: an empirical model and a multi-instrument study. Mon. Not. R. Astron. Soc. 462(Suppl 1), S491–S506 (2016)
- P. Hasselmann, A. Barucci, S. Fornasier, D. Bockelée-Morvan, J. Deshapriya, C. Feller, J. Sunshine, V. Hoang, H. Sierks, G. Naletto, P. Lamy, R. Rodrigo, D. Koschny, B. Davidsson, J.-L. Bertaux, I. Bertini, D. Bodewits, G. Cremonese, V. Da Deppo, S. Debei, M. Fulle, P. Gutierrez, C. Güttler, J. Deller, W.-H. Ip, H.U. Keller, L. Lara, M. De Cecco, M. Lazzarin, F. Marzari, X. Shi, C. Tubiana, Pronounced morphological changes in a southern active zone on comet 67P/Churyumov-Gerasimenko. Astron. Astrophys. 630, A8 (2019). accepted

- M. Hässig, K. Altwegg, H. Balsiger, A. Bar-Nun, J.-J. Berthelier, A. Bieler, P. Bochsler, C. Briois, U. Calmonte, M. Combi, Time variability and heterogeneity in the coma of 67P/Churyumov-Gerasimenko. Science 347(6220), aaa0276 (2015)
- A. Hérique, W. Kofman, P. Beck, L. Bonal, I. Buttarazzi, E. Heggy, J. Lasue, A.C. Levasseur-Regourd, E. Quirico, S. Zine, Cosmochemical implications of CONSERT permittivity characterization of 67P/CG. Mon. Not. R. Astron. Soc. 462(Suppl 1), S516–S532 (2016)
- A. Hérique, B. Agnus, E. Asphaug, A. Barucci, P. Beck, J. Bellerose, J. Biele, L. Bonal, P. Bousquet, L. Bruzzone, Direct observations of asteroid interior and regolith structure: science measurement requirements. Adv. Space Res. 62(8), 2141–2162 (2018)
- A. Hérique, W. Kofman, S. Zine, J. Blum, J. Vincent, V. Ciarletti, Homogeneity of 67P as seen by CONSERT: implication on composition and formation. Astron. Astrophys. 630, A6 (2019)
- G. Herman, P.R. Weissman, Numerical simulation of cometary nuclei: III. Internal temperatures of cometary nuclei. Icarus 69(2), 314–328 (1987)
- M. Hilchenbach, H. Fischer, Y. Langevin, S. Merouane, J. Paquette, J. Rynö, O. Stenzel, C. Briois, J. Kissel, A. Koch, Mechanical and electrostatic experiments with dust particles collected in the inner coma of comet 67P by COSIMA onboard Rosetta. Philos. Trans. R. Soc., Math. Phys. Eng. Sci. 375(2097), 20160255 (2017)
- M. Hirabayashi, D.J. Scheeres, S.R. Chesley, S. Marchi, J.W. McMahon, J. Steckloff, S. Mottola, S.P. Naidu, T. Bowling, Fission and reconfiguration of bilobate comets as revealed by 67P/Churyumov–Gerasimenko. Nature 534(7607), 352 (2016)
- K. Homma, T. Nakamoto, Collisional growth of icy dust aggregates in the disk formation stage: difficulties for planetesimal formation via direct collisional growth outside the snowline. Astrophys. J. 868(2), 118 (2018)
- P. Hoppe, M. Rubin, K. Altwegg, Presolar isotopic signatures in meteorites and comets: new insights from the Rosetta mission to comet 67P/Churyumov–Gerasimenko. Space Sci. Rev. 214(6), 106 (2018)
- K. Hornung, S. Merouane, M. Hilchenbach, Y. Langevin, E.M. Mellado, V. Della Corte, J. Kissel, C. Engrand, R. Schulz, J. Ryno, A first assessment of the strength of cometary particles collected in-situ by the COSIMA instrument onboard ROSETTA. Planet. Space Sci. 133, 63–75 (2016)
- X. Hu, X. Shi, H. Sierks, J. Blum, J. Oberst, M. Fulle, E. Kührt, C. Güttler, B. Gundlach, H.U. Keller, S. Mottola, M. Pajola, C. Barbieri, P.L. Lamy, R. Rodrigo, D. Koschny, H. Rickman, J. Agarwal, M.F. A'Hearn, M.A. Barucci, J.-L. Bertaux, I. Bertini, S. Boudreault, I. Büttner, G. Cremonese, V. Da Deppo, B. Davidsson, S. Debei, M. De Cecco, J. Deller, S. Fornasier, O. Groussin, P.J. Gutiérrez, P. Gutiérrez-Marqués, I. Hall, M. Hofmann, S.F. Hviid, W.-H. Ip, L. Jorda, J. Knollenberg, G. Kovacs, J.R. Kramm, M. Küppers, L.M. Lara, M. Lazzarin, J.J. López-Moreno, F. Marzari, G. Naletto, N. Oklay, M.L. Richards, J. Ripken, N. Thomas, C. Tubiana, J.-B. Vincent, Thermal modelling of water activity on comet 67P/Churyumov-Gerasimenko with global dust mantle and plural dust-to-ice ratio. Mon. Not. R. Astron. Soc. 469, S295–S311 (2017a)
- X. Hu, X. Shi, H. Sierks, M. Fulle, J. Blum, H.U. Keller, E. Kührt, B. Davidsson, C. Güttler, B. Gundlach, M. Pajola, D. Bodewits, J.-B. Vincent, N. Oklay, M. Massironi, S. Fornasier, C. Tubiana, O. Groussin, S. Boudreault, S. Höfner, S. Mottola, C. Barbieri, P.L. Lamy, R. Rodrigo, D. Koschny, H. Rickman, M. A'Hearn, J. Agarwal, M.A. Barucci, J.-L. Bertaux, I. Bertini, G. Cremonese, V. Da Deppo, S. Debei, M. De Cecco, J. Deller, M.R. El-Maarry, A. Gicquel, P. Gutierrez-Marques, P.J. Gutiérrez, M. Hofmann, S.F. Hviid, W.-H. Ip, L. Jorda, J. Knollenberg, G. Kovacs, J.-R. Kramm, M. Küppers, L.M. Lara, M. Lazzarin, J.J. Lopez-Moreno, F. Marzari, G. Naletto, N. Thomas, Seasonal erosion and restoration of the dust cover on comet 67P/Churyumov-Gerasimenko as observed by OSIRIS onboard Rosetta. Astron. Astrophys. 604, A114 (2017b)
- A. Johansen, J. Blum, H. Tanaka, C. Ormel, M. Bizzarro, H. Rickman, The multifaceted planetesimal formation process (2014). ArXiv preprint. arXiv:1402.1344
- L. Jorda, R. Gaskell, C. Capanna, S. Hviid, P. Lamy, J. Durech, G. Faury, O. Groussin, P. Gutiérrez, C. Jackman, The global shape, density and rotation of comet 67P/Churyumov-Gerasimenko from preperihelion Rosetta/OSIRIS observations. Icarus 277, 257–278 (2016)
- D.J. Joswiak, D.E. Brownlee, A.N. Nguyen, S. Messenger, Refractory materials in comet samples. Meteorit. Planet. Sci. 52, 1612–1648 (2017)
- B.A. Keeney, S.A. Stern, M.F. A'hearn, J.-L. Bertaux, L.M. Feaga, P.D. Feldman, R.A. Medina, J.W. Parker, J.P. Pineau, E. Schindhelm, H₂O and O₂ absorption in the coma of comet 67P/Churyumov–Gerasimenko measured by the Alice far-ultraviolet spectrograph on Rosetta. Mon. Not. R. Astron. Soc. 469(Suppl 2), S158–S177 (2017)
- B.A. Keeney, S.A. Stern, P.D. Feldman, M.F. A'Hearn, J.-L. Bertaux, L.M. Feaga, M.M. Knight, R.A. Medina, J. Noonan, J.W. Parker, J.P. Pineau, R.N. Schindhelm, A.J. Steffl, M. Versteeg, R.J. Vervack Jr., H.A. Weaver, Stellar occultation by comet 67P/Churyumov-Gerasimenko observed with Rosetta's Alice far-ultraviolet spectrograph. Astron. J. 157, 5 (2019)

- H.U. Keller, C. Barbieri, P. Lamy, H. Rickman, R. Rodrigo, K.-P. Wenzel, H. Sierks, M.F. A'Hearn, F. Angrilli, M. Angulo, OSIRIS-the scientific camera system onboard Rosetta. Space Sci. Rev. 128(1–4), 433–506 (2007)
- H.U. Keller, S. Mottola, B. Davidsson, S. Schröder, Y. Skorov, E. Kührt, O. Groussin, M. Pajola, S.F. Hviid, F. Preusker, Insolation, erosion, and morphology of comet 67P/Churyumov-Gerasimenko. Astron. Astrophys. 583, A34 (2015)
- H.U. Keller, S. Mottola, S.F. Hviid, J. Agarwal, E. Kührt, Y. Skorov, K. Otto, J.-B. Vincent, N. Oklay, S.E. Schröder, Seasonal mass transfer on the nucleus of comet 67P/Chuyumov–Gerasimenko. Mon. Not. R. Astron. Soc. 469(Suppl 2), S357–S371 (2017)
- J. Kissel, K. Altwegg, B. Clark, L. Colangeli, H. Cottin, S. Czempiel, J. Eibl, C. Engrand, H. Fehringer, B. Feuerbacher, COSIMA–high resolution time-of-flight secondary ion mass spectrometer for the analysis of cometary dust particles onboard Rosetta. Space Sci. Rev. 128(1–4), 823–867 (2007)
- M. Knapmeyer, H.-H. Fischer, J. Knollenberg, K. Seidensticker, K. Thiel, W. Arnold, C. Faber, D. Möhlmann, Structure and elastic parameters of the near surface of Abydos site on comet 67P/Churyumov– Gerasimenko, as obtained by SESAME/CASSE listening to the MUPUS insertion phase. Icarus 310, 165–193 (2018)
- H. Kochan, K. Roessler, L. Ratke, M. Heyl, H. Hellmann, G. Schwehm, Crustal strength of different model comet materials, in *Physics and Mechanics of Cometary Materials* (1989)
- W. Kofman, Y. Barbin, J. Klinger, A.-C. Levasseur-Regourd, J.-P. Barriot, A. Herique, T. Hagfors, E. Nielsen, E. Grün, P. Edenhofer, Comet nucleus sounding experiment by radiowave transmission. Adv. Space Res. 21(11), 1589–1598 (1998)
- W. Kofman, A. Hérique, J.-P. Goutail, T. Hagfors, I. Williams, E. Nielsen, J.-P. Barriot, Y. Barbin, C. Elachi, P. Edenhofer, The comet nucleus sounding experiment by radiowave transmission (CONSERT): a short description of the instrument and of the commissioning stages. Space Sci. Rev. 128(1–4), 413–432 (2007)
- W. Kofman, A. Herique, Y. Barbin, J.-P. Barriot, V. Ciarletti, S. Clifford, P. Edenhofer, C. Elachi, C. Eyraud, J.-P. Goutail, Properties of the 67P/Churyumov-Gerasimenko interior revealed by CONSERT radar. Science 349(6247), aab0639 (2015)
- T. Kramer, M. Läuter, Outgassing induced acceleration of comet 67P/Churyumov-Gerasimenko (2019). arXiv:e-prints
- T. Kramer, M. Läuter, M. Rubin, K. Altwegg, Seasonal changes of the volatile density in the coma and on the surface of comet 67P/Churyumov–Gerasimenko. Mon. Not. R. Astron. Soc. 469(Suppl 2), S20–S28 (2017)
- T. Kramer, M. Läuter, S. Hviid, L. Jorda, H.U. Keller, E. Kührt, Comet 67P/Churyumov-Gerasimenko rotation changes derived from sublimation induced torques (2018). arXiv:e-prints
- S. Krijt, C.W. Ormel, C. Dominik, A.G. Tielens, A panoptic model for planetesimal formation and pebble delivery. Astron. Astrophys. 586, A20 (2016)
- M. Krolikowska, 67P/Churyumov-Gerasimenko potential target for the Rosetta mission. Acta Astron. 53, 195–209 (2003)
- M. Küppers, I. Bertini, S. Fornasier, P.J. Gutierrez, S.F. Hviid, L. Jorda, H.U. Keller, J. Knollenberg, D. Koschny, R. Kramm, L.-M. Lara, H. Sierks, N. Thomas, C. Barbieri, P. Lamy, H. Rickman, R. Rodrigo, M.F. A'Hearn, F. Angrilli, M. Bailey, P. Barthol, M.A. Barucci, J.-L. Bertaux, J.A. Burns, G. Cremonese, W. Curdt, M. De Cecco, S. Debei, M. Fulle, F. Gliem, W.H. Ip, E. Huhrt, A. Llebaria, J.J. Lopez Moreno, F. Marzari, G. Naletto, L. Sabau, A. Sanz Andres, J.P. Sivan, G. Tondello, K.-P. Wenzel, A large dust/ice ratio in the nucleus of comet 9P/Tempel 1. Nature 437, 987–990 (2005)
- M. Küppers, H.U. Keller, E. Kührt, M.F. A'Hearn, K. Altwegg, R. Bertrand, H. Busemann, M.T. Capria, L. Colangeli, B. Davidsson, P. Ehrenfreund, J. Knollenberg, S. Mottola, A. Rathke, P. Weiss, M. Zolensky, E. Akim, A. Basilevsky, E. Galimov, M. Gerasimov, O. Korablev, I. Lomakin, M. Marov, M. Martynov, M. Nazarov, A. Zakharov, L. Zelenyi, A. Aronica, A.J. Ball, C. Barbieri, A. Bar-Nun, J. Benkhoff, J. Biele, N. Biver, J. Blum, D. Bockelée-Morvan, O. Botta, J.-H. Bredehöft, F. Capaccioni, S. Charnley, E. Cloutis, H. Cottin, G. Cremonese, J. Crovisier, S.A. Crowther, E.M. Epifani, F. Esposito, A.C. Ferrari, F. Ferri, M. Fulle, J. Gilmour, F. Goesmann, N. Gortsas, S.F. Green, O. Groussin, E. Grün, P.J. Gutiérrez, P. Hartogh, T. Henkel, M. Hilchenbach, T.-M. Ho, G. Horneck, S.F. Hviid, W.-H. Ip, A. Jäckel, E. Jessberger, R. Kallenbach, G. Kargl, N.I. Kömle, A. Korth, K. Kossacki, C. Krause, H. Krüger, Z.-Y. Li, J. Licandro, J.J. Lopez-Moreno, S.C. Lowry, I. Lyon, G. Magni, U. Mall, I. Mann, W. Markiewicz, Z. Martins, M. Maurette, U. Meierhenrich, V. Mennella, T.C. Ng, L.R. Nittler, P. Palumbo, M. Pätzold, D. Prialnik, M. Rengel, H. Rickman, J. Rodriguez, R. Roll, D. Rost, A. Rotundi, S. Sandford, M. Schönbächler, H. Sierks, R. Srama, R.M. Stroud, S. Szutowicz, C. Tornow, S. Ulamec, M. Wallis, W. Waniak, P. Weissman, R. Wieler, P. Wurz, K.L. Yung, J.C. Zarnecki, Triple F—a comet nucleus sample return mission. Exp. Astron. 23, 809–847 (2009)

- Y. Langevin, M. Hilchenbach, N. Ligier, S. Merouane, K. Hornung, C. Engrand, R. Schulz, J. Kissel, J. Rynö, P. Eng, Typology of dust particles collected by the COSIMA mass spectrometer in the inner coma of 67P/Churyumov Gerasimenko. Icarus 271, 76–97 (2016)
- Y. Langevin, M. Hilchenbach, M. Vincendon, S. Merouane, K. Hornung, N. Ligier, C. Engrand, R. Schulz, J. Kissel, J. Rynö, Optical properties of cometary particles collected by the COSIMA mass spectrometer on-board Rosetta during the rendezvous phase around comet 67P/Churyumov–Gerasimenko. Mon. Not. R. Astron. Soc. 469(Suppl 2), S535–S549 (2017)
- J. Lasue, I. Maroger, R. Botet, P. Garnier, S. Merouane, T. Mannel, A.-C. Levasseur-Regourd, M. Bentley, Flattened loose particles from numerical simulations compared to Rosetta collected particles (2019). ArXiv:e-prints
- M. Läuter, T. Kramer, M. Rubin, K. Altwegg, Surface localization of gas sources on comet 67P/Churyumov-Gerasimenko based on DFMS/COPS data. Mon. Not. R. Astron. Soc. 483, 852–861 (2019)
- L. Le Roy, K. Altwegg, H. Balsiger, J.-J. Berthelier, A. Bieler, C. Briois, U. Calmonte, M.R. Combi, J. De Keyser, F. Dhooghe, Inventory of the volatiles on comet 67P/Churyumov-Gerasimenko from Rosetta/ROSINA. Astron. Astrophys. 583, A1 (2015)
- A. Lethuillier, A. Le Gall, M. Hamelin, W. Schmidt, K.J. Seidensticker, R. Grard, V. Ciarletti, S. Caujolle-Bert, H.-H. Fischer, R. Trautner, Electrical properties and porosity of the first meter of the nucleus of 67P/Churyumov-Gerasimenko-as constrained by the permittivity probe SESAME-PP/Philae/Rosetta. Astron. Astrophys. **591**, A32 (2016)
- A.C. Levasseur-Regourd, N. McBride, E. Hadamcik, M. Fulle, Similarities between in situ measurements of local dust light scattering and dust flux impact data within the coma of 1P/Halley. Astron. Astrophys. 348, 636–641 (1999)
- A.-C. Levasseur-Regourd, J. Agarwal, H. Cottin, C. Engrand, G. Flynn, M. Fulle, T. Gombosi, Y. Langevin, J. Lasue, T. Mannel, Cometary dust. Space Sci. Rev. 214(3), 64 (2018)
- S. Lorek, B. Gundlach, P. Lacerda, J. Blum, Comet formation in collapsing pebble clouds-What cometary bulk density implies for the cloud mass and dust-to-ice ratio. Astron. Astrophys. 587, A128 (2016)
- S. Lorek, P. Lacerda, J. Blum, Local growth of dust-and ice-mixed aggregates as cometary building blocks in the solar nebula. Astron. Astrophys. 611, A18 (2018)
- A. Mahjoub, M.J. Poston, J. Blacksberg, J.M. Eiler, M.E. Brown, B.L. Ehlmann, R. Hodyss, K.P. Hand, R. Carlson, M. Choukroun, Production of sulfur allotropes in electron irradiated Jupiter Trojans ice analogs. Astrophys. J. 846(2), 148 (2017)
- T. Mannel, M.S. Bentley, R. Schmied, H. Jeszenszky, A.C. Levasseur-Regourd, J.R.K. Torkar, Fractal cometary dust–a window into the early Solar system. Mon. Not. R. Astron. Soc. 462, stw2898 (2016)
- L. Maquet, The recent dynamical history of comet 67P/Churyumov-Gerasimenko. Astron. Astrophys. 579, A78 (2015)
- D. Marshall, P. Hartogh, L. Rezac, P. von Allmen, N. Biver, D. Bockelée-Morvan, J. Crovisier, P. Encrenaz, S. Gulkis, M. Hofstadter, Spatially resolved evolution of the local H₂O production rates of comet 67P/Churyumov-Gerasimenko from the MIRO instrument on Rosetta. Astron. Astrophys. **603**, A87 (2017)
- D. Marshall, O. Groussin, J. Vincent, Y. Brouet, D. Kappel, G. Arnold, M. Capria, G. Filacchione, P. Hartogh, M. Hofstadter, et al., Thermal inertia and roughness of the nucleus of comet 67P/Churyumov-Gerasimenko from MIRO and VIRTIS observations. Astron. Astrophys. 616, A122 (2018)
- J. McDonnell, P. Lamy, G. Pankiewicz, *Physical Properties of Cometary Dust. International Astronomical Union Colloquium* (Cambridge University Press, Cambridge, 1991)
- S. Merouane, B. Zaprudin, O. Stenzel, Y. Langevin, N. Altobelli, V. Della Corte, H. Fischer, M. Fulle, K. Hornung, J. Silén, Dust particle flux and size distribution in the coma of 67P/Churyumov-Gerasimenko measured in situ by the COSIMA instrument on board Rosetta. Astron. Astrophys. 596, A87 (2016)
- P. Michel, A. Cheng, M. Küppers, P. Pravec, J. Blum, M. Delbo, S. Green, P. Rosenblatt, K. Tsiganis, J.-B. Vincent, Science case for the asteroid impact mission (AIM): a component of the asteroid impact & deflection assessment (AIDA) mission. Adv. Space Res. 57(12), 2529–2547 (2016)
- F. Moreno, C. Snodgrass, O. Hainaut, C. Tubiana, H. Sierks, C. Barbieri, P.L. Lamy, R. Rodrigo, D. Koschny, H. Rickman, The dust environment of comet 67P/Churyumov-Gerasimenko from Rosetta OSIRIS and VLT observations in the 4.5 to 2.9 AU heliocentric distance range inbound. Astron. Astrophys. 587, A155 (2016)
- S. Mottola, G. Arnold, H.-G. Grothues, R. Jaumann, H. Michaelis, G. Neukum, J.-P. Bibring, S. Schröder, M. Hamm, K. Otto, The structure of the regolith on 67P/Churyumov-Gerasimenko from ROLIS descent imaging. Science 349(6247), aab0232 (2015)
- M.J. Mumma, S.B. Charnley, The chemical composition of comets—emerging taxonomies and natal heritage. Annu. Rev. Astron. Astrophys. 49, 471–524 (2011)
- G. Musiolik, G. Wurm, Contacts of water ice in protoplanetary disks—laboratory experiments. Astrophys. J. 873, 1 (2019)

- T. Ott, E. Drolshagen, D. Koschny, C. Güttler, C. Tubiana, E. Frattin, J. Agarwal, H. Sierks, I. Bertini, C. Barbieri, Dust mass distribution around comet 67P/Churyumov–Gerasimenko determined via parallax measurements using Rosetta's OSIRIS cameras. Mon. Not. R. Astron. Soc. 469(Suppl 2), S276–S284 (2017)
- M. Pajola, S. Höfner, J.-B. Vincent, N. Oklay, F. Scholten, F. Preusker, S. Mottola, G. Naletto, S. Fornasier, S. Lowry, The pristine interior of comet 67P revealed by the combined Aswan outburst and cliff collapse. Nat. Astron. 1(5), 0092 (2017)
- M. Pätzold, B. Häusler, K. Aksnes, J.D. Anderson, S.W. Asmar, J.-P. Barriot, M.K. Bird, H. Boehnhardt, W. Eidel, E. Grün, Rosetta radio science investigations (RSI). Space Sci. Rev. 128(1–4), 599–627 (2007)
- M. Pätzold, T. Andert, M. Hahn, S. Asmar, J.-P. Barriot, M. Bird, B. Häusler, K. Peter, S. Tellmann, E. Grün, A homogeneous nucleus for comet 67P/Churyumov–Gerasimenko from its gravity field. Nature 530(7588), 63 (2016)
- M. Pätzold, T.P. Andert, M. Hahn, J.-P. Barriot, S.W. Asmar, B. Häusler, M.K. Bird, S. Tellmann, J. Oschlisniok, K. Peter, The Nucleus of comet 67P/Churyumov–Gerasimenko–Part I: The global view–nucleus mass, mass-loss, porosity, and implications. Mon. Not. R. Astron. Soc. 483(2), 2337–2346 (2019)
- G. Picardi, J.J. Plaut, D. Biccari, O. Bombaci, D. Calabrese, M. Cartacci, A. Cicchetti, S.M. Clifford, P. Edenhofer, W.M. Farrell, Radar soundings of the subsurface of Mars. Science **310**(5756), 1925–1928 (2005)
- F. Preusker, F. Scholten, K.-D. Matz, T. Roatsch, K. Willner, S. Hviid, J. Knollenberg, L. Jorda, P.J. Gutiérrez, E. Kührt, Shape model, reference system definition, and cartographic mapping standards for comet 67P/Churyumov-Gerasimenko–Stereo-photogrammetric analysis of Rosetta/OSIRIS image data. Astron. Astrophys. 583, A33 (2015)
- F. Preusker, F. Scholten, K.-D. Matz, T. Roatsch, S. Hviid, S. Mottola, J. Knollenberg, E. Kührt, M. Pajola, N. Oklay, The global meter-level shape model of comet 67P/Churyumov-Gerasimenko. Astron. Astrophys. 607, L1 (2017)
- D. Prialnik, J. Benkhoff, M. Podolak, Modeling the structure and activity of comet nuclei, in *Comets II* (2004), pp. 359–387
- D. Prialnik, G. Sarid, E.D. Rosenberg, R. Merk, Thermal and chemical evolution of comet nuclei and Kuiper belt objects, in *Origin and Early Evolution of Comet Nuclei* (Springer, Berlin, 2008), pp. 147–164
- E. Quirico, L. Moroz, B. Schmitt, G. Arnold, M. Faure, P. Beck, L. Bonal, M. Ciarniello, F. Capaccioni, G. Filacchione, Refractory and semi-volatile organics at the surface of comet 67P/Churyumov-Gerasimenko: insights from the VIRTIS/Rosetta imaging spectrometer. Icarus 272, 32–47 (2016)
- R. Reinhard, The Giotto encounter with comet Halley. Nature 321(6067), 313-318 (1986)
- W. Riedler, K. Torkar, H. Jeszenszky, J. Romstedt, H.S.C. Alleyne, H. Arends, W. Barth, J. Biezen, B. Butler, P. Ehrenfreund, MIDAS-the micro-imaging dust analysis system for the Rosetta mission. Space Sci. Rev. 128(1–4), 869–904 (2007)
- A. Rotundi, H. Sierks, V. Della Corte, M. Fulle, P.J. Gutierrez, L. Lara, C. Barbieri, P.L. Lamy, R. Rodrigo, D. Koschny, Dust measurements in the coma of comet 67P/Churyumov-Gerasimenko inbound to the Sun. Science 347(6220), aaa3905 (2015)
- M. Rubin, K. Altwegg, H. Balsiger, A. Bar-Nun, J.-J. Berthelier, A. Bieler, P. Bochsler, C. Briois, U. Calmonte, M. Combi, Molecular nitrogen in comet 67P/Churyumov-Gerasimenko indicates a low formation temperature. Science 348, aaa6100 (2015)
- M. Rubin, K. Altwegg, H. Balsiger, J.-J. Berthelier, M.R. Combi, J. De Keyser, M. Drozdovskaya, B. Fiethe, S.A. Fuselier, S. Gasc, T.I. Gombosi, N. Hänni, K.C. Hansen, U. Mall, H. Rème, I.R.H.G. Schroeder, M. Schuhmann, T. Sémon, J.H. Waite, S.F. Wampfler, P. Wurz, Elemental and molecular abundances in comet 67P/Churyumov-Gerasimenko. Mon. Not. R. Astron. Soc. 489(1), 594–607 (2019)
- F.P. Schloerb, S. Keihm, P. von Allmen, M. Choukroun, E. Lellouch, C. Leyrat, G. Beaudin, N. Biver, D. Bockelee-Morvan, J. Crovisier, P. Encrenaz, R. Gaske, S. Gulkis, P. Hartogh, M. Hofstadter, W.-H. Ip, M. Janssen, C. Jarchow, L. Jorda, H.U. Keller, S. Lee, L. Rezac, H. Sierks, MIRO observations of subsurface temperatures of the nucleus of 67P/Churyumov-Gerasimenko. Astron. Astrophys. 583, A29 (2015)
- M. Schmitt, C. Tubiana, C. Güttler, H. Sierks, J.-B. Vincent, M.R. El-Maarry, D. Bodewits, S. Mottola, S. Fornasier, M. Hofmann, Long-term monitoring of comet 67P/Churyumov–Gerasimenko's jets with OSIRIS onboard Rosetta. Mon. Not. R. Astron. Soc. 469(Suppl 2), S380–S385 (2017)
- D. Schoonenberg, C.W. Ormel, Planetesimal formation near the snowline: in or out? Astron. Astrophys. 602, A21 (2017)
- M. Schuhmann, K. Altwegg, H. Balsiger, et al., Aliphatic and aromatic hydrocarbons in comet 67P/Churyumov-Gerasimenko seen by ROSINA. Astron. Astrophys. 630, A31 (2019)
- R. Schulz, M. Hilchenbach, Y. Langevin, J. Kissel, J. Silen, C. Briois, C. Engrand, K. Hornung, D. Baklouti, A. Bardyn, Comet 67P/Churyumov-Gerasimenko sheds dust coat accumulated over the past four years. Nature 518(7538), 216 (2015)

- K. Seidensticker, D. Möhlmann, I. Apathy, W. Schmidt, K. Thiel, W. Arnold, H.-H. Fischer, M. Kretschmer, D. Madlener, A. Péter, Sesame–an experiment of the rosetta lander philae: objectives and general design. Space Sci. Rev. 128(1–4), 301–337 (2007)
- X. Shi, X. Hu, H. Sierks, C. Güttler, M. A'hearn, J. Blum, M.R. El-Maarry, E. Kührt, S. Mottola, M. Pajola, Sunset jets observed on comet 67P/Churyumov-Gerasimenko sustained by subsurface thermal lag. Astron. Astrophys. 586, A7 (2016)
- X. Shi, X. Hu, S. Mottola, H. Sierks, H. Keller, M. Rose, C. Güttler, M. Fulle, S. Fornasier, J. Agarwal, Coma morphology of comet 67P controlled by insolation over irregular nucleus. Nat. Astron. 2, 562– 567 (2018)
- Y. Shinnaka, N. Fougere, H. Kawakita, S. Kameda, M.R. Combi, S. Ikezawa, A. Seki, M. Kuwabara, M. Sato, M. Taguchi, Imaging observations of the hydrogen coma of comet 67P/Churyumov–Gerasimenko in 2015 September by the Procyon/Laica. Astron. J. 153(2), 76 (2017)
- H. Sierks, C. Barbieri, P.L. Lamy, R. Rodrigo, D. Koschny, H. Rickman, H.U. Keller, J. Agarwal, M.F. A'hearn, F. Angrilli, On the nucleus structure and activity of comet 67P/Churyumov-Gerasimenko. Science 347(6220), aaa1044 (2015)
- C. Snodgrass, G. Jones, H. Boehnhardt, A. Gibbings, M. Homeister, N. Andre, P. Beck, M. Bentley, I. Bertini, N. Bowles, The Castalia mission to main belt comet 133P/Elst-Pizarro. Adv. Space Res. 62(8), 1947– 1976 (2018)
- T. Spohn, J. Knollenberg, A.J. Ball, M. Banaszkiewicz, J. Benkhoff, M. Grott, J. Grygorczuk, C. Hüttig, A. Hagermann, G. Kargl, Thermal and mechanical properties of the near-surface layers of comet 67P/Churyumov-Gerasimenko. Science 349(6247), aab0464 (2015)
- S. Stern, D. Slater, J. Scherrer, J. Stone, M. Versteeg, M. A'hearn, J.-L. Bertaux, P. Feldman, M. Festou, J.W. Parker, Alice: the Rosetta ultraviolet imaging spectrograph. Space Sci. Rev. 128(1–4), 507–527 (2007)
- M.V. Sykes, E. Grün, W.T. Reach, P. Jenniskens, The interplanetary dust complex and comets, in *Comets II* (2004), pp. 677–693
- M.G.G.T. Taylor, N. Altobelli, B.J. Buratti, M. Choukroun, The Rosetta mission orbiter science overview: the comet phase. Philos. Trans. R. Soc., Math. Phys. Eng. Sci. 375(2097), 20160262 (2017)
- N. Thomas, B. Davidsson, M.R. El-Maarry, S. Fornasier, L. Giacomini, A. Gracia-Berná, S. Hviid, W.-H. Ip, L. Jorda, H. Keller, Redistribution of particles across the nucleus of comet 67P/Churyumov-Gerasimenko. Astron. Astrophys. 583, A17 (2015)
- C. Vallat, N. Altobelli, B. Geiger, B. Grieger, M. Kueppers, C.M. Crego, R. Moissl, M.G. Taylor, C. Alexander, B. Buratti, M. Choukroun, The science planning process on the Rosetta mission. Acta Astronaut. 133, 244–257 (2017)
- J.-B. Vincent, N. Oklay, M. Pajola, S. Höfner, H. Sierks, X. Hu, C. Barbieri, P.L. Lamy, R. Rodrigo, D. Koschny, Are fractured cliffs the source of cometary dust jets? Insights from OSIRIS/Rosetta at 67P/Churyumov-Gerasimenko. Astron. Astrophys. 587, A14 (2016a)
- J.-B. Vincent, M.F. A'Hearn, Z.-Y. Lin, M.R. El-Maarry, M. Pajola, H. Sierks, C. Barbieri, P.L. Lamy, R. Rodrigo, D. Koschny, Summer fireworks on comet 67P. Mon. Not. R. Astron. Soc. 462(Suppl 1), S184–S194 (2016b)
- J. Vincent, T. Farnham, E. Kührt et al., Local manifestations of cometary activity. Space Sci. Rev. 215, 30 (2019)
- K. Wada, H. Tanaka, T. Suyama, H. Kimura, T. Yamamoto, The rebound condition of dust aggregates revealed by numerical simulation of their collisions. Astrophys. J. 737(1), 36 (2011)
- P.R. Weissman, S.C. Lowry, Structure and density of cometary nuclei. Meteorit. Planet. Sci. 43(6), 1033– 1047 (2008)
- P. Weissman, E. Asphaug, S. Lowry, Structure and density of cometary nuclei, in *Comets II*, ed. by K. Festou, H.U. Keller, H.A. Weaver (University of Arizona Press, Tucson, 2004), pp. 337–357
- D. Winter, J. Saari, A particulate thermophysical model of the lunar soil. Astrophys. J. 156, 1135 (1969)
- V. Zakharov, J.-F. Crifo, A. Rodionov, M. Rubin, K. Altwegg, The near-nucleus gas coma of comet 67P/Churyumov-Gerasimenko prior to the descent of the surface lander PHILAE. Astron. Astrophys. 618, A71 (2018)
- A. Zsom, C.W. Ormel, C. Güttler, J. Blum, C. Dullemond, The outcome of protoplanetary dust growth: pebbles, boulders, or planetesimals?-II. Introducing the bouncing barrier. Astron. Astrophys. 513, A57 (2010)