

# First AMS 14C dates on the Protoaurignacian in Mediterranean France: the site of Esquicho-Grapaou (Russan-Ste-Anastasie, Gard)

Carolyn Barshay-Szmidt, Frédéric Bazile, Jean-Philip Brugal

## ▶ To cite this version:

Carolyn Barshay-Szmidt, Frédéric Bazile, Jean-Philip Brugal. First AMS 14C dates on the Protoaurignacian in Mediterranean France: the site of Esquicho-Grapaou (Russan-Ste-Anastasie, Gard). Journal of Archaeological Science: Reports, 2020, 33, pp.102474. 10.1016/j.jasrep.2017.09.003). hal-03017468

## HAL Id: hal-03017468 https://hal.science/hal-03017468

Submitted on 20 Nov 2020

**HAL** is a multi-disciplinary open access archive for the deposit and dissemination of scientific research documents, whether they are published or not. The documents may come from teaching and research institutions in France or abroad, or from public or private research centers. L'archive ouverte pluridisciplinaire **HAL**, est destinée au dépôt et à la diffusion de documents scientifiques de niveau recherche, publiés ou non, émanant des établissements d'enseignement et de recherche français ou étrangers, des laboratoires publics ou privés.

### Journal of Archaeological Science: Reports First AMS 14C dates on the Protoaurignacian in Mediterranean France: the site of Esquicho-Grapaou (Russan-Ste-Anastasie, Gard) --Manuscript Draft--

| Manuscript Number:    |   |
|-----------------------|---|
| Article Type:         | Research Paper  |
| Keywords:             | Radiocarbon dating; Middle-Upper Palaeolithic transition; Protoaurignacian; Modern humans; Sample selection-methodology; Mediterranean France   |
| Corresponding Author: | Carolyn Barshay-Szmidt, Ph.D.<br>University of Pennsylvania<br>Haddonfield, New Jersey UNITED STATES  |
| First Author:         | Carolyn Barshay-Szmidt  |
| Order of Authors:     | Carolyn Barshay-Szmidt  |
|                       | Frédéric Bazile, PhD  |
|                       | Jean-Philip Brugal, PhD   |
| Abstract:             | This paper presents the first AMS radiocarbon dates done on the Protoaurignacian layer (SLC1 a+b) of Esquicho-Grapaou, a stratified site in Southeastern France. Previous conventional method radiocarbon dates at this site (mostly on charcoal) done in the 1970s produced too large standard deviations, making them difficult to place precisely in time, but already pointing to the antiquity of this layer. For AMS radiocarbon dates in Mediterranean France. Of six samples attempted, two produced dates. These are the first AMS 14 C Protoaurignacian dates in Mediterranean France. In this paper they are placed within a larger context of recently-dated Protoaurignacian sites in western Mediterranean Europe. The Esquicho-Grapaou dates fall squarely in the middle of these, in the 38.7-41.9 ka cal BP range (95.4%), fully in-line with what is currently known about the timing of Protoaurignacian presence in western Mediterranean Europe. |
| Suggested Reviewers:  | Rachel Wood, PhD<br>Australian National University<br>rachel.wood@anu.edu.au<br>Expert in radiocarbon dating, including sites of this time period.  |
|                       | François Bon, PhD<br>Universite Toulouse Jean Jaures<br>francois.bon@univ-tlse2.fr<br>Expert on Aurignacian lithic technology in France   |
|                       | Jean-Jacques Hublin, PhD<br>Max-Planck-Institut fur evolutionare Anthropologie<br>hublin@eva.mpg.de<br>Expert in human evolution, especially Neanderthals and Homo sapiens and their<br>interaction   |
|                       | Steven Kuhn, PhD<br>University of Arizona<br>skuhn@email.arizona.edu<br>Expert in the Aurignacian of the Mediterranean region   |
|                       | Tim Jull, PhD<br>University of Arizona<br>jull@u.arizona.edu<br>Expert in AMS radiocarbon dating.   |
| Opposed Reviewers:    |   |

April 30, 2020

Editorial Board, Journal of Archaeological Science: Reports,

Please find attached a manuscript, entitled, "First AMS <sup>14</sup>C dates on the Protoaurignacian in Mediterranean France: the site of Esquicho-Grapaou (Russan-Ste-Anastasie, Gard)" which I and my co-authors would like to have considered for publication in the Journal of Archaeological Science: Reports.

Our 'Highlights' summarize what we have done in this research, namely: Dated the Protoaurignacian layer of Esquicho-Grapaou, France (6 samples, 2 results) These are the first AMS <sup>14</sup>C dates on the Protoaurignacian in Mediterranean France Synthesis and new data on biotic context (fauna, charcoal, pollen) Occupation at Esquicho-Grapaou in middle of Protoaurignacian range of western Europe Protoaurignacian dates overlap those of last Neanderthals

This article provides the first ever AMS radiocarbon dates for this techno-complex in this region. This region is of importance to the dispersal of anatomically modern *Homo sapiens* across Europe. As you are aware, accurate and precise dating of the early Upper Palaeolithic is critical to our understanding of the possible relationship between final Neanderthals and early modern humans in Europe. As such, a rigorous set of sample selection and evaluation protocols was developed and used in this research, which is described. These results are placed in a larger context of Neanderthal presence, as well as Châtelperronian and Uluzzian dates.

In 2018, the *Journal of Archaeological Science: Reports* published our results from the Aurignacian site of Isturitz (<u>http://dx.doi.org/10.1016/j.jasrep.2017.09.003</u>). In that article we also summarized, plotted and discussed dates for Protoaurignacian sites across western Europe. At the time, no Mediterranean France Protoaurignacian sites had been dated successfully. The present article attempts to fill that gap.

I am fully bilingual in English and French. Thus, referee comments may be written in either of these languages, without the need for translation.

Thank you very much, in advance, for your time and effort in considering this manuscript. I look forward to hearing from you.

Dr. Carolyn Barshay-Szmidt (Corresponding author, on behalf of all the authors)

Consulting Scholar University of Pennsylvania Museum of Archaeology and Anthropology 3260 South Street Philadelphia, PA 19104-6324 USA

E-mail: carolyn szmidt22@yahoo.ca

# First AMS <sup>14</sup>C dates on the Protoaurignacian in Mediterranean France: the site of Esquicho-Grapaou (Russan-Ste-Anastasie, Gard)

Carolyn Barshay-Szmidt, Frédéric Bazile, Jean-Philip Brugal

#### <u>Highlights</u>

Dated the Protoaurignacian layer of Esquicho-Grapaou, France (6 samples, 2 results)

First AMS <sup>14</sup>C dates on the Protoaurignacian in Mediterranean France

Synthesis and new data on biotic context (fauna, charcoal, pollen)

Occupation at Esquicho-Grapaou in middle of Protoaurignacian range of western Europe

Protoaurignacian dates overlap those of last Neanderthals

#### First AMS <sup>14</sup>C dates on the Protoaurignacian in Mediterranean France: the site of Esquicho-Grapaou (Russan-Ste-Anastasie, Gard)

Carolyn Barshay-Szmidt<sup>a,b\*</sup>, Frédéric Bazile<sup>c</sup>, Jean-Philip Brugal<sup>d</sup>

<sup>a</sup> Penn Museum (University of Pennsylvania Museum of Archaeology and Anthropology), 3260 South Street, Philadelphia, PA 19104-6324, USA

<sup>b</sup> Archaeology Centre, University of Toronto, 19 Russell Street, Toronto, ON M5S 2S2, Canada

carolyn\_szmidt22@yahoo.ca

<sup>c</sup> Laboratoire de Préhistore de Vauvert, 360 rue de Capitaines 30600 Vauvert, France. fredericbazile2@gmail.com

<sup>d</sup> Aix Marseille Université, CNRS, Minist. Cult., UMR 7269 LAMPEA, MMSH, 5 rue du Château de l'Horloge, 13094 Aix-en-Provence cedex 02, France

\*Corresponding author

#### Abstract

This paper presents the first AMS radiocarbon dates done on the Protoaurignacian layer (SLC1 a+b) of Esquicho-Grapaou, a stratified site in Southeastern France. Previous conventional method radiocarbon dates at this site (mostly on charcoal) done in the 1970s produced too large standard deviations, making them difficult to place precisely in time, but already pointing to the antiquity of this layer. For AMS radiocarbon dating we selected taxon-identified faunal samples of the 1970s Bazile excavation collection. Of six samples attempted, two produced dates. These are the first AMS <sup>14</sup>C Protoaurignacian dates in Mediterranean France. In this paper they are placed within a larger context of recently-dated Protoaurignacian sites in western Mediterranean Europe. The Esquicho-Grapaou dates fall squarely in the middle of these, in the 38.7-41.9 ka cal BP range (95.4%), fully in-line with what is currently known about the timing of Protoaurignacian presence in western Mediterranean Europe.

**Keywords**: Radiocarbon dating; Middle-Upper Palaeolithic transition; Protoaurignacian; Modern humans; Sample selection-methodology; Mediterranean France

#### 1. Introduction

Chronometric dating has played a critical part in discussions about the Middle to Upper Palaeolithic transition. Radiocarbon dating in particular has been used to assess the extent of possible contemporaneity of technocomplexes (indirectly linked to species), the antiquity of innovations and even the stratigraphic integrity of sites, among other issues (Hublin et al., 2012; Douka et al., 2014; Wood et al., 2018). Recent advances in laboratory methods, coupled with Bayesian statistical analysis and other modelling methods, have altered the timing of events, often pushing them further back in time and resulting in revised models of species interaction, changes in likely authorship of innovations and alternate views regarding timing of dispersal as well as the role of climate in instigating change

(Higham et al., 2009, 2012; Szmidt et al., 2010a; Banks and d'Errico, 2013a, b; Wood et al., 2013; Devièse et al., 2017).

Careful selection of samples to be dated is also critical to the accuracy of the results, but these are not as often emphasized. This includes stratigraphic analysis to ensure selection from least disturbed squares and from the correct layer (e.g. Barshay-Szmidt et al., 2012), faunal analysis to select humanly-modified animals (Szmidt et al., 2010b; Wood et al., 2014, 2018; Barshay-Szmidt et al., 2018b) and dating of identified individual charcoal, originating directly from hearths (Wood et al., 2012; Barshay-Szmidt et al., 2018a). These criteria raise the issue of the importance of geomorphological and taphonomical aspects to better control the site-formation processes. By adopting such practices as part of protocol, one can improve the likelihood that the resulting dates reflect human occupation.

The Protoaurignacian (PA), in particular, has received more attention in the last decade, as an early case of Upper Palaeolithic culture. In Southeastern France, in Mediterranean areas, the PA seems to be the earliest cultural manifestation of anatomically modern *Homo sapiens* (AMHs). Although hominin fossil evidence is extremely scarce for this technocomplex, a recent analysis found that two deciduous incisor teeth associated with PA layers (at Riparo Bombrini and Grotta di Fumane, in Italy) belong to modern humans (Benazzi et al., 2015). In addition to the fact that the PA always occurs before other Aurignacian variants such as the Early Aurignacian (EA) when the two are stratified at a site, a recent re-evaluation of PA and EA dates across western Europe showed that the PA begins earlier; however, after the initial manifestations, there seems to be a regional-level chronological overlap of these two early Aurignacian industries (Barshay-Szmidt et al., 2018b). There also seems to have been regional variation in PA practices (Falcucci et al., 2017), thus warranting independent regional assessments and comparisons. At the dawn of AMHs dispersal into Western Europe, it is essential to determine the potential extent of species interaction and demise, for which the accuracy and precise dating of the Protoaurignacian in each region has become crucial (Hublin et al., 2015).

For the Middle to Upper Palaeolithic transition in southern France, one of us (C. B.-S.) initiated a regional-scale project to date a number of Aurignacian and Mousterian sites using improved laboratory and field selection techniques (Szmidt, 2010 a,b,c; Barshay-Szmidt et al., 2012, 2018a,b). One of the sites included in this project was Esquicho-Grapaou (Fig. 1), a cave-site containing an archaeological level which was one of the first to have been recognized (Bazile et al., 1981) as belonging to what was later termed 'Protoaurignacian'

#### 2. Brief history of excavation and Site description

Located just west of the Rhône river, in the Gard river gorges region (*Le Gardon*), Esquicho-Grapaou, which translates as 'crushed toad' in the local Provençal language, is a cave site consisting of fairly narrow corridor-like passages, some of which were excavated early in the 20<sup>th</sup> century (Fig. 2). In the early 1970s, a rescue excavation was made in the deeper part of the cave, totaling 10 m<sup>2</sup>, to prevent further degradation of the *in situ* deposits (Bazile, 1974, 1976).

The stratigraphy is essentially composed of three main archaeological layers (Fig. 3), although, like most cave sites, such layers are not as clear in all zones of the site. Located at the main entrance of the cave we have a relatively cemented cryoclastic stone layer (CC2) bound by carbonates at the top (BR2) containing a Quina Mousterian industry. After a hiatus, or erosive phase, in sedimentation, and located in the deepest part of the cave, we found a weathered and altered level with stones and clay, often colored by red ochre and in which is located the Protoaurignacian (SLC 1a+b). At the top of this

sequence, encrusted angular stone levels (named CC1-BR1) contain a line of hearths (F1) and yield a relatively poor Early Aurignacian (Aurignacian I) assemblage.

Early 70's research and survey was conducted by one of us (F.B) in the Gardon river valley to locate Upper Palaeolithic sites. After excavating what was left of the La Laouza rock-shelter from the Abbé Jean Bayol excavation (and destruction) of the 1930s (Bazile et al., 1981), fieldwork was conducted at Esquicho-Grapaou. The material from these two sites revealed a previously unknown archaic lithic industry in Southeastern France attributed to an early phase of the Aurignacian (Bazile et al., 1981). Although the Esquicho-Grapaou 1970s excavation was not extensive in area, it revealed a wide array of materials including lithics, fauna and colorants. These have been described in previous publications, especially the lithic material (Brugal, 1981a; Bazile and Sicard, 1999; Bazile, 2002, 2004, 2005) so will not be elaborated upon here except as they pertain to the techno-typological attribution of industries and/or link with human occupation, as well as a better description of the faunal associations and paleoenvironmental context, which can be relevant regarding dating. All of the Esquicho-Grapaou material is currently stored at the *Musée National de Préhistoire* (Les Eyzies-de-Tayac, Dordogne).

#### 3. Lithic industries, Faunal associations and Palaeoenvironmental context

From the start it was realized that the lithics from SLC1a+b were unusual compared to what was known at the time (1970s) regarding the Aurignacian, especially compared to the neighbouring sites of La Salpêtrière (Remoulins) and La Balauzière (Vers-Pont du Gard). These differences were fully described (Bazile 1974, 1976 and later 2002, 2005), but overall it was felt that an Aurignacian techno-complex was the most appropriate attribution. Its unusual aspects led Bazile to ascribe the lowermost Aurignacian (SLC1a+b) provisionally to Delporte's 'Aurignacien 0' of southwestern France, possibly contemporary with the *Périgordien ancien* (Châtelperronian), and older than the Classic *Aurignacien I*. The assemblage from CC1-BR1 was considered Aurignacian I (Bazile 1976, 2002).

Research on the Aurignacian in western Mediterranean Europe over the next thirty years, in particular more extensive comparisons between lithic material from Esquicho-Grapaou with sites in Spain and Italy by one of us (F.B.), as well as more recently, detailed technological lithic studies of Mediterranean Aurignacian sites (Sicard, 1994, 1995; Bon, 2002) enabled the diversity of the Aurignacian, *sensu lato*, to be revealed. SLC1a+b are surely attributed to the Protoaurignacian (PA) and BR1 to the Early Aurignacian (EA) (*sensu* Bon, 2002, 2006). The rest of this article will focus on layers SLC1a+b, aiming to date the first moment of Upper Palaeolithic occupation in this region of southwestern Europe.

A number of characteristics of the lithics point to SLC1a+b as very similar to La Laouza rock-shelter (Sicard, 1994, 1995; Bazile and Sicard, 1999; Bazile, 2002, 2005; Bon, 2002) containing a Protoaurignacian industry. This lithic industry includes a continuity between blades and bladelets (one operational scheme producing both, as opposed to separate *chaînes opératoires* for each), rare carinated/muzzled endscrapers, very rare Aurignacian retouch on blades, a dominance of endscrapers over burins, a high proportion (60%) of large (40 mm+ in length) rectilinear Dufour bladelets, as well as smaller rectilinear Dufour bladelets (20-30 mm in length) (Figs. 4 and 5). The Esquicho-Grapaou lithic assemblage represents a total of 1800 artifacts with at least 120 retouched pieces (Table 1). The red colorants have been sourced to a nearby location, less than 5-10 km, from old karstic infilling of the Urgonian plateau on the left bank of the Gardon. One sagaie made from cervid antler and one ivory ornamental pendeloque (Fig. 6) broken at the suspension hole and very likely coated in red ochre (length of object is 20 mm) complete the set. We suspect the presence of shells, although not preserved here, given that they have been found in the La Laouza site.

The bone remains from CC2 – NISP= 300: excavations C. Hughes and S. Gagnière (1931) then F. Bazile – are very well preserved. The faunal association is mostly composed of reindeer (64%), horse (24.3%) and large bovid (cf. Bison, 5.3%) with few ibex and wolf (2% each), deer and giant deer (1% each) and lynx (0.3%), all of which represent a typical cold association. The bone elements display much evidence of anthropic activities (cut-marks, notches,...) and few carnivore marks; some predator pits overlap human cut-marks. The fauna from SLC1 (Table 2) is different and globally well-preserved (weathering stage mostly stage 0) but more fossilized (phosphate and manganese) and showing sedimentary crust, limited concretions and dry breakage. The association consists primarily of horse (as in BR1) followed by ibex and large bovid, with few remains of E. hydruntinus and small-sized deer (cf. Capreolus). If we only consider herbivores, equids represent ca. 75%, ibex ca. 9% and bovine ca. 6%. All age classes are present for horses, and adults are dominant in this assemblage. The carnivores are scarce with cave hyena (only represented by one coprolite), wolf and a small mustelid. The absence of reindeer remains as well as the presence of hydruntine could indicate more temperate or cooler climatic conditions for this level, suggesting a relatively open environment. It is interesting to note that the faunal association from the Protoaurignacian of La Laouza (level 2b1) is similar to the one from Esquicho-Grapaou with horses – both cabaline and hydruntine – ibex and bovine, and cave hyena (Brugal, 1977, 1981b).

The bone assemblage is highly fragmented and not very abundant in determinable remains, but bone splinters can be assigned to size-classes and attributes (i.e., presence of spongy parts on the internal surface of bone shaft, cortical thickness) are mostly indicative of equid taxa. Human activities on bones are essentially present on horse and ibex remains, with cut-marks, chop-marks and a few bone flakes (see Figs. 7 and 8); green fractures on fresh bone are relatively frequent and not associated with carnivore marks, the latter being uncommon. The presence of burnt material, mainly represented by small fragments, is rather important (use of bones as fuel?). On the whole, most of the bone assemblage of SLC1 a+b results clearly from anthropic subsistence activities. The dated samples were selected among the human-modified material.

The ten minimal ungulate individuals of different size (from large bovid to roe deer) found at Esquicho-Grapaou suggest a generalist acquisition and hunting strategy, similar to the one described recently in the Protoaurignacian levels of Riparo Bombrini (Italy). The two PA levels of this Italian site are respectively interpreted as residential mobility in a temperate climate (A1) followed by logistical mobility (A2) strategies under colder climate (Bouchard et al., in press).

All the levels of Esquicho-Grapaou yielded charcoals which were analyzed by Bazile-Robert (1979, 1981). The CC2-BR2 levels (n=34 charcoals) show a vegetation dominated by Scots pine (Pinus sylvestris, 55%), willow and poplar, indicating a cold and dry climate. The SLC1b level (n=216) has a similar vegetation with Scots pine (85%), willow/poplar (6.8%) and rare birch (1.1%). The Scots pine (44%) is still dominant in SLC1a (n=88) associated with juniper (10.6%) and diverse deciduous trees (Betula sp., Hippophae *rhamnoides*, *Salix* sp., *Fagus* sylvatica) and several rosaceae (Prunus mahaleb, Sorbus domestica, Crataegus monogyna and Viburnum lantana). The SLC1 levels show a wide biodiversity, markedly forested or shrubby and reveal a climate more temperate and humid than the previous one, probably related to climatic instability. This meets the anthracological results obtained at La Laouza, which includes Scots pine (80%) and some Mediterranean taxa, such as sclerophyll oak Qercus ilexcoccifera (8%) and sea buckthorn H. rhamnoides (1.6%). Finally, the CC1/BR1 levels (n=93) indicate an even more open vegetation under colder and less wet climatic conditions, primarily showing willow (Salix sp. 46%), Scots pine (23.6%) and juniper (8.6%), with very few leafy taxa and an absence of Mediterranean taxa.

Thirteen palynological samples through the sequence (Farbos, 1984; see Fig. 3), of which only five had no data, bolster the charcoal analysis. They indicate the constant presence of Scots pine and other trees (*Betula, Tilia* and *Cupressacae*) and a dominance of graminae and heliophil herbaceous plants (*Crucifera, Chenopodiacae, Rubiacae...*). Overall, the environment shows a low arboreal canopy developed during moderate (SLC1) or colder conditions (CC2-BR2 and BR1), with more humidity in SLC1. It is interesting to note that both among charcoal and pollens, five taxa have a food interest in that they bear edible raw fruit (sea buckthorn, cormier, monogyny hawthorn, hazel and one rosacea). Finally, in agreement with the faunal data, the Esquicho-Grapaou sequence demonstrates a climatic fluctuation, with a temperate phase (SLC1, formerly attributed to the end of interstadial Würm II-III as a catathermic period) framed by two colder periods.

#### 4. Previous dating

In the mid-1970s, bulk charcoal samples from each of the Aurignacian layers (BR1 and SLC1a+b) were sent to the Monaco Radiocarbon Laboratory for conventional radiocarbon dating, producing one date for BR1 and a few dates for SLC1a+b (Bazile, 1976, 1979). The large standard deviations, however, made them difficult to attribute precisely. Bones from the Mousterian layer were sent to the Lyon Laboratory, but produced a date far too young for such an industry and not in accordance with stratigraphy (see Table 3) (Delibrias and Évin, 1980: 220; Évin et al., 1983: 119)

#### 5. New radiocarbon dating

As part of a larger southern France radiocarbon dating project (see above), we selected six Esquicho-Grapaou samples from the 1970s F. Bazile excavation to submit for AMS radiocarbon dating. We also selected six bones from the neighboring sites of La Laouza Layer 2b1 (Protoaurignacian) and two from La Salpêtrière (Early Aurignacian), also excavated by F. Bazile in the 1970s and often considered together in publications. Bones from the collections were selected by the three of us together and one (J.-P. B.) examined them taxonomically and taphonomically to identify them as far as possible. For the three sites we sampled bones of good length (our range is 4 to 12.7 cm), to minimize possible vertical movement of samples in the stratigraphy, and of large mass to maximize collagen preservation potential. We chose samples that could be identified as precisely as feasible and gave preference to those displaying human modification (see above).

For Esquicho-Grapaou, we focused especially on bones from band T, where SLC1a+b (PA) is clearly separated from the underlying Mousterian (CC2-BR2) layer and from the overlying Early Aurignacian (BR1) layer. Five bones from SLC1a+b were submitted for AMS radiocarbon dating to the Oxford Radiocarbon Accelerator Unit (ORAU, Oxford, England). All have spiral fractures (i.e. green fractures). Another had been submitted a few years earlier, to the now-defunct IsoTrace AMS Laboratory (Toronto, Canada). Complete sample information is presented in Table 4.

#### 6. Laboratory methods

#### 6.1 IsoTrace Laboratory

The sample done at IsoTrace was processed according to the following protocol. The surface of the bone was physically cleaned, then a piece of compact bone was cut off and crushed to a fine powder. This powder was divided into three batches, with each being chemically pretreated and having collagen extracted, as described below. The batch with the highest collagen percentage yield was the one subjected to further processing. Pretreatment and collagen followed a modified Longin method (1971).

Each batch of powdered bone was demineralized in cold 1.0 N HCl (4-6 °C) to minimize collagen loss. The residue was desalted and washed to neutrality to remove any acid soluble contaminants. Cold NaOH was then used to wash out any alkaline soluble contaminants. The raw collagen was then gelatinized in hot acidified water to remove potential acid and alkali insoluble contaminants. IsoTrace used a refrigerated high-speed ultracentrifuge at 25 000 g to separate supernatants from insoluble residues. This high g force allowed for improved separation of supernatants from insoluble residues and contaminants compared with a regular centrifuge. The purified collagen weight and yield were calculated after being lyophilized (freeze-dried). In the case of Esquicho-Grapaou, collagen yields were extremely low for all batches. Some batches were combusted but yields were far too low for further analysis.

#### 6.2 Oxford Radiocarbon Accelerator Unit

Bones submitted to the ORAU Laboratory were processed according to their standard protocols for bone. These are published (Bronk Ramsey et al., 2002, 2004a,b; Higham et al., 2006; Brock et al., 2007, 2010), but summarized below. The bone surface was physically cleaned and they drilled to obtain powdered bone (usually around 500 mg, but see Table 5).

In order to obtain purified collagen, the bone powder was then subjected to acid-base-acid washes, 0.5M HCl, followed by 0.1M NaOH and then by 0.5M HCl, with multiple distilled water rinses done between each step. For more specific details see Brock et al. (2010). This was followed by gelatinization of the collagen in hot acidic solution (75°C for 20 h). The gelatin obtained was passed through a regular filter and an ultrafilter, the latter to remove low weight components (<30 kD) that are most likely to be contaminants and/or degraded collagen (Higham et al., 2006). It was then centrifuged at 2500-3000 rpm. After being freeze-dried, it was combusted, graphitized and measured (Dee and Bronk-Ramsey, 2000; Bronk Ramsey et al., 2004b; Brock et al., 2010).

When the samples were first analyzed (2008), ORAU was using a background correction that was subsequently improved in 2010 (Wood et al., 2010). Due to the old ages of the samples and small quantities of collagen extracted, dates were initially infinite. Once the new background correction was determined, however, dates were recalculated and became finite (see Table 5).

#### 7. Results

Unfortunately, none of the Laouza or Salpêtrière samples had sufficient collagen for dating (see Table 4). For Esquicho-Grapaou, of 6 samples attempted, 2 produced dates (Table 5). For those that produced a date, yields (in mass and percentage) are on the low side, indicative of poor collagen preservation, also seen by the fact that other samples failed to produce enough yield. All other parameters are within good ranges, however. Results are presented in conventional, uncalibrated radiocarbon years BP as well as calibrated form. Calibration was done with OxCal 4.3.2 (Bronk Ramsey, 2009) based on IntCal13 (Reimer et al., 2013).

The two samples that had sufficient collagen produced statistically overlapping results. In addition, one of them (Esq 75 T22 #82) was dated twice as part of normal laboratory procedure (35 900  $\pm$  800 (OxA-21716) and 36 500  $\pm$  1000 (OxA-21732)). The ORAU lab routinely, randomly, selects some samples to date twice as a verification of their system. Its two results are statistically equivalent. As this double dating pertains to the same bone, we combined these two results with the Combine function in OxCal, obtaining 36 150  $\pm$  626 BP (41 933-39 542 cal BP at 95.4%), as shown in Table 5. The other sample (Esq 78 T23 #9) gave 35 550  $\pm$  750 (OxA-21717) (41 651-38 700 cal BP at 95.4%).

#### 8. Discussion

In recent years a number of Protoaurignacian (PA) assemblages from western Mediterranean Europe were dated using a similar approach to that used at Esquicho-Grapaou (Szmidt et al., 2010a; Barshay-Szmidt et al., 2012, 2018b; Wood et al., 2013, 2014, 2018). These included dating taxon-identified organic samples and ensuring that dated samples bore direct evidence of human modification/involvement, sampling from zones identified as stratigraphically more reliable, examining chemical and elemental values of results to ensure that everything was within reliable and normal ranges (percentage and weight collagen, %C, C/N ratio,  ${}^{13}\delta$ C,  ${}^{15}\delta$ N) and using more stringent pretreatment cleaning methods (ABOX-SC, ultrafiltration) when feasible. These better-dated PA assemblages were summarized and plotted in a recent paper (Barshay-Szmidt et al., 2018b: Tables 3a, 3b, Figures 7a, 7b).

In that study, it was shown that the modelled Protoaurignacian start date in southwestern Europe (based on Isturitz, Pyrenean France) was 42.8-41.3 ka cal BP, clearly before Heinrich Stadial 4 (HS4)/Glacial Stage-9. This is independently supported by a number of Protoaurignacian assemblages in Italy (Serino, Castelcivita) having been found under the Campanian Ignimbrite ash (dated to 39.99-39.71 ka at 95% confidence interval by <sup>40</sup>Ar/<sup>39</sup>Ar (Giacco et al., 2017)), a major volcanic eruption that occurred at the onset of HS4.

We replotted these recently-dated PA dates with the inclusion of the two new Esquicho-Grapaou dates. (see Barshay-Szmidt et al., 2018b Tables 3a, 3b for all raw data, to which is added the data presented here from Esquicho-Grapaou). For the graph of dated PA sites across Western Europe using improved protocols, we count a total of 52 dates from 13 separate PA levels (1 layer each from 13 sites). These are plotted as calibrated (unmodelled) dates. From these, one can see that the PA ends by 35 ka cal BP (Fig. 9a), or much earlier (around 38 ka cal BP) if only looking at the more selective criteria for assemblage inclusion (i.e. removing assemblages bearing controversy: see Barshay-Szmidt et al., 2018b for discussion) (Fig 9b). The Esquicho-Grapaou dates (in red) fall in the middle section of these recently-dated PA dates of Western Europe. The Esquicho-Grapaou dates are the first AMS <sup>14</sup>C dates of the PA in Mediterranean France. All other dated PA sites are either in different parts of France (Pyrenean, Northeastern) or outside France (Barshay-Szmidt et al., 2018b, Table 3a). The oldest dates come from the Isturitz site and the most recent are L'Arbreda H, Mochi G and Les Cottés 04 lower (Fig. 9a). In the more selective set (Fig. 9b) the latest ones are Fumane A2 and Serino 12.

Clearly the Protoaurignacian dates from southwesterm Europe overlap fully with the last Neanderthal sites (dated to 41 030-39 260 modelled BP (95.4% confidence interval) (Higham et al., 2014). They also overlap partially with the range of Châtelperronian dates (44 000-40 000 cal BP) (Hublin et al., 2015) and Uluzzian dates (45 000-39 000) (Douka et al., 2014).

Until fairly recently, the Châtelperronian and Uluzzian were thought to be the work of acculturated Neanderthals who had modified their behaviour based on viewing the material culture of, and/or interacting with, *Homo sapiens*. More recently, however, two deciduous hominin molars from Uluzzian layers at Grotta del Cavallo were attributed to *Homo sapiens* (Benazzi et al., 2011), so this technocomplex has now been associated with them (although see Zilhão et al., 2015). At the two sites where a Neanderthal-Châtelperronian link has been proposed (Saint-Césaire and Grotte du Renne), recent lithic re-assessments, refitting, new dating, and detailed taphonomic work have called this association into question, arguing for admixture as the source of the association (Bar-Yosef and Bordes, 2010; Higham et al., 2010; Gravina et al., 2018). Yet others feel that there is no strong evidence against the idea that Neanderthals are associated with the Châtelperronian at these sites (Caron et al., 2011;

Hublin et al., 2012; Welker et al., 2016). The argument either way for the Uluzzian and the Châtelperronian maker(s) is based on very few sites, so we should stay open to various scenarios.

The Early Aurignacian in Central Europe (Higham et al., 2012; Nigst et al., 2014) also represents an early incursion of modern humans, with dates very similar to the earliest PA dates. Other Initial Upper Palaeolithic (IUP) industries in Central and Eastern Europe are likely made by AMHs and predate the Châtelperronian and Uluzzian (Hublin et al., 2015). In other words, the PA is unlikely to have been the first incursion of AMHs into Europe, but it is among the early ones.

In Mediterranean France, though, the Protoaurignacian is currently the <u>first</u> evidence we have of AMHs dispersal, as there are no Châtelperronian, Uluzzian or IUP assemblages. A techno-complex named Neronian has been proposed as a transitional industry in the Rhône Valley, found at a number of sites including Grotte de Néron and Grotte Mandrin (Combier, 1967, 1990; Slimak, 2007). The hominin responsible for this industry is unknown and radiocarbon dates could not be obtained (lack of collagen or beyond the radiocarbon range) (Higham et al., 2014: Supp. Info).

On a regional scale, early modern humans clearly shared a time slice with Neanderthals. Genetic evidence shows there was gene flow (Green et al., 2010) plausible with some overlapping dates. According to one large-scale study across Europe (Higham et al., 2014) the two populations could have co-existed for 2600-5400 years (this study included dates from only one Mousterian site in Mediterranean France, so one cannot conclude regionally). Now that we know the dates of the PA at one site in Mediterranean France (with another having failed), figuring out the extent of Neanderthal-AMHs overlap in this particular region would require dates on its few other PA sites (Onoratini, 1986, 2004; Bazile and Sicard, 1999; Bon, 2002; Slimak et al., 2006), as well as detailed comparisons (with stratigraphic integrity assessments) of Mousterian and Early Upper Palaeolithic records at stratified sites in this region (Szmidt, 2003, 2009).

Thus, nearly fifty years after its unique and specific cultural attributes were first recognized and described, Esquicho-Grapaou again becomes the first, this time in showing us the timing of this important dispersal in the Mediterranean part of the southern dispersal route.

#### Acknowledgements

We thank the Ministry of Culture of France (DRAC – Languedoc-Roussillon) and the Conseil Général du Gard for having funded the 1970s rescue excavations at l'Esquicho-Grapaou. The Esquicho-Grapaou collection is currently housed at the *Musée National de la Préhistoire* (Les-Eyzies-de-Tayac, France). We thank the museum, in particular J.-J. Cleyet-Merle and S. Madeleine, for having granted access to the Esquicho faunal collection and for their overall support. We are very grateful to the two laboratories for their work on these samples, including the multiple attempts done on many of them. We express our thanks to C. Normand and P.-J. Texier for help with the map. The Wenner-Gren Foundation for Anthropological Research, Inc. (Post-Ph.D. Grant number 7386 to C.B.-S.) is gratefully acknowledged for having provided funding for this radiocarbon research. We are also very grateful to the Social Sciences and Humanities Research Council of Canada for the Postdoctoral Fellowship to C. B.-S (Award number 756-2004-0013) during which these samples were chosen.

#### Figure and Table captions

Figure 1: Map of sites mentioned in the text and some other key Aurignacian sites of Western Mediterranean Europe.

Figure 2: Site plan of Esquicho-Grapaou, showing layout of early 20<sup>th</sup> century excavations and Bazile rescue excavation (squares R-V and 11-22). T23 (not shown here) represents only a small portion (bench, close to the wall of the cave) along the T22 square.

Figure 3: Stratigraphy in squares T20-T22, Bazile excavation, Esquicho-Grapaou, showing the Mousterian (CC2), Protoaurignacian (SLC 1a+b) and Early Aurignacian (BR1) layers. Triangles, stars and numbers correspond to palynological samples.

Figure 4: Lithic industry from Esquicho-Grapaou level SLC1a (Protoaurignacian). 1. Appointed blade; 2, 4, 5, 11: simple endscrapers; 3: retouched blade; 6, 7, 8: truncated pieces; 9: naturally-backed knife; 10: burin on an oblique retouched truncation

Figure 5: Dufour bladelets from Esquicho-Grapaou level SLC1a (Protoaurignacian)

Figure 6: Photo of the ivory shaped bead from Esquicho-Grapaou, level SLC1a. (Photo by P. Jugie, *Musée National de Préhistoire*)

Figure 7: Diaphysis splinter from Esquicho-Grapaou, level SLC1b (T22#158, detail) attributed to *Equus* with green fracture and several cut-marks; dimensions (mm) Length=75.9; width=25.2; cortical thickness=10.5 (scale: white line/square = 1 cm)

Figure 8: Diaphysis splinter from Esquicho-Grapaou, level SLC1 (U23#27) attributed to *Equus* with many cut-marks; dimensions (mm) Length=45.9; width=16.5; cortical thickness=12 (scale: white line/square = 1 cm)

Figure 9a: Plot of recently-dated AMS <sup>14</sup>C-dated PA assemblages, in calibrated form using OxCal 4.3.2 (Bronk Ramsey, 2009). Esquicho-Grapaou dates are in red. Further information about these samples is provided in Barshay-Szmidt et al. 2018b, Table 3a.

Figure 9b: Plot of recently-dated AMS <sup>14</sup>C-dated PA assemblages pruned to exclude sites considered controversial by some (see text for details), in calibrated form using OxCal 4.3.2 (Bronk Ramsey, 2009). Equicho-Grapaou dates are in red. Further information about these samples is provided in Barshay-Szmidt et al. 2018b, Table 3b.

Table 1: de Sonneville-Bordes and Perrot lithic type-list of Esquicho-Grapaou layer SLC1a and La Laouza layer 2b1. Translated names in English are from Sisk and Shea, n.d. (downloaded Feb. 10, 2020, from www. researchgate.net/publication/273911029).

Table 2: Faunal list of the SLC1 level from Esquicho-Grapaou. NR: number of remains; NISP: number of identified specimens; MNI: minimum number of individuals; Age: juv=juvenile; ad=adult; K=carnivore actions; H=hominid actions (includes cut-marks, chop-marks, notches and flaked bones); green  $\mu$ = green breakage without carnivore marks; burnt=burnt bone, mostly black. In the sieving, 90.6% of faunal remains are < 2 cm in size.

Table 3: Previously done radiocarbon dating (conventional method) at Esquicho-Grapaou, based on samples from Bazile 1970s rescue excavation. QM: Quina Mousterian; PA=Protoaurignacian; EA=Early Aurignacian. Laboratory codes: MC=Monaco Radiocarbon Laboratory; Ly=Lyon Radiocarbon Laboratory

Table 4: Information of the bones submitted for radiocarbon dating from l'Esquicho-Grapaou, La Laouza and La Salpêtrière in this project, including provenience and taxonomic information about each. Samples whose collagen extraction was attempted but which did not produce a date are included. Archaeological cultures were assigned based on lithic analyses in the strata: PA=Protoaurignacian; EA=Early Aurignacian. Laboratory codes are OxA (ORAU) and TO (IsoTrace). As the project progressed, sample lengths became standard part of protocol. For samples chosen prior to that, lengths had to be estimated after the fact through examination of sample photographs (ruler was in photograph). The latter are thus labelled as approximate.

Table 5: Results of the successfully-dated Esquicho-Grapaou bones in this project, including radiocarbon, yield and stable isotope results. Calibration of dates was done with OxCal 4.3.2 (Bronk Ramsey, 2009) based on IntCal13 (Reimer et al., 2013). Stable isotope ratios are expressed in ‰ relative to the VPDB standard for carbon and the AIR standard for nitrogen.

#### References

Banks, W.E., d'Errico, F., Zilhão, J., 2013a. Human-climate interaction during the early Upper Paleolithic: testing the hypothesis of an adaptive shift between the Proto-Aurignacian and the Early Aurignacian. Journal of Human Evolution 64 (1), 39-55.

Banks, W.E., d'Errico, F., Zilhão, J., 2013b. Revisiting the chronology of the Proto-Aurignacian and the Early Aurignacian in Europe: A reply to Higham et al.'s comments on Banks et al. (2013). Journal of Human Evolution 65 (6), 810-817.

Barshay-Szmidt, C.C., Eizenberg, L., Deschamps, M., 2012. Radiocarbon (AMS) dating the Classic Aurignacian, Proto-Aurignacian and Vasconian Mousterian at Gatzarria Cave (Pyrénées-Atlantiques, France). Paléo 23, 11-38.

Barshay-Szmidt, C., Anderson, L., Lejay, M., Théry-Parisot, I., Burr, G.S., Mensan, R., Bon, F., 2018a. Out of the cave and into the light: Perspectives and challenges of radiocarbon-dating an open-air Aurignacian site (Régismont-le-Haut, Mediterranean France). Journal of Paleolithic Archaeology 1 (3), 247-279.

Barshay-Szmidt, C., Normand, C., Flas, D., Soulier, M.-C., 2018b. Radiocarbon dating the Aurignacian sequence at Isturitz (France): implications for the timing and development of the Protoaurignacian and Early Aurignacian in western Europe. Journal of Archaeological Science: Reports 17, 809-838. http://dx.doi.org/10.1016/j.jasrep.2017.09.003

Bar-Yosef, O., Bordes, J.-G., 2010. Who were the makers of the Châtelperronnian culture? Journal of Human Evolution 59 (5), 586-593. http://dx.doi.org/10.1016/j.jhevol.2010.06.009.

Bazile, F., 1974. Nouvelles données sur le Paléolithique supérieur ancien en Languedoc oriental. Congrès Préhistorique de France, XXè session, Provence, 24-28.

Bazile, F., 1976. Datations absolues sur les niveaux paléolithiques supérieurs anciens de la grotte de l'Esquicho-Grapaou (Sainte-Anastasie, Gard). Bulletin de la Société Préhistorique Française 73 (7), 205-207.

Bazile, F., 1979. Le Paléolithique supérieur en Languedoc oriental. État des recherches, problèmes généraux. École antique de Nîmes Bulletin Annuel, 11-25.

Bazile, F., Bazile-Robert, E., Brugal, J.P., Djindjian, F., Guillerault, P., Renault-Miskovsky, J., Roger, L., 1981. L'abri sous roche de la Laouza (Sanilhac-Sagriès, Gard). Études Quaternaires Languedociennes, Mémoire n°1, 104 pp.

Bazile, F., 2002. Le premier Aurignacien en France méditerranéenne. Un bilan. Espacio, Tiempo y Forma, Serie I, Prehistoria y Arqueologia 15, 215-236.

Bazile, F., 2004. Matières premières minérales et Paléolithique Supérieur en Languedoc Oriental: une entreprise délicate. In : Pierre et Archéologie. Presses Universitaires de Perpignan, pp. 151-176.

Bazile, F., 2005. La composante lamellaire dans l'Aurignacien initial de la France méditerranéenne. In: Le Brun-Ricalens, F., Bordes, J.-G., Bon, F. (Eds.), Productions Lamellaires Attribuées à l'Aurignacien: Chaînes Opératoires et Perspectives Technoculturelles. Musée National d'Histoire et d'Art, Luxembourg, ArchéoLogiques 1, pp. 325-336.

Bazile, F., Sicard, S., 1999. Le premier Aurignacien du Languedoc oriental dans son contexte méditerranéen. In : Sacchi, D. (Ed.), Les Faciès Leptolithiques du Nord-Ouest Méditerranéen: Milieux Naturels et Culturels. XXIVè Congrès Préhistorique de France, 1994, Carcassonne. Société Préhistorique Française, Carcassonne, pp. 117-125.

Bazile-Robert, E., 1979. Flore et Végétation du Sud de la France Pendant la Dernière Glaciation d'Après l'Analyse Anthracologique. Ph.D. thesis, USTL Montpellier.

Bazile-Robert, E., 1981. Flore et végétation des gorges du Gardon à la moyenne vallée de l'Hérault, de 40000 à 9500 BP, d'après l'anthracoanalyse, approche paléoécologique. Paléobiologie continentale, XII (1), 79-90.

Benazzi, S., Douka, K., Fornai, C., Bauer, C.C., Kullmaer, O., Svoboda, J., Pap, I., Mallegni, F., Bayle, P., Coquerelle, M., Condemi, S., Ronchitelli, A., Harvati, K., Weber, G.W., 2011. Early dispersal of modern humans in Europe and implications for Neanderthal behaviour 479, 525-529. http://dx.doi.org/10.1038/nature10617.

Benazzi, S., Slon, V., Talamo, S., Negrino, F., Peresani, M., Bailey, S., Sawyer, S., Panetta, D., Vicino, G., Starnini, Mannino, M.A., Salvadori, P.A., Meyer, M., Pääbo, S., Hublin, J.-J., 2015. The makers of the Protoaurignacian and implications for Neandertal extinction. Science 348 (6236), 793-796.

Bon, F., 2002. L'Aurignacien entre Mer et Océan – Réflexion sur l'Unité des Phases Anciennes de l'Aurignacien dans le Sud de la France. Société Préhistorique Française Mémoire 29, Paris.

Bon, F., 2006. A brief overview of Aurignacian cultures in the context of the industries of the transition from the Middle to the Upper Paleolithic. In: Bar-Yosef, O., Zilhão, J. (Eds.), Towards a Definition of the Aurignacian. Instituto Português de arqueologia, Trabalhos de Arqueologia 45, Lisbon, pp. 133-144.

Bouchard, G.P., Riel-Salvatore, J., Negrino, F., Buckley, M., in press. Archaeozoological, taphonomic and ZooMS insights into the Protoaurignacian faunal record from Riparo Bombrini. Quaternary International, <u>http://doi.dx.org/10.1016/j.quaint.2020.01.007</u>.

Brock, F., Bronk Ramsey, C., Higham, T., 2007. Quality assurance of ultrafiltered bone dating. Radiocarbon 49 (2), 187–192.

Brock, F., Higham, T., Bronk Ramsey, C., 2010. Pre-screening techniques for identification of samples suitable for radiocarbon dating of poorly preserved bones. Journal of Archaeological Science 37, 855–865.

Bronk Ramsey, C., 2009. Bayesian analysis of radiocarbon dates. Radiocarbon, 51 (1), 337-360.

Bronk Ramsey, C., Higham, T.F.G., Owen, D.C., Pike, A.W.G., Hedges, R.E.M., 2002. Radiocarbon dates from the Oxford AMS system: Archaeometry datelist 31, Archaeometry 44 (3) (suppl. 1), 1-149.

Bronk Ramsey, C., Higham, T., Bowles, A., Hedges, R., 2004a. Improvements to the pretreatment of bone at Oxford. Radiocarbon, 46 (1), 155–163.

Bronk Ramsey, C., Higham, T.F.G., Leach, P., 2004b Towards high-precision AMS: Progress and limitations. Radiocarbon 46 (1), 17-24.

Brugal, J.-P., 1977. Présence d'*Equus (Asinus) hydruntinus* Regalia dans l'Aurignacien primitif de l'Esquicho-Grapaou (Ste-Anastasie, Gard). Bulletin de la Société d'Études de Sciences Naturelles de Nimes 55, 65-69

Brugal, J.-P., 1981a. Les faunes de grands mammifères du Pléistocène Terminal en Languedoc oriental. Études Quaternaires languedociennes, numéro spécial, Exc. de l'AFEQ, 21-28.

Brugal, J.P., 1981b. La faune de grands mammifères du niveau 2b1 de l'abri sous roche de la Laouza (Sanilhac-Sagriès, Gard). In: Bazile, F. (Ed.) L'abri sous roche de la Laouza (Sanilhac-Sagriès, Gard). Études Quaternaires Languedociennes, Mémoire n°1, pp. 39-47

Caron, F., d'Errico, F., Del Moral, P., Santos, F., Zilhão, J., 2011. The reality of Neandertal symbolic behavior at the Grotte du Renne, Arcy-sur-Cure, France. PLoS ONE 6 (6), e21545. http://dx.doi.org/10.1371/journal.pone.0021545.

Combier, J., 1967. Le Paléolithique de l'Ardèche dans son Cadre Paléoclimatique. Delmas, Publications de l'Institut de Préhistoire de l'Université de Bordeaux, Mémoire 4.

Combier, J., 1990. De la fin du Moustérien au Paléolithique supérieur-Les données de la région rhodanienne. In: Farizy, C. (Ed.), Paléolithique Moyen Récent et Paléolithique Supérieur Ancien en France. Mémoire du Musée de Préhistoire d'Ile-de-France, Nemours, 3, pp. 267-277.

Dee, M., Bronk Ramsey, C., 2000. Refinement of graphite target production at ORAU. Nuclear Instruments and Methods in Physics Research B 172 (1-4), 449-453.

Délibrias, G., Évin, J., 1980. Sommaire de datations <sup>14</sup>C concernant la préhistoire en France. Bulletin de la Société Préhistorique Française 77 (7), 215-224.

Devièse, T., Karavanić, I., Comeskey, D., Kubiak, C., Korlević, P., Hajdinjak, M., Radović, S., Procopio, N., Buckley, M., Pääbo, S., Higham, T., 2017. Direct dating of Neanderthal remains from the site of Vindija Cave and implications for the Middle to Upper Paleolithic transition. Proceedings of the National Academy of Sciences USA 114 (40), 10606-10611. http://dx.doi.org/10.1073/pnas.1709235114.

Douka, K., Higham, T.F.G., Wood, R., Boscato, P., Gambassini, P., Karkanas, P., Peresani, M., Ronchitelli, A. M., 2014. On the chronology of the Uluzzian. Journal of Human Evolution 68 (1), 1-13. http://dx.doi.org/10.1016/j.jhevol.2013.12.007

Évin, J., Marechal, J., Marien, G., 1983. Lyon Natural Radiocarbon measurements IX. Radiocarbon 25, 59-128.

Falcucci, A., Conard, N.J., Peresani, M., 2017. A critical assessment of the Protoaurignacian lithic technology at Fumane Cave and its implications for the definition of the earliest Aurignacian. PLoS ONE 12(12): e0189241. http://dx.doi.org/10.1371/journal.pone.0189241.

Farbos, S., 1984. Palynologie des sédiments paléolithiques de la grotte de l'Esquicho-Grapaou (Ste Anastasie, Gard). Notes internes du CRA, 70, 1-8.

Giaccio, B., Hajdas, I., Isaia, R., Deino, A., Nomade, S., 2017. High-precision <sup>14</sup>C and <sup>40</sup>Ar/<sup>39</sup>Ar dating of the Campanian Ignimbrite (Y-5) reconciles the time-scales of climatic-cultural processes at 40 ka. Scientific Reports 7, 45940. http://dx.doi.org/10.1038/srep45940.

Gravina, B., Bachellerie, F., Caux, S., Discamps, E., Faivre, J.-P., Galland, A., Michel, A., Teyssandier, N., Bordes, J.-G., 2018. No reliable evidence for a Neanderthal-Châtelperronian association at La Roche-à-Pierrot, Saint-Césaire. Nature Scientific Reports, 8 (1), 12 pages. <u>http://dx.doi.org/10.1038/s41598-018-33084-9</u>.

Green, R.E., Krause, J., Briggs, A.W., Maricic, T., Stenzel, U., Kircher, M., Patterson, N., Li, H., Zhai, W., Hsi-Yang Fritz, M., Hansen, N. F., Durand, E.Y., Malaspinas, A.-S, Jensen, J.D., Marques-Bonet, T., Alkan, C., Prüfer, K., Meyer, M., Burbano, H.A., Good, J.M., Schultz, R., Azximu-Petri, A., Butthof, A., Höber, B., Höffner, B., Siegemund, M., Weihmann, A., Nusbaum, C., Lander, E.S., Russ, C., Novod, N., Affourtit, J., Egholm, M., Verna, C., Rudan, P., Brajkovic, D., Kucan, Z., Gušic, I., Doronichev, V. B., Golovanova, L.V., Lalueza-Fox, C., de la Rasilla, M., Fortea, J., Rosas, A., Schmitz, R.W., Johnson, P.L.F., Eichler, E.E., Falush, D., Birney, E., Mulliken, J.C., Slatkin, M., Nielson, R., Kelso, J., Lachmann, M., Reich, D., Pääbo, S., 2010. A draft sequence of the Neandertal genome. Science 328, 710-722.

Higham, T., Jacobi, R. M., Bronk Ramsey, C., 2006. AMS radiocarbon dating of ancient bone using ultrafiltration. Radiocarbon 48 (2), 179–195.

Higham, T., Brock, F., Peresani, M., Broglio, A., Wood, R., Douka, K., 2009. Problems with radiocarbon dating the Middle to Upper Palaeolithic transition in Italy. Quaternary Science Reviews 28, 1257-1267.

Higham, T., Jacobi, R., Julien, M., David, F., Basell, L.,Wood, R., Davies, W., 2010. Chronology of the Grotte du Renne (France) and implications for the context of ornaments and human remains within the Châtelperronian. Proceedings of the National Academy of Sciences USA 107 (47), 20234-20239.

Higham, T., Basell, L., Jacobi, R., Wood, R., Bronk Ramsey, C., 2012. Testing models for the beginnings of the Aurignacian and the advent of figurative art and music: the radiocarbon chronology of Geissenklösterle. Journal of Human Evolution 62, 664-676. http://dx.doi.org/10.1016/j.jhevol.2012.03.003.

Higham, T., Douka, K., Wood, R., Bronk Ramsey, C., Brock, F., Basell, F., Camps, M., Arrizabalaga, A., Baena, J., Barroso-Ruiz, C., Bergman, C., Boitard, C., Boscato, P., Caparrós, M., Conard, N.J., Draily, C., Froment, A., Galván, B., Gambassini, P., Garcia-Moreno, A., Grimaldi, S., Haesaerts, P., Holt, B., Iriarte-Chiapusso, M.-J., Jelinek, A., Jordá Pardo, J. F., Maíllo-Fernández, J.-M., Marom, A., Maroto, J., Menéndez, M., Metz, L., Morin, E., Moroni, A., Negrino, F., Panagopoulou, E., Peresani, M., Pirson, S., de Ia Rasilla, M., Riel-Salvatore, J., Ronchitelli, A., Santamaria, D., Semal, P., Slimak, L., Soler, J., Soler, N., Villaluenga, A., Pinhasi, R., Jacobi, R., 2014. The timing and spatiotemporal patterning of Neanderthal disappearance. Nature 512 (7514), 306-309. http://dx.doi.org/10.1038/nature13621

Hublin, J.-J., 2015. The modern colonization of western Eurasia: when and where? Quaternary Science Reviews 118, 194-210.

Hublin, J.-J., Talamo, S., Julien, M., David, F., Connet, N., Bodu, P., Vandermeersch B., Richards, M.P., 2012. Radiocarbon dates from the Grotte du Renne and Saint-Césaire support a Neandertal origin for the Châtelperronian. Proceedings of the National Academy of Sciences USA 109 (46), 18743-18748. http://dx.doi.org/10.1073/pnas.1212924109.

Hugues, C., Gagnière, S., 1931. L'industrie et la faune de la grotte de l'Esquicho-Grapaou, Commune de Saint-Anastasie (Gard). Congrès Préhistorique de France, 10è session (Nîmes-Avignon), pp. 107-116.

Longin, R., 1971. New method of collagen extraction for radiocarbon dating. Nature 230, 241-242.

Nigst, P.R., Haesaerts, P., Damblon, F., Frank-Fellner, C., Mallol, C., Viola, B., Götzinger, M., Niven, L., Trnka, G., Hublin, J.-J., 2014. Early modern human settlement of Europe north of the Alps occurred 43,500 years ago in a cold steppe-like environment. Proceedings of the National Academy of Sciences USA 111 (40), 14394-14399. http://dx.doi.org/10.1073/pnas.1412201111.

Onoratini, G., 1986. Découverte en Provence orientale (grotte Rainaude) d'une industrie souche de l'Aurignacien. Bulletin de la Société Préhistorique Française 83 (8), 240-256.

Onoratini, G., 2004. Le Protoaurignacien: première culture de l'homme moderne de Provence et Ligurie. L'Anthropologie 108, 239-249.

Reimer, P.J., Bard, E., Bayliss, A., Beck, J.W., Blackwell, P.G., Bronk Ramsey, C., Buck, C.E., Cheng, H., Edwards, R.L., Friedrich, M., Grootes, P.M., Guilderson, T.P., Haflidason, H., Hajdas, I., Hatté, C., Heaton, T.J., Hoffmann, D.L., Hogg, A.G., Hughen, K.A., Kaiser, K.F., Kromer, B., Manning, S.W., Niu, M., Reimer, R.W., Richards, D.A., Scott, E. M., Southon, J.R., Staff, R.A., Turney, C.S.M., van der Plicht, J., 2013. IntCal13 and Marine13 radiocarbon age calibration curves 0-50,000 years Cal BP. Radiocarbon 55 (4), 1869–1887.

Sicard, S., 1994. L'Aurignacien Archaïque de l'Esquicho-Grapaou: Analyse Typo-Technologique du Débitage. Mémoire de maîtrise, Université de Paris I Panthéon-Sorbonne.

Sicard, S., 1995. La Laouza (Gard): Approche Techno-Fonctionnelle d'une Chaîne Opératoire Aurignacienne. Mémoire de DEA, Université de Paris I Panthéon-Sorbonne.

Sisk and Shea, n.d. European Upper Paleolithic stone tool typology: An annotated translation of the de Sonneville-Bordes and Perrot typology. 19 p. (downloaded Feb. 10, 2020, from www. researchgate.net/publication/273911029).

Slimak, L., 2007. Le Néronien et la structure historique du basculement du Paléolithique moyen au Paléolithique supérieur en France méditerranéenne. Comptes Rendus Palévol 6, 301-309. Slimak, L., Pesesse, D., Giraud, Y., 2006. Reconnaissance d'une installation du Protoaurignacien en vallée du Rhône. Implications sur nos connaissances concernant les premiers hommes modernes en France méditerranéenne. Comptes Rendus Palévol 5, 909-917.

Szmidt, C., 2003. The Mousterian in Mediterranean France: A Regional, Integrative and Comparative Perspective. British Archaeological Reports International Series 1147, Oxford.

Szmidt, C., 2009. From regional patterns to behavioural interpretation: Assessing the Middle to Upper Palaeolithic transition in Mediterranean France. In M. Camps, M. and Szmidt, C. (eds.) The Mediterranean from 50 000 to 25 000 BP: Turning Points and New Directions. Oxbow Books, Oxford, pp. 231-254.

Szmidt, C.C., Brou, L., Jaccottey, L., 2010a. Direct radiocarbon (AMS) dating of split-based points from the (Proto)Aurignacian of Trou de la Mère Clochette, Northeastern France. Implications for the characterization of the Aurignacian and the timing of technical innovations in Europe. Journal of Archaeological Science 37 (12), 3320-3337.

Szmidt, C.C., Moncel, M.-H., Daujeard, C., 2010b. New data on the late Mousterian in Mediterranean France: First radiocarbon (AMS) dates at Saint-Marcel Cave (Ardèche). Comptes Rendus Palevol 9(4), 185-199.

Szmidt, C.C., Normand, C., Burr, G., Hodgins, G. and LaMotta, S., 2010c. AMS <sup>14</sup>C dating the Protoaurignacian/Early Aurignacian of Isturitz, France. Implications for Neanderthal-modern human interaction and the timing of technical and cultural innovations in Europe. Journal of Archaeological Science 37 (4), 758-768. http://dx.doi.org/10.1016/j.jas.2009.11.006.

Welker, F., Hajdinijak, M., Talamo, S., Jaouen, K., Dannemann, M., David, F., Julien, M., Meyer, M., Kelso, J., Barnes, I., Brace, S., Kamminga, P., Fischer, R., Kessler, B.M., Stewart, J.R., Pääbo, S., Collins, M.J., Hublin, J.-J., 2016. Palaeoproteomic evidence identifies archaic hominins associated with the Châtelperronian at the Grotte du Renne. Proceedings of the National Academy of Sciences 113 (40), 11162-11167. http://dx.doi.org/10.1073/pnas.1605834113

Wood, R. E., Bronk Ramsey, C., Higham, T., 2010. Refining background corrections for radiocarbon dating of bone collagen at ORAU. Radiocarbon 52 (2-3), 600–611.

Wood, R.E., Douka, K., Boscato, P., Haesaerts, P., Sinitsyn, A., Higham, T.F.G., 2012. Testing the ABOx-SC method: dating known-age charcoals associated with the Campanian Ignimbrite. Quaternary Geochronology 9, 16-26.

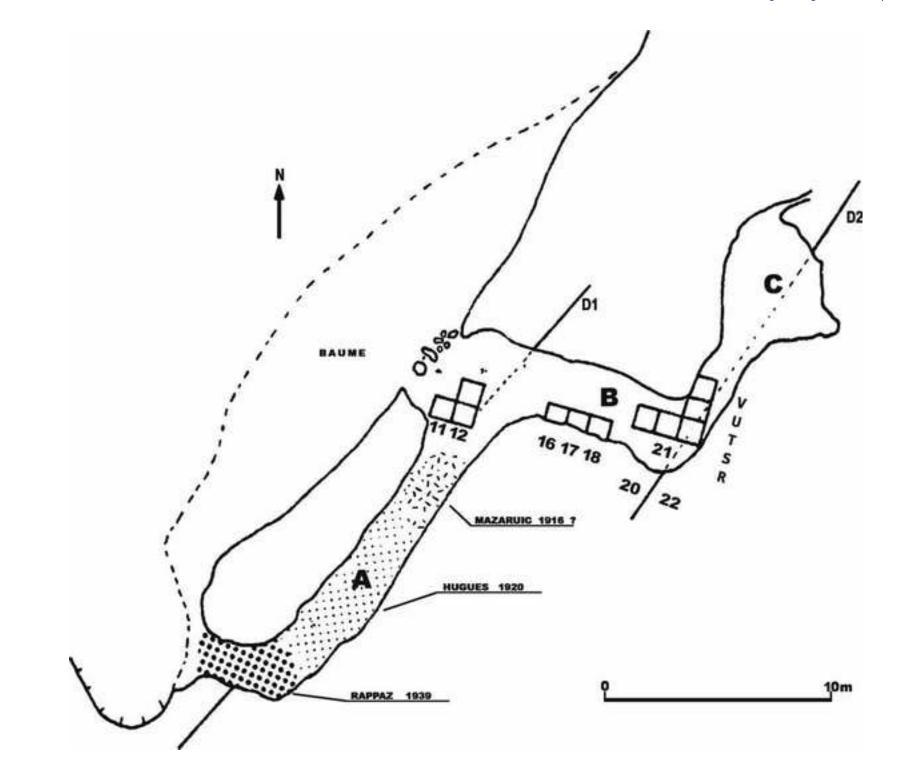
Wood, R.E., Barroso-Ruíz, C., Caparrós, M., Jordá Pardo, J.F., Galván Santos, B., Higham, T.F.G., 2013. Radiocarbon dating casts doubt on the late chronology of the Middle to Upper Palaeolithic transition in southern Iberia. Proceedings of the National Academy of Sciences 110 (8), 2781-2786.

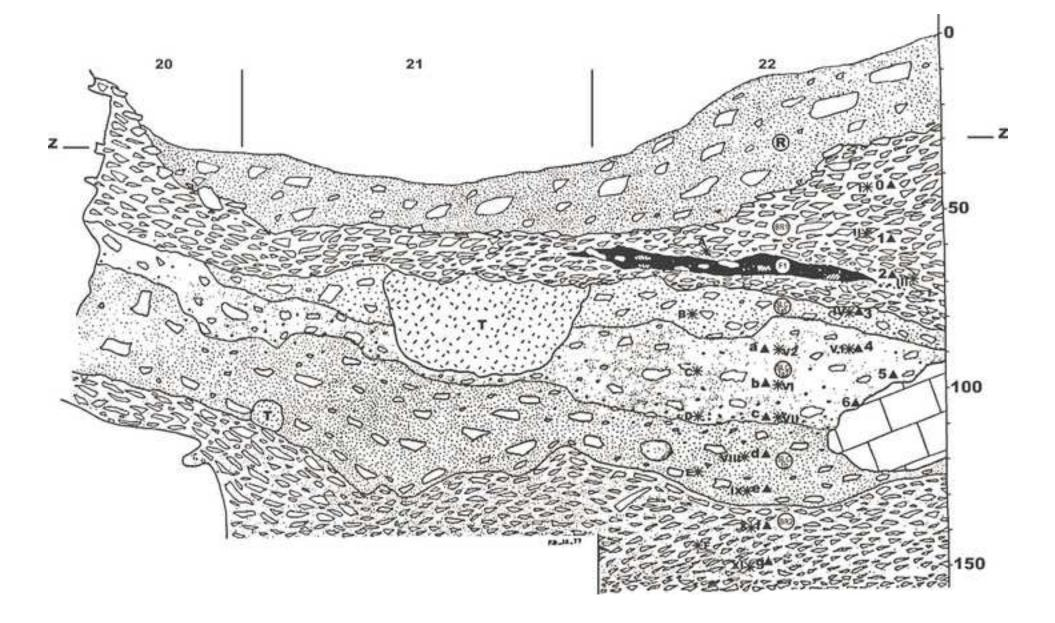
Wood, R.E., Arrizabalaga, A., Camps, M., Fallon, S., Iriarte-Chiapusso, M.-J., Jones, R., Maroto, J., de la Rasilla, M., Santamaría, D., Soler, J., Soler, N., Villaluenga, A., Higham, T.F.G., 2014. The chronology of the earliest Upper Palaeolithic in northern Iberia: New insights from l'Arbreda, Labeko Koba and La Viña. Journal of Human Evolution, 69, 91-109. http://dx.doi.org/10.1016/j.jhevol.2013.12.017.

Wood, R., Bernaldo de Quiros, F., Maíllo-Fernández, J-M., Tejero, J.-M., Neira, A., Higham, T., 2018. El Castillo (Cantabria, northern Iberia) and the Transitional Aurignacian: using radiocarbon dating to assess site taphonomy. Quaternary International 474, Part A: 56-70 http://dx.doi.org/10.1016/j.quaint.2016.03.005.

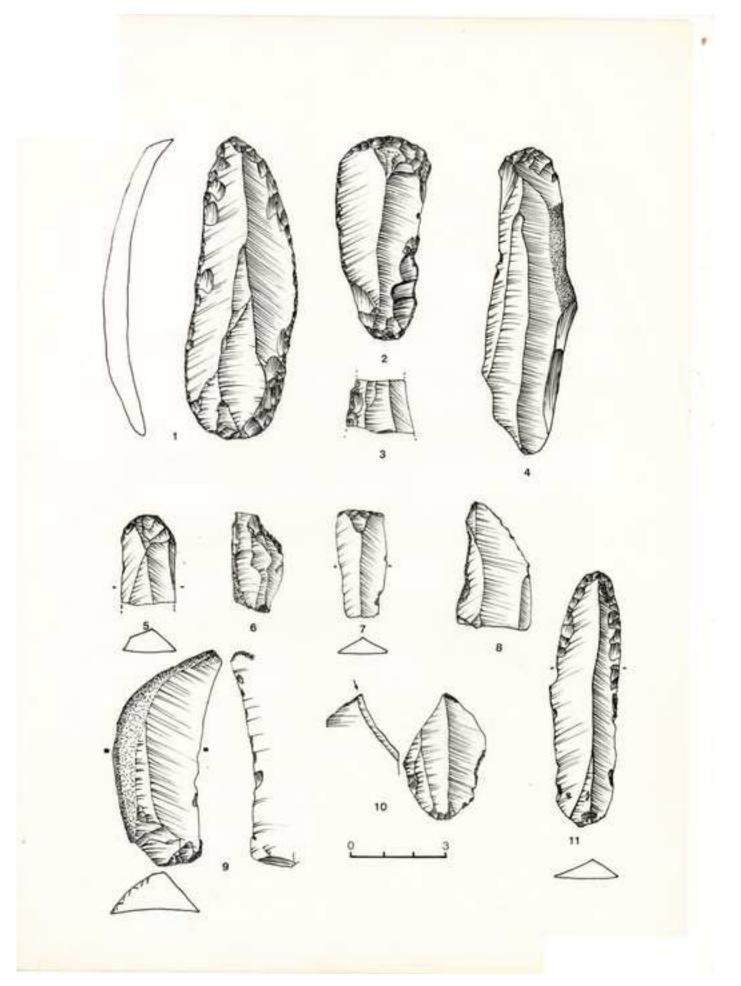
Zilhão, J., Banks, W. E., d'Errico, F., Gioia, P., 2015. Analysis of site formation and assemblage integrity does not support attribution of the Uluzzian to modern humans at Grotta del Cavallo. PLoS ONE 10 (7): e0131181. http://dx.doi.org/10.1371/journal.pone.0131181.

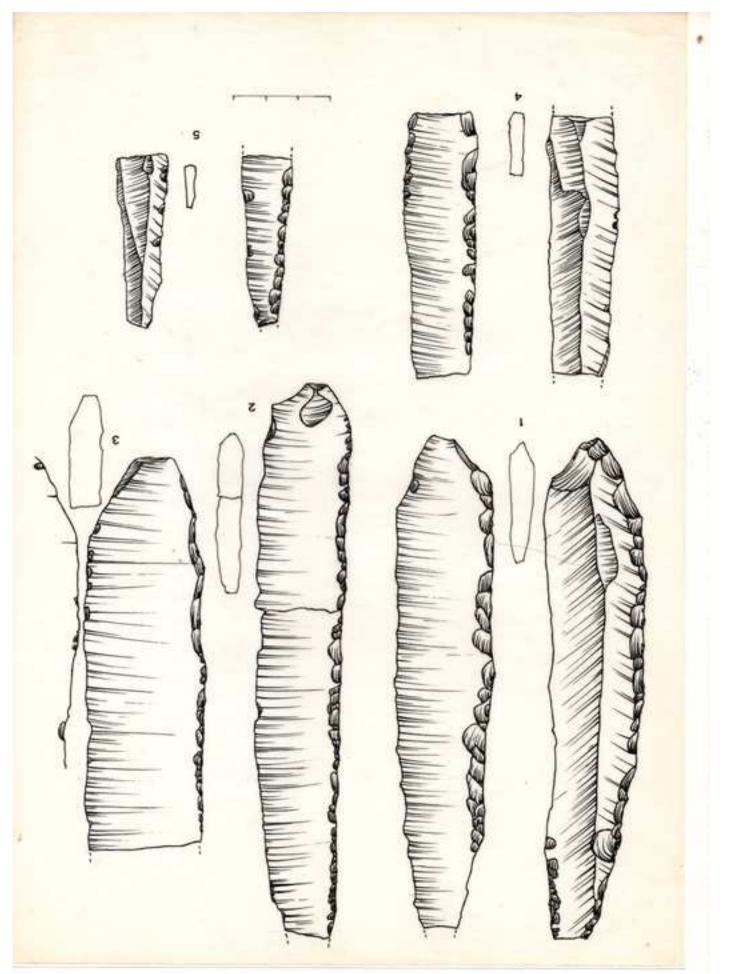






<u>\*</u>



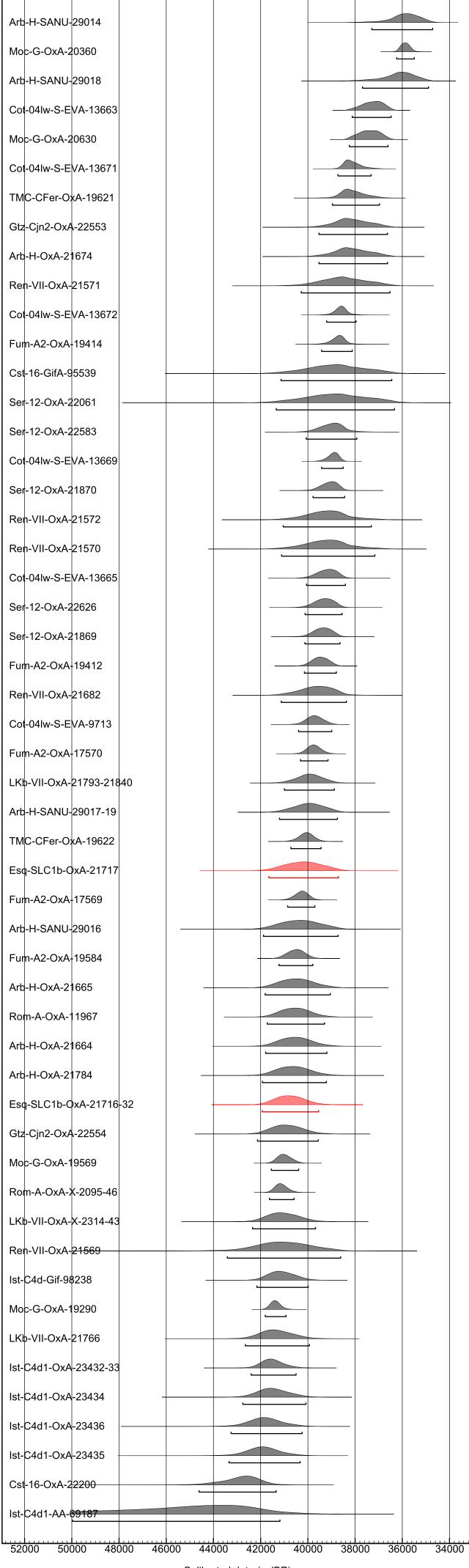






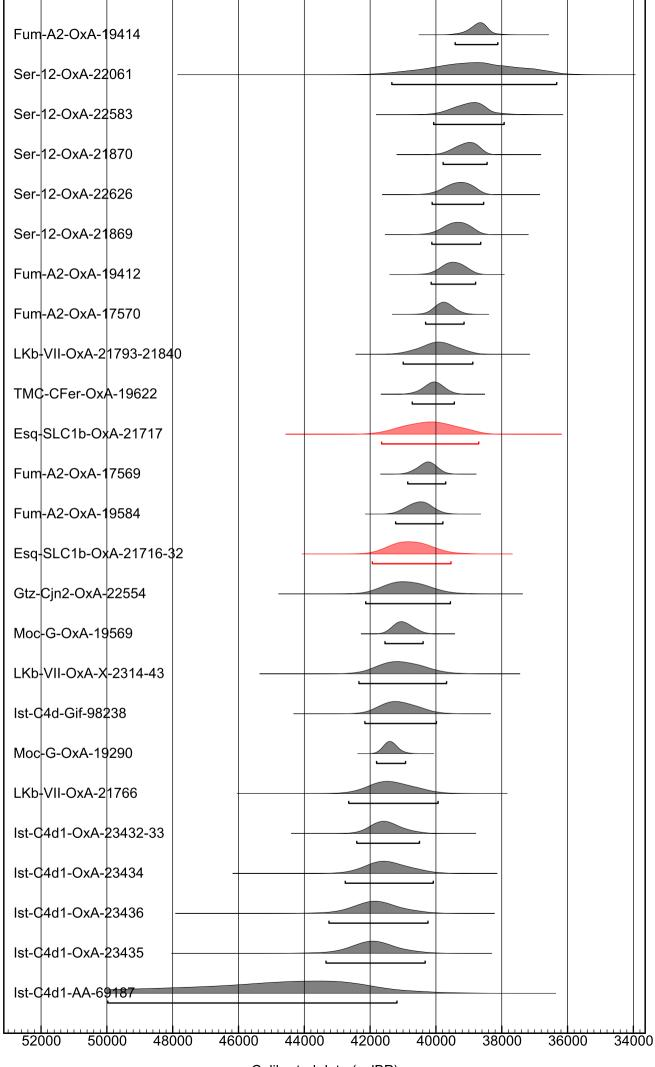


Fighter 9a.2 Bronk Ramsey (2017); r:5 IntCal13 atmospheric curve (Reimer et al 2013)



Calibrated date (calBP)

Figure 9.2 Bronk Ramsey (2017); r:5 IntCal13 atmospheric curve (Reimer et al 2013)



Calibrated date (calBP)

Click here to access/download **Table** TbI1-CBS-Esq-Typol-list.xlsx

Click here to access/download **Table** Tbl2-CBS-Esq-FaunaList.docx

Click here to access/download **Table** Tbl3-CBS-Esq-Prev-dates.xlsx

Click here to access/download **Table** Tbl4-CBS-Esq-Sample-info.xls

Click here to access/download **Table** TbI5-CBS-Esq-DatingResults.xls