

Importance of mass and enthalpy conservation in the modeling of titania nanoparticles flame synthesis

Jean-Maxime Orlac'Ch, Nasser Darabiha, Vincent Giovangigli, Benedetta

Franzelli

▶ To cite this version:

Jean-Maxime Orlac'Ch, Nasser Darabiha, Vincent Giovangigli, Benedetta Franzelli. Importance of mass and enthalpy conservation in the modeling of titania nanoparticles flame synthesis. Combustion Theory and Modelling, 2021, 25, pp.389-412. 10.1080/13647830.2021.1886330. hal-03006167v3

HAL Id: hal-03006167 https://hal.science/hal-03006167v3

Submitted on 15 Nov 2020

HAL is a multi-disciplinary open access archive for the deposit and dissemination of scientific research documents, whether they are published or not. The documents may come from teaching and research institutions in France or abroad, or from public or private research centers. L'archive ouverte pluridisciplinaire **HAL**, est destinée au dépôt et à la diffusion de documents scientifiques de niveau recherche, publiés ou non, émanant des établissements d'enseignement et de recherche français ou étrangers, des laboratoires publics ou privés.

ORIGINAL ARTICLE

Importance of mass and enthalpy conservation in the modeling of titania nanoparticles flame synthesis

Jean-Maxime Orlac'ha, Nasser Darabihaa, Vincent Giovangigli
b and Benedetta Franzellia

^aLaboratoire EM2C, CNRS, Ecole CentraleSupélec, 8-10 rue Joliot Curie, 91190 Gif-sur-Yvette, France; ^bCentre de Mathématiques Appliquées, CNRS, Ecole Polytechnique, 91128 Palaiseau, France

ARTICLE HISTORY

Compiled March 26, 2020

Abstract

In most simulations of fine particles in reacting flows, including sooting flames, enthalpy exchanges between gas and particle phases and differential diffusion between the two phases are most often neglected, since the particle mass fraction is generally very small. However, when the nanoparticles mass fraction is very large representing up to 50 % of the mixture mass, the conservation of the total enthalpy and/or the total mass becomes critical. In the present paper, we investigate the impact of mass and enthalpy conservation in the modeling of titania nanoparticles synthesis in flames, classically characterized by a high conversation rate and consequently a high nanoparticles concentration. It is shown that when the nanoparticles concentration is high, neglecting the enthalpy of the particle phase may lead to almost 70 % relative error on the temperature profile and to relative errors on the main titania species mass fractions and combustion products ranging from 20 % to 100 %. It is also established that neglecting the differential diffusion of the gas phase with respect to the particle phase is also significant, with almost 15 % relative error on the TiO₂ mole fraction, although the effect on combustion products is minor.

KEYWORDS

nanoparticle synthesis; enthalpy conservation; mass conservation; numerical stability $% \left({{{\bf{x}}_{i}}} \right)$

1. Introduction

Flame processes are widely used for the manufacture of several nano-structured commodities, such as titanium dioxide – titania –, carbon black and fumed silica [1–4], representing a billion dollar industry. Nanoparticle synthesis requires a fine control of the particle size and shape distribution, and of the nanoparticle crystal phase with desired properties depending on the targeted application. Therefore, detailed and accurate modeling is of critical importance for the optimization of nanoparticle production in flame reactors [5–7].

Titanium dioxide is used as a white pigment – e.g. in paintings, solar creams, cosmetics – as a catalyst support, and as a photocatalyst. Even if in most laboratory-scale experimental studies of titania nanoparticles flame synthesis the precursor concen-

CONTACT J.-M. Orlac'h. Email: jean-maxime.orlach@centralesupelec.fr

tration generally represents a few percent of the oxidizer flow rate [8–10], industrial aerosol reactors are usually operated at high precursor mass fraction, possibly more than 50% of the oxidizer flow rate [11, 12]. Since the reaction yield is rather high, as up to 50% of the injected precursor can be converted into TiO₂ particles [10], the mass fraction of the particle phase can be non-negligible in comparison to that of the gas phase. This yields a strong coupling between both phases, such that exchanges of mass and energy between the two phases will no longer be negligible. Other types of nanoparticles are also concerned with high conversion yield and high concentration, such as SiO₂ nanoparticles produced from SiCl₄ [13–16] or HMDSO [17, 18]. In the present work, we focus on titania nanoparticles as a representative test case.

The modeling of metal oxide nanoparticle synthesis in flames is the object of a continued interest [6]. In particular, a strong effort has been dedicated over the past decades to the development of accurate and efficient numerical models for titania nanoparticles synthesis in flames and reacting flows. As a first approach, only the particle phase can be accounted for while prescribing the experimental temperature profiles. In that case, no equations are solved for enthalpy, fluid flow velocity, or gaseous species mass fractions, and the state of the gas corresponding to experimental measurements is taken as an input to the nanoparticle model. Therefore, it is not necessary to model self-consistently the gas phase to ensure conservation of the mixture mass and enthalpy. For this, 0D reactors [12, 19–22] or arrays of 0D reactor models are considered [23–26]. However, such approaches require experimental data on the temperature, which are not always available.

Some studies have accounted for a two-way coupling between gas and particle phases by incorporating in the gas phase a pseudo gas component representing the overall nanoparticle mass fraction [27], thereby ensuring the global conservation of enthalpy and mass. Other authors have employed fully two-way coupled models, without any pseudo gas component [28–31]. Among them, Wang and Garrick neglected enthalpy and mass exchanges between the gas and particle phases [28, 29], while other authors [30, 31] solved the balance equation for the enthalpy of the gas phase accounting for an energy exchange term between the gas and particle phases to ensure global energy conservation. Yet, to our knowledge no one has ever quantified the impact of mass and enthalpy conservation for such applications.

As such, two main formulations can be found in the literature for the diffusion velocities and enthalpy conservation equation: a conservative one and a non-conservative one. The conservative formulation is such that the total mass and enthalpy of the mixture are both conserved, while the non-conservative formulation neglects the enthalpy contribution and the differential diffusion of the nanoparticles. For low aerosol mass fractions, e.g. soot particles, both models are equivalent in practice [32] since the nanoparticles mass fraction generally remains low [33–35], and the conservation of mass and enthalpy is not an issue. Therefore, both kinds of models can be found in that case, namely non-conservative [28, 29] and conservative ones [30, 31], whereas some authors do not detail the approach they actually follow in their codes [36–38].

In the present paper, we demonstrate the importance of conservation of mass and enthalpy for highly concentrated aerosol reactors. Also, we analyze the effect of neglecting the contribution of the particle phase to the mixture enthalpy or to the mass diffusion on numerical simulations of nanoparticle synthesis in flames. In addition, we show that the use of non-conservative models can yield numerical instabilities.

For this, we consider one-dimensional laminar premixed and counterflow methaneoxygen-TiCl₄ flames. Such idealized flame configurations are the simplest possible, so that the conservation of enthalpy or mass can be easily assessed. Besides, as many turbulent flame models rely on preliminary one-dimensional calculations on idealized cases, accurately modeling one-dimensional (1D) premixed and counterflow flames is a necessary step before adressing the modeling of turbulent flames.

The paper is organized as follows. In section 2, the conservative and non-conservative formulations are detailed. In section 3, we present the test cases adopted here, namely titania nanoparticle production from TiCl_4 in 1D premixed and non-premixed laminar flames. In section 4 the conservation of enthalpy is studied in premixed flames. Finally, in section 5, the effects of enthalpy conservation and differential diffusion on 1D non-premixed flames are considered.

2. A detailed conservative model for flame synthesis of nanoparticles

The conservation equations are detailed in subsection 2.1. Then, we state the expressions for the transport fluxes and mixture enthalpy: we will present first in subsection 2.2 the two formulations – conservative and non-conservative – for the gaseous species and particles diffusion velocities. Next, in subsection 2.3 the two formulations for the enthalpy conservation equation are stated.

It is worth mentioning that when high particle volume fractions are encountered, the dynamics of nanoparticles can be different compared to dilute aerosols [12, 39]. Even at high aerosol mass fractions, the nanoparticles volume fraction remains low in general because the density of each individual nanoparticle is much larger than the average gas density. However, high level of fractality can have a strong effect on the nanoparticles dynamics as it increases the effective volume fraction occupied by the aerosol. It can in particular significantly affect the collision frequencies, or even lead to gelation of the aerosol [12]. Here, for the sake of simplicity, we neglect the nanoparticles fractality, so that the effective particle volume fraction remains low, and the aerosol remains in the dilute regime. In that case, the aerosol General Dynamic Equation (GDE) remains valid. However, the study conducted here could be easily extended to any kind of aerosol kinetic equation, provided that such an equation is known.

2.1. Conservation equations

In this subsection we first write the general continuous formulation, and then the discrete formulation of the sectional method.

2.1.1. Continuous formulation

We consider here that the two phases are in thermal and mechanical equilibrium, so that the velocities of the gas – subscript g – and solid particle – subscript p – phases are equal:

$$\boldsymbol{u}_{\mathrm{g}} = \boldsymbol{u}_{\mathrm{p}} = \boldsymbol{u},\tag{1}$$

where \boldsymbol{u} is the mixture-averaged velocity, and their temperatures are identical:

$$T_{\rm g} = T_{\rm p} = T,\tag{2}$$

where T is the mixture temperature. These assumptions are generally made in the modeling of fine particle transport.

This allows to consider the mixture as a unique dispersed phase, whose components can be either gas-phase molecular species or solid-state nanoparticles. In this so-called 'one-mixture' model, the classical equations for conservation of mass and enthalpy of a multicomponent gas mixture are retained, but the mixture density and enthalpy must now include both the gas and particle phases contributions. The mixture density reads:

$$\rho = \rho_{\rm g} + \rho_{\rm p}.\tag{3}$$

where ρ_g and ρ_p are the mass densities of the gas and solid particle mixtures, respectively:

$$\rho_{\rm g} = \sum_{k=1}^{N_{\rm g}} \rho_k,\tag{4}$$

$$\rho_{\rm p} = \int \rho_{\rm s} \, q(v) \, \mathrm{d}v. \tag{5}$$

where ρ_k is the kth species density, N_g denotes the number of gas-phase species, and ρ_s is the density of a solid particle (supposed equal for each particle). The internal variable v represents the nanoparticle volume, q(v) = vn(v) (in cm⁻³) is the volume density of the aerosol where n(v) is the number density distribution.

The k^{th} species mass fraction Y_k and the mass fraction Y(v) dv of nanoparticles whose volume lies in the range [v, v + dv] are respectively defined as:

$$Y_k = \frac{\rho_k}{\rho}, \quad k = 1, \dots, N_g, \tag{6}$$

$$Y(v) = \frac{\rho_{\rm s} q(v)}{\rho}.$$
(7)

The global mass conservation in the mixture implies that the mass fractions sum to unity:

$$\sum_{k=1}^{N_{\rm g}} Y_k + \int Y(v) \,\mathrm{d}v = 1.$$
(8)

We also introduce the total gas and particle mass fractions:

$$Y_{\rm g} = \sum_{k=1}^{N_{\rm g}} Y_k,\tag{9}$$

$$Y_{\rm p} = \int Y(v) \,\mathrm{d}v. \tag{10}$$

so that Eq. (8) can also be written

$$Y_{\rm g} + Y_{\rm p} = 1.$$
 (11)

The particles volume fraction is given by:

$$f_{\rm V} = \int q(v) \,\mathrm{d}v = \frac{\rho Y_{\rm p}}{\rho_{\rm s}}.\tag{12}$$

The conservation equations of mass, species and particle mass fractions then read:

$$\frac{\partial \rho}{\partial t} + \boldsymbol{\nabla} \cdot (\rho \boldsymbol{u}) = 0,$$
(13)

$$\frac{\partial(\rho Y_k)}{\partial t} + \boldsymbol{\nabla} \cdot (\rho Y_k \boldsymbol{u} + \rho Y_k \boldsymbol{\mathcal{V}}_k) = W_k \dot{\omega}_k, \quad k = 1, \dots, N_{\rm g}, \tag{14}$$

$$\frac{\partial(\rho Y(v))}{\partial t} + \boldsymbol{\nabla} \cdot (\rho Y(v)\boldsymbol{u} + \rho Y(v)\boldsymbol{\mathcal{V}}(v)) = \rho_{\rm s}\,\dot{q}(v), v\in]0, +\infty[, \tag{15}$$

where W_k is the k^{th} species molar mass, $\dot{\omega}_k$ is the k^{th} species molar production rate, and \mathcal{V}_k is the k^{th} species diffusion velocity. $\mathcal{V}(v)$ is the diffusion velocity of particles whose volume lies in the range [v, v + dv], and $\dot{q}(v)$ is the volumetric particle source term. Eq. (15) is merely the General Dynamic Equation (GDE) for aerosols [40]. The mass exchange between the phases imposes:

$$\sum_{k=1}^{N_{\rm g}} W_k \dot{\omega}_k + \int \rho_{\rm s} \, \dot{q}(v) \, \mathrm{d}v = 0.$$
 (16)

Therefore, to ensure mass conservation, the diffusive fluxes must sum to zero:

$$\sum_{k=1}^{N_{\rm g}} \rho Y_k \boldsymbol{\mathcal{V}}_k + \int \rho Y(v) \boldsymbol{\mathcal{V}}(v) \,\mathrm{d}v = 0, \tag{17}$$

so that the constraint Eq. (8) is satisfied [41]. The system is closed by the perfect gas law

$$\rho = \frac{p\overline{W}}{RT},\tag{18}$$

where p is the pressure, R is the universal constant, and \overline{W} is the mean molar mass of the mixture, given by

$$\frac{1}{\overline{W}} = \sum_{k=1}^{N_{\rm g}} \frac{Y_k}{W_k} + \int \frac{Y(v)}{W(v)} \,\mathrm{d}v,\tag{19}$$

where $W(v) dv = \rho_s v \mathcal{N}_A dv$ is the molar mass of the particles whose volume lies in the range [v, v + dv], with \mathcal{N}_A the Avogadro number. Note that if one neglects the nanoparticles contribution to the mixture density, the above perfect gas law can be replaced with a non-conservative perfect gas law

$$\rho = \frac{p\overline{W_g}}{RT},\tag{20}$$

where \overline{W}_{g} is the average gas molar mass, given by

$$\frac{Y_{\rm g}}{\overline{W}_{\rm g}} = \sum_{k=1}^{N_{\rm g}} \frac{Y_k}{W_{\rm k}}.$$
(21)

The momentum equation reads

$$\frac{\partial(\rho \boldsymbol{u})}{\partial t} + \boldsymbol{\nabla} \cdot (\rho \boldsymbol{u} \boldsymbol{u}) + \boldsymbol{\nabla} p + \boldsymbol{\nabla} \cdot \boldsymbol{\Pi} = 0, \qquad (22)$$

where p is the pressure and Π is the viscous tensor of the – gas and particles – mixture.

Finally, the – isobaric – conservative balance equation for the mixture enthalpy can be written as:

$$\frac{\partial(\rho h)}{\partial t} + \boldsymbol{\nabla} \cdot (\rho h \boldsymbol{u}) + \boldsymbol{\nabla} \cdot \boldsymbol{Q} = 0, \qquad (23)$$

where h is the mixture specific enthalpy, and Q is the heat flux.

2.1.2. Discrete formulation

When a sectional model is used, the nanoparticle volume space is no longer continuous but is discretized into a finite number of sections: $N_{\rm s}$. The conservative model described in the previous subsection is easily adapted to a discrete formulation. The corresponding equations are detailed below.

Inside each section *i*, whose volume lies in the range $[v_i^{\min}, v_i^{\max}]$, the particle volume fraction density q(v) = v n(v) is considered constant and equal to $q_i = q(v_i^{\text{mean}})$ with $v_i^{\text{mean}} = (v_i^{\min} + v_i^{\max})/2$. The particle number density n(v) for each section *i* is then evaluated as:

$$n(v) = q_i/v, \quad v \in [v_i^{\min}, v_i^{\max}].$$

$$(24)$$

Then the i^{th} section particles volume fraction Q_i and the i^{th} section particles number density N_i read:

$$Q_i = \int_i q(v) \, dv = q_i \left(v_i^{\max} - v_i^{\min} \right), \qquad (25)$$

$$N_i = \int_i n(v) \, dv = q_i \int_i \frac{dv}{v} = q_i \ln\left(\frac{v_i^{\max}}{v_i^{\min}}\right). \tag{26}$$

The total particle volume fraction $f_{\rm V}$ and number density $N_{\rm p}$ are evaluated as:

$$f_{\rm V} = \int_0^\infty q(v) \, dv = \sum_{i=1}^{N_{\rm s}} Q_i = \sum_{i=1}^{N_{\rm s}} q_i \left(v_i^{\rm max} - v_i^{\rm min} \right), \tag{27}$$

$$N_{\rm p} = \int_0^\infty n(v) \, dv = \sum_{i=1}^{N_{\rm s}} N_i = \sum_{i=1}^{N_{\rm s}} q_i \ln\left(\frac{v_i^{\rm max}}{v_i^{\rm min}}\right).$$
(28)

Supposing that the particles are spherical, the surface of a particle of volume \boldsymbol{v} reads:

$$s(v) = \pi^{1/3} (6v)^{2/3}, \tag{29}$$

and the diameter reads $d_{\rm p}(v) = (6v/\pi)^{1/3}$. The particle size distribution discretization follows a geometric progression. The last section can be considered as a "trash" section which contains very big unexpected particles from $v^{\rm MAX}$ to $v^{\rm BIG}$ and guarantees particles mass conservation. The value of $v^{\rm BIG}$ is chosen as an unattainable particle volume. The value of $v^{\rm MAX}$ corresponds to a characteristic volume of the expected biggest particles and is chosen as the maximum particle volume resolved accurately.

The mean molar mass of particles in the i^{th} section is given by

$$W_i = \rho_{\rm s} \frac{v_i^{\rm max} - v_i^{\rm min}}{\ln\left(\frac{v_i^{\rm max}}{v_i^{\rm min}}\right)} \mathcal{N}_{\rm A}.$$
(30)

In the discrete formulation, the mass density of the solid particle mixture (Eq. (5)) reads:

$$\rho_{\rm p} = \sum_{i=1}^{N_{\rm s}} \rho_i,\tag{31}$$

where ρ_i is the *i*th section density given by:

$$\rho_i = \rho \int_i Y(v) \,\mathrm{d}v, \quad i = 1, \dots, N_{\mathrm{s}}.$$
(32)

The integration in Eq. (32) is over the i^{th} section, i.e. $\int_i \ldots = \int_{v_i^{\min}}^{v_i^{\max}} \ldots$ where v_i^{\min} and v_i^{\max} are the minimum and maximum volumes of the i^{th} section. The i^{th} section nanoparticle mass fraction is then defined as:

$$Y_i = \int_i Y(v) \, \mathrm{d}v = \frac{\rho_i}{\rho}, \quad i = 1, \dots, N_{\mathrm{s}}.$$
 (33)

The total particle mass fraction (Eq. (10)) reads:

$$Y_{\rm p} = \sum_{i=1}^{N_{\rm s}} Y_i = \frac{\rho_{\rm p}}{\rho} = \frac{\rho_{\rm s} f_{\rm V}}{\rho}.$$
 (34)

The i^{th} section volume fraction Q_i is expressed as:

$$Q_i = \frac{\rho}{\rho_{\rm s}} Y_i. \tag{35}$$

The conservation equation for the i^{th} section nanoparticle mass fraction (Eq. (15)) then reads:

$$\frac{\partial(\rho Y_i)}{\partial t} + \boldsymbol{\nabla} \cdot (\rho Y_i \boldsymbol{u} + \rho Y_i \boldsymbol{\mathcal{V}}_i) = \rho_{\rm s} \dot{Q}_i, \quad i = 1, \dots, N_{\rm s},$$
(36)

where $Y_i \boldsymbol{\mathcal{V}}_i = \int_i Y(v) \boldsymbol{\mathcal{V}}(v) \, dv$ is the diffusion velocity of particles of the *i*th section, and $\dot{Q}_i = \int_i \dot{q}(v) \, dv$ is the particle mass source term for the *i*th section.

The mass conservation (Eq. (16)) now reads:

$$\sum_{k=1}^{N_{\rm g}} W_k \dot{\omega}_k + \sum_{i=1}^{N_{\rm s}} \rho_{\rm s} \dot{Q}_i = 0, \qquad (37)$$

As in the continuous case, the diffusive fluxes must sum to zero:

$$\sum_{k=1}^{N_{\rm g}} \rho Y_k \boldsymbol{\mathcal{V}}_k + \sum_{i=1}^{N_{\rm s}} \rho Y_i \boldsymbol{\mathcal{V}}_i = 0, \qquad (38)$$

so that the constraint Eq. (11) is satisfied [41]. As well, the mean molar mass of the mixture (Eq. (19)) is now given by

$$\frac{1}{\overline{W}} = \sum_{k=1}^{N_{\rm g}} \frac{Y_k}{W_k} + \sum_{i=1}^{N_{\rm s}} \frac{Y_i}{W_i}.$$
(39)

Finally, the momentum equation (Eq. (22)) and the enthalpy conservation equation (Eq. (23)) remain unchanged in the discrete case.

2.2. Diffusion velocities

In the conservative formulation, the diffusion velocities of the gas-phase species and nanoparticles are given by [36]:

$$\boldsymbol{\mathcal{V}}_k = -D_k \, \boldsymbol{\nabla} \ln X_k + \boldsymbol{u}_{\rm cor},\tag{40}$$

$$\boldsymbol{\mathcal{V}}_i = \boldsymbol{v}_{\rm th} - D_i \boldsymbol{\nabla} \ln Y_i + \boldsymbol{u}_{\rm cor}.$$
 (41)

where D_k is the k^{th} species mixture-averaged diffusion coefficient, X_k is the k^{th} species mole fraction, $\boldsymbol{v}_{\text{th}}$ is the thermophoretic velocity [42], D_i is the diffusion coefficient of particles of the i^{th} section, and $\boldsymbol{u}_{\text{cor}}$ is a correction velocity, which reads:

$$\rho \boldsymbol{u}_{\rm cor} = -\sum_{k=1}^{N_{\rm g}} \rho Y_k (-D_k \,\boldsymbol{\nabla} \ln X_k) - \sum_{i=1}^{N_{\rm s}} \rho Y_i (\boldsymbol{v}_{\rm th} - D_i \boldsymbol{\nabla} \ln Y_i) \tag{42}$$

so that the constraint Eq. (38) is satisfied.

The particles diffusion coefficients are classically expressed as in the *free molecular* regime [40, 43]:

$$D_i = \frac{k_{\rm B}T}{\left(1 + \frac{\alpha_{\rm T}\pi}{8}\right)\frac{\pi}{3}n\mathfrak{m}\bar{c}d_i^2},\tag{43}$$

where \mathfrak{m} is the average mass of a gas particle, n is the gas number density, $\bar{c} = \sqrt{\frac{8k_BT}{\pi\mathfrak{m}}}$ is the brownian velocity of the gas particles where k_B is the Boltzmann constant, d_i is the mean particle diameter in the i^{th} section, α_{T} is the thermal accomodation factor representing the fraction of the gas molecules that leave the surface in equilibrium with the surface, the remaining fraction $1 - \alpha_{\text{T}}$ being specularly reflected: this constant is usually taken equal to $\alpha_{\text{T}} = 0.9$ [40, 44].

The particle thermophoresis velocity is taken from Waldmann [44] as $\boldsymbol{v}_{\rm th} = -C_{\rm th} \, \nu \, \boldsymbol{\nabla} \ln T$, where $C_{\rm th} = 3/4(1 + \pi \alpha_{\rm T}/8)^{-1} \approx 0.554$, and ν is the gas kinematic viscosity.

In the non-conservative formulation, which is often used when the nanoparticle concentration is low [45–49], in general only the gaseous species diffusion velocities are corrected, namely [28]:

$$\boldsymbol{\mathcal{V}}_k = -D_k \, \boldsymbol{\nabla} \ln X_k + \boldsymbol{u}_{\rm cor}^{\rm g},\tag{44}$$

$$\boldsymbol{\mathcal{V}}_i = \boldsymbol{v}_{\rm th} - D_i \boldsymbol{\nabla} \ln Y_i, \tag{45}$$

where \boldsymbol{u}_{cor}^{g} is a gaseous correction velocity, given by:

$$\rho \boldsymbol{u}_{\text{cor}}^{\text{g}} = -\frac{\sum_{k=1}^{N_{\text{g}}} \rho Y_k(-D_k \boldsymbol{\nabla} \ln X_k)}{\sum_{k=1}^{N_{\text{g}}} Y_k}$$
(46)

so that only the following constraint is satisfied:

$$\sum_{k=1}^{N_{\rm g}} Y_k \boldsymbol{\mathcal{V}}_k = 0. \tag{47}$$

It is clear that if the latter model is used for highly concentrated aerosols, one obtains a non-conservative set of equations potentially leading to large errors or numerical instabilities. In the following, this 'non-mass-conserving' formulation will be compared to the conservative formulation, Eqs. (40) and (41).

2.3. Enthalpy

In the conservative formulation, the mixture specific enthalpy is given by

$$h = \sum_{k=1}^{N_{\rm g}} Y_k h_k + \sum_{i=1}^{N_{\rm s}} Y_i h_i, \tag{48}$$

where h_k is the k^{th} species specific enthalpy and h_i is the average specific enthalpy of particles in the i^{th} section. The heat flux reads:

$$\boldsymbol{Q} = -\lambda \boldsymbol{\nabla} T + \sum_{k=1}^{N_{\rm g}} \rho Y_k h_k \boldsymbol{\mathcal{V}}_k + \sum_{i=1}^{N_{\rm s}} \rho Y_i h_i \boldsymbol{\mathcal{V}}_i, \qquad (49)$$

where λ is the global thermal conductivity of the – gas and particles – mixture. Here, we neglect the Dufour effect, although it could be accounted for straightforwardly. Note that the mixture specific enthalpy – Eq. (48) – can be breaken down into gas and particle contributions:

$$h = \tilde{h}_{\rm g} + \tilde{h}_{\rm p},\tag{50}$$

where \tilde{h}_{g} and \tilde{h}_{p} are the respective contributions of the gas and particle phases to the mixture specific enthalpy, which read:

$$\tilde{h}_{\rm g} = Y_{\rm g} h_{\rm g} = \sum_{k=1}^{N_{\rm g}} Y_k h_k,\tag{51}$$

$$\tilde{h}_{\rm p} = Y_{\rm p} h_{\rm p} = \sum_{i=1}^{N_{\rm s}} Y_i h_i, \qquad (52)$$

(53)

where $h_{\rm g}$ and $h_{\rm p}$ are the gas and particle specific enthapies, respectively.

In the non-conservative formulation, the mixture specific enthalpy is computed as [28]:

$$h = \sum_{k=1}^{N_{\rm g}} Y_k h_k,\tag{54}$$

and the contribution of the nanoparticles $\sum_{i=1}^{N_s} \rho Y_i h_i \boldsymbol{\mathcal{V}}_i$ to the heat flux is neglected in Eq. (49). In the present work, this 'non-energy-conserving' formulation will be compared to the conservative formulation, Eqs. (48) and (49). The different formulations envisioned are synthesized in Tab. 1

	Conservative	Non-conservative
Diffusion	$\sum_{k=1}^{N_{\rm g}} \rho Y_k \boldsymbol{\mathcal{V}}_k + \sum_{i=1}^{N_{\rm g}} \rho Y_i \boldsymbol{\mathcal{V}}_i = 0$	$\sum_{k=1}^{N_{\rm g}} \rho Y_k \boldsymbol{\mathcal{V}}_k = 0$
Enthalpy	$h = \sum_{k=1}^{N_{\rm g}} Y_k h_k + \sum_{i=1}^{N_{\rm s}} Y_i h_i$	$h = \sum_{k=1}^{N_{\rm g}} Y_k h_k$

Table 1. Summary of the different formulations investigated in the present study.

3. Titania synthesis in flames

In order to demonstrate the importance of the conservative formulation, the synthesis of titania (TiO_2) nanoparticles is considered here as a case illustration. Any other kinds of fine particles that can be produced in flames could be addressed, yet titania particles present a relatively high conversion yield so it is natural to consider this type of particles. For the present purpose, the nucleation kinetics is well described by a one-step nucleation model, which is such that nucleation is a complete and fast reaction. Such a model represents well the rapidity of the nucleation process, without fine details on the real nucleation pathways.

Physical processes involved – i.e. nucleation, coagulation, and surface growth – are described in this section. No sintering is considered since the shape of the nanoparticles

produced is not relevant for the purpose of the present study. The source term in Eq. (36) thus reads:

$$\dot{Q}_i = \dot{Q}_{\mathrm{nu},i} + \dot{Q}_{\mathrm{coag},i} + \dot{Q}_{\mathrm{sg},i}.$$
(55)

3.1. Nucleation model

One of the main precursors used in industrial processes for flame synthesis of TiO_2 nanoparticles is titanium tetrachloride ($TiCl_4$). Pratsinis et al. [11] first described the oxidation of $TiCl_4$ vapor between 700 and 1000°C as a one-step chemical reaction:

$$\operatorname{TiCl}_4(g) + \operatorname{O}_2(g) \to \operatorname{TiO}_2(s) + 2\operatorname{Cl}_2(g)$$
 (56)

The rate is first-order with respect to TiCl_4 , and nearly zeroth-order for O_2 up to a 10-fold oxygen excess. Accordingly, the titania nanoparticle nucleation rate can be written in the following form [11, 19]:

$$\dot{Q}_{\mathrm{nu},i} = \delta_{i1} \max\left(0, \mathcal{K}_{\mathrm{1step}} n_{\mathrm{TiCl}_4} - \mathcal{K}_{\mathrm{sg}} A_{\mathrm{p}}\right) v_{\mathrm{TiO}_2},\tag{57}$$

where δ_{i1} equals 1 if i = 1 and 0 otherwise, n_{TiCl_4} is the TiCl₄ number density, $v_{\text{TiO}_2} = W_{\text{TiO}_2}/(\mathcal{N}_A \rho_s)$ is the volume of a monomer, $\mathcal{K}_{1\text{step}}$ is the one-step rate constant and \mathcal{K}_{sg} is the surface growth rate, which will be detailed in subsection 3.3. A_p is the particle surface area concentration, in our case equal to:

$$A_{\rm p} = \int_0^\infty s(v)n(v)\,\mathrm{d}v,\tag{58}$$

with s(v) the surface of a nanoparticle of volume v, and n(v) = q(v)/v the particle number density distribution.

The one-step rate constant reads:

$$\mathcal{K}_{1\text{step}} = A_{1\text{step}} \exp\left(-\mathfrak{E}_{1\text{step}}/(RT)\right) \tag{59}$$

with $A_{1\text{step}} = 8.26 \cdot 10^4 \text{ s}^{-1}$ and $\mathfrak{E}_{1\text{step}} = 88.8 \text{ kJ.mol}^{-1}$ the activation energy. This rate has been the basis of many numerical studies of TiO₂ nanoparticle formation [12, 19–22, 28, 50]. When surface growth is taken into account, the nucleation rate must be adjusted as in Eq. (57) so that the total number of TiCl₄ molecules consumed is equal to the sum of the nucleation rate, originally fitted to describe the consumption of TiCl₄, and the surface growth rate [21, 25]. The expression for the surface growth rate will be detailed in section 3.3.

As the purpose of this paper is essentially to demonstrate the importance of using a conservative set of equations, the one-step nucleation scheme is adopted here in conjunction with the classical GRI-Mech 3.0 [51] for the oxidation of methane. Following the recommandations of Mehta et al. [25], we consider the nucleated particles to contain five Ti atoms. In other words, the smallest volume of the first section is taken equal to $v_1^{\min} = 5 v_{\text{TiO}_2}$. The thermodynamic and transport data for TiCl₄, Cl₂ and TiO₂ are taken from [52]. The density of titania nanoparticles is assumed constant, equal to $\rho_s = 4000 \text{ kg.m}^{-3}$ [19]. Here, for the sake of simplicity, we consider that the thermal conductivity λ is equal to that of the gas phase alone.

3.2. Coagulation

The global coagulation source term is expressed according to the Smoluchowski's expression [53]:

$$\dot{Q}_{\text{coag},i} = \left(\sum_{1 \le j \le k}^{i} \dot{N}_{coag}^{j,k \to i} - \sum_{j=1}^{N_{s}} \dot{N}_{ij}^{\text{out}}\right) \frac{Q_{i}}{N_{i}} = \left(\sum_{1 \le j \le k}^{i} \dot{N}_{coag}^{j,k \to i} - \sum_{j=1}^{N_{s}} \dot{N}_{ij}^{\text{out}}\right) \frac{\left(v_{i}^{\max} - v_{i}^{\min}\right)}{\ln\left(\frac{v_{i}^{\max}}{v_{i}^{\min}}\right)}.$$
(60)

 $\dot{N}_{\text{coag}}^{j,k\to i}$ is the number of particles received by the i^{th} section due to collisions of particles from the j^{th} and k^{th} sections per unit time:

$$\dot{N}_{\text{coag}}^{j,k\to i} = \left(1 - \frac{\delta_{jk}}{2}\right) \iint_{v+w \in [v_i^{\min}, v_i^{\max}]} \beta_{j,k} n_j(v) n_k(w) \, dv dw \tag{61}$$

The factor $\frac{1}{2}$ is required when j = k to avoid counting twice the same colliding pair [54]. $\dot{N}_{ij}^{\text{out}}$ is the number of particles leaving the i^{th} section upon collision with particles of the j^{th} section per unit time:

$$\dot{N}_{ij}^{\text{out}} = \int_{v_i^{\min}}^{v_i^{\max}} \int_{v_j^{\min}}^{v_j^{\max}} \beta_{i,j} n_i(v) n_j(w) \, dv dw \tag{62}$$

The collision frequency $\beta_{i,j}$ between a particle of the i^{th} section and a particle of the j^{th} section is evaluated at v_i^{mean} and v_j^{mean} . Here, a transition regime between the free molecular regime (superscript ^{fm}) and the continuum regime (superscript ^c) has been chosen for the description of collisions, so that $\beta_{i,j}$ is expressed as:

$$\beta_{i,j} = \frac{\beta_{i,j}^{\text{fm}} \beta_{i,j}^{\text{c}}}{\beta_{i,j}^{\text{fm}} + \beta_{i,j}^{\text{c}}} \approx \min(\beta_{i,j}^{\text{fm}}, \beta_{i,j}^{\text{c}})$$
(63)

with:

$$\beta_{i,j}^{\rm fm} = \frac{1}{2} \epsilon_{\rm coag} \left(\frac{2\pi k_{\rm B}T}{\rho_{\rm s}}\right)^{1/2} \sqrt{\frac{1}{v_i^{\rm mean}} + \frac{1}{v_j^{\rm mean}}} (d_{c,i} + d_{c,j})^2 \beta_{i,j}^{\rm c} = \frac{2k_{\rm B}T}{3\mu} (d_{c,i} + d_{c,j}) \left(\frac{C_i}{d_{c,i}} + \frac{C_j}{d_{c,j}}\right)$$
(64)

where $\epsilon_{\text{coag}} = 2.2$ is an amplification factor due to Van der Waals interactions [55, 56] and μ is the gas dynamic viscosity given by Sutherland's formula [57] $\mu = C_1 T^{3/2} / (T + C_2)$. The coefficients C_1 and C_2 are the Sutherland coefficients, and C_j is the Cunningham corrective coefficient for a particle of the j^{th} section [58, 59]:

$$C_j = 1 + 1.257 \,\mathrm{Kn}_j = 1 + 1.257 \,\frac{2l_{\text{gas}}}{d_{c,j}} \tag{65}$$

where Kn_j is the Knudsen number. $d_{c,j}$ is the collisional diameter of a particle of the j^{th} section, considered constant and evaluated as a function of n_j , d_j and the fractal

dimension D_f of particles:

$$d_{c,j} = d_j n_j^{1/D_f}.$$
 (66)

Finally, l_{gas} is the mean free path of the gaseous phase, expressed by:

$$t_{\rm gas} = \frac{k_{\rm B}T}{\sqrt{2}\pi d_{\rm gas}^2 p},\tag{67}$$

where $k_{\rm B}$ is the Boltzmann constant, $d_{\rm gas} = 0.2$ nm is the diameter of a typical gas particle and p is the pressure. As we consider here spherical particles, the fractal dimension D_f is equal to 1 and $d_{c,j} = d_j$.

3.3. Surface growth

Particles interact at their surface with the surrounding species in the gas phase. Here, the surface growth proceeds from $TiCl_4$ oxidation. Surface growth leads to an increase of the particle size. The surface growth source term for the i^{th} section reads:

$$\dot{Q}_{\text{sg},i} = \dot{Q}_{\text{sg},i}^{i \to i} + \dot{Q}_{\text{sg},i}^{i-1 \to i} - \dot{Q}_{\text{sg},i}^{i \to i+1}, \tag{68}$$

where $\dot{Q}_{\text{sg},i}^{i \to i}$, $\dot{Q}_{\text{sg}}^{i-1 \to i}$ and $\dot{Q}_{\text{sg}}^{i \to i+1}$ respectively correspond to the amount of mass of gaseous species that will condensate on particles of the i^{th} section, to the amount of particle mass that will enter into the i^{th} section due to deposition on particles of the section i-1, and to the amount of particle mass that will move from the i^{th} section to section i+1 due to surface growth. The rates $\dot{Q}_{\text{sg},i}^{i\to i}$, $\dot{Q}_{\text{sg},i}^{i-1\to i}$ and $\dot{Q}_{\text{sg},i}^{i\to i+1}$ can be expressed as [56]:

$$\dot{Q}_{\text{sg},i}^{i \to i} = \int_{v_i^{\min}}^{v_i^{\max} - v_{\text{TiO}_2}} \mathcal{K}_{\text{sg}} s(w) n(w) v_{\text{TiO}_2} dw$$

$$\dot{Q}_{\text{sg},i}^{i-1 \to i} = \int_{v_{i-1}^{\max} - v_{\text{TiO}_2}}^{v_{i-1}^{\max}} \mathcal{K}_{\text{sg}} s(w) n(w) (w + v_{\text{TiO}_2}) dw$$

$$\dot{Q}_{\text{sg},i}^{i \to i+1} = \int_{v_i^{\max} - v_{\text{TiO}_2}}^{v_i^{\max}} \mathcal{K}_{\text{sg}} s(w) n(w) w dw$$
(69)

where \mathcal{K}_{sg} is the reaction constant obtained from the surface growth mechanism.

We use the surface growth model of Ghoshtagore et al. [60], namely the reaction:

$$\operatorname{TiCl}_4(g) + O_2(g) \xrightarrow{\text{surface}} \operatorname{TiO}_2(g) + 2\operatorname{Cl}_2(g),$$
 (70)

assumed irreversible with a forward rate given by:

$$\mathcal{K}_{\rm sg} = k_{\rm s}(T) \, n_{\rm TiCl_4},\tag{71}$$

where $k_{\rm s}$ reads:

$$k_{\rm s}(T) = A_{\rm s} \, \exp\left(-\frac{\mathfrak{E}_{\rm s}}{RT}\right) \tag{72}$$

with $A_s = 4, 9 \cdot 10^3 \text{ cm.s}^{-1}$ and $\mathfrak{E}_s = 74.8 \text{ kJ.mol}^{-1}$. This reaction rate was estimated by Ghoshtagore et al. [60] from experimental measurements at 673-1020 K, and has been used in many numerical studies [19–22]. A more accurate surface growth kinetics that is consistent with thermodynamic equilibrium calculations has been developed by Kraft et al. [61], but this surface chemistry has to be used with the detailed kinetics of West et al. [24]. As we want here only to reproduce the global quantities, the one-step chemistry is used along with Ghoshtagore's surface model.

It is worth noting that when the surface growth contribution is important, a strong numerical diffusion can be observed [62], yet with the one-step kinetics employed here the contribution of surface growth is marginal as nucleation is fast and consumes most of the $TiCl_4$ rapidly.

4. Results in 1D premixed configuration

We measure in this section the impact of conservation when high concentrations of TiO_2 are encountered in a reactive premixed flow. For this, one-dimensional (1D) premixed $CH_4/TiCl_4/O_2/N_2$ flames are calculated using the 1D premixed model in the in-house code Regath [49, 56], using both conservative and non-conservative formulations for enthalpy. In this configuration, the contribution of particles diffusion is expected to be negligible so that the mass-conservative formulation is retained for all computations of this section. In the configuration studied here, the low Mach number approximation applies and the momentum equation is not needed. The CH_4/O_2 mixture is at stoichiometric conditions with a CH_4 inlet mass fraction of 5.5 %.

The working pressure is the atmospheric pressure, and the mixture is pre-heated at 500 K so that the TiCl₄ is fully vaporized. TiCl₄ inlet mass fraction is equal to 5%, the O₂ inlet mass fraction is 22.0% and the N₂ mass fraction is 67.5%. With such a high nanoparticle mass fraction, it is expected that the phase change has some impact on the gas-phase enthalpy, and possibly on the flame structure.

Figs. 1a and 1b show respectively the main combustion species mass fraction and temperature profiles, and the TiCl₄, Cl₂ and TiO₂ mole fraction profiles in the 1D premixed flame. Although the mass fractions are generally the variables of interest, as they are the transported variables, in the present case the Ti-containing species mole fractions are plotted rather than the mass fractions, as the number of Ti atoms is conserved so that the conversion yield can be visualized more easily in terms of mole fractions. As it can be seen in Fig. 1b, the conversion of TiCl₄ into TiO₂ is very efficient, almost equal to 100%. The TiO₂ one-step reaction is relatively fast, although the reaction front is much less stiff than the combustion front depicted in Fig. 1a.

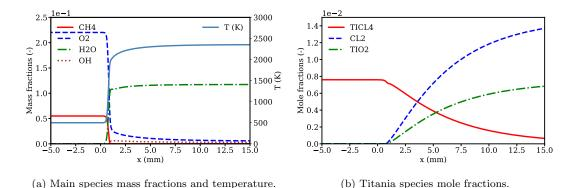


Figure 1. Main species and temperature profiles for the 1D premixed $CH_4/TiCl_4/O_2/N_2$ flame at stoichiometric conditions. The inlet temperature is 500 K. Injected TiCl₄ mass fraction $Y_{TiCl_4}^{inj} = 5 \cdot 10^{-2}$. Results are

obtained using the conservative model.

In Fig. 2 the enthalpies of the respective phases – gas/particle – and the total enthalpy of the mixture are plotted. The gas enthalpy $\tilde{h}_{\rm g}$ increases significantly as the gaseous TiCl₄ is converted into solid TiO₂. In the burnt gases, most of the mixture enthalpy *h* comes from the particle enthalpy $\tilde{h}_{\rm p}$, even though the injected mass fraction of TiCl₄ is only 5%. This is due to the relatively large absolute value of the enthalpy of TiO₂ [63]. Note that the total enthalpy is conserved in the 1D premixed flame with the conservative model, proving that the model is indeed conservative.

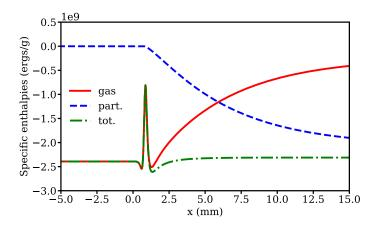


Figure 2. Enthalpies of the gas phase \tilde{h}_{g} , the solid particle phase \tilde{h}_{p} , and the mixture $h = \tilde{h}_{g} + \tilde{h}_{p}$. Same conditions as in Fig. 1.

If one neglects the enthalpy of the particle phase h_p in expression Eq. (50), then the set of equations is non-conservative in essence and may yield non-physical results. Indeed, exchanges of enthalpy occur between the gas and the particle phases, and thus neglecting \tilde{h}_p yields for instance an erroneous temperature in the burnt gases. In Fig. 3 the temperature profile obtained with the energy-conserving model – Eqs. (48) and (49) – is compared with the one obtained using the non-energy-conserving formulation – Eq. (54). The mass-conserving model is kept in both calculations. As expected the flame structure is impacted. For only 5% of TiCl₄, the adiabatic temperature is reduced by 95 K when the non-conservative model is used compared to the conservative formulation. The effect on flame temperature might appear modest for these conditions, as the adiabatic temperature is only modified by 7 %. However, for higher injection rates, typical of industrial conditions, the effect is expected to be even higher.

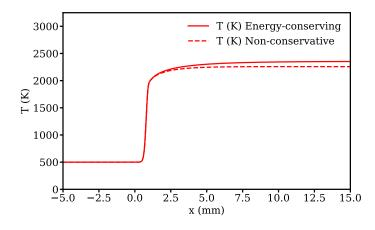


Figure 3. Comparison of the temperature profiles obtained with the energy-conserving model and the nonenergy-conserving one. Same conditions as in Fig. 1.

Unfortunately, this cannot be verified by performing 1D premixed flames with higher $TiCl_4$ concentration, since when increasing the $TiCl_4$ inlet concentration, the nonconservative 1D calculations do not converge anymore because this formulation is numerically unstable. Yet thermodynamic equilibrium calculations have been carried out as an alternative to quantify the effect of a non-conservative formulation on the adiabatic temperature prediction. The considered fresh gas composition corresponds to the inlet conditions of a premixed flame at equivalence ratio $\phi = 0.8, T = 500$ K, P = 1 atm, with an increasing concentration of TiCl₄. When the TiCl₄ inlet concentration is increased, the effect of the model formulation becomes patent, as can be seen on Fig. 4, where the equilibrium temperatures corresponding to both model formulations are compared. When the inlet $TiCl_4$ mass fraction is 25 %, the equilibrium temperature is lowered down to 1681 K, which represents a relative error of roughly 30%. This demonstrates the importance of enthalpy conservation when high nanoparticles mass fractions are encountered, and the strong coupling between the particle and the gas phase under such conditions. Note that there is a break in the equilibrium temperature decrease around 25% inlet TiCl₄ mass fraction. This is because increasing the $TiCl_4$ mass fraction artificially decreases the enthalpy. As the enthalpy is decreased, the equilibrium temperature decreases, but as the flame gets close to extinction then it cannot provide enough energy for the TiCl₄ conversion. This is why the non-conservative model underpredicts the ${\rm TiO}_2$ mass fraction above 20 %inlet $TiCl_4$, as can be observed in Fig. 5a.

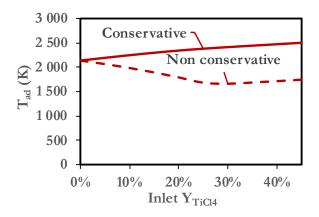
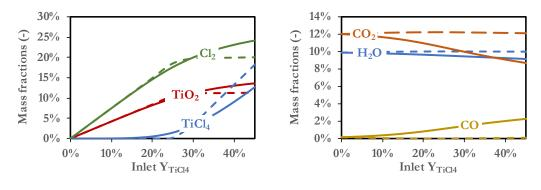


Figure 4. Comparison of the burnt gas adiabatic temperatures obtained with the energy-conserving model (continuous line) and the non-energy-conserving one (dashed line), for varying values of inlet TiCl₄ mass fraction. The fresh gas composition corresponds to $\phi = 0.8$.

The effect on the species mass fractions is also significant, as it can be seen in Fig. 5, where the equilibrium mass fractions – which correspond to the mass fractions in the burnt gases in the 1D premixed flame – computed using STANJAN [64] have been plotted. The mass fractions are ploteed here as they are the final quantity of interest for the experimenters. The titania species mass fractions remain unaffected as far as the inlet TiCl₄ mass fraction remains below 20 %. When further increasing the titania precursor mass fraction, the discrepancies between the conservative and non-conservative formulations become significant: the relative error can reach 20 % for TiO₂ and Cl₂, and 50 % for TiCl₄ mass fractions. Similar conclusions can be drawn from Fig. 5b. The combustion products in the burnt gases are sensitive to the conservation of enthalpy as soon as Y_{TiCl_4} reaches 10 %. The relative error in CO₂ mass fraction can then be about 45 %, the relative error in H₂O mass fraction can be of 10 %, and the relative error in CO mass fraction can reach 95 %.



(a) Main titania-related species mass fractions. (b) Combustion products mass fractions.

Figure 5. Comparison of the burnt gas mass fractions obtained with the energy-conserving model (continuous lines) and the non-energy-conserving one (dashed lines), for varying values of inlet TiCl₄ mass fraction. The fresh gas composition corresponds to $\phi = 0.8$.

In addition, neglecting the enthalpy of the particles can lead to severe numerical difficulties. The numerical method used for the present study is based on a full cou-

pling of both phases. The set of discretized equations is solved by means of a modified Newton method. Therefore, the conservation of energy is critical. As already stated, when neglecting the particle enthalpy $\tilde{h}_{\rm p}$, we could not obtain numerical convergence when TiCl₄ injected mass fraction was greater than 5%, even though continuation techniques were employed. The system seems to become singular when the nanoparticle mass fraction becomes too large. This is due to the fact that with an implicit method when using the conservative model the condition $h(+\infty) = h(-\infty)$ is enforced. On the contrary, when neglecting $\tilde{h}_{\rm p}$, the condition $\tilde{h}_{\rm g}(+\infty) = \tilde{h}_{\rm g}(-\infty)$ is imposed, which is not possible. If one uses an explicit or semi-implicit solver, such numerical difficulty is potentially circumvented, however the system of equations used is still non-conservative and may lead to converged but non-physical solutions.

As already stated, in premixed configurations the diffusion of nanoparticles is relatively negligible as the mixture rapidly reaches a thermodynamic equilibrium, especially here given the fast TiCl₄ conversion rates. For this reason, the computation of the diffusion velocity is not critical. However, in non-premixed counterflow configurations, relative diffusion due to concentration gradients and thermophoresis can play an important role in the flame and nanoparticle dynamics, as it will be discussed in the following section.

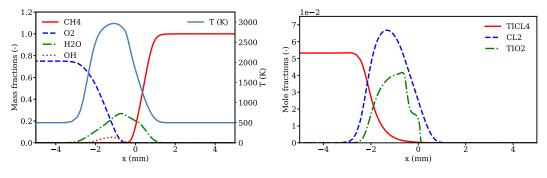
5. Results in 1D non-premixed counterflow configuration

In this section, we first study the importance of enthalpy conservation, then the importance of differential diffusion with respect to mass conservation. 1D non-premixed counterflow flames are calculated using the 1D counterflow model in the Regath code [49, 56]. In the configuration studied here, the low Mach number approximation applies.

5.1. Enthalpy conservation

We investigate here the importance of the global conservation of enthalpy in the mixture in a non-premixed CH_4/O_2 flame. Fig. 6 shows results for a counterflow CH_4/O_2+TiCl_4 flame. The oxidizer mixture is injected from the left, and contains 25 % TiCl₄ and 75 % O_2 in mass, while the -100 % CH_4 – fuel is injected from the right. The injection temperature is of 500 K on both sides, and the strain rate is $600 \, \text{s}^{-1}$. The origin is set at the stagnation plane.

In Fig. 6a, respectively Fig. 6b, the main combustion species mass fraction and temperature profiles, respectively the titania species mole fraction profiles, are plotted. It can be seen that the maximum temperature and H_2O mass fraction – Fig. 6a – are located on the oxidizer side (x < 0) due to high diffusion of CH_4 . The TiCl₄ conversion into TiO₂ – Fig. 6b – is almost completed at maximum temperature while TiO₂ is formed as soon as H_2O mass fraction increases. The TiO₂ mole fraction has a non-linear behavior near the stagnation point because of the intricate effect of convection and thermophoresis. Indeed, the convection decreases as the nanoparticles get closer to the stagnation plane, while the thermophoretic force is first directed upstream of the flow, turns downstream as the nanoparticles cross the maximum temperature point, and then increases until the nanoparticles cross the zone of maximum temperature gradient.



(a) Main species mass fractions and temperature.

(b) Titania species mole fractions.

Figure 6. Main species profiles for the 1D counterflow CH_4/O_2 flame. The inlet temperature is 500 K. Injected TiCl₄ mass fraction $Y_{\text{TiCl}_4}^{\text{inj}} = 0.25$ (oxidizer side: $x = -\infty$). Strain rate $\alpha = 600 \, \text{s}^{-1}$. The stagnation plane is located at $x = 0 \, \text{mm}$. Results are obtained using the conservative model for mass and enthalpy.

In Fig. 7, the enthalpies of the respective gas and particle phases are plotted for the 1D counterflow flame of Fig. 6. As in the premixed case, one can see that the enthalpy of the particle phase represents a non-negligible part of the enthalpy of the mixture in the counterflow flame. However, a much higher injected TiCl₄ mass fraction -25% – is necessary compared to the premixed case -5% – to observe a comparable relative contribution of TiO₂ enthalpy to the mixture enthalpy. This is because the absolute value of CH₄ specific enthalpy at 500 K is one order of magnitude larger than the specific enthalpies of O₂ and N₂, so that the relative contribution of TiO₂ appears lower. However, the absolute contribution in the counterflow flame – approximately -10^{10} ergs.g⁻¹ at 25% TiCl₄ – is consistent with the value observed in the premixed flame – approximately $-2 \cdot 10^9$ ergs.g⁻¹ at 5% TiCl₄.

It is worth noting that no convergence issues were encountered for this configuration when using the non-energy-conserving model. Indeed, while in the premixed flame the boundary conditions are constrained by the conservation of total enthalpy, in the counterflow flame no such constraint exists due to the lateral heat loss.

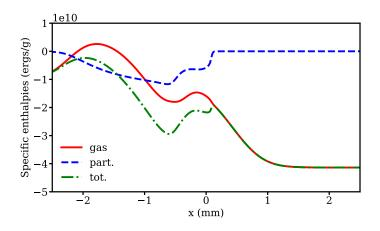


Figure 7. Contributions \tilde{h}_{g} and \tilde{h}_{p} of the gas and solid particle phases to the mixture specific enthalpy h. Same conditions as in Fig. 6.

In Fig. 8 we compare the temperature profiles obtained with the energy-conserving model and the non-energy-conserving model – see subsection 2.3 – while applying

the mass-conserving model in both cases. As expected these profiles differ from each other in the region where nanoparticles are present. The differences in temperatures observed can locally reach 66%. The width of the flame front is also not correctly predicted by the non-conservative model, which induces an artificial thinning of the flame.

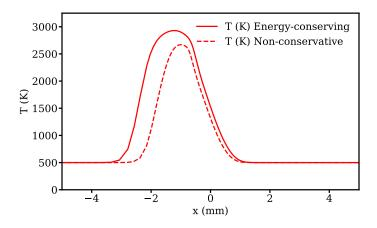


Figure 8. Comparison of the temperature profiles obtained with the energy-conserving model (continuous line) and the non-energy-conserving one (dashed line). Same conditions as in Fig. 6 with 0.5 injected TiCl₄ mass fraction: $Y_{\text{TiCl}_4}^{\text{inj}} = 0.5$.

In Fig. 9 the same temperature profiles are plotted as a function of the mixture fraction Z. The flame structure is notably modified also in the mixture fraction space, as the maximum temperatures differ between the two formulations.

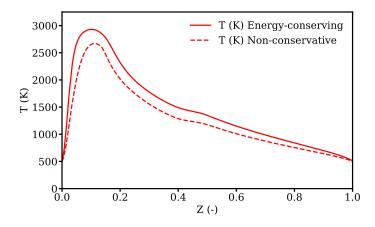


Figure 9. Comparison of the temperature profiles obtained with the energy-conserving model (continuous line) and the non-energy-conserving one (dashed line). Same conditions as in Fig. 6 with 0.5 injected TiCl₄ mass fraction: $Y_{\text{TiCl}_4}^{\text{inj}} = 0.5$.

The $TiCl_4$, TiO_2 and Cl_2 mole fraction profiles, shown in Fig. 10a, are also drastically affected by the conservation of enthalpy: the titania profile in particular is much narrower with the non-conservative model, which implies that the conversion yield is

underpredicted. The combustion products, shown in Fig. 10b are also affected, with about 13 % relative error on H_2O mass fraction, and about 30 % relative error on CO_2 and CO mass fractions.

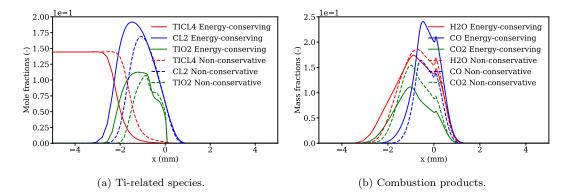
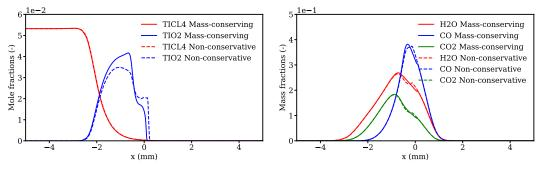


Figure 10. Comparison of the species mass fraction profiles obtained with the energy-conserving (continuous lines) and the non-conservative (dashed lines) formulations in the counterflow flame. Same conditions as in Fig. 8.

5.2. Mass conservation

In 1D premixed configurations, the diffusion of particles plays a negligible role, while in counterflow flames one expects a more significant impact. To assess this impact, we run two calculations. In the first calculation, we use the conservative model, where the diffusion velocities are all adjusted so that the diffusive fluxes of both gaseous species and particles sum to zero, as in Eqs. (40) and (41). This model is referred to as the "mass-conserving" model. In a second calculation, the contribution of nanoparticles to the correction velocity is neglected, and only the gaseous species diffusion velocities are corrected, as in Eqs. (44) and (45). The energy-conserving model is retained for both simulations. Fig. 11 presents the comparison between the two calculations.

The differences in the titania mole fractions obtained with the two formulations are important. The non-conservative model induces a relative error on the TiO₂ mole fraction of up to 20% compared to the conservative model. With the former, more nanoparticles cross the stagnation plane than with the latter, because thermophoresis is hindered by neutral drag. However, the effect on the flame structure appears negligible. Indeed, the temperature profiles – not shown here – are almost identical. The combustion products are slightly affected in the area where nanoparticles are present. The H₂O, CO and CO₂ mass fraction profiles, plotted in Fig. 11b, are very similar, excepted that the non-conservative model leads to the apparition of a local maximum in the H₂O and CO₂ profiles close to the stagnation plane, and a shift in the CO maximum mass fraction towards the stagnation plane.



(a) TiCl₄ and TiO₂ mole fraction profiles. (b) M

(b) Mass fraction profiles of H_2O , CO and CO_2 .

Figure 11. Comparison between the mass-conserving (continuous lines) and the non-conservative (dashed lines) formulations in the counterflow flame. Same conditions as in Fig. 6.

In conclusion, the effect of using a non-conservative model can lead to large errors in both premixed and counterflow flames when a high concentration of nanoparticles is expected. When the particles enthalpy is neglected, the relative errors on the temperature profiles reaches 30% in the considered premixed flame, and almost 70% in the counterflow flame. The relative errors on the species mass fraction profiles can reach 95%. Besides, the width of the counterflow flame is significantly affected and the global product yield is thus further underestimated. Also, the numerical stability may be compromised when using a non-conservative model. Using a conservative formulation is of first importance for accurate and detailed modeling of flame synthesis of nanoparticles for high particle mass fractions.

6. Conclusion

We have studied the modeling of titania nanoparticle production in flames with high product mass fraction. It has been shown that the conservation of enthalpy and mass are of great importance, both for numerical stability and physical consistency purposes.

The relative importance of the particle-phase enthalpy has been illustrated both in 1D premixed and in 1D counterflow calculations. It has been shown that the enthalpy of the particle phase can represent a significant part of the mixture enthalpy, which cannot be neglected, as often done in soot or fine particle models. It has further been shown that using a non-enthalpy-conserving scheme may yield significant errors in the temperature and mass fraction profiles for both premixed and counterflow flames. Additionally, using a non-energy-conserving formulation may lead to severe numerical difficulties.

Second, the importance of differential diffusion has been illustrated in 1D counterflow simulations. Even though the particles diffuse slower than the gaseous species, the conservation of mass requires to account for a correction velocity due to thermophoresis. Contrary to enthalpy conservation, no numerical instabilities have been observed due to non-conservation of mass. Yet, the formulation of the diffusion velocities has an important impact on the titania mass fraction profiles, though a marginal impact on the flame structure.

The importance of the formulation of the conservation equations has been therefore demonstrated on laminar flames, both for enthalpy and differential diffusion. For the enthalpy, the effect of the formulation on the flame structure is important, and can lead to large errors on the burnt gases flame temperature in premixed flames and on the flame width in counterflow flames. As a consequence, using a non-energy-conserving model can also have a strong impact on turbulent flames, as it can affect drastically the local flame structure. In a future study, the impact of using non-energy-conserving models in turbulent flames should be assessed.

Finally, the conservation of mass has been ensured here by means of a correction velocity, but it is well known that such a diffusion model is an approximation compared to full multicomponent diffusion models [65]. This justifies the need to derive a multicomponent diffusion model for reacting gases and nanoparticles mixtures. This can be done by extending existing methods from kinetic theory [66].

Funding

The support of the European Research Council (ERC) under the European Union Horizon 2020 research and innovation programme (grant agreement No. 757912) is acknowledged.

References

- E. Pratsinis, Flame aerosol synthesis of ceramic powders, Prog. Energy Combust. Sci. 23 (1998), pp. 197–219.
- [2] Z. Xu and H. Zhao, Simultaneous measurement of internal and external properties of nanoparticles in flame based on thermophoresis, Combustion and Flame 162 (2015), pp. 2200-2213, Available at https://linkinghub.elsevier.com/retrieve/ pii/S0010218015000309.
- [3] G.A. Kelesidis, E. Goudeli, and S.E. Pratsinis, Flame synthesis of functional nanostructured materials and devices: Surface growth and aggregation, Proceedings of the Combustion Institute 36 (2017), pp. 29–50, Available at https://linkinghub.elsevier.com/ retrieve/pii/S1540748916304679.
- [4] C. Schulz, T. Dreier, M. Fikri, and H. Wiggers, Gas-phase synthesis of functional nanomaterials: Challenges to kinetics, diagnostics, and process development, Proceedings of the Combustion Institute (2018), Available at https://linkinghub.elsevier.com/ retrieve/pii/S1540748918304176.
- [5] C. Weise, A. Faccinetto, S. Kluge, T. Kasper, H. Wiggers, C. Schulz, I. Wlokas, and A. Kempf, *Buoyancy induced limits for nanoparticle synthesis experiments in horizontal premixed low-pressure flat-flame reactors*, Combustion Theory and Modelling 17 (2013), pp. 504-521, Available at http://www.tandfonline.com/doi/abs/10.1080/13647830. 2013.781224.
- [6] V. Raman and R.O. Fox, Modeling of Fine-Particle Formation in Turbulent Flames, Annual Review of Fluid Mechanics 48 (2016), pp. 159–190, Available at http://www. annualreviews.org/doi/10.1146/annurev-fluid-122414-034306.
- [7] J. Sellmann, I. Rahinov, S. Kluge, H. Jünger, A. Fomin, S. Cheskis, C. Schulz, H. Wiggers, A. Kempf, and I. Wlokas, *Detailed simulation of iron oxide nanoparticle forming flames: Buoyancy and probe effects*, Proceedings of the Combustion Institute (2018), Available at https://linkinghub.elsevier.com/retrieve/pii/S1540748918302244.
- [8] P. George, Formation of Ti02 Aerosol from the Combustion Supported Reaction of TiCl4 and O2, Faraday Symposia of the Chemical Society 7 (1973), pp. 63–71.
- S.E. Pratsinis, W. Zhu, and S. Vemury, The role of gas mixing in flame synthesis of titania powders, Powder Technology 86 (1996), pp. 87-93, Available at http://linkinghub. elsevier.com/retrieve/pii/0032591095030417.

- [10] W. Zhu and S.E. Pratsinis, Flame Synthesis of Nanosize Powders: Effect of Flame Configuration and Oxidant Composition, in Nanotechnology, G.M. Chow and K.E. Gonsalves, eds., ACS Symposium Series Vol. 622, American Chemical Society, Washington, DC, 1996, pp. 64–78, Available at http://pubs.acs.org/doi/abs/10.1021/bk-1996-0622. ch004.
- [11] S.E. Pratsinis, H. Bai, P. Biswas, M. Frenklach, and S.V.R. Mastrangelo, *Kinetics of Titanium(IV) Chloride Oxidation*, Journal of the American Ceramic Society 73 (1990), pp. 2158-2162, Available at http://doi.wiley.com/10.1111/j.1151-2916. 1990.tb05295.x.
- [12] M.C. Heine and S.E. Pratsinis, Agglomerate TiO2 Aerosol Dynamics at High Concentrations, Particle & Particle Systems Characterization 24 (2007), pp. 56-65, Available at http://doi.wiley.com/10.1002/ppsc.200601076.
- [13] J.Y. Hwang, Y.S. Gil, J.I. Kim, M. Choi, and S.H. Chung, Measurements of temperature and OH radical distributions in a silica generating #ame using CARS and PLIF, Aerosol Science (2001), p. 13.
- [14] H.J. Kim, J.I. Jeong, Y. Park, Y. Yoon, and M. Choi, Modeling of Generation and Growth of Non-Spherical Nanoparticles in a Co-Flow Flame, Journal of Nanoparticle Research 5 (2003), pp. 237–246.
- [15] B. Lee, S. Oh, and M. Choi, Simulation of Growth of Nonspherical Silica Nanoparticles in a Premixed Flat Flame, Aerosol Science and Technology 35 (2001), pp. 978–989, Available at http://www.tandfonline.com/doi/abs/10.1080/027868201753306741.
- [16] N. Morgan, C. Wells, M. Kraft, and W. Wagner, Modelling nanoparticle dynamics: coagulation, sintering, particle inception and surface growth, Combustion Theory and Modelling 9 (2005), pp. 449-461, Available at http://www.tandfonline.com/doi/abs/10.1080/13647830500277183.
- [17] A.J. Gröhn, B. Buesser, J.K. Jokiniemi, and S.E. Pratsinis, *Design of Turbulent Flame Aerosol Reactors by Mixing-Limited Fluid Dynamics*, Industrial & Engineering Chemistry Research 50 (2011), pp. 3159–3168, Available at http://pubs.acs.org/doi/abs/10. 1021/ie1017817.
- [18] R.S. Chrystie, H. Janbazi, T. Dreier, H. Wiggers, I. Wlokas, and C. Schulz, Comparative study of flame-based SiO2 nanoparticle synthesis from TMS and HMDSO: SiO-LIF concentration measurement and detailed simulation, Proceedings of the Combustion Institute (2018), Available at https://linkinghub.elsevier.com/retrieve/pii/ S1540748918304425.
- [19] S.E. Pratsinis and P.T. Spicer, Competition between gas phase and surface oxidation of TiCl4 during synthesis of TiO2 particles, Chemical Engineering Science 53 (1998), pp. 1861–1868, Available at http://linkinghub.elsevier.com/retrieve/pii/ S0009250998000268.
- [20] P.T. Spicer, O. Chaoul, S. Tsantilis, and S.E. Pratsinis, *Titania formation by TiCl4 gas phase oxidation, surface growth and coagulation*, Journal of Aerosol Science 33 (2002), pp. 17–34, Available at http://linkinghub.elsevier.com/retrieve/pii/S0021850201000696.
- [21] S. Tsantilis and S.E. Pratsinis, Narrowing the size distribution of aerosol-made titania by surface growth and coagulation, Journal of Aerosol Science 35 (2004), pp. 405–420, Available at http://linkinghub.elsevier.com/retrieve/pii/S0021850203004415.
- [22] N. Morgan, C. Wells, M. Goodson, M. Kraft, and W. Wagner, A new numerical approach for the simulation of the growth of inorganic nanoparticles, Journal of Computational Physics 211 (2006), pp. 638-658, Available at http://linkinghub.elsevier.com/retrieve/pii/S0021999105002913.
- [23] A. Boje, J. Akroyd, S. Sutcliffe, J. Edwards, and M. Kraft, *Detailed population balance modelling of TiO2 synthesis in an industrial reactor*, Chemical Engineering Science 164 (2017), pp. 219-231, Available at https://linkinghub.elsevier.com/retrieve/pii/S0009250917301276.
- [24] R.H. West, R.A. Shirley, M. Kraft, C.F. Goldsmith, and W.H. Green, A detailed ki-

netic model for combustion synthesis of titania from TiCl4, Combustion and Flame 156 (2009), pp. 1764–1770, Available at http://linkinghub.elsevier.com/retrieve/pii/S0010218009001163.

- [25] M. Mehta, Y. Sung, V. Raman, and R.O. Fox, Multiscale Modeling of TiO2 Nanoparticle Production in Flame Reactors: Effect of Chemical Mechanism, Industrial & Engineering Chemistry Research 49 (2010), pp. 10663–10673, Available at http://pubs.acs.org/ doi/abs/10.1021/ie100560h.
- [26] M. Mehta, V. Raman, and R.O. Fox, On the role of gas-phase and surface chemistry in the production of titania nanoparticles in turbulent flames, Chemical Engineering Science 104 (2013), pp. 1003–1018, Available at http://linkinghub.elsevier.com/retrieve/ pii/S0009250913007264.
- [27] T. Johannessen, S.E. Pratsinis, and H. Livbjerg, Computational analysis of coagulation and coalescence in the flame synthesis of titania particles, Powder Technology 118 (2001), pp. 242-250, Available at http://linkinghub.elsevier.com/retrieve/pii/ S0032591000004010.
- [28] G. Wang and S.C. Garrick, Modeling and Simulation of Titania Synthesis in Twodimensional Methane-air Flames, Journal of Nanoparticle Research 7 (2005), pp. 621-632, Available at http://link.springer.com/10.1007/s11051-005-4966-7.
- [29] S.C. Garrick and G. Wang, Modeling and simulation of titanium dioxide nanoparticle synthesis with finite-rate sintering in planar jets, Journal of Nanoparticle Research 13 (2011), pp. 973–984, Available at http://link.springer.com/10.1007/s11051-010-0097-x.
- [30] J. Akroyd, A.J. Smith, R. Shirley, L.R. McGlashan, and M. Kraft, A coupled CFDpopulation balance approach for nanoparticle synthesis in turbulent reacting flows, Chemical Engineering Science 66 (2011), pp. 3792-3805, Available at http://linkinghub. elsevier.com/retrieve/pii/S0009250911003009.
- [31] Z. Xu, H. Zhao, and H. Zhao, CFD-population balance Monte Carlo simulation and numerical optimization for flame synthesis of TiO2 nanoparticles, Proceedings of the Combustion Institute 36 (2017), pp. 1099-1108, Available at https://linkinghub.elsevier. com/retrieve/pii/S1540748916302644.
- [32] L. Zimmer, F.M. Pereira, J.A. van Oijen, and L.P.H. de Goey, Investigation of mass and energy coupling between soot particles and gas species in modelling ethylene counterflow diffusion flames, Combustion Theory and Modelling 21 (2017), pp. 358-379, Available at https://www.tandfonline.com/doi/full/10.1080/13647830.2016.1238512.
- [33] M.D. Smooke, R.J. Hall, M.B. Colket 4, J. Fielding, M.B. Long, C.S. McEnally, and L.D. Pfefferle, *Investigation of the transition from lightly sooting towards heavily sooting co-flow ethylene diffusion flames*, Combustion Theory and Modelling 8 (2004), pp. 593–606, Available at https://www.tandfonline.com/doi/full/10.1088/1364-7830/8/3/009.
- [34] H. Wang, Formation of nascent soot and other condensed-phase materials in flames, Proceedings of the Combustion Institute 33 (2011), pp. 41-67, Available at http: //linkinghub.elsevier.com/retrieve/pii/S1540748910003937.
- [35] B. Franzelli, P. Scouflaire, and S. Candel, *Time-resolved spatial patterns and interactions of soot, PAH and OH in a turbulent diffusion flame*, Proceedings of the Combustion Institute 35 (2015), pp. 1921–1929, Available at https://linkinghub.elsevier.com/retrieve/pii/S1540748914002818.
- [36] N.A. Eaves, Q. Zhang, F. Liu, H. Guo, S.B. Dworkin, and M.J. Thomson, CoFlame: A refined and validated numerical algorithm for modeling sooting laminar coflow diffusion flames, Computer Physics Communications 207 (2016), pp. 464-477, Available at https: //linkinghub.elsevier.com/retrieve/pii/S0010465516301813.
- [37] M.E. Mueller, G. Blanquart, and H. Pitsch, A joint volume-surface model of soot aggregation with the method of moments, Proceedings of the Combustion Institute 32 (2009), pp. 785-792, Available at http://linkinghub.elsevier.com/retrieve/pii/ S1540748908003313.
- [38] F. Bisetti, G. Blanquart, M.E. Mueller, and H. Pitsch, On the formation and early evolution of soot in turbulent nonpremixed flames, Combustion and Flame 159

(2012), pp. 317-335, Available at https://linkinghub.elsevier.com/retrieve/pii/S0010218011001672.

- [39] B. Buesser, M. Heine, and S. Pratsinis, Coagulation of highly concentrated aerosols, Journal of Aerosol Science 40 (2009), pp. 89–100, Available at http://linkinghub.elsevier.com/retrieve/pii/S0021850208001730.
- [40] S. Friedlander and P. Friedlander, Smoke, Dust, and Haze: Fundamentals of Aerosol Dynamics, Topics in chemical engineering, Oxford University Press, 2000, Available at https://books.google.fr/books?id=fNIeNvd3Ch0C.
- [41] V. Giovangigli, Mass Conservation and Singular Multicomponent Diffusion Algorithms, Impact of Computing in Science and Engineering 2 (1990), pp. 73–97.
- [42] B.V. Derjaguin, A.I. Storozhilova, and Y.I. Rabinovich, Experimental verification of the theory of thermophoresis of aerosol particles, Journal of Colloid and Interface Science 21 (1966), pp. 35–58.
- [43] P.S. Epstein, On the Resistance Experienced by Spheres in their Motion through Gases, Physical Review 23 (1924), pp. 710-733, Available at https://link.aps.org/doi/10. 1103/PhysRev.23.710.
- [44] L. Waldmann and K. Schmitt, Thermophoresis and diffusiophoresis of aerosols, in Aerosol Science, davies, c. n. ed., Academic Press, New York, 1966, pp. 137–162.
- [45] B. Zhao, Z. Yang, M.V. Johnston, H. Wang, A.S. Wexler, M. Balthasar, and M. Kraft, Measurement and numerical simulation of soot particle size distribution functions in a laminar premixed ethylene-oxygen-argon flame, Combustion and Flame 133 (2003), pp. 173-188, Available at https://linkinghub.elsevier.com/retrieve/pii/S0010218002005746.
- [46] H. Wang, D. Du, C. Sung, and C. Law, Experiments and numerical simulation on soot formation in opposed-jet ethylene diffusion flames, Symposium (International) on Combustion 26 (1996), pp. 2359-2368, Available at https://linkinghub.elsevier.com/ retrieve/pii/S0082078496800658.
- [47] A. Attili, F. Bisetti, M.E. Mueller, and H. Pitsch, Formation, growth, and transport of soot in a three-dimensional turbulent non-premixed jet flame, Combustion and Flame 161 (2014), pp. 1849–1865, Available at https://linkinghub.elsevier.com/retrieve/ pii/S0010218014000133.
- [48] A. Jocher, K.K. Foo, Z. Sun, B. Dally, H. Pitsch, Z. Alwahabi, and G. Nathan, Impact of acoustic forcing on soot evolution and temperature in ethylene-air flames, Proceedings of the Combustion Institute 36 (2017), pp. 781-788, Available at https://linkinghub. elsevier.com/retrieve/pii/S154074891630414X.
- [49] P. Rodrigues, B. Franzelli, R. Vicquelin, O. Gicquel, and N. Darabiha, Unsteady dynamics of PAH and soot particles in laminar counterflow diffusion flames, Proceedings of the Combustion Institute 36 (2017), pp. 927-934, Available at https://linkinghub. elsevier.com/retrieve/pii/S1540748916303054.
- [50] Y. Xiong, M. Kamal Akhtar, and S.E. Pratsinis, Formation of agglomerate particles by coagulation and sintering—Part II. The evolution of the morphology of aerosol-made titania, silica and silica-doped titania powders, Journal of Aerosol Science 24 (1993), pp. 301–313, Available at http://linkinghub.elsevier.com/retrieve/pii/002185029390004S.
- [51] G.P. Smith, D.M. Golden, M. Frenklach, N.W. Moriarty, B. Eiteneer, M. Goldenberg, C.T. Bowman, R.K. Hanson, S. Song, W.C. Gardiner Jr., V.V. Lissianski, and Z. Qin, *GRI-Mech 3.0.* Available at http://www.me.berkeley.edu/gri_mech/.
- [52] M. Mehta, R.O. Fox, and P. Pepiot, Reduced Chemical Kinetics for the Modeling of TiO2 Nanoparticle Synthesis in Flame Reactors, Industrial & Engineering Chemistry Research 54 (2015), pp. 5407-5415, Available at http://pubs.acs.org/doi/10.1021/acs.iecr. 5b00130.
- [53] F. Gelbard, Y. Tambour, and J.H. Seinfeld, Sectional representations for simulating aerosol dynamics, Journal of Colloid and Interface Science 76 (1980), pp. 541-556, Available at https://linkinghub.elsevier.com/retrieve/pii/002197978090394X.
- [54] S. Chapman and T.G. Cowling, The Mathematical Theory of Non-uniform Gases: An

Account of the Kinetic Theory of Viscosity, Thermal Conduction and Diffusion in Gases, Cambridge University Press, 1970.

- [55] C. Marchal, Modélisation de la formation et de l'oxydation des suies dans un moteur automobile, Ph.D. diss., Université d'Orléans, 2008.
- [56] P. Rodrigues, Modélisation multiphysique de flammes turbulentes suitées avec la prise en compte des transferts radiatifs et des transferts de chaleur pariétaux., Ph.D. diss., Université Paris-Saclay, 2018.
- [57] W. Sutherland, The viscosity of gases and molecular force, The London, Edinburgh, and Dublin Philosophical Magazine and Journal of Science 36 (1893), pp. 507–531, Available at https://www.tandfonline.com/doi/full/10.1080/14786449308620508.
- [58] E. Cunningham, On the Velocity of Steady Fall of Spherical Particles through Fluid Medium, Proceedings of the Royal Society A: Mathematical, Physical and Engineering Sciences 83 (1910), pp. 357–365, Available at http://rspa.royalsocietypublishing. org/cgi/doi/10.1098/rspa.1910.0024.
- [59] S.E. Pratsinis, Simultaneous nucleation, condensation, and coagulation in aerosol reactors, Journal of Colloid and Interface Science 124 (1988), pp. 416-427, Available at http: //linkinghub.elsevier.com/retrieve/pii/0021979788901804.
- [60] R.N. Ghoshtagore, Mechanism of Heterogeneous Deposition of Thin Film Rutile, Journal of The Electrochemical Society 117 (1970), p. 529, Available at http://jes.ecsdl.org/ cgi/doi/10.1149/1.2407561.
- [61] R. Shirley, J. Akroyd, L.A. Miller, O.R. Inderwildi, U. Riedel, and M. Kraft, *Theoretical insights into the surface growth of rutile TiO2*, Combustion and Flame 158 (2011), pp. 1868–1876, Available at http://linkinghub.elsevier.com/retrieve/pii/S0010218011001878.
- [62] Jin Jwang Wu and R.C. Flagan, A discrete-sectional solution to the aerosol dynamic equation, Journal of Colloid and Interface Science 123 (1988), pp. 339-352, Available at https://linkinghub.elsevier.com/retrieve/pii/002197978890255X.
- [63] R.H. West, G.J.O. Beran, W.H. Green, and M. Kraft, First-Principles Thermochemistry for the Production of TiO₂ from TiCl₄, The Journal of Physical Chemistry A 111 (2007), pp. 3560-3565, Available at http://pubs.acs.org/doi/abs/10.1021/jp0661950.
- [64] W.C. Reynolds, STANJAN: Interactive Computer Programs for Chemical Equilibrium Analysis, Tech. Rep., Stanford University Dept of Mechanical Engineering Thermosciences, 1981.
- [65] V. Giovangigli, Multicomponent Flow Modeling, Birkhäuser, 1999.
- [66] J.M. Orlac'h, V. Giovangigli, T. Novikova, and P. Roca i Cabarrocas, Kinetic theory of two-temperature polyatomic plasmas, Physica A: Statistical Mechanics and its Applications 494 (2018), pp. 503-546, Available at https://linkinghub.elsevier.com/ retrieve/pii/S0378437117312323.