

Experimental density data of three carbon dioxide and oxygen binary mixtures at temperatures from 276 to 416 K and at pressures up to 20 MPa

Snaide Ahamada, Alain Valtz, Salaheddine Chabab, Laura Blanco Martín,

Christophe Coquelet

► To cite this version:

Snaide Ahamada, Alain Valtz, Salaheddine Chabab, Laura Blanco Martín, Christophe Coquelet. Experimental density data of three carbon dioxide and oxygen binary mixtures at temperatures from 276 to 416 K and at pressures up to 20 MPa. Journal of Chemical and Engineering Data, 2020, 65 (11), pp.5313-5327. 10.1021/acs.jced.0c00484 . hal-03001731

HAL Id: hal-03001731 https://hal.science/hal-03001731

Submitted on 12 Nov 2020

HAL is a multi-disciplinary open access archive for the deposit and dissemination of scientific research documents, whether they are published or not. The documents may come from teaching and research institutions in France or abroad, or from public or private research centers. L'archive ouverte pluridisciplinaire **HAL**, est destinée au dépôt et à la diffusion de documents scientifiques de niveau recherche, publiés ou non, émanant des établissements d'enseignement et de recherche français ou étrangers, des laboratoires publics ou privés.

Experimental density data of three carbon dioxide and oxygen binary mixtures at temperatures from 276 to 416 K and at pressures up to 20 MPa

Snaide Ahamada^a, Alain Valtz^a, Salaheddine Chabab^a, Laura Blanco-Martín^b, Christophe Coquelet^a

a MINES ParisTech PSL University, CTP-Centre of Thermodynamics of Processes, 35, Rue Saint Honoré, 77305 Fontainebleau, France

b MINES ParisTech PSL University, Department of Geosciences, 35, Rue Saint Honoré, 77305 Fontainebleau, France

* Corresponding Author: Christophe Coquelet (Christophe.coquelet@mines-paristech.fr) Tel: +33164694962 Fax: +33164694968

ABSTRACT

In the context of Power-to-Gas systems, including Power-to-Gas–Oxyfuel, possible storage of a mixture of CO₂ and O₂ requires density data information and evaluation of equations of state. Densities of three CO₂-O₂ binary system were measured using a vibrating tube densitometer (VTD), and the forced path mechanical calibration (FPMC) method in the gas, liquid and supercritical regions between 276 and 416 K and at pressures up to 20 MPa (maximum expanded uncertainties U(p)= 0.0005 MPa, U(T)= 0.3 K and $U(\rho)$ = 15 kg.m⁻³). The mole fractions of the prepared CO₂/O₂ mixtures are 0.726/0.274, 0.517/0.483 and 0.872/0.128. The Peng-Robinson cubic equation of state (PR EoS) and the EoS-CG, based on GERG-2008 (and implemented in Refprop v10.0), were considered for the analysis of the data. Comparisons were done with literature data. It appears that the data are overall better predicted by the EoS-CG than the PR EoS.

List of symbols

| а | Parameter of the Peng-Robinson equation of state (attractive parameter) [Pa.m ⁶ .mol ⁻²] |
|----------|---|
| b | Parameter of the Peng-Robinson equation of state (co volume parameter) $[m^3.mol^{-1}]$ |
| C_{ij} | NRTL model binary interaction parameter (Eq. 6) [J.mol ⁻¹] |
| g | molar Gibbs free energy [J.mol ⁻¹] |
| Fobj | Objective function |
| p | Pressure [MPa] |
| R | Gas constant [J.mol ⁻¹ K ⁻¹] |
| Т | Temperature [K] |
| Ζ | Compressibility factor |
| X | Liquid mole fraction |
| у | Vapor mole fraction |
| Ν | Number of components |

Greek letters

| α Peng-F | Robinson equation | of state alpha function |
|----------|-------------------|-------------------------|
|----------|-------------------|-------------------------|

 α_{ij} NRTL model parameter (Eq. 6) ω Acentric factor Δ Deviation

Superscript

E Excess property

Subscripts

| С | Critical property |
|-----|-----------------------|
| cal | Calculated property |
| ехр | Experimental property |
| i,j | Molecular species |
| ν | Vapor phase |
| Ι | liquid phase |

1. Introduction

In the context of energy transition from fossil to low-carbon energy, the Power-to-Gas concept seems to be a very promising solution¹. It consists of a transformation of CO₂ with H₂, produced by water electrolysis using renewable electricity, into methane, CH₄ (methanation: Sabatier reaction). Methane can be used as a fuel or can be transformed into electricity (oxyfuel combustion for example²). Due to the intermittent nature of renewable sources of energy like solar or wind, it is important to develop solutions for massive energy storage. Massive energy storage is necessary to succeed in the energy transition and a solution consists of storage in salt caverns. The design of salt caverns requires thermodynamic properties such as gas solubility in brine and also volumetric properties of the stored products. In Power-to-Gas–Oxyfuel, storage of CO₂, O₂ and CH₄ is required. In general, products are stored in single-phase conditions in salt caverns, but in the case of CO₂, phase changes are possible as its critical pressure and temperature are in the range of typical storage conditions. In order to overcome the problem, one solution would be to mix CO₂ and O₂ in the same salt cavern³. As O₂ is a cryogenic fluid, a mixture of CO₂ with O₂ will lead to a lower value of critical temperature. This way the mixture will stay in single-phase conditions.

It exists several sets of data in the open literature concerning the density of mixtures of CO_2 and O_2 . Li et al.⁴ have published in 2019 a very complete review concerning the available thermo-physical properties of CO_2 mixtures.in the context of CO_2 capture and storage (CCS). They have mentioned in their paper all the available references concerning the VLE and density properties of the CO_2+O_2 binary system. We can also cite the works of Lozano–Martín et al.⁵, Commodore et al.⁶ and Mantovani et al.⁷. In these investigations, the composition in O_2 is lower than 0.2.

In this work, the densities of three CO_2-O_2 mixtures were measured using Vibrating Tube Densitometer (VTD) in the gas, liquid and supercritical regions. A wide range of O_2 molar fractions was investigated. The measurements were carried out at eight isotherms between 276 and 416 K at pressures up to 20 MPa. The measured densities were also employed to evaluate the capability of a cubic Equation of State (EoS) to predict the density of the binary mixtures. The cubic EoS is composed of the Peng-Robinson (PR-EoS) associated with a g^E mixing rule. Additionally, a recent EoS based on GERG-2008, EOS-CG⁸, was evaluated using

the measured density data and derived thermodynamic properties (compressibility factor). The experimental data obtained successfully compares to available density data in the literature.

2. Experimental part

2.1. Materials

CO₂ and O₂ were purchased from Air Liquide with a purity higher than 99.995 vol.% and 99.999 vol.% (Table 1). Table 2 presents the exact composition of the three mixtures. The mixtures were prepared in a gas reservoir considering the difference of total pressure. CO₂ was first introduced into the gas reservoir under vacuum. Pressure was recorded (*P1*). Afterwards, O₂ is introduced and pressure is recorded (*P2*). The temperature of the gas reservoir is selected in order to have a monophasic phase inside. Approximate composition is estimated using x_{O2} =(*P2-P1*)/*P2*.

For more accuracy, the compositions were determined by means of a Gas Chromatograph analysis (Varian, model CP 3800), using a thermal conductivity detector (TCD). WINILAB III software (Perichrom, France) is used for peaks integration and their analysis. The calibration of the GC detector is made by introducing known pure component volumes with appropriate syringes. The packed column used in the gas chromatograph is a PORAPAK R (80/100 mesh, 1.2 m X 1/8" Silcosteel) column. A calibration curve between moles number introduced and GC peak surface is determined and considered to estimate the accuracies. The resulting relative accuracies concerning the mole numbers are 1.1% for CO₂ and 1.2 % for O₂ for mixture 2 and 0.7% for CO₂ and 1.6 % for O₂ for mixtures 1 and 3. The uncertainty of molar fractions (x_I) is determined by Eq. (1):

$$u(x_1) = x_1(1 - x_1) \sqrt{\left(\frac{u(n_1)}{n_1}\right)^2 + \left(\frac{u(n_2)}{n_2}\right)^2}$$
(1)

with $u(x_i)$ the uncertainty on mole fraction for component 1 and $\frac{u(n_i)}{n_i}$ the relative uncertainty on mole number calculated from GC calibration. It should be noticed that type B uncertainty should be considered to calculate relative uncertainties on mole numbers from calibration curves.

| Chemicals | CAS number | Supplier | Purity (mol %) | Analysis method ^a |
|----------------|---------------|-------------|----------------|---------------------------------|
| Carbon dioxide | 124-38-9 | Air Liquide | 99.995 | GC |
| Oxygen | 7782-44-7 | Air Liquide | 99.999 | GC |

Table 1: Chemical samples used for experimental work.

^a GC: Gas Chromatography

| Mixture number | Expected co mole fra | - | Real con mole fr | Standard uncertainties | | |
|-------------------|-------------------------|-------|---------------------|---------------------------|----------|--|
| number | CO ₂ | O_2 | CO ₂ | O_2 | $u(x_1)$ | |
| 1 | 0.7 | 0.3 | 0.726 | 0.274 | 0.003 | |
| 2 | 0.5 | 0.5 | 0.517 | 0.483 | 0.004 | |
| 3 | 0.9 | 0.1 | 0.872 | 0.128 | 0.002 | |

2.2. Apparatus

The Vibrating Tube Densitometer (VTD), Anton Paar DMA 512P was used to measure the densities. This equipment is similar to that described in previous work by Rivollet et al.⁹, Coquelet et al.¹⁰ or Nazeri et al.¹¹. Figure 1, from Rivollet et al., presents a schematic diagram of the apparatus.

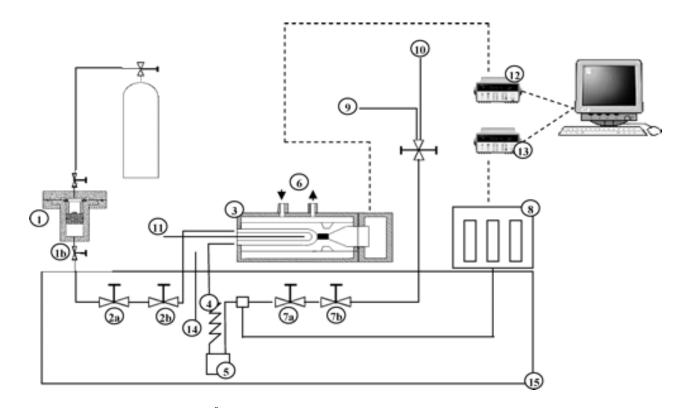


Figure 1: Flow diagram of the equipment, from Rivollet et al.⁹: 1, loading cell; 2a and 2b, regulating and shut-off valves; 3, DMA 512 P densitometer (Anton Paar); 4, heat exchanger; 5, bursting disk; 6, inlet and outlet of the temperature regulating fluid; 7a and 7b, regulating and shut-off valves; 8, pressure sensors maintained at constant temperature (373 K); 9, to vacuum pump; 10, vent; 11, vibrating cell temperature sensor; 12, HP 53131A unit; 13, HP 34970A unit; 14, bath temperature sensor; 15, liquid bath.

The main part of the setup is the U-shaped vibrating tube densitometer provided by Anton Paar. The specifications of the equipment are: pressure up to 140 MPa and temperature between 263 - 473 K. The tube material is made of Hastelloy. The temperature is controlled by fluid (silicon oil Kryo 20 from Lauda, Germany) that circulates in a jacket (small liquid bath) around the densitometer. The temperature stability is ± 0.02 K.

The sample fluid is introduced from the gas reservoir into the densitometer through the tube with the diameter of 1.6 mm (1/16 inches) and valves 2. The whole connection tubes are fully immersed in the temperature controlled liquid bath model West P6100. Four-wire 100- Ω platinum resistance probes (Pt100) (PP) measure the temperature at each part of the equipment. The PP were calibrated against the 25- Ω reference thermometer (model: Tinsley Precision Instrument with an uncertainty u(T)=0.02 K). The standard uncertainty of the temperature probes was estimated to be u(T) = 0.03 K after calibration. There are two thermostated pressure transducers (PT) of type Druck UNIK 5000 to measure different levels of pressure. PT1 can measure pressures up to 5 MPa, and PT2 can measure pressures up to 40 MPa. The transducers were calibrated using a dead weight tester (model: Desgranges & Huot 5202S) for pressures up to 30 MPa.

The pressure transducers can measure the pressure with the standard uncertainties of u(p) = 0.0003 MPa and u(p) = 0.0005 MPa in the ranges of 0-5 MPa and 5-20 MPa, respectively. The pressure and the temperature were recorded using Agilent HP34970A data acquisition unit and the vibration period, τ , also was recorded using a HP53131A data acquisition unit.

2.3. VTD Calibration and Experimental procedure

The calibration is performed using a reference fluid, CO₂. The forced path mechanical calibration (FPMC) model^{12, 13} and the density data predicted by Span and Wagner EoS with measured values of temperature and pressure, implemented in REFPROP 10.0 software¹⁰, were used to tune the unknown parameters in this model at full ranges of pressure for each measured isotherm. The measurement procedure is well described in previous publications (Coquelet et al.¹⁰, Nazeri et al.¹¹). Figure 2 shows calibration results with CO₂ at 276.6 and 395.19 K. The FPMC method links period of vibration, density, temperature and pressure.

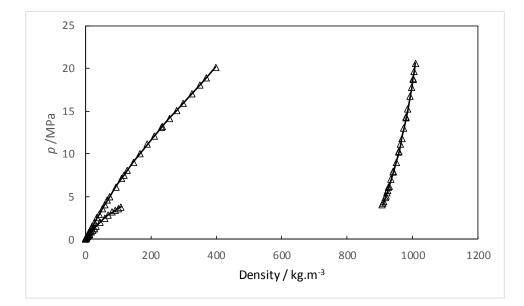


Figure 2: Calibration results with CO₂ at 276.60 and 395.19K. (Δ): density data calculated using Span and Wagner¹⁵ model. Solid line: FPMC^{12,13} model.

The experimental procedure is the following. Briefly, vacuum is made in the tube. The fluid mixture is introduced as its gas phase and densities of vapor phase are measured. More fluid mixture is added in order to increase the pressure until the dew pressure. For the liquid density, fluid mixture is added until the maximum pressure (20 MPa). Density measurements are obtained by removing mixture from the VTD (decreasing pressure) until the bubble pressure. In case there is no dew or bubble pressures, starting from vacuum, the fluid mixture is added until the maximum pressure.

It is important to remind that before the appearance of dew point, the temperature of liquid bath is fixed at a value slightly higher than that of the jacket (around the vibrating tube) (difference about 0.2-0.3 °C). It is to be sure that the first drop of fluid mixture appears exactly in the densitometer. In the same manner, before the appearance of bubble point, the temperature of liquid bath is fixed at a value slightly lower than that of the jacket. It is to be sure that the first bubble of fluid mixture appears exactly in the densitometer.

The uncertainties of densities are calculated using Eq. (2) taking into account the calibration with the reference fluid (type B) and repeatability of the measurements (acquisition of the period of vibration). Measurements are made at constant temperature and constant pressure.

$$u(\rho) = \sqrt{\left(\left(\frac{\partial\rho}{\partial p}\right)_{T,x}u(p)\right)^2 + \left(\left(\frac{\partial\rho}{\partial T}\right)_{p,x}u(T)\right)^2 + \left(\sum_i \left(\frac{\partial\rho}{\partial x_i}\right)_{T,p,x_j \neq x_i}u(x_i)\right)^2 + \left(\frac{\alpha}{\sqrt{3}}\right)^2 + u_{rep}^2}$$
(2)

where α represents the maximum of $|\rho_{cal} - \rho_{exp}|$, the difference between the experimental reference fluid (CO₂) density and that calculated by the calibration curve (FPMC method) at the conditions of *T* and *p* and using the reference equation of state from Span and Wagner¹⁵. u_{rep} is the repeatability of density measurements. Temperature and pressure contributions to density uncertainty are calculated using density derivatives with respect to temperature and pressure of calibration fluid (CO₂) with the Span and Wagner¹⁵ equation of state.

2.4. Experimental Results

The experimental data are presented in Tables 3 to 5.

Table 3: Experimental isothermal density data for CO₂ +O₂ binary system (Mixture 1: 0.726/0.274) and expanded uncertainties (*k*=2): *U*(*p*)=0.0003 MPa if *P*<5 MPa and *U*(*p*)=0.0005 MPa if *P*>5 MPa. Italic grey –shaded values correspond to possible metastable states.

| <i>T</i> =276. | 59 K | <i>T</i> = 2 | 93.18 K | <i>T</i> =31: | 3.18 K | <i>T</i> =33 | 4.78 K | T = 3 | 53.78 K | T =37 | ′3.46 K | T =39 | 95.18 K | <i>T</i> = 41 | 6.38 K |
|--|----------------------|---|------------------------------|---|----------------------------------|---|------------------------------|-------------------------------|------------------------------|----------------------|-------------------------------------|--|--------------------------|-----------------------|--|
| U(T)= (|).06K | <i>U(T)</i> = 0.06K | | <i>U(T</i>)= 0.03K | | <i>U(T</i>)= 0.04K | | υ(τ) | = 0.04K | <i>U(T)</i> = 0.01K | | U(T): | = 0.02K | U(T)= | = 0.03K |
| <i>U_{min}(ρ</i>)= 0.2 kg.m ⁻³ <i>U_{max}(ρ</i>)= 8 kg.m ⁻³ | | <i>U_{min} (ρ</i>)= 0.5 kg.m ⁻³ <i>U_{max} (ρ)</i> = 15 kg.m ⁻³ | | U _{min} (ρ)= 0.4 kg.m ⁻³ U _{max} (ρ)= 13 kg.m ⁻³ | | $U_{min}(ho)$ = 0.1 kg.m ⁻³ $U_{max}(ho)$ = 3 kg.m ⁻³ | | | = 0.1 kg.m ⁻³ | - | • 0.1 kg.m ⁻ 3 | | : 0.2 kg.m ⁻³ | | • 0.1kg.m ⁻³ • 2.5 kg.m ⁻ |
| U _{max} (ρ)= ε | s kg.m | U _{max} (<i>ρ</i>): | = 15 kg.m | U _{max} (ρ)= | 13 Kg.m | U _{max} (<i>ρ</i>) [:] | = 3 kg.m | U _{max} (<i>ρ</i>) | l= 3 kg.m⁻³ | U _{max} (ρ) | = 2 kg.m ⁻³ | <i>U_{max} (ρ</i>)= 5 kg.m ⁻ | | 5 kg.m ³ 3 | |
| <i>p</i> /MPa | ∕/kg.m ⁻³ | <i>p</i> /MPa | <i>⊳</i> /kg.m ⁻³ | <i>p</i> /MPa | <i>p</i> /kg.m [⁻] ₃ | <i>p</i> /MPa | <i>ρ</i> /kg.m ⁻³ | <i>p</i> /MPa | <i>ρ</i> /kg.m ⁻³ | <i>p</i> /MPa | ρ /kg.m ⁻³ | <i>p</i> /MPa | <i>p</i> /kg.m⁻³ | <i>p</i> /MPa | <i>µ</i> /kg.m ⁻³ |
| Vapor p | ohase | 1.0261 | 17.9 | 1.0370 | 16.6 | 1.0254 | 15.4 | 1.0148 | 14.2 | 1.0219 | 13.6 | 1.0606 | 8.4 | 1.0645 | 12.6 |
| 0.9987 | 18.6 | 1.2667 | 22.4 | 1.2480 | 20.1 | 1.3693 | 20.6 | 1.2659 | 17.9 | 1.0250 | 13.6 | 1.5114 | 13.0 | 1.2566 | 15.0 |
| 1.2970 | 24.4 | 1.5059 | 26.8 | 1.5210 | 24.7 | 1.5113 | 22.8 | 1.5263 | 21.6 | 1.3410 | 17.9 | 2.0356 | 18.7 | 1.5084 | 18.0 |
| 1.5079 | 29.0 | 2.0296 | 36.9 | 2.0296 | 33.4 | 2.0228 | 31.0 | 1.9712 | 28.1 | 1.3688 | 18.3 | 2.4969 | 25.5 | 2.0063 | 24.0 |
| 2.0233 | 40.3 | 2.4379 | 45.1 | 2.5489 | 42.7 | 2.5291 | 39.1 | 2.4979 | 36.1 | 1.6226 | 21.7 | 3.0690 | 39.3 | 2.4614 | 29.6 |
| 2.5375 | 51.2 | 3.0468 | 57.9 | 3.0567 | 52.0 | 3.1154 | 48.9 | 3.0511 | 44.3 | 1.9322 | 26.0 | 3.5236 | 45.3 | 2.9955 | 36.2 |
| 3.0077 | 61.6 | 3.5789 | 69.7 | 3.4973 | 60.5 | 3.4998 | 55.4 | 3.6661 | 54.1 | 2.5360 | 34.5 | 4.0275 | 52.2 | 3.5505 | 43.1 |
| 3.0136 | 61.7 | 4.2899 | 86.5 | 4.0055 | 70.5 | 4.0317 | 64.9 | 4.0456 | 60.1 | 3.1352 | 43.0 | 4.5200 | 58.8 | 4.0714 | 49.7 |
| 3.5122 | 74.9 | 4.6668 | 96.0 | 4.4811 | 80.2 | 4.6096 | 75.3 | 4.4690 | 67.1 | 3.5451 | 48.9 | 5.1207 | 67.2 | 4.0949 | 50.0 |

| 75.4 | 5.0075 | 104.9 | 5.1405 | 94.3 | 5.0500 | 83.4 | 5.0535 | 76.8 | 3.5736 | 49.4 | 5.5301 | 72.8 | 4.4386 | 54.3 |
|-------|--|---|--|--|---|---|--|--|---|--|--|---|--|--|
| 87.7 | 5.6455 | 122.5 | 5.5938 | 103.8 | 5.5832 | 93.6 | 5.6069 | 86.1 | 4.1283 | 57.4 | 5.5619 | 73.3 | 5.0657 | 62.4 |
| 103.9 | 6.1151 | 136.8 | 6.1023 | 115.6 | 6.0711 | 103.0 | 6.1721 | 95.8 | 4.5213 | 63.2 | 6.255 | 81.3 | 5.6212 | 69.7 |
| 104.1 | 6.6290 | 153.2 | 6.5735 | 127.0 | 6.5882 | 113.5 | 6.6370 | 103.8 | 4.9626 | 70.1 | 6.5614 | 87.5 | 6.1438 | 76.3 |
| 118.2 | 7.1301 | 170.3 | 7.0527 | 139.1 | 7.0710 | 123.3 | 7.1640 | 113.4 | 5.6150 | 79.9 | 7.0629 | 94.8 | 6.5506 | 81.6 |
| 140.2 | 7.6969 | 191.3 | 7.6326 | 154.4 | 7.5738 | 133.8 | 7.6479 | 122.3 | 6.1171 | 87.8 | 7.5466 | 101.8 | 7.1854 | 90.0 |
| 140.3 | 8.0761 | 206.6 | 8.1030 | 167.4 | 8.0426 | 143.8 | 8.2358 | 133.6 | 6.5974 | 95.4 | 8.0372 | 109.0 | 7.6051 | 95.6 |
| 159.3 | 8.5532 | 227.7 | 8.5405 | 180.1 | 8.5347 | 154.2 | 8.5141 | 139.0 | 6.9887 | 101.7 | 8.6102 | 117.8 | 8.1481 | 103.0 |
| 180.2 | 9.0386 | 251.3 | 9.0941 | 196.8 | 9.1248 | 168.4 | 9.1170 | 150.6 | 7.5485 | 110.7 | 9.0850 | 124.5 | 8.6379 | 109.6 |
| 212.1 | 9.5283 | 275.9 | 9.5589 | 211.0 | 9.5279 | 178.0 | 9.8112 | 164.2 | 8.0059 | 118.3 | 9.5294 | 131.3 | 9.1100 | 115.9 |
| 237.6 | 10.0108 | 301.3 | 10.0306 | 225.6 | 10.1171 | 192.3 | 10.4826 | 177.8 | 8.5713 | 127.7 | 10.0365 | 139.0 | 9.4628 | 120.7 |
| 239.8 | 10.4985 | 329.8 | 10.4962 | 240.7 | 10.5476 | 203.9 | 11.1379 | 191.1 | 8.5873 | 128.0 | 10.5693 | 147.2 | 10.1724 | 130.6 |
| 276.9 | 11.0112 | 359.2 | 10.4996 | 240.9 | 10.5513 | 204.0 | 11.5980 | 200.6 | 9.0714 | 136.2 | 10.5939 | 147.6 | 10.9012 | 140.6 |
| 552.3 | 11.4862 | 387.6 | 10.9917 | 257.9 | 11.0054 | 214.9 | 12.1985 | 213.3 | 9.0863 | 136.4 | 10.9452 | 153.0 | 12.0581 | 156.7 |
| 574.2 | 11.9968 | 416.8 | 10.9961 | 258.2 | 11.5894 | 229.4 | 12.5279 | 220.3 | 9.5341 | 144.1 | 11.7240 | 165.1 | 13.1753 | 172.4 |
| 586.4 | 12.5082 | 444.7 | 11.4993 | 276.8 | 12.0057 | 239.9 | 12.9138 | 228.9 | 11.0376 | 170.5 | 12.7256 | 181.0 | 14.0531 | 184.8 |
| phase | 13.0310 | 471.3 | 11.9899 | 295.7 | 12.5677 | 254.2 | 13.5977 | 244.4 | 12.2323 | 192.0 | 13.6496 | 195.6 | 14.9349 | 197.3 |
| 632.5 | 13.0168 | 472.3 | 12.4999 | 315.7 | 12.9861 | 265.2 | 14.0973 | 254.8 | 12.2374 | 192.1 | 14.1742 | 204.0 | 16.6896 | 221.9 |
| 667.3 | 13.3725 | 489.3 | 12.9650 | 334.1 | 13.5110 | 279.1 | 14.1058 | 254.8 | 13.0519 | 207.0 | 14.2085 | 204.5 | 17.9826 | 240.2 |
| 694.3 | 14.6538 | 538.5 | 13.5010 | 354.7 | 14.0864 | 296.3 | 14.8020 | 270.2 | 14.0469 | 225.4 | 15.3271 | 222.5 | 18.9390 | 253.8 |
| 719.2 | 14.6416 | 542.8 | 14.0319 | 374.8 | 14.0934 | 296.7 | 15.9300 | 294.4 | 14.9435 | 242.0 | 16.1060 | 235.3 | 20.2738 | 272.8 |
| 741.7 | 14.9744 | 557.7 | 14.3690 | 387.6 | 14.5085 | 306.8 | 16.9908 | 318.8 | 15.3993 | 261.7 | 16.2034 | 236.9 | | |
| 755.6 | 16.0189 | 589.4 | 14.9869 | 408.8 | 14.9433 | 321.5 | 16.9956 | 318.9 | 17.0421 | 281.6 | 17.2424 | 253.8 | | |
| 767.6 | 17.0775 | 618.3 | 15.3925 | 425.7 | 15.5007 | 334.6 | 17.4785 | 331.1 | 17.9468 | 298.4 | 18.1893 | 269.1 | | |
| 789.5 | 17.0630 | 619.1 | 15.6194 | 432.4 | 15.9823 | 348.6 | 18.3694 | 348.7 | 18.9235 | 316.3 | 19.2014 | 285.3 | | |
| | 18.0731 | 643.4 | 15.9551 | 443.5 | 16.4904 | 362.1 | 19.3581 | 369.9 | 20.1421 | 338.8 | 19.2265 | 285.7 | | |
| | 18.9935 | 662.1 | 16.4724 | 459.7 | 17.0442 | 376.6 | 20.4754 | 394.1 | 20.1378 | 338.8 | 20.2283 | 301.6 | | |
| | 20.2968 | 688.1 | 16.9899 | 476.0 | 17.4992 | 388.6 | | | | | | | | |
| | | | 17.5065 | 491.2 | 18.0409 | 402.6 | | | | | | | | |
| | | | 17.5148 | 491.1 | 18.5295 | 414.8 | | | | | | | | |
| | | | 17.9399 | 503.6 | 18.9942 | 426.1 | | | | | | | | |
| | 87.7 103.9 104.1 118.2 140.2 140.3 159.3 180.2 212.1 237.6 239.8 276.9 552.3 574.2 586.4 phase 632.5 667.3 694.3 719.2 741.7 755.6 767.6 | 87.7 5.6455 103.9 6.1151 104.1 6.6290 118.2 7.1301 140.2 7.6969 140.3 8.0761 159.3 8.5532 180.2 9.0386 212.1 9.5283 237.6 10.0108 239.8 10.4985 276.9 11.0112 552.3 11.4862 574.2 11.9968 586.4 12.5082 phase 13.0310 632.5 13.0168 667.3 13.3725 694.3 14.6538 719.2 14.6416 741.7 14.9744 755.6 16.0189 767.6 17.0775 789.5 17.0630 18.0731 18.9935 | 87.7 5.6455 122.5 103.9 6.1151 136.8 104.1 6.6290 153.2 118.2 7.1301 170.3 140.2 7.6969 191.3 140.3 8.0761 206.6 159.3 8.5532 227.7 180.2 9.0386 251.3 212.1 9.5283 275.9 237.6 10.0108 301.3 239.8 10.4985 329.8 276.9 11.0112 359.2 552.3 11.4862 387.6 574.2 11.9968 416.8 586.4 12.5082 444.7 phase 13.0310 471.3 632.5 13.0168 472.3 667.3 13.3725 489.3 694.3 14.6538 538.5 719.2 14.6416 542.8 741.7 14.9744 557.7 755.6 16.0189 589.4 767.6 17.0775 618.3 789.5 17.0630 619.1 18.0731 </td <td>87.7 5.6455 122.5 5.5938 103.9 6.1151 136.8 6.1023 104.1 6.6290 153.2 6.5735 118.2 7.1301 170.3 7.0527 140.2 7.6969 191.3 7.6326 140.3 8.0761 206.6 8.1030 159.3 8.5532 227.7 8.5405 180.2 9.0386 251.3 9.0941 212.1 9.5283 275.9 9.5589 237.6 10.0108 301.3 10.0306 239.8 10.4985 329.8 10.4962 276.9 11.0112 359.2 10.4996 552.3 11.4862 387.6 10.9917 574.2 11.9968 416.8 10.9961 586.4 12.5082 444.7 11.4993 phase 13.0310 471.3 11.9899 632.5 13.0168 472.3 12.4999 667.3 13.3725 489.3 12.9650 694.3 14.6538 538.5 13.5010 7</td> <td>87.7 5.6455 122.5 5.5938 103.8 103.9 6.1151 136.8 6.1023 115.6 104.1 6.6290 153.2 6.5735 127.0 118.2 7.1301 170.3 7.0527 139.1 140.2 7.6969 191.3 7.6326 154.4 140.3 8.0761 206.6 8.1030 167.4 159.3 8.5532 227.7 8.5405 180.1 180.2 9.0386 251.3 9.0941 196.8 212.1 9.5283 275.9 9.5589 211.0 237.6 10.0108 301.3 10.0306 225.6 239.8 10.4985 329.8 10.4962 240.7 276.9 11.0112 359.2 10.4996 240.9 552.3 11.4862 387.6 10.9917 257.9 574.2 11.9968 416.8 10.9961 258.2 586.4 12.5082 444.7 11.4993 276.8 phase 13.0310 471.3 11.9899 295.7 <</td> <td>87.7 5.6455 122.5 5.5938 103.8 5.5832 103.9 6.1151 136.8 6.1023 115.6 6.0711 104.1 6.6290 153.2 6.5735 127.0 6.5882 118.2 7.1301 170.3 7.0527 139.1 7.0710 140.2 7.6969 191.3 7.6326 154.4 7.5738 140.3 8.0761 206.6 8.1030 167.4 8.0426 159.3 8.5532 227.7 8.5405 180.1 8.5347 180.2 9.0386 251.3 9.0941 196.8 9.1248 212.1 9.5283 275.9 9.5589 211.0 9.5279 237.6 10.0108 301.3 10.0306 225.6 10.1171 239.8 10.4985 329.8 10.4962 240.7 10.5476 276.9 11.0112 359.2 10.4996 240.9 10.5513 552.3 11.4862 387.6 10.9917 257.9 11.0054 574.2 11.9968 416.8 10.9917</td> <td>87.7 5.6455 122.5 5.5938 103.8 5.5832 93.6 103.9 6.1151 136.8 6.1023 115.6 6.0711 103.0 104.1 6.6290 153.2 6.5735 127.0 6.5882 113.5 118.2 7.1301 170.3 7.0527 139.1 7.0710 123.3 140.2 7.6969 191.3 7.6326 154.4 7.5738 133.8 140.3 8.0761 206.6 8.1030 167.4 8.0426 143.8 159.3 8.5532 227.7 8.5405 180.1 8.5347 154.2 180.2 9.0386 251.3 9.0941 196.8 9.1248 168.4 212.1 9.5283 275.9 9.5589 211.0 9.5279 178.0 237.6 10.0108 301.3 10.0306 225.6 10.1171 192.3 239.8 10.4985 329.8 10.4962 240.7 10.5476 203.9 276.9 11.0112 359.2 10.4996 240.9 10.5513 204.0</td> <td>87.7 5.6455 122.5 5.5938 103.8 5.5832 93.6 5.6069 103.9 6.1151 136.8 6.1023 115.6 6.0711 103.0 6.1721 104.1 6.6290 153.2 6.5735 127.0 6.5882 113.5 6.6370 118.2 7.1301 170.3 7.0527 139.1 7.0710 123.3 7.1640 140.2 7.6969 191.3 7.6326 154.4 7.5738 133.8 7.6479 140.3 8.0761 206.6 8.1030 167.4 8.0426 143.8 8.2358 159.3 8.5532 227.7 8.5405 180.1 8.5347 154.2 8.5141 180.2 9.0386 251.3 9.0941 196.8 9.1248 168.4 9.1170 212.1 9.5283 275.9 9.5589 11.0 9.5279 178.0 9.8112 237.6 10.0108 301.3 10.0306 225.6 10.1171 192.3 10.4826 239.8 10.4985 329.8 10.4996 240.9</td> <td>87.7 5.6455 122.5 5.5938 103.8 5.5832 93.6 5.6069 86.1 103.9 6.1151 136.8 6.1023 115.6 6.0711 103.0 6.1721 95.8 104.1 6.6290 153.2 6.5735 127.0 6.5822 113.5 6.6370 103.8 118.2 7.1301 170.3 7.0527 139.1 7.0710 123.3 7.6404 113.4 140.2 7.6969 191.3 7.6326 154.4 7.5738 133.8 7.6479 122.3 140.3 8.0761 206.6 8.1030 167.4 8.0426 143.8 8.2358 133.6 159.3 8.5532 227.7 8.5405 180.1 8.5347 154.2 8.5141 139.0 180.2 9.0386 251.3 9.0941 196.8 9.1248 168.4 9.1170 150.6 237.6 10.0108 301.3 10.0306 225.6 10.1171 192.3 10.4826 177.8 239.8 10.4985 329.8 10.4962 240.7 <t< td=""><td>87.7 5.6455 122.5 5.5938 103.8 5.5832 93.6 5.6069 86.1 4.1283 103.9 6.1151 136.8 6.1023 115.6 6.0711 103.0 6.1721 95.8 4.5213 104.1 6.6290 153.2 6.5735 127.0 6.5882 113.5 6.6370 103.8 4.9626 118.2 7.1301 170.3 7.6567 19.1 7.0710 123.3 7.6409 113.4 5.6150 140.2 7.6969 191.3 7.6326 154.4 7.5738 133.8 7.6479 122.3 6.1171 140.3 8.0761 206.6 8.1030 167.4 8.0426 143.8 8.2358 133.6 6.5974 159.3 8.5532 227.7 8.5405 180.1 8.5347 154.2 8.5141 139.0 6.9887 212.1 9.583 215.3 9.0941 196.8 9.1248 168.4 9.110 150.6 7.5485 227.6 10.0108 301.3 10.0306 225.6 10.1171 192.3 <</td><td>87.7 5.6455 12.5 5.5938 103.8 5.5832 93.6 5.6069 86.1 4.1283 57.4 103.9 6.1151 136.8 6.1023 115.6 6.0711 103.0 6.1721 95.8 4.5213 63.2 104.1 6.6290 153.2 6.5735 123.0 6.6370 123.3 7.1640 113.4 5.6150 79.9 140.2 7.6969 191.3 7.6326 154.4 7.5738 133.8 7.6479 122.3 6.1171 87.8 140.3 8.0761 20.6 8.1030 167.4 8.0426 143.8 8.2358 133.6 6.5974 95.4 159.3 8.5532 27.7 8.5405 180.1 8.514 151.2 8.5110 7.59 10.07 150.6 7.5485 110.7 180.2 9.0386 251.3 9.041 10.68 9.1248 168.4 9.110 15.32 6.4875 110.7 223.7 10.0108 301.3 10.0306 22.6 10.1171 19.2.3 10.4826 17.8 8.571.3<</td><td>87.7 5.6455 122.5 5.5938 103.8 5.5832 93.6 5.6069 86.1 4.1283 57.4 5.5619 103.9 6.1151 136.8 6.023 115.6 6.0711 103.0 6.1721 95.8 4.5213 65.2 6.5255 104.1 6.6290 153.2 6.5735 127.0 6.5882 113.5 6.610 113.4 5.6150 79.9 7.0629 140.2 7.6969 191.3 7.6326 154.4 7.5738 133.8 7.6479 122.3 6.1171 87.8 7.5466 140.2 7.6969 191.3 7.6326 154.4 7.5738 133.8 7.6479 122.3 6.1171 87.8 0.5871 16.501 9.5102 159.3 8.5523 227.7 8.5405 180.1 8.5471 154.2 8.5141 139.0 6.5887 110.7 9.0850 272.1 9.5283 275.9 9.589 211.0 9.5279 11.017 19.1 8.5873 128.0 10.5593 276.9 11.0112 359.2</td><td>87.7 5.6455 122.5 5.5938 103.8 5.5832 93.6 5.6069 86.1 4.1283 57.4 5.5019 73.3 103.9 6.1151 136.8 6.023 115.6 6.0711 103.0 6.1721 95.8 4.5213 65.2 6.525 81.3 104.1 6.6290 153.2 6.7035 127.0 6.582 113.5 6.610 113.4 5.6150 79.9 7.622 94.8 104.2 7.6969 191.3 7.6326 154.4 7.578 133.8 7.6479 122.3 6.1171 87.8 7.566 10.18 140.2 7.6969 191.3 7.6326 154.4 7.578 133.8 7.6479 122.3 6.1171 87.8 8.0372 10.018 159.3 8.552.2 227.7 8.5021 10.547 10.542 8.5141 139.0 6.9871 10.7 8.0503 147.2 14.11 17.20 16.513 20.40 11.598 20.6 9.0714 13.62 10.593 147.2 276.9 11.0112 359.2<td>87.7 5.6455 122.5 5.5938 103.8 5.5822 93.6 5.6069 86.1 4.1283 57.4 5.5619 73.3 5.0671 104.1 6.6290 153.2 6.5735 12.0 6.582 11.3 6.6201 103.8 4.9626 70.1 6.5514 87.5 6.132 104.1 6.6290 153.2 6.5735 12.0 6.582 13.3 6.6370 103.4 5.6150 79.9 7.0629 94.8 6.5506 114.2 7.0301 170.3 7.0527 139.1 7.070 123.3 7.1640 113.4 5.6150 79.9 7.0629 94.8 6.5506 140.2 7.0969 19.3 7.632 180.1 8.5347 154.2 8.5141 139.0 6.987 10.17 8.0102 17.8 8.131 153.2 8.532 27.7 8.5405 180.1 8.5147 154.2 8.0511 19.0 9.0281 14.18 9.046 7.83 10.17 8.573 12.7 10.0365 13.4 9.1103 9.224 12.57</td></td></t<></td> | 87.7 5.6455 122.5 5.5938 103.9 6.1151 136.8 6.1023 104.1 6.6290 153.2 6.5735 118.2 7.1301 170.3 7.0527 140.2 7.6969 191.3 7.6326 140.3 8.0761 206.6 8.1030 159.3 8.5532 227.7 8.5405 180.2 9.0386 251.3 9.0941 212.1 9.5283 275.9 9.5589 237.6 10.0108 301.3 10.0306 239.8 10.4985 329.8 10.4962 276.9 11.0112 359.2 10.4996 552.3 11.4862 387.6 10.9917 574.2 11.9968 416.8 10.9961 586.4 12.5082 444.7 11.4993 phase 13.0310 471.3 11.9899 632.5 13.0168 472.3 12.4999 667.3 13.3725 489.3 12.9650 694.3 14.6538 538.5 13.5010 7 | 87.7 5.6455 122.5 5.5938 103.8 103.9 6.1151 136.8 6.1023 115.6 104.1 6.6290 153.2 6.5735 127.0 118.2 7.1301 170.3 7.0527 139.1 140.2 7.6969 191.3 7.6326 154.4 140.3 8.0761 206.6 8.1030 167.4 159.3 8.5532 227.7 8.5405 180.1 180.2 9.0386 251.3 9.0941 196.8 212.1 9.5283 275.9 9.5589 211.0 237.6 10.0108 301.3 10.0306 225.6 239.8 10.4985 329.8 10.4962 240.7 276.9 11.0112 359.2 10.4996 240.9 552.3 11.4862 387.6 10.9917 257.9 574.2 11.9968 416.8 10.9961 258.2 586.4 12.5082 444.7 11.4993 276.8 phase 13.0310 471.3 11.9899 295.7 < | 87.7 5.6455 122.5 5.5938 103.8 5.5832 103.9 6.1151 136.8 6.1023 115.6 6.0711 104.1 6.6290 153.2 6.5735 127.0 6.5882 118.2 7.1301 170.3 7.0527 139.1 7.0710 140.2 7.6969 191.3 7.6326 154.4 7.5738 140.3 8.0761 206.6 8.1030 167.4 8.0426 159.3 8.5532 227.7 8.5405 180.1 8.5347 180.2 9.0386 251.3 9.0941 196.8 9.1248 212.1 9.5283 275.9 9.5589 211.0 9.5279 237.6 10.0108 301.3 10.0306 225.6 10.1171 239.8 10.4985 329.8 10.4962 240.7 10.5476 276.9 11.0112 359.2 10.4996 240.9 10.5513 552.3 11.4862 387.6 10.9917 257.9 11.0054 574.2 11.9968 416.8 10.9917 | 87.7 5.6455 122.5 5.5938 103.8 5.5832 93.6 103.9 6.1151 136.8 6.1023 115.6 6.0711 103.0 104.1 6.6290 153.2 6.5735 127.0 6.5882 113.5 118.2 7.1301 170.3 7.0527 139.1 7.0710 123.3 140.2 7.6969 191.3 7.6326 154.4 7.5738 133.8 140.3 8.0761 206.6 8.1030 167.4 8.0426 143.8 159.3 8.5532 227.7 8.5405 180.1 8.5347 154.2 180.2 9.0386 251.3 9.0941 196.8 9.1248 168.4 212.1 9.5283 275.9 9.5589 211.0 9.5279 178.0 237.6 10.0108 301.3 10.0306 225.6 10.1171 192.3 239.8 10.4985 329.8 10.4962 240.7 10.5476 203.9 276.9 11.0112 359.2 10.4996 240.9 10.5513 204.0 | 87.7 5.6455 122.5 5.5938 103.8 5.5832 93.6 5.6069 103.9 6.1151 136.8 6.1023 115.6 6.0711 103.0 6.1721 104.1 6.6290 153.2 6.5735 127.0 6.5882 113.5 6.6370 118.2 7.1301 170.3 7.0527 139.1 7.0710 123.3 7.1640 140.2 7.6969 191.3 7.6326 154.4 7.5738 133.8 7.6479 140.3 8.0761 206.6 8.1030 167.4 8.0426 143.8 8.2358 159.3 8.5532 227.7 8.5405 180.1 8.5347 154.2 8.5141 180.2 9.0386 251.3 9.0941 196.8 9.1248 168.4 9.1170 212.1 9.5283 275.9 9.5589 11.0 9.5279 178.0 9.8112 237.6 10.0108 301.3 10.0306 225.6 10.1171 192.3 10.4826 239.8 10.4985 329.8 10.4996 240.9 | 87.7 5.6455 122.5 5.5938 103.8 5.5832 93.6 5.6069 86.1 103.9 6.1151 136.8 6.1023 115.6 6.0711 103.0 6.1721 95.8 104.1 6.6290 153.2 6.5735 127.0 6.5822 113.5 6.6370 103.8 118.2 7.1301 170.3 7.0527 139.1 7.0710 123.3 7.6404 113.4 140.2 7.6969 191.3 7.6326 154.4 7.5738 133.8 7.6479 122.3 140.3 8.0761 206.6 8.1030 167.4 8.0426 143.8 8.2358 133.6 159.3 8.5532 227.7 8.5405 180.1 8.5347 154.2 8.5141 139.0 180.2 9.0386 251.3 9.0941 196.8 9.1248 168.4 9.1170 150.6 237.6 10.0108 301.3 10.0306 225.6 10.1171 192.3 10.4826 177.8 239.8 10.4985 329.8 10.4962 240.7 <t< td=""><td>87.7 5.6455 122.5 5.5938 103.8 5.5832 93.6 5.6069 86.1 4.1283 103.9 6.1151 136.8 6.1023 115.6 6.0711 103.0 6.1721 95.8 4.5213 104.1 6.6290 153.2 6.5735 127.0 6.5882 113.5 6.6370 103.8 4.9626 118.2 7.1301 170.3 7.6567 19.1 7.0710 123.3 7.6409 113.4 5.6150 140.2 7.6969 191.3 7.6326 154.4 7.5738 133.8 7.6479 122.3 6.1171 140.3 8.0761 206.6 8.1030 167.4 8.0426 143.8 8.2358 133.6 6.5974 159.3 8.5532 227.7 8.5405 180.1 8.5347 154.2 8.5141 139.0 6.9887 212.1 9.583 215.3 9.0941 196.8 9.1248 168.4 9.110 150.6 7.5485 227.6 10.0108 301.3 10.0306 225.6 10.1171 192.3 <</td><td>87.7 5.6455 12.5 5.5938 103.8 5.5832 93.6 5.6069 86.1 4.1283 57.4 103.9 6.1151 136.8 6.1023 115.6 6.0711 103.0 6.1721 95.8 4.5213 63.2 104.1 6.6290 153.2 6.5735 123.0 6.6370 123.3 7.1640 113.4 5.6150 79.9 140.2 7.6969 191.3 7.6326 154.4 7.5738 133.8 7.6479 122.3 6.1171 87.8 140.3 8.0761 20.6 8.1030 167.4 8.0426 143.8 8.2358 133.6 6.5974 95.4 159.3 8.5532 27.7 8.5405 180.1 8.514 151.2 8.5110 7.59 10.07 150.6 7.5485 110.7 180.2 9.0386 251.3 9.041 10.68 9.1248 168.4 9.110 15.32 6.4875 110.7 223.7 10.0108 301.3 10.0306 22.6 10.1171 19.2.3 10.4826 17.8 8.571.3<</td><td>87.7 5.6455 122.5 5.5938 103.8 5.5832 93.6 5.6069 86.1 4.1283 57.4 5.5619 103.9 6.1151 136.8 6.023 115.6 6.0711 103.0 6.1721 95.8 4.5213 65.2 6.5255 104.1 6.6290 153.2 6.5735 127.0 6.5882 113.5 6.610 113.4 5.6150 79.9 7.0629 140.2 7.6969 191.3 7.6326 154.4 7.5738 133.8 7.6479 122.3 6.1171 87.8 7.5466 140.2 7.6969 191.3 7.6326 154.4 7.5738 133.8 7.6479 122.3 6.1171 87.8 0.5871 16.501 9.5102 159.3 8.5523 227.7 8.5405 180.1 8.5471 154.2 8.5141 139.0 6.5887 110.7 9.0850 272.1 9.5283 275.9 9.589 211.0 9.5279 11.017 19.1 8.5873 128.0 10.5593 276.9 11.0112 359.2</td><td>87.7 5.6455 122.5 5.5938 103.8 5.5832 93.6 5.6069 86.1 4.1283 57.4 5.5019 73.3 103.9 6.1151 136.8 6.023 115.6 6.0711 103.0 6.1721 95.8 4.5213 65.2 6.525 81.3 104.1 6.6290 153.2 6.7035 127.0 6.582 113.5 6.610 113.4 5.6150 79.9 7.622 94.8 104.2 7.6969 191.3 7.6326 154.4 7.578 133.8 7.6479 122.3 6.1171 87.8 7.566 10.18 140.2 7.6969 191.3 7.6326 154.4 7.578 133.8 7.6479 122.3 6.1171 87.8 8.0372 10.018 159.3 8.552.2 227.7 8.5021 10.547 10.542 8.5141 139.0 6.9871 10.7 8.0503 147.2 14.11 17.20 16.513 20.40 11.598 20.6 9.0714 13.62 10.593 147.2 276.9 11.0112 359.2<td>87.7 5.6455 122.5 5.5938 103.8 5.5822 93.6 5.6069 86.1 4.1283 57.4 5.5619 73.3 5.0671 104.1 6.6290 153.2 6.5735 12.0 6.582 11.3 6.6201 103.8 4.9626 70.1 6.5514 87.5 6.132 104.1 6.6290 153.2 6.5735 12.0 6.582 13.3 6.6370 103.4 5.6150 79.9 7.0629 94.8 6.5506 114.2 7.0301 170.3 7.0527 139.1 7.070 123.3 7.1640 113.4 5.6150 79.9 7.0629 94.8 6.5506 140.2 7.0969 19.3 7.632 180.1 8.5347 154.2 8.5141 139.0 6.987 10.17 8.0102 17.8 8.131 153.2 8.532 27.7 8.5405 180.1 8.5147 154.2 8.0511 19.0 9.0281 14.18 9.046 7.83 10.17 8.573 12.7 10.0365 13.4 9.1103 9.224 12.57</td></td></t<> | 87.7 5.6455 122.5 5.5938 103.8 5.5832 93.6 5.6069 86.1 4.1283 103.9 6.1151 136.8 6.1023 115.6 6.0711 103.0 6.1721 95.8 4.5213 104.1 6.6290 153.2 6.5735 127.0 6.5882 113.5 6.6370 103.8 4.9626 118.2 7.1301 170.3 7.6567 19.1 7.0710 123.3 7.6409 113.4 5.6150 140.2 7.6969 191.3 7.6326 154.4 7.5738 133.8 7.6479 122.3 6.1171 140.3 8.0761 206.6 8.1030 167.4 8.0426 143.8 8.2358 133.6 6.5974 159.3 8.5532 227.7 8.5405 180.1 8.5347 154.2 8.5141 139.0 6.9887 212.1 9.583 215.3 9.0941 196.8 9.1248 168.4 9.110 150.6 7.5485 227.6 10.0108 301.3 10.0306 225.6 10.1171 192.3 < | 87.7 5.6455 12.5 5.5938 103.8 5.5832 93.6 5.6069 86.1 4.1283 57.4 103.9 6.1151 136.8 6.1023 115.6 6.0711 103.0 6.1721 95.8 4.5213 63.2 104.1 6.6290 153.2 6.5735 123.0 6.6370 123.3 7.1640 113.4 5.6150 79.9 140.2 7.6969 191.3 7.6326 154.4 7.5738 133.8 7.6479 122.3 6.1171 87.8 140.3 8.0761 20.6 8.1030 167.4 8.0426 143.8 8.2358 133.6 6.5974 95.4 159.3 8.5532 27.7 8.5405 180.1 8.514 151.2 8.5110 7.59 10.07 150.6 7.5485 110.7 180.2 9.0386 251.3 9.041 10.68 9.1248 168.4 9.110 15.32 6.4875 110.7 223.7 10.0108 301.3 10.0306 22.6 10.1171 19.2.3 10.4826 17.8 8.571.3< | 87.7 5.6455 122.5 5.5938 103.8 5.5832 93.6 5.6069 86.1 4.1283 57.4 5.5619 103.9 6.1151 136.8 6.023 115.6 6.0711 103.0 6.1721 95.8 4.5213 65.2 6.5255 104.1 6.6290 153.2 6.5735 127.0 6.5882 113.5 6.610 113.4 5.6150 79.9 7.0629 140.2 7.6969 191.3 7.6326 154.4 7.5738 133.8 7.6479 122.3 6.1171 87.8 7.5466 140.2 7.6969 191.3 7.6326 154.4 7.5738 133.8 7.6479 122.3 6.1171 87.8 0.5871 16.501 9.5102 159.3 8.5523 227.7 8.5405 180.1 8.5471 154.2 8.5141 139.0 6.5887 110.7 9.0850 272.1 9.5283 275.9 9.589 211.0 9.5279 11.017 19.1 8.5873 128.0 10.5593 276.9 11.0112 359.2 | 87.7 5.6455 122.5 5.5938 103.8 5.5832 93.6 5.6069 86.1 4.1283 57.4 5.5019 73.3 103.9 6.1151 136.8 6.023 115.6 6.0711 103.0 6.1721 95.8 4.5213 65.2 6.525 81.3 104.1 6.6290 153.2 6.7035 127.0 6.582 113.5 6.610 113.4 5.6150 79.9 7.622 94.8 104.2 7.6969 191.3 7.6326 154.4 7.578 133.8 7.6479 122.3 6.1171 87.8 7.566 10.18 140.2 7.6969 191.3 7.6326 154.4 7.578 133.8 7.6479 122.3 6.1171 87.8 8.0372 10.018 159.3 8.552.2 227.7 8.5021 10.547 10.542 8.5141 139.0 6.9871 10.7 8.0503 147.2 14.11 17.20 16.513 20.40 11.598 20.6 9.0714 13.62 10.593 147.2 276.9 11.0112 359.2 <td>87.7 5.6455 122.5 5.5938 103.8 5.5822 93.6 5.6069 86.1 4.1283 57.4 5.5619 73.3 5.0671 104.1 6.6290 153.2 6.5735 12.0 6.582 11.3 6.6201 103.8 4.9626 70.1 6.5514 87.5 6.132 104.1 6.6290 153.2 6.5735 12.0 6.582 13.3 6.6370 103.4 5.6150 79.9 7.0629 94.8 6.5506 114.2 7.0301 170.3 7.0527 139.1 7.070 123.3 7.1640 113.4 5.6150 79.9 7.0629 94.8 6.5506 140.2 7.0969 19.3 7.632 180.1 8.5347 154.2 8.5141 139.0 6.987 10.17 8.0102 17.8 8.131 153.2 8.532 27.7 8.5405 180.1 8.5147 154.2 8.0511 19.0 9.0281 14.18 9.046 7.83 10.17 8.573 12.7 10.0365 13.4 9.1103 9.224 12.57</td> | 87.7 5.6455 122.5 5.5938 103.8 5.5822 93.6 5.6069 86.1 4.1283 57.4 5.5619 73.3 5.0671 104.1 6.6290 153.2 6.5735 12.0 6.582 11.3 6.6201 103.8 4.9626 70.1 6.5514 87.5 6.132 104.1 6.6290 153.2 6.5735 12.0 6.582 13.3 6.6370 103.4 5.6150 79.9 7.0629 94.8 6.5506 114.2 7.0301 170.3 7.0527 139.1 7.070 123.3 7.1640 113.4 5.6150 79.9 7.0629 94.8 6.5506 140.2 7.0969 19.3 7.632 180.1 8.5347 154.2 8.5141 139.0 6.987 10.17 8.0102 17.8 8.131 153.2 8.532 27.7 8.5405 180.1 8.5147 154.2 8.0511 19.0 9.0281 14.18 9.046 7.83 10.17 8.573 12.7 10.0365 13.4 9.1103 9.224 12.57 |

| 19.4521 543.1 20.3140 457.3 19.4581 543.0 |
|--|
| |

| <i>T=</i> 28 | 0.63 K | <i>T</i> = 29 | 93.92 K | <i>T=</i> 31 | 3.63 K | T=33 | 33.21 K | T= 3 | 53.46 K | T=37 | 73.60 K | <i>T=</i> 39 | 95.72 K | <i>T</i> = 41 | 2.85 K |
|-----------------------|------------------------|-----------------------|------------------------------|---|------------------------|---|--------------------------|---|------------------|---|---|---|---|--|------------------------|
| U(T): | = 0.3K | υ(Τ) | = 0.2K | U(T): | = 0.07K | U(T) | = 0.09K | U(T): | = 0.06K | U(T |)= 0.1K | U(T)= | = 0.05K | υ(τ) | = 0.1K |
| U _{min} (ρ)= | 0.3 kg.m ⁻³ | U _{min} (ρ)= | 0.1 kg.m ⁻³ | <i>U_{min} (ρ</i>)= 0.1 kg.m ⁻³ | | <i>U_{min} (ρ</i>)= 0.1 kg.m ⁻³ | | <i>U_{min} (ρ</i>)= 0.1 kg.m ⁻³ | | <i>U_{min} (ρ</i>)= 0.1 kg.m ⁻³ | | <i>U_{min} (ρ</i>)= 0.5 kg.m ⁻³ | | <i>U_{min} (ρ)</i> = 0.2kg.m ⁻³ | |
| U _{max} (ρ)= | = 9 kg.m ⁻³ | U _{max} (ρ) | = 3 kg.m ⁻³ | U _{max} (ρ)= | 2.7 kg.m ⁻³ | U _{max} (ρ)= | = 2.5 kg.m ⁻³ | <i>U_{max} (ρ</i>)= 2 kg.m ⁻³ | | U _{max} (ρ) | <i>U_{max} (ρ</i>)= 2 kg.m ⁻³ | | <i>U_{max} (ρ</i>)= 7 kg.m ⁻³ | | = 4 kg.m ⁻³ |
| <i>p</i> /MPa | <i>p</i> /kg.m⁻³ | <i>p</i> /MPa | <i>ρ</i> /kg.m ⁻³ | <i>p</i> /MPa | <i>p</i> /kg.m⁻³ | <i>p</i> /MPa | <i>p</i> /kg.m⁻³ | <i>p</i> /MPa | <i>p</i> /kg.m⁻³ | <i>p</i> /MPa | ρ /kg.m -3 | <i>p</i> /MPa | <i>p</i> /kg.m⁻³ | <i>p</i> /MPa | <i>p</i> /kg.m⁻³ |
| 1.0219 | 17.2 | 1.0246 | 16.3 | 1.0472 | 15.3 | 1.0155 | 14.3 | 1.0444 | 13.6 | 1.0241 | 12.6 | 1.0653 | 12.8 | 1.0441 | 11.7 |
| 1.3394 | 22.9 | 1.2331 | 19.7 | 1.2643 | 18.7 | 1.2265 | 17.3 | 1.2764 | 16.8 | 1.2614 | 15.6 | 1.2743 | 15.3 | 1.2864 | 14.5 |
| 1.6537 | 28.7 | 1.5047 | 24.3 | 1.5056 | 22.4 | 1.5333 | 21.6 | 1.5315 | 20.2 | 1.5458 | 19.2 | 1.5488 | 18.6 | 1.5657 | 17.4 |
| 2.0153 | 35.2 | 2.0222 | 33.0 | 2.0467 | 30.8 | 2.0282 | 28.9 | 2.0277 | 26.9 | 2.0885 | 26.0 | 2.0313 | 24.5 | 2.0840 | 23.4 |
| 2.5069 | 44.6 | 2.5310 | 41.9 | 2.6601 | 40.5 | 2.5609 | 36.6 | 2.5469 | 34.0 | 2.5646 | 32.0 | 2.5585 | 31.0 | 2.5089 | 28.1 |
| 3.0256 | 54.6 | 3.0318 | 50.9 | 2.6690 | 40.6 | 3.0575 | 43.9 | 3.0411 | 40.8 | 3.5445 | 44.8 | 3.0501 | 37.0 | 3.0522 | 34.3 |
| 3.5492 | 64.9 | 3.5266 | 60.0 | 3.0530 | 46.8 | 3.5308 | 51.1 | 3.5362 | 47.7 | 4.0720 | 51.8 | 3.5160 | 42.8 | 3.5102 | 39.7 |
| 4.0264 | 75.1 | 4.1454 | 71.7 | 3.5421 | 54.9 | 4.0576 | 59.4 | 4.0019 | 54.3 | 4.5326 | 57.8 | 4.0235 | 49.1 | 3.5129 | 39.7 |
| 4.5352 | 86.3 | 4.7065 | 82.7 | 4.0055 | 62.7 | 4.5343 | 67.0 | 4.5310 | 61.9 | 5.0571 | 64.8 | 4.5348 | 55.6 | 4.0658 | 46.1 |
| 5.0437 | 97.6 | 5.2948 | 94.6 | 4.5119 | 71.3 | 5.0226 | 75.5 | 5.0639 | 69.6 | 5.6110 | 72.2 | 5.0142 | 61.5 | 4.5342 | 51.5 |
| 5.5936 | 110.5 | 6.1200 | 112.1 | 5.0869 | 81.4 | 5.6148 | 85.6 | 5.6206 | 77.7 | 6.5922 | 85.5 | 5.6212 | 69.4 | 5.0091 | 57.1 |
| 6.0780 | 122.1 | 6.8166 | 127.4 | 5.5060 | 88.9 | 6.1091 | 93.1 | 6.0908 | 84.7 | 7.0975 | 92.4 | 6.1170 | 75.7 | 5.5898 | 63.9 |
| 6.5663 | 134.3 | 7.2607 | 137.5 | 6.1028 | 99.8 | 6.5675 | 100.4 | 6.6584 | 93.2 | 7.5801 | 99.0 | 6.5478 | 81.2 | 6.1112 | 70.1 |
| 6.9954 | 145.9 | 8.0523 | 156.1 | 6.1485 | 100.6 | 7.1151 | 109.5 | 7.1090 | 100.1 | 8.0887 | 106.1 | 7.1777 | 89.4 | 6.1177 | 70.2 |
| 7.5527 | 161.2 | 8.5833 | 169.2 | 6.1635 | 100.9 | 7.5868 | 117.5 | 7.6165 | 107.9 | 8.5637 | 112.8 | 7.5727 | 94.5 | 6.5145 | 74.8 |
| 8.0253 | 174.1 | 9.4241 | 190.6 | 6.5114 | 107.3 | 8.0747 | 126.1 | 8.1279 | 115.6 | 9.0477 | 119.6 | 8.0988 | 101.3 | 6.5351 | 75.1 |

Table 4: Experimental isothermal density data for $CO_2 + O_2$ binary system (mixture 2:0.517/0.483) and expanded uncertainties (k=2):.U(p)=0.0003 MPa if P<5 MPa and U(p)=0.0005 MPa if P>5 MPa

| 8.6304 | 192.0 | 10.1205 | 208.9 | 7.1026 | 118.6 | 8.5662 | 134.7 | 8.5896 | 122.8 | 9.5688 | 126.9 | 8.5463 | 107.2 | 7.0876 | 81.6 |
|---------|-------|---------|-------|---------|-------|---------|-------|---------|-------|---------|-------|---------|-------|---------|-------|
| 8.6246 | 192.2 | 11.5615 | 248.2 | 7.1133 | 118.8 | 9.0788 | 143.9 | 9.1311 | 131.4 | 10.0544 | 133.9 | 9.0976 | 114.3 | 7.5998 | 87.8 |
| 9.0663 | 205.8 | 11.5565 | 248.4 | 7.6008 | 128.2 | 9.5489 | 152.3 | 10.0255 | 145.6 | 11.0624 | 148.2 | 9.5775 | 120.7 | 8.0564 | 93.3 |
| 9.6689 | 224.2 | 12.0924 | 263.5 | 8.1760 | 139.8 | 10.0527 | 161.3 | 11.0868 | 162.4 | 12.0623 | 162.5 | 10.1030 | 127.6 | 8.5614 | 99.3 |
| 10.0351 | 235.6 | 12.0880 | 263.5 | 8.2646 | 141.6 | 10.5497 | 170.4 | 12.0187 | 177.5 | 13.0453 | 176.6 | 11.0325 | 140.0 | 8.5748 | 99.4 |
| 11.0633 | 269.8 | 13.2030 | 295.6 | 9.5421 | 167.7 | 11.0536 | 179.6 | 13.0730 | 194.8 | 13.9880 | 190.2 | 12.1180 | 154.3 | 9.0691 | 105.4 |
| 11.0517 | 270.4 | 13.1990 | 295.9 | 10.0591 | 178.4 | 11.5643 | 189.0 | 13.0725 | 194.8 | 14.8730 | 202.6 | 13.0650 | 167.0 | 9.5479 | 111.2 |
| 11.9929 | 303.1 | 14.0458 | 319.4 | 11.0860 | 200.7 | 12.0412 | 198.5 | 14.0107 | 210.2 | 16.0800 | 220.5 | 14.0217 | 179.8 | 10.0528 | 117.3 |
| 13.0339 | 340.0 | 14.0378 | 319.5 | 12.1605 | 224.4 | 12.5159 | 207.7 | 15.0277 | 226.9 | 16.0822 | 220.6 | 15.1979 | 195.4 | 10.8987 | 127.6 |
| 14.0656 | 376.6 | 15.0380 | 348.4 | 13.0074 | 243.4 | 13.0458 | 217.8 | 15.9847 | 243.0 | 17.0522 | 235.1 | 16.2579 | 209.6 | 12.1664 | 142.7 |
| 15.0294 | 410.6 | 15.0341 | 348.7 | 14.316 | 271.7 | 13.5555 | 227.5 | 17.0015 | 259.8 | 17.0555 | 235.1 | 17.0434 | 220.2 | 13.0663 | 153.5 |
| 16.2689 | 449.0 | 16.6414 | 392.3 | 14.9472 | 288.2 | 13.9996 | 236.0 | 18.0245 | 276.5 | 17.8714 | 247.1 | 18.1289 | 234.7 | 14.1484 | 166.9 |
| 16.2619 | 449.5 | 16.6354 | 392.7 | 15.9882 | 311.6 | 14.5189 | 245.6 | 18.9421 | 291.1 | 19.0095 | 263.6 | 19.3526 | 250.7 | 16.4731 | 195.5 |
| 16.9518 | 468.7 | 17.9488 | 426.4 | 16.1772 | 315.8 | 15.0036 | 254.7 | 20.3158 | 312.6 | 19.0090 | 263.6 | 20.2032 | 261.7 | 17.0456 | 202.3 |
| 16.9476 | 468.9 | 17.9420 | 426.8 | 17.4641 | 344.8 | 15.9818 | 273.4 | | | 20.0154 | 277.9 | | | 18.4366 | 218.7 |
| 18.5980 | 510.7 | 19.1108 | 456.3 | 18.8837 | 375.4 | 16.9748 | 292.6 | | | | | | | 20.0959 | 238.3 |
| 18.5864 | 511.2 | 20.1976 | 480.4 | 20.1692 | 401.9 | 18.0141 | 312.7 | | | | | | | | |
| 20.3276 | 553.1 | | | 20.1674 | 401.9 | 19.0085 | 331.1 | | | | | | | | |
| | | | | | | 19.9326 | 348.1 | | | | | | | | |
| | | | | | | 20.2304 | 353.8 | | | | | | | | |
| | | | | | | | | | | | | | | | |

| <i>T</i> =279.0 | 05 K | T = 293 | 3.31 K | <i>T</i> =315.0 | 06 K | <i>T</i> =333 | .25 K | <i>T</i> = 353 | 3.62 K | <i>T</i> =374 | 1.23 K | <i>T</i> =394 | 4.15 K | <i>T</i> = 414 | 4.31 K | | |
|--------------------------|-----------------------|----------------|------------------------|--------------------------------|----------------------------------|--------------------------------|----------------------------------|-------------------------------|----------------------------------|-------------------------------|-----------------------------|----------------|----------------------------------|----------------|----------------------------------|---------------|--|
| <i>U</i> (<i>T</i>)= 0 |).1 K | U(T)= | 0.09K | <i>U</i> (<i>T</i>)= 0 | .07К | U(T)= | 0.04K | U(T)= | 0.03K | U(T)= | 0.07K | U(T)= | 0.03K | U(T)= | 0.02K | | |
| Umin(ρ)= 0. | .3 kg.m ⁻³ | Umin (ρ)= | 0.2 kg.m ⁻³ | Umin (ρ)= 0 | lmin (ρ)= 0.1 kg.m ⁻³ | | kg.m | | | - | [ρ)= 0.1 m ⁻³ | Umin (j kg. | | Umin (j kg. | ρ)= 0.1 m ⁻³ | Umin 0.1kg | |
| Umax(ρ)= 1 | l 3 kg.m ⁻³ | Umax(ρ)= | 9 kg.m- ³ | Umax (ρ)= 4 kg.m ⁻³ | | Umax (ρ)= 4 kg.m ⁻³ | | Umax (ρ)= 3 kg.m ⁻ | | Umax (ρ)= 4 kg.m ⁻ | | Umax (ρ)= 2.5 | | Umax (ρ)= 2.5 | | | |
| | | | | | | omux (pj- | - 4 K y .III | ŝ | 3 | ŝ | 3 | kg. | m ⁻³ | kg. | m ⁻³ | | |
| <i>р</i> /МРа | ho/kg.m ⁻³ | <i>p</i> /MPa | <i>p</i> /kg.m⁻³ | <i>р</i> /МРа | ∕م/kg.m ً ₃ | <i>p</i> /MPa | <i>⊳</i> /kg.m ⁻ ₃ | <i>p</i> /MPa | <i>∕</i> /kg.m ⁻ ₃ | <i>p</i> /MPa | p /kg.m 3 | <i>p</i> /MPa | <i>ρ</i> /kg.m ⁻ ³ | <i>р</i> /МРа | <i>ہ</i> ∕kg.m ⁻ ₃ | | |
| Vapor | Vapor phase | | phase | 1.0407 | 17.5 | 1.0219 | 16.2 | 1.0073 | 14.9 | 1.0273 | 14.5 | 1.0665 | 14.1 | 1.0140 | 12.7 | | |
| 1.0416 | 20.4 | 1.0043 | 18.6 | 1.2437 | 21.0 | 1.2800 | 20.4 | 1.5203 | 22.9 | 1.5180 | 21.6 | 1.2007 | 15.8 | 1.5137 | 19.1 | | |
| 1.2633 | 25.1 | 1.2769 | 24.0 | 1.5758 | 27.0 | 1.5362 | 24.7 | 2.0373 | 31.1 | 2.0810 | 29.9 | 1.4843 | 19.7 | 2.0358 | 25.9 | | |
| 1.5048 | 30.5 | 1.5412 | 29.3 | 1.9996 | 34.9 | 2.0297 | 33.1 | 2.5328 | 39.1 | 2.5194 | 36.5 | 2.0318 | 27.1 | 2.5355 | 32.4 | | |
| 2.0163 | 42.2 | 2.0404 | 40.0 | 2.5358 | 45.3 | 2.5422 | 42.2 | 3.1299 | 49.2 | 2.9868 | 43.8 | 2.4654 | 33.2 | 3.0494 | 39.3 | | |
| 2.5130 | 53.7 | 2.5863 | 52.2 | 3.0392 | 55.4 | 3.0561 | 51.7 | 3.5407 | 56.2 | 3.5699 | 53.1 | 3.0207 | 41.0 | 3.5748 | 46.3 | | |
| 3.0151 | 68.2 | 3.0629 | 63.6 | 3.5599 | 66.4 | 3.5237 | 60.6 | 4.0393 | 65.0 | 4.0447 | 61.9 | 3.5575 | 48.8 | 4.0597 | 52.9 | | |
| 3.2625 | 76.1 | 3.5193 | 75.2 | 4.0532 | 77.6 | 4.0380 | 70.8 | 4.5088 | 73.5 | 4.5060 | 71.0 | 3.9505 | 54.6 | 4.0584 | 52.9 | | |
| 3.5074 | 84.8 | 4.0205 | 89.6 | 4.5274 | 88.9 | 4.6668 | 83.8 | 5.0562 | 83.8 | 5.0295 | 78.5 | 4.5499 | 63.5 | 4.5645 | 60.0 | | |
| 3.7587 | 92.8 | 4.5284 | 104.9 | 5.1645 | 105.1 | 5.0349 | 91.7 | 5.7330 | 97.0 | 5.5493 | 86.4 | 5.0643 | 71.3 | 5.0419 | 66.6 | | |
| 4.1541 | 106.1 | 5.0349 | 122.0 | 5.5868 | 116.7 | 5.5930 | 104.3 | 6.0705 | 103.1 | 6.1195 | 96.4 | 6.0782 | 87.1 | 5.6518 | 75.3 | | |
| 4.2843 | 110.7 | 5.6098 | 144.6 | 6.1369 | 132.4 | 6.1099 | 116.4 | 6.6522 | 115.1 | 6.1232 | 96.4 | 6.5320 | 94.3 | 6.0878 | 81.6 | | |
| 4.4095 | 115.6 | 6.0892 | 166.3 | 6.6193 | 147.5 | 6.6518 | 129.8 | 7.0612 | 124.4 | 6.6065 | 105.2 | 7.0752 | 103.1 | 6.7675 | 91.3 | | |

 Table 5: Experimental isothermal density data for CO2 +O2 binary system (mixture 3: 0.872/0.128) and expanded uncertainties (k=2): U(p)=0.0003 MPa if P<5 MPa and U(p)=0.0005 MPa if P>5 MPa. Italic grey –shaded values correspond to possible metastable states.

16

| 4.5645 | 122.5 | 6.6721 | 198.5 | 7.0621 | 162.4 | 6.6534 | 129.8 | 7.5756 | 136.4 | 7.0261 | 112.9 | 7.5136 | 110.4 | 8.1022 | 111.2 |
|---------|-------|---------------------|--------|---------|-------|---------|-------|---------|-------|---------|-------|---------|-------|---------|-------|
| 4.6561 | 127.0 | 6.9584 | 217.6 | 7.5584 | 180.4 | 7.0752 | 140.7 | 7.9620 | 145.4 | 7.5889 | 123.3 | 8.0078 | 118.6 | 8.4669 | 116.9 |
| 4.7489 | 131.5 | 7.2267 | 240.7 | 8.0728 | 200.8 | 7.0789 | 140.8 | 8.5421 | 157.1 | 8.0379 | 131.8 | 8.0843 | 119.9 | 9.2081 | 128.4 |
| 4.9287 | 143.3 | 7.3480 | 253.3 | 8.0775 | 200.9 | 7.5828 | 154.5 | 9.0142 | 166.6 | 8.5729 | 142.1 | 8.4884 | 126.8 | 10.2145 | 143.4 |
| 5.0117 | 148.8 | 7.4496 | 267.7 | 8.5480 | 221.5 | 8.0965 | 168.9 | 9.5589 | 179.7 | 9.0370 | 151.4 | 8.5278 | 127.4 | 11.2972 | 161.0 |
| 5.1070 | 157.2 | 7.5519 | 288.0 | 9.0717 | 247.1 | 8.5662 | 183.1 | 10.0558 | 192.0 | 10.0876 | 173.0 | 8.9956 | 135.5 | 11.9586 | 171.9 |
| 5.2149 | 167.2 | 7.6842 | 316.2 | 9.5412 | 272.3 | 8.5678 | 183.2 | 10.7222 | 210.8 | 10.4917 | 181.5 | 9.0607 | 136.6 | 12.9289 | 189.1 |
| 5.3002 | 172.7 | 7.8201 | 322.8 | 9.9982 | 298.6 | 9.0560 | 198.4 | 11.4360 | 232.6 | 11.0366 | 193.1 | 9.4928 | 144.2 | 13.8057 | 203.8 |
| 5.3906 | 177.8 | 7.9261 | 335.4 | 10.2212 | 315.2 | 9.2307 | 203.9 | 12.0510 | 252.9 | 11.9161 | 212.7 | 9.5248 | 145.1 | 14.7433 | 219.5 |
| 5.4920 | 186.0 | 8.0564 | 347.0 | 10.6028 | 335.6 | 9.5275 | 214.1 | 12.7049 | 273.9 | 12.9049 | 235.1 | 10.0376 | 154.1 | 16.1194 | 242.5 |
| 5.5824 | 200.7 | 8.2371 | 389.9 | 10.6898 | 347.8 | 9.5288 | 214.2 | 13.5401 | 294.5 | 14.0828 | 262.8 | 10.5522 | 163.4 | 17.5173 | 266.3 |
| 5.7402 | 223.4 | 8.3445 | 407.1 | 11.1620 | 372.0 | 9.7922 | 223.3 | 13.9400 | 304.6 | 14.9868 | 284.5 | 11.0513 | 172.6 | 18.9761 | 290.9 |
| 5.8086 | 225.2 | 8.4536 | 419.9 | 11.7107 | 412.0 | 9.7998 | 223.5 | 13.9358 | 304.8 | 16.0138 | 309.0 | 11.6063 | 182.9 | 20.0204 | 308.6 |
| 5.9850 | 591.8 | 8.5411 | 438.2 | 12.0508 | 435.8 | 10.0180 | 231.2 | 14.9049 | 330.9 | 16.9216 | 330.6 | 12.1181 | 192.6 | | |
| 6.1056 | 613.0 | 8.6407 | 465.0 | 12.4275 | 465.9 | 10.2597 | 239.7 | 16.1022 | 367.7 | 16.9188 | 330.8 | 12.5181 | 200.2 | | |
| 6.5946 | 698.3 | 8.7582 | 506.2 | 12.8458 | 491.0 | 10.5548 | 250.6 | 16.9052 | 393.3 | 18.0110 | 356.3 | 12.9645 | 208.8 | | |
| 7.1041 | 712.4 | 8.9342 | 527.1 | 13.5490 | 532.0 | 11.0228 | 268.2 | 18.2172 | 432.5 | 18.8901 | 376.3 | 14.1039 | 231.0 | | |
| 7.9046 | 760.2 | 9.5655 | 9.1884 | 553.1 | 558.4 | 11.4899 | 287.1 | 18.1943 | 433.4 | 18.8743 | 376.5 | 15.0024 | 248.1 | | |
| 7.9152 | 760.7 | 9.5655 | 590.2 | 15.1136 | 593.3 | 12.0560 | 309.8 | 18.9987 | 458.0 | 20.0624 | 403.0 | 15.0023 | 248.1 | | |
| Liquid | phase | Liquid _] | phase | 16.0609 | 625.0 | 12.3828 | 326.2 | 20.1842 | 490.7 | | | 15.9709 | 267.1 | | |
| 8.9179 | 785.7 | 10.0875 | 634.7 | 17.0546 | 651.5 | 12.9982 | 349.8 | | | | | 17.1688 | 290.7 | | |
| 8.9302 | 786.0 | 11.0317 | 680.8 | 18.1689 | 677.6 | 13.4962 | 375.2 | | | | | 18.6716 | 320.1 | | |
| 9.5588 | 798.3 | 12.0270 | 716.9 | 19.2425 | 697.4 | 13.9740 | 391.5 | | | | | 20.2201 | 350.2 | | |
| 9.9407 | 807.3 | 12.8227 | 737.6 | 20.4052 | 716.7 | 14.4890 | 418.9 | | | | | 20.2215 | 350.4 | | |
| 10.9404 | 823.2 | 13.8256 | 758.5 | | | 15.2235 | 444.0 | | | | | | | | |
| 12.1374 | 838.5 | 15.0309 | 779.0 | | | 15.6111 | 459.6 | | | | | | | | |
| 12.6650 | 843.9 | 15.0396 | 779.0 | | | 16.1478 | 480.1 | | | | | | | | |
| 13.0291 | 850.0 | 16.0513 | 794.6 | | | 16.8926 | 505.5 | | | | | | | | |
| 14.5011 | 864.8 | 16.7640 | 803.4 | | | 17.9419 | 539.0 | | | | | | | | |
| 15.4452 | 873.2 | 18.0263 | 818.7 | | | 18.9661 | 569.3 | | | | | | | | |
| 16.8885 | 885.7 | 18.4149 | 822.9 | | | 20.2278 | 600.3 | | | | | | | | |
| | | | | | | | | | | | | | | | |

| 17.9250 | 894.2 | 19.4981 | 833.5 |
|---------|-------|---------|-------|
| 17.9341 | 894.4 | 20.1334 | 838.0 |
| 19.0671 | 902.2 | 20.1539 | 837.1 |
| 19.8930 | 906.4 | | |
| 20.3845 | 910.7 | | |
| | | | |

3. Correlation and discussions

3.1. Development of PR EoS

We have used a cubic equation of state to compare its density predictions with the experimental data. Cubic equations of state are often used for the design of underground gas reservoirs as they are very easy to solve. The critical temperatures (T_c) and pressures (P_c) and acentric factors (ω) for pure CO₂ and O₂, which are collected from Simulis thermodynamic software (from Prosim, Toulouse, France), are provided in Table 6.

 Table 6. Critical properties and acentric factors for Carbone dioxide and Oxygen pure components (Source Simulis thermodynamic software)

| Component | Т _с /К | P _c /bar | Acentric factor $\boldsymbol{\omega}$ | | |
|-----------------|-------------------|---------------------|---------------------------------------|--|--|
| CO ₂ | 304.21 | 73.83 | 0.223621 | | |
| O2 | 154.58 | 50.43 | 0.0221798 | | |

In order to have the best representation of the phase diagrams, we have considered the Peng-Robinson Equation of State¹⁶ (Eq. 3) with the Wong Sandler Mixing rules¹⁷ (Eqs. 4 and 5) involving the NRTL activity coefficient model¹⁸ (Eq. 6). Indeed, as O_2 is a cryogenic component, the phase diagram has the particularity to have a mixture critical point. Cubic EoS have some difficulties to represent accurately the equilibrium properties close to the mixture critical point.

$$\left(P + \frac{a\alpha(T)}{v^2 + 2vb - b^2}\right)(v - b) = RT$$
(3)

$$b = \frac{\sum_{i} \sum_{j} \left(b - \frac{a}{RT} \right)_{ij}}{1 - \left(\frac{\sum_{i} x_i \frac{a_i}{b_i}}{RT} + \frac{g_{\gamma}^{E}}{CRT} \right)}$$
(4)

with *C*=ln(1/2)

$$b - \frac{a}{RT} = \sum_{i} \sum_{j} x_{i} x_{j} \left(b - \frac{a}{RT} \right)_{ij} \text{ with } \left(b - \frac{a}{RT} \right)_{ij} = \frac{1}{2} \left[\left(b - \frac{a}{RT} \right)_{i} + \left(b - \frac{a}{RT} \right)_{j} \right] \left(1 - k_{ij} \right)$$
(5)
$$g_{\gamma}^{E} = \sum_{i} x_{i} \sum_{j} \frac{x_{j} exp \left(-\alpha_{ij} \frac{C_{ji}}{RT} \right)}{\sum_{k} exp \left(-\alpha_{ik} \frac{C_{ki}}{RT} \right)} C_{ji}$$
(6)

with $C_{ii}=0$. The value of the non-randomness parameters, α_{ij} , is equal to 0.1. Note that α_{ij} is different from $\alpha(T)$ which is the alpha function of the PR EoS.

In order to adjust the binary interaction parameters (C_{ij} and k_{ij}), we have considered a database of six references presented in Table 7. As all the systems present a mixture critical point, we have just considered an objective function of the bubble pressure (Eq. 7).

$$Fobj = \sum_{i}^{Ndata} \left(\frac{p_{exp} - p_{cal}}{p_{exp}} \right)^2 \tag{7}$$

All the data were used to fit the binary interaction parameters. We did not consider any temperature dependency of each binary interaction parameter. The obtained values are $C_{12} = 479 \text{ J.mol}^{-1}$, $C_{21} = -216 \text{ J.mol}^{-1}$ and $k_{12} = 0.2078$. The performance of the model was assessed by means of the following relative deviations, *AAD U* and *BIAS U*, which are expressed as:

$$AAD \ U = \frac{1}{N} \sum_{i=1}^{N} \frac{|u_{i,exp} - u_{i,cal}|}{u_{i,exp}}$$
(8)

$$BIAS \ U = \frac{1}{N} \sum_{i=1}^{N} \frac{(U_{i,exp} - U_{i,cal})}{U_{i,exp}}$$
(9)

where *U* is the pressure (*p*) or the vapor composition (y_I) and *N* is the number of experimental measurements. Results are presented in Table 8 and Figure 3. As can be seen, when the temperature approaches the critical temperature of CO₂, the model has some difficulties to represent the equilibrium properties. In order to improve the prediction of the phase diagram, we can consider temperature dependent binary interaction parameters, but it is not judicious for density prediction at temperatures higher than the critical temperature of CO₂.

| Reference | Type of Data | Temperatures | | |
|--|--------------|-----------------------------------|--|--|
| Fredenslund and Sather 1970 ¹⁹ | pTxy | 263.15, 273.15 and 283.15 | | |
| Kaminishi and Toriumi 1966 ²⁰ | pTxy | 253.15, 273.15, 288.15 and 298.15 | | |
| Muirbrook and Prausnitz 1965 ²¹ | pTxy | 273.15 | | |
| Zenner and Dana 1963 ²² | pTxy | 273.15 | | |
| Lasala et al. 2016 ²³ | pTxy | 273.15, 288.15 and 298.15 | | |
| Westman et al. 2016 ²⁴ | pTxy | 273.09 and 293.08 | | |

Table 7 : Summary of vapor liquid equilibrium data of the binary system $CO_2 + O_2$.

Table 8: Values of *BIAS*, and *AAD* of pressure and vapor compositions for the different sets of data.

| Reference | <i>т/</i> к | BIAS p/% | BIAS y/% | AAD p/% | AAD y/% |
|---|-------------|-----------|-----------------|-----------------|------------|
| | 263.15 | 6.1 | -1.6 | 6.1 | 2.5 |
| Fredenslund and Sather 1970 ¹⁹ | 273.15 | 4.8 | -1.7 | 4.8 | 2.3 |
| | 283.15 | 8.5 | -3.7 | 8.5 | 3.7 |
| | 253.15 | 6.9 | -7.6 | 7.8 | 7.6 |
| $V_{1} = 10000000000000000000000000000000000$ | 273.15 | 6.3 | -4.4 | 6.3 | 4.4 |
| Kaminishi and Toriumi 1966 ²⁰ | 288.15 | 5.6 | -4.2 | 5.6 | 4.2 |
| | 298.15 | 3.5 | -2.0 | 3.5 | 2.0 |
| Muirbrook and Prausnitz 1965 ²¹ | 273.15 | 5.7 | -1.8 | 5.7 | 3.4 |
| Zenner and Dana 1963 ²² | 273.15 | 4.6 | -4.5 | 5.8 | 4.7 |
| | 273.15 | 12.6 | -3.8 | 12.6 | 3.8 |
| Lasala et al. 2016 ²³ | 288.15 | 6.4 | -2.8 | 6.4 | 2.8 |
| | 298.15 | Calculati | on failed close | to mixture crit | ical point |
| W | 273.09 | 9.8 | -3.3 | 9.8 | 3.9 |
| Westman et al. 2016 ²⁴ | 293.08 | 2.1 | -1.2 | 2.1 | 1.2 |

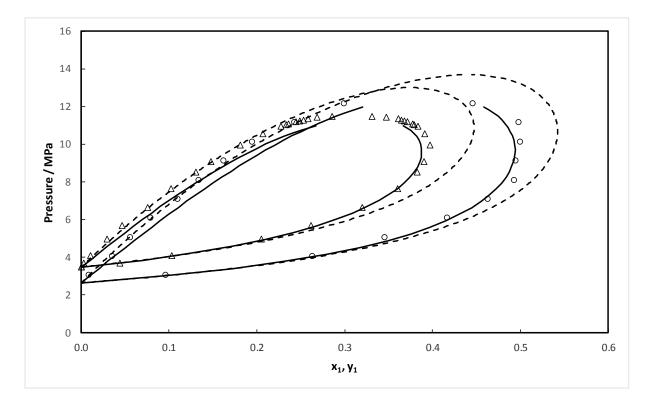
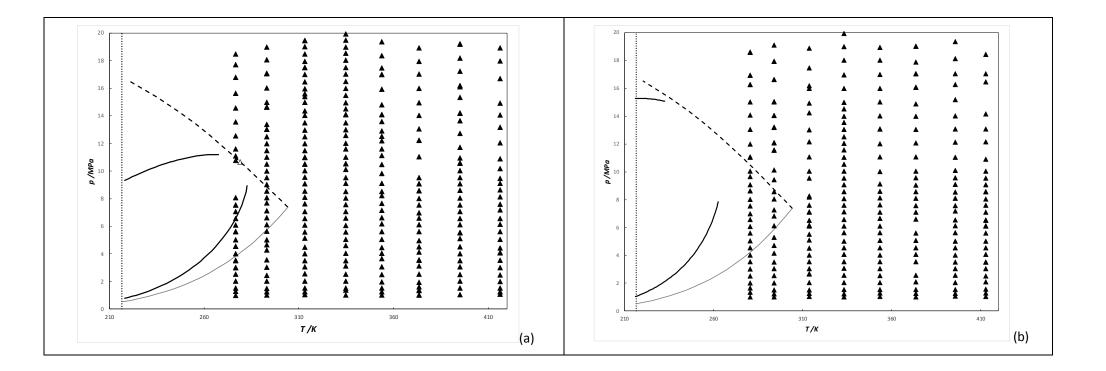


Figure 3 : Vapor – Liquid equilibrium isotherms for O₂ (1) + CO₂ (2) binary system: (Δ): 273.09 K from Westman et al.²⁴, (o), 263.15 K from Fredenslund and Sather¹⁹. Solid line: Peng Robinson EoS model, Dashed line: EoS-CG (Gernert and Span⁸) EoS model.

PT envelopes of the three mixtures (see Table 2) are predicted using our thermodynamic model and plotted in Figure 4. In this figure, we have also plotted the *PT* data of each system corresponding to the measured densities. According to Figure 4, we can observe that few density data were determined in the vapor-liquid region. Probably for these data, we are in a metastable state (mixture 3, T=279.05 and 293.31 K, mixture 1, T=276.59 K). These data are mentioned in Tables 3 and 5.



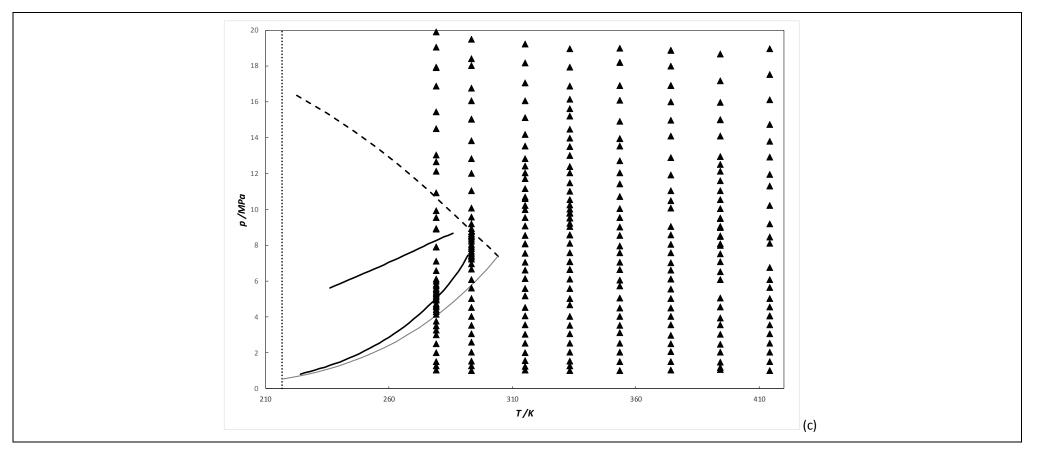


Figure 4: Pressure Temperature envelope of the CO₂-O₂ binary system calculated using Peng Robinson EoS (compositions listed in Table 2) showing the experimental points measured (▲). (a): Mixture 1, (b): mixture 2, (c): Mixture 3. Grey solid line: Pure CO₂ vapor pressure. Bold dashed line: mixture critical points line.

3.2. Comparison with experimental density data

The PR EoS previously developed is used to predict the experimental data. Table 9 summarizes the *AAD* (Eq. 10) and Maximum Absolute Deviation (*MAD*) in the gas, liquid and supercritical regions. The results (pressure *vs.* molar volume and compressibility factor) for the different mixtures are presented in Figures 5 to 7.

$$AAD (\%) = N^{-1} \sum_{i=1}^{N} (|\rho_{Exp.} - \rho_{Model}| / \rho_{Exp.}) \times 100$$
(10)

As it can be seen, the cubic EoS represents the experimental data with satisfactory deviations. As the compressibility factor tends to 1 when the pressure tends to 0 (ideal gas law), it is possible to evaluate the second virial coefficient of the $CO_2 - O_2$ binary mixture from the

$$Z = 1 + \frac{BP}{RT}$$

measured compressibility factor. Indeed, for low to moderate pressure. It is also a good test to evaluate the consistency of the data at low pressure. In addition, we can observe that the maximum of deviation occurs for the low-pressure measurements (p < 1.5 MPa due to VTD precision) and close to bubble or dew points (possible metastable states). As the compressibility depends on the temperature, the density and the pressure, the uncertainties of the compressibility are therefore expressed using Eq. (11). It can be observed that the compressibility factor "concentrates" all the uncertainties of the measurements. The average value of u(Z)/Z is around 5%.

$$u(Z) = Z_{\sqrt{\left(\frac{u(\rho)}{\rho}\right)^2 + \left(\frac{u(T)}{T}\right)^2 + \left(\frac{u(P)}{P}\right)^2}}$$
(11)

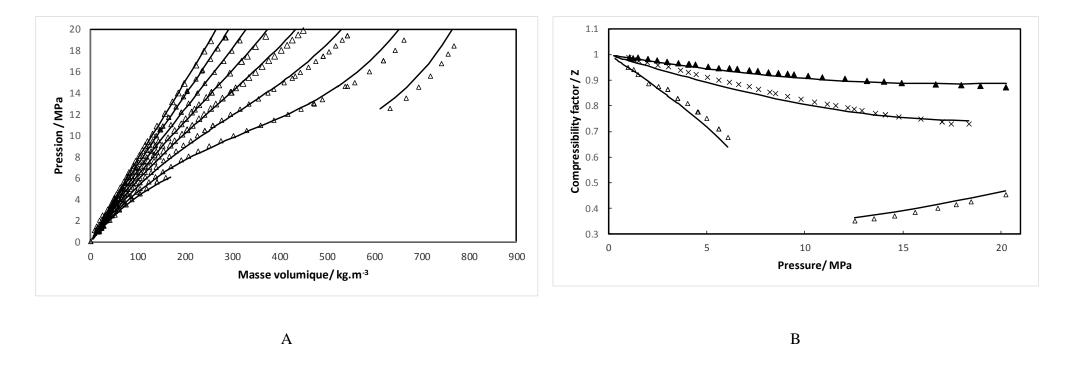


Figure 5: A: Pressure as a function of molar density for the O₂ + CO₂ (mixture 1: 0.274/0.726) binary system. B: Compressibility factor as a function of pressure (Δ): 276.59 K, (×): 353.78 K, (▲):416.38 K. Solid line: Peng Robinson EoS with Wong Sandler mixing rules and NRTL Activity coefficient model.

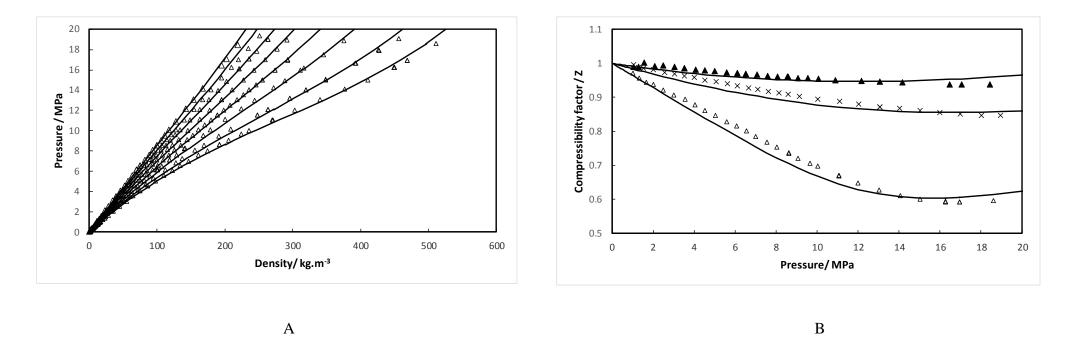
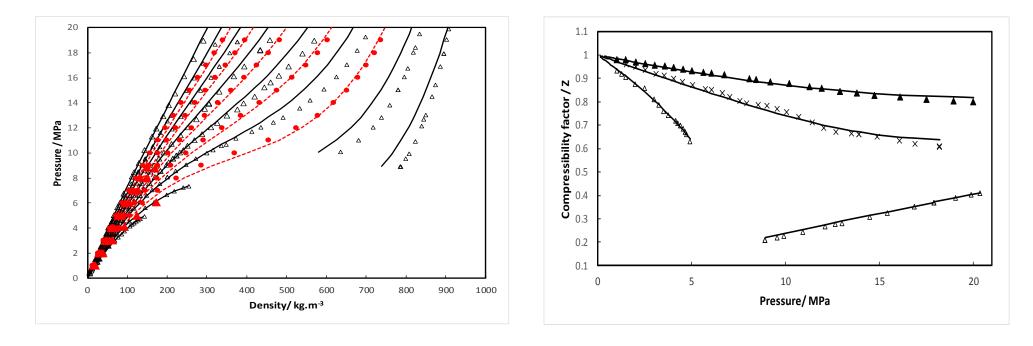
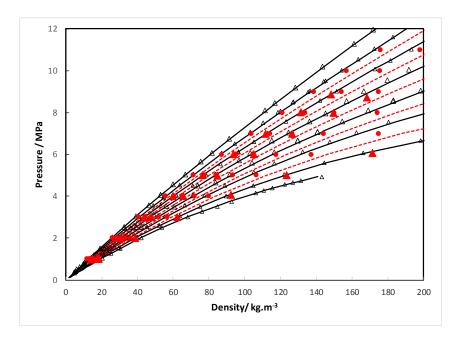


Figure 6: A: Pressure as a function of molar density for the O₂ + CO₂ (mixture 2: 0.483/0.517) binary system. B: Compressibility factor as a function of pressure (Δ): 280.63 K, (×): 353.46 K, (▲):412.85 K. Solid line: Peng Robinson EoS with Wong Sandler mixing rules and NRTL Activity coefficient model.



А





С

Figure 7: A: Pressure as a function of molar density for the $O_2 + CO_2$ (mixture 3: 0.128/0.872) binary system (C: zoom in the low pressure region). (Δ): this work. (•): Mantovani et al.⁷, (\blacktriangle): Lozano-Martin et al.⁵ B: Compressibility factor as a function of pressure (Δ): 279.05 K, (\times): 353.62 K, (\bigstar):414.31 K. Solid and dashed line: Peng Robinson EoS with Wong Sandler mixing rules and NRTL Activity coefficient model.

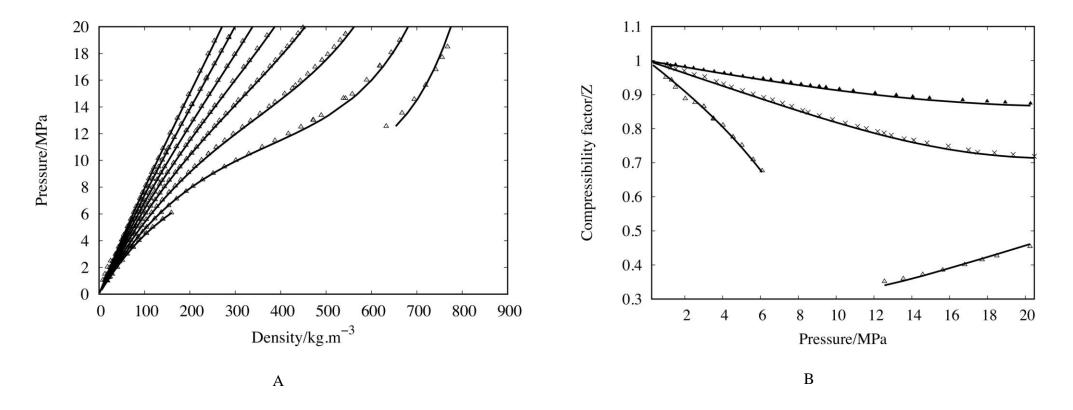


Figure 8: A: Pressure as a function of density for the CO₂ + O₂ (mixture 1: 0.726/0.274) binary system. B: Compressibility factor as a function of pressure (Δ): 276. 50 K, (×): 353.78 K, (▲): 416.38 K. Solid line: EOS-CG.

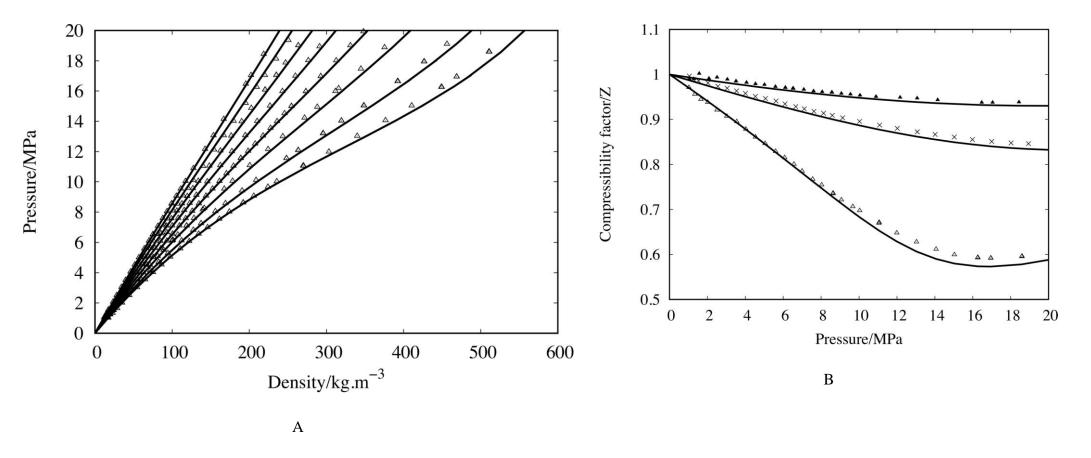
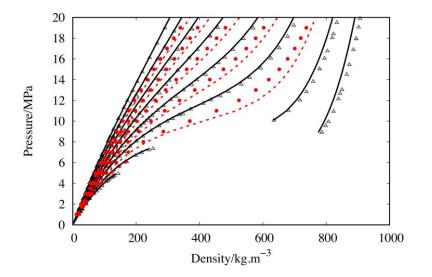
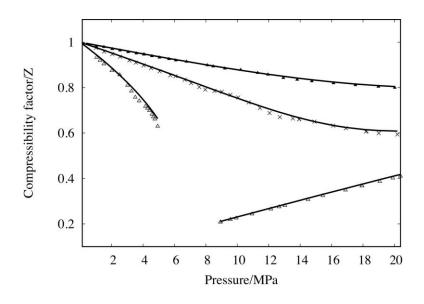


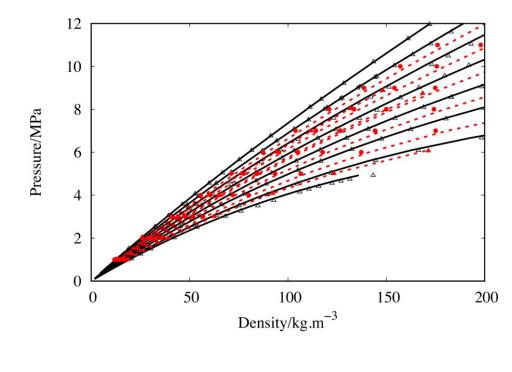
Figure 9: A: Pressure as a function of density for the $CO_2 + O_2$ (mixture 2: 0.517/0.483) binary system. B: Compressibility factor as a function of pressure (Δ): 280.63 K, (\times): 353.46 K, (\blacktriangle): 412.85 K. Solid line: EOS-CG.







В



С

Figure 10: A: Pressure as a function of density for the CO₂ + O₂ (mixture 3: 0.872/0.128) binary system (C: zoom in the low pressure region). (Δ): this work. (•): Mantovani et al.⁷, (\blacktriangle): Lozano-Martin et al.⁵ B. B: Compressibility factor as a function of pressure (Δ): 279.05 K, (×): 353.62 K, (\bigstar): 414.31 K. Solid line: EOS-CG.

Experimental density data were also compared to a recent EoS, EOS-CG, based on GERG-2008^{4, 15}. Parameters for the reduced mixture density and inverse reduced mixture temperature are provided by Gernert and Span⁸, but the weighting factor F_{ij} is set to 0 for the binary system CO₂-O₂. As a result, the residual mixture behavior only includes the residual behavior of the pure components, weighted by their molar fraction. The reducing functions for density and temperature are presented in Eqs. (11) and (12), where *N* is the number of components, $T_{C,i}$ is the critical temperature of component *i* and $\rho_{C,i}$ is the critical density of component *i*.

$$\frac{1}{\rho_{r}(\bar{x})} = \sum_{i=1}^{N} x_{i}^{2} \frac{1}{\rho_{c,i}} + \sum_{i=1}^{N-1} \sum_{j=i+1}^{N} 2x_{i} x_{j} \beta_{v,ij} \gamma_{v,ij} \frac{x_{i} + x_{j}}{\beta_{v,ij}^{2} x_{i} + x_{j}} \cdot \frac{1}{8} \left(\frac{1}{\rho_{c,i}^{\frac{1}{2}}} + \frac{1}{\rho_{c,j}^{\frac{1}{2}}}\right)^{3}$$
(11)

$$T_{r}(\overline{x}) = \sum_{i=1}^{N} x_{i}^{2} T_{c,i} + \sum_{i=1}^{N-1} \sum_{j=i+1}^{N} 2\beta_{T,ij} \gamma_{T,ij} \cdot (T_{c,i} \cdot T_{c,j})^{0.5} x_{i} x_{j} \frac{x_{i} + x_{j}}{\beta_{T,ij}^{2} x_{i} + x_{j}}$$
(12)

 $\beta_{\nu,ij}$, $\gamma_{\nu,ij}$, $\beta_{T,ij}$ and $\gamma_{T,ij}$ are binary interaction parameters from GERG-2008^{4, 15} and presented in Table 10 for the system CO₂-O₂.

As shown in Table 9, EoS-CG predicts the densities more accurately than the PR EoS developed in this work. It should be noted that EOS-CG is based on multi-fluid approximations and that different types of data ($P\rho T$, VLE, speed of sound, etc.) are used for the development of binary model parameters. Figures 8 - 10 compare experimental and predicted densities and compressibility factors. Due to the use of different data types, rather than only VLE as PR EoS, the phase equilibrium prediction is less accurate for EOS-CG than for PR EoS (see Figure 3). This is also influenced by the presence of a mixture critical point.

Finally, we have compared our experimental results with literature data for compositions similar to ours, i.e. mixture 3. We have plotted the literature data in Figures 7 and 10 (we have also included a zoom to better visualize the low-pressure region). Deviations between these data and PR EoS and EOS-CG are presented in Table 9. As can seen, the order of magnitude of the deviations between our models and experimental data (and our data and literature data) are very close. We can observe a good agreement between the different sets of data.

| | Peng Robinson EoS | | | | | EoS-CG | | | | | | |
|-------------|-------------------|-------|-------|------|-------|--------|-------|-------|-------|------|------|------|
| <i>T</i> /K | AAD/% | AAD/% | AAD/% | MAD% | MAD% | MAD% | AAD/% | AAD/% | AAD/% | MAD% | MAD% | MAD% |
| | Vap | Liq | SC | Vap | Liq | SC | Vap | Liq | SC | Vap | Liq | SC |
| | | | | | Mixtu | re 1 | | | | | | |
| 276.59 | 4.2 | 3.2 | | 10.1 | 3.8 | | 0.7 | 1.3 | | 2.2 | 3.3 | |
| 293.18 | | | 3.2 | | | 4.5 | | | 1.3 | | | 3.8 |
| 313.18 | | | 2.0 | | | 3.9 | | | 1.5 | | | 2.2 |
| 334.78 | | | 2.2 | | | 3.9 | | | 0.6 | | | 1.3 |
| 353.78 | | | 1.5 | | | 3.1 | | | 0.8 | | | 1.3 |
| 373.46 | | | 1.4 | | | 2.4 | | | 0.5 | | | 0.7 |
| 395.18 | | | 1.3 | | | 2.1 | | | 0.6 | | | 0.7 |
| 416.38 | | | 0.9 | | | 1.4 | | | 0.4 | | | 0.9 |
| | | | | | Mixtu | re 2 | | | | | | |
| 280.63 | | | 2.8 | | | 4.6 | | | 1.6 | | | 3.7 |
| 293.92 | | | 2.7 | | | 4.7 | | | 2.1 | | | 3.4 |
| 313.63 | | | 3.1 | | | 4.4 | | | 2.1 | | | 2.8 |
| 333.21 | | | 1.4 | | | 2.4 | | | 0.8 | | | 1.4 |
| 353.46 | | | 1.6 | | | 2.4 | | | 1.0 | | | 1.6 |
| 373.60 | | | 1.5 | | | 2.2 | | | 1.3 | | | 1.9 |
| 395.72 | | | 1.9 | | | 4.7 | | | 1.7 | | | 2.3 |
| 412.85 | | | 1.1 | | | 2.8 | | | 0.7 | | | 1.2 |
| | | | | | Mixtu | re 3 | | | | | | |
| 279.05 | 3.0 | 3.7 | | 12.6 | 8.2 | | 2.3 | 1.8 | | 5.1 | 2.0 | |
| 293.31 | | | 3.7 | | | 8.9 | 2.2 | 1.7 | | 5.0 | 2.1 | |
| 315.06 | | | 3.5 | | | 8.6 | | | 1.1 | | | 3.1 |
| 333.25 | | | 2.3 | | | 7.1 | | | 0.9 | | | 2.3 |
| 353.62 | | | 1.6 | | | 6.8 | | | 0.9 | | | 3.1 |
| | | | | | | | | | | | | 35 |

Table 9: Deviations between experimental and calculated data using Peng Robinson EoS with the Wong Sandler mixing rules involving NRTL activity coefficient model, and using EoS-CG. Vap: vapor phase, Liq: liquid phase and SC: supercritical region.

35

| 374.23 | 1.4 | 4.5 | 1.7 | 5.1 |
|--------|--|--|-----------|------|
| 394.15 | 1.0 | 3.0 | 0.3 | 0.8 |
| 414.31 | 0.8 | 2.4 | 0.4 | 0.8 |
| | Lozano-Martín et al. ⁵ , | <i>x</i> ₀₂ =0.099856 – Maximum pressur | re: 9 MPa | |
| 293.07 | 1.94 | 3.1 | 0.3 | 0.8 |
| 349.92 | 1.78 | 2.5 | 0.2 | 0.3 |
| 374.91 | 1.28 | 1.7 | 0.07 | 0.2 |
| | Mantovani et al. ⁷ , <i>x</i> | 202=0.1291 – Maximum pressure: 2 | 0 MPa | |
| 303.22 | 3.86 | 9.96 | 5.1 | 13.6 |
| 323.18 | 3.57 | 6.29 | 4.0 | 6.5 |
| 343.15 | 3.34 | 7.55 | 3.4 | 7.1 |
| 363.15 | 3.02 | 8.20 | 3.0 | 7.8 |
| 383.14 | 3.76 | 15.18 | 3.6 | 14.8 |

Table 10: Values of EoS-CG⁴ binary interaction parameters.

| System | β_T | γr | β_{v} | γ _ν | |
|--------------|-----------|-------|-------------|----------------|--|
| $CO_2 + O_2$ | 1.0 | 1.032 | 1.0 | 1.0845 | |

4. Conclusion

The densities of three CO₂-O₂ binary mixtures were measured using VTD densitometer, Anton Paar DMA 512, in the gas, liquid and supercritical regions. The densitometer was first calibrated using pure CO₂ and the FPMC calibration technique. The maximum expanded uncertainties on temperature, pressure and densities are U(p)=0.0005 MPa, U(T)=0.3 K and $U(\rho)=15$ kg.m⁻³, respectively. The highest uncertainties were observed at very low pressure conditions in the gas phase or in the vicinity of the bubble point curve in the liquid phase. The measured densities were employed to evaluate the classical Peng-Robinson cubic EoS with parameters adjusted on VLE data from the literature. The model gives satisfactory results in the prediction of the volumetric properties in the typical conditions of storage in salt caverns. However, the GERG-2008-based EoS-CG was more accurate with AAD of only 1.1% and MAD of 5.1%. The main advantage of EOS based on a thermodynamic potential is that all thermodynamic properties of a mixture or pure substance can be consistently derived from the potential; these properties are needed in the assessment of cavern stability.

5. Acknowledgments

Financial support from Agence Nationale de la Recherche (ANR) through the project FluidSTORY (n° 7747, ID ANR-15-CE06-0015) is gratefully acknowledged.

6. References

1. Götz, M.; Lefebvre, J.; Mörs, F.; Koch, A. M.; Graf, F.; Bajohr, S.; Reimert, R.; Kolb, T., Renewable Power-to-Gas: A technological and economic review. *Renewable energy* **2016**, 85, 1371-1390.

2. Kezibri, N.; Bouallou, C., Conceptual design and modelling of an industrial scale power to gas-oxy-combustion power plant. *Int. J. Hydrogen Energy* **2017**, 42, (30), 19411-19419.

3. Blanco-Martín, L.; Rouabhi, A.; Hadj-Hassen, F., Use of salt cavern in the energy transition context: application to the Power-to-Gas– Oxyfuel process. SN *Appl. Sci.* **2020**, submitted.

4. Li, H.; Dong, B.; Yu, Z.; Yan, J.; Zhu, K., Thermo-physical properties of CO₂ mixtures and their impacts on CO2 capture, transport and storage: progress since 2011. *Appl. Energy* **2019**, 255, 113789.

5. Lozano-Martin, D.; Akubue, G.U.; Moreau, A.; Tuma, D.; Chamorro, C.R., Accurate experipmental (p, ρ , T) data of the (CO2+O2) binary system for the development of models for CCs processes. *J. Chem. Thermodyn.* **2020**, 150, 106210.

6. Commodore, J.A.; Deering, C.E.; Marriott, R.A., Volumetric properties and phase behavior of sulfur dioxide, carbon disulfide and oxygen in high-pressure carbon dioxide fluid. *Fluid Phase Equilib.* **2018**, 477, 30-39.

7. Mantovani, M.; Chiesa, P.; Valenti, G.; Gatti, M.; Consonni, S., Supercritical pressuredensity-temperature measurements on CO2-N2, CO2-O2 and CO2-Ar binary mixtures. *J. Supercrit. Fluids* **2012**, 61-34-43.

8. Gernert, J.; Span, R., EOS–CG: A Helmholtz energy mixture model for humid gases and CCS mixtures. *J. Chem. Thermodyn.* **2016**, 93, 274-293.

9. Rivollet, F.; Jarne, C.; Richon, D., PρT and VLE for Ethane+ Hydrogen Sulfide from (254.05 to 363.21) K at Pressures up to 20 MPa. *J Chem. Eng. Data* **2005**, 50, (6), 1883-1890.

10. Coquelet, C.; Ramjugernath, D.; Madani, H.; Valtz, A.; Naidoo, P.; Meniai, A. H., Experimental measurement of vapor pressures and densities of pure hexafluoropropylene. *J Chem. Eng. Data* **2010**, 55, (6), 2093-2099.

11. Nazeri, M.; Chapoy, A.; Valtz, A.; Coquelet, C.; Tohidi, B., Densities and derived thermophysical properties of the 0.9505 CO2+ 0.0495 H2S mixture from 273 K to 353 K and pressures up to 41 MPa. *Fluid Phase Equilib.* **2016**, 423, 156-171.

12. Bouchot, C.; Richon, D., An enhanced method to calibrate vibrating tube densimeters. *Fluid phase Equilib.* **2001**, 191, (1-2), 189-208.

13. Khalil, W.; Coquelet, C.; Richon, D., High-pressure Vapor– Liquid equilibria, liquid densities, and excess molar volumes for the carbon dioxide+ 2-propanol system from (308.10 to 348.00) K. J. Chem. Eng. Data **2007**, 52, (5), 2032-2040.

14. Lemmon, E.; Bell, I. H.; Huber, M.; McLinden, M., NIST Standard Reference Database 23: Reference Fluid Thermodynamic and Transport Properties-REFPROP, Version 10.0, National Institute of Standards and Technology. **2018**. URL http://www.nist. gov/srd/nist23. cfm.

15. Span, R.; Wagner, W., A new equation of state for carbon dioxide covering the fluid region from the triple-point temperature to 1100 K at pressures up to 800 MPa. *J. Phys. Chem. Ref. Data* **1996**, 25, (6), 1509-1596.

16. Peng, D.-Y.; Robinson, D. B., A new two-constant equation of state. *IEC Fund.* **1976**, 15, (1), 59-64.

17. Wong, D. S. H.; Sandler, S. I., A theoretically correct mixing rule for cubic equations of state. *AIChE J.* **1992**, 38, (5), 671-680.

18. Renon, H.; Prausnitz, J. M., Local compositions in thermodynamic excess functions for liquid mixtures. *AIChE J.* **1968**, 14, (1), 135-144.

19. Fredenslund, A.; Sather, G., Gas-liquid equilibrium of the oxygen-carbon dioxide system. *J. Chem. Eng. Data* **1970**, 15, (1), 17-22.

20. Kaminishi, G.-i.; Toriumi, T., Gas-liquid equilibrium under high pressures. VI. Vaporliquid phase equilibrium in the CO2-H2, CO2-N2, and CO2-O2 systems. *Kogyo Kagaku Zasshi* **1966**, 69, (2), 175-178.

21. Muirbrook, N.; Prausnitz, J., Multicomponent vapor-liquid equilibria at high pressures: Part I. Experimental study of the nitrogen—oxygen—carbon dioxide system at 0° C. *AIChE J.* **1965**, 11, (6), 1092-1096.

22. Zenner, G.H.; Dana, L.I Liquid-vapor equilibrium compositions of carbon dioxideoxygen-nitrogen mixtures, Chemical engineering progress symposium series, 1963, 36-41.

23. Lasala, S.; Chiesa, P.; Privat, R.; Jaubert, J.-N., VLE properties of CO2–Based binary systems containing N2, O2 and Ar: Experimental measurements and modelling results with advanced cubic equations of state. *Fluid Phase Equilib.* **2016**, 428, 18-31.

24. Westman, S. F.; Stang, H. J.; Løvseth, S. W.; Austegard, A.; Snustad, I.; Ertesvåg, I. S., Vapor-liquid equilibrium data for the carbon dioxide and oxygen (CO2+ O2) system at the temperatures 218, 233, 253, 273, 288 and 298 K and pressures up to 14 MPa. *Fluid Phase Equilib.* **2016**, 421, 67-87.

TOC GRAPHIC

